

STATE OF CALIFORNIA YOUTH AND ADULT CORRECTIONAL AGENCY



LIFE PRISONER REPORT
ANNUAL
JULY 1, 1987 THROUGH JUNE 30, 1988

BOARD OF PRISON TERMS NOVEMBER 30, 1988

STATE OF CALIFORNIA BOARD OF PRISON TERMS

120276

U.S. Department of Justice National Institute of Justice

This document has been reproduced exactly as received from the person or organization originating it. Points of view or opinions stated in this document are those of the authors and do not necessarily represent the official position or policies of the National Institute of Justice.

Permission to reproduce this copyrighted material has been granted by

California Youth and Adult Authority

to the National Criminal Justice Reference Service (NCJRS).

Further reproduction outside of the NCJRS system requires permission of the copyright owner.

RON E. KOENIG, Chairman

Commissioners
JOSEPH A. ACETO
DAVID E. BROWN
RUDOLPH CASTRO
RAY JAUREGUI
ALBERT M. LEDDY
MAUREEN A. O'CONNELL
DONALD E. RUDLOFF
EDMUND Y. S. TONG

ROBERT L. PATTERSON Executive Officer

NOVEMBER 30, 1988

LIFE PRISONER REPORT

Prepared by
Management Information Section
ERLINDA T. CRUZ, Chief

545 Downtown Plaza, Sulta 200 Sacramento, Ca 95814 (910)322-8148

PREFACE

The Annual Life Prisoner Report is a compendium of statistics generated during a fiscal year with respect to felons in state prison committed for sentences of life (with or without possibility of parole) or death. There are five major offenses with a life or death sentence term; 1) First degree murder, 2) Second degree murder, 3) Conspiracy to commit first degree murder, second degree murder, or kidnapping 4) Kidnapping for robbery or ransom, and 5) Assault by a life prisoner.

The report is presented in statistical tables classified in five categories:

- 1) Prisoner population data, by offense, by institution;
- 2) Decisions for parole consideration, by offense, by race, by sex;
- 3) Decisions on term setting, by offense and enhancements;
- 4) Confinement data, by total term, by post-conviction credit, by total period of confinement;
- 5) Parole data, by county, by offense.

The statistical charts present the highlights during Fiscal Year 1987/88 in graphic form. The life prisoner population is shown by offense with a frequency distribution by offense/sentence and by institution. The average parole denial rate is given in a historical trend by quarter from January 1983 through June 1988. The length of time until the next parole consideration hearing is presented with a frequency distribution by offense.

As of June 30, 1988, there were 7,256 persons in California prisons with a life or death sentence. This represents an increase of 703 or 10.7% over the June 30,1987 level. Of this figure, 6,427 (88.6%) have sentences of life with possibility of parole

CONTENTS

NARRATIVES

	Preface	i
	Determination of Suitability For Release From Prison	10
	Selection of Base Term	18
	First Degree Murder, Category Descriptions	19
	Second Degree Murder, Category Descriptions	23
	Kidnapping For Robbery or Ransom, Category Descriptions	27
	Confinement Data	40
	Parole Data	44
CHA	RTS	
	Life Prisoner Population, By Offense/Sentence	1
	Location Of Life Prisoner Population, By Institution/Sentence	2
	Average Denial Rate By Quarter For Parole Consideration Hearings held	3
	Length of Time Until Next Parole Consideration Hearing For Life Prisoners Found Unsuitable For Parole During Hearings Held, By Offense	4

TABLES

I.		DATA

	Population of Life Prisoners With A "Death", "Life Without" or "Life With" Sentence By Institution And Offense For Life Prisoners In Prison As Of June 30, 1987	5
	Population Of Life Prisoners With A "Death", "Life Without" Or "Life With" Sentence By Institution And Offense For Life Prisoners In Prison As Of June 30, 1988	. 6
	Population Of Life Prisoners With A "Life With Possibility Of Parole" Sentence By Institution And Offense For Life Prisoners In Prison As Of June 30, 1988	
II.	SUITABILITY DATA	
-	Suitable/Unsuitable Decision Rate For Parole Consideration Hearings Held, By Offense	11
	Decision by Ethnicity For Life Prisoners With Parole Consideration Hearings Held	12
	Use Of Factors of Unsuitability For Life Prisoners Found Unsuitable For Parole In Hearings Held	13
	Use Of Suitability Factors For Life Prisoners Found Suitable For Parole In Hearings Held	14
	Percentage Of Life Prisoners Found Suitable For Parole During Parole Consideration Hearings Held, By Quarter	15

Length Of Time Until Next Parole Considera Prisoners Found Unsuitable For Parole Duri	
Offense	
Number Of Life Prisoner Parole Suitability By Institution And By Hearing Type	
III. TERM SETTING DATA	
Frequency Of Placement In Base Term Matrix Convicted Of First Degree Murder And Found	
Parole In Hearings Held	
Placement Not As Suggested By Matrix For P First Degree Murder And Found Suitable For	
Held	
Frequency Of Placement In Base Term Matrix Convicted Of Second Degree Murder And Foun	d Suitable For
Parole In Hearings Held	25
Placement Not As Suggested By Matrix For P Of Second Degree Murder And Found Suitable	
Hearings Held	
Frequency Of Placement In Base Term Matrix	
Convicted Of Kidnapping And Found Suitable Hearings Held	
Placement Not As Suggested By Matrix For P	

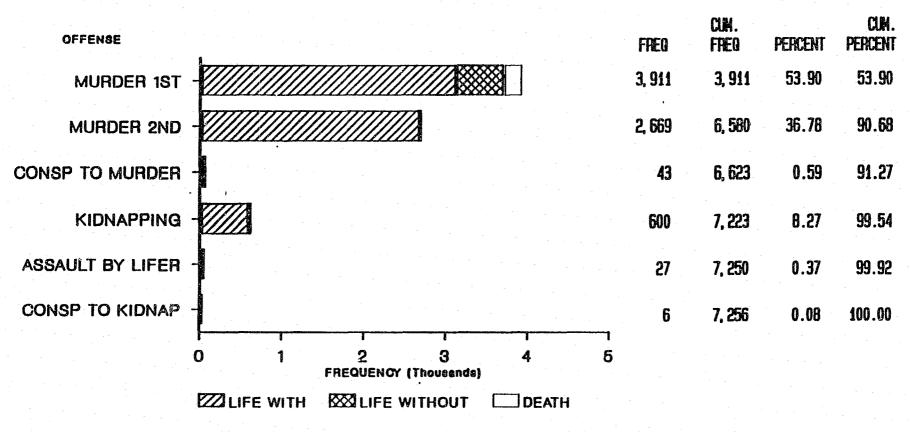
	Use Of Mitigation Factors For Base Offense For Life Prisoners		
	Found Suitable For Parole In Hearings Held	31	
	Use Of Aggravation Factors For Base Offense For Life Prisoners		
	Found Suitable For Parole In Hearings Held	32	
	Use Of Firearm And Enhancement For Use For Life Prisoners		
	Found Suitable For Parole In Hearings Held	33	
	Number Of Consecutive or Concurrent Crimes And Enhancements		
	For Life Prisoners Found Suitable For Parole During Hearings		
	Held	34	
. 	Consecutive Or Concurrent Crimes And Enhancements For Life		
	Prisoners Convicted Of First Degree Murder And Found Suitable		
	For Parole During Hearings Held, By Term In Months	35	
	Consecutive Or Concurrent Crimes And Enhancements For Life		
	Prisoners Convicted Of Second Degree Murder And Found Suitable		
	For Parole During Hearings Held, By Terms In Months	36	
	Consecutive Or Concurrent Crimes And Enhancements For Life		
	Prisoners Convicted Of Kidnapping And Found Suitable For Parole		
	During Hearings Held, By Term In Months	37	
	Consecutive Or Concurrent Crimes And Enhancements For Life		
	Prisoners Convicted Of Assault By Life Prisoners And Found		
	Suitable For Parole During Hearings Held	38	
	Number Of Prior Felony Convictions For Life Prisoners Found		
	Suitable For Parole During Hearings Held	39	

IV. CONFINEMENT DATA

	Time From Date Received In Prison Until Currently Established Parole Date (Time Will Be Reduced By Future Post-Conviction Credits) For Life Prisoners In Prison With A Parole Date	41
	Time From Hearing Date Until Currently Established Parole Date (Time Will Be Reduced By Future Post-Conviction Credits) For Life Prisoners In Prison With A Known Hearing Date And A Parole Date	42
	Total Term, Post-Conviction Credits, And Total Period Of Confinement Established By The Panel For Life Prisoners Found Suitable For Parole In Hearings Held	43
•	PAROLE DATA	
	Life Prisoners Released To Parole, By County Of Commitment And Offense	45
	Life Prisoners Released to Parole, By County Of Parole And Offense	46

LIFE PRISONER POPULATION

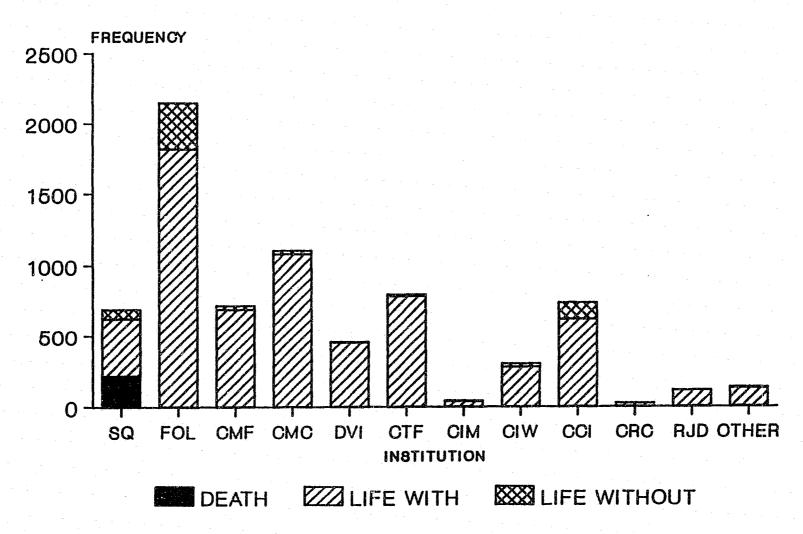
BY OFFENSE/SENTENCE A8 OF JUNE 80, 1998



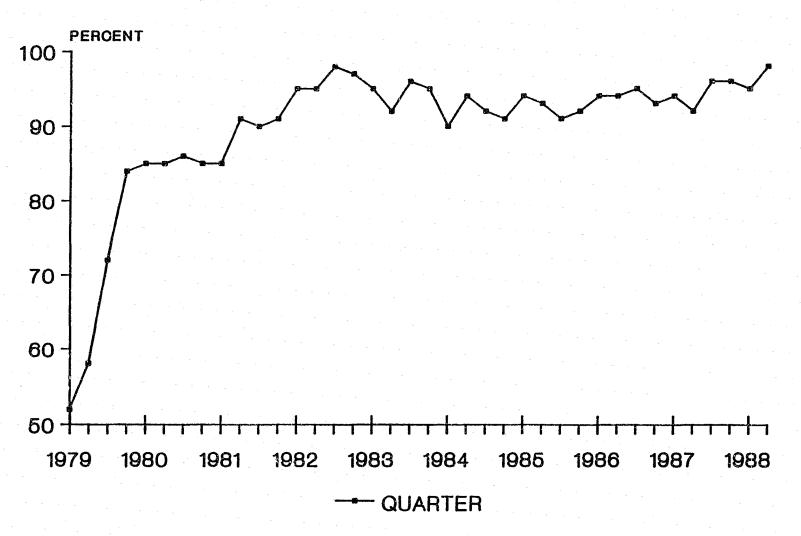
Excludes six persons who were convicted of attempted first degree murder, 18 habitual offenders, and two sex offenders, all serving 'life with parole' sentences.

LOCATION OF LIFE PRISONER POPULATION

BY INSTITUTION/SENTENCE AS OF JUNE 80, 1988

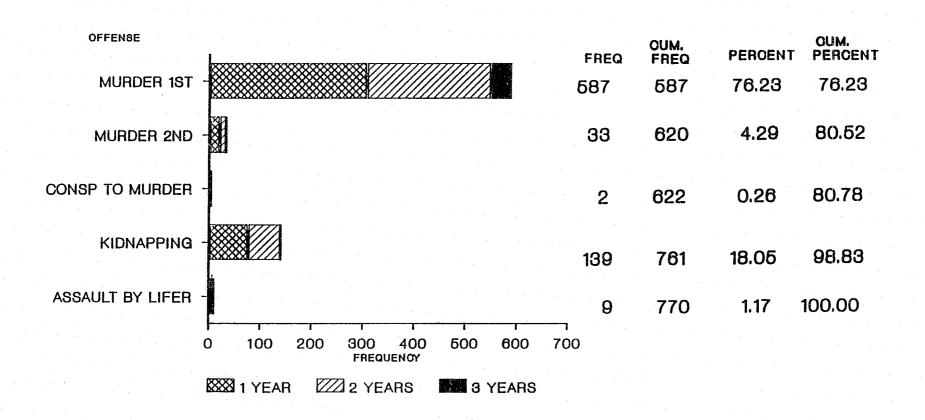


AVERAGE DENIAL RATE BY QUARTER
FOR PAROLE CONSIDERATION HEARINGS HELD
FROM JANUARY 1, 1979 TO JUNE 30, 1988



LENGTH OF TIME UNTIL NEXT PAROLE CONSIDERATION HEARING FOR LIFE PRISONERS FOUND UNSUITABLE FOR PAROLE

DURING HEARINGS HELD BETWEEN JULY 1, 1987 AND JUNE 30, 1988
BY OFFENSE



POPULATION OF LIFE PRISONERS WITH A "DEATH", "LIFE WITHOUT" OR "LIFE WITH"* SENTENCE BY INSTITUTION AND OFFENSE FOR LIFE PRISONERS IN PRISON AS OF JUNE 30, 1987

CA CORRECTIONAL INST	TOTAL
CA CORRECTIONAL INST MAX B 204 86 22 2 1 - 6 - CA INST FOR MEN 4 CA INST FOR MEN, EAST 4 - 2 1 CA INST FOR WOMEN 133 108 9 1 1 1	92
CA INST FOR MEN 4 -	334
CA INST FOR MEN, EAST 4 - 2 1	321
CA INST FOR WOMEN 133 108 9 1 1	
	7
CA INST FOR WOMEN RECEP 2 4 - 1	252
	7
CA MEN'S COLONY 553 390 88 2 1 - 8 -	1042
CA MEDICAL FACILITY 371 139 51 5 2 -	568
CA MEDICAL FACILITY, SOUTH 36 63 8 1	1.08
CA REHABILITATION CENTER 10 6 2	. 18
CORR TRAINING FACILITY, C 196 311 52 1 1	561
CORR TRAINING FACILITY, N 38 58 17	113
CORR TRAINING FACILITY, S 6 1	7
DEUEL VOCATIONAL INST 248 257 45 5	555
FOLSOM STATE PRISON 600 327 97 4 1 1 1 -	1031
FOLSOM STATE PRISON (NEW) 310 174 48 4 2 - 3 -	541
NORTHERN RECEPTION CENTER 15 10 2	27
RECEPTION CENTER CENTRAL 37 19 3 - 1 - 1 -	61
SIERRA CONSERVATION CENTER 1 3	4
SAN QUENTIN PRISON 557 128 58 4 2 -	749
OUT OF STATE AND OTHER 72 70 8 1 -	151
	====
3638 2292 554 31 8 2 27 1	6553

*EXCLUDES 10 HABITUAL OFFENDERS AND 2 SEX OFFENDERS SERVING "LIFE WITH" SENTENCES.

POPULATION OF LIFE PRISONERS WITH A "DEATH", "LIFE WITHOUT" OR "LIFE WITH"* SENTENCE BY INSTITUTION AND OFFENSE FOR LIFE PRISONERS IN PRISON AS OF JUNE 30, 1988

	INSTITUTION	FIRST DEGREE MURDER	SECOND DEGREE MURDER	KID- Napping	CONSPIRACY TO COMMIT MURDER 1ST	CONSPIRACY TO COMMIT MURDER 2ND	CONSPIRACY TO COMMIT KIDNAPPING	ASSAULT BY LIFE PRISONER	TOTAL
	AVENAL STATE PRISON	· · · · · · · · · · · · · · · · · · ·	2	1		-		-	3
	CA CORRECTIONAL CENTER	<u>-</u>	2	_		. -	-		- 1 2
	CA CORRECTIONAL INST	35	40	9			-	· · · · · · · · · · · · · · · · · · ·	. 84
	CA CORRECTIONAL INST MAX A	213	83	30		1		4	331
	CA CORRECTIONAL INST MAX B	198	85	26	2	1	-	·	318
	CA INST FOR MEN	- 1	1	-	·	-	-	.	2
	CA INST FOR MEN, EAST		1	· 1		-		· · · · · · · · · · · · · · · · · · ·	5
	CA INST FOR WOMEN	145	141	9	4	-	· · · · · · · · · · · · · · · · · · ·		299
	CA INST FOR WOMEN RECEP	1	1		-	- -	_ -	· · · · · · · · · · · · · · · · · · ·	2
•	CA MEN'S COLONY	563	437	93	4	1	- .	6	1104
	CA MEDICAL FACILITY	316	135	4.3	4	<u>.</u>	· · · · · · · · · .	2	500
	CA MEDICAL FACILITY, SOUTH	80	109	9 .	2	<u> </u>	- 1		201
	CA STATE PRISON, CORCORAN	. 2	.	- ;	•••	1	-	-	8
	CA REHABILITATION CENTER	10	10	. 3		· · · · · · · · · · · · · · · · · · ·	<u>-</u>	- · · · · · · · · · · · · · · · · · · ·	23
	CORR TRAINING FACILITY, C	228	327	52	1	- <u>-</u> -	- .		608
	CORR TRAINING FACILITY, N	35	118	22		· · ·	<u>-</u>		175
	CORR TRAINING FACILITY, S	3	. 1	-	• • • • • • • • • • • • • • • • • • •	-	<u>-</u>	<u> </u>	4
	DEUEL VOCATIONAL INST	189	199	44	3	- <u>-</u> _	<u> </u>		435
	DEUEL VOCATIONAL INST RECEP	8	3	1	1	•	<u>~</u>	<u>-</u> .	- 13
	FOLSOM STATE PRISON	781	430	111	. 3	3	2	· 1 · ·	1251
	FOLSOM STATE PRISON (NEW)	531	281	77	7	3	1	5	905
	MULE CREEK STATE PRISON	10	22	1	-	<u>.</u>	·	-	33
	NO CA WOMEN'S FACILITY	1		- -	-	-	· · · · · · · · · · · · · · · · · · ·	, -	, 1

*EXCLUDES 6 PERSONS CONVICTED OF ATTEMPTED FIRST DEGREE MURDER, 18 HABITUAL OFFENDERS AND 2 SEX OFFENDERS SERVING "LIFE WITH" SENTENCES.

POPULATION OF LIFE PRISONERS WITH A "DEATH", "LIFE WITHOUT" OR "LIFE WITH"* SENTENCE BY INSTITUTION AND OFFENSE FOR LIFE PRISONERS IN PRISON AS OF JUNE 30, 1988

INSTITUTION	FIRST DEGREE MURDER	SECOND DEGREE MURDER	KID- NAPPING	CONSPIRACY TO COMMIT MURDER 1ST	CONSPIRACY TO COMMIT MURDER 2ND	CONSPIRACY TO COMMIT KIDNAPPING	ASSAULT BY LIFE PRISONER	TOTAL
NORTHERN RECEPTION CENTER	10	7	• · · · · · · · · · · · · · · · · · · ·	- .		-	· —.	17
RECEPTION CENTER CENTRAL	11	20	3		-	2	- - ,	36
RECEPTION CENTER WEST	1				-	<u>-</u>		1
R. J. DONOVAN CORR FACILITY	38	67	11	- <u>-</u> .		· <u>-</u> ·		116
SIERRA CONSERVATION CENTER	. 3	4	None 1			· 🛶 👍 -	<u>-</u>	7
SAN QUENTIN PRISON	521	114	47	2		-	2	686
OUT OF STATE AND OTHER	54	24	7	. -	-	•••	1	86
	====	====	===	==	-	= =	==	====
	3911	2669	600	33	10	6	27	7256

POPULATION OF LIFE PRISONERS WITH SENTENCE OF LIFE WITH POSSIBILITY OF PAROLEX BY INSTITUTION AND OFFENSE FOR LIFE PRISONERS IN PRISON AS OF JUNE 30, 1988

INSTITUTION	FIRST DEGREE MURDER	SECOND DEGREE MURDER	KID- Napping	CONSPIRACY TO COMMIT MURDER 1ST	CONSPIRACY TO COMMIT MURDER 2ND	CONSPIRACY TO COMMIT KIDNAPPING	ASSAULT BY LIFE PRISONER	TOTAL
AVENAL STATE PRISON	-	2	1 -	-		-	- .	3
CA CORRECTIONAL CENTER	- -	2	· · · · · · · · · · · · · · · · · · ·	-	-	· · · · · · · · · · · · · · · · · · ·	-	2
CA CORRECTIONAL INST	32	40	9	-	<u>-</u>	-	••••	81
CA CORRECTIONAL INST MAX A	153	83	28		1	t	4	269
CA CORRECTIONAL INST MAX B	151	84	25	2	1.	<u></u>	5	268
CA INST FOR MEN	1	· · · · 1 .		-	<u>-</u> .	-	-	2
CA INST FOR MEN, EAST	3		1	- -	- · · · · · · · · · · · · · · · · · · ·	-	· · · · · · · · · · · · · · · · · · ·	5
CA INST FOR WOMEN	123	141	9	4	- -	<u>-</u>		277
CA INST FOR WOMEN RECEP	· 1	. 1	-		- 	-		· 2
CA MEN'S COLONY	540	437	93	4	· 1	-	6	1081
CA MEDICAL FACILITY	297.	135	42	3	<u>-</u>	-	1	478
CA MEDICAL FACILITY, SOUTH	. 79	109	9	2		1		200
CA STATE PRISON, CORCORAN	, 2	5	-	· •••	1	-	- -	8
CA REHABILITATION CENTER	10	10	3		-	·	·	23
CORR TRAINING FACILITY, C	216	327	52	1	-	-	· -	596
CORR TRAINING FACILITY, N	35	118	22		-	<u>-</u>		175
CORR TRAINING FACILITY, S	3	1		<u>-</u>		<u> </u>	· - .	4
DEUEL VOCATIONAL INST	189	199	44	3	·	÷ <u>÷</u>	-	435
DEUEL VOCATIONAL INST RECEP	4	3	·	1		- · · · <u>-</u> · ·	. -	8
FOLSOM STATE PRISON	515	429	104	3	3	2	1	1057
FOLSOM STATE PRISON (NEW)	401	281	75	7	.3	·	2	769
MULE CREEK STATE PRISON	10	22	· . 1	-	<u> </u>	- - .	-	33
NO CA WOMEN'S FACILITY	1	·	60a		- · · · · · · · · · · · · · · · · · · ·	-	••••••••••••••••••••••••••••••••••••••	1

*EXCLUDES 6 PERSONS CONVICTED OF ATTEMPTED FIRST DEGREE MURDER, 18 HABITUAL OFFENDERS AND 2 SEX OFFENDERS SERVING "LIFE WITH" SENTENCES.

POPULATION OF LIFE PRISONERS WITH SENTENCE OF LIFE WITH POSSIBILITY OF PAROLE* BY INSTITUTION AND OFFENSE FOR LIFE PRISONERS IN PRISON AS OF JUNE 30, 1988

INSTITUTION	FIRST DEGREE MURDER	SECOND DEGREE MURDER	KID- Napping	CONSPIRACY TO COMMIT MURDER 1ST	CONSPIRACY TO COMMIT MURDER 2ND	CONSPIRACY TO COMMIT KIDNAPPING	ASSAULT BY LIFE PRISONER	TOTAL
NORTHERN RECEPTION CENTER	7	7	* * = .		-	÷	- .	14
RECEPTION CENTER CENTRAL	10	20	2	-	· · · · · · · · · · · · · · · · · · ·			32
RECEPTION CENTER WEST	1		. · · ·	-	• • • • • • • • • • • • • • • • • • •	·	-	1
R. J. DONOVAN CORR FACILITY	38	67	11		<u>-</u>	·	-	116
SIERRA CONSERVATION CENTER	3	4			-		-	7
SAN QUENTIN PRISON	240	114	46	2		-	2	404
OUT OF STATE AND OTHER	.45	24	6	***	·	-	1	76
	2222	====		==	*	= .	=======================================	====
	3110	2667	583	32	10	3	22	6427

THE DETERMINATION OF SUITABILITY FOR RELEASE FROM PRISON

The Board of Prison Terms is responsible for setting parole dates for life prisoners. The procedure in determining suitability is described in the California Code of Regulations, Title 15, Section 2281, Article 5.

During FY 1987/88, there were 801 parole consideration hearings held. At only 31 (3.9%) of these hearings were prisoners found suitable for parole. Out of the 801 hearings, 75 (9.4%) were initial hearings and 726 (90.6%) subsequent hearings. In addition, there were 115 progress hearings. During the previous four years the parole suitability rate fluctuated from 6% to 7%, but for FY 1987/88 the rate declined to 3.9%.

The 31 found suitable for parole were all males, with 48.4% Whites, 29.0% Blacks, 19.4% Hispanics and the remaining 3.2% other ethnic groups combined.

The tables on pages 13 and 14 show the lists of factors that the Board used in determining unsuitability or suitability for parole. Several factors may be associated with a single person.

SUITABLE/UNSUITABLE DECISION RATE FOR PAROLE CONSIDERATION HEARINGS HELD BETWEEN JULY 1, 1987 AND JUNE 30, 1988 BY OFFENSE

DECISION

OFFENSE	SUI	TABLE	UNSUITABLE		TOTAL		
FIRST DEGREE MURDER	22 (3.6%)	587	(96.4%)	609	(76.2%)	
SECOND DEGREE MURDER	4 (10.8%)	33	(89.2%)	37	(4.7%)	
KIDNAPPING	4. (2.8%)	139	(97.2%)	143	(17.9%)	
ASSAULT BY LIFE PRISONER	0 (0.0%)	9	(100.0%)	9	(4.1%)	
CONSPIRACY TO COMMIT MURDER	, 1 (33.3%)	2	(66.7%)	3	(0.4%)	
TOTAL HEARINGS HELD	31 (3.9%)	770	(96.1%)	801	(100.0%)	

DECISION BY ETHNICITY FOR LIFE PRISONERS WITH PAROLE CONSIDERATION HEARINGS HELD BETWEEN JULY 1, 1987 AND JUNE 30, 1988

DECISION

ETHNICITY	SI	JITABLE	บหรบ	ITABLE	TOTAL	
	MALE	FEMALE	MALE	FEMALE	MALE	FEMALE
WHITE	15	0	275	17	290	17
BLACK	9	0	310	9	319	9
HISPANIC	. 6	0	132	3	138	3
AMERICAN INDIAN	0	. 0	8	2	8	2
FILIPINO	0	0	3	0	3	. 0
HAWAIIAN	0	0	1	0	_ 1	0
OTHER	1	0	10	0	11	0
TOTAL HEARINGS HELD	31	0	739	31	770	31

USE OF FACTORS OF UNSUITABILITY FOR LIFE PRISONERS FOUND UNSUITABLE FOR PAROLE IN HEARINGS HELD BETWEEN JULY 1, 1987 AND JUNE 30, 1988

COMMITMENT OFFENSE INVOLVED MULTIPLE VICTIMS	288
COMMITMENT OFFENSE INVOLVED EXECUTION-STYLE MURDER	342
COMMITMENT OFFENSE INVOLVED ABUSED VICTIM	193
COMMITMENT OFFENSE SHOWED DISREGARD FOR HUMAN SUFFERING	718
COMMITMENT OFFENSE SHOWED TRIVIAL, INEXPLICABLE MOTIVE	417
PREVIOUS RECORD OF VIOLENCE	513
UNSTABLE SOCIAL HISTORY	542
SEXUAL OFFENSES	73
PSYCHOLOGICAL FACTORS	690
INSTITUTIONAL MISBEHAVIOR	556
PRIOR CRIMINAL HISTORY	540
NO PROGRAM ACTIVITIES	6
OTHER REASONS	6

770

TOTAL FOUND UNSUITABLE FOR PAROLE

USE OF SUITABILITY FACTORS FOR LIFE PRISONERS FOUND SUITABLE FOR PAROLE IN HEARINGS HELD BETWEEN JULY 1, 1987 AND JUNE 30, 1988

HAS NO JUVENILE RECORD	19	
HAS NO CRIMINAL HISTORY	18	
HAS STABLE SOCIAL HISTORY	12	
AGE CONSIDERED SUITABLE FACTOR	21	
SHOWS SIGNS OF REMORSE	27	
HAS PLANS FOR THE FUTURE	30	
INSTITUTIONAL BEHAVIOR SUITABLE	30	
IS IN CLEAR PSYCHIATRIC STATE	28	
HAS STRESS MOTIVATION FOR CRIME	-13	
OTHER REASON(S)	- 3	
TOTAL FOUND SUITABLE FOR PAROLE		31

PERCENTAGE OF LIFE PRISONERS FOUND SUITABLE FOR PAROLE DURING PAROLE CONSIDERATION HEARINGS HELD BETWEEN JULY 1, 1983 AND JUNE 30, 1988 BY QUARTER

	TOTAL HEARD	GRANTED PAROLE	PERCENTAGE
3RD QUARTER 1983 4TH QUARTER 1983 1ST QUARTER 1984 2ND QUARTER 1984	184 219 247 186	7 10 24 12	5% 5% 10% 6%
TOTAL FISCAL YEAR 1983-84	836	53	6%
3RD QUARTER 1984 4TH QUARTER 1984 1ST QUARTER 1985 2ND QUARTER 1985	109 175 176 201	9 12 11 17	8x 7x 6x 8x
TOTAL FISCAL YEAR 1984-85	661	49	7%
3RD QUARTER 1985 4TH QUARTER 1985 1ST QUARTER 1986 2ND QUARTER 1986	177 221 269 168	17 18 15 11	10% 8% 6% 7%
TOTAL FISCAL YEAR 1985-1986	835		7%
3RD QUARTER 1986 4TH QUARTER 1986 1ST QUARTER 1987 2ND QUARTER 1987	192 180 191 177	10 12 12 14	5% 7% 6% 8%
TOTAL FISCAL YEAR 1986-1987	740	48	6%
3RD QUARTER 1987 4TH QUARTER 1987 1ST QUARTER 1988 2ND QUARTER 1988	203 166 210 222	8 8 11 4	4% 5 & 5% 2%
TOTAL FISCAL YEAR 1987-1988	801	31	4%

LENGTH OF TIME UNTIL NEXT PAROLE CONSIDERATION HEARING FOR LIFE PRISONERS FOUND UNSUITABLE FOR PAROLE DURING HEARINGS HELD BETWEEN JULY 1, 1987 AND JUNE 30, 1988 BY OFFENSE

TIME UNTIL NEXT HEARING

OFFENSE	ONE YEAR	TWO YEARS	THREE YEARS	TOTAL
FIRST DEGREE MURDER	305 (52.0%)	241 (41.1%)	41 (7.0%)	587 (76.2%)
SECOND DEGREE MURDER	19 (57.6%)	12 (36.4%)	2 (6.1%)	33 (4.3%)
KIDNAPPING	75 (54.0%)	63 (45.3%)	1 (0.7%)	139 (18.1%)
ASSAULT BY LIFE PRISONER	4 (44.4%)	4 (44.4%)	1 (11.1%)	9 (1.2%)
CONSPIRACY TO COMMIT MURDER	1 (50.0%)	1 (50.0%)	0 (0.0%)	2 (0.3%)
TOTAL HEARINGS HELD	404 (52.5%)	321 (41.7%)	45 (5.8%)	770 (100.0%)

NUMBER OF LIFE PRISONER PAROLE SUITABILITY HEARINGS COMPLETED BETWEEN JULY 1, 1987 AND JUNE 30, 1988 BY INSTITUTION AND BY HEARING TYPE

INSTITUTION	INITIAL	SUBSEQUENT	PROGRESS	TOTAL
CALIFORNIA CORRECTIONAL INSTITUTION	4 .	45	13	62
CALIFORNIA CORRECTIONAL INSTIT MAX A		8	- · · · ·	. 8
CALIFORNIA CORRECTIONAL INSTIT MAX B	3	10	· <u> </u>	13
CALIFORNIA INSTITUTION FOR MEN	-	1	8	- 9
CALIFORNIA INSTITUTION FOR WOMEN	5	26	2	- 33
CALIFORNIA MEN'S COLONY	16	224	28	268
CALIFORNIA MEDICAL FACILITY	7	178	24	209
CALIFORNIA MEDICAL FACILITY, SOUTH	2	6	· · · · 3 .	11
CALIFORNIA REHABILITATION CENTER	-	4	1	5
CORRECTIONAL TRAINING FACILITY, CENTRAL	15	50	4	69
DEUEL VOCATIONAL INSTITUTION	10	37	. 8	55
FOLSOM STATE PRISON	2.	42	1	45
FOLSOM STATE PRISON (NEW FACILITY)	2	20	1	23
NORTHERN CALIFORNIA WOMEN'S FACILITY	· -	. .	1	1
RECEPTION CENTER CENTRAL	-	· 1 ,	-	1
RICHARD J. DONOVAN CORRECTIONAL FACILITY	2	3	••••••••••••••••••••••••••••••••••••••	5
SIERRA CONSERVATION CENTER		-	2	2
SAN QUENTIN PRISON	· 4.	56	17	77
OUT OF STATE AND OTHER JURISDICTIONS	3	15	2	20
	. ==	= = =	===	===
	75	726	115	916

SELECTION OF BASE TERM

Based on the California Code of Regulations, Title 15, Article 5, Section 2282, and Article 11, Section 2403, the Board of Prison Terms selects a base term for suitable life prisoners. Accordingly, the tables on pages 21 and 22 correspond to the category descriptions and the base terms for first degree murder; pages 25 and 26 correspond to second degree murder; pages 29 and 30 correspond to kidnapping for robbery or ransom.

The relative frequencies with which the Board selected options within matrices are shown in the number beneath each suggested term. For example on page 21, there were six people placed in the middle level of Category III B of the first degree murder matrix indicating 15-year terms.

Other mitigation factors, aggravation factors and enhancements related to term setting are detailed in pages 31-39. There were 8 mitigating factors and 17 aggravation factors used for the base offenses in the 31 cases found suitable for parole. Of these 31 cases, 17 (54.8%) used guns; 11 (35.5%) had consecutive or concurrent crime enhancements; only 2 (6.5%) had prior felony convictions.

FIRST DEGREE MURDER

CATEGORY DESCRIPTIONS

VICTIM CATEGORIES

I. Participating Victim

Victim was accomplice or otherwise implicated in a criminal act with the prisoner during which or as a result of which the death occurred; e.g., crime partner, drug dealer, etc.

II. Prior Relationship

Victim was involved in a personal relationship with prisoner (spouse, family member, friend, etc.) which contributed to the motivation for the act resulting in death. If victim had a personal relationship but prisoner hired and/or paid a person to commit the offense, see Category IV.

III. No Prior Relationship

Victim had little or no personal relationship with prisoner; or motivation for act resulting in death was related to the accomplishment of another crime; e.g., death of victim during robbery, rape or other felony.

IV. Threat to Public Order or Murder for Hire

The act resulting in the victim's death constituted a threat to the public order includes the murder of a police officer, prison guard, public official, fellow patient or prisoner, any killing within an institution, or any killing where the prisoner hired and/or paid another person to commit the offense.

CIRCUMSTANCE CATEGORIES

A. Indirect

Victim died of causes related to the act of the prisoner but was not directly assaulted by prisoner with deadly force; e.g., shock producing heart attack; a crime partner actually did the killing.

B. Direct or Victim Contribution

Death was almost immediate or resulted at least partially from contributing factors from the victim; e.g., victim initiated struggle or had goaded the prisoner. This does not include victims acting in defense of self or property.

C. Severe Trauma

Death resulted from severe trauma inflicted with deadly intensity; e.g., beating, clubbing, stabbing, strangulation, suffocation, burning, multiple wounds inflicted with a weapon not resulting in immediate death or actions calculated to induce terror in the victim.

D. Torture

Victim was subjected to the prolonged infliction of physical pain through the use of nondeadly force prior to act resulting in death.

FREQUENCY OF PLACEMENT IN BASE TERM MATRIX FOR PERSONS CONVICTED OF FIRST DEGREE MURDER AND FOUND SUITABLE FOR PAROLE IN HEARINGS HELD BETWEEN JULY 1, 1987 AND JUNE 30, 1988

CIRCUMSTANCES

FIRST DEGREE MURDER	A. INDIRECT	B. DIRECT OR VICTIM CONTRIBUTION	C. SEVERE TRAUMA	D. TORTURE
I. PARTICIPATING VICTIM	8 - 10 - 12	10 - 12 - 14	11 - 13 - 15	13 - 15 - 17
	0 0 1	0 0 0	0 0 0	0 0 0
II. PRIOR RELATIONSHIP	10 - 12 - 14	12 - 14 - 16	13 - 15 - 17	15 - 17 - 19
	0 0 0	0 1 1	0 2 0	0 - 0 0
III. NO PRIOR RELATIONSHIP	11 - 13 - 15	13 - 15 - 17	14 - 16 - 18	16 - 18 - 20
		1 6 1	0 3 3	0 0 0
IV. THREAT TO PUBLIC ORDER	13 - 15 - 17	15 - 17 - 19	16 - 18 - 20	18 - 20 - 22
OR MURDER FOR HIRE	0 0 0	0 0 0	0 0 0	0 0 0

SENTENCE AS SUGGESTED BY MATRIX	19
SENTENCE NOT AS SUGGESTED BY MATRIX	. 3
TOTAL FOUND SUITABLE FOR PAROLE	22

PLACEMENT NOT AS SUGGESTED BY MATRIX FOR PERSONS CONVICTED OF FIRST DEGREE MURDER AND FOUND SUITABLE FOR PAROLE IN HEARINGS HELD BETWEEN JULY 1, 1987 AND JUNE 30, 1988

BELOW RANGE WITHIN RANGE BUT BETWEEN SUGGESTED TERMS ABOVE RANGE

LOWER MIDDLE MIDDLE UPPER

1 1 1

SECOND DEGREE MURDER

CATEGORY DESCRIPTIONS

VICTIM CATEGORIES

I. Participating Victim

Victim was accomplice or otherwise implicated in a criminal act with the prisoner during which or as a result of which the death occurred; e.g., crime partner, drug dealer, etc.

II. Prior Relationship

Victim was involved in a personal relationship with prisoner (spouse, family member, friend, etc.) which contributed to the motivation for the act resulting in death. If victim had a personal relationship but prisoner hired and/or paid a person to commit the offense, see Category IV.*

III. No Prior Relationship

Victim had little or no personal relationship with prisoner; or motivation for act resulting in death was related to the accomplishment of another crime; e.g., death of victim during robbery, rape or other felony.

^{*}Since there is no Category IV, the last sentence of this category is actually not correct. This section of the California Code of Regulations, Title 15, Division 2, Board of Prison Terms from which this information was taken, will be corrected when it is reprinted next year.

CIRCUMSTANCE CATEGORIES

A. Indirect

Victim died of causes related to the act of the prisoner but was not directly assaulted by prisoner with deadly force; e.g., shock producing heart attack; a crime partner actually did the killing.

B. Direct or Victim Contribution

Death was almost immediate or resulted at least partially from contributing factors from the victim; e.g., victim initiated struggle or had goaded the prisoner. This does not include victims acting in defense of self or property.

C. Severe Trauma

Death resulted from severe trauma inflicted with deadly intensity; e.g., beating, clubbing, stabbing, strangulation, suffocation, burning, multiple wounds inflicted with a weapon not resulting in immediate death or actions calculated to induce terror in the victim.

FREQUENCY OF PLACEMENT IN BASE TERM MATRIX FOR PERSONS CONVICTED OF SECOND DEGREE MURDER AND FOUND SUITABLE FOR PAROLE IN HEARINGS HELD BETWEEN JULY 1, 1987 AND JUNE 30, 1988

CIRCUMSTANCES

040740)	CIRCUITSTANCES			
2403(C) SECOND DEGREE MURDER	A. INDIRECT	B. DIRECT OR VICTIM CONTRIBUTION	C. SEVERE TRAUMA	
I. PARTICIPATING VICTIM	15 - 16 - 17	16 - 17 - 18	17 - 18 - 19	
	0 0 0	0 0 0	0 0 0	
II. PRIOR RELATIONSHIP	16 - 17 - 18	17 - 18 - 19	18 - 19 - 20	
	0 0 0	1 0 0	0 0	
III. NO PRIOR RELATIONSHIP	17 - 18 - 19	18 - 19 - 20	19 - 20 - 21	
	2 0 0	0 0 1	0 0 0	
SENTENCE AS SUGGESTED BY MATRIX	4			
SENTENCE NOT AS SUGGESTED BY MATRIX	0			
TOTAL FOUND SUITABLE FOR PAROLE	4			

PLACEMENT NOT AS SUGGESTED BY MATRIX
FOR PERSONS CONVICTED OF SECOND DEGREE MURDER
AND FOUND SUITABLE FOR PAROLE IN HEARINGS HELD
BETWEEN JULY 1, 1987 AND JUNE 30, 1988

BELOW RANGE

ABOVE RANGE

0

0

KIDNAPPING FOR ROBBERY OR RANSOM CATEGORY DESCRIPTIONS

VICTIM CATEGORIES

I. Minor Injury

Victim unharmed or received minor injury.

II. Victim Assaulted

Victim was sexually assaulted or otherwise seriously injured or assaulted.

III. Major Injury

Victim's major injuries required extensive treatment or the victim was seriously disabled.

IV. Death

Victim died.

CIRCUMSTANCE CATEGORIES

A. Minor Movement

Movement was of short duration and resultant location would not substantially increase risk of harm.

B. Extensive Movement

Movement was of lengthy duration or resultant location would substantially increase risk of harm.

CIRCUMSTANCE CATEGORIES - continued

C. Hostage

Victim was taken as hostage.

D. Planning

The crime involved intricate prior planning.

FREQUENCY OF PLACEMENT IN BASE TERM MATRIX FOR PERSONS CONVICTED OF K I D N A P P I N G AND FOUND SUITABLE FOR PAROLE IN HEARINGS HELD BETWEEN JULY 1, 1987 AND JUNE 30, 1988

CIRCUMSTANCES

2282(C) KIDNAP FOR ROBBERY OR RANSOM	A. MINOR MOVEMENT	B. EXTENSIVE MOVEMENT	C. HOSTAGE	D. PLANNING
I. MINOR INJURY	8 - 10 - 12	9 - 11 - 13	10 - 12 - 14	11 - 13 - 15
	0 1 0	0 2 1	0 0 0	0 0 0
II. VICTIM ASSAULTED	9 - 11 - 13	10 - 12 - 14	11 - 13 - 15	12 - 14 - 16
	0 0 0	0 0 0	0 0 0	0 0 0
III. MAJOR INJURY	10 - 12 - 14	11 - 13 - 15	12 - 14 - 16	13 - 15 - 17
	0 0 0	0 0 .0	0 0 0	0 0 0
IV. DEATH	13 - 15 - 17	15 - 17 - 19	16 - 18 - 20	18 - 20 - 22
	0 0 0	0 0 0	0 0 0	0 0 0

SENTENCE AS SUGGESTED BY MATRIX	4
SENTENCE NOT AS SUGGESTED BY MATRIX	0
TOTAL FOUND SUITABLE FOR PAROLE	4

PLACEMENT NOT AS SUGGESTED BY MATRIX
FOR PERSONS CONVICTED OF K I D N A P P I N G
AND FOUND SUITABLE FOR PAROLE IN HEARINGS HELD
BETWEEN JULY 1, 1987 AND JUNE 30, 1988

BELOW RANGE	WITHIN RANGE BUT BETWEE	N SUGGESTED TERMS	ABOVE RANGE
	LOWER MIDDLE	MIDDLE UPPER	
	0	0	0

USE OF MITIGATION FACTORS FOR BASE OFFENSE FOR LIFE PRISONERS FOUND SUITABLE FOR PAROLE IN HEARINGS HELD BETWEEN JULY 1, 1987 AND JUNE 30, 1988

CRIME FACTOR LOWER THAN MATRIX		. 1
MINIMAL/NO CRIMINAL HISTORY		3
ACTIONS EXCUSABLE/NOT A DEFENSE		2
MINIMAL/NO INVOLVEMENT IN CRIME		0
INDUCED TO COMMIT CRIME		0
UNLIKELY TO COMMIT SAME CRIME AGAIN		1
SOUGHT TO STOP CRIME/AID VICTIM		. 0
EXTREME MENTAL/EMOTIONAL TRAUMA		. 0
SPECIFIC MITIGATING CIRCUMSTANCES		1
TOTAL FOUND SUITABLE FOR PAROLE	31	

USE OF AGGRAVATION FACTORS FOR BASE OFFENSE FOR LIFE PRISONERS FOUND SUITABLE FOR PAROLE IN HEARINGS HELD BETWEEN JULY 1, 1987 AND JUNE 30, 1988

GENERAL CRIME FACTOR HIGHER THAN MATRIX VICTIM VULNERABLE CRIME LEADER, DOMINANT CRIMINAL HISTORY DID NOT TRY TO STOP CRIME WAS INVOLVED IN OTHER CRIMES SPECIAL VICTIM RELATIONSHIP POTENTIAL SERIOUS INJURY TO OTHERS STATUS: PAROLE/PROBATION/ESCAPE	0 3 2 2 2 0 1 2 1
SPECIFIC CIRCUMSTANCES FIRST DEGREE MURDER WANTON, SENSELESS, ETC CORPSE MUTILATED, ETC BODY HIDDEN; AVOIDED DETECTION VICTIMS POSSIBLE WITNESS TO AVOID DETECTION OF OTHER CRIME(S) USED EXPLOSIVE DEVICE MULTIPLE VICTIMS	0 1 0 0 0 0
SPECIFIC CIRCUMSTANCES KIDNAPPING MULTIPLE VICTIMS TAKE OR RANSOM \$25,000 OR MORE PUBLIC THREAT/PUBLIC OFFICIAL	0 0
OTHER CIRCUMSTANCES MISCELLANEOUS	2

TOTAL FOUND SUITABLE FOR PAROLE

USE OF FIREARM AND ENHANCEMENT FOR USE FOR LIFE PRISONERS FOUND SUITABLE FOR PAROLE IN HEARINGS HELD BETWEEN JULY 1, 1987 AND JUNE 30, 1988

FIREARM ENHANCEMENT IN MONTHS

	O MONTHS	24 MONTHS	MORE THAN 24 MONTHS	TOTAL
GUN USED	0	15	2	17
GUN NOT USED	14	0	0.	14
TOTAL NUMBER OF LIFE PRISONERS FOUND SUITABLE FOR PAROLE	14	15	2	31

NUMBER OF CONSECUTIVE OR CONCURRENT CRIMES AND ENHANCEMENTS FOR LIFE PRISONERS FOUND SUITABLE FOR PAROLE DURING HEARINGS HELD BETWEEN JULY 1, 1987 AND JUNE 30, 1988

OFFENSE	NONE	ONE	TWO	THREE	FOUR	FIVE	SIX OR MORE	TOTAL FOUND SUITABLE FOR PAROLE
				<u>.</u>				
FIRST DEGREE MURDER	15	4	. 3	0	0	0	0	22
SECOND DEGREE MURDER	3	0	1	0	0	0		4
KIDNAPPING	1 .	1	2	0	0	. 0	0	4
CONSPIRACY TO COMMIT MURDER	1	. 0		0	0	0	0	1
TOTAL	20	5	6	Q	0	0	0	31

CONSECUTIVE OR CONCURRENT CRIMES AND ENHANCEMENTS FOR LIFE PRISONERS CONVICTED OF FIRST DEGREE MURDER AND FOUND SUITABLE FOR PAROLE DURING HEARINGS HELD BETWEEN JULY 1, 1987 AND JUNE 30, 1988 BY TERM IN MONTHS

TERM	CONSPIRACY TO COMMIT MURDER	ROBBERY	DRUG OFFENSE	RECEIVING STOLEN PROP	POSSESSION OF FIREARM	BURGLARY	ASSAULT WITH DEADLY WEAPON	SODOMY	TOTAL
<u> </u>	1	. 1	——————————————————————————————————————	<u>-</u>	.	_	- 	-	2
6		-	1	1		·	- .	-	2
12	r Tanana a sa sa sa sa sa	-			1	2			3
24		_		· -	<u>-</u>	-	1	1 ,	2
36	·	_	·	· · · · · · · · · · · · · · · · · · ·	-	1	· · · · · · · · · · · · · · · · · · ·	.	1
	=	Time to the state of the state	- = -	· =	=	=		= '	==
	1	1	1	1	1	3 ·	1 .	1	10

CONSECUTIVE OR CONCURRENT CRIMES AND ENHANCEMENTS FOR LIFE PRISONERS CONVICTED OF SECOND DEGREE MURDER DER AND FOUND SUITABLE FOR PAROLE IN HEARINGS HELD BETWEEN JULY 1, 1987 AND JUNE 30, 1988

BY TERM IN MONTHS

TERM	P12022	ROBBERY	TOTAL
6	1	· · · · · · · · · · · · · · · · · · ·	.1 ,
18		1	. 1
	=	. =	. =
	1	. 1	2

CONSECUTIVE OR CONCURRENT CRIMES AND ENHANCEMENTS FOR LIFE PRISONERS CONVICTED OF K I D N A P P I N G AND FOUND SUITABLE FOR PAROLE DURING HEARINGS HELD BETWEEN JULY 1, 1987 AND JUNE 30, 1988 BY TERM IN MONTHS

TERM	USE OF DEADLY WEAPON	ROBBERY	TOTAL
_	1	-	1
36	·	3	3
	=	· • =	,= ,
	·	3	4

CONSECUTIVE OR CONCURRENT CRIMES AND ENHANCEMENTS
FOR LIFE PRISONERS CONVICTED OF A S S A U L T B Y L I F E P R I S O N E R
AND FOUND SUITABLE FOR PAROLE DURING HEARINGS HELD
BETWEEN JULY 1, 1987 AND JUNE 30, 1988
BY TERM IN MONTHS

TERM TOTAL

0

NUMBER OF PRIOR FELONY CONVICTIONS FOR LIFE PRISONERS FOUND SUITABLE FOR PAROLE DURING HEARINGS HELD BETWEEN JULY 1, 1987 AND JUNE 30, 1988

NUMBER OF PRIOR FELONY CONVICTIONS	FIRST DEGREE MURDER	SECOND DEGRE	E KIDNAPPING	ASSAULT BY LIFE PRISONER	CONSPIRACY TO COMMIT MURDER
NONE	21	4		0.	1
ONE	1	- 0 ·	0	0	0
ТWO	0	0	· · · · · 1 · · · ·	0	0
THREE	.0.	0	0	0	0
FOUR OR MORE	0	0	0	0	0
TOTAL FOUND SUITABLE FOR PAROLE	22	4	4	0	1

CONFINEMENT DATA

As of June 30, 1988, there were 171 life prisoners with a parole date. The mean and median years from date received in prison until currently established parole date are summarized in the statistical table on page 41. The table on page 42, on the other hand, gives the mean and median years from hearing date until currently established parole date.

The statistics on total term, post-conviction credits and total period of confinement established by the Board of Prison Terms panel for life prisoners found suitable for parole are shown on page 43.

The overall average period of confinement of the mean is 15.0 years and of the median is 14.9 years.

TIME FROM DATE RECEIVED IN PRISON UNTIL CURRENTLY ESTABLISHED PAROLE DATE (TIME WILL BE REDUCED BY FUTURE POST-CONVICTION CREDITS) FOR LIFE PRISONERS IN PRISON AS OF JUNE 30, 1988 WITH A PAROLE DATE

OFFENSE	MEAN (IN YEARS)	MEDIAH (IN YEARS)	NUMBER OF LIFE PRISONERS
FIRST DEGREE MURDER	16.0	15.4	150
SECOND DEGREE MURDER	15.4	15.6	3
KIDNAPPING	17.3	15.2	17
ASSAULT BY LIFE PRISONER	0.0	0.0	0
CONSPIRACY TO COMMIT MURDER	15.4	15.4	1
TOTAL NUMBER OF LIFE PRISONERS			171

TIME FROM HEARING DATE UNTIL CURRENTLY ESTABLISHED PAROLE DATE (TIME WILL BE REDUCED BY FUTURE POST-CONVICTION CREDITS) FOR LIFE PRISONERS IN PRISON AS OF JUNE 30, 1988 WITH A KNOWN HEARING DATE AND A PAROLE DATE

		NUMBER OF	
OFFENSE	MEAN (IN YEARS)	MEDIAN (IN YEARS)	LIFE PRISONERS
FIRST DEGREE MURDER	4.5	4.2	150
SECOND DEGREE MURDER	6.7	6.9	3
KIDHAPPING	6.5	5.5	17
ASSAULT BY LIFE PRISONER	0.0	0.0	0
CONSPIRACY TO COMMIT MURDER	3.1	3.1	1
TOTAL NUMBER OF LIFE PRISONERS			171

TOTAL TERM, POST-CONVICTION CREDITS, AND TOTAL PERIOD OF CONFINEMENT ESTABLISHED BY THE PANEL FOR PAROLE IN HEARINGS HELD BETWEEN JULY 1, 1987 AND JUNE 30, 1988

OFFENSE	M	EAN (IN YEARS)	MEDIAN (IN)	EARS)	NUMBER OF LIFE PRISONERS
FIRST DEGREE MURDER					
TOTAL TERM POST-CONVICTION CRE TOTAL PERIOD OF CON		17.9 2.8 15.0	18.0 3.0 14.8		22
SECOND DEGREE MURDER					
TOTAL TERM POST-CONVICTION CRE TOTAL PERIOD OF CON	EDITS IFINEMENT	19.3 2.7 16.6	19.0 2.9 16.1		4
KIDNAPPING					
TOTAL TERM POST-CONVICTION CRE TOTAL PERIOD OF CON	EDITS IFINEMENT	15.6 2.1 13.5	16.3 2.3 14.4		4
CONSPIRACY TO COMMIT MURDE	ER .				
TOTAL TERM POST-CONVICTION CRE TOTAL PERIOD OF CON	DITS FINEMENT	14.0 0.0 14.0	14.0 0.0 14.0		1 1 1 1 1 1 1 1 1 1 1 1 1 1 1 1 1 1 1

PAROLE DATA

The two tables on pages 45 and 46 show the number of life prisoners released to parole by offense, by county of commitment and by county of parole. Out of the 84 life prisoners released to parole, 30 (35.7%) were released to Los Angeles County, 6 (7.1%) each to Alameda, Sacramento and San Joaquin Counties. In terms of county of commitment, 27 (32.1%) were committed from Los Angeles County, 8 (9.5%) from Sacramento County, 6 (7.1%) from Alameda County and 5 (6.0%) each from Fresno, Kern, and San Diego Counties.

LIFE PRISONERS RELEASED TO PAROLE BETWEEN JULY 1, 1987 AND JUNE 30, 1988 BY COUNTY OF COMMITMENT AND OFFENSE

		OFFENSE	COUCDYDIAY TO	ACCAINT BY	
COUNTY OF COMMITMENT	FIRST DEGREE MURDER	KIDNAPPING	CONSPIRACY TO COMMIT MURDER	ASSAULT BY LIFE PRISONER	TOTAL
ALAMEDA	. .	1	0	·	6
CONTRA COSTA	3	. 0	0	. <u>,</u>	3
FRESNO	3 · · · · · · · · · · · · · · · · · · ·	1	1	0	5
KERN	4 -	0	1	0	5
LOS ANGELES	23	3	1	. 0	27
MARIN	1	0	0	C	1
MERCED	· · · · · · 2 · · · · · · · · · · · · · · · · · · ·	0	0 -	0	- 2
MONTEREY	1.	0	· • • • • • • • • • • • • • • • • • • •	0	• • 1 .
ORANGE	3	1	0	0	4
PLACER	2	0	0	0	2
RIVERSIDE	0	1	0	0	. 1 ,
SACRAMENTO	6	0	0	2	
SAN BERNARDINO	0	0	0	1	1
SAN DIEGO	5	0	0	0	 5
NIUDAOL NAS	2	0	0	0	2
SAN LUIS OBISPO	2	0 -	0	0	2
SAN MATEO	1	- · · · · · · · · · · · · · · · · · · ·	0	· O	1
SANTA BARBARA	1	· O	0	0	1
SANTA CLARA	2		0	0	3
STANISLAUS	1		0	0	1
TULARE	1		1		2
YOLO	1	. 0	0	0	I
TOTAL RELEASED	69	8	4	3 - 1 - 2 - 2 - 2 - 2 - 2 - 2 - 2 - 2 - 2	84
to the Western States	™ •	45			

15

LIFE PRISONERS RELEASED TO PAROLE BETWEEN JULY 1, 1987 AND JUNE 30, 1988 BY COUNTY OF PAROLE AND OFFENSE

		OFFENSE	COURDYDIAN TO	ACCAULT DV	
COUNTY OF PAROLE	FIRST DEGREE MURDER	KIDNAPPING	CONSPIRACY TO COMMIT MURDER	ASSAULT BY LIFE PRISONER	TOTAL
ALAMEDA	5	1	0	0	6
CONTRA COSTA	4	0	0	0	4
FRESHO	1	0 -	1		2
HUMBOLT	1	0 .	0	0 -	. 1
KERN	0	0	1	• 0 • • • • • •	1
LOS ANGELES	23	3	1	3	30
MONTEREY	1	0 .	0	· · · · · · · · · · · · · · ·	1
ORANGE	3	· · · · · · · · · · · · · · · · · · ·	0	0	3
PLACER	2	0	0	0	2
RIVERSIDE	2		0	. 0	3
SACRAMENTO	6	0	0	0	6
SAN DIEGO	3	0	0	0	3
SAN FRANCISCO	1	0	0	0	1
SAN JOAQUIN	6	0	· O · · · .	0	6
SANTA CLARA	· 2	1	0	0	3
SHASTA	1	0	0 .	0	1
SOLANO	2	1	0	0	· 3
SONOMA	0	0	· 1	0	• - 1
STANISLAUS		0	·	0	1
TULARE	1	0	, 0	0	1
VENTURA	1	0	9	0	. 1
UNKNOWN	3	1 - 1 - 1 - 1 - 1 - 1 - 1 - 1 - 1 - 1 -	0	0	4
TOTAL RELEASED	69	8	4	3	84