SPECIAL CHILD ABUSE REPORT

CRIMES AGAINST CHILDREN

}

U.S. Department of Justice National Institute of Justice 124412

This document has been reproduced exactly as received from the person or organization originating it. Points of view or opinions stated in this document are those of the authors and do not necessarily represent the official position or policies of the National Institute of Justice.

Permission to reproduce this copyrighted material has been granted by

Governor's Juvenile Justice

Advisory Committee (Washington State) to the National Criminal Justice Reference Service (NCJRS).

Further reproduction outside of the NCJRS system requires permission of the copyright owner.

A cooperative project of:

The Governor's Juvenile Justice Advisory Committee Washington Association of Sheriffs and Police Chiefs Office of the Attorney General

TABLE OF CONTENTS

	Page #
Introduction	1
Study Committee	2
Study Design and Methods	3
Study Results	5
Summary	7
Data	8
Physical Abuse	23
Homicide	29
Aggravated Assault	32
Simple Assault	37
Sexual Abuse	42
Rape	48
Statutory Rape	53
Molesting (Indecent Liberties)	57
Incest	62
Indecent Exposure	66
Prostitution	70
Pornography	74
Neglect	77
Abandonment	83
Neglect	87
Failure to Provide	92
Appendix A	96
Appendix B	105
Appendix C	109

LIST OF TABLES

ť

			Page	#
Table	1	Total of All Abuse Reports	10	
Table	2	Abuse by County	14	
Table	3	Abuse by Victim Age	18	
Table	4	Abuse by Relationship	20	
Table	5	Homicide	31	
Table	6	Aggravated Assault	34	
Table	7	Simple Assault	39	
Table	8	Rape	50	
Table	9	Statutory Rape	55	
Table	10	Molesting	59	
Table	11	Incest	64	
Table	12	Indecent Exposure	68	
Table	13	Prostitution	72	
Table	14	Pornography	76	
Table	15	Abandonment	85	
Table	16	Neglect	89	
Table	17	Failure to Provide	94	

LIST OF GRAPHS

		Page	Ħ
Graph 1	Abuse by County	15	
Graph 2	Abuse by County (without King County).	17	
Graph 3	Abuse by Victim Age	19	
Graph 4	Abuse by Relationship	22	
Graph 5	Physical Abuse by Type	25	
Graph 6	Physical Abuse by Victim Age	26	
Graph 7	Physical Abuse by Relationship	27	
Graph 8	Physical Abuse by County	28	
Graph 9	Sexual Abuse by Type	44	
Graph 10	Sexual Abuse by Victim Age	45	
Graph 11	Sexual Abuse by Relationship	46	
Graph 12	Sexual Abuse by County	47	
Graph 13	Neglect by Type	79	
Graph 14	Neglect by Victim Age	80	
Graph 15	Neglect by Relationship	81	
Graph 16	Neglect by County	82	

I. INTRODUCTION

It is commonly known that child maltreatment is a major problem in Washington. What is not known is the exact nature of the problem. The answer to the question of who is doing what to whom is important for policy makers at the state and local levels. It is only with a clear understanding of the relationships involved that effective prevention and intervention programs can be developed.

How we treat our children determines what kind of society we are. There is a well established correlation between how children are treated and what kind of adults they become. The Governor's Juvenile Justice Advisory Committee (GJJAC) has had a long term interest in the maltreatment of children because the relationship between child maltreatment and later delinquent behavior has also been well established. Children who are the victims of violence often grow up to become delinquent, so anything that successfully addresses violence against children will work to reduce later criminal activity.

In 1986 the GJJAC retained Gordon Bunker, law enforcement consultant, to review data kept by local law enforcement agencies on contacts with juveniles. In the course of his review, Mr. Bunker discovered that a great deal of information is kept locally on crimes against children. Local law enforcement agencies expressed interest in the availability of specific data about this widely acknowledged but little studied problem. There has traditionally been no central repository for data about crimes against children. The information has not been available to state policy makers in distinct and separate form. Information about crimes against children are grouped with crimes against adults when entered into the Uniform Crime Reporting data base.

In 1987 the chair of the GJJAC ordered the creation of a special ad hoc committee on child abuse reports to law enforcement. The purpose of the committee was to devise a method by which information on crimes against children could be collected and analyzed. The mission of the committee was not to pursue a hypothesis about the data, but rather to determine what child abuse data is available in each community. Because of the interest of local law enforcement agencies, the Washington Association of Sheriffs and Police Chiefs expressed willingness to the agency responsible for making local information available in a form that could be used by public policy makers. They requested and received permission from their membership to take a leadership role in this project. Funding assistance was provided by the GJJAC. The Attorney General's Office supported the project by offering the resources of its information services section to review and analyze the collected information.

-1-

II. STUDY COMMITTEE

Jim Teverbaugh,	Chair of the ad hoc committee
Jim leverbaugh,	Member - GJJAC
Bev Ickes,	Supervisor Uniform Crime Reporting Section Washington Association of Sheriffs and Police Chiefs
Bob Keppel,	Chief Criminal Investigator Office of the Attorney General
Rose Marie Ulmer,	President Law Enforcement Information and Records Association
Judy DeMello,	Police Records Manager Seattle Police Department
Robyn Cyr,	Victim-Witness Services Administrator Yakima County Prosecuting Attorney's Office
Steven Kernes,	Sheriff Clallam County
Kip Tokuda,	Executive Director Washington Council for Prevention of Child Abuse and Neglect
Rick Winter,	Program Manager Child Protective Services Division of Children and Family Services

Department of Social and Health Services

Staff support to the committee was provided by:

Jack Ickes, Program Coordinator Governor's Juvenile Justice Advisory Committee

-2-

Bob Mosebar, Programmer/Analyst Office of Information Services Office of the Attorney General

III. STUDY DESIGN AND METHODS

This is a study of reports of crimes against children reported to local law enforcement agencies in Washington from January 1, 1988 through June 30, 1988. The universe of what happens to children that is dangerous and destructive can be conceptualized as a large box. The box contains two major categories; unintentional injuries and inflicted injuries. In the inflicted injury category are three smaller boxes; inflicted injuries that do not violate community standards, inflicted injuries that are proven to be damaging to the child's health, well-being or safety (those that fall under the purview of RCW 26.44) and inflicted injuries that violate criminal statutes. Please see figure 1 below.

DANGER TO CHILDREN

UNINTENTIONAL INJURIES INFLICTED INJURIES	ed injuries that fall under the Violations of RCW 26.44 RCW 9/9A	of
UNINTENTIONAL INJURIES	INFLICTED INJURIES	
UNINTENTIONAL INJURIES		
	UNINTENTIONAL INJURIES	

Figure 1

- 3-

The problem of the maltreatment of children can be further segmented in a variety of ways. There is a pool of acts destructive to children and known only to the parties involved. These situations are not reported to either local law enforcement or state Child Protective Services. The extent of this pool of unreported incidents is unknown. Another pool of incidents of child abuse are reported to Child Protective Services. These incidents may or may not constitute an alleged violation of relevant criminal statutes codified in RCW 9 or 9A. Some sources reported that this pool may have involved as many as 20,000 children during the period of this study. A third pool is that of those incidents reported to both local law enforcement and state Child Protective Services. It is unknown how many of the incidents analyzed in this study also involved Child Protective Services.

The Governor's Juvenile Justice Advisory Committee (GJJAC), having recognized the need for reliable data on child abuse reports handled by law enforcement agencies directed its staff to organize an ad hoc committee to develop the methods and processes by which such a study could be conducted.

The committee proceeded to develop a three step protocol to achieve it's goals. Step 1 was to create a data collection device. To minimize confusion the data collection form was constructed to be similar to the supplemental homicide data form currently in use by local law enforcement agencies. A copy of the guidelines and data collection form are included as Appendix A.

Step 2 of the protocol began when the Washington Association of Sheriffs and Police Chiefs requested that their membership participate in the study. Of the approximately 175 agencies that participate in Uniform Crime Reporting, 146 (83%) were involved in this study. The study includes data from 80% of the population base of Washington. Participating agencies by county are listed in Appendix B.

Step 3 of the protocol was to analyze the data reported by local law enforcement agencies. The Washington Association of Sheriffs and Police Chiefs hired a data entry person with experience in the Uniform Crime Reporting system. A priority of the committee was to insure that the study was based on reliable data. Some of the reports received involved school yard fights and other incidents that are not generally considered child abuse. Any questionable report was eliminated from the data base. Of the 5,647 incidents reported during the study period, 323 were deleted and not analyzed. The Office of the Attorney General supported the study by providing data analysis services.

-4-

IV. STUDY RESULTS

While it was not in the domain of the ad hoc committee to make comparative conclusions about the results of the study, the data are compelling and disturbing. Highlights of the results include:

*Of the 5,324 incidents analyzed:

- 1,701 were physical abuse (homicides, aggravated assaults, and simple assaults);
- 2,485 were sexual assaults (incest, rape, indecent exposure, molestation, statutory rape, child prostitution, and child pornography);

and 1,138 were neglect (failure to provide a safe environment, neglect, and abandonment).

*Within the physical abuse category:

there were 11 homicides, all of the victims were age 7 or under.

The 13 alleged offenders included 4 fathers, 4 mothers, 1 brother, 1 father's girlfriend, 1 mother's boyfriend, 1 babysitter and 1 unknown.

there were actually 13 homicides of children statewide during the study period. The two not included in the study data base occurred in agencies which did not participate in this study.

*There were 515 aggravated assaults also in the category.

The 468 alleged offenders included 149 fathers, 177 mothers, 23 stepfathers, 30 mother's boyfriends and 10 acquaintances.

*There were 1,168 victims of simple assault.

Alleged offenders included 325 fathers, 324 mothers, 88 stepfathers, 15 stepmothers, 108 mother's boyfriends and 72 other known persons.

*In the sex abuse category there were 2,485 victims.

1,585 incidents of child molestation were included.

-5-

The alleged offender profile includes 231 fathers, 218 acquaintances, 153 other known persons, 108 stepfathers, 92 mother's boyfriends, 85 babysitters and 84 unknown persons.

550 children were rape victims.

- the 491 alleged offenders included 98 acquaintances, 35 babysitters, 42 mother's boyfriends, 34 neighbors, 48 stepfathers and 58 other known persons.
- Of the 198 incest victims, 181 were female and 17 male.
 - Alleged incest offenders were overwhelmingly male, 163 of 165.
 74 were fathers, 49 brothers, and 5 grandfathers.
- 77 children were victims of indecent exposure.
- 83 children were statutory rape victims.
- 16 children were victims of child pornography.

*Law Enforcement investigated 1,138 allegations of neglect.

- Mothers dominated the alleged offender profile of neglect cases.
- Of the 334 failure to provide a safe environment reports, 162 of the 251 alleged offenders were mothers and 51 were fathers.
- The 635 neglect incidents included 328 mothers, 78 fathers, 11 mother's boyfriends and 10 other relatives.
- There were 175 victims of abandonment; 96 of the 116 alleged offenders were mothers, 12 were fathers.

V. SUMMARY

Little was known about the subset of child maltreatment that involved law enforcement until the release of this study. The scope of the larger problem includes those families with whom state Child Protective Services is concerned as well as those that come to the attention of law enforcement. It could have been predicted that law enforcement is primarily concerned with assaults by persons not acting in the role of parent or care giver. Had that prediction been made, it would have been wrong.

It is clear from this study that the major source of risk to children in Washington comes from within the family and from other known persons. Stranger-related assaults comprise a small portion of what happens to children that damages them. It is also clear that other known persons and fathers emerge as the principle alleged offenders in sexual assault related incidents. Mothers emerge more often in neglect-related incidents. A surprising number of mothers also emerged as alleged offenders in physical assault related incidents.

Based on this study it is possible to develop a first generation risk rate for children in Washington. By taking the incidents for each county and factoring in the percent of the population of the county represented by participating agencies and comparing that information to the number of children in the county, a chart of risk can be created. That chart is included as Appendix C. It must be kept in mind, when viewing the data presented in this report, that the study collected data on three distinct subjects: incidents, victims and offenders. Totals, therefore, cannot be comparable.

For example, one incident involved 11 victims and 7 offenders, obviously producing different totals for the three categories. In all offense tables throughout this report the following codes may be used in Victim's Age listings:

NB - birth to one week

٧

BB - one week to one year

Victim's Age reporting guidelines are included in Appendix A.

TABLE 1

CHILD ABUSE REPORTED TO LAW ENFORCEMENT AGENCIES January 1, 1988 to June 30,1988 Total of All Abuse Reports

4546 Total

Victims	Offender	3	
2020 Males	3054 Males		
3242 Females	1397 Females		
62 Unknown	95 Unknown		
5324 Total	4546 Total		
Victim's Race:	Offender'	s Race:	
528 Black	412 Black		
3814 White	3127 White		
128 Native American	114 Native Ame	Prican	
94 Asian	74 Asian		
760 Unknown	819 Unknown		
5324 Total	4546 Total		
Victim's Age:	Offender'	s Age:	
192 NB or BB	1 Age 5		29 Age 44
225 Age 1	3 Age 6		25 Age 45
354 Age 2	6 Age 7		24 Age 46
395 Age 3	12 Age 8		20 Age 47
329 Age 4	14 Age 9		12 Age 48
376 Age 5	24 Age 10		11 Age 49
335 Age 6	34 Age 11		27 Age 50
336 Age 7	50 Age 12		16 Age 51
307 Age 8	76 Age 13		9 Age 52
287 Aga 9	85 Age 14		12 Age 53
331 Age 10	71 Age 15		4 Age 54
287 Age 11	73 Age 16		17 Age 55
290 Age 12	77 Age 17		10 Age 56
272 Age 13	70 Age 18		6 Age 57
300 Age 14	99 Age 19		9 Age 58
245 Age 15	103 Age 20		13 Age 59
185 Age 16	92 Age 21		10 Age 60
139 Age 17	103 Age 22		6 Age 61
14 Age 18	89 Age 23		5 Age 62
125 Unknown	97 Age 24		3 Age 63
5324 Total	106 Age 25		6 Age 64
	98 Age 26		10 Age 65
	87 Age 27		3 Age 66
	88 Age 28		4 Age 67
	97 Age 29		9 Age 68
	165 Age 30		4 Age 69
	99 Age 31		9 Age 70
	91 Age 32		2 Age 71
	90 Age 33		4 Age 72
	87 Aga 34		1 Age 73
	115 Age 35		2 Age 74
	69 Age 36		3 Age 75
	51 Age 37		2 Age 76
	60 Age 38		2 Age 77
	56 Age 39		1 Age 78
	104 Age 40		1 Age 79
	47 Age 41		1 Age 87
	30 Age 42		1 Age 90
	37 Age 43		1457 Unknown

-10-

TABLE 1 (cont.)

Relationships:

407 Aquaintance

19 Aunt

175 Baby-sitter

160 Brother 954 Father

13 Father's Girlfriend

33 Foster-Parent

90 Grandfather

25 Grandmother

25 Granunomo

1117 Mother

298 Mother's Boyfriend

159 Neighbor

292 Other known

157 Other Relative

287 Step-Father

12 Sister

26 Step-Mother

44 Stranger

149 Uncle

129 Unknown

4546 Total

Jurisdiction: 4 ADAMS CO. 6 OTHELLO **1 RITZVILLE** 8 ASOTIN CO. 11 CLARKSTON 23 BENTON CO. **17 KENNEWICK 8 RICHLAND** 9 PROSSER 6 BENTON CITY 19 CHELAN CO. 26 CLALLAM CO. 54 PORT ANGELES 8 FORKS **3 SEQUIM** 10 CAMAS 119 VANCOUVER 7 WASHOUGAL 1 DAYTON 6 COWLITZ CO. 17 KELSO 75 LONGVIEW 3 CASTLE ROCK 3 WOODLAND 2 DOUGLAS CO. 1 EAST WENATCHEE 4 FERRY CO. 1 REPUBLIC 2 FRANKLIN CO. 1 CONNELL 1 GARFIELD CO. 25 GRANT CO. **1 EPHRATA** 2 QUINCY 26 GRAYS HARBOR CO. 23 ABERDEEN **13 ELMA** 3 HOQUIAM 1 MONTESANO 2 OCEAN SHORES 2 WESTPORT 9 OAK HARBOR 13 JEFFERSON CO. 7 PORT TOWNSEND 932 KING CO. 66 AUBURN **21 BELLEVUE 5 BOTHELL 10 ENUMCLAW** 2 ISSAQUAH **5 KIRKLAND** 1 MERCER ISLAND 6 REDMOND

TABLE 1 (cont.)

31 RENTON 8 ALGONA 2 BLACK DIAMOND 6 CARNATION **15 DES MOINES** 2 PACIFIC **4 SNOQUALMIE 8 TUKWILA 4 PORT OF SEATTLE** 628 SEATTLE 42 BREMERTON 1 POULSBO 8 KITTITAS CO. 9 ELLENSBURG 1 CLE ELUM 14 KLICKITAT CO. 2 GOLDENDALE 44 LEWIS CO. **5 CHEHALIS** 3 LINCOLN CO. 6 DAVENPORT 44 MASON CO. 6 SHELTON 27 OKANOGAN CO. 1 COULEE DAM 5 PACIFIC CO. 4 PEND OREILLE CO. 6 PUYALLUP 1 SUMNER 285 TACOMA 6 FIFE 4 MILTON 4 STEILACOOM **16 BONNEY LAKE** 5 SAN JUAN CO. 14 SKAGIT CO. 9 ANACORTES **25 MOUNT VERNON** 5 SEDRO WOOLLEY **2 BURLINGTON** 10 SKAMANIA CO. 186 SNOHOMISH CO. 10 EDMONDS 73 EVERETT 30 LYNWOOD **30 MOUNTLAKE TERRACE** 3 MONROE 3 SULTAN 57 SPOKANE CO. 5 CHENEY **173 SPOKANE** 4 CHEWELAH 2 COLVILLE

(cont. next page)

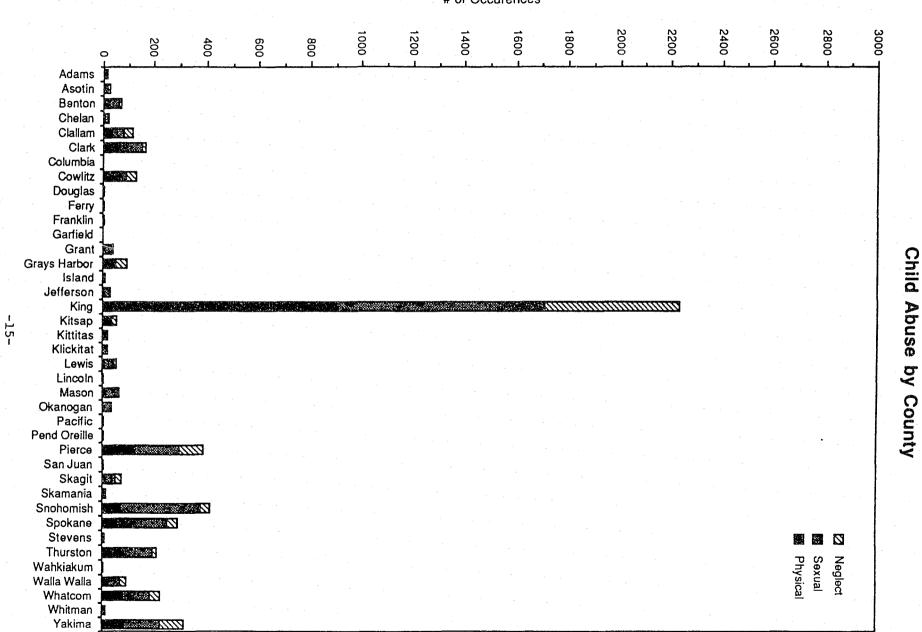
TABLE 1 (cont.)

Juridiction (cont): 121 THURSTON CO. 8 OLYMPIA 8 TUMWATER 28 LACEY 4 WAHKIAKUM CO. 4 WALLA WALLA CO. 59 WALLA WALLA 8 COLLEGE PLACE 72 WHATCOM CO. 95 BELLINGHAM **5 FERNDALE 1 LYNDEN** 9 WHITMAN CO. 1 PULLMAN 103 YAKIMA CO. **35 GRANDVIEW** 8 UNION GAP 78 YAKIMA 1 SELAH

4177 Total

Child Abuse and Neglect Abuse by County

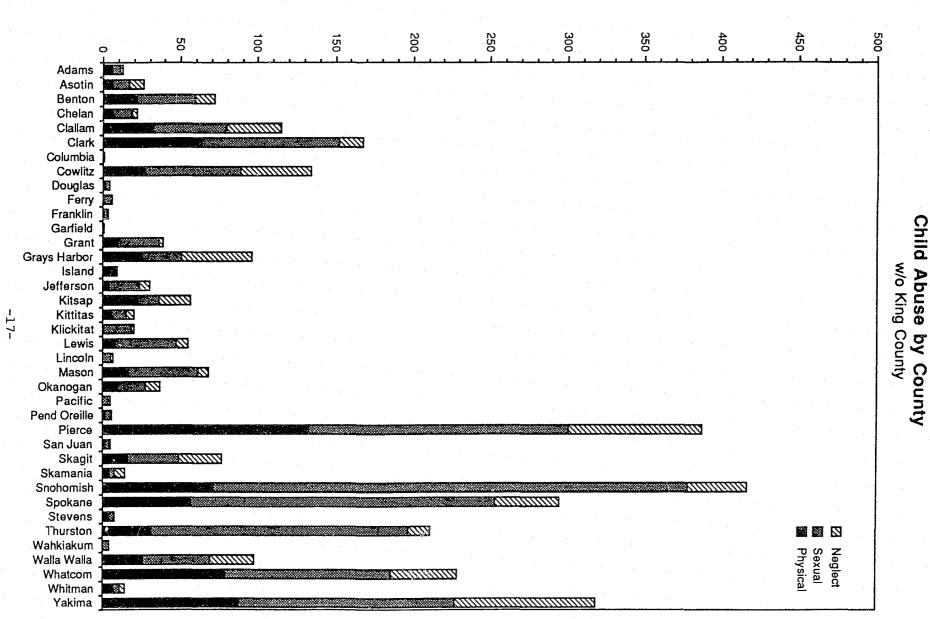
County	Physical	Sexual	Nealect	Totals
Adams	6	5	2	13
Asotin	6	11	9	26
Benton	22	37	13	72
Chelan	6	13	3	22
Clallam	32	47	36	115
Clark	63	89	15	167
Columbia	0	1	0	1
Cowlitz	27	62	45	134
Douglas	2	2	0	4
Ferry	1	5	0	6
Franklin	1	2	0	3
Garfield	1	0	0	1
Grant	9	27	3	39
Grays Harbor	25	26	45	96
Island	8	1	0	9
Jefferson	3	21	6	30
King	906	801	526	2233
Kitsap	23	1 3	21	57
Kittitas	6	9	5	20
Klickitat	1	18	1	20
Lewis	8	39	8	55
Lincoln	0	5	2	7
Mason	17	45	6	68
Okanogan	9	19	9	37
Pacific Band Orailla	0	5	0	5
Pend Oreille	2	4	0	6
Pierce	133	168	87	388
San Juan	2	2		5
Skagit Skamania	16 4	33 4	28 6	77
Snohomish	71	307	39	417
	57	196	42	295
Spokane Stevens	3	5	42	295
Thurston	31	166	14	211
Wahkiakum	0	4	0	4
Walla Walla	26	43	29	98
Whatcom	79	107	43	229
Whitman	7	4	3	14
Yakima	88	139	91	318
Totals	1701	2485	1138	5324



of Occurences

GRAPH 1

King County generates such large numbers of cases that other counties appear to lose significance when shown on a graph scaled to accommodate the King County reports. Therefore, a second graph, excluding King, was produced. This makes it possible to see, for example that the number of occurrences in Snohomish, Pierce or Yakima exceeds that of Spokane by a fairly substantial margin. Similarly, one can assume that if Pierce County agencies had reported at anywhere near the same rate as Snohomish County agencies, that the former would clearly have far exceeded the latter in number of occurrences.



of Occurences

GRAPH 2

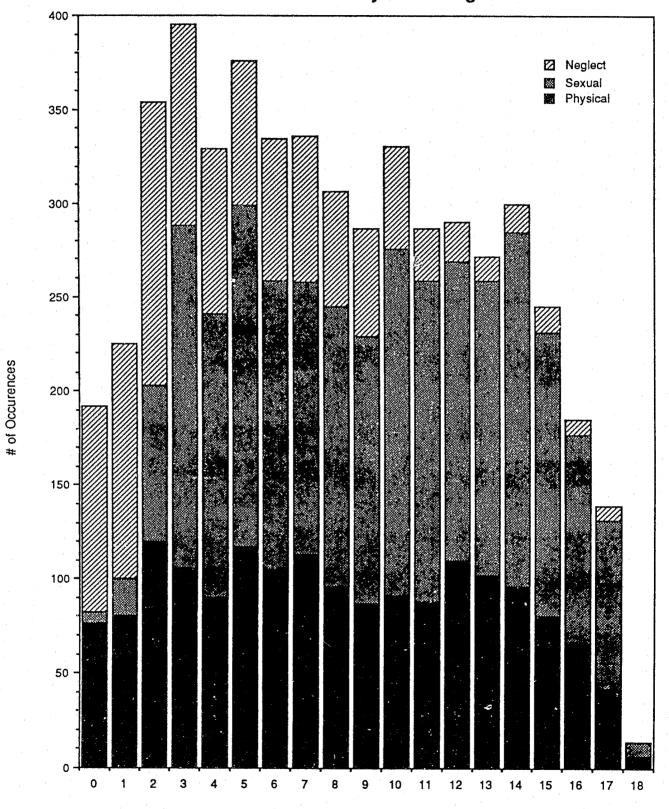
Victim Age	Physical	Sexual	Nealect	Totals
0	76	6	110	192
1	80	20	125	225
2	120	83	151	354
3	106	182	107	395
4	90	151	88	329
5	117	182	77	376
6	105	154	76	335
7	113	145	78	336
8	96	149	62	307
9	87	142	58	287
10	91	185	55	331
11	88	171	28	287
12	110	159	21	290
13	102	157	13	272
14	96	189	15	300
15	80	151	14	245
16	66	111	8	185
17	42	90	7	139
18	6	8	0	14
Unknown	30	50	45	125
Totals	1701	2485	1138	5324

Child Abuse and Neglect Abuse by Victim Age

-18-

GRAPH 3

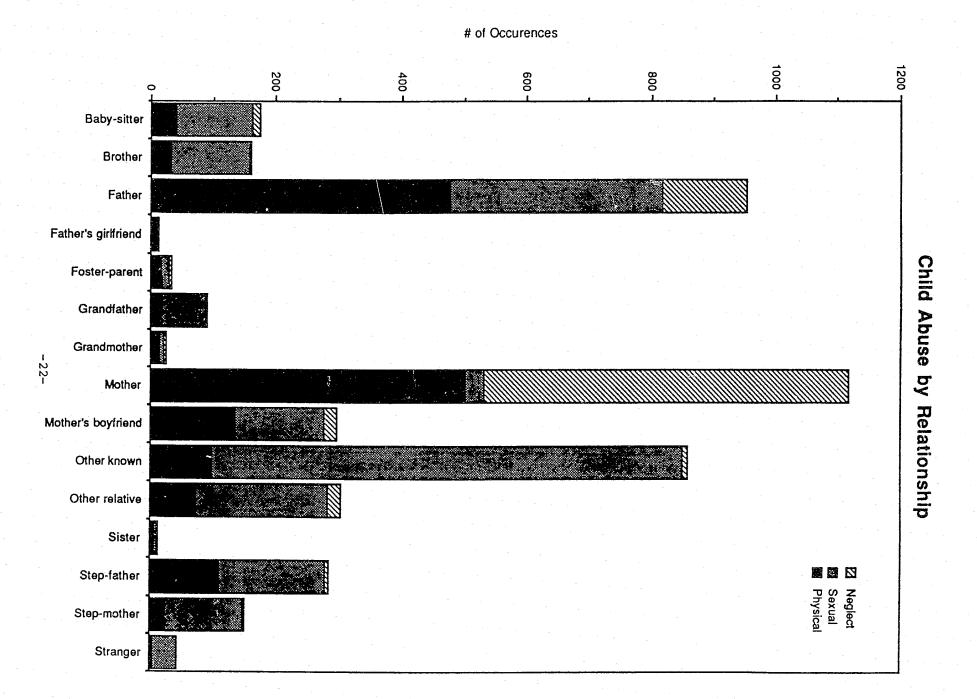
Child Abuse by Victim Age



Victim Age

CHILD ABUSE BY RELATIONSHIP

To show the significance of the non-family member in reported cases of child abuse, particularly sexual abuse, we combined the categories: neighbor, acquaintance and other known into a single "Other Known" category and bar on Graph 3. While "Other Known" accounts for only six percent of physical abuse cases and a mere one percent of neglect cases, it is the largest single offender category for sexual abuse, 35% of reported cases.



GRAPH 4


PHYSICAL ABUSE

PHYSICAL ABUSE

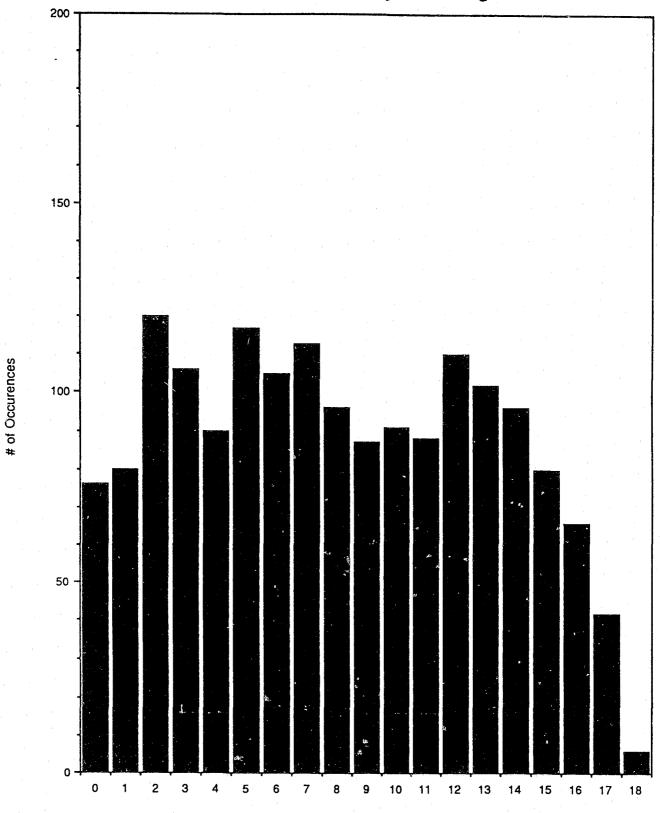
Within the physical abuse category there were 11 homicides. All of the victims were age 7 or under. The 13 alleged offenders included 4 fathers, 4 mothers, 1 brother, 1 father's girlfriend, 1 mother's boyfriend, 1 babysitter and 1 unknown. There were actually 13 homicides of children statewide during the study period. The two not included in this data base occurred in jurisdictions covered by agencies which did not participate in this study.

There were 515 aggravated assaults also in this category. The 468 alleged offenders included 149 fathers, 177 mothers, 23 stepfathers, 30 mother's boyfriends and 10 acquaintances.

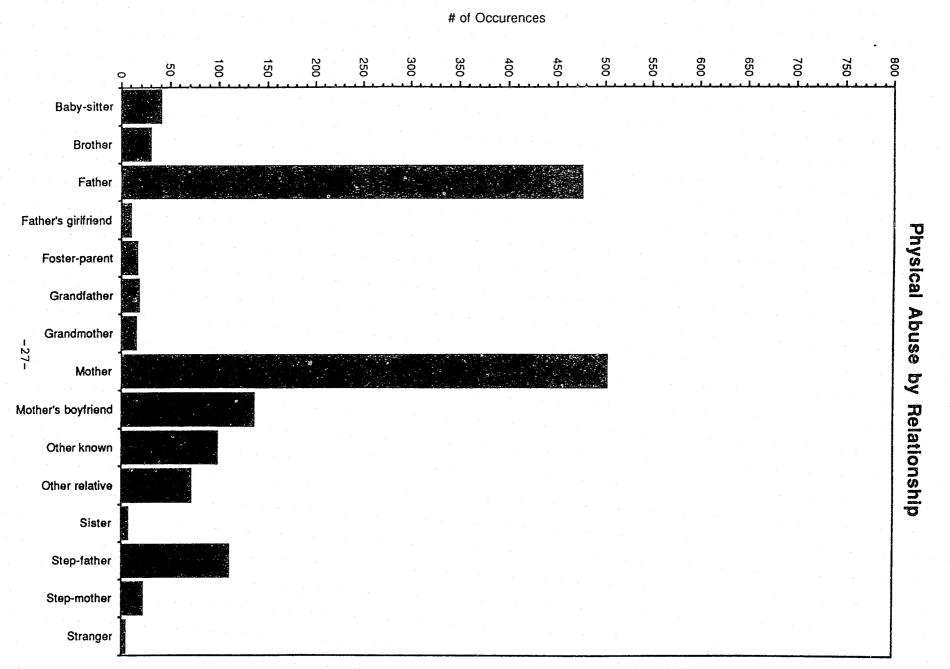
There were 1,186 victims of simple assault. The 1,102 alleged offenders included 325 fathers, 324 mothers, 88 stepfathers, 15 stepmothers, 108 mother's boyfriends and 72 other known persons.

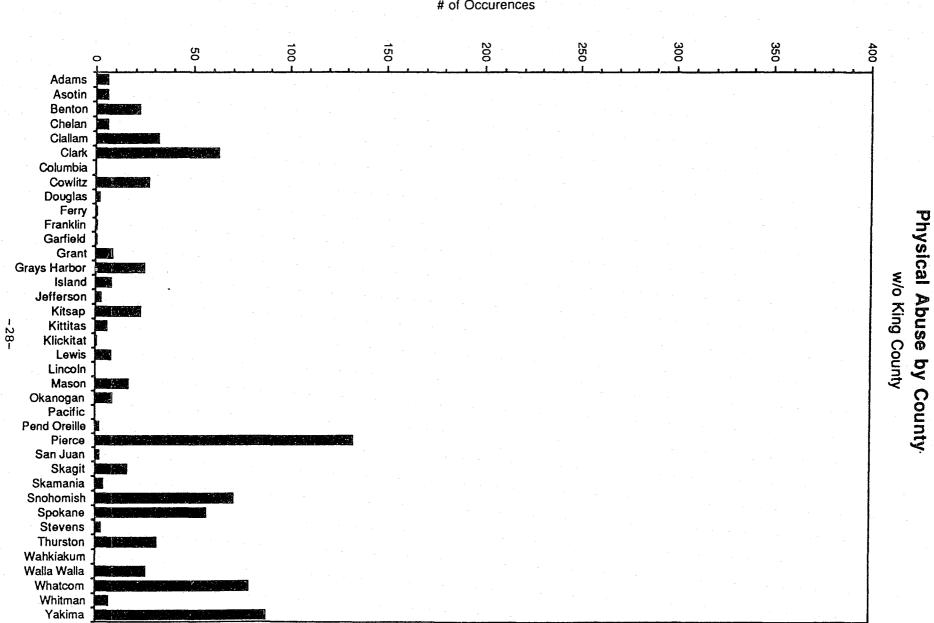


Physical Abuse by Victim Age



Victim Age





of Occurences

HOMICIDE

"...the unlawful and malicious killing of one human being by another; any killing done while committing another felony."

"A person is guilty of homicide by abuse if, under circumstances manifesting an extreme indifference to human life, the person causes the death of a child or person under sixteen years of age..., and the person has previously engaged in a pattern or practice of assault or torture of said child..." (RCW 9A.32).

HOMICIDE

As pointed out in the Summary, all of the juvenile victims of homicide during the reporting period were age 7 or younger.

All alleged homicide offenders were age 30 or younger; 5 were under 21.

In 9 of the 12 instances in which the identity of the alleged offender has known, the offender was a member of the victim's immediate family. In two of the three remaining instances the alleged offenders were "mother's boyfriend" and "father's girlfriend."

CHILD ABUSE REPORTED TO LAW ENFORCEMENT AGENCIES

January 1, 1988 to June 30,1988

Homicide

Victims

- 6 Males
- 5 Females
- 0 Unknown
- 11 Total

Victim's Race:

- 5 Black
- 6 White
- 0 Native American
- 0 Asian
- 0 Unknown
- 1 1 Total

Victims' ages:

- 5 NB or BB
- 1 Age 1
- 1 Age 2
- 3 Age 3
- 1 Age 7
- 0 Unknown 11 Total

Offenders

- 6 Males
- 6 Females
- 1 Unknown
- 13 Total

Offender's Race:

- 5 Black
- 7 White
- 0 Native American
- 0 Asian
- 1 Unknown
- 13 Total

Offenders' ages:

- 1 Age 15
- 1 Age 17
- 3 Age 20
- 1 Age 21
- 1 Age 23
- 1 Age 24
- 1 Age 25
- 1 Age 26 1 Age 29
- 1 Age 30
- 1 Unknown
- 13 Total
- 4 Father

1 Brother

- 1 Mother's Boyfriend
- 4 Mother
- 1 Unknown

13 Total

Jurisdiction: 1 VANCOUVER **1 OAK HARBOR** 3 KING CO. 1 AUBURN **1 SEATTLE 3 TACOMA 1 SPOKANE** 11 Total

- **Relationships:** 1 Baby-sitter
- 1 Father's Girlfriend

AGGRAVATED ASSAULT

"Serious physical injury by other than accidental means, which causes death, disfigurement, major skin bruising, impairment of physical or emotional health or loss or impairment of any bodily functions. (Examples: broken bones, fractured skull, burst spleen, blindness from shaking, immersion burns.")

AGGRAVATED ASSAULT

· 8

More than one-third of reported victims were less than six years old.

There appears to be a very significant decline in aggravated assault victimizations beyond the age of 14.

Seattle/King County, with about one-third of the state's juvenile population covered by the reporting agencies, accounted for about 53% of the reported cases.

Blacks were disproportionately represented among both victims (16.1%) and offenders (16.5%). Blacks constitute about 3% of the states population.

The younger offenders included in this table were alleged to have assaulted infants or very young children. Inclusion of a young offender does not indicate one who had injured a peer.

Instances of aggravated assault involved a much broader span of victim/offender relationships than did homicide, but it is evident that serious assaults, like homicides, tend to be a family affair. Less than 10% of reported aggravated assaults were allegedly perpetrated by someone outside the extended family.

-33-

CHILD ABUSE REPORTED TO LAW ENFORCEMENT AGENCIES

January 1, 1988 to June 31, 1988

Aggravated assault

	Victims
281	Males
225	Females
7	Unknown
513	Total

Offenders 239 Males 209 Females 18 Unknown 466 Total

	Victim's	Race:
83	Black	
321	White	
10	Native Am	erican
4.0	Antom	

an 18 Asian 81 Unknown 513 Total

Victim's 31 NB or Bi 29 Age 1 32 Age 2 32 Age 3 20 Age 4 43 Age 5 36 Age 6 35 Age 7 37 Age 8 33 Age 9	
28 Age 10	
17 Age 11	
41 Age 12	
35 Age 13	
22 Age 14	
19 Age 15	
8 Age 16	
6 Age 17	
9 Unknow	n .
513 Total	

	Offender's	Raco:
76	Black	
263	White	
12	Native Americ	an
13	Asian	
102	Unknown	

Offender's	Ade:	
2 Age 9		17 Age 33
1 Age 10		15 Age 34
2 Age 11		9 Age 35
1 Age 13		10 Age 36
2 Age 14		8 Age 37
1 Age 15		6 Age 38
4 Age 17		7 Age 39
7 Age 18		14 Age 40
8 Age 19		10 Age 41
8 Age 20		2 Age 42
6 Age 21		2 Age 43
10 Age 22		1 Age 44
11 Age 23		1 Age 45
13 Age 24		2 Age 46
14 Age 25		1 Age 47
6 Age 26		2 Age 48
10 Age 27		3 Age 50
6 Age 28		1 Age 51
9 Age 29		1 Age 53
12 Age 30		2 Age 55
11 Age 31		2 Age 56
14 Age 32		1 Age 57
		1 Age 59
		190 Unknown
		466 Total

TABLE 6 (cont.)

Relationships:

10 Acquaintance

7 Aunt

7 Brother

7 Baby-sitter

149 Father

4 Father's Girlfriend

2 Foster-Parent

3 Grandfather

4 Grandmother

30 Mother's Boyfriend

177 Mother

1 Neighbor

7 Other known

4 Other Relative

23 Step-Father

1 Sister

7 Step-Mother

1 Uncle

22 Unknown

TABLE 6 (cont.)

Jurisdiction: 5 BENTON CO. 2 KENNEWICK **1 PROSSER 2 BENTON CITY** 3 CHELAN CO. 4 CLALLAM CO. **1 FORKS** 1 SEQUIM 3 CAMAS **13 VANCOUVER** 2 COWLITZ CO. **5 LONGVIEW** 1 FRANKLIN CO. 1 GARFIELD CO. 2 GRANT CO. **1 ABERDEEN 1 OCEAN SHORES 2 OAK HARBOR** 1 JEFFERSON CO. 80 KING CO. 9 AUBURN **4 BELLEVUE** 2 ENUMCLAW 1 ISSAQUAH **1 KIRKLAND** 1 REDMOND **8 RENTON 1 ALGONA 4 DES MOINES 116 SEATTLE 3 BREMERTON** 1 POULSBO

2 ELLENSBURG 3 LEWIS CO. 5 MASON CO. 2 OKANOGAN CO. 1 PEND OREILLE CO. **1 PUYALLUP 1 SUMNER** 33 TACOMA 2 FIFE **1 BONNEY LAKE** 2 SAN JUAN CO. **1 MOUNT VERNON 1 SEDRO WOOLLEY** 5 SNOHOMISH CO. **7 EVERETT** 1 LYNWOOD **2 MOUNTLAKE TERRACE** 2 MONROE 8 SPOKANE CO. **15 SPOKANE 1 COLVILLE 4 THURSTON CO. 1 OLYMPIA** 2 LACEY **5 WALLA WALLA** 6 WHATCOM CO. **5 BELLINGHAM 1 FERNDALE** 1 WHITMAN CO. 13 YAKIMA CO. **5 GRANDVIEW** 2 UNION GAP 8 YAKIMA 431 Total

-36-

۰.

SIMPLE ASSAULT

"Simple assault resulting in minor physical injury not requiring hospital treatment (excluding reasonable parental discipline which is not injurious to a child's health.)"

SIMPLE ASSAULT

As indicated in the definition, any instances in which assault against a child might be considered "reasonable parental discipline" were deleted from the data base.

One-third of the victims of simple assault were under six years of age.

Simple assault, like other forms of physical abuse, tends to be perpetrated within the extended family. Mothers and fathers accounted for nearly 60% of the cases of alleged simple assault. Family members (including father's girlfriend and mother's boyfriend) accounted for about 90% of the reported cases.

Males were the alleged offender in a greater proportion of the simple assault cases (58.3%) than in other forms of physical abuse.

King County/Seattle accounted for 54% of the reported cases.

CHILD ABUSE REPORTED TO LAW ENFORCEMENT AGENCIES

January 1, 1988 to June 30,1988

Simple Assault

Victims

618 Males 555 Females 4 Unknown

1177 Total

638 Males 430 Females 26 Unknown 1094 Total

Victim's Race:

86 Black 811 White 23 Native American 37 Asian 220 Unknown 1177 Total

Victim's	Age:
40 NB or BB	-
50 Age 1	
87 Age 2	
71 Age 3	
70 Age 4	
74 Age 5	
69 Age 6	
77 Age 7	
59 Age 8	
54 Age 9	
63 Age 10	
71 Age 11	
69 Age 12	
67 Age 13	
74 Age 14	
61 Age 15	
58 Age 16	
 36 Age 17 	
6 Age 18	• .
21 Unknown	
1177 Total	

Offender's Race: 80 Black

Offenders

704 White

14 Native American

27 Asian

269 Unknown

1094 Total

	Offender's	Age:	
1	Age 9		15 Age 36
1	Age 10		21 Age 37
1	Ago 11		15 Age 38
6	Age 12		15 Age 39
6	Age 13		29 Age 40
6	Age 14		7 Age 41
8	Age 15		9 Age 42
10	Age 16		11 Age 43
6	Age 17		8 Age 44
11	Age 18		7 Age 45
15	Age 19		10 Age 46
10	Age 20		2 Age 47
	Age 21		3 Age 48
	Age 22		7 Age 49
	Age 23		6 Age 50
	Age 24		3 Age 51
	Age 25		4 Age 52
	Age 26		1 Age 56
	Age 27		1 Age 58
	Age 28		4 Age 59
	Age 29		2 Age 60
	Age 30		1 Age 62
	Age 31		1 Age 64
	Age 32		1 Age 67
	Age 33		1 Age 69
	Age 34		1 Age 73
26	Age 35		1 Age 74
			497 Unknown
			1008 Total

TABLE 7 (cont.)

Relationships: 32 Acquaintance 3 Aunt 22 Brother 32 Baby-sitter 322 Father 5 Father's Girlfriend 14 Foster-Parent 14 Grandfather 11 Grandmother 105 Mother's Boyfriend 322 Mother 9 Neighbor 40 Other known 6 Other Relative 88 Step-Father 6 Sister 15 Step-Mother 4 Stranger 16 Uncle 28 Unknown 1094 Total

Jurisdiction: 1 ADAMS CO. 2 OTHELLO **1 RITZVILLE** 1 ASOTIN CO. **4 CLARKSTON 3 BENTON CO.** 2 KENNEWICK **3 RICHLAND 1 PROSSER** 2 BENTON CITY 3 CHELAN CO. 6 CLALLAM CO. **15 PORT ANGELES** 3 FORKS 1 SEQUIM 2 CAMAS 35 VANCOUVER 1 WASHOUGAL 1 KELSO 16 LONGVIEW 1. WOODLAND 2 DOUGLAS CO. 1 FERRY CO. 4 GRANT CO. 8 GRAYS HARBOR CO. **6 ABERDEEN** 2 ELMA 1 HOQUIAM **1 MONTESANO 1 OCEAN SHORES 1 WESTPORT 5 OAK HARBOR** 1 JEFFERSON CO. 337 KING CO. 21 AUBURN **5 BELLEVUE 1** BOTHELL 2 ENUMCLAW 1 ISSAQUAH **3 KIRKLAND 1 MERCER ISLAND** 3 REDMOND **5 RENTON** 1 ALGONA

2 CARNATION

- **4 DES MOINES 1 PACIFIC 1 SNOQUALMIE 5 TUKWILA 2 PORT OF SEATTLE 143 SEATTLE 17 BREMERTON 3 ELLENSBURG** 1 GOLDENDALE 2 LEWIS CO. 1 CHEHALIS 10 MASON CO. 3 OKANOGAN CO. 4 PUYALLUP 70 TACOMA **3 BONNEY LAKE** 3 SKAGIT CO. **4 ANACORTES** 2 MOUNT VERNON **1 SEDRO WOOLLEY** 4 SKAMANIA CO. 22 SNOHOMISH CO. **10 EVERETT** 10 LYNWOOD **5 MOUNTLAKE TERRACE** 1 SULTAN 5 SPOKANE CO. 1 CHENEY **21 SPOKANE** 2 CHEWELAH 10 THURSTON CO. 3 OLYMPIA **1 TUMWATER** 3 LACEY 11 WALLA WALLA 3 COLLEGE PLACE 19 WHATCOM CO. 23 BELLINGHAM 1 FERNDALE 4 WHITMAN CO. 19 YAKIMA CO. **7 GRANDVIEW** 1 UNION GAP 11 YAKIMA 1 SELAH
- 997 Total

SEXUAL ABUSE

SEXUAL ABUSE

In the sexual abuse category, there are 531 children who were rape victims. The 483 alleged offenders included 95 acquaintances, 35 babysitters, 42 mother's boyfriends, 33 neighbors, 48 stepfathers and 58 other known persons.

There were 1,564 victims of molesting. The alleged offender profile includes 229 fathers, 215 acquaintances, 153 other known persons, 108 stepfathers, 91 mother's boyfriends, 85 babysitters and 83 uncles.

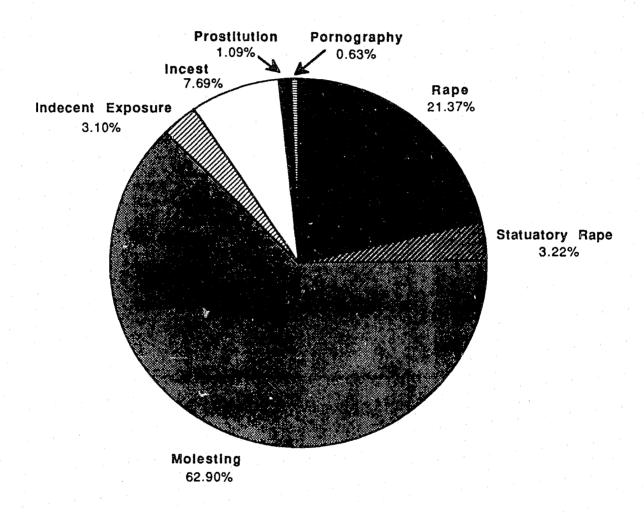
Of the 190 incest victims, 174 were female and 16 male. Alleged incest offenders were overwhelmingly male, 159 of 161. 74 were fathers, 49 brothers, and 5 grandfathers.

77 children were victims of indecent exposure.

80 were statutory rape victims.

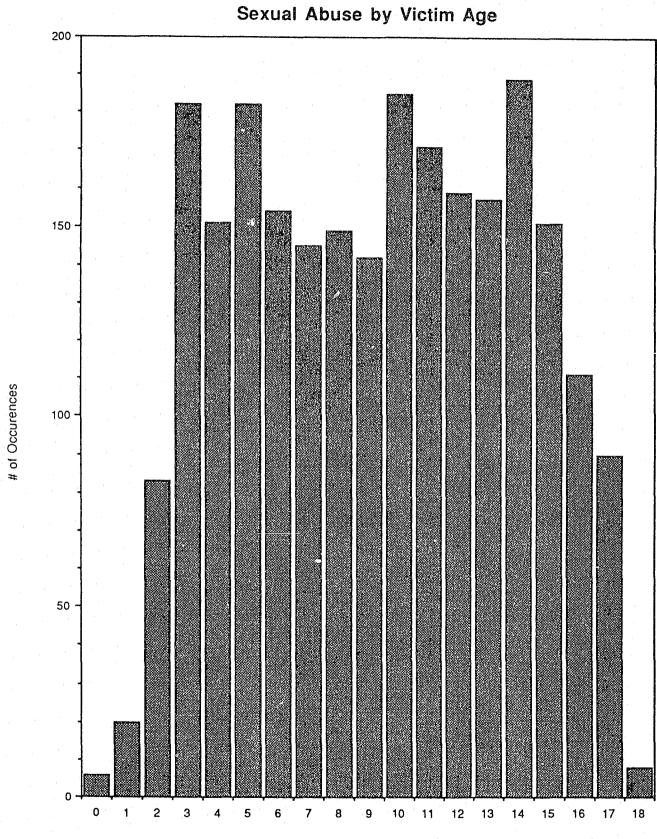
16 were victims of child pornography.

Sexual Abuse by Type



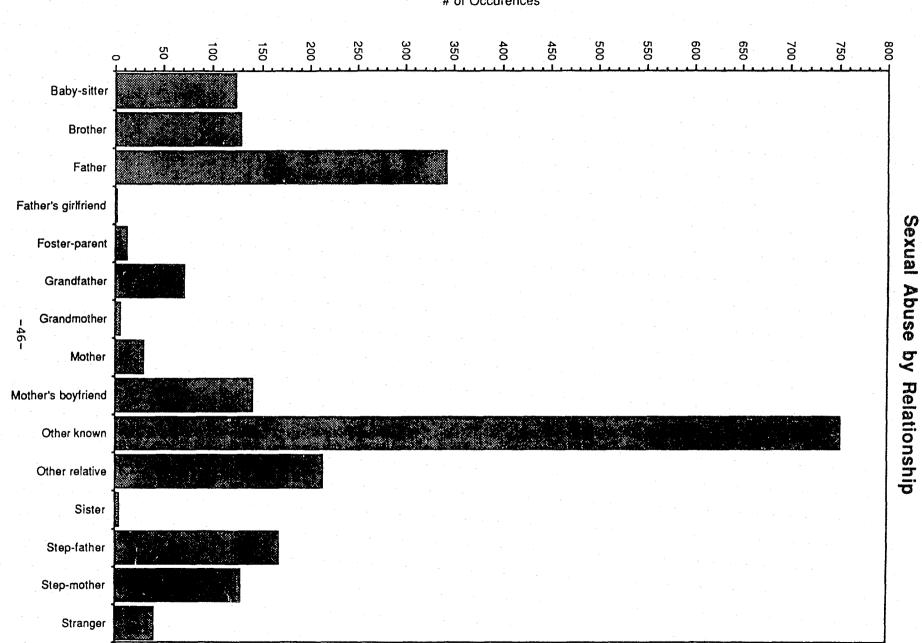
-44-

GRAPH 10

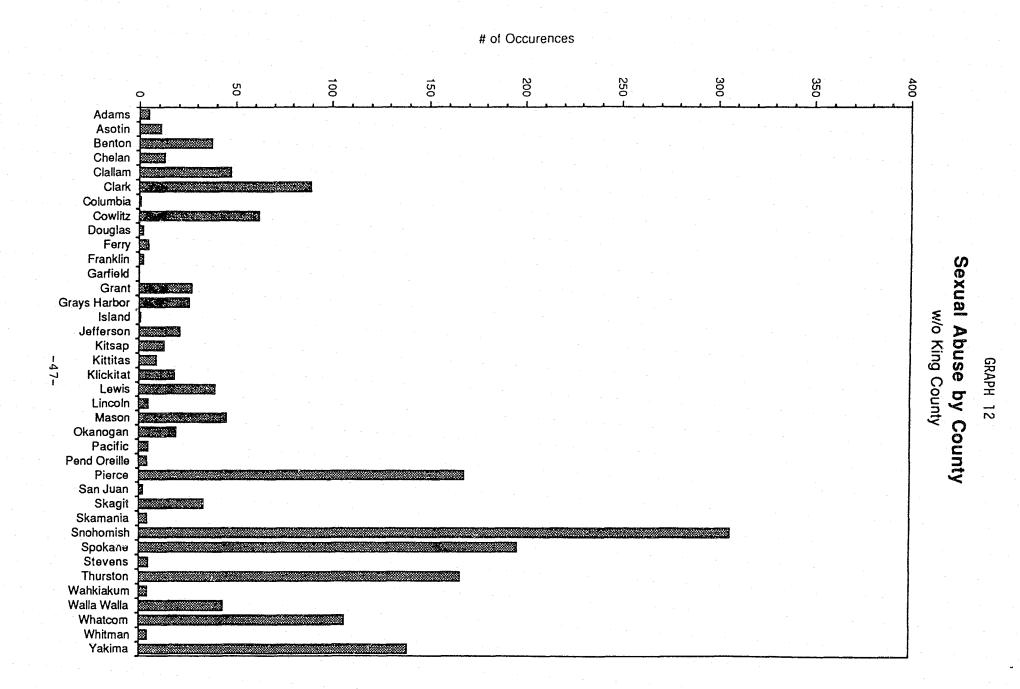


Victim Age

-45-



of Occurences



RAPE

"Sexual intercourse or attempted sexual intercourse with a person, forcibly and against their will."

- One-hundred fifty-nine rape victims, nearly 30% of the total, were under 6 years of age.
- Twenty-two percent of the victims of rape were male, 78% were female.
- Minorities, as both alleged offenders and victims, were at a level consistent with their population of the total population of the state.
- Seventy-six of the alleged offenders, about 16% of the total, were under the age of 16.
 - The largest category of alleged offenders was composed of persons outside the family, but known to the victim. The group, including neighbor, acquaintance and other known, accounted for 190 offenses, 39% of the total. If babysitters are added, this category accounts for 225 offenses, 46% of all reported rapes of children.

Males are the alleged offenders in 93% of the cases.

King County/Seattle accounted for fewer reported rapes than their proportion of the state's population would lead us to expect.

CHILD ABUSE REPORTED TO LAW ENFORCEMENT AGENCIES

January 1, 1988 to June 30, 1988

448 Males

483 Total

21 Females 13 Unknown

Rape

Offenders

	Victims
112	Males
419	Females
0	Unknown

	Victim's	Race:
27	Black	
433	White	
10	Native Am	erican
5	Asian	
56	Unknown	
531	Total	

	Victim's	Age:
-	NB or BB	
- 7	Age 1	
25	Age 2	
56	Age 3	
34	Age 4	
	Age 5	
	Age 6	
	Age 7	
	Age 8	
	Age 9	
	Age 10	
	Age 11	
	Age 12	
	Age 13	
	Age 14	
	Age 15	
	Age 16	
	Age 17	
	Age 18	
	Unknown	
	Total	

	Offender's	Race:
32	Black	
367	White	
10	Native Americ	an
4	Asian	
70	Unknown	
483	Total	

Offender's	Age:	
2 Age 10		14 Age 40
10 Age 11		7 Age 41
7 Age 12		3 Age 42
17 Age 13		2 Age 43
21 Age 14		5 Age 44
16 Age 15		1 Age 45
16 Age 16		4 Age 46
14 Age 17		1 Age 47
10 Age 18		1 Age 48
9 Age 19		3 Age 50
19 Age 20		1 Age 51
12 Age 21		2 Age 52
12 Age 22		2 Age 53
12 Age 23		2 Age 54
12 Age 24		2 Age 55
10 Age 25		4 Age 56
14 Age 26		2 Age 57
13 Age 27		2 Age 58
7 Age 28		3 Age 59
7 Age 29		2 Age 60
15 Age 30		2 Age 62
7 Age 31		1 Age 63
10 Age 32		2 Age 65
6 Age 33		3 Age 68
6 Age 34		2 Age 69
10 Age 35		1 Age 70
6 Age 36		1 Age 72
5 Age 37		1 Age 79
5 Age 38		1 Age 87
4 Age 39		92 Unknown
		483 Total

Relationships:

- 95 Acquaintance
- 1 Aunt
- 12 Brother
- 35 Baby-sitter
- 33 Father
- 1 Father's Girlfriend
- 5 Foster-Parent
- 14 Grandfather
- 42 Mother's Boyfriend
- 6 Mother
- 33 Neighbor
- 58 Other known
- 35 Other Relative
- 48 Step-Father 1 Step-Mother
- 14 Stranger
- 26 Uncle
- 24 Unknown
- 483 Total

TABLE 8 (cont.)

Jurisdiction: 1 ADAMS CO. 2 ASOTIN CO. **1 CLARKSTON** 2 BENTON CO. **3 KENNEWICK 1 PROSSER 1 BENTON CITY** 4 CHELAN CO. 4 CLALLAM CO. **6 PORT ANGELES** 2 CAMAS 14 VANCOUVER **1 WASHOUGAL** 3 COWLITZ CO. 2 KELSO **3 LONGVIEW** 1 FERRY CO. 2 GRANT CO. 2 GRAYS HARBOR CO. 5 JEFFERSON CO. 100 KING CO. 6 AUBURN **1 BOTHELL** 2 RENTON 1 DES MOINES 1 TUKWILA **40 SEATTLE 3 BREMERTON** 2 KITTITAS CO. **3 KLICKITAT CO.** 8 LEWIS CO.

2 CHEHALIS 1 LINCOLN CO. 3 MASON CO. **1 SHELTON** 7 OKANOGAN CO. 1 PEND OREILLE CO. 42 TACOMA 1 MILTON 1 BONNEY LAKE 4 SKAGIT CO. 2 MOUNT VERNON **1 BURLINGTON** 29 SNOHOMISH CO. 2 EDMONDS **16 EVERETT** 2 LYNWOOD 2 MOUNTLAKE TERRACE 13 SPOKANE CO. 25 SPOKANE 28 THURSTON CO. **4 TUMWATER** 5 LACEY 2 WALLA WALLA CO. 4 WALLA WALLA 1 COLLEGE PLACE 6 WHATCOM CO. **10 BELLINGHAM** 2 WHITMAN CO. 7 YAKIMA CO. **4 GRANDVIEW** 6 YAKIMA 461 Total

-52-

STATUTORY RAPE

"Carnal knowledge or attempted knowledge of a person with no force used and the victim is under the legal age of consent."

STATUTORY RAPE

Victims in about two-thirds of the reported cases were 13 to 15 years old.

Eighty-four percent of the victims of this offense and 8 percent of the offenders are female.

The alleged offenders in three-fourths of the reported cases of statutory rape were known to the victim, but were outside the extended family.

Offender ages tend to be clustered in the 19 through 22 age group (28 offenders or 33% of the total).

There was no discernible geographical pattern to this offense. Although the city of Vancouver and Thurston County agencies appeared to have reported a disproportionately high number of offenses, total numbers were too small to be of significance.

CHILD ABUSE REPORTED TO LAW ENFORCEMENT AGENCIES

January 1, 1988 to June 30, 1988

Statuatory Rape

Victims

13 Males 67 Females

0 Unknown

80 Total

	Victim's Race:
6	Black
61	White
3	Native American
3	Asian
7	Unknown
80	Total

Victim's	Age:
0 NB or BB	-
1 Age 10	
5 Age 11	
6 Age 12	
11 Age 13	
19 Age 14	
20 Age 15	
11 Age 16	
6 Age 17	
1 Age 18	
80 Total	

- Offenders
- 77 Males
- 6 Females
- 0 Unknown
- 83 Total
 - Offender's Race:
 - 8 Black
- 63 White
- 1 Native American
- 3 Asian 8 Unknown
- 83 Total

1 Age 70 1 Age 76 83 Total

TABLE 9 (cont.)

Relationships: 35 Acquaintance 0 Aunt 2 Brother 2 Baby-sitter 1 Father 1 Grandfather 2 Mother's Boyfriend 1 Mother 6 Neighbor 20 Other known **3 Other Relative** 6 Step-Father 3 Stranger 1 Uncle 83 Total

Jurisdiction: 1 BENTON CO. **2 KENNEWICK 7 VANCOUVER 1 WASHOUGAL** 2 LONGVIEW 1 GRAYS HARBOR CO. 11 KING CO. **12 SEATTLE** 1 KITTITAS CO. **1 ELLENSBURG** 1 KLICKITAT CO. 1 LEWIS CO. **1 DAVENPORT** 1 CKANOGAN CO. 4 TACOMA 1 FIFE **1 STEILACOOM** 7 SNOHOMISH CO. **1 SPOKANE CO. 5 SPOKANE** 8 THURSTON CO. 2 LACEY 1 WAHKIAKUM CO. 2 WALLA WALLA **1 COLLEGE PLACE** 1 WHATCOM CO. 3 YAKIMA CO. 1 YAKIMA

MOLESTING (Indecent Liberties)

"... knowingly causes another person who is not his spouse to have sexual contact with him or another:

a) By forcible compulsion; or

(b) When the other person is less than fourteen years of age; or

c) When the other person is less than sixteen...and the perpetrator is in a position of authority over the person;"

MOLESTING (INDECENT LIBERTIES)

This offense appeared to have a higher proportion of offenders with multiple victims than did other physical and sexual offenses.

More than one-fourth (27.2%) of the victims were under six years of age.

About three-fourths of the victims of this offense were female.

Ages of alleged offenders as a percentage of total offenders:

10-12	5.3%
13-19	17.8%
20-29	16.5%
30-39	17.08
40-49	8.2%
50 & over	7.98
Unknown	27.3%

Forty-one percent of the known offenders were persons known to the victim but outside the extended family. Fifty-nine percent were members of the extended family.

Fathers constituted the largest single offender category.

TABLE 10

CHILD ABUSE REPORTED TO LAW ENFORCEMENT AGENCIES

January 1, 1988 to June 30, 1988

Molesting

Victims 352 Males 1205 Females 6 Unknown 1563 Total

	Victim's Race:
66	Black
1235	White
25	Native American
13	Asian
224	Unknown
1563	Total

1563	lotal	
	Victim's	Age:
		waa.
	NB or BB	
	Age 1	
- 55	Age 2	
117	Age 3	
106	Age 4	
131	Age 5	
106	Age 6	
	Age 7	
	Age 8	
	Age 9	
	Age 10	
	Age 11	
	Age 12	
	Age 13	
	Age 14	
77	Age 15	
	Age 16	
47	Age 17	
	Age 18	
	Unknown	
1563	Total	

Offenders 1231 Males 101 Females 26 Unknown 1358 Total

Offender's Race: 61 Black 1043 White 30 Native American 13 Asian

211 Unknown

Offender's Age:	
18 Age 10	12 Age 44
20 Age 11	10 Age 45
34 Age 12	5 Age 46
46 Age 13	12 Age 47
41 Age 14	4 Age 48
33 Age 15	2 Age 49
34 Age 16	13 Age 50
34 Age 17	8 Age 51
25 Age 18	2 Age 52
29 Age 19	6 Age 53
32 Age 20	1 Age 54
21 Age 21	9 Age 55
19 Age 22	2 Age 56
20 Age 23	3 Age 57
15 Age 24	5 Age 58
20 Age 25	4 Age 59
26 Age 26	3 Age 60
24 Age 27	5 Age 61
28 Age 28	2 Age 62
19 Age 29	2 Age 63
43 Age 30	5 Age 64
25 Age 31	7 Age 65
23 Age 32	3 Age 66
24 Age 33	3 Age 67
20 Age 34	5 Age 68
35 Age 35	7 Age 70
18 Age 36	2 Age 71
9 Age 37	2 Age 72
19 Age 38	3 Age 75
14 Age 39	1 Age 76
33 Age 40	2 Age 77
13 Age 41	1 Age 78
11 Age 42	1 Age 90
10 Age 43	371 Unknown
	1358 Total

TABLE 10 (cont.)

Relationships:

- 215 Acquaintance
 - 4 Aunt
- 65 Brother
- 85 Baby-sitter
- 229 Father
 - 1 Father's Girlfriend
 - 7 Foster-Parent
- 50 Grandfather
- 5 Grandmother
- 91 Mother's Boyfriend
- 22 Mother
- 100 Neighbor
- 153 Other known
- 88 Other Relative
- 108 Step-Father
 - 3 Sister
 - 2 Step-Mother
 - 9 Stranger
- 83 Uncle
- 38 Unknown
- 1358 Total

Jurisdiction: 2 OTHELLO 2 ASOTIN CO. 2 CLARKSTON 4 BENTON CO. **7 KENNEWICK 4 RICHLAND 3 PROSSER** 5 CHELAN CO. 10 CLALLAM CO. **10 PORT ANGELES** 2 FORKS 28 VANCOUVER 2 WASHOUGAL 1 DAYTON 1 COWLITZ CO. 2 KELSO 31 LONGVIEW 3 CASTLE ROCK 1 EAST WENATCHEE 2 FERRY CO. **1 REPUBLIC** 1 FRANKLIN CO. 1 CONNELL 13 GRANT CO. 1 QUINCY 13 GRAYS HARBOR CO. 5 ELMA 1 HOQUIAM 1 WESTPORT 1 OAK HARBOR 4 JEFFERSON CO. 4 PORT TOWNSEND 284 KING CO. 13 AUBURN **5 BELLEVUE** 1 BOTHELL **4 ENUMCLAW** 7 RENTON 5 ALGONA 2 BLACK DIAMOND **4 CARNATION 3 DES MOINES 1 PACIFIC** 2 SNOQUALMIE 1 TUKWILA **2 PORT OF SEATTLE** 112 SEATTLE **6 BREMERTON**

4 KITTITAS CO. 9 KLICKITAT CO. **1** GOLDENDALE 17 LEWIS CO. 1 LINCOLN CO. 2 CHEHALIS 2 DAVENPORT 25 MASON CO. **4** SHELTON 10 OKANOGAN CO. 1 COULEE DAM 4 PACIFIC CO. **1 PUYALLUP** 67 TACOMA 3 FIFE 2 MILTON 3 STEILACOOM 8 BONNEY LAKE 2 SAN JUAN CO. 4 SKAGIT CO. 2 ANACORTES **8 MOUNT VERNON** 3 SKAMANIA CO. 107 SNOHOMISH CO. 6 EDMONDS **38 EVERETT** 8 LYNWOOD **12 MOUNTLAKE TERRACE 1 MONROE** 1 SULTAN 27 SPOKANE CO. 2 CHENEY **85 SPOKANE** 2 CHEWELAH 58 THURSTON CO. **3 TUMWATER** 9 LACEY 3 WAHKIAKUM CO. 2 WALLA WALLA CO. 16 WALLA WALLA 1 COLLEGE PLACE 29 WHATCOM CO. 24 BELLINGHAM 2 FERNDALE 40 YAKIMA CO. **5 GRANDVIEW** 4 UNION GAP 22 YAKIMA

1310 Total

-61-

INCEST

"Sexual intercourse between persons who are so closely related that they are forbidden by law to marry."

INCEST

Females were the victims in 92% of the reported cases of incest.

Males were the offenders in 99% (159 of 161) of the cases.

Whites were victims in 89% of reported cases. Whites comprise 90% of the state's population.

Most victims (63%) were age 10 or older at the time the offense was reported.

Fifteen percent of victims were under age 6.

In cases where race of the alleged offender was known, Whites comprised 86% of identified offenders.

In cases where the age of the alleged offender was known, one-third of the identified offenders were under 18 (44 of 136).

The next largest age grouping of offenders was 30-39 with 40 of 136 or 29% of the identified offenders.

Thurston County appeared to have had a disproportionately high number of incest cases reported during the study period.

CHILD ABUSE REPORTED TO LAW ENFORCEMENT AGENCIES

January 1, 1988 to June 30,1988

Incest

	Victims			Offende	rs
16	Males		159	Males	
175	Females		2	Females	
0	Unknown		0	Unknown	
191	Total		161	Total	
	Victim's	Race:		Offender	's
8	Black		8	Black	
151	White		125	White	
6	Native Am	erican	8	Native Am	erix
5	Asian		5	Asian	
	Unknown		15	Unknown	
191	Total		161	Total	
	Victim's	Age:		Offender	's
	NB or BB			Age 8	
	Age 1			Age 9	
	Age 2			Age 10	
	Age 3			Age 11	
	Age 4			Age 12	
	Age 5			Age 13	
	Age 6			Age 14	
	Age 7			Age 15	
	Age 8			Age 16	
	Age 9			Age 17	
	Age 10			Age 18	
	Age 11			Age 19	
	Age 12		4	Age 20	
	Age 13			Age 21	
	Age 14			Age 22	
12	Age 15		3	Age 23	
13	Age 16		1	Age 24	
7	Age 17		3	Age 25	
	Age 18			Age 26	
	Unknown		1	Age 28	
191	Total		2	Age 29	
			9	Age 30	

59	Males	
2	Females	
0	Unknown	
1	Total	
		_
	Offender's	Race:
8	Black	
25	White	
8	Native Americ	an
5	Asian	
5	Unknown	
1	Total	
	Offender's	Age:
1	Age 8	
2	Age 9	
2	Age 10	
1	Age 11	
	Age 12	
	Age 13	
~		

:	
	Age 31
	Age 32
5	Age 33
	Age 34
3	Age 35
6	Age 36
1	Age 37
. · · 1	Age 38
4	Age 39
. 4	Age 40
1	Age 41
2	Age 42
	Age 43
	Age 44
	Age 46
	Age 47
	Age 48
1	v
	Age 55
	Age 60
	Age 61
1	
	Unknown
161	Total

TABLE 11 (cont.)

Relationships:

1 Aunt 49 Brother

74 Father

5 Grandfather

10 Other Relative

3 Step-Father

1 Sister

18 Uncle

160 Total

Jurisdiction: 1 ADAMS CO. **1 OTHELLO** 1 ASOTIN CO. 2 BENTON CO. **1 KENNEWICK** 1 CHELAN CO. 2 CLALLAM CO. **1 PORT ANGELES** 1 FORKS **4 VANCOUVER 4 LONGVIEW 1 REPUBLIC** 3 GRANT CO. **1 GRAYS HARBOR CO.** 1 JEFFERSON CO. 33 KING CO. 2 AUBURN **1 BELLEVUE 1 RENTON 10 SEATTLE 1 BREMERTON** 1 KITTITAS CO. 6 LEWIS CO. **1 DAVENPORT** 2 PEND OREILLE CO. 12 TACOMA 2 MILTON 2 SKAGIT CO. 1 MOUNT VERNON 10 SNOHOMISH CO. 1 EDMONDS **1 MOUNTLAKE TERRACE** 1 SPOKANE CO. **1 COLVILLE** 14 THURSTON CO. 1 WALLA WALLA CO. **1 WALLA WALLA 2 COLLEGE PLACE** 4 WHATCOM CO. **4 BELLINGHAM 1 LYNDEN** 2 WHITMAN CO. 9 YAKIMA CO. **1 GRANDVIEW** 1 UNION GAP 1 YAKIMA

INDECENT EXPOSURE

"A person...intentionally makes any open and obscene exposure of his person or the person of another..."

INDECENT EXPOSURE

All alleged offenders in indecent exposure reports were male.

Ninety-three percent of known offenders were White.

Ages of victims are included as reported. We do not understand how a very young child could be the victim of indecent exposure.

This is another sex offense in which a large proportion of offenders (37.3%) are persons known, but outside the family.

CHILD ABUSE REPORTED TO LAW ENFORCEMENT AGENCIES

January 1, 1988 to June 30, 1988

Indecent Exposure

Victims

12 Males 65 Females

- 0 Unknown
- U UIKIOW
- 77 Total

Victim's Race: 2 Black

70 White

- 0 Native American
- 0 Asian
- 5 Unknown

77 Total

	Victim's	Age:
0	NB or BB	
. 1	Age 1	
1	Age 2	
	Age 3	
2	Age 4	
4	Age 5	
	Age 6	
	Age 7	
	Age 8	
	Age 9	
	Age 10	
	Age 11	
	Age 12	
	Age 13	
	Age 14	
	Age 15	
	Age 16	
	Age 17	
1		
77	Total	

- Offenders 48 Males 0 Females 3 Unknown 51 Total Offender's Race:
 - 2 Black
- 42 White

1 Native American

- 0 Asian
- 6 Unknown
- 51 Total

Offender's Age: 1 Age 13

TABLE 12 (cont.)

Relationships:

5 Acquaintance

1 Brother

1 Baby-sitter 2 Father

1 Grandfather

4 Mother's Boyfriend

6 Neighbor

7 Other known

2 Step-Father

12 Stranger 2 Uncle

2 0100

8 Unknown 51 Total

Jurisdiction: 1 ASOTIN CO. **1 PROSSER** 1 CHELAN CO. **7 VANCOUVER 1 WASHOUGAL** 1 KELSO 1 GRANT CO. 9 KING CO. **1 AUBURN** 2 BOTHELL **1 SEATTLE** 1 LEWIS CO. 1 PACIFIC CO. 2 TACOMA 1 SNOHOMISH CO. **1 MOUNTLAKE TERRACE 8 SPOKANE** 1 THURSTON CO. 3 LACEY 1 WHATCOM CO. **3 BELLINGHAM**

2 GRANDVIEW

50 Totai

PROSTITUTION

"Allowing, permitting or encouraging a child to engage in prostitution ... "



PROSTITUTION

- Forty-one percent of victims were male, fifty-nine percent were female.
- Twenty-five of twenty-six victims whose ages were known were age 15 or younger.
- All identified offenders were male.

.

- Offenders ages tended to be under 30 (39%) or over 50 (50%).
- Only one of the alleged offenders was identified as a member of the victim's immediate family (step-father).
 - Three of the 18 jurisdictions in which reported offenses occurred were served by sheriff's departments, the remaining 15 (83%) were urban areas, reported by police departments.

CHILD ABUSE REPORTED TO LAW ENFORCEMENT AGENCIES

January 1, 1988 to June 30,1988

Prostitution

Victims

11 Males

- 16 Females
- 0 Unknown
- 27 Total

Victim's Race:

3 Black

- 24 White
- 0 Native American
- 0 Asian
- 0 Unknown
- 27 Total

Victim's Age: 0 NB or BB 2 Age 7 2 Age 9 2 Age 10 4 Age 11 3 Age 13 9 Age 14 3 Age 15 1 Age 17 1 Unknown 2 7 Total

Offenders

- 17 Males
- 0 Females
- 1 Unknown
- 18 Total

Offender's Race:

 $i_{i,j}$ a

- 3 Black
- 14 White
- 0 Native American
 - 0 Asian
 - 1 Unknown
- 18 Total

18 Total

-72-

TABLE 13 (cont.)

- **Relationships:**
- 7 Acquaintance
- 1 Mother's Boyfriend
- 1 Neighbor
- 3 Other known
- 1 Other Relative
- 1 Step-Father
- 2 Stranger
- 2 Unknown
- 18 Total

- Jurisdiction: 1 PORT ANGELES 1 VANCOUVER 4 SEATTLE 1 TACOMA 1 FIFE 1 EDMONDS 2 EVERETT 2 THURSTON CO. 1 WALLA WALLA 1 BELLINGHAM
- I DELLINGHAM
- 1 YAKIMA CO. 2 YAKIMA
- 18 Total

PORNOGRAPHY

"Allowing, permitting, encouraging or engaging in the obscene or pornographic photographing, filming or depicting of a child for commercial purposes."

PORNOGRAPHY

One-quarter of the reported victims were less than six years old. Fourteen of the 15 whose ages were known were less than 13 years of age.

Five of the alleged offenders were immediate family members (42%), seven were "Other Known" (58%).

.

.

All 11 offenders whose race was known were White, as were all the victims.

CHILD ABUSE REPORTED TO LAW ENFORCEMENT AGENCIES

January 1, 1988 to June 30, 1988

Pornographic

Victims

4 Males

- 12 Females
- 0 Unknown
- 16 Total

Victim's Race:

0 Black

- 13 White
- 0 Native American
- 0 Asian
- 3 Unknown
- 16 Total

Victim's Age: 0 NB or BB 1 Age 4 3 Age 5 1 Age 6 2 Age 7 4 Age 8 1 Age 11 2 Age 12 1 Age 14 1 Unknown 1 6 Total

Relationships:

- 4 Acquaintance
- 3 Father
- 1 Mother's Boyfriend
- 1 Mother
- 3 Neighbor
- 1 2 Total

Offenders

- 10 Males
- 2 Females
- 0 Unknown
- 1 2 Total

Offender's Race:

- 0 Black
- 11 White
- 0 Native American
- 0 Asian
- 1 Unknown
- 12 Total

Offender's Age:

Jurisdiction: 1 PORT ANGELES 1 VANCOUVER 1 KING CO. 2 SEATTLE 1 LYNWOOD 2 LACEY 1 WALLA WALLA 2 BELLINGHAM 1 1 Total

NEGLECT

NEGLECT

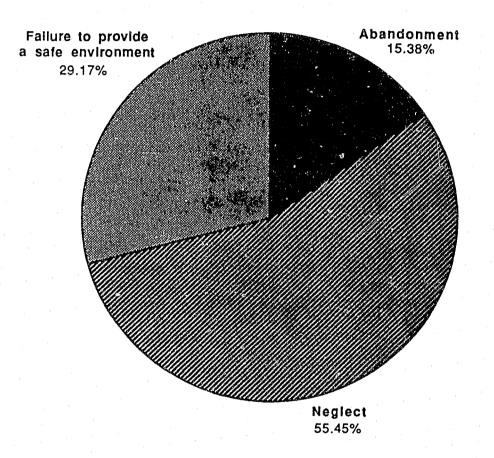
Mothers dominated the alleged offender profile of neglect cases.

- The 631 neglect incidents included 326 mothers, 76 fathers, 11 mother's boyfriends and 20 other relatives.
- There were 175 victims of abandonment, 96 of the 116 alleged offenders were mothers, 12 were fathers.

.

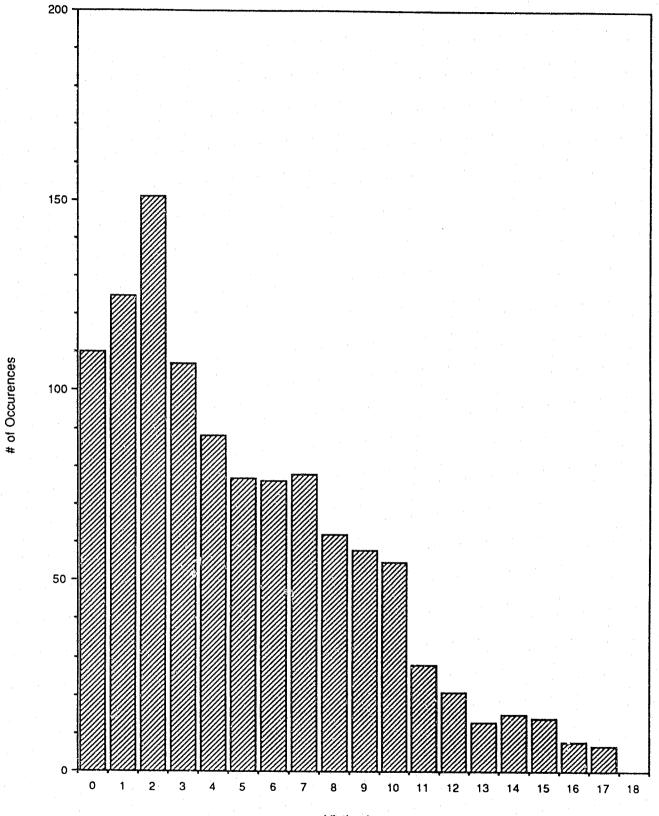
Of the 332 cases of failure to provide a safe environment, 162 of the 247 alleged offenders were mothers and 49 were fathers.

Neglect by Type



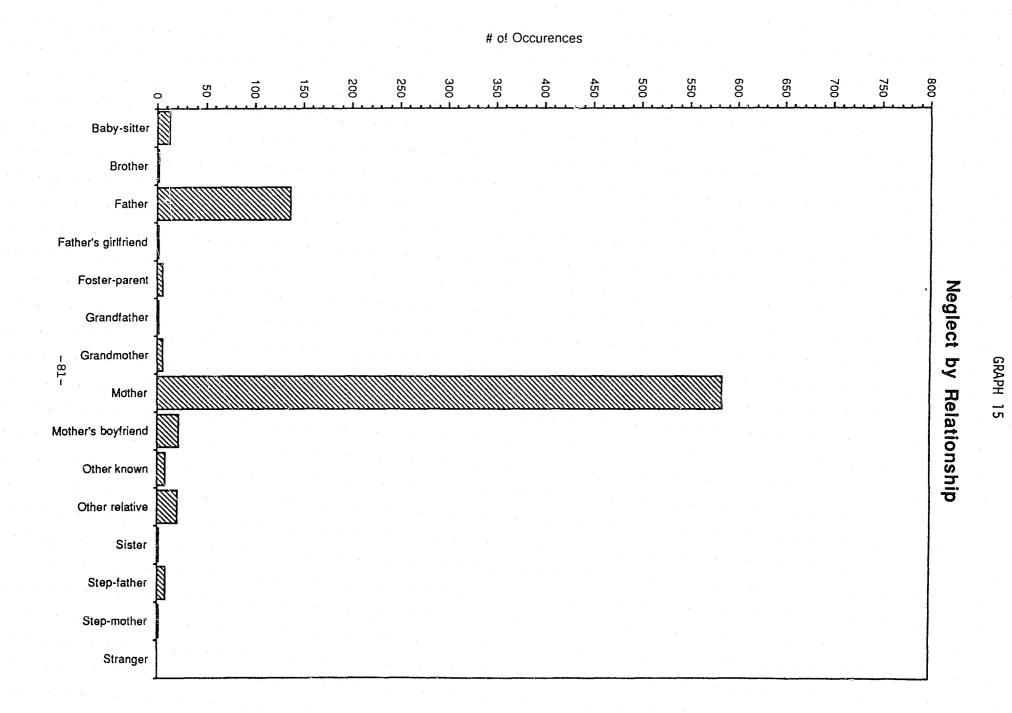
GRAPH 14

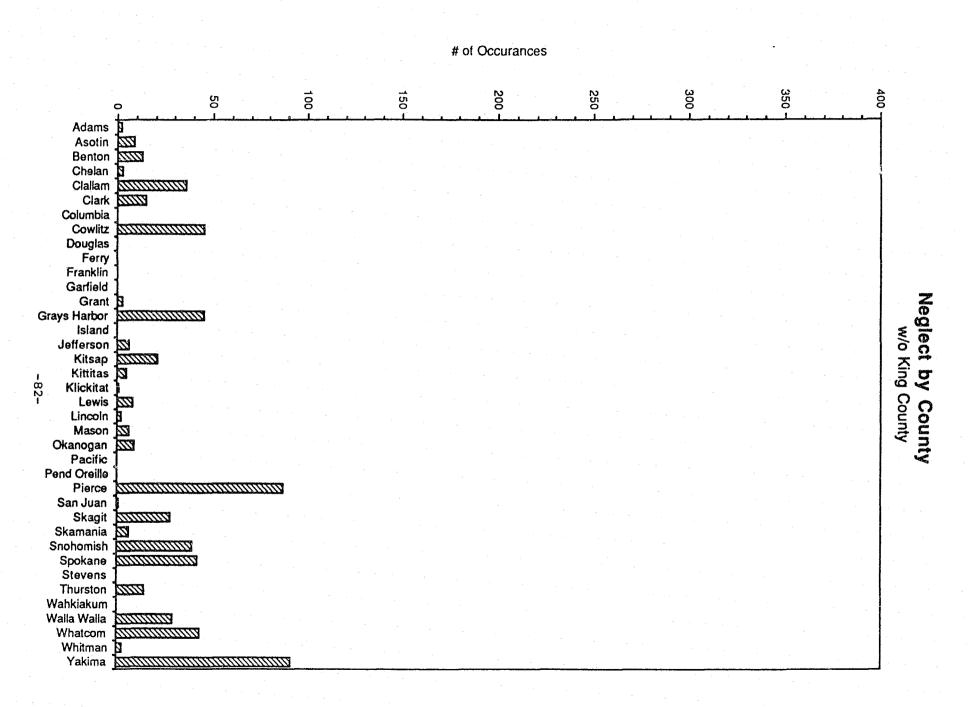
Neglect by Victim Age



Victim Age

-80-





ABANDONMENT

"...where the child's parent, guardian or other custodian has evidenced.. an intent to forego...all parental rights or responsibilities..."

ABANDONMENT

Fifty-one percent of reported victims of abandonment were male, 44% were female.

Forty-nine percent of reported victims were White, 37% were Black, four percent were Native American.

Fifty-seven percent (100 of 175 reported victims) were under six years old, 47 or 27% of the total were less than two years of age. Only six percent were 13 or older.

Ninety-nine of the 116 alleged offenders were female (85%).

More than one-third of the alleged offenders were 20 to 29 years old.

One aunt, one uncle, and two other known persons were the only non-parent figures of the 113 known offenders. Parent figures accounted for 96.5% of the instances in which the identity of the alleged offender was known.

Offenders

CHILD ABUSE REPORTED TO LAW ENFORCEMENT AGENCIES

January 1, 1988 to June 30,1988

Abandonment

. 77 9	Victims Males Females Unknown Total			: ! !
85 7 0 19	Victim's Black White Native Am Asian Unknown Total		·	: : : :
20 22 12 7 12 10 13 11 7 6 4 1 2 2 4 2 1 2	Victim's NB or BB Age 1 Age 2 Age 3 Age 4 Age 5 Age 6 Age 7 Age 8 Age 9 Age 10 Age 11 Age 12 Age 13 Age 14 Age 15 Age 16 Age 17 Unknown Total			

14 Males 99 Females 3 Unknown 16 Total Offender's Race: 37 Black 52 White 8 Native American 0 Asian 19 Unknown 16 Total Offender's Age: 2 Age 14 1 Age 17 2 Age 18 3 Age 19 3 Age 20 4 Age 21 3 Age 22 3 Age 23 7 Age 24 7 Age 25 4 Age 26 3 Age 27 3 Age 28 6 Age 29 2 Age 30 1 Age 31 2 Age 32 1 Age 33 3 Age 34 3 Age 35 2 Age 37 1 Age 39

1 Age 53 48 Unknown

1 Age 41

116 Total

TABLE 15 (cont.)

Relationships:

1 Aunt

12 Father

96 Mother

- 2 Other known 1 Step-Father
- 1 Uncle
- 3 Unknown
- 116 Total

:

- Jurisdiction: **4 BENTON CO.** 1 CHELAN CO. **2 PORT ANGELES** 1 KELSO **5 LONGVIEW** 1 GRAYS HARBOR CO. 2 ABERDEEN 1 ELMA 1 HOQUIAM **1 PORT TOWNSEND** 2 KING CO. **4 AUBURN 1 ENUMCLAW** 2 RENTON **49 SEATTLE 3 BREMERTON** 9 TACOMA 1 SAN JUAN CO. **1 MOUNT VERNON 3 SPOKANE 1 WALLA WALLA** 3 BELLINGHAM 1 YAKIMA CO. **1 GRANDVIEW** 5 YAKIMA
- 105 Total

NEGLECT

"An act or omission which evidences a... clear and present danger to the child's health, welfare and safety."

NEGLECT

Fifty-three percent of the reported victims of neglect were male, 44% female. In three percent of the cases the sex of the victim was unknown.

Sixty-two percent of reported victims were white, 17% black, six percent other minorities and 14% unknown.

Three hundred sixty-nine victims, 58.5% of the total, were less than six years old.

More than three-fourths of the offenders in reported cases of neglect were females (344 of 445, 77.3%). Mothers were accused in more than 73% of the cases.

Racially, Whites were the alleged offenders in 63% of the cases, Blacks 13%, Native Americans 5%. In 17.5% of the cases the race of the offender was unknown.

Offenders were concentrated in the age range 19 through 30, indicating that young mothers of young (under 6) children constituted the most frequent offender group.

Forty-four percent of the reported incidents of neglect took place in King County. Seattle, alone, accounted for 24% of the reports.

Bellingham, Walla Walla and Port Angeles appeared to be high, proportionately, in reports of neglect during the study period.

Everett was unique among cities of comparable size with only one report.

CHILD ABUSE REPORTED TO LAW ENFORCEMENT AGENCIES

January 1, 1988 to June 30,1988

Neglect

Victims	Offenders	
332 Males	97 Males	
275 Females	344 Females	
24 Unknown	4 Unknown	
631 Total	445 Total	
Vcitim's Race:	Offender's Race:	
108 Black	59 Black	
394 White	282 White	
31 Native American	21 Native American	
7 Asian	5 Asian	
91 Unknown	78 Unknown	
631 Total	445 Total	
Victim's Age	Offender's Age:	
Victim's Age: 54 NB or BB	1 Age 13	25 Age 30
68 Age 1	2 Åge 15	17 Age 31
86 Age 2	2 Age 16	9 Age 32
67 Age 3	4 Age 17	9 Age 33
50 Age 4	5 Age 18	6 Age 34
44 Age 5	13 Age 19	12 Age 35
46 Age 6	12 Age 20	8 Age 36
44 Age 7	14 Age 21	1 Age 37
34 Age 8	22 Age 22	8 Age 38
32 Age 9	13 Age 23	4 Age 39
39 Age 10	13 Age 24	4 Age 40
13 Age 11	14 Age 25	5 Age 41
15 Age 12	12 Age 26	2 Age 42
4 Age 13	11 Age 27	3 Age 43
4 Age 14	18 Age 28	2 Age 45
7 Age 15	16 Age 29	2 Age 47
3 Age 16		1 Age 53
3 Age 17		2 Age 55
18 Unknown		153 Unknown
631 Total		445 Total

-89-

TABLE 16 (cont.)

- Relationships:
- 2 Acquaintance
- 1 Aunt
- 1 Brother
- 5 Baby-sitter
- 76 Father
- 1 Foster-Parent
- 1 Grandfather
- 4 Grandmother
- 11 Mother's Boyfriend
- 326 Mother
 - 1 Other known
 - 8 Other Relative
 - 3 Step-Father
 - 1 Sister
 - 1 Uncle 3 Unknown
- 445 Total

-90-

Jurisdiction: 1 ADAMS CO. 1 OTHELLO **4 CLARKSTON 3 BENTON CO. 1 PROSSER 1 BENTON CITY 11 PORT ANGELES** 1 SEQUIM 2 CAMAS **5 VANCOUVER 1 WASHOUGAL** 1 LINCOLN CO. 6 KELSO **4 LONGVIEW** 2 WOODLAND **1 EPHRATA** 1 QUINCY **5 ABERDEEN** 3 ELMA **1 MONTESANO 1 OCEAN SHORES** 54 KING CO. 6 AUBURN **4 BELLEVUE 1 ENUMCLAW** 1 KIRKLAND **3 REDMOND 5 RENTON** 1 ALGONA **1 DES MOINES** 1 TUKWILA 91 SEATTLE

8 BREMERTON 2 ELLENSBURG 1 KLICKITAT CO. 4 LEWIS CO. **2 DAVENPORT** 1 MASON CO. **1 SHELTON** 2 OKANOGAN CO. 28 TACOMA **2 BONNEY LAKE 2 ANACORTES** 6 MOUNT VERNON **3 SEDRO WOOLLEY** 2 SKAMANIA CO. 6 SNOHOMISH CO. **1 EVERETT 4 LYNWOOD 3 MOUNTLAKE TERRACE** 2 CHENEY **11 SPOKANE** 1 THURSTON CO. **3 OLYMPIA 3 LACEY** 11 WALLA WALLA 5 WHATCOM CO. **13 BELLINGHAM** 1 FERNDALE 1 WHITMAN CO. **1 PULLMAN** 5 YAKIMA CO. **5 GRANDVIEW** 14 YAKIMA

378 Total

FAILURE TO PROVIDE

"...causes great bodily harm or creates an imminent and substantial risk of death or great bodily harm by withholding any of the basic necessities of life."

FAILURE TO PROVIDE

Fifty-two percent of victims were male, 44% female.

Sixty-three percent of victims were White, 21% Black, six percent other minorities.

Fifty-seven percent (189 of 332) of victims were less than six years old. Only 7.5% were over the age of 12.

Nearly three-fourths (71%) of alleged offenders were female, 162 or 66% were mothers.

As with neglect, the cities of Bellingham, Walla Walla and Port Angeles appeared to have had a disproportionately high number of Failure to Provide reports during the study period. Aberdeen, which did not appear high in neglect complaints joined the other three cities in appearing to have a high rate of Failure to Provide reports.

Seattle accounted for nearly one-fourth of the cases reported.

CHILD ABUSE REPORTED TO LAW ENFORCEMENT AGENCIES

January 1, 1988 to June 30,1988

Fallure to provide a safe environment

146 12	Victims Males Females Unknown Total		
210 13 6 33	Victim's Black White Native Am Asian Unknown Total		
37 43 28 31 20 21 17 19 10 11 5 7 9 3 3 3 15	Victim's NB or BB Age 1 Age 2 Age 3 Age 4 Age 5 Age 6 Age 7 Age 8 Age 9 Age 10 Age 11 Age 12 Age 13 Age 14 Age 15 Age 16 Age 17 Unknown Total	Age	

	Cualificata
70	Males
175	Females
2	Unknown
247	Total
	Offender's Race:
40	Black
154	White
. 9	Native American
4	Asian
40	Unknown
247	Total
	Offender's Age:

Offenders

Offender's	Age:	
2 Age 15		5 Age 33
2 Age 17		5 Age 34
1 Age 18		15 Age 35
6 Age 19		5 Age 36
5 Age 20		3 Age 37
9 Age 21		4 Age 38
9 Age 22		2 Age 39
10 Age 23		2 Age 40
6 Age 24		2 Age 41
7 Age 25		1 Age 42
6 Age 26		3 Age 43
5 Age 27		3 Age 45
4 Age 28		1 Age 46
7 Age 29		1 Age 49
12 Age 30		1 Age 74
5 Age 31		90 Unknown
8 Age 32		239 Total

TABLE 17 (cont.)

Relationships:

2 Acquaintance

7 Baby-sitter

49 Father

1 Father's Girlfriend

4 Foster-Parent

1 Grandfather

1 Grandmother

10 Mother's Boyfriend 162 Mother

1 Other known 2 Other Relative

4 Step-Father

1 Step-Mother

2 Unknown

247 Total

Jurisdiction: 1 ASOTIN CO. **1 KENNEWICK 1 PROSSER** 1 CHELAN CO. **7 PORT ANGELES** 1 FORKS 1 CAMAS **3 VANCOUVER** 4 KELSO **5 LONGVIEW 9 ABERDEEN** 2 ELMA 1 JEFFERSON CO. **2 PORT TOWNSEND** 21 KING CO. **4 AUBURN** 2 BELLEVUE **1 RENTON 2 DES MOINES 1 SNOQUALMIE 50 SEATTLE 1 BREMERTON 1 ELLENSBURG** 1 CLE ELUM 2 LEWIS CO. 2 OKANOGAN CO. 14 TACOMA **1 BONNEY LAKE** 1 SKAGIT CO. **1 ANACORTES 4 MOUNT VERNON 1 BURLINGTON** 1 SKAMANIA CO. 3 SNOHOMISH CO. 4 LYNWOOD **4 MOUNTLAKE TERRACE 1 SULTAN** 2 SPOKANE CO. **4 SPOKANE** 1 OLYMPIA **1 LACEY** 6 WALLA WALLA 1 WHATCOM CO. 9 BELLINGHAM 5 YAKIMA CO. **5 GRANDVIEW** 8 YAKIMA

204 Total

APPENDIX A

"CHILD ABUSE - AGENCY REPORTING GUIDELINES"

SPECIAL DATA COLLECTION

JANUARY - JUNE 1988

MAIL TO:

Washington Association of Sheriffs & Police Chiefs Uniform Crime Reporting Section P.O. Box 826 Olympia, WA 98507

By virtue of a grant from the Governor's Juvenile Justice Advisory Committee WUCR will collect from law enforcement agencies (on a voluntary basis) child abuse data from January -June 1988.

The following are some guidelines for reporting. Please call if you have <u>any</u> questions.

1. DEFINITION:

CHILD - CHILD ABUSE RCW 26.44.020 (1987), (6), (12).

(6) "Child" or "children" means any person under the age or eighteen.

(12) "Child abuse or neglect" shall mean the injury, sexual abuse, sexual exploitation, or negligent treatment or maltreatment of a child by any person under circumstances which indicate that the child's health, welfare, and safety is harmed thereby. An abused child is a child who has been subjected to child abuse or neglect as defined herein: Provided, that this subsection shall not be construed to authorize interference with child-raising practices, including reasonable parental discipline, which are not proved to be injurious to the child's health, welfare, and safety: And provided further, that nothing in this section shall be used to prohibit the reasonable use of corporal punishment as a means of discipline. No parent or guardian shall be deemed abusive or neglectful solely by reason of the parent's of child's blindness, deafness, developmental disability, or other handicap.

GENERAL GUIDELINES

The Supplementary Child Abuse Report (SCAR) is an adaptation of the UCR Supplementary Homicide Report. There are <u>some</u> changes:

IMPORTANT:

Complete your monthly regular UCR forms in the usual manner. Part I, Child Abuse Offenses, (homicide, rape, assault, etc.) Clearances and Arrests and Part II, arrests should be classified, scored and tallied in the usual manner, then complete Supplementary Child Abuse Report (also monthly), with detail on <u>all</u> child abuse offense incidents. This is a <u>supplementary</u> report to identify and separate child abuse.

- I. HOW TO COMPLETE THE FORM
 - A. BOTTOM OF FORM

Complete all spaces - month, year, agency ID, etc.

B. ZERO CHILD ABUSE TO REPORT FOR THE MONTH

CHECK ZERO BOX in the upper right-hand corner if child abuse incidents are zero. SEND REPORT. This is very important and will save inquiring whether you have zero or did not report.

C. MULTIPLE FORMS

Agencies who have more incidents of child abuse than one form will accommodate should use as many as needed. CHECK THE MULTIPLE FORM BOX (upper right hand corner) AND STATE NUMBER OF FORMS USED FOR THE MONTHLY REPORT AND STAPLE.

- II. EXPLANATION OF COLUMNS (Columns will not be numbered on form. Numbered on sample for instruction only).
- A. COLUMN 1 INCIDENT #

Please number each incident sequentially 1, 2, 3, etc.

This column is to separate # of incidents from # of victims/offenders in one incident.

B. COLUMN 2 - AGENCY CASE #

This is the number <u>your</u> agency has assigned to the incident. It will be valuable for future tracking.

C. COLUMN 3 - SITUATION

Situation is coded in the exact same way as the homicide report. (See back of form.)

- 1. Single Victim/Single Offender
- 2. Single Victim/Unknown Offender or Offenders
- 3. Single Victim/Multiple Offenders
- 4. Multiple Victims/Single Offenders
- 5. Multiple Victims/Multiple Offenders
- 6. Multiple Victims/Unknown Offender or Offenders
- D. COLUMNS 4 VICTIM(S) ** (See back of form)

Age, Sex, Race & Ethnicity of Victim(s).

- Age -01 to 17. Newborn up to one week old, use NB. If over one week, but less than one year old, use BB. Use two characters only in age column.
- Sex -M for Male and F for Female. Use one character only.
- Race -White -W, Black -B, American Indian or Alaskan Native -I, Asian or Pacific Islander -A, Unknown -U. Use <u>only</u> these as race designations.
- Ethnicity -Hispanic Origin -H, Not of Hispanic Origin -N.

E. COLUMN 5 OFFENDER(S) ** (See back of form) Age, Sex, Race & Ethnicity (if known).

Age Use two characters only in age

-98-

column.

Sex -M for Male and F for Female. Use one character only.

Race -White -W, Black -B, American Indian or Alaskan Native -I, Asian or Pacific Islander -A, Unknown -U. Use <u>only</u> these as race designations.

Ethnicity -Hispanic Origin -H, Not of Hispanic Origin -N.

- F. COLUMN 6 DATA CODE DO NOT COMPLETE, FOR UCR USE
- G. COLUMN 7 UCR PRIMARY CLASSIFICATION OR DEPARTMENT TITLE OF INCIDENT.

If there are other offenses involved, please list primary offense (most serious) first.

Some examples of classifying multiple offense incidents:

- 1. Homicide/Rape
- 2. Homicide/Sex Offense
- 3. Rape/Aggravated Assault
- 4. Rape/Simple Assault
- 5. Sex Offense/Pornographic Photography
- H. COLUMN 8 RELATIONSHIP OF OFFENDER TO VICTIM (if known)

Example: Victim, 4 year, male, white, not hispanic. Offender 34 yrs, male white, not hispanic. Relationship of offender to victim - MOTHER'S BOYFRIEND.

I. COLUMN 9 - CIRCUMSTANCE CODE *** (Elements of child abuse), (see back of form).

When dealing with multiple offenses, decide which is the most serious and the most appropriate circumstances number 1, 2, 3, or 4.

- *** CIRCUMSTANCES CODES (Choose one)
 - Serious physical injury by other than accidental means, which causes death, disfigurement, major skin burning, impairment of physical or emotional health or loss or impairment of any bodily functions. (Examples: broken bones, fractured skull, burst spleen, blindness from shaking,

immersion burns).

- 2. Simple Assault resulting in minor physical injury not requiring hospital treatment (excluding reasonable parental discipline which is not injurious to a child's health).
- 3. Sexual Offense(s) against a child such as rape, indecent liberties, sexual exploitation (allowing, permitting or encouraging a child to engage in prostitution or in obscene or pornographic photographing, filming or depicting of a child for commercial purposes) or any other sexually explicit conduct which may include intentional touching, (either directly or through the clothing), the genitals, anus or breasts of a child for other than hygiene or child care purposes.
- Failure to provide a child with food, shelter, clothing, supervision or health care necessary to a child's health or safety.
- J. COLUMN 10 CIRCUMSTANCES *** (Narrative)

Briefly describe incident, weapon used (if any), extent of injury giving enough detail for UCR to code accurately. <u>One or two words are not sufficient</u>.

Example: Father beat child with belt causing internal bleeding. Child was hospitalized. Reason for beating: child would not eat.

		a١											•	of Cl		Ab	use	e a	Ind	Ne	glea	ct		abuse	theck box if child is zero for the and send report.
-		 -	" e	CHI xpla	ILD bitat	AE	BUS or	neg	OR Jige	NE ent 1	GL	EC ⁻ Ime	T" shall nt øf ma	mean the altreatmen I's health,	injur tofa	child b	y any	per	son un	der ci	ſ-	-		required of sheet	e forms are I, state number Is ase staple.
4.			· · · ·	<u>4</u> . Via	im •'	• [Ċ	<u>ہم</u> Níen	der	••	, <u> </u>	<u> </u>	Gode		·					<u>N.</u>	• <u> </u>	8		<u> </u>	· · · · · · · · · · · · · · · · · · ·
knordent #	Agency Case Flumber	Situation •	Ape	Sex	Hac e	Ethnicity	Ape	Sex	Rec e	Et hnicity			/ Write e Spaces	ŲCR Prin Departm				Rel	ationshi to '	p of <u>Of</u> /ictim	<u>lender</u>	Circumstance Code •••		Circumsta escribe incid injury, if kno	ent, weapon and
1	00001	A	04	F	$\underline{\omega}$	\underline{N}	22	<u> 11</u>	w	<u>N</u> .	_		· ·	Reg ran	The	acres	ult	722	iller	Bry	Friend	11			heater &
-101-							-							(kendo)	het .	Ju:	2		/	· · · · · · · · · · · · · · · · · · ·			injune aron	- Rear	ng interne n: Chill t dinace
ъ, , С	00002	<u>8</u>	10	~	8	N								Sex of	ide	-f_	<	¥	xkre	aus	<u>ں</u>	\$	Chies .	die to	dy found Lot. nd seguell
				-	-				ļ									[···		*	.]	aver	the T	labrow.
i,	100003	2	04 07	1 -	w	N	22	F	w	N		•		Offins family	w ch	i de	est	7	rot.	ier.		4	chie	mater. Len.	
-		<u> </u>	25	M	4?	μ.					<u> </u>					- -				· · · · ·		<u> </u>	Leat	no f	Contid - over

** See reverse side for explanation

Month and Year Agency Identifier Contenuille P.D. Agency

B. Kieridkerver Rec. Clink Prepared By The

DO NOT WRITE HERE Recorder Edited Punched Verified Adjusted

Chief Stendy Marchal. Chief, Sherill, Commissioner Superintendent

t <u>t</u>	_		•										•••		·	<u>.</u>	· · · · · · · · · · · · · · · · · · ·	9.	10.
			Victo	- - -	-	Clien			Data C	Xode		9 Primary			Relati		Ollender	ence 	Circumstances
C6-2 Durates	Situstion •	40.Y	Sex	Ethnicity	924	Sex	Hice	Ethnicity	Do No In These		Der	partment 	litte of in	ICIDEN		to Victi	n -	Circumsteric Code	(Brielly describe incident, weapon and extent of injury, if known (
1- 202 ¥	E	10	F	ZIN	32	M	I	N		مر ۱۰ م	<u>م ر</u> ک	nple.	ASSa	utt	Fut	HER		2	Teacher reported.
		12	~/ 	<u>7</u> 11	133	NE.	T	\mathcal{N}_{i}		Ź					Me	ther	· • . •	2	Sudence of answell. Turuse etc. Thorka
1	+	1i	<u>.</u> i	— <u> </u>		!				-) /	1								x Father both
·						1					/				7	· · ·		-	hest Children.
	lc.	14	F	BA	137	M	$\overline{\omega}$	L.		/	Je	x 013	ense	z. /	Em	Aloy CA	~~~~~~~~~~~~~~~~~~~~~~~~~~~~~~~~~~~~~~	3	affendary meno
					1	1114				1				-7				5	nisting for
1					-					7								-	correspecte
										-				/					Alatoqualy Jaseners
1: 5 :	A	05	$ \mathcal{E} $	ul A	12	ZM	u	N			Her	77 LC LT	DELE	ape	Ng	ghbo	v		Child lured into
•				· .	·	_	<u> </u>								1				hame affender Un
			 			ا ست ¹ مت		ļ							ļ.,		/	1	repet water 4
					_ .	;	∣ ⊹ -							f		-			dround ter in.
1 10		1			<u> </u>			<u> </u>		-	<u> </u>								hall Inte
" Cinuatio	ins -								•••	Circums	tances:	Elemen	ts of Child	d Abuse					
Sing	jle V	ictim/	Single	e Ofier	nder				1	- Seriou	s physi	cal injury b	y other th	ian acciden	ntal mear	ns, which c	auces deati	h, disfig	urezient, major skin bruising.
9 - Sing	gla V	ictim'	Unkn	own C	flend	er or	Offer	nders		impai Iractu	rmerit o rea sku	l physical (II, burst sp	or emotior Ileen, blin	nal health o dness from	or loss or In shaking	impanmen 3. amers:01	nt of any boo n burns.)	tily tund	pons. (Examples: broken bones,
C - Sin	gle V	ic	Multi	ple Off	ende	rs -			2	- Simple discip	assau line wh	it resulting ich is not ir	in minor p njurious to	ohysical inji o a child's h	ury not re health.)	equiring ho	spital treatp	rent (ex	cluding reasonable parental
D - Mul	tiple	Victir	ns/Si	ngle O	llend	er			·	•			• -		•	ont libertio			a fallowing parmiting or

E - Multiple Victims/Multiple Offenders

F - Multiple Victims/Unknown Ollender or Ollenders

3- Sexual offense(s) against a child such as rape, indecent liberties, sexual exploitation (allowing, permitting or encouraging a child to engage in prostitution or in obscene or pornographic photographing, filming or depicting of a child for commercial purposes) or any other sexually explicit conduct which may include intentional touching, (either directly or through the clothing), the generals, anus or breasts of a child for other than hygiene or child care purposes

4- Failure to provide a child with food, shelter, clothing, supervision or health care necessary to a child's health or safety.

Vicim(s)/Offender(s)

"Ise only one victum/offender situation code per set of information. The utilization of a new code will signify the beginning of a new situation.)

Age - 01 to 17. New born up to one week old use NB. If over one week, but less than one year old, use BB. Use two characters only in age column,

Cer. - M for Male and F for Female. Use one character only.

Hace • White - W, Black - B, American Indian or Alaskan native - I, Asian or Pacific Islander - A, Unknown - U. Use <u>only</u> these as race designations Ethnicity - Hispanic Origin - H. Not of Hispanic Origin - N

-	Ļ	a								~	~	•		Of (d Abus	e	and Negleo	t		Please check box i abuse is zero to month and send r
	•)	3	е	xplo	oitat	lion	or	neg	glige	ent	Teal	Iment	or m	alifeatn	nent of	ury, sexual a a child by an fare and safe	ур	person under cir-			Il multiple forms are required, state nun of sheets and, please staple.
-				Vict	im •	•	C	Oller	nder		ſ	Data Co	de /		1		ŀ		e.		
incident A	Agency Case Number	Situation •	Ape	Sex	Place	Ethnicity	Ape	Sex	Rac e	Et hnicity		o No W hese S		Depa		Classification or Ile of Incident		Relationship of <u>Ollender</u> to Victim	Circumstance Code •••		Circumstances*** scribe incident, weapon njury, if known.)
1	1:0007	A	Be	М.	<u>v</u> :	<u>~</u>	17	F	ω	N)				Her	<u>n.c.</u>	de/		MOTHER		r	. Amonteres
	<u></u>					·							· · · · · · · · · · · · · · · · · · ·					/		baly.	the pullous
	<u></u>	-												<u> </u>			4-			unden	Taky would
	- <u></u>															<u></u>	- -			net	top enging
•••	••••••••••••••••••••••••••••••••••••••	1	-														-			$\overline{\lambda}$	
-	1												·· .						[hin .
	1	_	<u> </u>						<u> </u>								_ _	<u> </u>	X]	
•	· i								1	İ						· · · · · · · · · · · · · · · · · · ·	_ _		1	\sum	
				ļ		ļ		<u> </u>	ļ										ļ		· · · · · · · · · · · · · · · · · · ·
			1	ļ		<u> </u>		ļ	ļ			-		-	<u> </u>				<u> </u>		
					ļ	ļ	ļ	ļ		<u> </u>			·]		
	1			1		1		<u> </u>										· · · · · · · · · · · · · · · · · · ·	N	1	
•	• •• See	reve	rse	cide	for e	expla	anati	ion													Cont'd
		12	nu	-	i	19	9 E I	e			e 6	110 2			L. K	ecord ser		~ Rec. Cler	L		Recorder Edited
	0	1.10	onth	and	Yea	r	- 		·			ncy Ide				Prepared By		Trile			Punched
		ë,	~7	-		Cı.	-	2.7	2						0	kiel Str.	•	if marchel			Verified
					~				<u>gen</u>								-7	ommissioner, Superintende			Adjusted

•

•	•		3.		4.	•			5	•			6.	/		δ.		9.	10.
					Victi	m•	•	0	llen	der	•••	Di	ata Code		ry Classification or		hip of <u>Ollender</u>	Circumstence Code •••	Circumstances***
1.010671 +	A gency Case	flumher	Situalion •	Açe	Sex	Race	Ethnicity	Age .	5ex_	Aac e	Ethnicity		No Write Jese Spac-	Departmen	t Title of Incident	to	to Victim		(Briefly describe incident, weapon and extent of injury, if known.)
									1	Ì	$\boldsymbol{1}$		1/1						
-		-				1			<u> </u>	1			×			· · · · · · · · · · · · · · · · · · ·			
-	·							1	L	12	<u> </u>							-	· · · · · · · · · · · · · · · · · · ·
-1-		-			, ¹		 				1	[
								1						/					
									-				1-1				<u> </u>]	
		<u> </u>				 	<u> </u>					<u> </u>							
									-									•	
							<u> </u>				1								
-104-	 		┠	<u>-</u>		 	<u> </u>			-	1					<u> </u>			
L .1-	<u> </u>		l	L	!	<u> </u>		1		<u> </u>	<u> </u>	<u> </u>				<u></u>		1	
	Situa														ents of Child Abuse	· · · · · ·	/ · · · ·		
	A - S B - S	-							10.19	Offe	nder	5	impai	irment of physic:	y by other than accide al or emotional health (spleen, blindness fror	or loss or imp	pairment of any bod	n, distig tily turk	urement, major skin bruising, tions. (Examples: broken bones,
	C - 5												2 - Simpl	e assault resulti	ng in minor physical in		iving hospital treat/	nent (ex	cluding reasonable parental
	D - 1					•							discip	oline which is no	it injurious to a child's	health.)			
													3- Sexua	l ollense(s) aga	inst a child such as ra	pe, indecent	liberties, sexual ex	ploitati	on (allowing, permitting or graphing, filming or depicting of a
	E·k		-								4		child	for commercial	purposes) or any othe	r sexually ex	plicil conduct which	Nonav i	nclude intentional touching tenher
	F - t	NURI	bie	AICH	ns 'U	686	י חוקיכ	Utie	nder	CI U	ilend	ers						· ·	han hygiene or child care purposes.
													4. Failure	a to provide a ch	ald with food, shelter, i	clothing, sup	ervision or health c	ale neo	cessary to a child's health or salety.

** Victim(s)/Ottender(s)

(Ut e only one victim/offender situation code per set of information. The utilization of a new code will signly the beginning of a new situation.)

 Of to 17. New born up to one week old use NB. If over one week, but less than one year old, use EB. Use two characters only in age column.
 M for Male and F for Female. Use one character only. Age

Sex

- White - W, Black - B, American Indian or Alaskan native - I, Asian or Pacific Islander - A, Unknown - U. Use only these as race designations. Pace

Fit nicity - Hag inc Origin - H, Datief Hispanic Origin - N

APPENDIX B

LAW ENFORCEMENT AGENCIES PROVIDING CHILD ABUSE REPORT DATA:

COUNTY	PER CENT OF POPULATION COVERED BY REPORTING AGENCIES	AGENCIES REPORTING
Adams	100	Adams County Sheriffs Dept. Othello Police Dept. Ritzville Police Dept.
3 	en fer geliete : Se generation : Se	
Asotin	94.1	Asotin County Sheriffs Dept. Clarkston Police Dept.
Benton	96.4	Benton County Sheriffs Dept. Benton City Police Dept. Kennewick Police Dept. Prosser Police Dept. Richland Police Dept.
Chelan	55.9	Chelan County Sheriffs Dept.
Clallam	100	Clallam County Sheriffs Dept. Forks Police Dept. Pt. Angeles Police Dept. Sequim Police Dept.
Clark	27.1	Battleground Police Dept. Camas Police Dept. Vancouver Police Dept. Washougal Police Dept.
Columbia	100	Columbia County Sheriffs Dept Dayton Police Dept.
Cowlitz	58.1	Castle Rock Police Dept. Kalama Police Dept. Kelso Police Dept. Longview Police Dept. Woodland Police Dept.
Douglas	96.1	Douglas County Sheriffs Dept. East Wenatchee Police Dept.
Ferry	100	Ferry County Sheriffs Dept. Republic Police Dept.
Franklin	47.1	Franklin County Sheriffs Dept Connell Police Dept.



-105-

Garfield	100	Garfield County Sheriffs Dept. Pomeroy Police Dept.
Grant	71.6	Grant County Sheriffs Dept. Ephrata Police Dept.
		Grand Coulee Police Dept. Quincy Police Dept.
Grays Harbor	99.2	Grays Harbor County Sheriffs Dept. Aberdeen Police Dept. Cosmopolis Police Dept. Elma Police Dept. Hoquiam Police Dept.
		McCleary Police Dept.
		Montesano Police Dept.
		Ocean Shores Police Dept.
		Westport Police Dept.
Island	26.8	Oak Harbor Police Dept.
Jefferson	100	Jefferson County Sheriffs Dept. Port Townsend Police Dept.
King	97	King County Sheriffs Dept.
0		Algona Police Dept.
		Auburn Police Dept.
		Bellevue Police Dept.
		Black Diamond Police Dept.
		Bothell Police Dept.
		Carnation Police Dept. Clyde Hill Police Dept.
		Des Moines Police Dept.
		Enumclaw Police Dept.
•		Issaquah Police Dept.
		Kirkland Police Dept.
		Medina Police Dept.
		Mercer Island Police Dept.
		Pacific Police Dept.
		Port of Seattle Police Dept.
		Redmond Police Dept. Renton Police Dept.
		Seattle Police Dept.
		Snoqualmie Police Dept.
		Tukwila Police Dept.
Kitsap	21.6	Bremerton Police Dept. Poulsbo Police Dept.
Kittitas	96.2	Kittitas County Sheriffs Dept.
		Central Wash. Univ. Police Dept. Cle Elum Police Dept.
		Ellensburg Police Dept.

Klickitat	100	Klickitat County Sheriffs Dept. Bingen Police Dept. Goldendale Police Dept. White Salmon Police Dept.
Lewis	70.5	lewis County Sheriffs Dept. Chehalis Police Dept.
Lincoln	58.8	Lincoln County Sheriffs Dept. Davenport Police Dept.
Mason	100	Mason County Sheriffs Dept. Shelton Police Dept.
Okanogan	60.2	Okanogan County Sheriffs Dept. Coulee Dam Police Dept.
Pacific	62	Pacific County Sheriffs Dept.
Pend Orielle	70.9	Pend Orielle County Sheriffs Dept.
Pierce	38.8	Bonney Lake Police Dept. Fife Police Dept. Fircrest Police Dept. Milton Police Dept. Puyallup Police Dept. Ruston Police Dept. Steilacoom Police Dept. Sumner Police Dept. Tacoma Police Dept.
San Juan	100	San Juan County Sheriffs Dept.
Skagit	98.1	Skagit County Sheriffs Dept. Anacortes Police Dept. Burlington Police Dept. Mount Vernon Police Dept. Sedro Woolley Police Dept.
Skamania	100	Skamania County Sheriffs Dept. North Bonneville Police Dept.
Snohomish	93.9	Snohomish County Sheriffs Dept. Edmonds Police Dept. Everett Police Dept. Lynnwood Police Dept. Marysville Police Dept. Monroe Police Dept.
		Mountlake Terrace Police Dept. Snohomish Police Dept. Stanwood Police Dept.

-107-

Spokane	98.5	Spokane County Sheriffs Dept, Cheney Police Dept. Spokane Police Dept.
Stevens	22.7	Chewelah Police Dept. Colville Police Dept.
Thurston	97.5	Thurston County Sheriffs Dept. Lacey Police Dept. Olympia Police Dept. Tumwater Police Dept.
Wahkiakum	100	Wahkiakum County Sheriffs Dept.
Walla Walla	97.3	Walla Walla County Sheriffs Dept. College Place Police Dept. Walla Walla Police Dept.
Whatcom	95.9	Whatcom County Sheriffs Dept. Bellingham Police Dept. Ferndale Police Dept. Lynden Police Dept.
Whitman	79.2	Whitman County Sheriffs Dept. Pullman Police Dept. Washington State Univ. Police Dept.
Yakima	87.3	Yakima County Sheriffs Dept. Grandview Police Dept. Selah Police Dept. Union Gap Police Dept.
		Yakima Police Dept. Zillah Police Dept.

Sultan Police Dept.

-108-

APPENDIX C

Risk rates should be viewed as indicators, at best. In those counties with less than complete reporting, there is no way of knowing if the non-participating agencies would have shown abuse rates greater, smaller, or about the same as those reported for the agencies which did submit data.

	POPULATION 0-17					
COVERED BY			ABUSE TYPE			
	R EPORTING AGENCIES	PHYSICAL	SEXUAL	NEGLECT	TOTAL	R I S K R A T E
Cowlit2 Clark Walla Walla Clallam Whatcom Grays Harbor Mason Jefferson King Okanogan Pierce Yakima Skamania Asotin Kitsap Thurston Lincoln Lewis Skagit Klikitat Snohomish Wahkiakum Stevens Kittitas Grant Chelan Pend Orielle Spokane Ferry Adams San Juan Island Benton Whitman Pacific Garfield Columbia Douglas Franklin	9,010 4,046 304,278 5,323 55,902 47,034 2,267 4,356 9,904 39,347 1,411 11,121 17,330 4,740 100,602 1,008 2,178 5,634 11,238 6,526	$\begin{array}{c} 27\\ 63\\ 26\\ 32\\ 79\\ 25\\ 17\\ 3\\ 906\\ 9\\ 133\\ 88\\ 4\\ 6\\ 23\\ 31\\ 8\\ 16\\ 1\\ 71\\ 3\\ 8\\ 16\\ 1\\ 71\\ 3\\ 8\\ 22\\ 57\\ 1\\ 6\\ 2\\ 57\\ 1\\ 6\\ 2\\ 8\\ 22\\ 7\\ 1\\ 1\\ 2\\ 1\end{array}$	$\begin{array}{c} 62\\ 89\\ 43\\ 47\\ 107\\ 26\\ 45\\ 21\\ 801\\ 19\\ 168\\ 139\\ 4\\ 11\\ 13\\ 168\\ 139\\ 4\\ 11\\ 13\\ 166\\ 5\\ 39\\ 33\\ 18\\ 307\\ 4\\ 5\\ 9\\ 27\\ 13\\ 4\\ 196\\ 5\\ 5\\ 2\\ 1\\ 37\\ 4\\ 5\\ 1\\ 2\\ 2\end{array}$	$ \begin{array}{r} 45 \\ 15 \\ 29 \\ 36 \\ 43 \\ 45 \\ 6 \\ 526 \\ 9 \\ 87 \\ 91 \\ 6 \\ 9 \\ 21 \\ 14 \\ 2 \\ 8 \\ 28 \\ 1 \\ 39 \\ \end{array} $	$\begin{array}{c} 134\\ 167\\ 98\\ 115\\ 229\\ 96\\ 68\\ 30\\ 2,233\\ 37\\ 388\\ 318\\ 14\\ 26\\ 57\\ 211\\ 7\\ 55\\ 77\\ 20\\ 417\\ 4\\ 8\\ 20\\ 39\\ 22\\ 6\\ 295\\ 6\\ 13\\ 5\\ 9\\ 72\\ 14\\ 5\\ 1\\ 1\\ 4\\ 3\end{array}$	$\begin{array}{c} 10.2\\ 10.0\\ 8.6\\ 8.4\\ 7.9\\ 7.8\\ 7.5\\ 7.4\\ 7.3\\ 7.0\\ 6.9\\ 6.8\\ 6.2\\ 6.0\\ 5.8\\ 5.4\\ 5.0\\ 4.9\\ 4.4\\ 4.2\\ 4.1\\ 4.0\\ 3.7\\ 3.5\\ 3.5\\ 3.5\\ 3.4\\ 3.2\\ 3.1\\ 3.1\\ 2.8\\ 2.4\\ 2.0\\ 2.0\\ 1.7\\ 1.0\\ 0.6\\ 0.5\end{array}$
	899,898	1,701	2,485	1,138	5,324	5.9