AUSTRALIAN COMMUNITY-BASED CORRECTIONS 1987

RESULTS OF THE

NATIONAL CENSUS OF COMMUNITY-BASED CORRECTIONS 30 JUNE 1987

FRANCOIS DEBAECKER and JOYLEEN CHAPMAN

AUSTRALIAN INSTITUTE OF CRIMINOLOGY

AUSTRALIAN COMMUNITY-BASED CORRECTIONS 1987

126178

U.S. Department of Justice National Institute of Justice

This document has been reproduced exactly as received from the person or organization originating it. Points of view or opinions stated in this document are those of the authors and do not necessarily represent the official position or policies of the National Institute of Justice.

Permission to reproduce this copyrighted material in microfiche only has been granted by Australian Institute of

Criminology

to the National Criminal Justice Reference Service (NCJRS).

Further reproduction outside of the NCJRS system requires permission of the copyright owner.

AUSTRALIAN COMMUNITY-BASED CORRECTIONS 1987

Results of the

NATIONAL CENSUS OF COMMUNITY-BASED CORRECTIONS 30 JUNE 1987

FRANCOIS DEBAECKER and JOYLEEN CHAPMAN

AUSTRALIAN INSTITUTE OF CRIMINOLOGY

First published 1990 by Australian Institute of Criminology, Canberra

©Australian Institute of Criminology

This book is copyright. Apart from any fair dealing for the purpose of private study, research, criticism or review, as permitted under the Copyright Act, no part may be reproduced by any process without written permission. Inquiries should be made to the publisher.

National Library of Australia Cataloguing-in-publication information

Debaecker, François, 1949-Australian Community Based Corrections 1987

ISBN 0 642 14776 0 ISSN 0818-6618

1. Community Based Corrections — Australia — Statistics. I. Debaecker, François, 1949–. II. Australian Institute of Criminology. III. Title.

FOREWORD

This is the report of the second National Census of Community Based Corrections in Australia. The census was conducted on 30 June 1987 in all states and territories. The census covered all adult persons serving non-custodial court orders on the census date, including post-prison orders such as parole and early release schemes, as well as orders not involving terms of imprisonment, such as probation, fine option and community service orders. The explanatory notes provide a full description of the coverage of the census.

The data collection form (see Appendix 1) was based on that used in the first census. In the second census, the most serious offences for which a person is serving orders is recorded for each type of order currently applying. This differs from the first census which recorded only the most serious offence attracting the longest duration of order or the lowest DANCO code.

Two new tables (40 and 41) have been produced to take advantage of the extra data collected in this second census. They present the number of persons serving orders by type of order and by most serious offence, and the median duration of orders by type of orders and by most serious offence.

The data collection was co-ordinated by the National Correctional Statistics Committee, a body which is accountable to the Annual Conference of Correctional Ministers for this and a number of other projects. Membership of this committee varies from time to time. In addition to the representatives of the Australian Institute of Criminology and the Australian Bureau of Statistics, key contributors to this project have been:

> Kevin Mead (New South Wales) Lynne Wilkinson and Debbie King (Victoria) Di Bennett (Queensland) Jonathon Barrington and Carol Roe (Western Australia) Leigh Roeger (South Australia) Johnathon Rees and Lloyd Warr (Tasmania) Tina Sacca (Northern Territory) Veronica Ward (Australian Capital Territory)

We express our sincere appreciation to our fellow committee members for their co-operation. Our thanks go to the numerous unnamed workers who collected and collated the data. We also acknowledge the help we received from the Institute's staff.

> Francois Debaecker Joyleen Chapman

> > March 1990

CONTENTS

EXPLANATORY NOTES 1 1. Date and Coverage of the Census 1 2. Sources of Information 2 3. Jurisdiction of Supervision and Jurisdiction of Original Sentence 2 4. Age of Offender 2 5. Aboriginality 3 6. State/Country of Birth 3 7. Location of Current Address 3 8. Current Marital Status 3 9. Current Employment Status 3 10. Highest Level of Education Attained 3 11. Known Prior Adult Correctional Experience 3 12. Orders Currently Applying 4 13. Most Serious Offence 7 14. Known Federal Offence 7 15. Level of Court Originating Order(s) 9 16. Aggregate Duration of Orders 9 17. Time Already Served 9 18. Time Remaining to Serve 9 19. Special Conditions Attached to Orders 9 20. Duration of Order 9 21. Frequency of Reporting 10 ACCESS TO ADDITIONAL TABULATIONS 10			
2. Sources of Information 2 3. Jurisdiction of Supervision and Jurisdiction of Original Sentence 2 4. Age of Offender 2 5. Aboriginality 3 6. State/Country of Birth 3 7. Location of Current Address 3 8. Current Marital Status 3 9. Current Employment Status 3 10. Highest Level of Education Attained 3 11. Known Prior Adult Correctional Experience 3 12. Orders Currently Applying 4 13. Most Serious Offence 7 14. Known Federal Offence 7 15. Level of Court Originating Order(s) 9 16. Aggregate Duration of Orders 9 17. Time Already Served 9 18. Time Remaining to Serve 9 19. Special Conditions Attached to Orders 9 20. Duration of Order 9 21. Frequency of Reporting 10	EXPLAN	ATORY NOTES	. 1
3. Jurisdiction of Supervision and Jurisdiction of Original Sentence 2 4. Age of Offender 2 5. Aboriginality 3 6. State/Country of Birth 3 7. Location of Current Address 3 8. Current Marital Status 3 9. Current Employment Status 3 10. Highest Level of Education Attained 3 11. Known Prior Adult Correctional Experience 3 12. Orders Currently Applying 4 13. Most Serious Offence 7 14. Known Federal Offence 7 15. Level of Court Originating Order(s) 9 16. Aggregate Duration of Orders 9 17. Time Already Served 9 18. Time Remaining to Serve 9 19. Special Conditions Attached to Orders 9 20. Duration of Order 9 21. Frequency of Reporting 10	1.	Date and Coverage of the Census	. 1
4. Age of Offender 2 5. Aboriginality 3 6. State/Country of Birth 3 7. Location of Current Address 3 8. Current Marital Status 3 9. Current Employment Status 3 10. Highest Level of Education Attained 3 11. Known Prior Adult Correctional Experience 3 12. Orders Currently Applying 4 13. Most Serious Offence 7 14. Known Federal Offence 7 15. Level of Court Originating Order(s) 9 16. Aggregate Duration of Orders 9 17. Time Already Served 9 18. Time Remaining to Serve 9 19. Special Conditions Attached to Orders 9 20. Duration of Order 9 21. Frequency of Reporting 10	2.	Sources of Information	. 2
5. Aboriginality 3 6. State/Country of Birth 3 7. Location of Current Address 3 8. Current Marital Status 3 9. Current Employment Status 3 10. Highest Level of Education Attained 3 11. Known Prior Adult Correctional Experience 3 12. Orders Currently Applying 4 13. Most Serious Offence 7 14. Known Federal Offence 7 15. Level of Court Originating Order(s) 9 16. Aggregate Duration of Orders 9 17. Time Already Served 9 18. Time Remaining to Serve 9 19. Special Conditions Attached to Orders 9 20. Duration of Order 9 21. Frequency of Reporting 10	3.	Jurisdiction of Supervision and Jurisdiction of Original Sentence	. 2
6. State/Country of Birth 3 7. Location of Current Address 3 8. Current Marital Status 3 9. Current Employment Status 3 10. Highest Level of Education Attained 3 11. Known Prior Adult Correctional Experience 3 12. Orders Currently Applying 4 13. Most Serious Offence 7 14. Known Federal Offence 7 15. Level of Court Originating Order(s) 9 16. Aggregate Duration of Orders 9 17. Time Remaining to Serve 9 18. Time Remaining to Serve 9 19. Special Conditions Attached to Orders 9 20. Duration of Order 9 21. Frequency of Reporting 10	4.	Age of Offender	, 2
7. Location of Current Address 3 8. Current Marital Status 3 9. Current Employment Status 3 10. Highest Level of Education Attained 3 11. Known Prior Adult Correctional Experience 3 12. Orders Currently Applying 4 13. Most Serious Offence 7 14. Known Federal Offence 7 15. Level of Court Originating Order(s) 9 16. Aggregate Duration of Orders 9 17. Time Already Served 9 18. Time Remaining to Serve 9 19. Special Conditions Attached to Orders 9 20. Duration of Order 9 21. Frequency of Reporting 10	5.	Aboriginality	. 3
7. Location of Current Address 3 8. Current Marital Status 3 9. Current Employment Status 3 10. Highest Level of Education Attained 3 11. Known Prior Adult Correctional Experience 3 12. Orders Currently Applying 4 13. Most Serious Offence 7 14. Known Federal Offence 7 15. Level of Court Originating Order(s) 9 16. Aggregate Duration of Orders 9 17. Time Already Served 9 18. Time Remaining to Serve 9 19. Special Conditions Attached to Orders 9 20. Duration of Order 9 21. Frequency of Reporting 10	6.	State/Country of Birth	. 3
9. Current Employment Status 3 10. Highest Level of Education Attained 3 11. Known Prior Adult Correctional Experience 3 12. Orders Currently Applying 4 13. Most Serious Offence 7 14. Known Federal Offence 7 15. Level of Court Originating Order(s) 9 16. Aggregate Duration of Orders 9 17. Time Already Served 9 18. Time Remaining to Serve 9 19. Special Conditions Attached to Orders 9 20. Duration of Order 9 21. Frequency of Reporting 10	7.	Location of Current Address	. 3
10. Highest Level of Education Attained 3 11. Known Prior Adult Correctional Experience 3 12. Orders Currently Applying 4 13. Most Serious Offence 7 14. Known Federal Offence 7 15. Level of Court Originating Order(s) 9 16. Aggregate Duration of Orders 9 17. Time Already Served 9 18. Time Remaining to Serve 9 19. Special Conditions Attached to Orders 9 20. Duration of Order 9 21. Frequency of Reporting 10	8.	Current Marital Status	. 3
11. Known Prior Adult Correctional Experience 3 12. Orders Currently Applying 4 13. Most Serious Offence 7 14. Known Federal Offence 7 15. Level of Court Originating Order(s) 9 16. Aggregate Duration of Orders 9 17. Time Already Served 9 18. Time Remaining to Serve 9 19. Special Conditions Attached to Orders 9 20. Duration of Order 9 21. Frequency of Reporting 10	9.	Current Employment Status	. 3
13. Most Serious Offence 7 14. Known Federal Offence 7 15. Level of Court Originating Order(s) 9 16. Aggregate Duration of Orders 9 17. Time Already Served 9 18. Time Remaining to Serve 9 19. Special Conditions Attached to Orders 9 20. Duration of Order 9 21. Frequency of Reporting 10	10.	Highest Level of Education Attained	. 3
13. Most Serious Offence 7 14. Known Federal Offence 7 15. Level of Court Originating Order(s) 9 16. Aggregate Duration of Orders 9 17. Time Already Served 9 18. Time Remaining to Serve 9 19. Special Conditions Attached to Orders 9 20. Duration of Order 9 21. Frequency of Reporting 10	11.	Known Prior Adult Correctional Experience	. 3
13. Most Serious Offence 7 14. Known Federal Offence 7 15. Level of Court Originating Order(s) 9 16. Aggregate Duration of Orders 9 17. Time Already Served 9 18. Time Remaining to Serve 9 19. Special Conditions Attached to Orders 9 20. Duration of Order 9 21. Frequency of Reporting 10	12.	Orders Currently Applying	. 4
15. Level of Court Originating Order(s) 9 16. Aggregate Duration of Orders 9 17. Time Already Served 9 18. Time Remaining to Serve 9 19. Special Conditions Attached to Orders 9 20. Duration of Order 9 21. Frequency of Reporting 10	13.	Most Serious Offence	. 7
16. Aggregate Duration of Orders	14.	Known Federal Offence	. 7
16. Aggregate Duration of Orders	15.	Level of Court Originating Order(s)	. 9
18. Time Remaining to Serve 9 19. Special Conditions Attached to Orders 9 20. Duration of Order 9 21. Frequency of Reporting 10	16.	Aggregate Duration of Orders	. 9
19. Special Conditions Attached to Orders 9 20. Duration of Order 9 21. Frequency of Reporting 10	17.	Time Already Served	. 9
19. Special Conditions Attached to Orders 9 20. Duration of Order 9 21. Frequency of Reporting 10	18.	Time Remaining to Serve	. 9
21. Frequency of Reporting	19.	Special Conditions Attached to Orders	. 9
	20.	Duration of Order	. 9
ACCESS TO ADDITIONAL TABULATIONS	21.	Frequency of Reporting	10
	ACCESS	TO ADDITIONAL TABULATIONS	10

STATISTICAL TABLES

Table

1 -	Number of Persons serving Orders by Sex and Type of Order	. 11
1A	Percentages of Persons serving Orders by Sex and Type of Order	. 12
1B	Ratios of Persons serving Orders, per 100,000 Population, by Sex and Type of Order	. 14
2	Number of Persons serving Orders by Jurisdiction, Sex and Age	. 16
2A	Percentages of Persons serving Orders by Jurisdiction, Sex and Age	. 17
2B	Ratios of Persons serving Orders, per 100,000 population, by Jurisdiction, Sex and Age	. 18
3	Number of Persons serving Orders by Most Serious Offence and Sex	
3A	Percentages of Persons serving Orders by Most Serious Offence and Sex	
3B	Ratios of Persons serving Orders, per 100,000 Population, by Most Serious Offence and Sex	. 23
4	Number of Persons serving Orders by Jurisdiction and State or Territory of Original Order	. 25
5	Number of Persons serving Orders by Jurisdiction and Aboriginality	. 25
6	Number of Persons serving Orders by State/Country of Birth	. 25
7	Number of Persons serving Orders by Jurisdiction and Location of Current Address	
8	Number of Persons serving Orders by Marital Status at Census Date	. 27
9	Number of Persons serving Orders by Employment Status at Census Date	. 27
10	Number of Persons serving Orders by Highest Level of Education at Census Date	. 27
11	Number of Persons serving Orders by Known Prior Adult Correctional Experience	
12	Number of Persons serving Orders by Jurisdiction and Known Federal Offender Status	. 28
13	Number of Persons serving Orders by Jurisdiction and Level of Court Originating Order(s)	. 28
14	Number of Persons serving Orders by Jurisdiction and Aggregate Time between Commencement of	
	Current Orders and Expected Completion Date	. 28
15	Number of Persons serving Orders by Jurisdiction and Time Already Served since Commencement	
	of Current Orders	29
16	Number of Persons serving Orders by Jurisdiction and Time Remaining to Serve on Current Orders	. 29
17	Number of Persons serving Orders by Jurisdiction and Special Conditions attached to Current Orders	. 29
18	Number of Persons serving Pre-Sentence Supervision Orders by Jurisdiction and Duration of Orders	. 30
19	Number of Persons serving Fine Option Orders by Duration of Orders	
20	Number of Persons serving Probation/Supervised Recognisances by Jurisdiction and Duration of Orders	. 30
21	Number of Persons serving Community Service/Work Orders by Duration of Orders	
22	Number of Persons serving Attendance Centre Orders by Duration of Orders	
23	Number of Persons serving Other Orders not including Imprisonment by Duration of Orders	

T	able		
	24	Number of Persons serving After-Care Probation/Part'ally Suspended Prison Sentences by Jurisdiction	
		and Duration of Orders	32
	25	Number of Persons serving Pre-Release Orders by Duration of Orders	32
	26	Number of Persons serving Parole/Licence by Jurisdiction and Duration of Orders	33
	27	Number of Persons serving Other Post-Prison Orders by Jurisdiction and Duration of Orders	33
•	28	Number of Persons serving Pre-Sentence Supervision Orders by Required	
		Reporting Frequency	34
	29	Number of Persons serving Fine Option Orders by Required Reporting Frequency	34
	30	Number of Persons serving Probation/Supervised Recognisances by Required	
		Reporting Frequency	34
	31	Number of Persons serving Community Service/Work Orders by Required Reporting Frequency	35
	32	Number of Persons serving Attendance Centre Orders by Required Reporting Frequency	35
	33	Number of Persons serving Other Orders not including Imprisonment, by	
		Required Reporting Frequency	35
	-34	Number of Persons serving After-Care Probation/Partially Suspended Prison Sentences	
		by Required Reporting Frequency	. 36
	35	Number of Persons serving Pre-Release Orders by Required Reporting Frequency	
	36	Number of Persons serving Parole/Licence by Required Reporting Frequency	. 36
	37	Number of Sentenced Persons serving Other Post-Prison Orders by	
		Required Reporting Frequency	
	38	Number of Persons serving Orders by Type of Order, Age and Jurisdiction	. 37
	39	Number of Persons serving Orders by Type of Order, Aboriginality and Jurisdiction	. 40
	40	Number of Persons serving Orders by Type of Order, Most Serious Offence and Jurisdiction	. 41
	41	Median duration of Orders by Type of Order, Most Serious Offence and Jurisdiction	. 46
AF	PEND	ICES	
	1	Basic Data Collection Form	
	2	Total Population at 30.6.87, by Jurisdiction, Sex and Age	. 53

FIGURES

1	Draft Australian National Classification of Offences	. 8
2	The Use of Community-Based Corrections, by Jurisdiction	13
3	Rates of Usage of the Three Common Forms of Community-Based Corrections	
	- per 100,000 Population by Jurisdiction	15

EXPLANATORY NOTES

The information collected in the census was of three basic types:

- i. General information on the demographic and social characteristics of all adult persons serving community based orders;
- ii. Information on the nature of the offence(s) for which the person is serving orders; and
- iii. The type and severity of the order(s) currently being served.

The design of the data collection form (see Appendix 1) reflected these areas. The selection and formulation of the items on the data collection form was largely determined by the potential value of the information, but was to some degree affected by the ability of some jurisdictions to obtain the information, and the difficulty involved in achieving compatibility between responses. The results have been tabulated in such a way as to maximise, wherever possible, compatibility with other sources of data - in particular the annual National Prison Census reports published by this Institute, the five-yearly censuses of population and housing conducted by the Australian Bureau of Statistics, the various publications on crime and justice issues from the state offices of the ABS, and those of the Corrections Departments themselves.

Most of the variables presented in this report are self explanatory. However, as with any collection of statistics covering a range of jurisdictions, there have been problems of definition, where data from one jurisdiction cannot be directly equated with the equivalent item from another jurisdiction, either because of different legislation, or different administrative recording practices. While efforts have been made to attain maximum comparability between jurisdictions, some differences remain. These differences, together with some points of definition, are outlined below.

Where statistics have been rounded, such as in the presentation of percentage totals, any discrepancies between sums of the component items and totals are due to rounding. Additional care is required, however, where percentage columns may add to more than one hundred, due to the double counting of persons serving more than one order type.

As a person may be serving more than one order at a time, the total number of persons shown at the foot of the tables may not necessarily equal the sum of the entries in the columns.

In Tables 1 and 3, the total number of persons serving orders does not take into account the number of orders each person may be serving or the conditions attached to those orders. Accordingly, the total will always be equal to or less than the sum of the entries in the columns.

Likewise in Table 17, a person may have none, one or more than one special condition attached to the orders being served. In this table, the total number refers to the total number of persons serving orders in that jurisdiction, regardless of the number of orders and special conditions that may be applied to them.

Note also the use of a dash (-) in all tables when there is no data available for the category because the information is not relevant in a jurisdiction, e.g. Attendance Centre Orders apply only in Victoria, so in Table 1 a dash appears in all columns corresponding to jurisdictions other than Victoria. On the other hand a zero indicates that there is no case in a category, but that this category is relevant in the jurisdiction.

1. Date and Coverage of the Census

The census covered all persons who, on 30 June 1987, were serving any of the following community-based orders:

1

Orders Not Including Imprisonment:

Probation/Supervised Recognisance

Attendance Centre Order

Community Service/Work Order

Fine Option Order

Pre-sentence Supervision Orders (e.g. Bail)

Post-Prison Orders:

Parole/Licence

After-care Probation/Partially suspended sentence

Pre-release Order

Home Detention

2. Sources of Information

Most of the information for this Census was obtained from existing records, which in some jurisdictions were computerised. Information not on record was, where feasible, collected specifically for the Census by individual interview.

Where reliable information was not available, for example demographic or sentence details for persons recently sentenced to orders, it was recorded as not known. In several jurisdictions, modified data collection forms were used, and staff were asked to 'write in' answers in complex areas such as the determination of most serious offences and earliest date of completion; their answers were then coded into the standard form by head office personnel, thereby ensuring a high level of reliability.

3. Jurisdiction of Supervision and Jurisdiction of Original Sentence

All persons included in this census are recorded according to the jurisdiction in which they are being supervised regardless of the jurisdiction that imposed the initial sentence.

The jurisdiction imposing the original order was entered on the data collection form, however, and the responses are tabulated against the jurisdiction of supervision giving an estimate of the numbers of persons supervised interstate. (See Table 4.)

4. Age of Offender

The date of birth of the offender was used to calculate the person's age at census date. The tabulations of this variable therefore show the age-structure of the client populations as at 30 June 1987.

The age at which persons normally become liable to the various orders varies from State to State and from order to order. Tables showing population rates are based on the population aged 17 and over for reason of compatibility with other social statistics. For the purposes of rate calculations, the 30 June 1987 population figures, as published by the Australian Bureau of Statistics (Cat. No. 3201.0), were used (see Appendix 2).

2

5. Aboriginality

Where the information was obtained by interview the offenders were asked to state the racial origin group to which they considered themselves to belong. Information obtained from records was recorded 'as stated' in those records. The method of determining Aboriginality for client record purposes may not necessarily be consistent between, or even within, jurisdictions.

6. State/Country of Birth

Persons born in Australia were coded to their native state, if known. Those born overseas were coded to countries as currently defined - not necessarily as they were when the person was born (e.g. persons stating Croatia would be coded Yugoslavia).

7. Location of Current Address

Persons under supervision would generally live in the jurisdiction in which they are supervised. At the Census date, however, some were temporarily interstate and maintaining telephone or written contact with a supervising officer. Some persons living close to state borders may also be supervised interstate.

Addresses were initially coded to Local Government or Postcode Area level within the reporting State, or to State level if within another Australian State. Separate categories were used for persons whose addresses were outside Australia, persons known to have no fixed address, and those whose address was not stated. Addresses within the reporting state were aggregated to Statistical Division level for tabulation in this report. For definitions of the boundaries of Statistical Divisions refer to the Australian Bureau of Statistics publication '1986 Census of Population and Housing - Geographic Code List' (Catalogue Number 2188.0).

In New South Wales and Queensland, the data refer to the location of the corrections office where the offender reports: this is not expected to introduce many errors, however, particularly at the published level of aggregation.

8. Current Marital Status

The actual, not necessarily legal, marital status was recorded, with defacto relationships included in the married category. No data were available for New South Wales.

9. Current Employment Status

The 'employed' category includes those self-employed; pensioners are included in 'other'. No data were available for offenders in New South Wales.

10. Highest Level of Education Attained

In all jurisdictions this item is coded 'as recorded'. No data were available for New South Wales.

11. Known Prior Adult Correctional Experience

This item relates only to adult supervised orders including prison terms under sentence. Other court imposed penalties such as fines are not included. No data were available for New South Wales.

12. Orders Currently Applying

4

The legislative basis for community based corrections differs from jurisdiction to jurisdiction. The types of orders available in each jurisdiction are described below. Note, however, that interstate transfers may result in some persons serving orders which are not normally available in the jurisdiction in which they are now being supervised.

Three types of order are available in all jurisdictions: Probation (occasionally known as a Supervised Recognisance), Community Service/Work Orders, and Parole (which, in the case of persons released from life imprisonment sentences, is called Release on Licence). A working definition of these three order types, bearing in mind that slight differences do exist between jurisdictions, is as follows:

Probation/Supervised Recognisance:

When a person is convicted in any court for an offence for which imprisonment may be imposed, the court may make a Probation Order. Adult offenders can be released on probation by courts for a fixed period, during which time they receive supervision and a range of guidance, support and referral services from stipendiary and honorary staff.

Community Service

Community Service Orders provide a sentencing alternative to imprisonment whereby the courts can direct offenders to make generalised restitution by performing a set number of hours of community service work.

Parole/Licence

Parole allows a prisoner to be released from prison at the discretion of a Parole Board to serve a parole period in the community. The 'parole period' is the difference between the minimum and maximum sentence as determined by the sentencing court. Persons serving indeterminate prison sentences (e.g. Life, Governor's Pleasure or as Forensic Patients) are released 'On Licence' in some jurisdictions.

The orders applicable in the eight jurisdictions are as follows:

NEW SOUTH WALES

Probation - as described above.

Community Service Orders - as described above. The N.S.W. Community Service Orders Act limits the maximum hours of community service work ordered to 300 hours.

Pre-sentence Supervision Orders - are court-based orders including Pre-Sentence, Long Remand and Bail Assessment Orders. They apply to persons convicted but awaiting sentence.

The purpose of such Orders is to assess the offender's performance under community-based supervision before a penalty is imposed. As they are of short duration (usually less than twelve months) the turnover is quite high, and the low census total for this type of order probably greatly understates the extent of its usage by the courts.

Parole/Licence - as described above.

After-care Probation Orders - are split sentences handed down by courts in the form of a prison sentence with a specified 'non-probation' term (which may in some circumstances be 'nil') after which the prisoner is released to probation. However, where the court specified a non-probation period of 'nil', the penalty is treated as a Probation/Supervised Recognisance because imprisonment did not precede the probation supervision.

VICTORIA

On 1 June 1986 major amendments were made to the types of non-custodial orders available in Victoria. Probation Orders, Attendance Centre Orders, and Community Service Orders were abolished and replaced with the Community Based Order. The Community Based Order may have one or more program conditions attached to it at the direction of the Courts and on the recommendation of Community Corrections Officers. The program conditions are:

(a) to undertake educational or other programs for between 20 and 400 hours in twelve months;

5

- (b) to perform unpaid community work for between 20 hours and 500 hours in twelve months;
- (c) to be under the supervision of a community corrections officer;
- (d) to undergo assessment and treatment for alcohol or drug addiction or submit to medical, psychological or psychiatric assessment or treatment;
- (e) to submit to testing for alcohol or drug use;
- (f) to reside in specified premises;
- (g) to not associate with nominated persons;
- (h) any other condition the Court considers necessary or desirable in the circumstances.

For the purposes of this Census, program conditions have been defined in order to equate with orders in other jurisdictions. A number of older orders made before 1 June 1986 were still current at the time of the Census.

Probation - includes Community Based Orders containing conditions (a) and (c) combined or (c) only, as well as the older probation orders as described in the preamble.

Attendance Centre Orders - includes Community Based Orders containing conditions (a), (b) and (c) combined or (a) and (b) combined, as well as a small number of older Attendance Centre Orders imposed prior to 1 June 1987.

Community Service Orders - includes Community Based Orders containing condition (a) only, (b) only and conditions (b) and (c) combined, as well as a small number of older Community Service Orders as described in the preamble.

The two post-custodial options in Victoria are Parole and Pre-Release Orders.

Parole - as described in the preamble.

Pre-Release Orders - Pre-release is sequenced between time spent in custody and release on parole for prisoners serving maximum/minimum sentences, and between time spent in custody and final discharge for prisoners serving straight sentences. Prisoners must be serving a prison sentence of not less than twelve months and must serve at least three months but no more than twelve months on the program. Moreover, the period of Pre-Release Permit must not exceed one-third of the total sentence.

QUEENSLAND

Probation - as described above.

Community Service Orders - as described above.

Fine Option Orders - Courts may offer the alternative of Community Service instead of a fine. The hours specified must be completed within twelve months of commencement of the order.

Parole - as described above.

Prison/Probation Orders - equivalent to New South Wales After-care Probation (see above).

WESTERN AUSTRALIA

Probation - as described above. The period set may be between six months and five years.

Community Service Orders - as described above. The hours ordered may be between 40 and 240 hours and are required to be completed within 12 months.

Parole - as described above.

SOUTH AUSTRALIA

Probation - as described above. The maximum period that may be set is three years with the minimum period generally set at six months.

Community Service Orders - as described above. Between 40 and 240 hours may be set. Persons defaulting on payment of fines are not eligible.

Supervised Bail - this is a form of Pre-sentence supervision under the Bail Act, which may be imposed as an alternative to remand or bail with recognisance.

Parole/Licence - as described above. The parole period is the difference between the time spent in custody and the maximum sentence as determined by the sentencing court.

After-care Probation - as described above. May result from sentences under the Criminal Law Consolidation Act, Justices Act and Crimes Act.

Supervised Suspended (Prison) Sentence - a form of probation whereby a sentence of imprisonment has been suspended and a period of supervision has been imposed.

Home Detention - a scheme whereby prisoners are released early either to complete their sentence in full or to be followed by parole.

TASMANIA

Probation - as described above - imposed under the Probation of Offenders Act 1973, which allows for Probation to be imposed, upon conviction only, as a conditional discharge or as an additional penalty to a fine, Community Service Order or a prison sentence.

Community Service Orders - as described above - imposed under the Probation of Offenders Act 1973. A maximum aggregate limit of 240 hours applies. Community Service Orders may be imposed for failure to pay fines. They may also be imposed as a penalty in their own right and not necessarily in lieu of prison.

Parole - as described above. Under the terms of the Parole Act 1975, prisoners were eligible for release after six months or one-third of the sentence, whichever is greater. However from 15th April 1987, eligibility for release was amended to six months or one-half of the sentence, whichever is greater.

Supervised Suspended Sentence - Suspended sentences are imposed (wholly or partially) under the Tasmanian Criminal Code in the Supreme Court or the Justices Act 1959 in the Petty Sessions. Until February 1987 Tasmanian records did not differentiate between wholly or partially suspended orders.

NORTHERN TERRITORY

Probation - Imposed pursuant to the Criminal Law (Conditional Release of Offenders) Act - either as condition of recognisance, i.e. a Good Behaviour Bond, or as a condition of recognisance following the imposition of a term of imprisonment, of which all or part of that term is suspended.

Community Service Orders - Instead of sentencing an offender, a court may, pursuant to the Criminal Law (Conditional Release of Offenders) Act, impose a Community Service Order, with the offender's consent, of up to 480 hours.

Fine Option - Where a person who has been fined can, prior to the default period, opt to carry out community work at the rate of 8 hours per 100 dollars of fine.

7

Fine Default - Where a person has been or is being arrested for non payment of a fine. The offender can be assessed for community work at a rate of 8 hours per 100 dollars of fine and released from custody to carry out the work.

Parole/Licence - Where a term of imprisonment is imposed, the sentencing authority is obliged, pursuant to the Parole of Prisoners Act, to set a minimum term, or non-parole period.

After-care Probation - Suspended imprisonment in favour of a recognisance period.

AUSTRALIAN CAPITAL TERRITORY

Community Service Orders - commenced on 12 August 1985. The statutory basis is provided by Part XVA of the Crimes Act 1900 (NSW) as applicable in the ACT and the Supervision of Offenders (Community Service Orders) Ordinance 1985. The maximum number of hours which an offender may be ordered to serve is 208 while the minimum number is 24. The offender must be liable to imprisonment as a condition precedent for a Community Service Order to be lawfully made under the Crimes Act.

Parole/Licence - as described above. Parole governed by the Parole Ordinance 1976 while Release on Licence is provided under section 19A of the Crimes Act 1914 (Commonwealth) as applied by way of section 33G of the Interpretation Ordinance 1967.

After-care Probation and Supervised Suspended (Prison) Sentence - Provided by Part XV of the Crimes Act 1900 (NSW) as applicable in the ACT.

13. Most Serious Offence

Offences were classified according to the Danco Australian National Classification of Offences (DANCO - see Figure 1), or some locally applicable variant of it, at the three-digit code level. This enabled subsequent re-coding where necessary to achieve a standard classification at the two-digit level for publication. Where a person is serving orders of the same type for more than one offence type, it frequently presented problems in the determination of the most serious offence. The basic rule was to select the offence with longest duration of order, or the lowest DANCO code.

14. Known Federal Offence

Federal Offences are offences against Commonwealth Legislation. They are most commonly offences related to prohibited importations such as illegal drugs, offences involving fraud or forgery, and offences against Commonwealth property or involving injury to Commonwealth officers. Persons sentenced for such offences are generally supervised in the State or Territory of the sentencing court. Victoria was unable to provide data on this point.

The ACT, probably to a greater extent than the other Australian jurisdictions covered in the Census, did not during the relevant period distinguish between Federal and ACT offenders and even then did so only for very limited purposes.

It was generally felt that many of the Federal offences were not identified as such, e.g. an offence of Breaking, Entering and Stealing becomes a Federal offence if the subject property entered, or the goods stolen, belonged to a Federal Government agency. This is not necessarily known or identified at the time an order is recorded.

FIGURE 1 - DRAFT AUSTRALIAN NATIONAL CLASSIFICATION OF OFFENCES

Offences Against the Person

- 110 HOMICIDE
- 111 Murder
- Attempted Murder 112
- Conspiracy to Murder 113
- Manslaughter (excluding by driving) 114
- 115 Driving Causing Death
- 120 ASSAULTS (EXCLUDING SEXUAL ASSAULTS)
- 121 Assault Occasioning Grievous Bodily Harm
- 122 Assault Occasioning Actual Bodily Harm
- 123 Aggravated Assault Other Assault
- 124
- 130 SEXUAL ASSAULTS AND OFFENCES
- 131 Rape
- 132 Carnal Knowledge
- 133 Incest
- 134 Indecent Assault
- 135 Other Sexual Offences
- 140 OTHER OFFENCES AGAINST THE PERSON Kidnapping and Abduction 141
- Illtreatment of Children 142
- Other Offences Against the Person (including acts 143 endangering life) Not Elsewhere Classified

Robbery and Extortion

- 210 ROBBERY
- 211 Armed Robbery
- Other Robbery 212
- 220 EXTORTION 221 Extortion

Breaking and Entering, Fraud, and Other **Offences Involving Theft**

- 310 BREAKING AND ENTERING
- 311 Breaking and Entering Dwellings
- Breaking and Entering Shops 312
- 313 Breaking and Entering Other Buildings
- 320 FRAUD AND MISAPPROPRIATION
- 321 Fraud, Forgery and False Pretences
- 322 Misappropriation
- RECEIVING AND UNLAWFUL POSSESSION OF 330 STOLEN GOODS 331
- Receiving
- 332 Unlawful Possession of Stolen Goods
- OTHER THEFT 340
- 341 Motor Vehicle Theft
- Stealing from the Person 342
- Shoplifting 343
- 344 Other Theft

Property Damage and Environmental Offences

- 410 PROPERTY DAMAGE
- 411 Arson (person not therein)
- Other Property Damage 412
- 420 ENVIRONMENTAL OFFENCES
- 421 Pollution
- 422 Other Environmental Offences

- Offences Against Good Order
 - 510 OFFENCES AGAINST GOVERNMENT SECURITY AND OPERATIONS
 - Offences Against Government Security 511 and Operations
 - OFFENCES AGAINST JUSTICE 520
 - PROCEDURES
 - Breach of Maintenance Order 521
 - **S22** Offences Against Enforcement of Order
 - 530 PROSTITUTION AND RELATED OFFENCES
 - 531 **Prostitution and Related Offences**
 - 540 **OFFENSIVE BEHAVIOUR OFFENCES** 541 Offences Involving Drunkenness
 - 542 Other Offensive Behaviour

 - 550 UNLAWFUL POSSESSION OF WEAPONS
 - 551 Unlawful Possession of Weapons
 - OTHER OFFENCES AGAINST GOOD 560 ORDER
 - Liquor and Licensing Offences 561
 - Betting and Gaming Offences 552
 - <u>563</u> Trespassing and Vagrancy
 - Consorting 564
 - Other Offences against Good Order 565

Drug Offences

- POSSESSION/USE OF DRUGS 610
- 611 Possession/Use of Narcotics
 612 Possession/Use of Cannabis/Marihuana
- Possession/Use of Other Drugs 613
- DEALING AND TRAFFICKING IN 620 DRUGS
- Dealing and Trafficking in Drugs 621
- 630 MANUFACTURING, GROWING AND OTHER DRUG OFFENCES
- Manufacturing/Growing Drugs 631
- Other Drug Offence 632

Motor Vehicle, Traffic and Related Offences

710 OFFENCES INVOLVING THE DRIVING

- OF A VEHICLE 711 Driving Under the Influence of Alcohol or Drugs
- 712 Dangerous, Reckless, Negligent Driving (excluding driving causing death or bodily harm)
- 713 Other Offences Involving the Driving of Vehicle
- 720 ADMINISTRATIVE OFFENCES
- 721 Licence Offences
- Registration/Insurance Offences 722
- Roadworthiness and Other Administrative 723 Offences
- 730 OTHER MOTOR VEHICLE, TRAFFIC AND RELATED OFFENCES
 - Other Motor Vehicle, Traffic and Related 731 Offences

Other Offences

810 OTHER OFFENCES 811 Other Offences

8

15. Level of Court Originating Order(s)

The rules adopted for coding the Level of Court were:

- i. Where an episode comprises orders/sentences of various levels of court, the level of court appropriate to the most serious offence was selected, not necessarily the highest level of court.
- ii. Appeal Courts were recorded only where courts have altered the length or type of sentence appropriate to the most serious offence.

16. Aggregate Duration of Orders

This item is the longest period that the person may be under court-imposed supervision in the current episode. Charges pending which are likely to extend the current episode are ignored. Time served prior to any breach of order is included in all jurisdictions. The duration is calculated from the earliest commencement date, of the orders currently applying, to the expected completion date of the aggregation of orders. For orders normally measured in hours (e.g. Community Service Orders/Work or Fine Option Orders) the Aggregate Duration is the time allowed for completion of the order, which is generally specified up to twelve months.

17. Time Already Served

This is calculated from the earliest commencement date of the orders applying at census date, to the actual date of the census in the jurisdiction of supervision. For orders normally measured in hours (e.g. Community Service Orders/Work or Fine Option Orders) the calculation is the same as for other orders.

18. Time Remaining to Serve

This is calculated from the census date in the jurisdiction of supervision to the expected completion date of the aggregation of orders currently being served. For orders normally measured in hours (e.g. Community Service Orders/Work or Fine Option Orders) the expected completion date is the date by which the total hours must be completed.

19. Special Conditions Attached to Orders

Courts in all jurisdictions are able to attach special conditions to an order, the breaching of which may result in further court proceedings and possibly a varying of the original sentence. Most of these are clearly distinguishable from the basic order itself. It should, however, be particularly noted that in some jurisdictions, forms of community service can be imposed as a special condition, quite separately from the specific order known as the Community Service (or Work) Order. Not all special conditions listed in the tables are available in all states.

20. Duration of order

This item relates to the total duration imposed on an offender for each type of order, irrespective of whether this is comprised of one, or more than one, order of that type. Orders normally measured in hours are tabulated in hours. Some apparent anomalies arise in the tables, where persons appear to be serving orders with durations shorter or longer than those allowed by law in the state in which they are supervised. Such persons are in all cases serving orders imposed in another jurisdiction.

21. Frequency of Reporting

This is the required frequency, not necessarily the actual frequency of reporting. For example, a person may visit his or her parole officer more frequently than required - this is not reflected in the data. Also, the same officer may be nominated as supervising a person for several different types of order (e.g. parole and probation) and the same reporting dates may suffice for each order being served. Thus the aggregated frequency data may not accurately measure the actual workload of departmental staff.

ACCESS TO ADDITIONAL TABULATIONS

The Ministers have determined that, because of the confidential nature of some of the information contained in the data files, requests for access to data or for the production of additional cross-tabulations, beyond those published in this report, will only be acceded to under the following conditions:

- i. The only persons who will have access to individual records will be officials of the contributing government departments (who will only have access to their own data) and appropriate staff of the Australian Institute of Criminology and Australian Bureau of Statistics (who will not release individual records under any circumstances).
- ii. Each State and Territory is free to publish its own data in any form at any time at the discretion of the relevant minister.
- iii. Where necessary, the Australian Institute of Criminology will provide aggregate cross-tabulations of State and Territory data as requested by State and Territory authorities, such data pertaining only to that State or Territory.
- iv. All requests for additional data, except as provided for in iii. above, will be submitted to the Correctional Administrators Conference for approval. In no circumstances will the confidentiality of individual records be breached, and copies of additional computer outputs resulting from such requests will be forwarded to the relevant State or Territory authorities.

Non-governmental researchers wishing to gain access to additional tabulations should therefore initially contact correctional administrator(s) in the jurisdiction(s) concerned or, if national aggregate data are required, the Director, Australian Institute of Criminology, for submission to the Correctional Administrators' Conference.

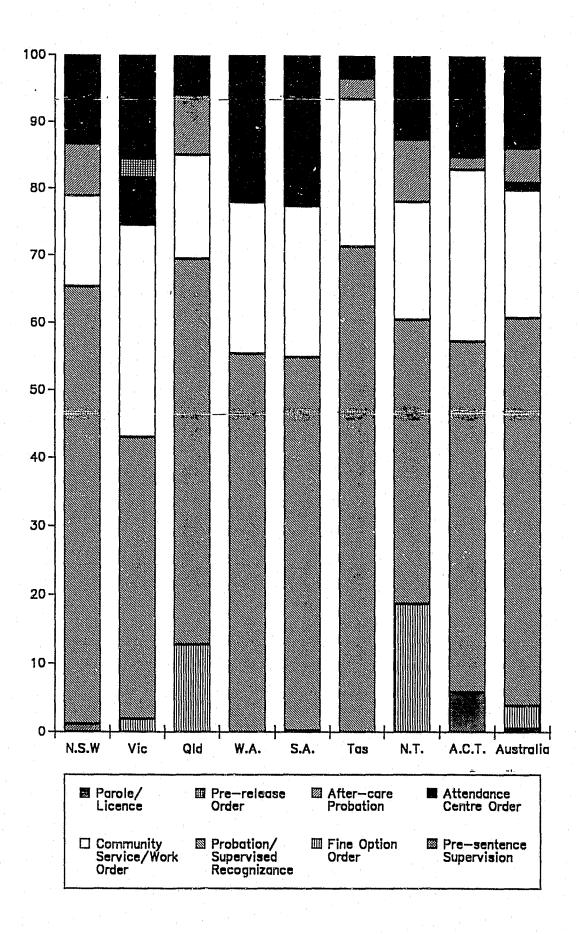
TABLE 1 - NUMBER OF PERSONS SERVING ORDERS BY SEX AND TYPE OF ORDER

ORDER TYPE	NSW	VIC	QLD	WA	SA	TAS	NT	ACT	AUSTRALL
		MA	LES						
Orders Not Including Imprisonment									
Pre-sentence Supervision	151	_	-	-	6	-		18	175
Fine Option Order		107	786	-	· -	· -	159		1,052
Probation / Supervised Recognisance	7,501	1,712	3,424	1,568	1,115	1,091	347	143	16,901
Community Service / Work Order	1,755	1,561	1,021	681	558	366	149	79	6,170
Attendance Centre Order	-	374	-		•	-	-	-	374
Other Orders	-	82	1	-	-	193	-	1	277
Post-Prison Order									
After-care Probation	1,011	- 1	623	-	-	52	77	6	1,770
Pre-release Order	-	170	-	-	-	-	-	•	170
Parole / Licence	1,774	874	399	764	595	56	110	49	4,621
Other Orders	, -	19	•	-	6	-	-		25
Mains Serving Orders Not Inc. Imp.	8,823	3,721	4,778	1,879	1,649	1,342	631	222	23,045
Males Serving Post-Prisoa Orders	2,779	1,064	1,021	764	601	106	187	55	6,577
Total Males	11,346	4,763	5,722	2,630	2,230	1,410	814	275	29,190
		· · · · · ·							
		FEM	ALES						
Orders Not Including Imprisonment									
Pre-sentence Supervision	20	-	-	-	1	-	-	3	24
Fine Option Order	-	9	160	-	-	-	15	-	184
Probation / Supervised Recognisance	1,587	747	767	485	414	181	43	42	4,266
Community Service / Work Order	169	327	126	154	70	27	14	13	900
Attendance Centre Order	-	46	-	-	•	-	-		46
Other Orders	-	28	- 0	-	-	19	-	0	47
Post-Prison Order									
After-care Probation	94	0	- 48	-	-	4	10	1	157
Pre-release Order	•	6	-	-	-	• • •	-	· -	6
Parole / Licence	107	49	33	49	34	3	6	. 5	286
Other Orders		.1	-	-	1	- · ·	-	-	- 2
Females Serving Orders Not Inc. Imp.	1,693	1,121	995	573	480	207	72	52	5,193
Females Serving Post-Prison Orders	201	56	81	49	35	7	16	6	451
Total Females	1,870	1,174	1,069	621	514	212	87	57	5,604
			00110						
		PER	SONS						
Orders Not Including Imprisonment									
Pre-sentence Supervision	171		-		7	-	•	21	199
Fine Option Order	-	116	946	-	-	-	174	-	1,236
Probation / Supervised Recognisance	9,088	2,459	4,191	2,053	1,529	1,272	390	185	21,167
Community Service / Work Order	1,924	1,888	1,147	835	628	393	163	92	7,070
Attendance Centre Order Other Orders	-	420 110	- 1	-	-	212	-	1	420 324
Part Duiss - Outer									
Post-Prison Order	1 105	Ŧ	671			50	07	· ·	1 027
After-care Probation Pre-release Order	1,105	1 176	671		•	56	87	7	
Parole / Licence	- 1,881	176 923	432	813	629	- 59	- 116	54	176 4,907
Other Orders	-	20	432		7		- 110	-	4,907
Persons Serving Orders Not Inc. Imp.	10,516	4,842	5,773	2,452	2,129	1,549	703	274	28,238
						•			
Persons Serving Post-Prison Orders	2,980	1,120	1,102	813	636	113	203	61	7,028

TABLE 1A - PERCENTAGES OF PERSONS SERVING ORDERS BY SEX AND TYPE OF ORDER

ORDER TYPE	NSW	VIC	QLD	WA	SA	TAS	NT	ACT	AUSTRALI
		MA	LES						
Orders Not Including Imprisonment									
Pre-sentence Supervision	1.3	-	-	-	0.3	-	-	6.5	0.6
Fine Option Order	-	2.2	13.7	-		-	19.5	0.0	3.6
Probation / Supervised Recognisance	66.1	35.9	59.8	59.6	50.0	77.4	42.6	52.0	57.9
Community Service / Work Order	15.5	32.8	17.8	25.9	25.0	26.0	18.3	28.7	21.1
Attendance Centre Order	-	7.9				-	-		1.3
Other Orders	 .	1.7	0.0	-	0.0	13.7	-	0.4	0.9
Post-Prison Order									
After-care Probation	8.9	0.0	10.9	•	· _	3.7	9.5	2.2	6.1
Pre-release Order	. 0.2	3.6	10.7	-	-	-			0.6
Parole / Licence	15.6	18.3	7.0	29.0	26.7	4.0	13.5	17.8	15.8
Other Orders	-	0.4	-	-	0.3	-	-	-	0.1
Males Serving Orders Not Inc. Imp.	77.8	78.1	83.5	71.4	73.9	95.2	77.5	80.7	78.9
Males Serving Post-Prison Orders	24.5	22.3	17.8	29.0	27.0	7.5	23.0	20.0	22.5
		FEM	ALES						
Orders Not Including Imprisonment									
Pre-sentence Supervision	1.1	-	-	-	0.2	-	-	5.3	0.4
Fine Option Order	-	0.8	15.0	-	0.0	· -	17.2	0.0	3.3
Probation / Supervised Recognisance	84.9	63.6	71.7	78.1	80.5	85.4	49.4	73.7	76.1
Community Service / Work Order	9.0	27.9	11.8	24.8	13.6	12.7	16.1	22.8	16.1
Attendance Centre Order		3.9	-	-	· -	-	-	-	0.8
Other Orders	-	2.4	0.0	-	-	9.0	-	0.0	0.8
Post-Prison Order									
After-care Probation	5.0	0.0	4.5	-	-	1.9	11.5	1.8	2.8
Pre-release Order	_	0.5		-	-	+			0.1
Parole / Licence	5.7	4.2	3.1	7.9	6.6	1.4	6.9	8.8	5.1
Other Orders	-	0.1	-		0.2	-	-	-	0.0
Females Serving Orders Not Inc. Imp.	90.5	95.5	93.1	92.3	93.4	97.6	82.8	91.2	92.7
Females Serving Post-Prison Orders	10.7	4.8	7.6	7.9	6.8	3.3	18.4	10.5	8.0
		PER	SONS						
Orders Not Including Imprisonment									
Pre-sentence Supervision	1.3	-	· •	•	0.3		-	6.3	0.6
Fine Option Order	-	2.0	13.9	-	-	-	19.3	0.0	3.6
Probation / Supervised Recognisance	68.8	41.4	61.7	63.1	55.7	78.4	43.3	55.7	60.8
Community Service / Work Order	14.6	31.8	16.9	25.7	22.9	24.2	18.1	27.7	20.3
Attendance Centre Order	-	7.1		-			· -	-	1.2
Other Orders	-	1.9	0.0	-	-	13.1	-	0.3	0.9
Post-Prison Order									
After-care Probation	8.4	0.0	9.9	[_]	• •	3.5	9.7	2.1	5.5
Pre-release Order		3.0	-	-	-	-	-	-	0.5
Parole / Licence	14.2	15.5	6.4	25.0	22.9	3.6	12.9	16.3	
Other Orders	-	0.3	-	-	0.3	-		-	0.1
Persons Serving Orders Not Inc. Imp.	79.6	81.6	85.0	75.4	77.6	95.5	78.0	82.5	81.2
Persons Serving Post-Prison Orders	22.5	18.9	16.2	25.0	23.2	7.0	22.5	18.4	
T FRAME OCTIME T OPE-LITPON OTRELD	لسمع	10.2	10.2	ال المدر	بكاركيك	1.0	لسنسم	10.4	£43-24

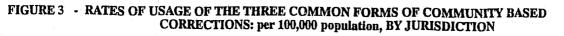
FIGURE 2 - THE USE OF COMMUNITY BASED CORRECTIONS, BY JURISDICTION

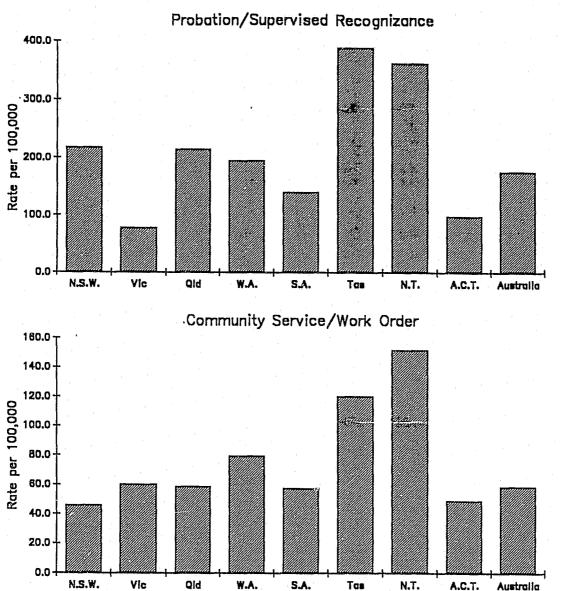


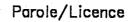
13

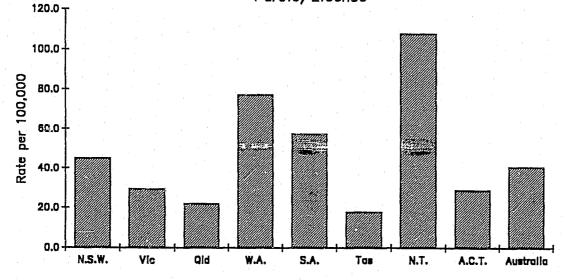
TABLE 1B RATIOS OF PERSONS SERVING ORDERS, PER 100,000 POPULATION, BY SEX AND TYPE OF ORDER

·							······································			
ORDER TYPE		NSW	VIC		WA	SA	TAS	NT	ACT	AUSTRALIA
			MA	LES						
Orders Not Including Imprisonm	ent									
Pre-sentence Supervision		7.4	-		-	1.1	-		19.3	3.0
Fine Option Order		-	7.0	81.1	-	0.0	-	278.1	0.0	17.7
Probation / Supervised Cocognisa		365.5	111.4	353 1	3.7	204.5	680.3	606.9	153.6	285.0
Community Service / Watk Order	r ·	85 <u>.5</u>	101.6	10.	31.9	102.4	228.2	260.6	R4,9	104.0
Attendance Centre Order		-	24.3		• -	-	100 2		-	6.3
Other Orders		-	5.3		- -	-	120.3		11	4.7
Post-Prison Order										
After-care Probation		49.3	0.1	• 11	-	. -	32,4	134.7	0.4	29.8
Pre-release Order		-	11.1		-	-	-	-	-	2.9
Parole / Licence		86.4	56.9	11.2	148.0	109.1	34.9	192.4	52.6	77.9
Other Orders		-	1.2	-	-	1.1	-	-	•	0.4
Males Serving Orders Not Inc. In	ip.	429.9	242.1	492.9	363.9	302.5	836.8	1,103.6	238.5	388.6
Males Serving Post-Prison Order		135.4	69.2	105.3	148.0	110.2	66.1	327.0	59.1	110.9
Total Males		552.9	310.0	590.3	509.3	409.0	879.2	1,423.6	295.4	492.2
an anany internet and a second se				_		·	;			
			FEM	ALES						
Ora Imprison			•							
Pre-sc. on		0.9		_		0.2		_	3.2	0.4
Fine O:		0.9	0.6	16.4	· -	0.2		30.0	0.0	3.0
Probation ecognisa	3.	75.4	46.9	78.7	91.0	76.2	109.1	86.0	44.8	70.4
Communit, k Orde		8.0	20.5	12.9	28,9	12.9	16.3	28.0	13.9	14.9
Attendance Ca		-	2.9	-	-	-	-	-	-	0.8
Other Orders		-	1.8	0.0	-	•	11.4	•	0.0	0.8
Post-Prison Order										
After-care Probation		4.5	0.0	4.9	-	-	2.4	20.0	1.1	2.6
Pre-release Order		-	0.4		-	-			-	0.1
Parole / Licence		5.1	3.1	3.4	9.2	6.3	1.8	12.0	5.3	4.7
Other Orders		-	0.1	-	-	0.2	-	-	7	0.0
Females Serving () of Inc.	1	80.4	70.4	102.1	107.5	88.3	124.7	143.9	55.4	85.7
Females Serving J on Ora		9.5	3.5	8.3	9.2	6.4	4.2	32.0	6.4	7.4
Total Females		88.8	73.8	109.7	116.5	94.5	127.7	173.9	60.7	92.5
······································	- NT	·							······································	
			PER	SONS						
Orders Not Includent apprisone Pre-sentence Supervision		4.1			_	0.6	-		11.2	1.7
Fine Option Order		4.1	3.7	48.7	-	0.0	·	162.3	0.0	10.2
Probation / Supervised Recognis	.	218.6	78.6	215.6	195.6	140.4	389.8	363.8	99.0	176.6
Community Service / Work Orde		46.3	60.4	59.0	79.6	57.7	120.4		49.2	
Attendance Centre Order		-	13.4	-	-		· -	· •	-	3.5
Other Orders		-	3.5	0.1	-	-	65.0	-	0.5	2.7
Post-Prison Order										
After-care Probation		26.6	0.0	34.5	-	-	17.2	81.2	3.7	16.1
Pre-release Order			5.6	•	-	-		· · ·	-	1.5
Parole / Licence		45.2	29.5	22.2	77.5	57.8	18.1	108.2	28.9	
Other Orders		-	- 5		-	0.6	-	-	-	0.2
		· · · · · · · · · · · · · · · · · · ·						(55.0		235.5
Persons Serving Ou time.		252.9		296	233.6	195.5	474.7	N.CCQ	1417	ິພາກ
Persons Serving Over the Inc. Persons Serving Pressons Orthogonal Control of the Inc.		52.9 71.7	3 3	296 56.	233.6 77.5	195.S 23.4	474.7 34.6		1-	









•

A.C.T.

Australia

					······				
AGE OF PERSON SERVING ORDERS	NSW	VIC	QLD	WA	SA	TAS	NT	ACT	AUSTRALIA
<u> </u>			MÅ	LES					
							_	-	
Under 15	0	0	0	0	0	0	1	.0	. 1
15	0	0	0	1	0	4	0	0	5
16	7	0	0	2	. 0	48	3	0	60
17.	81	109	361	57	2	123	32	0	765
18	522	368	696	167	59	132	62	8	2,014
19	762	373	668	230	130	143	47	16	2,369
20	849	394	155	226	180	121	69	.24	2,418
21	739	336	408	191 186	174	90 83	54	17 22	2,009
22 23	678 667	348 227	349 279	147	168 159	65	45 41	19	1,879
	595	201	219	147	109	67		20	1,604 1,406
24 25 - 29		889	898	478	468	239	43 155	67	5,800
30 - 34	2,606 1,562	578	471	321	303	133	112	- 38	3,518
35 - 39	1,302 998	392	342	171	170	67	66	19	2,225
40 - 49	906	390	277	210	181	64	57	18	2,103
50 - 59	265	106	80	77	73	26	15	. 4	646
60 - 69	200 92	41	32	26	33	4	10	2	240
70 & over	17	11	69	6	9	1	Ő	õ	113
Unknown / Not stated	Ő	Ô	Ő	Õ.	12	Ō	2	1	15
Total Males	11,346	4,763	5,722	2,630	2,230	1,410	814	275	29,190
			FEM	IALES					
Under 15	0	0	0	0	0	0	1	0	1
15	0	0	0	0	0	1	0	0	1
16	0	0	0	0	0	- 1	0	0	1
17	10	20	43	1	1	18	2	· 0	95
18	46	- 56	100	32	6	15	6	. 1	262
19	81	68	95	48	22	22	4	1	341
20	91	73	96	37	37	16	7	3	360
21	104	80	73	38	30	12	5	. 6	348
22	115	93	61	33	19	9	3	1	334
23	113	58	63	45	33	8	4	4	328
24	104	53	57	39	23	7	2	2	287
25 - 29	514	270	201	120	114	48	17	13	1,297
30 - 34	327	163	134	110	90	24	18	11	877
35 - 39	14"	100	66	50	39	9	10	7	430
40 - 49	116	90	53	54	53	14	7	7	394
50 - 59	•	36	15	10	23	7	1	1	162
60 - 69		12	2	- 4	14	1	0	0	60
70 & over		2	10	0	2	0	0	0	18
Unknown / Not stated		0	0	0	8	0	0	0	8
Total Females	1.'	.174	1,069	621	514	212	87	57	5,604
			PEF	SONS					
Under 15		0	0	0	0	0	2	. 0	2
15		0	0	1	0	. 5	0	0	6
16		0	0	2	0	49	3	0	61
17		129	404	58	- 3	141	34	. 0	860
18		124	796	199	65	147	68	9	2,276
19		'41	763	278	152	165	51	17	2,710
20		57	651	173	217	137	76	27	2,778
21		16	481	7	204	102	59	23	2,357
22			410		187	.92	48	23	2,213
23		:5	342		192	73	45	23	1,932
24	t	. 4	294		132	74	45	22	1.693
25 - 29	3,1	9	1,099		582	287	172	80	
30 - 34	1,8	1	605	4 ¹	393	157	130	49	4,395
35 - 39	1,1	· 2	408	2	209	76	76	26	2,655
40 - 49	1,02	. : 0	330	201	234	78	64	25	2,497
50 - 59	334	2	-95	57	96	33	16	5	
60 - 69	119	' 3	11	-	47	5	10	2	
70 & over	2	3	;9		11	1	0	0	
Unknown / Not stated	·	0	. 0		20	. 0	2	1	23
Total Persons	13,2	;7	6,791	1	2,744	1,622	901	332	34,794

Note: This Table should be read in conj

a Explanatory No

::**d 4.**

16

TABLE 2A PERCENTAGES OF PERSONS SERVING ORDERS BY JURISDICTION, SEX AND AGE

							•		
AGE OF PERSON SERVING ORDERS	NSW	VIC	QLD	WA	SA	TAS	NT	ACT	AUSTRALIA
			MA	LES					
Under 15	0.0	0.0	0,0	0.0	0,0	0.0	0.1	0.0	0.0
15	0.0	0.0	0.0	0.0	0.0	0.3	0.0	0.0	0.0
16	0.1	0.0	0.0	0.1	0.0	3.4	0.4	0.0	0.2
17	0.7	2.3	6.3	2.2	0.1	8.7	3.9	0.0	2.6
18	4.6	7.7	12.2	6.3	2.6	9.4	7.6	2.9	6.9
19	6.7	7.8	11.7	8.7	5.8	10.1	5.8	5.8	8.1
20	7.5	8.3	9.7	8.6	8.1	8.6	8 <i>.5</i>	8.7	8.3
21	6.5	7.1	7.1	7.3	7.8	6.4	6.6	6.2	6.9
22	6.0	7.3	6.1	7.1	7.5	5.9	5.5	8.0	6.4
23	5.9	4.8	4.9	5.6	7.1	4.6	5.0	6.9	5.5
24	5.2	4.2	4.1	5.1	4.9	4.8	5.3	7.3	4.8
25 - 29	23.0	18.7	15.7	18.2	21.0	17.0	19.0	24.4	19.9
30 - 34	13.8	12.1	8.2	12.2	13.6	9.4	13.8	13.8	12.1
35 - 39	8.8	8.2	6.0	6.5	7.6	4.8	8.1	6.9	7.6
40 - 49	8.0	8.2	4.8	8.0	8.1	4.5	7.0	6.5	7.2
50 - 59	2.3	2.2	1.4	2.9	3.3	1.8	1.8	1.5	2.2
60 - 69 70 % come	0.8	0.9	0.6 1.2	1.0	1.5	0.3	1.2	0.7	0.8
70 & over	0.1	0.2		0.2	0.4	0.1	0.0	0.0	0.4
Unknown / Not stated	0.0	0.0	0.0	0.0	0.5	0.0	0.2	0.4	0.1
Total Males	100.0	100.0	100.0	100.0	100.0	100.0	100.0	100.0	100.0
· · · · ·			FEM	IALES					
Under 15	0.0	0.0	0.0	0,0	0.0	0.0	1.1	0.0	0.0
15	0.0	0.0	0.0	0.0	0.0	0.5	0.0	0.0	0.0
16	0.0	0.0	0.0	0.0	0.0	0.5	0.0	0.0	0.0
17	0.5	1.7	4.0	0.2	0.2	8 <i>.</i> 5	2.3	0.0	1.7
18	2.5	4.8	9.4	5.2	1.2	7.1	6.9	1.8	4.7
19	4.3	5.8	8.9	7.7	4.3	10.4	4.6	1.8	6.1
20	4.9	6.2	9.0	6.0	7.2	7.5	8.0	5.3	6.4
21	5.6	6.8	6.8	6.1	5.8	5.7	5.7	10.5	6.2
22 23	6.1 6.0	7.9 4.9	5.7 5.9	5.3 7.2	3.7 6.4	4.2 3.8	3.4	1.8 7.0	6.0 5.9
23 24	5.6	4.5	5.3	6.3	4.5	3.3	4.6 2.3	3.5	5.1
25 - 29	27.5	23.0	18.8	19.3	22.2	22.6	19.5	22.8	23.1
30 - 34	17.5	13.9	12.5	17.7	17.5	11.3	20.7	19.3	15.6
35 - 39	8.0	8.5	6.2	8.1	7.6	4.2	11.5	12.3	7.7
40 - 49	6.2	7.7	5.0	8.7	10.3	6.6	8.0	12.3	7.0
50 - 59	3.7	3.1	1.4	1.6	4.5	3.3	1.1	1.8	2.9
60 - 69	1.4	1.0	0.2	0.6	2.7	0.5	0.0	0.0	1.1
70 & over	0.2	0.2	0.9	0.0	0.4	0.0	0.0	0.0	0.3
Unknown / Not stated	0.0	0.0	0.0	0.0	1.6	0.0	0.0	0.0	0.1
Total Females	100.0	100.0	100.0	100.0	100.0	100.0	100.0	100.0	100.0
<u> </u>	······		PEF	SONS					······································
Index 15	0.0	0.0				0.0			0.0
Under 15 15	0.0 0.0	0.0	0.0 0.0	0.0 0.0	0.0	0.0 0.3	0.2 0.0	0.0 0.0	0.0 0.0
16	0.0	0.0	0.0	0.0	0.0	3.0	0.0	0.0	0.0
17	0.7	2.2	5.9	1.8	0.0	3.0 8.7	3.8	0.0	2.5
18	4.3	7.1	11.7	6.1	2.4	9.1	7.5	2.7	6.5
19	6.4	7.4	11.2	8.6	5.5	10.2	5.7	5.1	7.8
20	7.1	7.9	9.6	8.1	7.9	8.4	8.4	8.1	8.0
21	6.4	7,0	7.1	7.0	7.4	6.3	6.5	6.9	6.8
22	6.0	7.4	6.0	6.7	6.8	5.7	5.3	6.9	6.4
23	5.9	4,8	5.0	5.9	7.0	4.5	5.0	6.9	5.6
24	5.3	4.3	4.3	5.3	4.8	4.6	5.0	6.6	4.9
25 - 29	23.6	19.5	16.2	18.4	21.2	17.7	19.1	24.1	20.4
30 - 34	14.3	12.5	8.9	13.3	14.3	9.7	14.4	14.8	12.6
35 - 39	8.7	8,3	6.0	6.8	7.6	4.7	8.4	7.8	7.6
40 - 49	7.7	8.1	4.9	8.1	8.5	4.8	7.1	7.5	7.2
50 - 59	2.5	2.4	1.4	2.7	3.5	2.0	1.8	1.5	
60 - 69	0.9	0.9	0.5	0.9	1.7	0.3	1.1	0.6	0.9
70 & over Unknown / Not stated	0.2 0.0	0.2	1.2 0.0	0.2 0.0	0.4 0.7	0.1 0.0	0.0 0.2	0.0	
Total Persons	100.0	100.0	100.0	100.0	100.0	100.0	100.0	100.0	100.0
- vree a vr 6VIId		*****	100.0	100.0	100.0	100.0			100.0

TABLE 2B RATIOS OF PERSONS SERVING ORDERS, PER 100,000 POPULATION, BY JURISDICTION, SEX AND AGE

AGE OF PERSON SERVING ORDERS	NSW	VIC	QLD	WA	SA	TAS	NT	АСТ	AUSTRALL
			М	ALES					
Under 15	0.0	0.0	0.0	0.0	0.0	0.0	4.3	<u>c.o</u>	0.1
15	0.0	0.0	0.0	7.3	0.0	98.3	0.0	0.0	3.4
16	14.1	0.0	0.0	14.0	0.0	1,147.2	205.5	0.0	40.2
17	176.1	290.3	1,509.9	440.8	16.8	3,111.6	2,274.3	0.0	546.1
18	1,160.9	973.9	3,006.7	1,289.9	502.0	3,311.6	4,596.0	316.8	1,454.5
19	1759.7	1,028.9	2,951.7	1,838.8	1,120.2	3,962.3	3,366.8	602.9	1,768.4
20	1,966.4	1,123.7	2,495.6	1,852.6	1,599.1	3,578.8	4,775.1	940.4	1,841.4
21	1,689.0	981.3	1,874.4	1,531.8	1,503.0	2,778.6	3,163.4	685.8	1,530.9
22	1,526.4	994.3	1,578.3	1,492.3	1,448.8	2,392.6	2,625.4	858.0	1,409.2
23	1,425.7	645.1	1,221.6	1,118.4	1,323.3	1,788.7	2,316.4	798.7	1,164.4
24	1,255.1	560.0	1,017.0	997.2	899.0	1,835.6	2,395.5	793.0	1,003.3
25 - 29	1,097.7	499.3	789.5	715.9	782.8	1,266.6	1,716.3	552.2	833.6
30 - 34	702.9	346.8	451.8	507.2	550.0	763.1	1,401.4	334.2	542.7
35 - 39	458.1	243.4	330.7	276.6	319.0	399.8	836.7	157.6	350.8
40 - 49	257.6	150.9	166.9	221.1	216.9	239.8	534.9	101.8	208.3
50 - 59	97.3	52.5	66.5	114.8	109.0	126.9	281.8	39.3	84.5
60 - 69	40.2	25.1	31.0	51.0	55.0	22.6	383.6	31.5	37.9
70 & over	10.5	9.2	90.3	15.7	20.5	7.4	0.0	0.0	24.7
Total Males	406.2	228.0	425.4	348.6	321.7	632.6	973.6	208.6	359.8
·			FE	MALES					
Under 15	0.0	0.0	0.0	0.0	0.0	0.0	4.6	0.0	0.1
15	0.0	0.0	0.0	0.0	0.0	24.9	0.0	0.0	0.7
16	0.0	0.0	0.0	0.0	0.0	24.2	0.0	0.0	0.7
17	22.9	56.2	187.1	8.0	8.8	478.1	145.6	0.0	71.0
18	107.7	154.8	448.0	257.3	53.5	389.9	477.7	39.8	197.8
19	195.0	197.3	439.5	402.0	197.8	627.7	314.5	40.5	266.6
20	218.7	215.2	459.4	312.0	348,3	471.6	525.1	122.7	285.5
21	249.1	237.5	350.3	317.0	270.5	355.3	314.3	237.4	274.4
22	268.9	270.9	286.2	271.9	170.2	265.5	198.3	41.0	258.8
23	251.8	168.3	287.4	360.7	291.2	221.1	242.6	166.7	247.1
24	226.6	150.1	256.4	301.7	200.0	194.2	112.4	84.9	211.6
25 - 29	220.9	153.2	182.6	186.0	196.6	256.8	198.7	109.6	190.6
30 - 34	148.2	97.1	130.3	175.8	164.2	136.6	237.1	94.0	135.8
35 - 39	70.1	61.8	65.3	84.2	73.6	54.3	147.1	56.7	69.0
40 - 49	34.8	36.3	33.9	61.7	65.1	54.6	86.2	41.2	41.2
50 - 59	26.3	18.5	13.0	15.9	35.2	34.9	26.1	10.7	22.1
60 - 69	10.8	6.7	1.9	7.5	21.5	5.2	0.0	0.0	8,8
70 & over	1.6	1.1	9.3	0.0	3.0	0.0	0.0	0.0	2.6
Total Females	66.5	55.4	80.4	83.7	73.4	93.7	116.3	43.4	68.9
			PE	RSONS					
Under 15	0.0	0.0	0.0	0.0	0.0	0.0	4.4	0.0	0.1
15	0.0	0.0	0.0	3.7	0.0	61.9	0.0	0.0	2.1
16	7.2	0.0	0.0	7.3	0.0	588.9	103.0	0.0	20.9
17	101.4	176.4	861.5	228.3	12.9	1,826.9	1,222.6	0.0	314.1
18	647.7	573.3	1,750.6	783.9	283.1	1,876.7	2,610.4	178.6	840.0
19	993.7	623.6	1,724.5	1,137.2	668.7	2,319.4	1,911.5	331.7	1,034.8
20	1,108.7	677.0	1,509.1	1,093.1	991.8	2,022.4	2,735.8	540.3	1,079.3
21	986.0	612.5	1,128.9	936.4	899.9	1,541.7	1,789.0	459.4	913.3
22	909.6	636.0	944.1	890.2	821.6	1,341.3	1,487.4	459.9	843.4
23	851.0	409.2	764.0	749.4	822.4	1,006.6	1,316.2	481.3	714.3
24	749,2	356.7	645.6	656.1	558.7	1,020.1	1,259.1	451.1	614.0
25 - 29	663.7	327.1	491.1	455.5	494.2	764.1	978.0	333.3	515.6
30 - 34	426.5	221.5	292.1	342.5	357.5	448.6	834.2	212.4	339.7
35 - 39	266.5	152.4	199.5	182.3	196.6	228.1	517.6	106.6	211.1
40 - 49	149.2	94.7	102.3	144.7	141.9	149.0	340.9	72.1	126.9
50 - 59	62.5	35.8	40.4	66.9	72.6	81.3	174.8	25.6	53.9
60 - 69	24,8	15.5	16.1	28,7	37.5	13.5	208.5	15.1	22.8
70 & over	5.1	4.3	43.0	6.4	10.0	3.0	0.0	0.0	
Total Persons	235.8	141.1	253.8	217.3	196.9	361.1	568.2	126.2	214.1

TABLE 3 NUMBER OF PERSONS SERVING ORDERS BY MOST SERIOUS OFFENCE AND SEX

	1	MAL	ES					
219	113	31	44	46	13	30	- 3	499
1,556	S94	373	260	279	150	95	31	3,338
								1,700
46	- 24	26	21	26	5	5	4	157
105	150	100	104	01		•		
								1,241
32	. 3	2	1	4	1	U	U	44
1 877	872	1 048	767	374	332	127	30	5,427
								2,167
								1,009
	913	1429		311	344	78	22	5,281
338	110	280	99	72	67	23	14	1,003
1	2	3	0	4	· 0	0	0	10
2	0	4	3	19	2	0	0	30
401	114	75	15	35	58	11	5	714
1	2	0	0	0	0	0	0	3
136	24					14	-	266
	-							266
r 63:	58	126	32	27	21	34	9	370
	1.07	600	105	6 1	40	10		1 000
					•••			1,572
						-		484
4/10	10	151	22	21	10	7	4	404
1.173	317	606	247	112	339	242	52	3,088
								1,191
9		3	6	15	6	19	1	70
59	43	11	28	47	21	8	3	220
0	273	0	0	150	0	Ó	1	424
11,346	4,763	5,722	2,630	2,230	1,410	814	275	29,190
	· · · · ·	FEM	ALES					
19	6	5	6	7	2	3	1	49
136	77	44	30	27	9	10	· 0	333
3	3	. 9	1	3	1	3	1	24
. 7	6	1	3	2	1	0	0	20
	10	17	17	11		1	. 1	129
8	0	1	0	2	. 0	0	0	11
		·		. -	- -			
161								505
						•		1,178
								290
								1,688
								99
1	U.	U	U	U	0	U	0	1
		4	^	e	n .	۰ ۵	^	7
								108
								8
						-		26
						-		20
			_	-				
~ 0	D	ليتو	1			2		
181	71	170	46	15	5	8	. 1	506
, J1	0			т	2	v		- V T
84	27	101	63	10	31	21	2	339
					ō	4		
		-			-	Ö		
- 1 0	41	Ŭ	Ó	23	õ	ŏ	1	
v	-41	v	U	23	U	v	1	ω
	1 2 401 1 136 110 27 63 558 584 248 1,173 506 9 59 0 111,346 19 136 3 7 69 8	$\begin{array}{cccccccccccccccccccccccccccccccccccc$	46 24 26 695 150 128 32 3 3 $1,877$ 872 $1,048$ 899 337 347 355 208 176 $1,789$ 913 1429 338 110 280 1 2 3 2 0 4 401 114 75 1 2 0 136 24 0 110 28 102 57 63 58 126 578 167 582 584 72 132 248 18 131 $1,173$ 317 606 506 132 253 9 11 3 9 11 3 9 7 6 1 19 6 5 $5,722$ FEM 19 6 5 77 44	46 24 26 21 695 150 128 134 32 3 3 1 $1,877$ 872 $1,048$ 767 899 337 347 286 355 208 176 149 $1,789$ 913 1429 795 338 110 280 99 1 2 0 4 401 114 75 15 1 2 0 0 336 102 7 0 110 28 102 7 63 58 126 32 558 167 582 135 584 72 132 1000 248 18 131 32 $1,173$ 317 606 247 506 132 253 8 9 11 3 6 59	46 24 26 21 26 695 150 128 134 81 32 3 3 1 4 $1,877$ 872 $1,048$ 767 374 899 337 347 286 170 338 110 280 99 1 2 0 4 3 19 401 114 75 153 311 2 0 4 3 19 401 114 75 153 126 110 28 102 7 10 516 584 126 322 277 518 167 582 135 511 544 132 253 8 119 9 11 36 15 5722 $2,630$ $2,230$ $11,346$	46 24 26 21 26 5 695 150 128 134 81 21 32 3 3 1 4 1 1,877 872 1,048 767 374 332 899 337 347 286 170 80 335 208 176 149 75 26 1,789 913 1429 795 311 344 338 110 280 99 72 67 1 2 0 4 3 19 2 401 114 75 15 35 58 10 28 102 7 10 3 20 4 3 19 2 32 132 135 51 49 584 72 132 100 40 16 248 18 131 32	46 24 26 21 26 5 5 695 150 128 134 81 21 9 32 3 3 1 4 1 0 1,877 872 1,048 767 374 332 127 899 337 347 226 170 80 23 335 208 176 149 75 26 14 1,789 913 1429 795 311 344 78 338 110 280 99 72 67 23 1 2 0 4 3 19 2 0 401 114 75 15 35 58 11 4 110 28 102 7 10 3 6 584 72 132 100 40 16 8 248 18 131	46 24 26 21 26 5 5 4 695 150 128 134 81 21 9 23 32 3 3 1 4 1 0 0 1877 872 1048 767 374 382 273 325 335 208 176 149 75 26 14 6 $1,789$ 913 1429 795 311 344 78 22 338 110 280 99 72 67 23 14 1 2 0 4 319 2 0 0 401 114 75 153 35 810 16 16 136 247 027 100 46 21 46 14 543 122 133 <

TABLE 3 NUMBER OF PERSONS SERVING ORDERS BY MOST SERIOUS OFFENCE AND SEX (continued)

MOST SERIOUS OFFENCE	NSW	VIC	QLD	WA	SA	TAS	NT	ACT	AUSTRALIA
	:		PERS	ONS					
Offences against the Person									
Homicide	238	119	36	50	53	15	33	4	548
Assault	1,692	671	417	290	306	159	105	31	3,671
Sexual Offences	539	318	394	220	143	52	48	10	1,724
Other Offences against the person		30	27	24	28	6	5	4	177
Robbery & Extortion						. –	-		
Robbery	764	160	145	151	92	24	10	24	1,370
Extortion	40	3	4	1	6	1	0	0	55
Offences against Property	10		•	•	. •			v	55
Break & Enter	2,038	1,030	1,110	834	404	354	131	31	5,932
Fraud & Misappropriation	1,310	607	501	457	280	112	30	48	3,345
Receiving	449	285	225	192	90	32	18		1,299
Other Theft	2.267	1.279	1.789	571	502	436	90	35	6,969
Property Datage	368	121	310	110	79	71	27	16	1,102
Environmental Offences	2	2	3	0	4	ō	Ő	Õ	11
Offences against Good Order	-		. 4		•	Ū	v	.	
Against Government Security	2	0	5	3	25	2	0	oʻ	37
Against Justice Procedure	471	131	87	16	39	61	11	6	822
Prostitution	1	- 8	Ö	1	1	Ō	Õ	ŏ	11
Offensive Behaviour	139	26	Õ	32	55	25	15	ŏ	292
Unlawful Possession of Weapon	119	29	112	8	10	4	7	ŏ	289
Other Offences against Good Or		66	151	33	32	24	39	. 9	423
Drugs Offences					02	21			-12-0
Possession, Use of Drugs	739	238	761	181	66	54	24	15	2,078
Trafficking Drugs	698	101	166	124	50	17	. 8	15	1,179
Manufacturing Drugs	302	24	154	42	31	20	9	6	588
Traffic Offences							-	•	
Driving Offences	1,257	344	707	310	122	370	263	54	3,427
Administrative Offences	527	139	264	9	127	121	26	32	1,245
Other Traffic Offence	10	12	3	7	16	6	23	2	79
Other Offences	76	56	17	35	66	26	- 8	ŝ	292
Unknown	0	314	0	្លី	173	0	Ő	2	489
Total Persons	13,216	5,937	6,791	3,251	2,744	1,622	901	332	34,794

TABLE 3A -	PERCENTAGES OF	PERSONS SERVING	ORDERS BY MOST	SERIOUS OFFENCE
	AND SEX			

MOST SERIOUS OFFENCE N	isw	VIC	QLD	WA	SA	TAS	NT	ACT	AUSTRALIA
			MAL	ES					
Offences against the Person			0.5	1.7					1.5
Homicide Assault	1.9 13.7	2.4 12.5	0.5 6.5	1.7 9.9	2.1 12.5	0.9 10.6	3.7 11.7	1.1 11.3	1.7 11.4
Sexual Offences	4.7	6.6	6.7	8.3	6.3	3.6	5.5	3.3	5.8
Other Offences against the person	0.4	0.5	0.5	0.8	1.2	0.4	0.6	1.5	0.5
Robbery & Extortion		• •							
Robbery	6.1 0.3	3.1 0.1	2.2 0.1	5.1 0.0	3.6 0.2	1.5 0.1	1.1 0.0	8.4 0.0	4.3 0.2
Extortion Offences against Property	0.5	0.1	0.1	0.0	0.2	0.1	0.0	0.0	0.2
Break & Enter	16.5	18.3	18.3	29.2	16.8	23.5	15.6	10.9	18.6
Fraud & Misappropriation	7.9	7.1	6.1	10.9	7.6	5.7	2.8	9.1	
Receiving	3.1 15.8	4.4 19.2	3.1 25.0	5.7 15.0	3.4 13.9	1.8 24.4	1.7 9.6	2.2 8.0	
Other Theft Property Damage	3.0	2.3	4.9	3.8	3.2	4.8	2.8	5.1	
Environmental Offences	0.0	0.0	0.1	0.0	0.2	0.0	Ū.0	0.0	
Offences against Good Order									
Against Government Security	0.0	0.0	0.1	0.1	0.9	0.1	0.0	0.0	
Against Justice Procedure	3.5 0.0	2.4 0.0	1.3 0.0	0.0 0.0	1.6 0.0	4.1 0.0	1.4 0.0	1.8 0.0	
Prostitution Offensive Behaviour	1.2	0.0	0.0	1.0	2.1	1.5	0.0 1.7	0.0	
Unlawful Possession of Weapon	1.0	0.6	1.8	0.3	0.4	0.2	0.7	0.0	
Other Offences against Good Order	0.6	1.2	2.2	1.2	1.2	1.5	4.2	3.3	1.3
Drugs Offences		~~	10.0			2.5			
Possession, Use of Drugs Trafficking Drugs	4.9 5.1	3.5 1.5	10.2 2.3	5.1 3.8	2.3 1.8	3.5 1.1	2.0 1.0	5.1 3.6	
Manufacturing Drugs	2.2	0.4	2.3	1.2	1.3	1.1	1.0	1.5	
Traffic Offences									
Driving Offences	10.3	6.7	10.6	9.4	5.0	24.0	29.7	18.9	
Administrative Offences	4.5	2.8	4.4	0.3	5.3	8.3	3.2	10.9	
Other Traffic Offences Other Offences	0.1 0.5	0.2	0.1 0.2	0.2	0.7 2.1	0.4 1.5	2.3 1.0	0.4 1.1	
Unknown	0.0	5.7	0.2	0.0	6.7	0.0	0.0	0.4	
Total Males	100.0	100.0	100.0	100.0	100.0	100.0	100.0	100.0) 100.0
			FEMA	LES					
Offences against the Person									
Homicide	1.0	0.5	0.5	1.0	1.4	0.9	3.4	1.8	0.9
Assault	7.3	6.6	4.1	4.8	5.3	4.2	11.5	0.0	-
Sexual Offences	0.2	0.3	0.8	0.2	0.6	0.5	3.4	1.8	
Other Offences against the person Robbery & Extortion	0.4	0.5	0.1	0.5	0.4	0.5	0.0	0.0) 0.4
Robbery	3.7	0.9	1.6	2.7	2.1	1.4	1.1	1.8	3 2.3
Extortion	0.4	0.0	0.1	0.0	0.4	0.0	0.0	0.0	
Offences against Property		·					-		
Break & Enter	8.6	13.5	5.8	10.8	5.8	10.4	4.6	1.8	
Fraud & Misappropriation Receiving	22.0 5.0	23.0	14.4 4.6	27.5 6.9	21.4 2.9	15.1 2.8	8.0 4.6	40.4	
Other Theft	25.6	31.2	33.7	28.3	37.2	43.4	13.8	22.8	
Property Damage	1.6	0.9	2.8	1.8	1.4	1.9	4.6	3.	
Environmental Offences	0.1	0.0	0.0	0.0	0.0	0.0	0.0	0.0	0.0
Offences against Good Order	~ ~					0.0		~	n 01
Against Government Security Against Justice Procedure	0.0 3.7	0.0 1.4	0.1 1.1	0.0 0.2	1.2 0.8	0.0 1.4	0.0	0.0 1.1	
Prostitution	3.7 0.0	0.5	0.0	0.2	0.8	0.0	0.0	0.0	
Offensive Behaviour	0.2	0.2	0.0	1.1	1.8	1.9	1.1	0.0	
Unlawful Possession of Weapon	0.5	0.1	0.9	0.2	0.0	0.5	1.1	0.0	0.4
Other Offences against Good Order	0.3	0.7	2.3	0.2	1.0	1.4	5.7	0,0	0.9
Drugs Offences	9.7	6.0	16.7	7.4	2,9	2.4	9.2	1.	B 9.0
Possession, Use of Drugs Trafficking Drugs	6.1	6.0 2.5	3.2	3.9	2.9 1.9	2.4 0.5	0.0	8.8	
Manufacturing Drugs	2.9	0.5	2.2	1.6	0.8	2.4	0.0	3.	
Traffic Offences									
Driving Offences	4.5	2.3	9.4	10.1	1.9	14.6	24.1	3.	
	1.1	0.6	1.0	0.2	1.6	1.9	0.0	3.	
Administrative Offences			~ ~						
Administrative Offences Other Traffic Offences	0.1	0.1	0.0	0.2	0.2	0.0	4.6	1.	
Administrative Offences		0.1 1.1 3.5	0.0 0.6 0.0	0.2 1.1 0.0	0.2 3.7 4.5	2.4	4.6 0.0 0.0	1. 8. 1.	B 1.3

TABLE 3A PERCENTAGES OF PERSONS SERVING ORDERS BY MOST SERIOUS OFFENCE AND SEX (continued)

MOST SERIOUS OFFENCE	NSW	VIC	QLD	WA	SA	TAS	NT	ACT	AUSTRALIA
			PERS	IONS		· · · ·			
Offences against the Person									
Homicide	1.8	2.0	0.5	1.5	1.9	0.9	3.7	1.2	1.6
Assault	12.8	11.3	6.1	8.9	11.2	9.8	11.7	9.3	10.6
Sexual Offences	4.1	5.4	5.8	6.8	5.2	3.2	5.3	3.0	5.0
Other Offences against the person	0.4	0.5	0.4	0.7	1.0	0.4	0.6	1.2	0.5
Robbery & Extortion									
Robbery	5.8	2.7	2.1	4.6	3.4	1.5	1.1	7.2	3.9
Extortion	0.3	0.1	0.1	0.0	0.2	0.1	0.0	0.0	0.2
Offences against Property		· · · ·							
Break & Enter	15.4	17.3	16.3	25.7	14.7	21.8	14.5	9.3	17.0
Fraud & Misappropriation	9.9	10.2	7.4	14.1	10.2	6.9	3.3	14.5	9.6
Receiving	3.4	4.8	3.3	5.9	3.3	2.0	2.0	2.4	3.7
Other Theft	17.2	21.5	26.3	17.6	18.3	26.9	10.0	10.5	20.0
Property Damage	2.8	2.0	4.6	3.4	2.9	4.4	3.0	4.8	3.2
Environmental Offences	0.0	0.0	0.0	0.0	0.1	0.0	0.0	0.0	0.0
Offences against Good Order									
Against Government Security	0.0	0.0	0.1	0.1	0.9	0.1	0.0	0.0	0.1
Against Justice Procedure	3.6	2.2	1.3	0.5	1.4	3.8	1.2	1.8	2.4
Prostitution	0.0	0.1	0.0	0.0	0.0	0.0	0.0	0.0	0.0
Offensive Behaviour	1.1	0.4	0.0	1.0	2.0	1.5	1.7	0.0	
Unlawful Possession of Weapon	0.9	0.5	1.6	0.2	0.4	0.2	0.8	0.0	0.8
Other Offences against Good Order		1.1	2.2	1.0	1.2	1.5	4.3	2.7	
Drugs Offences									
Possession, Use of Drugs	5.6	4.0	11.2	5.6	2.4	3.3	2.7	4.5	6.0
Trafficking Drugs	5.3	1.7	2.4	3.8	1.8	1.0	0.9	4.5	
Manufacturing Drugs	2.3	0.4	2.3	1.3	1.1	1.2	1.0	1.8	
Traffic Offences		•••	2.05	110					
Driving Offences	9.5	5.8	10.4	9.5	4.4	22.8	29.2	16.3	9.8
Administrative Offences	4.0	2.3	3.9	0.3	4.6	7.5	2.9	9.6	
Other Traffic Offences	0.1	0.2	0.0	0.2	0.6	0.4	2.6	0.6	
Other Offences	0.6	0.9	0.3	1.1	2.4	1.6	0.9	2.4	
Unknown	0.0	5.3	0.0	0.0	6.3	0.0	0.0	0.6	
Total Persons	100.0	100.0	100.0	100.0	100.0	100.0	100.0	100.0	100.0

TABLE 3B - RATIOS OF PERSONS SERVING ORDERS, PER 100,000 POPULATION, BY MOST SERIOUS OFFENCE AND SEX

MOST SERIOUS OFFENCE	NSW	VIC	QLD	WA	SA	TAS	NT	ACT	AUSTRALIA
			MAL	ES					
Offences against the Person	10.7	74	3.2	0 5		6 1	57 5	~~	0 4
Homicide Assault	10.7 75.8	7.4 38.7	3.2 38.5	8.5 50.4	8.4 51.2	8.1 93.5	52.5 166.1	3.2 33.3	8.4 56.3
Sexual Offences	26.1	20.5	39.7	42.4	25.7	31.8	78.7	9.7	
Other Offences against the person	2.2	1.6	2.7	4.1	4.8	3.1	8.7	4.3	2.6
Robbery & Extortion	00.0	0.0	10.0	26.0	14.0	10.1	107		20.0
Robbery Extortion	33.9 1.6	9.8 0.2	13.2 0.3	26.0 0.2	14.9 0.7	13.1 0.6	15.7 0.0	24.7 0.0	20.9 0.7
Offences against Property	1.0	0.2	0,0			0.0	0.0	0.0	0,7
Break & Enter	91.5	56.7	108.1	148.5	68.6	207.0	222.1	32.2	91.5
Fraud & Misappropriation	43.8	21.9	35.8	55.4	31.2	49.9	40.2	26.9	36.5
Receiving Other Theft	17.3 87.2	13.5 59.4	18.2 147.4	28.9 76.5	13.8 57.0	16.2 214.5	24.5 136.4	6.4 23.6	
Property Damage	16.5	7.2	28.9	19.2	13.2	41.8	40.2	15.0	
Environmental Offences	0.0	0.1	0.3	0.0	0.7	0.0	0.0	0.0	0.2
Offences aganst Good Order									
Against Government Security	0.1 19.5	0.0 7.4	0.4 7.7	0.6 2.9	- 3.5 6.4	1.2 36.2	0.0 19.2	0.0 5.4	-
Against Justice Procedure Prostitution	0.0	7.4 0.1	0.0	0.0	0.4	.30.2 0.0	0.0	0.0	
Offensive Behaviour	6.6	1.6	0.0	4.8	8.4	13.1	24.5	0.0	4.5
Unlawful Possession of Weapon	5.4	1.8	10.5	1.4	1.8	1.9	10.5	0.0	
Other Offences against Good Order	3.1	3.8	13.0	6.2	5,0	13.1	59.5	9.7	6.2
Drugs Offences Possession, Use of Drugs	27.2	10.9	60.0	26.1	9.4	30.6	28.0	15.0	26.5
Trafficking Drugs	28.5	4.7	13.6	19.4	7.3	10.0	14.0	10.7	
Manufacturing Drugs	12.1	1.2	13.5	6.2	5.0	9.4	15.7	4.3	8.2
Traffic Offences	67.0	20.6	62.5	47.8	20 5	211.4	400.0	55.9	52.1
Driving Offences Administrative Offences	57.2 24.7	20.6 8.6	26.1	47.8	20.5 21.8	211.4 73.0	423.2 45.5	32.2	
Other Traffic Offences	0.4	0.7	0.3	1.2	2.8	3.7	33.2	1.1	
Other Offences	2.9	2.8	1.1	5.4	8.6	13.1	14.0	3.2	
Unknown	0.0	17.8	0.0	0.0	27.5	0.0	0.0	1.1	7.1
Total Males	552.9	310.0	590.3	509.3	409.0	879.2	1,423.6	295.4	492.2
			FEMA	LES					
Offences against the Person									
Homicide	0.9	0.4	0.5	1.1	1.3	1.2	6.0	1.1	
Assault	6.5	4.8 0.2	4.5 0.9	5.6 0.2	5.0 0.6	5.4	20.0 6.0	0.0	
Sexual Offences Other Offences against the person	0.1 0.3	0.2	0.9	0.2	0.0	0.6	0.0	0.0	
Robbery & Extortion	0.5			0.0		010			
Robbery	3.3	0.6	1.7	3.2	2.0	1.8	2.0	1.1	
Extortion	0.4	0.0	0.1	0.0	0.4	0.0	0.0	0.0	0.2
Offences against Property Break & Enter	7.6	9,9	6.4	12.6	5.5	13.3	8.0	1.1	l 8.3
Fraud & Misappropriation	7.0 19.5	9.9 17.0	15.8	32.1	20.2	15.5	14.0	24.5	
Receiving	4.5	4.8	5.0	8.1	2.8	3.6	8.0	2.1	
Other Theft	22.7	23.0	36.9	33.0	35.1	55.4	24.0	13.9	
Property Damage	1.4	0.7	3.1	2.1	1.3	2.4	8.0	2.3	
Environmental Offences Offences aginst Good Order	0.0	0.0	0.0	0.0	0.0	0.0	0.0	0.0) 0.0
Against Government Security	0.0	0.0	0.1	0.0	1.1	0.0	0.0	0.0	0.1
Against Justice Procedure	3.3	1.1	1.2	0.2	0.7	1.8	0.0	1.1	
Prostitution	0.0	0.4	0.0	0.2	0.2	0.0	0.0	0.0	
Offensive Behaviour	0.1	0.1	0.0	1.3	1.7	2.4	2.0	0.0	
Unlawful Possession of Weapon Other Offences against Good Order	0.4 r 0.3	0.1 0.5	1.0 2.6	0.2 0.2	0.0	0.6 1.8	2.0 10.0	0.0 0.0	
Drugs Offences	. 0.3	0.0	2.0	0.2	0.9	1.0	10.0	. 0.9	
Possession, Use of Drugs	8.6	4.5	18.4	8.6	2.8	3.0	16.0	1.	
Trafficking Drugs	5.4	1.8	3.5	4.5	1.8	0.6	0.0	5.	
Manufacturing Drugs	2.6	0.4	2.4	1.9	0.7	3.0	0.0	2.	1 1.7
Traffic Offences Driving Offences	4.0	1.7	10.4	11.8	1.8	18.7	42.0	2.	1 5.6
Administrative Offences	4.0	0.4	1.1	0.2	1.5	2.4	42.0	2.	
Other Traffic Offences	0.0	0.1	0,0	0.2	0.2	0.0	8.0	1.	1 0.1
Other Offences	0.8	0.8	0.6	1.3	3.5	3.0	0.0	5.	
Unknown	0.0	2.6	0.0	0.0	4.2	0.0	0.0	1.	
Total Females	88.8	73.8	109.7	116.5	94.5	127.7	173.9	60.	7 92.5

TABLE 3B RATIOS OF PERSONS SERVING ORDERS, PER 100,000 POPULATION, BY MOST SERIOUS OFFENCE AND SEX (continued)

MOST SERIOUS OFFENCE	NSW	VIC	QLD	WA	SA	TAS	NT	ACT	AUSTRALIA
			PERS	IONS					
Offences against the Person									
Homicide	5.7	3.8	1.9	4.8	4.9	4.6	30.8	2.1	4.6
Assault	40.7	21.4	21.4	27.6	28.1	48.7	97.9	16.6	30.6
Sexual Offences	13.0	10.2	20.3	21.0	13.1	15.9	44.8	5.3	14.4
Other Offences against the person	1.3	1.0	1.4	2.3	2.6	1.8	4.7	2.1	1.5
Robbery & Extortion									
Robbery	18.4	5.1	7.5	14.4	8.4	7.4	9.3	12.8	11.4
Extortion	1.0	0.1	0.2	0.1	0.6	0.3	0.0	0.0	0.5
Offences against Property									
Break & Enter	49.0	32.9	57.1	79.5	37.1	108.5	122.2	16.6	49.5
Fraud & Misappropriation	31.5	19.4	25.8	43.5	25.7	34.3	28.0	25.7	27.9
Receiving	10.8	9.1	11.6	18.3	8.3	9.8	16.8	4.3	
Other Theft	54.5	40.9	92.0	54.4	46.1	133.6	84.0	18.7	58.1
Property Damage	8.9	3.9	15.9	10.5	7.3	21.8	25.2	8.6	
Environmental Offences	0.0	0.1	0.2	0.0	0.4	0.0	0.0	0.0	0.1
Offences against Good Order									
Against Government Security	0.0	0.0	0.3	0.3	2.3	0.6	0.0	Ó.O	0.3
Against Justice Procedure	11.3	4.2	4.5	1.5	3.6	18.7	10.3	3.2	6.9
Prostitution	0.0	0.3	0.0	0.1	0.1	0.0	0.0	0.0	
Offensive Behaviour	3.3	0.8	0.0	3.0	5.1	7.7	14.0	0.0	
Unlawful Possession of Weapon	2.9	0.9	5.8	0.8	0.9	1.2	6.5	0.0	
Other Offences against Good Order	1.7	2.1	7.8	3.1	2.9	7.4	36.4	4.8	3.5
Drugs Offences									
Possession, Use of Drugs	17.8	7.6	39.1	17.2	6.1	16.5	22.4	8.0	17.3
Trafficking Drugs	16.8	3.2	8.5	11.8	4.6	5.2	7.5	8.0	
Manufacturing Drugs	7.3	0.8	7.9	4.0	2.8	6.1	8.4	3.2	
Traffic Offences						•••	••••		
Driving Offences	30.2	11.0	36.4	29.5	11.2	113.4	245.3	28.9	28.6
Administrative Offences	12.7	4.4	13.6	0.9	11.7	37.1	24.3	17.1	
Other Traffic Offences	0.2	0.4	0.2	0.7	1.5	1.8	21.5	1.1	
Other Offences	1.8	1.8	0.9	3.3	6.1	8.0	7.5	4.3	
Unknown	0.0	10.0	0.0	0.0	15.9	0.0	0.0	1.1	
Total Persons	317.9	189.8	349.3	309.8	252.0	497.0	840.4	177.6	5 290.2

TABLE 4 NUMBER OF PERSONS SERVING ORDERS BY JURISDICTION AND STATE OR TERRITORY OF ORIGINAL ORDER

STATE/TERRITORY		JURISDICTION OF SUPERVISION										
OFORDER	NSW	VIC	QLD	WA	SA	TAS	NT	ACT	AUSTRALIA			
New South Wales	12,828	149	97	33	44	19	13	75	13,258			
Victoria	68	5,634	22	24	17	12	3	6	5,786			
Queensland	222	63	6,412	27	17	7	18	9	6,775			
Western Australia	23	22	10	3,120	12	4	17	0	3,208			
South Australia	24	33	9	22	2,628	1	10	2	2,729			
Tasmania	1	4	0	2	3	1,576	0	1	1,587			
Northern Territory	16	10	8	21	20	2	840	1	918			
Aus. Cap. Territory	34	2	0	1	3	0	0	238	278			
Australia Unspecified	0	20	233	· 1	0	1	0	0	255			
Total Persons	13,216	5,937	6,791	3,251	2,744	1,622	901	332	34,794			

Note: This Table should be read in conjunction with Explanatory Note 3.

TABLE 5 NUMBER OF PERSONS SERVING ORDERS BY JURISDICTION AND ABORIGINALITY

ABORIGINALITY	NSW	VIC	QLD	WA	SA	TAS	NT	ACT	AUSTRALIA
Aboriginal, Torres St. Islander	793 10.071	116 4,992	464 6.144	480 2.771	211 2.379	83	447 451	1 318	2,595 28,299
Other Unknown / Not Stated	2,352	4,992 829	183	2,771	2,379	1,173 366	451	13	3,900
Total Persons	13,216	5,937	6,791	3,251	2,744	1,622	901	332	34,794

Note: This Table should be read in conjunction with Explanatory Notes 3 and 5.

TABLE 6 - NUMBER OF PERSONS SERVING ORDERS BY STATE/COUNTRY OF BIRTH

STATE/COUNIRY OF BIRTH	NSW	VIC	QLD	WA	SA	TAS	NT	ACT	AUSTRAL
New South Wales	8,137	274	· · · · · · · · · · · · · · · · · · ·	159	179	42	78	86	8,955
Victoria	334	4,000	· •	137	177	72	72	18	4,810
Oucensland	276	-75	 .	67	46	16	70	15	565
Western Australia	270 79	35	-	1,787	40		40	4	1.953
South Australia	53	33 74	· -	77	1,377	9	60	2	1,555
Fasmania	41	83		28	26	1,243	7	3	1,431
Northern Territory	41 9	3	-	12	12	1,245	454	. 3	490
	25	9	-	3	2	1	454	52	490 94
Aus. Cap. Territory	319	254	E 044	36	21	3	3	64	6,644
Australia Unspecified	319	254	5,944					04	0,044
Total Australia	9,273	4,807	5,944	2,306	1,840	1,394	786	244	26,594
New Zealand	214	73	175	62	23	11	22	11	591
Papua New Guinea	6	3	8	3	2	1	3	0	26
Other Oceania	36	4	17	4	4	0	1	1	67
Vietnam	21	16	4	-11	5	0	0	2	59
Other Indo-China	4	0	2	2	4	Ō	Ō	. 1	13
Other Asia	58	39	6	55	11	1	3	0	173
United Kingdom, Eire	352	280	255	420	286	26	40	21	1,680
Greece	54	$-\pi$	8	6	20	Õ	4	- 1	170
Italy	86	76	7	39	34	1	2	2	247
Yugoslavia	115	103	112	27	31	1	6	9	404
Other West Europe	156	110	22	57	55	ŝ	15	6	426
East Europe	98	59	21	32	34	- 4	5	3	256
U.S.A.	15	3	12	7	3	i	1	2	44
Canada	67	1	3	3	3	ō	ō	1	78
Other America	44	7	2	7	4	1	Ő	2	67
Africa	35	13	5	17	5	, Ô	3	ō	78
Lebanon	162	25	2	3	2	ŏ	ŏ	1	195
Turkey	34	42	1	1	2	Ō	Ō	ō	80
Other Middle East	33	5	2	ŝ	4	ŏ	ŏ	Õ	49
Unknown / Not Stated	2,353	194	183	184	372	176	10	25	3,497
Total Persons	13,216	5,937	6,791	3,251	2,744	1,622	901	332	34,794

TABLE 7 NUMBER OF PERSONS SERVING ORDERS BY JURISDICTION AND LOCATION OF CURRENT ADDRESS Persons Serving Orders in New South Wales Persons Carring Orders In Visionia

Persons Serving Orders in New South Wales Statistical Divisions	
Sydney Hunter	7,751 1,063
Illawarra	656
Richmond-Tweed	455
Mid-North Coast	527
Northern North-Western	670 288
Central West	482
South-Eastern	467
Murrumbidgee	373
Murray	338
Far West Unspecified	129 17
Total New South Wales	13,216
Total	13,216
Persons Serving Orders In Queensland	
Queensland Statistical Divisions	2 207
Brisbane Moreton	3,297 971
Wide Bay-Burnett	310
Darling Downs	380
South-West	75
Fitzroy	276
Central West Mackay	9 182
Northern	437
Far North	528
North-West	149
Unspecified Total Queensland	5 6,619
New South Wales	80
Victoria	34
Western Australia	9
South Australia	6
Tasmania Na stiana Tasia a	3
Northern Territory Australian Capital Territory	10
Overseas	6
No Fixed Abode	õ
Unknown	21
Total	6,791
Persons Serving Orders In South Austra South Australian Statistical Divisions	lia
Adelaide	1,829
Outer Adelaide	85
Yorke and Lower North	38
Murray Lands	100
South-East Eyre	148 57
Northern	193
Unspecified	3
Total fouth Australia	2,453
New South Wales	12
Victoria Queensland	28 10
Western Australia	10 11
Tasmania	1
Northern Territory	4
Australian Capital Territory	1
No Fixed Abode Unknown	49 175
Total	2,744
· · · · · · · · · · · · · · · · · · ·	
Persons Serving Orders in Northern Te Northern Territ sy Statistical Divisions	rritory
Darwin	321
Balance of Northern Territory	543
Unspecified	30
Total Northern Territory Queensland	894 2
Western Australia	4
No Fixed Abode	1
Total	901

Persons Serving Orders In Victoria	
Victorian Statistical Divisions	
Melbourne	4,278
Barwon	192
South-Western	132
	229
Central Highlands	
Wimmera	47
North Mallee	113
Loddon-Campaspe	198
Goulburn	107
North-Eastern	98
East Gippsland	87
Central Ĝippsland	258
East Central	38
Total Victoria	5,777
New South Wales	67
Queensland	27
Western Australia	10
South Australia	8
Tasmania	4
Unknown	44
Total	5,937
Persons Serving Orders in Western Austr	alia
West Australian Statistical Divisions	
Perth	2,361
South-West	191
Lower Great Southern	64
Upper Great Southern	42
Midlands	61
South-Eastern	165
Central	118
Pilbara	120
Kimberley	83
Total West Australia	3,205
New South Wales	6
	6
Victoria	
Queensland	2
Queensland South Australia	2 15
Queensland South Australia Tasmanja	2 15 4
Queensland South Australia Tasmania Northern Territory	2 15 4 3
Queensland South Australia Tasmania Northern Territory Overseas	2 15 4 3 8
Queensland South Australia Tasmania Northern Territory	2 15 4 3
Queensland South Australia Tasmania Northern Territory Overseas No Fixed Abode	2 15 4 3 8 2
Queensland South Australia Tasmania Northern Territory Overseas	2 15 4 3 8
Queensland South Australia Tasmania Northern Territory Overseas No Fixed Abode Total	2 15 4 3 8 2
Queensland South Australia Tasmania Northern Territory Overseas No Fixed Abode Total Persons Serving Orders In Tasmania	2 15 4 3 8 2
Queensland South Australia Tasmania Northern Territory Overseas No Fixed Abode Total Persons Serving Orders In Tasmania Tasmanian Statistical Divisions	2 15 4 3 8 2 3,251
Queensland South Australia Tasmania Northern Territory Overseas No Fixed Abode Total Persons Serving Orders In Tasmania Tasmanian Statistical Divisions Hobart	2 15 4 3 8 2 3,251 541
Queensland South Australia Tasmania Northern Territory Overseas No Fixed Abode Total Persons Serving Orders In Tasmania Tasmanian Statistical Divisions Hobart Southern	2 15 4 3 8 2 3,251 541 44
Queensland South Australia Tasmania Northern Territory Overseas No Fixed Abode Total Persons Serving Orders In Tasmania Tasmanian Statistical Divisions Hobart	2 15 4 3 8 2 3,251 541
Queensland South Australia Tasmania Northern Territory Overseas No Fixed Abode Total Persons Serving Orders In Tasmania Tasmanian Statistical Divisions Hobart Southern	2 15 4 3 8 2 3,251 541 44 366 405
Queensland South Australia Tasmania Northern Territory Overseas No Fixed Abode Total Persons Serving Orders In Tasmania Tasmanian Statistical Divisions Hobart Southern Northern	2 15 4 3 8 2 3,251 541 44 366 405
Queensland South Australia Tasmania Northern Territory Overseas No Fixed Abode Total Persons Serving Orders In Tasmania Tasmanian Statistical Divisions Hobart Southern Northern Mersey-Lyell Total Tasmania	2 15 4 3 8 2 3,251 541 44 366 405 1,356
Queensland South Australia Tasmania Northern Territory Overseas No Fixed Abode Total Persons Serving Orders In Tasmania Tasmanian Statistical Divisions Hobart Southern Northern Mersey-Lyell Total Tasmania New South Wales	2 15 4 3 8 2 3,251 541 44 366 405 1,356 3
Queensland South Australia Tasmania Northern Territory Overseas No Fixed Abode Total Persons Serving Orders In Tasmania Tasmanian Statistical Divisions Hobart Southern Northern Mersey-Lyell Total Tasmania New South Wales Victoria	2 15 4 3 8 2 3,251 3,251 541 44 366 405 1,356 3 7
Queensland South Australia Tasmania Northern Territory Overseas No Fixed Abode Total Persons Serving Orders In Tasmania Tasmanian Statistical Divisions Hobart Southern Northern Mersey-Lyell Total Tasmania New South Wales Victoria Queensland	2 15 4 3 8 2 3,251 3,251 541 44 366 405 1,356 3 7 1
Queensland South Australia Tasmania Northern Territory Overseas No Fixed Abode Total Persons Serving Orders In Tasmania Tasmanian Statistical Divisions Hobart Southern Northern Mersey-Lyell Total Tasmania New South Wales Victoria Queensland Western Australia	2 15 4 3 8 2 3,251 3,251 541 44 366 405 1,356 3 7 1 1
Queensland South Australia Tasmania Northern Territory Overseas No Fixed Abode Total Persons Serving Orders In Tasmania Tasmanian Statistical Divisions Hobart Southern Northern Mersey-Lyell Total Tasmania New South Wales Victoria Queensland Western Australia	2 15 4 3 8 2 3,251 3,251 541 44 366 405 1,356 3 7 1 1 3
Queensland South Australia Tasmania Northern Territory Overseas No Fixed Abode Total Persons Serving Orders In Tasmania Tasmanian Statistical Divisions Hobart Southern Northern Mersey-Lyell Total Tasmania New South Wales Victoria Queensland Western Australia	2 15 4 3 8 2 3,251 3,251 541 44 366 405 1,356 3 7 1 1
Queensland South Australia Tasmania Northern Territory Overseas No Fixed Abode Total Persons Serving Orders In Tasmania Tasmanian Statistical Divisions Hobart Southern Northern Mersey-Lyell Total Tasmania New South Wales Victoria Queensland Western Australia	2 15 4 3 8 2 3,251 3,251 541 44 366 405 1,356 3 7 1 1 3
Queensland South Australia Tasmania Northern Territory Overseas No Fixed Abode Total Persons Serving Orders In Tasmania Tasmanian Statistical Divisions Hobart Southern Northern Northern Mersey-Lyell Total Tasmania New South Wales Victoria Queensland Western Australia South Australia Overseas	2 15 4 3 8 2 3,251 541 44 366 405 1,356 3 7 1 1 3 0
Queensland South Australia Tasmania Northern Territory Overseas No Fixed Abode Total Persons Serving Orders In Tasmania Tasmanian Statistical Divisions Hobart Southern Northern Mersey-Lyell Total Tasmania New South Wales Victoria Queensland Western Australia South Australia Overseas No Fixed Abode	2 15 4 3 8 2 3,251 541 44 366 405 1,356 3 7 1 1 3 0 12
Queensland South Australia Tasmania Northern Territory Overseas No Fixed Abode Total Persons Serving Orders In Tasmania Tasmanian Statistical Divisions Hobart Southern Northern Mersey-Lyell Total Tasmania New South Wales Victoria Queensland Western Australia South Australia Overseas No Fixed Abode	2 15 4 3 8 2 3,251 541 44 366 405 1,356 3 7 1 1 3 0 12
Queensland South Australia Tasmania Northern Territory Overseas No Fixed Abode Total Persons Serving Orders In Tasmania Tasmanian Statistical Divisions Hobart Southern Northern Mersey-Lyell Total Tasmania New South Wales Victoria Queensland Western Australia South Australia Overseas No Fixed Abode Unknown Total	2 15 4 3 8 2 3,251 3,251 541 44 366 405 1,356 3 7 1 1 3 0 12 239
Queensland South Australia Tasmania Northern Territory Overseas No Fixed Abode Total Persons Serving Orders In Tasmania Tasmanian Statistical Divisions Hobart Southern Northern Mersey-Lyell Total Tasmania New South Wales Victoria Queensland Western Australia South Australia Overseas No Fixed Abode Unknown	2 15 4 3 8 2 3,251 3,251 541 44 366 405 1,356 3 7 1 1 3 0 12 239
Queensland South Australia Tasmania Northern Territory Overseas No Fixed Abode Total Persons Serving Orders In Tasmania Tasmanian Statistical Divisions Hobart Southern Northern Northern Mersey-Lyell Total Tasmania New South Wales Victoria Queensland Western Australia South Australia South Australia Overseas No Fixed Abode Unknown Total Persons Serving Orders in A.C.T.	2 15 4 3 8 2 3,251 3,251 541 44 366 405 1,356 3 7 1 1 3 0 12 239
Queensland South Australia Tasmania Northern Territory Overseas No Fixed Abode Total Persons Serving Orders In Tasmania Tasmanian Statistical Divisions Hobart Southern Northern Northern Mersey-Lyell Total Tasmania New South Wales Victoria Queensland Western Australia South Australia Overseas No Fixed Abode Unknown Total Persons Serving Orders in A.C.T. Australian Capital Territory	2 15 4 3 8 2 3,251 3,251 541 44 366 405 1,356 3 7 1 1 3 0 12 239 1,622 315
Queensland South Australia Tasmania Northern Territory Overseas No Fixed Abode Total Persons Serving Orders In Tasmania Tasmanian Statistical Divisions Hobart Southern Northern Mersey-Lyell Total Tasmania New South Wales Victoria Queensland Western Australia Overseas No Fixed Abode Unknown Total Persons Serving Orders in A.C.T. Australian Capital Territory New South Wales	$ \begin{array}{r} 2\\ 15\\ 4\\ 3\\ 8\\ 2\\ \hline 3,251\\ \hline 3,251\\ \hline 541\\ 44\\ 366\\ 405\\ 1,356\\ 3\\ 7\\ 1\\ 1\\ 3\\ 0\\ 12\\ 239\\ \hline 1,622\\ \hline 315\\ 10\\ \end{array} $
Queensland South Australia Tasmania Northern Territory Overseas No Fixed Abode Total Persons Serving Orders In Tasmania Tasmanian Statistical Divisions Hobart Southern Northern Northern Mersey-Lyell Total Tasmania New South Wales Victoria Queensland Western Australia South Australia Overseas No Fixed Abode Unknown Total Persons Serving Orders in A.C.T. Australian Capital Territory New South Wales Victoria	2 15 4 3 8 2 3,251 541 44 366 405 1,356 3 7 1 1 3 0 12 239 1,622 315 10 1
Queensland South Australia Tasmania Northern Territory Overseas No Fixed Abode Total Persons Serving Orders In Tasmania Tasmanian Statistical Divisions Hobart Southern Northern Northern Mersey-Lyell Total Tasmania New South Wales Victoria Queensland Western Australia South Australia Overseas No Fixed Abode Unknown Total Persons Serving Orders in A.C.T. Australian Capital Territory New South Wales Victoria Queensland Territory	2 15 4 3 8 2 3,251 541 44 366 405 1,356 3 7 1 1 3 0 12 239 1,622 315 10 1 2
Queensland South Australia Tasmania Northern Territory Overseas No Fixed Abode Total Persons Serving Orders In Tasmania Tasmanian Statistical Divisions Hobart Southern Northern Mersey-Lyell Total Tasmania New South Wales Victoria Queensland Western Australia South Australia Overseas No Fixed Abode Unknown Total Persons Serving Orders in A.C.T. Australian Capital Territory New South Wales Victoria Queensland Northern Territory	2 15 4 3 8 2 3,251 541 44 366 405 1,356 3 7 1 1 3 0 12 239 1,622 315 10 1 2 1
Queensland South Australia Tasmania Northern Territory Overseas No Fixed Abode Total Persons Serving Orders In Tasmania Tasmanian Statistical Divisions Hobart Southern Northern Northern Mersey-Lyell Total Tasmania New South Wales Victoria Queensland Western Australia South Australia Overseas No Fixed Abode Unknown Total Persons Serving Orders in A.C.T. Australian Capital Territory New South Wales Victoria Queensland Northern Territory No Fixed Abode	$ \begin{array}{c} 2\\ 15\\ 4\\ 3\\ 8\\ 2\\ \hline 3,251\\ \hline 541\\ 44\\ 366\\ 405\\ 1,356\\ 3\\ 7\\ 1\\ 1\\ 3\\ 0\\ 12\\ 239\\ \hline 1,622\\ \hline 315\\ 10\\ 1\\ 2\\ 1\\ 1\\ 1\\ 1\\ 1\\ 1\\ 1\\ 1\\ 1\\ 1\\ 1\\ 1\\ 1\\$
Queensland South Australia Tasmania Northern Territory Overseas No Fixed Abode Total Persons Serving Orders In Tasmania Tasmanian Statistical Divisions Hobart Southern Northern Mersey-Lyell Total Tasmania New South Wales Victoria Queensland Western Australia South Australia Overseas No Fixed Abode Unknown Total Persons Serving Orders in A.C.T. Australian Capital Territory New South Wales Victoria Queensland Northern Territory	2 15 4 3 8 2 3,251 541 44 366 405 1,356 3 7 1 1 3 0 12 239 1,622 315 10 1 2 1
Queensland South Australia Tasmania Northern Territory Overseas No Fixed Abode Total Persons Serving Orders In Tasmania Tasmanian Statistical Divisions Hobart Southern Northern Mersey-Lyell Total Tasmania New South Wales Victoria Queensland Western Australia Overseas No Fixed Abode Unknown Total Persons Serving Orders in A.C.T. Australian Capital Territory New South Wales Victoria Queensland Northern Territory No Fixed Abode Unknown	$ \begin{array}{c} 2\\ 15\\ 4\\ 3\\ 8\\ 2\\ \hline 3,251\\ \hline 3,251\\ \hline 541\\ 44\\ 366\\ 405\\ 1,356\\ 3\\ 7\\ 1\\ 1\\ 3\\ 0\\ 12\\ 239\\ \hline 1,622\\ \hline 315\\ 10\\ 1\\ 2\\ 1\\ 1\\ 2\\ \hline 1\\ 2\\ 2\\ \hline 1\\ 2\\ 2\\ \hline 1\\ 2\\ 2\\ 2\\ 2\\ 2\\ 2\\ 2\\ 2\\ 2\\ 2\\ 2\\ 2\\ 2\\$
Queensland South Australia Tasmania Northern Territory Overseas No Fixed Abode Total Persons Serving Orders In Tasmania Tasmanian Statistical Divisions Hobart Southern Northern Northern Mersey-Lyell Total Tasmania New South Wales Victoria Queensland Western Australia South Australia Overseas No Fixed Abode Unknown Total Persons Serving Orders in A.C.T. Australian Capital Territory New South Wales Victoria Queensland Northern Territory No Fixed Abode	$ \begin{array}{c} 2\\ 15\\ 4\\ 3\\ 8\\ 2\\ \hline 3,251\\ \hline 541\\ 44\\ 366\\ 405\\ 1,356\\ 3\\ 7\\ 1\\ 1\\ 3\\ 0\\ 12\\ 239\\ \hline 1,622\\ \hline 315\\ 10\\ 1\\ 2\\ 1\\ 1\\ 1\\ 1\\ 1\\ 1\\ 1\\ 1\\ 1\\ 1\\ 1\\ 1\\ 1\\$

TABLE 8 NUMBER OF PERSONS SERVING ORDERS BY MARITAL STATUS AT CENSUS DATE

MARITAL STATUS	NSW	VIC	QLD	WA	SA	TAS	NT	ACT	AUSTRALIA
Never Married	-	3,525	4,559	1,588	1,364	901	500	169	12.606
Married (inc. de facto)	-	1,599	1,503	1,096	765	407	283	86	5,739
Separated (not divorced)		306	556	324	177	80	57	16	1,516
Divorced		350	11	158	184	73	40	29	845
Widowed	-	50	20	25	32	10	9	1	147
Unknown /Not Stated	13,216	107	142	60	222	151	12	31	13,941
Total Persons	13,216	5,937	6,791	3,251	2,744	1,622	901	332	34,794

Note: This Table should be read in conjunction with Explanatory Notes 3 and 8.

TABLE 9 NUMBER OF PERSONS SERVING ORDERS BY EMPLOYMENT STATUS AT CENSUS DATE

EMPLOYMENT STATUS	NSW	VIC	QLD	WA	SA	TAS	NT	ACT	AUSTRALIA
Employed	<u></u>	2.454	2.097	1 202	691	470		195	7 670
Employed Unemployed (seeking work)	·	2,434 2,694	2,656	1,398 1,213	1,379	479 795	325 435	135 138	7,579 9,360
Home duties	-	141	162	165	92	49	11	, 120 120	629
Student	-	99	138	75	35	25	10	7	389
Pensioner	· -	304	352	290	286	67	43	12	1,354
Other ·	-	0	86	64	31	32	2	2	217
Unknown /Not Stated	13,216	245	1,300	46	230	175	25	29	15,266
Total Persons	13,216	5,937	6,791	3,251	2,744	1,622	901	332	34,794

Note: This Table should be read in conjunction with Explanatory Notes 3 and 9.

TABLE 10 NUMBER OF PERSONS SERVING ORDERS BY HIGHEST LEVEL OF EDUCATION AT CENSUS DATE

LEVEL OF EDUCATION	NSW	VIC	QLD	WA	SA	TAS	NT	ACT	AUSTRALIA
Textiary	•	157	112	84	39	9	11	4	416
Technical / Trade	•	59	64	204	88	6	43	19	483
Post Secondary (undefined)	· -	0	18	. 76	48	0	16	2	160
Completed Secondary	-	390	643	999	239	51	115	114	2,551
Part Secondary	-	4,830	5,244	1,570	1,893	1,309	469	134	15,449
Primary only	· · -	237	460	77	158	40	165	7	1,144
No Formal Schooling	· -	9	8	12	44	4	47	3	127
Unknown /Not Stated	13,216	255	242	229	235	203	35	49	14,464
Total Persons	13,216	5,937	6,791	3,251	2,744	1,622	901	332	34,794

Note: This Table should be read in conjunction with Explanatory Notes 3 and 10.

TABLE 11 NUMBER OF PERSONS SERVING ORDERS BY KNOWN PRIOR ADULT CORRECTIONAL EXPERIENCE

PRIOR CORRECTIONS	NSW	VIC	QLD	WA	SA	TAS	NT	ACT	AUSTRALIA
Supervised Order		818	742	559	350	179	126	95	2,869
Prison Sentence	· -	483	1,129	294	306	222	213	14	2,661
Both	-	1,028	0	404	274	317	134	33	2,190
Neither	_	3,591	4,920	1,949	1,159	904	361	101	12,985
Unknown /Not Stated	13,216	17	0	45	655	0	67	89	14,089
Total Persons	13,216	5,937	6,791	3,251	2,744	1,622	901	332	34,794

TABLE 12 NUMBER OF PERSONS SERVING ORDERS BY JURISDICTION AND KNOWN FEDERAL OFFENDER STATUS

FEDERAL OFFENDER	NSW	NSW VIC QLD WA SA TAS						NT ACT AUSTRALIA			
Yes	263	76	-	104	123	25	4	20	615		
No	12,953	5,630	-	3,146	2,621	1,597	897	304	27,148		
Unknown /Not Stated	0	231	6,791	1	0	0	0	8	7,031		
Total Persons	13,216	5,937	6,791	3,251	2,744	1,622	901	332	34,794		

Note: This Table should be read in conjunction with Explanatory Notes 3 and 14.

TABLE 13 NUMBER OF PERSONS SERVING ORDERS BY JURISDICTION AND LEVEL OF COURT ORIGINATING ORDER(S)

LEVEL OF COURT	NSW	VIC	QLD	WA	SA	TAS	NT	ACT	AUSTRALIA
Supreme	438	220	542	266	158	133	129	46	1,932
District / County	4,346	690	1,234	1,168	168	18	0	54	7,678
Magistrates'	8,174	4,713	4,931	1,637	1,569	1,363	766	226	23,379
Children's	242	0	0	180	1	77	5	2	507
Other	12	0	0	0	488	31	1	3	535
Unknown /Not Stated	4	314	84	Ō	360	0	Ō	1	763
Total Persons	13,216	5,937	6,791	3,251	2,744	1,622	901	332	34,794

Note: This Table should be read in conjunction with Explanatory Notes 3 and 15.

TABLE 14 NUMBER OF PERSONS SERVING ORDERS BY JURISDICTION AND AGGREGATE TIME BETWEEN COMMENCEMENT OF CURRENT ORDERS AND EXPECTED COMPLETION DATE

AGGREGATE DURATION	NSW	VIC	QLD	WA	SA	TAS	NT	ACT	AUSTRALIA
Under 3 months	7	62	0	1	6	4	156	12	248
3 & under 6 months	34	158	2	. 4	17	49	122	10	396
6 & under 9 months	178	200	2	146	42	38	49	10	665
9 & under 12 months	1,923	2,016	3	110	745	473	202	82	5,554
12 & under 18 months	553	622	33	1,151	268	201	42	29	2,899
18 & under 24 months	2,982	1,546	25	404	875	397	208	82	6,519
2 & under 3 years	4,781	909	29	987	549	181	66	67	7,569
3 & under 5 years	2,068	346	.41	401	160	51	35	26	3,128
5 & under 10 years	522	57	13	46	53	3	. 7	7	708
10 years & over	52	20	1	1	. 11	1	3	1	90
Indefinite	0	0	0	0	18	6	2	3	29
Unknown / Not Stated	116	1	6,642	0	0	218	· 9	3	6,989
Total Persons	13,216	5,937	6,791	3,251	2,744	1,622	901	332	34,794

Note: This Table should be read in conjunction with Explanatory Notes 3 and 16.

28

TABLE 15 NUMBER OF PERSONS SERVING ORDERS BY JURISDICTION AND TIME ALREADY SERVED SINCE COMMENCEMENT OF CURRENT ORDERS

TIME SERVED	NSW	VIC	QLD	WA	SA	TAS	NT	АСТ	AUSTRALIA
Under 3 months	2.096	1,190	1,577	752	545	274	374	82	6,890
3 & under 6 months	1,857	1.026	1,210	597	442	285	154	41	5,612
6 & under 9 months	1,882	885	887	531	413	277	111	59	5,045
9 & under 12 months	1,562	829	828	465	379	257	92	40	4,452
12 & under 18 months	2,164	890	964	420	397	277	91	33	5,236
18 & under 24 months	1,670	652	724	302	324	164	45	41	3,922
2 & under 3 years	1,498	345	505	143	188	71	18	27	2,795
3 & under 5 years	342	99	76	37	39	11	11	6	621
5 & under 10 years	28	18	18	3	10	- 4	1	2	84
10 years & over	1	3	2	0	7	2	4	1	20
Unknown / Not Stated	116	0	0	1	0	0	. 0	0	117
Total Persons	13,216	5,937	6,791	3,251	2,744	1,622	901	332	34,794

Note: This Table should be read in conjunction with Explanatory Notes 3 and 17.

TABLE 16 NUMBER OF PERSONS SERVING ORDERS BY JURISDICTION AND TIME REMAINING TO SERVE ON CURRENT ORDERS

TIME TO SERVE	NSW	VIC	QLD	WA	SA	TAS	NT	ACT	AUSTRALIA
Under 3 months	1,062	1,187	70	477	362	306	311	57	3,832
3 & under 6 months	1,195	1,105	37	551	410	294	192	58	3,842
6 & under 9 months	1,347	1,029	16	491	411	224	71	43	3,632
9 & under 12 months	1,670	1.081	10	619	511	260	95	б1	4,307
12 & under 18 months	2,091	748	9	508	451	166	79	46	4,098
18 & under 24 months	2,096	513	7	336	284	113	- 93	21	3,463
2 & under 3 years	2,587	175	0	195	207	31	37	31	3,263
3 & under 5 years	933	70	0	59	60	2	11	. 7	1,142
5 & under 10 years	209	16	0	13	29	2	1	1	271
10 years & over	26	11	0	0	1	0	. 0	1	39
Indeterminate	0	0	0	0	18	6	2	- 3	29
Unknown / Not Stated	0	2	6,642	2	0	218	9	3	6,876
Total Persons	13,216	5,937	6,791	3,251	2,744	1,622	901	332	34,794

Note: This Table should be read in conjunction with Explanatory Notes 3 and 18.

TABLE 17 NUMBER OF PERSONS SERVING ORDERS BY JURISDICTION AND SPECIAL CONDITIONS ATTACHED TO CURRENT ORDERS

NSW	VIC	QLD	WA	SA	TAS	NΓ	ACT	AUSTRALIA
935	120	0	186	73	1,000	109	7	2,430
272	53	164	33	126	982	81	2	1,713
1,593	0	1,506	581	32	143	13	42	3,910
		•						
4,065	1,771	822	808	569	388	189	- 76	8,688
51	0	65	5	7	113	4	28	273
0	. 0	• 0	0	7	4	3	0	14
308	0	-0	17	8	964	6	3	1,306
0	1,060	0	106	0	123	5	2	1,296
13,216	5,937	6,791	3,251	2,744	1,622	901	332	34,794
	935 272 1,593 4,065 51 0 308 0	935 120 272 53 1,593 0 4,065 1,771 51 0 0 0 308 0 0 1,060	$\begin{array}{cccccccccccccccccccccccccccccccccccc$	$\begin{array}{cccccccccccccccccccccccccccccccccccc$	$\begin{array}{cccccccccccccccccccccccccccccccccccc$	$\begin{array}{cccccccccccccccccccccccccccccccccccc$	$\begin{array}{c ccccccccccccccccccccccccccccccccccc$	$\begin{array}{c ccccccccccccccccccccccccccccccccccc$

TABLE 18 NUMBER OF PERSONS SERVING PRE-SENTENCE SUPERVISION ORDERS BY JURISDICTION AND DURATION OF ORDERS

DURATION	NSW	SA	АСТ	AUSTRALIA
Under 3 months	6	3	9	18
Exactly 3 months	9	1	3	13
Over 3 & under 6 months	9	0	4	13
Exactly 6 months	13	0	2	15
Over 6 & under 9 months	4	0	3	7
Exactly 9 months	1	0	0	1
Over 9 & under 12 months	1	0	0	1
Exactly 12 months	8	2	0	10
Over 12 & under 18 months	0	0	0	0
Exactly 18 months	1	0	0	1
Over 18 & under 24 months	0	0	0	0
Exactly 2 years	0	1	0	1
Over 2 & under 3 years	1	0	0	1
Exactly 3 years	1	0	0	1
Over 3 & under 5 years	0	0	0	0
Exactly S years	0	0	0	0
5 years & over	1	0	0	1
Indefinite	0	0	0	0
Unknown / Not Stated	0	0	0	Q
Total Persons	55	7	21	83

Note: This Table should be read in conjunction with Explanatory Notes 3, 12 and 20.

TABLE 19 - NUMBER OF PERSONS SERVING FINE OPTION ORDERS BY DURATION OF ORDERS

DURATION	VIC	QLD	NT	AUSTRALIA
Under 25 hours	33	190	30	253
25 & under 50 hours	41	242	69	352
50 & under 100 hours	18	400	60	478
100 & under 150 hours	12	71	10	93
150 & under 200 hours	4	26	3	33
200 & under 300 hours	5	6	0	11
300 & under 500 hours	1	5	2	8
Over 500 hours	2	1	0	3
Unknown / Not Stated	Ō	5	Ō	5
Total Persons	116	946	174	1,236

Note: This Table should be read in conjunction with Explanatory Notes 3, 12 and 20.

TABLE 20 NUMBER OF PERSONS SERVING PROBATION/SUPERVISED RECOGNISANCES BY JURISDICTION AND DURATION OF ORDERS

DURATION	NSW	VIC	QLD	WA	SA	TAS	NT	ACT	AUSTRALIA
Under 3 months	0	0	1	0	O	3	0	0	4
Exactly 3 months	0	0	1	0	0	4	2	0	7
Over 3 & under 6 months	0	0	4	0	0	0	0	1	5
Exactly 6 months	14	. 4	90	102	11	79	6	2	308
Over 6 & under 9 months	0	0	8	1	3	. 0	0	0	12
Exactly 9 months	3	Ö	68	54	7	7	1	0	140
Over 9 & under 12 months	0	3	7	3	- 4	0	0	0	17
Exactly 12 months	608	450	972	646	167	560	146	34	3,583
Over 12 & under 18 months	18	19	44	7	9	2	5	2	106
Exactly 18 months	473	265	705	268	233	190	50	13	2,197
Over 18 & under 24 months	10	16	8	3	14	0	1	0.	52
Exactly 2 years	2,562	974	1,491	724	618	303	141	75	6,888
Over 2 & under 3 years	123	79	65	22	25	19	3	4	340
Exactly 3 years	3,866	483	699	207	327	73	30	40	5,725
Over 3 & under 5 years	676	95	10	12	7	27	3	10	840
Exactly 5 years	618	69	15	4	1	4	- 1	3	715
5 years & over	118	2	2	0	0	1	1	0	124
Indefinite	0	Ō	0	0	0	0	0	1	1
Unknown / Not Stated	Ō	Ō	1	0	103	. 0	0	0	104
Total Persons	9,089	2,459	4,191	2,053	1,529	1,272	390	185	21,168

TABLE 21 NUMBER OF PERSONS SERVING COMMUNITY SERVICE/WORK ORDERS BY DURATION OF ORDERS

DURATION	NSW	VIC	QLD	WA	SA	TAS	NT	ACT	AUSTRALIA
Under 25 hours	1	52	0	1	0	3	31	0	88
25 & under 50 hours	8	100	60	60	17	23	36	Ó	304
50 & under 100 hours	158	325	171	167	131	134	· 48	3	1,137
100 & under 150 hours	704	432	289	247	206	119	33	14	2.044
150 & under 200 hours	328	236	163	158	145	62	7	13	1,112
200 & under 300 hours	452	436	460	202	123	47	8	62	1,790
300 & under 500 hours	37	250	2	0	0	5	0	0	294
Over 500 hours	236	25	0	0	0	0	0	0	261
Unknown / Not Stated	0	32	2	0	6	0	0	0	40
Total Persons	1,924	1,888	1,147	835	628	393	163	92	7,070

Note: This Table should be read in conjunction with Explanatory Notes 3, 12 and 20.

TABLE 22 -	NUMBER OF PERSONS SERVING ATTENDANCE CENTRE ORDERS BY DURATION OF ORDERS

DURATION	VIC	AUSTRALIA
Under 25 hours	6	6
25 & under 50 hours	2	2
50 & under 100 hours	31	31
100 & under 150 hours	99	99
150 & under 200 hours	85	85
200 & under 300 hours	112	112
300 & under 500 hours	68	68
Over 500 hours	10	10
Unknown / Not Stated	7	10
Total Persons	420	423

Note: This Table should be read in conjunction with Explanatory Notes 3, 12 and 20.

TABLE 23 NUMBER OF PERSONS SERVING OTHER ORDERS NOT INCLUDING IMPRISONMENT BY DURATION OF ORDERS

DURATION	VIC	QLI) Т.	AS	ACT	AL	STRALL
Under 3 months	0		, [,]	0	1		1
Exactly 3 months	3	Ċ)	Ō	Ö		3
Over 3 & under 6 months	0	()	0	0		0
Exactly 6 months	2	· ()	4	0		6
Over 6 & under 9 months	0	. ()	0	· 0		0
Exactly 9 months	1	()	0	0		1
Over 9 & under 12 months	. 0)	0	0		0
Exactly 12 months	61	. ()	43	0		104
Over 12 & under 18 months	0	. ()	0	0		0
Exactly 18 months	11	. 1	L	35	0		47
Over 18 & under 24 months	0	. ()	0	0		0
Exactly 2 years	29	. () - '	94	0		123
Over 2 & under 3 years	• 1	()	1	.0		2
Exactly 3 years	2	()	28	0	,	30
Over 3 & under 5 years	0	()	5	0		5
Exactly 5 years	0)	1	. 0		1
5 years & over	0	()	1	0		1
Indefinite	0		0	0	0		.0
Unknown / Not Stated	0	()	0	0		0
Total Persons	110	······	1	212	1		324

TABLE 24 NUMBER OF PERSONS SERVING AFTER-CARE PROBATION/PARTIALLY SUSPENDED PRISON SENTENCES BY JURISDICTION AND DURATION OF ORDERS

DURATION	NSW	VIC	QLD	TAS	NT	ACT	AUSTRALIA
Under 3 months	0	0	0	0	0	0	0
Exactly 3 months	0.	0	0	0	1	0	1
Over 3 & under 6 months	6	0,	0	0	0	• 0	6
Exactly 6 months	7	· 0	1	0	3	0	11
Over 6 & under 9 months	151	0	0	0	0	0	151
Exactly 9 months	61	0	2	0	0	0	63
Over 9 & under 12 months	89	- Ö	0	0	0	0	89
Exactly 12 months	52	0	35	19	35	0	141
Over 12 & under 18 months	227	0	. 5	1	0	0	233
Exactly 18 months	38	0	71	8	3	1	121
Over 18 & under 24 months	176	0	3	0	0	1	180
Exactly 2 years	29	1	278	17	32	3	360
Over 2 & under 3 years	219	0	31	0	1	0	251
Exactly 3 years	8	0	245	8	11	2	274
Over 3 & under 5 years	32	0	0	2	. 1	0	35
Exactly 5 years	2	0	0	1	0	0	3
5 years & over	8	0	0	0	0	0	8
Indefinite	0	0	0	0	0	0	0
Unknown / Not Stated	0	0	0	0	0	0	0
Total Persons	1,105	1	671	56	87	7	1,927

Note: This Table should be read in conjunction with Explanatory Notes 3, 12 and 20.

٢

TABLE 25	•	NUMBER OF PERSONS SERVING PRE-RELEASE
		ORDERS BY DURATION OF ORDERS

DURATION	VIC			
Exactly 3 months	4	4		
Over 3 & under 6 months	19	19		
Exactly 6 months	52	52		
Over 6 & under 9 months	22	22		
Exactly 9 months	4	4		
Over 9 & under 12 months	19	19		
Exactly 12 months	55	55		
Over 12 & under 18 months	1	1		
Total Persons	176	176		

DURATION	NSW	VIC	QLD	WA	SA	TAS	NT	ACT	AUSTRALIA
Under 3 months	1	0	1	1	0	1	0	1	5
Exactly 3 months	0	0	0	0	0	. 0	0	0	0
Over 3 & under 6 months	0	11	3	2	1	1	. 0	0	18
Exactly 6 months	2	51	13	21	4	13	4	5	113
Over 6 & under 9 months	3	32	11	24	16	3	8	2	99
Exactly 9 months	1	49	18	11	21	2	5	1	108
Over 9 & under 12 months	2	22	12	29	64	5	8	2	144
Exactly 12 months	6	105	40	18	29	. 3	6	2	209
Over 12 & under 18 months	26	79	37	99	73	0	. 9	6	329
Exactly 18 months	10	67	22	15	15	9	7	0	145
Over 18 & under 24 months	29	56	30	105	55	. 1	7	2	285
Exactly 2 years	33	125	34	41	33	3	13	4	286
Over 2 & under 3 years	300	80	72	212	100	1	15	7	787
Exactly 3 years	545	52	36	31	21	1	3	5	694
Over 3 & under 5 years	412	105	68	159	82	7	18	9	860
Exactly 5 years	. 98	21	5	. 8	4	0	6	0	142
5 years & under 10 years	413	49	23	31	19	1	4	6	546
Exactly 10 years	0	3	0	· 0	0	0	0	0	. 3
10 years & over	. 0 -	16	0	0	0	0	. 0	0	16
Indefinite	0	0	0	0	28	6	2	2	38
Unknown / Not Stated	0	0	7	6	64	2	1	0	80
Total Persons	1,881	923	432	813	629	59	116	54	4,907

TABLE 26 NUMBER OF PERSONS SERVING PAROLE/LICENCE BY JURISDICTION AND DURATION OF ORDERS

Note: This Table should be read in conjunction with Explanatory Notes 3, 12 and 20.

TABLE 27 -

7 - NUMBER OF PERSONS SERVING OTHER POST-PRISON ORDERS BY JURISDICTION AND DURATION OF ORDERS

DURATION	VIC	 SA	AUSTRALIA		
Under 3 months	0	5	5		
Exactly 3 months	0	1	1		
Over 3 & under 6 months	0	1	1		
Exactly 6 months	0	0	0		
Over 6 & under 9 months	1	0	1		
Exactly 9 months	1	0	1		
Over 9 & under 12 months	0	0	0		
Exactly 12 months		0	9		
Over 12 & under 18 months	4	0	- 4		
Exactly 18 months	3	0	3		
Over 18 & under 24 months	0	0	0		
Exactly 2 years	1	0	1		
Over 2 & under 3 years	1	0	1		
Indefinite	0	0	0		
Unknown / Not Stated	0	0	0		
Total Persons	20	7	27		

TABLE 28 NUMBER OF PERSONS SERVING PRE-SENTENCE SUPERVISION ORDERS BY REQUIRED REPORTING FREQUENCY

REPORTING FREQUENCY		NSW	SA	ACT	AUSTRALIA
More than once weekly		•	0	0	0
Weekly		-	2	9	11
Fortnightly		-	1	9	10
Monthly		•	1	0	1
Less than once a month		-	0	0	0
Supervision suspended		-	0	0	0
Awaiting allocation		• • • • •	0	2	2
Unknown	•	171	3	1	175
Total Persons		171	7	21	199

Note: This Table should be read in conjunction with Explanatory Notes 3, 12 and 21.

TABLE 29 NUMBER OF PERSONS SERVING FINE OPTION ORDERS BY REQUIRED REPORTING FREQUENCY

REPORTING FREQUENCY	VIC	QLD	NT	AUSTRALIA		
More than once weekly	13	384	1	398		
Weekly	38	413	173	624		
Fortnightly	10	19	0	29		
Monthly	34	16	0	50		
Less than once a month	14	0	0	14		
Supervision suspended	2	1	0	3		
Awaiting allocation	3	0	0	3		
Unknown	2	113	0	115		
Total Persons	116	946	174	1,236		

Note: This Table should be read in conjunction with Explanatory Notes 3, 12 and 21.

TABLE 30 NUMBER OF PERSONS SERVING PROBATION/SUPERVISED RECOGNISANCES BY REQUIRED REPORTING FREQUENCY

NSW	VIC	QLD	WA	SA	TAS	NT	ACT	AUSTRALIA
· •	56	113	5	0	27	14	1	216
-	195	410	65	11	298	95	6	1,080
-	511	666	259	272	360	89	6	2,163
· · · · -	952	1,666	1,228	383	297	169	108	4,803
-	276	238	423	13	96	15	61	1,122
-	319	131	36	28	94	8	0	616
· · -	7	61	12	0	. 0	0	1	81
9,088	143	906	25	822	100	0	2	11,086
9,088	2,459	4,191	2,053	1,529	1,272	390	185	21,167
	- - - 9,088	- 56 - 195 - 511 - 952 - 276 - 319 - 7 9,088 143	$\begin{array}{cccccccccccccccccccccccccccccccccccc$	$\begin{array}{cccccccccccccccccccccccccccccccccccc$	$\begin{array}{cccccccccccccccccccccccccccccccccccc$	$\begin{array}{cccccccccccccccccccccccccccccccccccc$	$\begin{array}{cccccccccccccccccccccccccccccccccccc$	$\begin{array}{cccccccccccccccccccccccccccccccccccc$

TABLE 31 NUMBER OF PERSONS SERVING COMMUNITY SERVICE/WORK ORDERS BY REQUIRED REPORTING FREQUENCY

REPORTING FREQUENCY	NSW	VIC	QLD	WA	SA	TAS	NT	ACT	AUSTRALIA
More than once weekly	-	190	330	203	1	-	3	0	727
Weekly	-	513	546	242	414	•	160	92	1,967
Fortnightly	-	303	26	14	3		0	0	346
Monthly	-	582	28	124	3		0	0	737
Less than once a month	-	190	1	43	0	-	0	0	234
Supervision suspended	-	30	1	72	13	-	0	0	116
Awaiting allocation	· -	16	2	33	0		0	0	51
Unknown	1,924	64	213	104	194	393	0	0	2,892
Total Persons	1,924	1,888	1,147	835	628	393	163	92	7,070

Note: This Table should be read in conjunction with Explanatory Notes 3, 12 and 21.

TABLE 32NUMBER OF PERSONS SERVING ATTENDANCE
CENTRE ORDERS BY REQUIRED REPORTING
FREQUENCY

REPORTING FREQUENCY	VIC	AUSTRALIA
More than once weekly	91	91
Weekly	101	101
Fortnightly	61	61
Monthly	104	104
Less than once a month	32	32
Supervision suspended	12	12
Awaiting allocation	6	6
Unknown	13	13
Total Persons	420	420

Note: This Table should be read in conjunction with Explanatory Notes 3, 12 and 21.

TABLE 33 NUMBER OF PERSONS SERVING OTHER ORDERS NOT INCLUDING IMPRISONMENT BY REQUIRED REPORTING FREQUENCY

REPORTING FREQUENCY	VIC	QLD	TAS	ACT	AUSTRALIA
More than once weekly	5	0	7	1 -	13
Weekly	19	0	42	0	61
Fortnightly	32	0	37	0	69
Monthly	38	0	58	0	96
Less than once a month	11	1	24	0	36
Supervision suspended	1	0	27	0	28
Awaiting allocation	1	. 0	· 0	0	· · 1
Unknown	3	0	17	0	20
Total Persons	110	1	212	1	324

TABLE 34 NUMBER OF PERSONS SERVING AFTER-CARE PROBATION/PARTIALLY SUSPENDED PRISON SENTENCES BY REQUIRED REPORTING FREQUENCY

REPORTING FREQUENCY	NSW	VIC	OLD	TAS	NT	ACT	AUSTRALIA
More than once weekly					3	0	28
Weekly	-	ŏ	71	15	15	1	102
Fortnightly	-	1	98	4	15	1	119
Monthly		0	209	4	50	1	264
Less than once a month	· •	0	24	0	2	3	29
Supervision suspended	-	0	23	30	2	· 0	55
Awaiting allocation	-	0	13	0	0	0	13
Unknown	1,105	0	209	2	0	1	1,317
Total Persons	1,105	1	671	56	87	7	1,927

Note: This Table should be read in conjunction with Explanatory Notes 3, 12 and 21.

TABLE 35 NUMBER OF PERSONS SERVING PRE-RELEASE ORDERS BY REQUIRED REPORTING FREQUENCY

REPORTING FREQUENCY	VIC	AUSTRALIA
More than once weekly	115	115
Weekly	15	15
Fortnightly	14	14
Monthly	17	17
Less than once a month	5	5
Supervision suspended	3	3
Awaiting allocation	2	2
Unknown	5	5
Total Persons	176	176

Note: This Table should be read in conjunction with

Explanatory Notes 3, 12 and 21.

TABLE 36 NUMBER OF PERSONS SERVING PAROLE/LICENCE BY REQUIRED REPORTING FREQUENCY

REPORTING FREQUENCY	NSW	VIC	QLD	WA	SA	TAS	NT	АСТ	AUSTRALIA
More than once weekly	-	17	12	3	7	2	5	0	46
Weckly	. <u>-</u>	78	51	28	71	30	19	3	280
Fortnightly	-	183	60	82	75	12	31	6	449
Monthly	-	407	166	487	98	12	56	32	1,258
Less than once a month	-	159	33	196	8	1	5	13	415
Supervision suspended		41	19	7	15	1	0.	. 0	83
Awaiting allocation	· -	6	1	1	. 1	· 0	0	0	9
Unknown	1,881	32	90	9	354	1	0	0	2,367
Total Persons	1,881	923	432	813	629	59	116	54	4,907

Note: This Table should be read in conjunction with Explanatory Notes 3, 12 and 21.

TABLE 37 NUMBER OF PERSONS SERVING OTHER POST-PRISON ORDERS BY REQUIRED REPORTING FREQUENCY

REPORTING FREQUENCY	VIC	SA	AUSTRALIA
More than once weekly	3	7	10
Weekly	6	0	6
Fortnightly	2	· 0	. 2
Monthiy	7	с О Ч	7
Less than once a month	0	0	0
Supervision suspended	0	0	0
Awaiting allocation	0	0	0
Unknown	2	0	2
Total Persons	20	7	27

TABLE 38 NUMBER OF PERSONS SERVING ORDERS BY TYPE OF ORDER, AGE AND JURISDICTION

15 0 - 0 0 - 0 - 0 16 0 - 7 0 - 0 - 0	Age	Pre-Sentence Supervision	Fine Option Order	Probation, Supervised Recognisance	Service	Attendance Centre Order	After- Care Probation	Pre- Release Order	Parole/ Licence
$\begin{array}{cccccccccccccccccccccccccccccccccccc$	<u></u>			NEW SOUTH	WALES				······································
$\begin{array}{c c c c c c c c c c c c c c c c c c c $	Under 15	. 0	· -	0	0	-	0	· -	0
$\begin{array}{cccccccccccccccccccccccccccccccccccc$	15	0	-		0	-	0	-	0
$\begin{array}{c c c c c c c c c c c c c c c c c c c $	16		-			-		-	
$\begin{array}{c c c c c c c c c c c c c c c c c c c $	17		-			-		-	
$\begin{array}{c c c c c c c c c c c c c c c c c c c $			•			· -		-	
$\begin{array}{c c c c c c c c c c c c c c c c c c c $						-			
$\begin{array}{c ccccccccccccccccccccccccccccccccccc$			-			-		-	
$\begin{array}{c ccccccccccccccccccccccccccccccccccc$			-			•		-	
$\begin{array}{cccccccccccccccccccccccccccccccccccc$						-			
$\begin{array}{cccccccccccccccccccccccccccccccccccc$			-			-		-	
$\begin{array}{c c c c c c c c c c c c c c c c c c c $			•			-		-	
$\begin{array}{c ccccccccccccccccccccccccccccccccccc$								· · · -	
40 - 49 10 - 623 101 - 61 - 252 50 - 59 3 - 206 32 - 7 - 97 60 - 69 0 - 83 10 - 5 - 7 - 97 60 - 69 0 - 15 0 - 0 0 - 0						-		-	
$\begin{array}{cccccccccccccccccccccccccccccccccccc$									
$\begin{array}{c c c c c c c c c c c c c c c c c c c $						-		-	
$\begin{array}{c c c c c c c c c c c c c c c c c c c $			-			-		-	
Unknown / Not Stated 0 - 0 - 0 - 0 - 0 Total Persons 171 - 9,088 1,924 - 1,105 - 1,881 Under 15 - 0			-					-	
Total Persons 171 - 9,088 1,924 - 1,105 - 1,881 Under 15 - 0			-	0	0		0	-	0
VICTORIA Under 15 - 0	· · · · · · · · · · · · · · · · · · ·	171		0.088	1 074		1 105		1 991
Under 15 - 0	10441 X 6180115	1/1		5,000	1,924		1,105		1,001
$\begin{array}{c ccccccccccccccccccccccccccccccccccc$	•			VICTO	RIA				
$\begin{array}{c c c c c c c c c c c c c c c c c c c $	Under 15	-							
$\begin{array}{cccccccccccccccccccccccccccccccccccc$		-							
$\begin{array}{c ccccccccccccccccccccccccccccccccccc$		•	-						
$\begin{array}{c ccccccccccccccccccccccccccccccccccc$		-							
$\begin{array}{c ccccccccccccccccccccccccccccccccccc$		-					-		
$\begin{array}{cccccccccccccccccccccccccccccccccccc$		-							
$\begin{array}{cccccccccccccccccccccccccccccccccccc$		-							
$\begin{array}{cccccccccccccccccccccccccccccccccccc$		· · ·							
$\begin{array}{cccccccccccccccccccccccccccccccccccc$		•							
25 - 29 - 31 507 317 52 0 43 216 30 - 34 - 18 289 177 47 0 42 163 30 - 34 - 18 289 177 47 0 42 163 30 - 34 - 10 152 124 21 0 23 123 40 - 49 - 10 152 123 2 0 0 17 50 - 59 - 0 21 13 2 0 0 17 70 & cover - 0 6 2 0 175 0 0 0 0 0 0 10 10 10 10 123		-							
$\begin{array}{cccccccccccccccccccccccccccccccccccc$		· · · · ·						-	
35 - 39 - 8 192 124 21 0 23 123 40 - 49 - 10 152 125 23 0 26 141 50 - 59 - 0 613 12 20 0 17 60 - 69 - 0 21 13 2 0 0 17 70 & cover - 0 6 2 0 13 13 13 13 13 14 143 13 14 14 14 14 14 14 14 14 14 14 14		•							
$\begin{array}{cccccccccccccccccccccccccccccccccccc$		-					-		
$\begin{array}{cccccccccccccccccccccccccccccccccccc$							-		
$\begin{array}{cccccccccccccccccccccccccccccccccccc$		_					-		
$\begin{array}{c ccccccccccccccccccccccccccccccccccc$		_					-		
Unknown / Not Stated - 0 0 0 0 0 0 0 0 Total Persons - 116 2,459 1,888 420 1 176 923 Under 15 - 0 0 0 - 0 - 0 - 0 - 0 176 923 Under 15 - 0 0 0 - 0 - 0 - 0 0 - 0 0 - 0 0 - 0 0 - 0 0 - 0		-					-		
QUEENSLANDUnder 15-000-0-015-000-0016-000-0017-55292109-30-018-72632165-43-319-73586136-49-520-69476108-53-1021-6428785-61-1722-5227065-46-2123-5319751-47-1824-4516939-32-2125 - 29-185560194-143-9230 - 34-10828392-74707035 - 39-7419849-456140 - 49-5515135-26-7150 - 59-12394-10-3060 - 69-310703060 - 69-310703070 & over-263315-9-310707070707070 <td< td=""><td></td><td>-</td><td></td><td></td><td></td><td></td><td></td><td></td><td></td></td<>		-							
Under 15-000-0-0-015-000-0-0016-000-0-016-000-0-017-55292109-30-018-72632165-43-31969476108-53-1021-6428785-61-1722-5227065-46-2123-5319751-47-1824-4516939-32-2125 - 29-185560194-143-9230 - 34-10828392-74-7035 - 39-7419849-45-6140 - 49-5515135-26-7150 - 59-12394-10-3060 - 69-3180-3-1070 & over-263315-9-3Unknown / Not Stated-000<	Total Persons	· •	116	2,459	1,888	420	1	176	923
Under 15-000-0-0-015-000-0-0016-000-0-016-000-0-017-55292109-30-018-72632165-43-31969476108-53-1021-6428785-61-1722-5227065-46-2123-5319751-47-1824-4516939-32-2125 - 29-185560194-143-9230 - 34-10828392-74-7035 - 39-7419849-45-6140 - 49-5515135-26-7150 - 59-12394-10-3060 - 69-3180-3-1070 & over-263315-9-3Unknown / Not Stated-000<				OUEENS	T AND				<u></u>
15-000-0-0-016-000-0-017-55292109-30-018-72632165-43-319-73586136-49-520-69476108-53-1021-6428785-61-1722-5227065-46-2123-5319751-47-1824-4516939-32-2125 - 29-185560194-143-9230 - 34-10828392-74-7035 - 39-7419849-45-6140 - 49-5515135-26-7150 - 59-12394-100-3060 - 69-3180-3-1070 & over-263315-9-3Unknown / Not Stated-000-0-0	Linder 15		n	QUEENS	0	-	n		• •
$\begin{array}{cccccccccccccccccccccccccccccccccccc$	15	-				-			
$\begin{array}{cccccccccccccccccccccccccccccccccccc$		· · ·				_		-	
$\begin{array}{cccccccccccccccccccccccccccccccccccc$	17					-		-	
$\begin{array}{cccccccccccccccccccccccccccccccccccc$	18	-	77			-	43	· · ·	
$\begin{array}{cccccccccccccccccccccccccccccccccccc$	19	· -				_	40	-	
$\begin{array}{cccccccccccccccccccccccccccccccccccc$						-			
22- 52 270 65 - 46 - 21 23- 53 197 51 - 47 - 18 24- 45 169 39 - 32 - 21 25 - 29-185 560 194 - 143 - 92 30 - 34-108 283 92 - 74 - 70 35 - 39-74198 49 - 455 - 61 $40 - 49$ - 55 151 35 - 26 - 71 $50 - 59$ -12 39 4- 100 - 30 $60 - 69$ -3 18 0-3- 10 $70 \& over$ - 26 33 15 - 9 - 3 Unknown / Not Stated-000-00	21					-			
$\begin{array}{cccccccccccccccccccccccccccccccccccc$	22	-				-		-	
$\begin{array}{cccccccccccccccccccccccccccccccccccc$	23	-				-			
$\begin{array}{cccccccccccccccccccccccccccccccccccc$	24	· •			39			-	
30 - 34 - 108 283 92 - 74 - 70 35 - 39 - 74 198 49 - 45 - 61 40 - 49 - 55 151 35 - 26 - 71 50 - 59 - 12 39 4 - 10 - 30 60 - 69 - 3 18 0 - 3 - 10 70 & over - 26 33 15 - 9 - 3 Unknown / Not Stated - 0 0 0 - 0 0		. -				. .		-	
35 - 39 - 74 198 49 - 45 - 61 40 - 49 - 55 151 35 - 26 - 71 50 - 59 - 12 39 4 - 10 - 30 60 - 69 - 3 18 0 - 3 - 10 70 & over - 26 33 15 - 9 - 3 Unknown / Not Stated - 0 0 0 - 0 0 - 0	30 - 34	-		283		-	74		
40 - 49 - 55 151 35 - 26 - 71 50 - 59 - 12 39 4 - 10 - 30 60 - 69 - 3 18 0 - 3 - 10 70 & over - 26 33 15 - 9 - 3 Unknown / Not Stated - 0 0 0 - 0 0		-						-	
50 - 59 - 12 39 4 - 10 - 30 60 - 69 - 3 18 0 - 3 - 10 70 & over - 26 33 15 - 9 - 3 Unknown / Not Stated - 0 0 0 - 0 0			55			-		-	
60 - 69 - 3 18 0 - 3 - 10 70 & over - 26 33 15 - 9 - 3 Unknown / Not Stated - 0 0 0 - 0 0		-	12			-			
70 & over - 26 33 15 - 9 - 3 Unknown / Not Stated - 0 0 0 - 0 - 0		-	3	18		. · · · ·			
Unknown / Not Stated - 0 0 0 - 0 - 0				33		-		-	
Total Persons - 946 4,191 1,147 - 671 - 432		-	Ō		0	-	Ō	-	
	Total Persons		946	4,191	1,147	-	671	-	432

łgc	Pre-Sentence Supervision	Fine Option Order	Probation, C Supervised Recognisance	Service	Attendance Centre Order	After- Care Probation	Pre- Reiease Order	Parole Licenc
		1	WESTERN AUS	TRALIA				
Jnder 15	-	-	0	0	-			0
5	-	· -	1	Ō	· · ·	-	-	ō
6	· _	-	Ô	ō	-	_		2
7	_	_	46	31	_			2
.8			157	88	· · · ·		-	õ
9			229	89	-	_		23
20	-		205	86	-	. •	•	19
	-			70	-	-	-	
21	-	-	151		-	-	-	47
22	-	•	141	63	-	•		54
3			109	49		•	-	60
24	-1	-	99	41	-	-	-	52
25 - 29	-	-	336	139	-	-	-	201
30 - 34	-		235	92	'	-		138
15 - 39	, -	· •	125	30	-	-	-	τ
10 - 49	-	-	151	45	-	-	- '	86
50 - 59	-		48	12	- 1	-	-	30
50 - 69		· .	16	0	-	-	-	14
70 & over	-	-	4	Ō	-	-	-	2
Unknown / Not Stated	-	-	0	ŏ		-	-	ċ
Fotal Persons	•• • • • • • • • • • • • • • • • • • •	-	2,053	835	•	•	-	813
			SOUTH AUST					
Under 15	0	. •	. 0	0	•	•	-	0
15	. 0	-	0	0	-	-	-	
16	0	-	0	0	-	-	-	(
17	0	-	3	0	-	-	-	· · (
18	0	•	25	41	-		-	
19	0	-	70	74	-	-		12
20	0	-	128	71	-	-	-	20
21	0	· · ·	111	67	-	-		30
22	ō	-	98	57	<u> </u>	-	_	32
23	1	-	109	52	-	· -	-	3
24	. Ō		76	30		· _		27
25 - 29	0		333	117		-	-	139
		-		57	-		-	112
30 - 34	2	. • •	229		•	-	-	
35 - 39	4	-	103	31		•		7.
40 - 49	. 0	-	138	22	-	-	-	8
50 - 59	0	•	53	4	-		• •	4
60 - 69	0	-	29	3		· ·	-	- 10
70 & over	0	-	8	0	-	-	· 🗕	
Unknown / Not Stated	Ō		16	2	-	-	· •	
					<u> </u>			
Total Persons	7		1,529	628			-	62
			TASMAN			•		. ,
Under 15	-	-	0	0	-	0		
15	-	•	5	0		0	-	
16	. -	-	48	13		2	-	
17	-	-	132	28	-	4	•	1
18	• .	-	137	50	- '	3	· -	1
19	· ·	-	140	38	-	8	-	
20	-	· · ·	106	- 38	-	5	-	
21	-	-	77	27	_ ·	6	-	
22	· · · · ·	-	77	24	-	2	· ·	
23	-		59	18	_	2	_	
24	-	-	55	18		3	-	
24 25 - 29	•	•			-	3	-	1
	-	-	205	72	-	•		. 1
30 - 34	-	-	105	39	-	. 6	-	1
35 - 39		· -	50	16	-	6	-	
		-	53	10	-	5		
40 - 49	-							
50 - 59	-	-	19	2	-	• 0	-	
50 - 59 60 - 69	-	-	19 4	2 0	. .	0	-	
50 - 59	-	-	19	2	-		-	

393

1,272

-

56

•

-

59

TABLE 38 NUMBER OF PERSONS SERVING ORDERS BY TYPE OF ORDER, AGE AND JURISDICTION (continued)

Note: This Table should be read in conjunction with Explanatory Notes 3, 4 and 12.

-

Total Persons

TABLE 38 NUMBER OF PERSONS SERVING ORDERS BY TYPE OF ORDER, AGE AND JURISDICTION (continued)

Under 15 15 16 17 18		N 1	OMMINTER		the second s			
15 16 17	• •	1	UKTHERN TE	RRITORY				
16 17	-		0	1	-	0	-	1
17	-	0	0	0		0	-	0
		2	1	0	-	0	-	0
18		5	17	13	-	1	-	0
	-	12	35	15	-	5	2H	3
19	-	16	19	14	-	5	-	. 2
20	-	13	37	11	-	9	-	8
21	-	10	25	10	- '	5	-	10
22	•	14	14	7	-	2	-	13
23	-	6	26	5	-	4	· ·	4
24	-	. 9	22	6	· _	3	-	7
25 - 29	•	37	62	34	-	15	-	27
30 - 34		21	58	23	-	16		15
35 - 39	-	15	29	13	_	13	-	8
40 - 49	-	11	29	9	-	6	-	12
50 - 59	-	1	7	2	-	. 3	•	4
60 - 69	-	î	8	õ		Ő	-	1
70 & over	•	Ô	0	ő	-	ŏ	-	Ō
Unknown / Not Stated	-	Ő	1	· Ö	-	. 0		1
			······					
Total Persons	•	174	390	163	-	87		116
•		AUSTR	ALIAN CAPIT	AL TERRIT	ORY			
Under 15	0	-	0	0	-	. 0	· _	0
15	Ō	-	Õ	Ō		Ō	· -	õ
16	Ō	· •	Ő	Ō	-	0	-	Ū.
17	ò	-	ō	. Õ	· .	Õ .	-	ō
18	1	-	7	1		ŏ		ŏ
19	Å	·	11	2	_ .	ŏ	_	2
20	1	-	16	10	· _	1		2
21	1	-	13	5		ô	_	4
22	ī		15	7	_	Ő	_	3
23	2	-	10	8		ŏ	-	4
24	2		10	6		0.	-	4
25 - 29	4	-	44	18		2	-	17
30 - 34	2	-	27	18	-	2	-	6
35 - 39	0		17	8	-	1		
		-			-	1	-	4
40 - 49	3	-	8	8	• -		-	6
50 - 59	0		4	1	-	0	-	0
60 - 69	0	•	0	0		. 0	-	2
70 & over	0	-	0	0	-	0	-	0
Unknown / Not Stated	0	-	1	0	- ·	0	-	0
Total Persons	21	-	185	92	-	7	-	54
		1	AUSTRA			-	1	
Under 15	0	1	0	1	0	0	0	. 1
15	Ŭ,	ô	6	ō	ŏ	Õ	ŏ	Ō
16	ŏ	2	56	13	ŏ	2	Õ	2
17	7	64	594	261	21	36	Ő	. 8
18	14	88	1,584	708	65	75	1	27
19	20	95	1,905	734	44	126	1	86
	20 12		1,905	666	30	126	8	124
20		88						
21	10	84	1,487	553	38	160	6	197
22	7	70	1,358	499	29	140	8	267
23	11	65	1,160	377	21	134	8	278
24	11	60	1,035	330	21	107	5	223
25 - 29	50	253	4,155	1,308	52	455	43	1,210
30 - 34	25	147	2,460	732	47	256	42	860
35 - 39	16	97	1,423	399	21	142	23	622
40 - 49	13	76	1,305	355	23	99	26	654
50 - 59	3	16	439	89	6	20	5	238
60 ~ 69	Ō	4	179	26	2	8	Ō	88
70 & over	. 0	26	66	17	0	9	Ō	19
Unknown / Not Stated	0	0	18	2	0	0	0	3
Total Persons	199	1,236	21,167	7,070	420	1,927	176	4,907

TABLE 39 NUMBER OF PERSONS SERVING ORDERS BY TYPE OF ORDER, ABORIGINALITY AND JURISDICTION

Aboriginality	Pre-Sentence Supervision	Fine Option Order	Probation, Supervised Recognisance	Service	Attendance Centre Order	After- Care Probation	Pre- Release Order	Parole/ Licence
			NEW SOUTH					
Aboriginal, Torres St Islander	16	•	568	112	-	86		84
Other Unknown / Not Stated	126 29	· -	6,946 1,574	1,443 369	-	865 154	-	1,507 290
							·····	
Total New South Wales	171	-	9,088	1,924	· •	1,105	-	1,881
			VICTOR					
Aboriginal, Torres St Islander	.	1	44	46	11	0	2	12
Other Unknown / Not Stated	-	105 10	2,052 363	1,625 217	356 53	1	142 32	758 153
Total Victoria		116	·····		420			
	-	110	2,459	1,888	420	1	176	923
At - 1-1-1 (01 0- 1-1			QUEENSL					
Aboriginal, Torres St Islander Other	-	50 872	273 3,822	123 998	-	65 582	-	12 399
Unknown / Not Stated	-	24	3,822 96	26	-	582 24	-	399 21
Total Queensland		946	4,191	1,147	. .	671		432
Xuctummn				41471 				
•			WESTERN AU					
Aboriginal, Torres St Islander		-	261	133	. - 1	•	-	156
Other	-	-	1,792 0	702 0	-	• •	-	657
Unknown / Not Stated						-		0
Total Western Australia			2,053	835	• .	· • •	-	813
			SOUTH AUS	TRALIA				
Aboriginal, Torres St Islander		• •	81	73	-	-	-	59
Other	5	-	1,342	537 18	-	-		537 33
Unknown / Not Stated		-	106			· · · · · · · · · · · · · · · · · · ·		
Total South Australia	7	-	1,529	628		• •	-	629
			TASMA	NIA				
Aboriginal, Torres St Islander	•	-	71	14	· •	2	· · ·	4
Other	-	-	923	266	÷	49	· -	43
Unknown / Not Stated			278	113		. 5	-	12
Total Tasmania	•	· -	1,272	393	-	56	-	59
		1	ORTHERN TI	ERRITORY				
Aboriginal, Torres St Islander	-	48	201	100		53	-	61
Other	-	126	187	63	-	34	-	54
Unknown / Not Stated	-	0	2	0	-	, 0 .	-	1
Total Northern Territory	•	174	390	163	-	87	-	116
· · · · ·		AUSTI	RALIAN CAPII	AL TERRI	TORY			
Aboriginal, Torres St Islander	r 0	-	0	1	•	0	· •	0
Other	21	-	178	81	⁻	7		52
Unknown / Not Stated	0	-		10	- .	0	-	2
Total Aust. Cap. Territory	21		185	92	-	7	-	54
			AUSTRA	LIA	:			
Aboriginal, Torres St Islander	r 18	99	1,499	602	11	206	2	388
			17,242	5,715	356	1,538	142	4,007
Other	152	1,103			0,0	L D D D		4,007
Other Unknown / Not Stated	29	34	2,426	753	53	183	32	512

TABLE 40	-	NUMBER OF PERSONS SERVING ORDERS BY TYPE OF ORDER, MOST SERIOUS
		OFFENCE AND JURISDICTION

Most Serious Offence	Pre-Sentence Supervision	Fine Option Order	Probation, Supervised Recognisance	Service	Attendance Centre Order	After- Care Probation	Pre- Release Order	Parole, Licence
			NEW SOUTH	WALES		. · ·	:	
Offences against the Person			NEW SOUTH	TALLES				
Homicide	0	-	27	17	-	11	-	183
Assault	19	-	1,239	194		116	-	124
Sexual Offences	5	-	265	20	-	48	-	201
Other Offences against the pe	rson 0	•	16	1	-	4	-	32
Robbery & Extortion	<i>c</i>		170	10		-		407
Robbery	5	-	170 20	19		73	-	497
Extortion Offences against Property	U	-	20	1	•	3	-	16
Break & Enter	39		1,199	201	_	318	-	281
Fraud & Misappropriation	13	-	975	150	-	72	· -	100
Receiving	7	-	319	77		25	-	21
Other Theft	35	-	1,679	336	-	173	-	44
Property Damage	3		296	47	-	14	· –	8
Environmental Offences	0	-	2	0	-	0		0
Offences against Good Order								· · · · ·
Against Government Security		•	2	0		0	-	0
Against Justice Procedure	11	-	316	59	-	58	-	27
Prostitution	0	•	1 130	0 2	-	0		0
Offensive Behaviour Unlawful Possession of Weap	-	-	93	15		8	-	4
Other Offences against Good		-	53	6	-	° 7	-	2
Drugs Offences	A		53	ř	-	•		2
Possession, Use of Drugs	5	•	608	54	-	35	-	37
Trafficking Drugs	2	-	318	74	· -	83		221
Manufacturing Drugs	1	-	225	30	-	15	-	31
Traffic Offences								
Driving Offences	18	-	845	367	-	25	- '	2
Administrative Offences	3	-	261	247	-	16	-	0
Other Traffic Offences	. 0	•	7	3	-	. 0	-	0
Other Offences Unknown	0	-	23	4	-	1	-	48 0
						<u> </u>	-	
Total New South Wales	171	-	9,089	1,924		1,105		1,881
Official and the Develop			VICTO	RIA				
Offences against the Person Homicide		0	3	3	0	0	16	97
Assault		10	265	218	52	0	18	99
Sexual Offences	-	0	166	31	10	Ő	26	71
Other Offences against the pe	e1500 -	ŏ	12	9	0	, Ö	1	7
Robbery & Extortion				-				
Robbery	· •	0	32	15	2	Ó	27	83
Extortion		0	1	0	1	0	0	1
Offences against Property			. –			-		
	-	2	429	335	104	0	26	115
Break & Enter		5			20	· 0	10	40
Break & Enter Fraud & Misappropriation	•		274	228	43			
Fraud & Misappropriation Receiving	-	3	135	97	23	0	3	15
Fraud & Misappropriation Receiving Other Theft	-	3 10	135 605	97 488	23 87	0 0	3 11	15 45
Fraud & Misappropriation Receiving Other Theft Property Damage	-	3 10 3	135 605 57	97 488 42	23 87 11	0 0 0	3 11 2	15 45 5
Fraud & Misappropriation Receiving Other Theft Property Damage Environmental Offences	• • • •	3 10	135 605	97 488	23 87	0 0	3 11	15 45
Fraud & Misappropriation Receiving Other Theft Property Damage Environmental Offences Offences against Good Order	- - - -	3 10 3 0	135 605 57 0	97 488 42 1	23 87 11 1	0 0 0 0	3 11 2 0	15 45 5 0
Fraud & Misappropriation Receiving Other Theft Property Damage Environmental Offences Offences against Good Order Against Government Security	- - - r y -	3 10 3 0	135 605 57 0	97 488 42 1 0	23 87 11 1 0	0 0 0	3 11 2 0	15 45 5 0
Fraud & Misappropriation Receiving Other Theft Property Damage Environmental Offences Offences against Good Order Against Government Security Against Justice Procedure	- - - - - - - - - - - - - - - - - - -	3 10 3 0 0 1	135 605 57 0 0 36	97 488 42 1 0 32	23 87 11 1 0 4	0 0 0 0	3 11 2 0 0 4	15 45 5 0 52
Fraud & Misappropriation Receiving Other Theft Property Damage Environmental Offences Offences against Good Order Against Government Security Against Justice Procedure Prostitution	- - - - - - - - - -	3 10 3 0 0 1 1	135 605 57 0 0 36 5	97 488 42 1 0 32 1	23 87 11 1 0 4 0	0 0 0 0 0 0	3 11 2 0 4 0	15 45 5 0 52 1
Fraud & Misappropriation Receiving Other Theft Property Damage Environmental Offences Offences against Good Order Against Government Security Against Justice Procedure Prostitution Offensive Behaviour	y - - -	3 10 3 0 1 1 2	135 605 57 0 36 5 11	97 488 42 1 0 32 1 9	23 87 11 1 0 4 0 3	0 0 0 0 0 0 0 0	3 11 2 0 4 0 0	15 45 5 0 52 1 0
Fraud & Misappropriation Receiving Other Theft Property Damage Environmental Offences Offences against Good Order Against Government Security Against Justice Procedure Prostitution Offensive Behaviour Unlawful Possession of Weap	y - - - - pon -	3 10 3 0 1 1 2 1	135 605 57 0 36 5 11 12	97 488 42 1 0 32 1 9 9	23 87 11 1 0 4 0 3 5	0 0 0 0 0 0 0 0 0	3 11 2 0 4 0 4 0 0 0	15 45 5 0 52 1 0 2
Fraud & Misappropriation Receiving Other Theft Property Damage Environmental Offences Offences against Good Orden Against Government Security Against Justice Procedure Prostitution Offensive Behaviour Unlawful Possession of Weap Other Offences against Good	y - - - - pon -	3 10 3 0 1 1 2	135 605 57 0 36 5 11	97 488 42 1 0 32 1 9	23 87 11 1 0 4 0 3	0 0 0 0 0 0 0 0	3 11 2 0 4 0 0	15 45 5 0 52 1 0 2
Fraud & Misappropriation Receiving Other Theft Property Damage Environmental Offences Offences against Good Order Against Government Security Against Justice Procedure Prostitution Offensive Behaviour Unlawful Possession of Wear Other Offences against Good Drugs Offences	y - - - - pon -	3 10 3 0 1 1 2 1 1	135 605 57 0 36 5 11 12 37	97 488 42 1 0 32 1 9 9 20	23 87 11 1 0 4 0 3 5 2	0 0 0 0 0 0 0 0 0 0 0	3 11 2 0 4 0 0 0 0 0 0	15 45 5 5 6 7 7 7 7 7 7 7 7 7 7 7 7 7 7 7 7
Fraud & Misappropriation Receiving Other Theft Property Damage Environmental Offences Offences against Good Order Against Government Security Against Justice Procedure Prostitution Offensive Behaviour Unlawful Possession of Wear Other Offences against Good Drogs Offences Possession, Use of Drugs	y - - - - pon -	3 10 3 0 1 1 2 1 1 1	135 605 57 0 36 5 11 12 37 136	97 488 42 1 0 32 1 9 9 20 63	23 87 11 1 0 4 0 3 5 2 9	0 0 0 0 0 0 0 0 0 0 0	3 11 2 0 4 0 0 0 0 0 5	15 45 5 0 52 1 0 2 5 5 1 0 2 5 5 1 0
Fraud & Misappropriation Receiving Other Theft Property Damage Environmental Offences Offences against Good Order Against Government Security Against Justice Procedure Prostitution Offensive Behaviour Unlawful Possession of Wear Other Offences against Good Drugs Offences Possession, Use of Drugs Trafficking Drugs	y - - - - pon -	3 10 3 0 1 1 2 1 1 1 4 0	135 605 57 0 36 5 11 12 37 136 31	97 488 42 1 0 32 1 9 9 20 63 21	23 87 11 1 0 4 0 3 5 2 9 3	0 0 0 0 0 0 0 0 0 0 0 0 0 0 0	3 11 2 0 4 0 0 0 0 0 5 13	15 45 52 52 1 0 2 52 10 2 5 52 10 30
Fraud & Misappropriation Receiving Other Theft Property Damage Environmental Offences Offences against Good Order Against Government Security Against Justice Procedure Prostitution Offensive Behaviour Unlawful Possession of Weap Other Offences against Good Drugs Offences Possession, Use of Drugs Trafficking Drugs Manufacturing Drugs	y - - - - pon -	3 10 3 0 1 1 2 1 1 1	135 605 57 0 36 5 11 12 37 136	97 488 42 1 0 32 1 9 9 20 63	23 87 11 1 0 4 0 3 5 2 9	0 0 0 0 0 0 0 0 0 0 0	3 11 2 0 4 0 0 0 0 0 5	15 45 52 52 1 0 2 52 10 2 5 52 10 30
Fraud & Misappropriation Receiving Other Theft Property Damage Environmental Offences Offences against Good Orden Against Government Security Against Justice Procedure Prostitution Offensive Behaviour Unlawful Possession of Weap Other Offences against Good Drugs Offences Possession, Use of Drugs Trafficking Drugs Manufacturing Drugs Traffic Offences	y - - - - pon -	3 10 3 0 1 1 2 1 1 1 4 0 1	135 605 57 0 36 5 11 12 37 136 31 16	97 488 42 1 0 32 1 9 9 20 63 21 2	23 87 11 1 0 4 0 3 5 2 9 3 1	0 0 0 0 0 0 0 0 0 0 0 0 0 0 0 0	3 11 2 0 0 4 0 0 0 0 0 0 5 13 0	15 45 5 0 52 1 0 2 5 2 10 30 30 2
Fraud & Misappropriation Receiving Other Theft Property Damage Environmental Offences Offences against Good Orden Against Government Security Against Justice Procedure Prostitution Offensive Behaviour Unlawful Possession of Weap Other Offences against Good Drugs Offences Postession, Use of Drugs Trafficking Drugs Traffic Offences Driving Offences	y - - - - pon -	3 10 3 0 1 1 2 1 1 4 0 1 26	135 605 57 0 36 5 11 12 37 136 31 16 117	97 488 42 1 0 32 1 9 9 20 63 21 2 2 150	23 87 11 1 0 4 0 3 5 2 9 3 1 1 42		3 11 2 0 0 4 0 0 0 0 0 0 5 13 0 0	15 45 5 5 52 1 0 52 52 10 52 52 10 52 52 10 52 52 52 52 52 52 52 52 52 52 52 52 52
Fraud & Misappropriation Receiving Other Theft Property Damage Environmental Offences Offences against Good Orden Against Government Security Against Justice Procedure Prostitution Offences Relaviour Unlawful Possession of Wear Other Offences against Good Drugs Offences Possession, Use of Drugs Traffic Affences Traffic Offences Driving Offences Administrative Offences	y - - - - pon -	3 10 3 0 1 1 2 1 1 1 4 0 1 1 26 21	135 605 57 0 36 5 11 12 37 136 31 16 117 26	97 488 42 1 0 32 1 9 9 20 63 21 2 2 150 71	23 87 11 1 0 4 0 3 5 2 9 3 1		3 11 2 0 4 0 0 0 0 0 5 13 0 0 1	15 45 5 5 5 5 5 10 30 30 2 1 1 5 5 10 30 2 1 1 5 5 10 5 10 5 10 5 10 5 5 5 5 5 5 5
Fraud & Misappropriation Receiving Other Theft Property Damage Environmental Offences Offences against Good Orden Against Government Security Against Justice Procedure Prostitution Offensive Behaviour Unlawful Possession of Weap Other Offences against Good Drugs Offences Postession, Use of Drugs Trafficking Drugs Traffic Offences Driving Offences	y - - - - pon -	3 10 3 0 1 1 2 1 1 4 0 1 26	135 605 57 0 36 5 11 12 37 136 31 16 117	97 488 42 1 0 32 1 9 9 20 63 21 2 2 150	23 87 11 1 0 4 0 3 5 2 9 3 1 1 42 11		3 11 2 0 0 4 0 0 0 0 0 0 5 13 0 0	15 45 5 0 52 1 0 2 5 2 10 30 30 2
Fraud & Misappropriation Receiving Other Theft Property Damage Environmental Offences Offences against Good Order Against Government Security Against Justice Procedure Prostitution Offensive Behaviour Unlawful Possession of Wear Other Offences against Good Drogs Offences Postession, Use of Drugs Trafficking Drugs Mahufacturing Drugs Traffic Offences Driving Offences Driving Offences Other Traffic Offences	y - - - - pon -	3 10 3 0 0 1 1 2 1 1 1 1 1 2 6 21 6	135 605 57 0 36 5 11 12 37 136 31 16 117 26 3	97 488 42 1 0 32 1 9 9 20 63 21 2 2 150 71 3	23 87 11 1 0 4 0 3 5 2 9 3 1 1 42 11 0		3 11 2 0 4 0 0 0 0 0 5 13 0 0 1 0	15 45 5 5 5 5 5 5 5 5 5 5 5 5 5 5 5 5 5

TABLE 40 -	NUMBER OF PERSONS SERVING ORDERS BY TYPE OF ORDER, MOST SERIOUS	
	OFFENCE AND JURISDICTION (continued)	

. –	Pre-Sentence Supervision	Fine Option Order	Probation, Supervised Recognisance	Service	Attendance Centre Order	After- Care Probation	Pre- Release Order	Parole Licenc
	<u>.</u>		QUEENSL	AND		·····		
Mences against the Person								
Iomicide	-	0	4	1	-	0	-	31
Assault		9	254	81	. · · ·	53	-	20
exual Offences	-	5	257	19	-	40	-	73
Other Offences against the perso	on -	1	16	3		4	-	3
Robbery & Extortion Robbery		0	46	3	· _	19		77
Extortion	-	· Õ	2	0	-	15		1
Offences against Property	-		4	. 0		· • ·		1
Break & Enter	-	11	730	185	-	153	-	31
Fraud & Misappropriation	-	27	323	67	-	35		49
Receiving	-	4	156	45	-	19	-	1
Other Theft	· –	59	1,273	298	-	130	-	29
Property Damage	-	8	205	62	-	26	-	9
Environmental Offences		1	2	. 0	· -	0	-	0
Offences against Good Order				•		0		
Against Government Security Against Justice Procedure	-	1 19	2 44	2	· ·	0	-	0
Against Justice Procedure		19	44	14 · · · · · · · · · · · · · · · · · · ·	-	6 0	-	4
Offensive Behaviour	· _	0	0	0	-	0	- <u>-</u>	0
Unlawful Possession of Weapon	_	6	75	22	_	. 0	-	0
Other Offences against Good O		27	88	21	-	8	-	. 7
Drugs Offences	÷							•
Possession, Use of Drugs	-	163	408	122		47	• -	20
Frafficking Drugs	-	. 9	71	9	-	36	. •	- 41
Manufacturing Drugs	-	28	71	13	-	17	-	25
Fraffic Offences				4.4.4				_
Driving Offences	-	466	95	101	-	38	•	7
Administrative Offences Other Traffic Offences	-	94 2	63	78		29 0	-	0
Other Offences	-	6	15	0 1	•	0 1	-	0
Unknown	-	0	5	0	-	0		4
•			-					
Fotal Queensland	-	946	4,191	1,147	-	671		432
Off			WESTERN AU	STRALIA				
Offences against the Person Homicide			4	2				44
Assault	-	-	176	2 57		-	•	44
Sexual Offences	-	-	113	2	-		-	105
Other Offences against the pers	on -	· -	113	3	-	-	-	8
Robbery & Extortion	— -•		20		1997 - 1997 - 1997 - 1997 - 1997 - 1997 - 1997 - 1997 - 1997 - 1997 - 1997 - 1997 - 1997 - 1997 - 1997 - 1997 -		-	
Robbery	•	-	31	7		- ⁻	-	113
Extortion	· · · ·	•	1	Ó	-		-	Ō
Offences against Property			-					
Break & Enter	-		444	176		-	-	214
Fraud & Misappropriation	-	-	293	106	-	-	•	58
Receiving	. •	-	131	47	-	-	•	14
Other Theft	•	-	410	117	•	-	-	- 44
Flore	-	-	70	24	•	-		16
	-	-	0	0	-	•	-	C
Environmental Offences								
Environmental Offences Offences against Good Order				-				
Environmental Offences Offences against Good Order Against Government Security	-	-	2	1	. •	· -	-	. 0
Environmental Offences Offences against Good Order Against Government Security Against Justice Procedure	- -	•	13	2	-	-	-	. 1
Environmental Offences Offences against Good Order Against Government Security Against Justice Procedure Prostitution	-	•	13 0	2 1	-	-	-	. 1 C
Environmental Offences Offences against Good Order Against Government Security Against Justice Procedure Prostitution Offensive Behaviour	- - -	- - - -	13 0 23	2 1 9	-	-	-	1 0 1
Environmental Offences Offences against Good Order Against Government Security Against Justice Procedure Prostitution Offensive Behaviour Unlawful Possession of Weapor		-	13 0 23 8	2 1 9 0	-	-	-	
Environmental Offences Offences against Good Order Against Government Security Against Justice Procedure Prostitution Offensive Behaviour Unlawful Possession of Weapor Other Offences against Good C		-	13 0 23	2 1 9		-	-	1 0 1
Environmental Offences Offences against Good Order Against Government Security Against Justice Procedure Prostitution Offensive Behaviour Unlawful Possession of Weapor Other Offences against Good C Drugs Offences		-	13 0 23 8 21	2 1 9 0 12	-	-	-	
Environmental Offences Offences against Good Order Against Government Security Against Justice Procedure Prostitution Offensive Behaviour Unlawful Possession of Weapor Other Offences against Good C Drugs Offences Possession, Use of Drugs			13 0 23 8 21 104	2 1 9 0 12 53	-			1 () () () () () () () () () () () () ()
Environmental Offences Offences against Good Order Against Government Security Against Justice Procedure Prostitution Offensive Behaviour Unlawful Possession of Weapor Other Offences against Good C Drugs Offences Possession, Use of Drugs Trafficking Drugs			13 0 23 8 21	2 1 9 0 12	-	-		
Environmental Offences Offences against Good Order Against Government Security Against Justice Procedure Prostitution Offensive Behaviour Unlawful Possession of Weapor Other Offences against Good C Drugs Offences Possession, Use of Drugs Trafficking Drugs Manufacturing Drugs			13 0 23 8 21 104 48	2 1 9 0 12 53 13		-		1 () () () () () () () () () () () () ()
Environmental Offences Offences against Good Order Against Government Security Against Justice Procedure Prostitution Offensive Behaviour Unlawful Possession of Weapor Other Offences against Good C Drugs Offences Possession, Use of Drugs Trafficking Drugs Trafficking Drugs Traffic Offences			13 0 23 8 21 104 48	2 1 9 0 12 53 13		-		1 () () () () () () () () () () () () ()
Environmental Offences Offences against Good Order Against Government Security Against Justice Procedure Prostitution Offensive Behaviour Unlawful Possession of Weapor Other Offences against Good C Drugs Offences Possession, Use of Drugs Trafficking Drugs Manufacturing Drugs Traffic Offences Driving Offences		-	13 0 23 8 21 104 48 23	2 1 9 0 12 53 13 11		-		1 () () () () () () () () () () () () ()
Environmental Offences Offences against Good Order Against Government Security Against Justice Procedure Prostitution Offensive Behaviour Unlawful Possession of Weapor Other Offences against Good C Drugs Offences Possession, Use of Drugs Trafficking Drugs Manufacturing Drugs Traffic Offences Driving Offences Administrative Offences Other Traffic Offences			13 0 23 8 21 104 48 23 101 3 1	2 1 9 0 12 53 13 11 173 3 5				1 0 0 0 0 0 0 0 0 0 0 0 0 0 0 0 0 0 0 0
Property Damage Environmental Offences Offences against Good Order Against Government Security Against Justice Procedure Prostitution Offensive Behaviour Unlawful Possession of Weapor Other Offences against Good C Drugs Offences Possession, Use of Drugs Trafficking Drugs Manufacturing Drugs Traffic Offences Driving Offences Driving Offences Other Traffic Offences Other Offences			13 0 23 8 21 104 48 23 101 3 1 20	2 1 9 0 12 53 13 11 173 3 5 11		-		1 () () () () () () () () () () () () ()
Environmental Offences Offences against Good Order Against Government Security Against Justice Procedure Prostitution Offensive Behaviour Unlawful Possession of Weapor Other Offences against Good C Drugs Offences Possession, Use of Drugs Trafficking Drugs Manufacturing Drugs Traffic Offences Driving Offences Administrative Offences Other Traffic Offences		-	13 0 23 8 21 104 48 23 101 3 1	2 1 9 0 12 53 13 11 173 3 5				1 0 0 0 0 0 0 0 0 0 0 0 0 0 0 0 0 0 0 0

TABLE 40 NUMBER OF PERSONS SERVING ORDERS BY TYPE OF ORDER, MOST SERIOUS OFFENCE AND JURISDICTION (continued)

	e-Sentence	Fine Option Order	Probation, Supervised Recognisance	Service	Attendance Centre Order	After- Care Probation	Pre- Reicase Order	Parole/ Licence
		•'	SOUTH AUST	TRALIA				
Offences against the Person								
Homicide	0	-	2	0	-	-	· • *	51
Assault	0	-	187	67	-	-		52
Sexual Offences	0	-	66	2	-	· · · · · · · · · · · · · · · · ·	-	75
Other Offences against the person	1 O		19	3	-			6
Robbery & Extortion								
Robbery	1	-	27	3	-	-	-	61
Extortion	0	-	4	0	-	. • .	-	2
Offences against Property								
Break & Enter	2	-	190	82	-	-	-	130
Fraud & Misappropriation	1	•	184	56	-	. - .	-	39
Receiving	0	. •	50	28		-	-	12
Other Theft	1	•	344	127	-	-		27
Property Damage	0	-	43	24	-		-	12
Environmental Offences	0		1	1	-	-	-	1
Offences against Good Order								
Against Government Security	0	•	18	4		-	-	. 3
Against Justice Procedure	1	•	21	9	-		-	8
Prostitution	0		1	0	-	-	•	. 0
Offensive Behaviour	0	-	33	22	-	· -	-	0
Unlawful Possession of Weapon	0	•	8	2	•	-	-	0
Other Offences against Good Orc	der O		20	10	-	+	•	- 2
Drugs Offences	~		34	4				20
Possession, Use of Drugs	0	•	34 23	4	-	-	•	28 26
Trafficking Drugs	+	-		1	-	-		
Manufacturing Drugs	0	-	13	2	-	-	-	16
Traffic Offences	0		(1	60				
Driving Offences	-	•	61 28	59 93	-	-		2
Administrative Offences	0	-			-	-	-	
Other Traffic Offences	1	-	6 38	8	-	-	-	1
Other Offences	0	-		16			•	60
Unknown	U	•	108	5	•	· · ·		00
Total South Australia	7		1,529	628	-	-	•	629
	:		TASMA	NIA				
Offences against the Person			•					
Homicide	-	•	2	0		0 C		13
Assault	-	-	100	27	-	5	-	3
Sexual Offences	-	-	29	3	-	2	• .	9
Other Offences against the perso	n -	-	4	0	•	0	-	1
Robbery & Extortion			14	۰ ۱				-
Robbery	-	•	14	0	-	2		3
Extortion	-	· -	1	0		0	-	0
Offences against Property			0.5.F	-		~		**
Break & Enter	-		235	54	-	9		10
Fraud & Misappropriation	•	· –	79	5		6	-	4
Receiving	7	-	21	. 9	-	0	-	0
Other Theft	-		315	70	-	14	• .	9
Property Damage	` •	-	49	11	- ,	2	-	. 1
Environmental Offences	-	• -	0	· 0 ·	-	0	-	0
Offences against Good Order								
Against Government Security	-	-	2	0		2	-	. C
Against Justice Procedure	-	-	29	22	-	0	-	1
Prostitution	•	· -	0	0	-	0	-	Ċ
Offensive Behaviour	-	-	20	5		0		(
Unlawful Possession of Weapon	•	-	. 3	0	-	0	-	
Other Offences against Good Or	rder -	• -	20	3	-	1	-	C
Drugs Offences								
Possession, Use of Drugs		-	33	16	-	0	-	
Trafficking Drugs	-	· · ·	8	3	-	1		1
Manufacturing Drugs	-	-	13	6	-	0	-	(
Traffic Offences								
Driving Offences		-	213	106	-	10	· · · · · ·	
Administrative Offences	-		64	43	· <u>-</u>	2	-	(
Administrative Unences		_	4	2	-	ō	-	
	-							
Other Traffic Offences	-	· · -				. 0	-	(
	-	-	14 0	8	-	· 0 0	-	

TABLE 40	•	NUMBER OF PERSONS SERVING ORDERS BY TYPE OF ORDER, MOST SERIOUS	
		OFFENCE AND JURISDICTION (continued)	

	Sentence ervision	Fine Option Order	Probation, Supervised Recognisance	Service	Attendance Centre Order	After- Care Probation	Pre- Release Order	Parole/ Licence
		N	ORTHERN TE	RRITORY		-		<u></u>
Offences against the Person								
Homicide	-	0	7	0	-	5	-	21
Assault	-	6	55	15	-	14	-	15
Sexual Offences	-	0	14	0	· •	11	- '	23
Other Offences against the person	-	0	5	0	-	0	-	0
Robbery & Extortion		-	_			_ `		
Robbery	• .	0	3	0	-	0	-	7
Extortion	-	0	• 0	0	-	0	-	0
Offences against Property		•						
Break & Enter	•.	3	74	26	-	12	-	16
Fraud & Misappropriation	-	1	19	8	-	2	-	0
Receiving	-	3	7	5		2	,	1
Other Theft	+	· 2 5	48 13	23 5	-	10	-	7
Property Damage Environmental Offences		0	13	0	-	2 0	•	2
Offences against Good Order	-	U	0	U	-	U	-	, U
Against Government Security	_	.0	0	0	_	0		0
Against Justice Procedure	-	0	5	2	-	0	· · ·	1
Prostitution	-	0	0	2	-	0	-	0
Offensive Behaviour		- 3	5	7	-	0	-	0
Unlawful Possession of Weapon		3	- 1	1	-	2	· •	0
Other Offences against Good Orde	т -	11	7	19		1	-	1
Drugs Offences	• -	11	1	12	-	1	-	1
Possession, Use of Drugs	. <u>.</u>	11	9	1	-	2	_	1
Trafficking Drugs	-	0	, 1	0	· -	ĩ	-	- 6
Manufacturing Drugs	-	ŏ	2	. Õ	-	ō		7
Traffic Offences		v	-	. 0		, v	-	'
Driving Offences		98	99	40		19	-	- 7
Administrative Offences	-	17	5	3	-	1	· · · ·	ó
Other Traffic Offences	-	5	9	6		2	-	ĩ
Other Offences		3	2	2	-	ĩ	-	ō
Unknown	-	õ	ō	ō	_	ō		Ō
		174				87	······	
Total Northern Territory	-	1/4	390	163				116
Offenses conjust the Devron		AUSTI	RALIAN CAPTI	AL TERRII	ORY			
Offences against the Person Homicide	0	_	0	0	_	0	_	4
Assault	4		14	7		ŏ	_	6
Sexual Offences	0	_	4	1	· · · ·	ŏ		5
Other Offences against the person	ŏ	-	1	1		Ŭ	-	2
Robbery & Extortion	, v		-	. *			_	-
Robbery	0	_	6	2		1		15
Extortion	ŏ	-	Ŭ Ŭ	Õ		ô.		0
Offences against Property	U,		U	U	-	, U		U
Break & Enter	1	2	18	7	_	Ō	_	5
	1 5		18	10	-	Ő	-	5
Fraud & Misappropriation	5 0	-	29 4	3	-	0	•	4
Receiving Other Theft		•	20	8	• -	0	. •	3
	4						•	
Property Damage	3	-	8	4	-	· 1 0	•	0
Environmental Offences	0	-	0	0	-	U	•	0
Offences against Good Order	~			•				~
Against Government Security	0	-	0	0		0	-	0
Against Justice Procedure	0	-	2	. 3	-	0	•	1
Prostitution	0	. •	0	0	-	0		0
Offensive Behaviour	0	-	0	0	•	0	-	0
Unlawful Possession of Weapon	0	-	0	0	-	0		0
Other Offences against Good Ord	er O		8	1	-	0		· 0
Drugs Offences	~		40	a .		· •		
Possession, Use of Drugs	0	-	13	1	-	0	-	1
Trafficking Drugs	0	•	9	2	· -	1	· · ·	3
Same in the state of the state	0	-	4	0		0	-	2
Manufacturing Drugs								. · · .
Traffic Offences	-			28	-	3	· · ·	. 0
Traffic Offences Driving Offences	3	-	19					
Traffic Offences Driving Offences Administrative Offences	1	-	18	10	, -	1	-	
Traffic Offences Driving Offences Administrative Offences Other Traffic Offences	1 0	-	18 2	10 0	, • -	1 0	-	0
Traffic Offences Driving Offences Administrative Offences Other Traffic Offences Other Offences	1 0 0	-	18 2 5	10 0 3	, - - -	1 0 0	-	2 0 0
Traffic Offences Driving Offences Administrative Offences Other Traffic Offences	1 0	-	18 2	10 0	• • •	1 0	-	0

TABLE 40 NUMBER OF PERSONS SERVING ORDERS BY TYPE OF ORDER, MOST SERIOUS OFFENCE AND JURISDICTION (continued)

Most Serious Offence	Pre-Sentence Supervision	Fine Option Order	Probation, Supervised Recognisance	Service	Attendance Centre Order	After- Care Probation	Pre- Release Order	Parole/ Licence
······································			AUSTRA	LJA				
Offences against the Person								
Homicide	Ø	0	49	23	0	16	16	444
Assault	23	25	2,290	666	52	188	18	376
Sexual Offences	5	5	914	78	10	101	26	562
Other Offences against the per	-	ĩ	86	20	0	8	1	59
Robbery & Extortion		. . .		20	•	•	•	
Robbery	6	Ő	329	49	2	95	27	856
Extortion	ŏ	ŏ	29	1	ĩ	4	0	20
Offences against Property	.	. •		-	-	-	, U	
Break & Enter	42	16	3,319	1.066	104	492	26	802
Fraud & Misappropriation	19	33	2,176	630	43	115	10	294
Receiving	7	10	823	311	23	46	3	65
Other Theft	40	71	4,694	1.467	87	327	11	208
Property Damage	6	16	741	219	11	45	2	- 53
Environmental Offences	ŏ	10	5	2	1	. 0	0	1
Offences against Good Order	0	-	5	4	•	Ū	Ū	1
Against Government Security	0	1	26	7	0	2	0	. 3
Against Justice Procedure	12	23	466	143	4	64	4	95
Prostitution	12	ය 1	400	2	0	0	ů	95 1
Offensive Behaviour	3	5	222	54	3	0	0	4
	-	-	200	49	5	19		4
Unlawful Possession of Weapo		10			2	19	0	
Other Offences against Good + Drugs Offences	Order 1	39	254	92	2	17	0	17
Possession, Use of Drugs	5	178	1,345	314	9	84	5	121
Trafficking Drugs	2	- 9	509	123	3	122	13	391
Manufacturing Drugs	1	29	367	64	1	32	0	93
Traffic Offences	_							
Driving Offences	21	590	1.550	1.024	42	95	0	59
Administrative Offences	4	132	468	548	11	49	1	13
Other Traffic Offences	1	13	- 33	27	Q	2	Ō	3
Other Offences	ō	17	129	60	4	3	ō	72
Unknown	õ	11	137	31	2	1	13	291
Total Australia	199	1,236	21,168	7,070	420	1,927	176	4,907

TABLE 41 MEDIAN DURATION OF ORDER BY TYPE OF ORDER, MOST SERIOUS OFFENCE AND JURISDICTION

Most Serious Offence	Pre-Sentence Supervision	Fine Option Order*	Probation, Supervised Recognisance	Service	Attendance Centre Order	After- Care Probation	Pre- Release Order	Parole/ Licence
			NEW SOUTH	WALES				
Offences against the Person								
Homicide	-	- 1	36.0	300.0	-	26.0	· •	60.0
Assault	6.0		36.0	150.0	-	17.0	-	36.0
Sexual Offences	27.0	-	36.0	250.0	-	25.0	~	36.0
Other Offences against the pe Robbery & Extortion	rson -	•	36.0	150.0	-	26.0	•	40.5
Robbery	6.0	-	36.0	300.0		26.0	-	36.0
Extortion	-	· •	36.0	300.0	•	17.0	· • •	36.0
Offences against Property								
Break & Enter	4.0	-	36.0	200.0		17.0	-	36.0
Fraud & Misappropriation	6.0	-	36.0	150.0	•	17.0	-	36.0
Receiving	3.0	•	36.0	150.0	-	12.0		34.0
Other Theft	5.0	-	32.0	150.0	. - 1	13.0	-	31.5
Property Damage	4.0	-	24.0	100.0	-	14.0	-	35.0
Environmental Offences	-		24.0	-	-	-	•	-
Offences against Good Order								
Against Government Security		6	25.0	100.0	-	-	•	
Against Justice Procedure	12.0		36.0	100.0	•	12.5	•	36.0
Prostitution	-		24.0	175 0	· • ·	-	-	
Offensive Behaviour	-	-	24.0	175.0		-	•,	64.0
Unlawful Possession of Weap		-	36.0	200.0	-	10.0	•	50.5
Other Offences against Good	Uraer -	-	· 36.0	150.0	· • ·	12.0	-	38.5
Drugs Offences			94.0	150.0		10.0		
Possession, Use of Drugs	-	•	36.0	150.0	-	13.0	-	37.0
Trafficking Drugs	5.0	-	36.0	200.0	•	19.0	-	42.0
Manufacturing Drugs	-	-	24.0	200.0	-	24.0	-	36.0
Traffic Offences			24.0	100.0				20 E
Driving Offences	9.0	•	36.0	100.0	-	8.0	-	30.5
Administrative Offences	15.5	-	36.0	100.0	-	8.0	-	
Other Traffic Offences	•	-	36.0	100.0	-	-	-	- c2 0
Other Offences Unknown	••• • •	-	36.0	150.0	-	80.0	-	63.0
Total New South Wales	6.0		36.0	150.0	-	17.0	•	36.0
	······································		VICTO	RIA		· · ·		
Offences against the Person								
Homicide	-	-	60.0	250.0	-	-	12.0	24.0
Assault	-	45.0	24.0	150.0	170.0	-	7.0	18.0
Sexual Offences		-	24.0	180.0	250.0		7.5	24.0
Other Offences against the pa Robbery & Extortion	erson -	•	24.0	100.0	-		12.0	18.0
Robbery	. · · · •	-	36.0	250.0	550.0	-	8.0	24.0
Extortion	-	-	36.0		432.0			24.0
Offences against Property	. –							
Break & Enter		32.5	24.0	150.0	200.0	-	6.0	18.0
Fraud & Misappropriation	-	70.0	24.0	150.0	200.0	-	8.0	16.0
Receiving	-	18.0	24.0	105.0	150.0	-	6.0	16.0
Other Theft		100.0	24.0	100.0	150.0	-	9.0	18.0
Property Damage	-	20.0	24.0	100.0	152.0	-	10.0	9.0
Environmental Offences	-	<i>[</i> ,0,0		60.0	9.0	-	10.0	-
Offences against Good Orde	-		-	00.0	2.0		-	
Against Government Security		-		· • _	-	-	-	-
Against Justice Procedure	, -	· -	18.0	150.0	160.0		7.0	12.0
Prostitution	· _	12.0	24.0	50.0	100.0			12.0
Offensive Behaviour		43.5	12.0	75.0	87.0	-	-	ب معيد
Unlawful Possession of Weat	- -	20.0	24.0	100.0	200.0	-		25.0
Other Offences against Good		40.0	24.0	175.0	265.0	-	-	12.0
Drugs Offences		-10.0	271.0	1/2.0			-	1200
Possession, Use of Drugs		32.5	24.0	150.0	160.0		12.0	32.0
Trafficking Drugs	•	لبنار	24.0	200.0	200.0	-	11.0	24.0
		160.0	24.0	100.0	300.0	-	71.0	15.0
Manufacturing Drugs		10010	24.0	100.0	200.0			10.0
Traffic Offences		40.0	24.0	100.0	200.0			12.0
	. •		24.0	150.0	200.0	-	6.0	14.0
Driving Offences	-	35.0	44.0		110.0		0.0	14.0
Administrative Offences		A2 A	36 0	EU U				
Administrative Offences Other Traffic Offences	-	25.0	36.0	50.0	100.0	-	. •	10.5
Administrative Offences	-	25.0 40.0 50.0	36.0 24.0 24.0	50.0 150.0 150.0	150.0 265.0	4.0	- - 6.0	12.5 25.0

Note: This Table should be read in conjunction with Explanatory Notes 3, 12, 13, and 16. * Median duration for all Orders are given in months, except for Fine Option and Community Service Orders which are given in hours.

	e-Sentence	Fine Option	Supervised	Service	Attendance Centre	After- Care	Pre- Release	Parole/
Aost Serious Offence S	upervision	Order*	Recognisance	Order*	Order	Probation	Order	Licence
· · · · · ·		1	QUEENSI	AND				
offences against the Person								
Iomicide	•		30.0	160.0				36.0
Assault		20.0	24.0	120.0	u	24.0	•	21.5
Sexual Offences	-	28.0	24.0	120.0		36.0	-	28.0
Other Offences against the perso	n - '	10.0	24.0	80.0		36.0		12.0
Robbery & Extortion			<u></u>	400.0				
Robbery	-		33.0	150.0	-	30.0	• •	36.0
Extortion	-		30.0		. -	36.0	-	12.0
Offences against Property		60.0		150.0		24.0		000
Break & Enter	-	50.0	24.0	150.0	-	24.0	•	25.0
raud & Misappropriation	-	30.0	24.0	150.0		30.0	• .	18.0
Receiving	•	23.0	21.5	100.0	-	24.0	-	8.0
Other Theft	-	20.0	18.0	120.0	•	24.0	• •	15.0
Property Damage	-	41.0	24.0	120.0	-	24.0	•	24.0
Environmental Offences		17.0	21.0		-		•	
Offences against Good Order		-	10.0	000 0				
Against Government Security	-	30.0	18.0	200.0			-	
Against Justice Procedure	. •	21.0	24.0	150.5	-	36.0	-	13.5
Prostitution	-				•		· •	
Offensive Behaviour	-	4			-		-	
Unlawful Possession of Weapon	-	13.5	18.0	120.0	-	24.0	-	
Other Offences against Good Or	der -	15.0	24.0	80.0	-	24.0	•	32.0
Drugs Offences						_		
Possession, Use of Drugs	-	45.0	18.0	120.0		24.0	-	24.0
Frafficking Drugs	-	75.0	24.0	240.0	-	24.0	-	18.0
Manufacturing Drugs	-	29.0	18.0	240.0	· -	24.0	-	21.0
Fraffic Offences								
Driving Offences	-	60.0	24.0	200.0		24.0	-	12.0
Administrative Offences	-	50.0	24.0	240.0	-	24.0	-	
Other Traffic Offences		78.5	12.0		-	24.0	-	
Other Offences	-	71.0	36.0	150.0	-	24.0	-	10.5
Unknown	-				_		-	
Total Queensland		50.0	24.0	150.0		24.0	· · · ·	24.0
			WESTERN AT	USTRALIA		2		· · · · ·
Offences against the Person			24.0	160.0				260
Homicide		•	24.0		•		-	36.0
Assault	• .	-	18.0	120.0	-		-	23.0
Sexual Offences	-	-	24.0	125.0	-	-		32.0
Other Offences against the perso	- nc	-	24.0	200.0		• •		30.0
Robbery & Extortion			.					- · -
Robbery	-	-	24.0	240.0	-	-	-	34.0
Extortion	-	-	24.0	-	-	-	-	-
Offences against Property								
Break & Enter		-	24.0	150.0	-	-	- 1	24.0
Fraud & Misappropriation	-	-	18.0	150.0		-		21.0
Receiving		•	18.0	150.0	-	~	-	24.0
Other Theft	-	-	12.0	120.0	-	•	-	21.5
Property Damage	-	е -	18.0	100.0	-	-	-	25.0
Environmental Offences	-	· -	4010		_	-	· _	
Offences against Good Order	-	-	-	-	-	-		-
Against Government Security			740	100.0				
	•	•	24.0		•	-	-	14.0
Against Justice Procedure	· -	•	12.0	125.0	•	-	-	14.0
Prostitution	-	•	-	40.0	. •		-	-
Offensive Behaviour	-	. •	12.0	100.0	-	- 1	-	-
Unlawful Possession of Weapon		-	15.0	•	-	•	1 . - 1	-
Other Offences against Good O	rder -	-	12.0	80.0		÷ .	-	-
Drags Offences								
Possession, Use of Drugs	-	-	18.0	100.0	-	-	'	0.ت2
Trafficking Drugs	-	-	24.0	120.0	, - .	•	-	31.0
Manufacturing Drugs	-	· · · · · •	12.0	100.0	· · •	-	-	19.0
Traffic Offences								
Driving Offences	· -	-	12.0	100.0	-	•		9.5
Administrative Offences	-	- <u> </u>	12.0	80.0	-	-	-	10.0
Other Traffic Offences			12.0	60.0	_	-		15.0
Other Offences	-	-	15.0	100.0	-	_		14.5
Unknown			15.0	100.0		• •	-	14
	· •		-			<u> </u>		
Total Western Australia	-		18.0	120.0	_		·	26.0
· · · · · · · · · · · · · · · · · · ·								

Note: This Table should be read in conjunction with Explanatory Notes 3, 12, 13, and 16. * Median duration for all Orders is given in months, except for Fine Option and Community Service Orders which are given in hours.

MEDIAN DURATION OF ORDER BY TYPE OF ORDER, MOST SERIOUS OFFENCE AND JURISDICTION (continued) TABLE 41 -

Most Serious Offence	Pre-Sentence Supervision	Fine Option Order*	Probation, Supervised Recognisance	Service	Attendance Centre Order	After- Care Probation	Pre- Release Order	Parole/ Licence
<u> </u>			SOUTH AUS	FRALIA				
Offences against the Person								
Homicide	-	-	36.0	-	· -	-	-	36.0
Assault	-	-	24.0	120.0		•	-	16.0
Sexual Offences		-	24.0 24.0	210.0 120.0	•	-	· •	29.0
Other Offences against the per Robbery & Extortion	rson -	•	24.0	120.0	-		-	15.0
Robbery	1.0	-	24.0	200.0	_	-		35.0
Extortion	-	-	21.0	-	- '		-	23.5
Offences against Property								
Break & Enter	6.5	-	24.0	150.0	-	•	· •	145
raud & Misappropriation	1.0		24.0	120.0	-	-	-	16.0
Receiving	-	-	24.0	150.0	•	•	.	17.0
Other Theft	12.0	-	24.0	120.0	-	-	· -	15.0
roperty Damage	-		24.0	100.0	-	• .	-	21.0
Invironmental Offences	· •	•	24.0	40.0	• •	~	•	36.0
Offences against Good Order		_	24.0	110.0	_		_	16.0
Against Government Security Against Justice Procedure	3.0	· · •	18.0	180.0	-		-	18.0
Prostitution	5.0	-	18.0		-	-	-	-01
Difensive Behaviour		-	18.0	95.0	-	-	-	-
Unlawful Possession of Weap	00 -	-	24.0	125.0	-		-	-
Other Offences against Good		-	24.0	90.0	-	-	-	16.5
Drugs Offences								
Possession, Use of Drugs	-	-	24.0	200.0		-	•	16.5
Frafficking Drugs		-	36.0	120.0	-	-	-	33.0
Manufacturing Drugs	. -	-	24.0	125.0	-		-	21.5
Fraffic Offences								
Driving Offences	-	-	24.0	140.0	-	-	. +	39.0
Administrative Offences Other Traffic Offences	24.0	-	21.0 21.0	120.0 120.0			-	13.0 72.0
Other Offences	24.0		24.0	120.0	-	-	-	27.0
Unknown	-	· -	24.0	140.0	-	-	-	41.0
Fotal South Australia	3.0		24.0	120.0		-		22.0
			TASMA	NIA				
Offences against the Person								
Homicide	-	•	18.0	· -		· · ·	-	14.0
Assault		-	12.0	126.0	-	18.0	-	9.0
Sexual Offences	-	· •	18.0	64.0	-	24.0	-	24.0
Other Offences against the pe	rson -	-	21.0	-		-	-	11.0
Robbery & Extortion								
Robbery	. •	· -	18.0	. •	-	24.0	-	18.0
Extortion	-		36.0		· · -	-	-	-
Offences against Property								
Break & Enter	-	-	18.0	140.0	-	12.0	-	14.0
Fraud & Misappropriation	-	· · ·	24.0	120.0	-	15.0	-	15.5
Receiving Other Theft	-	•	12.0 12.0	70.0 105.0		24.0	-	- 8.0
	-		12.0	105.0	-	24.0 24.0	•	8.0 18.0
		•	14.0	100.0	-	44.U	•	10.0
Property Damage						-	· · ·	•
Property Damage Environmental Offences	-	-	•		• •			
Property Damage Environmental Offences Offences against Good Order	-	•		• • •	· •	190	_	-
Property Damage Environmental Offences Offences against Good Order Against Government Security	- r r -	•	- 37.5 12.0	157.5	-	12.0	-	6.0
Property Damage Environmental Offences Offences against Good Order Against Government Security Against Justice Procedure	r r - -	• • •	- 37.5 12.0	157.5	-	12.0	-	6.0
Property Damage Environmental Offences Offences against Good Order Against Government Security Against Justice Procedure Prostitution	- 7 - - -	•		- 157-5 70.0	-	12.0	-	6.0
Property Damage Environmental Offences Offences against Good Order Against Government Security Against Justice Procedure Prostitution Offensive Behaviour	, _ _	-	12.0	-	-	12.0 - - -	-	6.0
Property Damage Environmental Offences Offences against Good Order Against Government Security Against Justice Procedure Prostitution Offensive Behaviour Unlawful Possession of Weap	- - - -	• • • • • •	12.0 12.0	-	-	12.0 - - 48.0		6.0 - - -
Property Damage Environmental Offences Offences against Good Order Against Government Security Against Justice Procedure Prostitution Offensive Behaviour Unlawful Possession of Weap Other Offences against Good	- - - -	-	12.0 12.0 12.0	- 70.0 -	-	-		6.0 - - -
Property Damage Environmental Offences Offences against Good Order Against Government Security Against Justice Procedure Prostitution Offensive Behaviour Unlawful Possession of Wear Other Offences against Good Drugs Offences	- - - -		12.0 12.0 12.0	- 70.0 -	-	-	-	6.0 - - -
Property Damage Environmental Offences Offences against Good Order Against Government Security Against Justice Procedure Prostitution Offensive Behaviour Unlawful Possession of Weap Other Offences against Good Drugs Offences Possession, Use of Drugs Trafficking Drugs	- - - -		12.0 12.0 12.0 12.0	70.0 140.0	-	-		- - - -
Property Damage Environmental Offences Offences against Good Order Against Government Security Against Justice Procedure Prostitution Offensive Behaviour Unlawful Possession of Weap Other Offences against Good Drugs Offences Possession, Use of Drugs Trafficking Drugs	- - - -		12.0 12.0 12.0 12.0 12.0	70.0 140.0 99.0	-	- - 48.0	-	-
Property Damage Environmental Offences Offences against Good Order Against Government Security Against Justice Procedure Prostitution Offensive Behaviour Unlawful Possession of Weap Other Offences against Good Drugs Offences Possession, Use of Drugs Trafficking Drugs Manufacturing Drugs Traffic Offences	- - - -	-	12.0 12.0 12.0 12.0 12.0 18.0 12.0	70.0 140.0 99.0 70.0 63.0		- 48.0 18.0	-	-
Property Damage Environmental Offences Offences against Good Order Against Government Security Against Justice Procedure Prostitution Offensive Behaviour Unlawful Possession of Weap Other Offences against Good Drugs Offences Possession, Use of Drugs Trafficking Drugs Manufacturing Drugs Traffic Offences Driving Offences	- - - -	-	12.0 12.0 12.0 12.0 12.0 18.0 12.0 12.0	70.0 140.0 99.0 70.0 63.0 105.0		48.0 18.0 18.0		
Property Damage Environmental Offences Offences against Good Order Against Government Security Against Justice Procedure Prostitution Offensive Behaviour Unlawful Possession of Weap Other Offences against Good Drugs Offences Possession, Use of Drugs Trafficking Drugs Manufacturing Drugs Traffic Offences Driving Offences Administrative Offences	- - - -	-	12.0 12.0 12.0 12.0 12.0 18.0 12.0 12.0 12.0	70.0 140.0 99.0 70.0 63.0 105.0 105.0		- 48.0 18.0	-	- - 30.0
Property Damage Environmental Offences Offences against Good Order Against Government Security Against Justice Procedure Prostitution Offensive Behaviour Unlawful Possession of Weap Other Offences against Good Drugs Offences Possession, Use of Drugs Traffic Affences Driving Offences Driving Offences Administrative Offences Other Traffic Offences	- - - -		12.0 12.0 12.0 12.0 18.0 12.0 12.0 12.0 12.0 18.0	70.0 140.0 99.0 70.0 63.0 105.0 105.0 147.0		48.0 18.0 18.0	-	6.0 - - 30.0 8.0
Property Damage Environmental Offences Offences against Good Order Against Government Security Against Justice Procedure Prostitution Offensive Behaviour Unlawful Possession of Wear Other Offences against Good Drugs Offences Possession, Use of Drugs Trafficking Drugs Manufacturing Drugs Traffic Offences Driving Offences Administrative Offences Other Traffic Offences Other Offences	- - - -		12.0 12.0 12.0 12.0 12.0 18.0 12.0 12.0 12.0	70.0 140.0 99.0 70.0 63.0 105.0 105.0		48.0 18.0 18.0		- - 30.0
Property Damage Environmental Offences Offences against Good Order Against Government Security Against Justice Procedure Prostitution Offensive Behaviour Unlawful Possession of Weap Other Offences against Good Drugs Offences Possession, Use of Drugs Trafficking Drugs Manufacturing Drugs Traffic Offences Driving Offences Administrative Offences Other Traffic Offences	- - - -		12.0 12.0 12.0 12.0 18.0 12.0 12.0 12.0 12.0 18.0	70.0 140.0 99.0 70.0 63.0 105.0 105.0 147.0	-	48.0 18.0 18.0		- - 30.0

Note: This Table should be read in conjunction with Explanatory Notes 3, 12, 13, and 16. * Median duration for all Orders is given in months, except for Fine Option and Community Service Orders which are given in hours.

TABLE 41 MEDIAN DURATION OF ORDER BY TYPE OF ORDER, MOST SERIOUS OFFENCE AND JURISDICTION (continued)

Most Serious Offence	Pre-Sentence Supervision	Fine Option Order*	Probation, Supervised Recognisance	Service	Attendance Centre Order	After- Care Probation	Pre- Release Order	Parole/ Licence
	<u></u>	N	ORTHERN TE	RRITORY	······			
Offences against the Person		••						
Homicide	-	-	42.0	-	-	36.0		43.0
Assault	-	61.0	18.0	80.0	•	12.0	-	14.0
Serval Offences	-	- .	24.0	-	-	24.0	-	27.0
Other Offences against the pers	ion -	-	24.0	-	-	· · •	-	-
Robbery & Extortion			24.0					20.0
Robbery	-	•	24.0	-	-	~		30.0
Extortion Diffences against Property	-	-		-			-	-
Break & Enter	-	48.0	18.0	120.0	-	24.0		14.0
Fraud & Misappropriation	_	24.0	24.0	132.0	-	24.0	-	
Receiving	-	40.0	18.0	64.0	· · ·	18.0	-	16.0
Other Theft	-	40.0	12.0	64.0	-	12.0		12.0
Property Damage	-	48.0	12.0	48.0		18.0	-	12.5
Environmental Offences	-	•	-	-	-	-	• -	-
Offences against Good Order								
Against Government Security	-	-	• -	-	_ ·	-	• •	- '
Against Justice Procedure	-	56.0	18.0	24.0	•	-	•	48.0
Prostitution	-	-	-		-	- ,	- ·	-
Offensive Behaviour	-	24.0	18.0	16.0	- 1	-	-	-
Unlawful Possession of Weapon		56.0	12.0	8.0	-	18.0	-	-
Other Offences against Good C	Order -	32.0	12,0	48.0	-	18.0	• •	7.0
Drugs Offences								
Possession, Use of Drugs		32.0	18.0	48.0	-	24.0	-	35.0
Trafficking Drugs	-	-	12.0	-	-	12,0	•	20.0
Manufacturing Drugs	-		24.0	-		-	•	24.0
Traffic Offences		40.0	24.0	40.0		15.0		12.0
Driving Offences	-	48.0 40.0	24.0 24.0	48.0 40.0	-	12.0 24.0	•	12.0
Administrative Offences	-	40.0	12.0	40.0 72.0	-	18.0	-	12.0
Other Traffic Offences Other Offences		254.0	7.5	40.0	• • ·	12.0	-	12.0
Unknown	-	2A/1.U "	· · ·		-	-		
Total Northern Territory		48.0	18.0	64.0		24.0	·····	24.0
			RALIAN CAPIT					
Offences against the Person		AUSII	MUMIX CAPIT	AL LERRI	IUNI			
Homicide		• -		-	-		•	24.0
Assault	4.0	-	24.0	208.0	-	-	-	12.5
Sexual Offences	-	-	24.0	208.0	-	•	-	42.0
Other Offences against the per	son -	-	30.0	74.0	-		-	11.0
Robbery & Extortion					4			
Robbery	-	-	36.0	156,0	-	36.0		29.0
Extortion	-	-	-		-	· · ·	-	•
Offences against Property	-							
Break & Enter	2.0	-	24.0	208.0	· -	. •	. •	36.0
Fraud & Misappropriation	2.0	.	24.0	208.0		· -	•	22.0
Receiving	-	-	21.0	208.0	-	. •	•	24.0
Other Theft	3.5	-	24.0	208.0	• -	• . 	•	32.0
Property Damage	5.0	-	24.0	156.0		18.0	•	· -
Environmental Offences	-	-	-	•	-	-		-
Offences against Good Order								
Against Government Security	-	-	•	-	· · · ·	-	•	
Against Justice Procedure	. 🔟	-	12.0	104.0	-	· •		83.0
Prostitution	-	• -	-	-	-	. •	•	-
Offensive Behaviour	-	. •	· –	-	· · ·	•	• '	-
Unlawful Possession of Weapo		-		-			• .	
Other Offences against Good	Order -	-	15.0	120.0	-		-	-
Drogs Offences			.					
Possession, Use of Drugs	•		24.0	208.0	~	-	•	36.0
Trafficking Drugs	-	-	36.0	184.0	. - .	36.0	•.	11.0
Manufacturing Drugs		· · ·	36.0	. - 1	•	-	-	42.0
Traffic Offences								
Driving Offences	2.0	•	24.0	208.0	-	24.0	-	
Administrative Offences	1.0	-	24.0	208.0	-	24.0	-	38.5
Other Traffic Offences	-	. •	36.0	• •	•	-	· · ·	-
Other Offences	-	-	24.0	160.0	. -		-	-
			24.0 36.0	160.0 208.0	•	•	-	•

Note: This Table should be read in conjunction with Explanatory Notes 3, 12, 13, and 16. * Median duration for all Orders is given in months, except for Fine Option and Community Service Orders which are given in hours.

AP	PENDI	<u> </u>					50/51
		LECTION FORM		ASED CO	DRRECTIONS - JUNE	1987	Sequence Number
PA	RT 1 - 0	SENERAL INFOR	MATION	·			
A		rritory of Supervision in which the person i 1 - NSW 2 - VIC 3		5-SA 6-	TAS 7-NT 8-ACT		
в	•	rritory of Sentence i in which the initial so 1 - NSW 2 - VIC 3			d for this episode - TAS 7 - NT 8 - ACT		2
С	A numbe	Personal Identifier r (up to 8 digits), uniq byed for normal admir			state.		5 6 7 8 9 10
D	Sex Code:	1 - Maie 2 - Female					11
E	Date of E The day, Note:	Birth month and year of bi If the day or month If the exact year is u	of birth is unknow				12 13 14 15 16 17
F	Aborigina The racia Code:	ality al origin group to whic 1 - Aboriginal or Tor 2 - Non-Aboriginal o	res Strait Islander		/herself to belong 9 - Unknown/Not Stated		18
G	The pers Code:	ountry of Birth son's state or country 01 - NSW 02 - VIC 03 - QLD 04 - WA 05 - SA 06 - TAS 07 - NT 08 - ACT 09 - Australia unspecified t 1 of Coding Manual	11 - New Zeala 12 - Papua Nev 13 - Other Ocer 21 - Vietnam 22 - Other Indo 31 - Other Asia	v Guinea ania) China	 41 - UK and Ireland 42 - Greece 43 - Italy 44 - Yugoslavia 45 - Other West Europe 46 - East Europe 51 - USA 52 - Canada 53 - Other Americas neir codes 	61 - Africa (incl. Libya, Egypt) 62 - Lebanon 63 - Turkey 64 - Other Middle East 99 - Unknown/Not State	ed
H	If last kn See Par Code: Current		for LGA code list. 904 - WA 905 - SA 905 - TAS	Otherwise	he LGA code should be used code to staté level only as f 907 - NT 908 - ACT 909 - Overseas		ated 21 22 23
J		2 - Married (includin Employment Status 1 - Employed (wag	•	4 - Divo		9 - Unknown/Not State	
:		earner or self-en 2 - Unemployed - s	nployed)	4 - Stud 5 - Pens	dent	9 - Unknown/Not State	rd 25
K	Highest Code:	Level of Education A 1 - Tertiary (degree 2 - Technical & Tra- (e.g apprentices 3 - Post secondary	o, diploma) de ship)	(certi 5 - Part	npleted secondary ificate level) secondary nary only	7 - No formal schooling 9 - Unknown/Not State	
Ļ		1 - Supervised orde	previously been u	inder any fo 3 - Both 4 - Neit		9 - Unknown/Not State	ed 27

	IT II - ORDERS CU	<u>م - خان نے بی مار م</u> غند <mark>م</mark> ر						·
T C	The required reporting fro Code Frequencies:	equency and duratio 1 - More than once 2 - Weekly 3 - Fortnightly	weekly 4 - Mont 5 - Less	rently apply hly than once a rvision susp	7 - 1 month 9 -	rson. coded as fo Awaiting allocati Unknown		
°C	Code Durations:	particular type of o	nber of hours or mo irder. Leave blanks on is indefinite (e.g. on is unknown.	it no order	of that type is	being served.	ch	
1	Orders Not Including	Imprisonment:	Reporting frequency	Tot	al duration of type of order		Most Serious Off this type of ord part 3 of Coding	er (See
	Probation/Supervised	recognisance	26	MONTHS:	5a 30			5
	Attendance centre		(not applicable)	MONTHS:	34 35		36 37 38]
	Community service/W	ork order	39	HOURS:	40 41 42		43 44 45	
	Fine option order		46	HOURS:	47 -18 -19		50 51 52	
	Pre-sentence supervisi	ion orders (e.g. bail)	53	MONTHS:	54 55		56 57 58]
	Other orders not includ (Specify		59	HOURS:	60 61 62			
12	Post-Prison Orders							
	Parole/License		68	MONTHS:	<u>69 70</u>]
	Partially suspended se After care probation	entence/	74	MONTHS:			77 78 75	,
	Pre-release order		80	MONTHS:	81_82		83 84 85	5
	Other post-prison orde (Specify		86	HOURS;	87 88 89		<u>92 93 9</u>	4
PA	RT III - SUPPLEME	NTARY DETAIL	S OF ORDERS	CURREN	TLY APPL	YING		
	Date of Commencemen The day, month and yee For persons under multi	ar of commencemen					95 96 97 98 d d m m	
	Known Federal Offence Is any offence known to Code: 1 - Yes 2 - N				-	1. S. S.		
	appropriat ii Appeal cou	pisode comprises or e to the Most Seriou	rders/sentences of v s Offence, not neces ed only where such s Offence.	sarily the h	ighest level c	f court.		
	Code: 1 - Supreme (2 - District/Co		3 - Magistrate 4 - Children's			5 - Other (eg adı Federal Cou 9 - Unknown/No	ministrative decision t of Australia) t Stated	
2	Special Conditions (Ott Enter 1 in the appropria	ter than the normal of the boxes if any of the	conditions applying e listed conditions a	to these or re known to	ders.) apply. Leav	e other boxes bla	nk.	
	Freedom of movement, Geographical restriction		Associate(s)		24	Restitution/Fine (incl. Communit		105
	Alcohol/drug/psych tre	atment	Driving	Ľ	27	Curfew		
	Remain in employment	109	Other (Speci	y) 	- 	
R	Expected Date of Comp To be calculated in resp Code: 888888 for inde	pect of the aggregate				- <u> </u>		115 116

- -

2

.

APPENDIX 2 - POPULATION AT 30.6.87 BY JURISDICTION, SEX AND AGE

AGE	NSW	VIC	QLD	WA	SA	TAS	NT	АСГ	AUSTRALL
				MAI	ES				1
Under 15	641,233	475,281	324,637	181,307	152,393	54,265	23,489	33,599	1,886,204
15	49,949	37,789	25,533	13,643	11,916	4,070	1,477	2,532	146,909
6	49,624	38,937	25,683	14,254	12,469	4,184	1,460	2,607	149,218
7	45,993	37,553	23,909	12,932	11,901	3,953	1,407	2,443	140,091
8	44,967	37,787	23,148	12,947	11,754	3,986	1,349	2,525	138,463
9	43,304	36,254	22,631	12,508	11,605	3,609	1,396	2,654	133,961
0	43,176	35,063	22,239	12,199	11,256	3,381	1,445	2,552	131,311
1	43,753	34,240	21,767	12,469	11,577	3,239	1,707	2,479	131,231
2	44,417	35,001	22,112	12,464	11,596	3,469	1,714	2,564	133,337
3	46,783	35,187	22,839	13,144	12,015	3,634	1,770	2,379	137,751
Ă	47,408	35,892	23,303	13,438	12,124	3,650	1,795	2,522	140,132
5 - 29	237,402	178,035	113,741	66,767	59,782	18,869	9,031	12,134	695,761
0 - 34	222,211	166,667	104,256	63,284	55,088	17,429	7,992	11,369	648,296
5 - 39		161,084		61,830		14 750		12,007	
	217,848		103,421	01,030	53,296	16,759	7,888	12,055	634,181
0 - 49	351,720	258,452	165,978	94,971	83,463	26,693	10,656	17,683	1,009,616
50 - 59	272,334	202,000	120,246	67,096	66,986	20,484	5,322	10,169	764;637
69	229,076	163,479	103,280	51,010	59,952	17,704	2,607	6,357	633,465
0 & over	161,719	119,983	76,400	38,124	43,975	13,517	1,100	3,209	458,027
otal Males	2,792,917	2,088,684	1,345,123	754,387	693,148	222,895	83,605	131,832	8,112,591
				FEM	ALES				
Under 15	611,737	452,930	306,621	171,632	144,515	52,131	21,898	32,512	1,793,976
15	47,749	36,282	24,228	13,117	11,300	4,011	1,419	2,474	140,580
16	47,367	38,202	24,501	13,284	11,707	4,136	1,454	2,496	143,147
7	43,760	35,589	22,987	12,477	11,351	3,765	1,374	2,416	133,719
18	42,731	36,165	22,323	12,438	11,207	3,847	1,256	2,513	132,480
9	41,534	34,464	21,614	11,939	11,125	3,505	1,272	2,471	127,924
20	41,609	33,922	20,899	11,860	10,623	3,393	1,333	2,445	126,084
21	41,744	33,679	20,841	11,986	11,092	3,377	1,591	2,527	126,837
22	42,762	34,334	21,314	12,138	11,164	3,390	1,513	2,437	129,052
23	44,869	34,458		12,130	11,332	3,618	1,649	2,400	132,724
			21,923	10,970				2,400	
24	45,894	35,321	22,235	12,928	11,502	3,604	1,779	2,355	135,618
25 - 29	232,657	176,252	110,059	64,524	57,973	18,693	8,556	11,865	680,579
30 - 34	220,672	167,831	102,858	62,557	54,827	17,566	7,591	11,696	645,598
35 - 39	212,520	161,726	101,052	59,388	53,017	16,564	6,796	12,337	623,400
40 - 49	333,193	248,154	156,463	87,457	81,411	25,642	8,119	16, 9 90	957,429
50 - 59	262,305	194,627	115,143	63,007	65,316	20,086	3,833	9,348	733,665
60 - 69	249,954	179,388	107,830	53,433	65,241	19,256	2,189	6,931	684,222
70 & over	249,295	185,681	107,299	55,032	65,962	19,656	1,175	5,111	689,211
Total Females	2,812,352	2,119,005	1,330,190	741,672	700,665	226,240	74,797	131,324	8,136,24
				PER	SONS				
Under 15	1,252,970	928,211	631,258	352,939	296,908	106,396	45,387	66,111	3,680,180
15	97,698	74,071	49,761	26,760	23,216	8,081	2,896	5,006	
16	96,991	77,139	50,184	27,538	24,176	8,320	2,914	5,103	
17	89,753		46,896	25,409	23,252	7,718	2,781	4,859	
		73,142			ع تشهر تب ۲۵ (۱۷				
18	87,698	73,952	45,471	25,385	22,961	7,833	2,605	5,038	
19	84,838	70,718	44,245	24,447	22,730	7,114	2,668	5,125	261,88
20	84,785	68,985	43,138	24,059	21,879	6,774	2,778	4,997	
21	85,497	67,919	42,608	24,455	22,669	6,616	3,298	5,006	
22	87,179	69,335	43,426	24,602	22,760	6,859	3,227	5,001	
23	91,652	69,645	44,762	25,619	23,347	7,252	3,419	4,779	270,47
24	93,302	71,213	45,538	26,366	23,626	7,254	3,574	4,877	275,75
25 - 29	470,059	354,287	223,800	131,291	117,755	37,562	17,587	23,999	
30 - 34	442,883	334,498	207,114	125,841	109,915	34,995	15,583	23,065	
35 - 39	430,368	322,810	204,473	121,218	106,313	33,323	14,684	24,392	
	684,913	506,606	322,441	182,428	164,874	52,335	18,775	34,673	
40 - 49		396,627	235,389	130,103	132,302	40,570	9,155	19,517	
			7-13-307	130,103	1.14.104		والتلود	12,021	1,770,000
50 - 59	534,639					26 060	1 704	12 300	1 217 40
40 - 49 50 - 59 60 - 69 70 & over	479,030	342,867 305,664	211,110 183,699	104,443 93,156	125,193 109,937	36,960 33,173	4,796 2,275	13,288 8,320	

Source: 'Estimated Resident Population by Sex and Age: States and Territories of Australia, June 1987' Australian Bureau of Statistics (Cat. No. 3201.0).