
A Century



3-22 Mg/



Youth

Annual Report 1989

Statistical Supplement

U.S. Department of Justice National Institute of Justice

This document has been reproduced exactly as received from the person or organization originating it. Points of view or opinions stated in this document are those of the authors and do not necessarily represent the official position or policies of the National Institute of Justice.

Permission to reproduce this copyrighted material has been granted by
Missouri Division of Youth Services

to the National Criminal Justice Reference Service (NCJRS).

Further reproduction outside of the NCJRS system requires permission of the copyright owner.



JOHN ASHCROFT

MISSOURI
DEPARTMENT OF SOCIAL SERVICES
DIVISION OF YOUTH SERVICES
P.O. BOX 447
JEFFERSON CITY
65102-0447

(314) 751-3324

Mr. Gary J. Stangler Director Department of Social Services Broadway State Office Building Jefferson City, Missouri 65102

Dear Mr. Stangler:

The Division of Youth Services is pleased to submit to you a copy of our annual report-statistical supplement. Statistical information found in this report reviews fiscal year 1989, July 1, 1988 through June 30, 1989. This report provides pertinent statistics regarding all characteristics of the youth we serve.

During FY-89, the division experienced a 30 percent increase in commitments, receiving 917 youth as compared to 704 the previous year. In an effort to adequately deal with the population crisis, the division has requested additional residential beds and, equally important, the expansion of community-based programming which will allow youth to receive intensive treatment services in or close to their home community.

We extend our appreciation to the Governor, the Missouri Legislature, the Department of Social Services, our Advisory Board, and the many volunteers and friends of the division. Through their support, the division has worked toward enhancing and extending the division's treatment services while also making physical improvements to the division's facilities throughout the state. We look forward to working toward continued improvements in the Missouri juvenile justice system.

Very truly yours

Mark D. Steward

Director

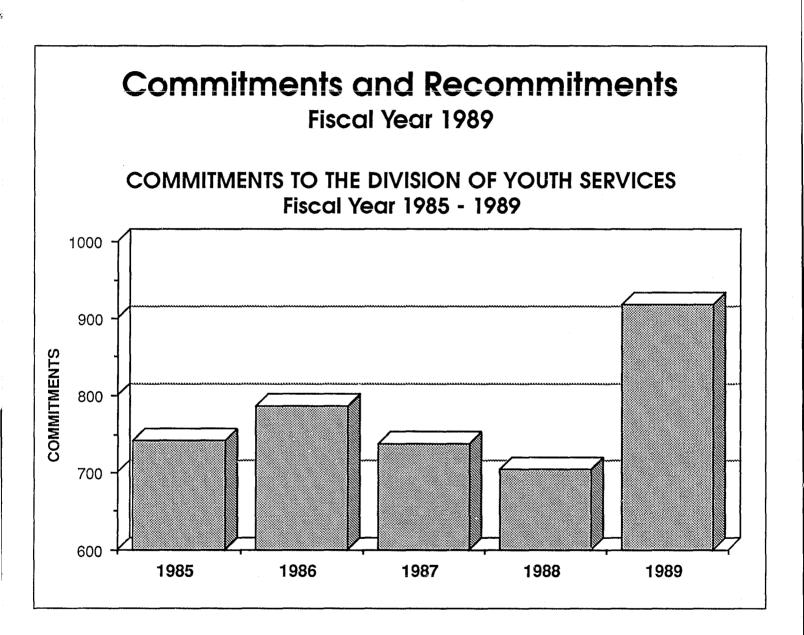
** AN EQUAL OPPORTUNITY/AFFIRMATIVE ACTION EMPLOYE'R **
Services provided on a nondiscriminatory basis

CONTENTS

| Five Year Commitment Rate | 1 |
|---|----|
| Commitments and Recommitments | 2 |
| Commitments by Regions | 4 |
| Division of Youth Services Regional Map | 5 |
| Commitments by Judicial Circuits | 6 |
| Previous Rate of Commitment by Population | 7 |
| Current Rate of Commitment by Population | 9 |
| Percent Increase in Total Commitments | |
| Commitments by Race | |
| Commitments by Age | 13 |
| Commitments by School Grade | 14 |
| Commitments by Type of Offense | 15 |
| Aftercare | |
| Discharges | 18 |
| Appendix A – Commitments by County | 19 |
| Appendix B – Reasons for Commitment | |
| Appendix C – Average Length of Stay | 21 |
| Division of Youth Services Offices and Facilities Map | |

Copies of this report are available for \$2.00 each. Make checks payable to the Division of Youth Services. Mail to the Division of Youth Services, P.O. Box 447, Jefferson City, MO 65102.

FIVE YEAR COMMITMENT RATE

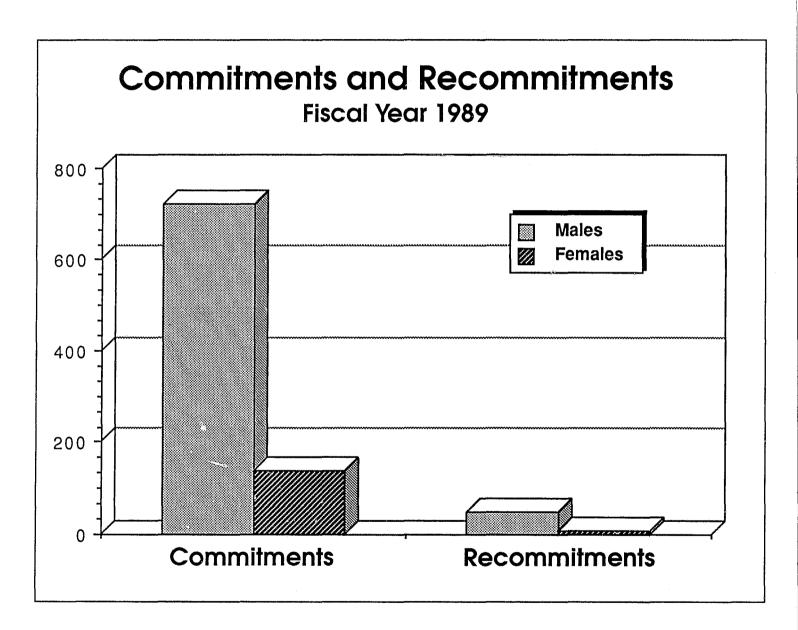


The chart indicates the number of commitments to the Division of Youth Services for each of the last five years. During the fiscal year 1989 (July 1, 1988-June 30, 1989) commitments increased 30% from the previous fiscal year.

In fiscal year 1989 the division received 917 total commitments as compared to 704 total commitments in fiscal year 1988.

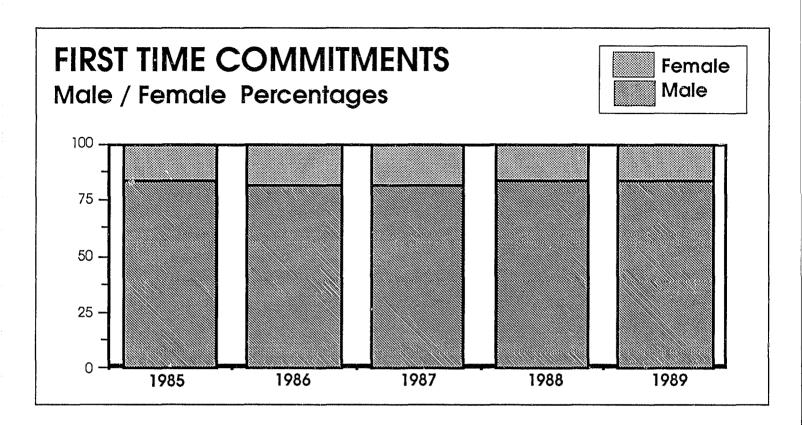
COMMITMENTS AND RECOMMITMENTS

Fiscal Year 1988 - 1989

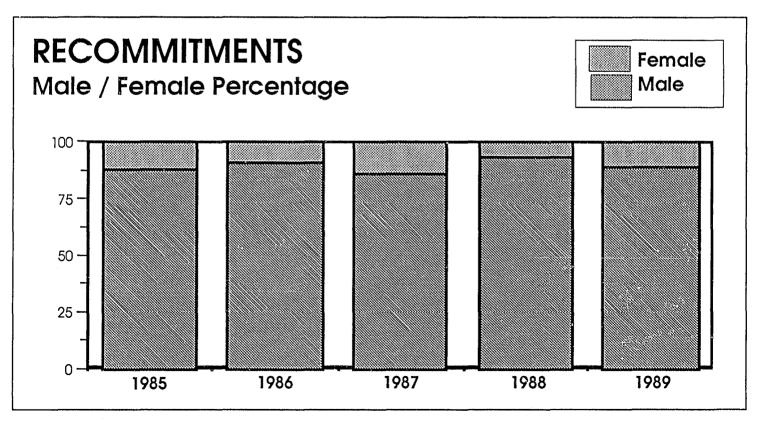


A total of 917 Missouri youth (771 males and 146 females) were committed to the Division of Youth Services during the fiscal year 1989. Of the 917, 94% were first time commitments and 6% were returned to the system after a previous discharge.

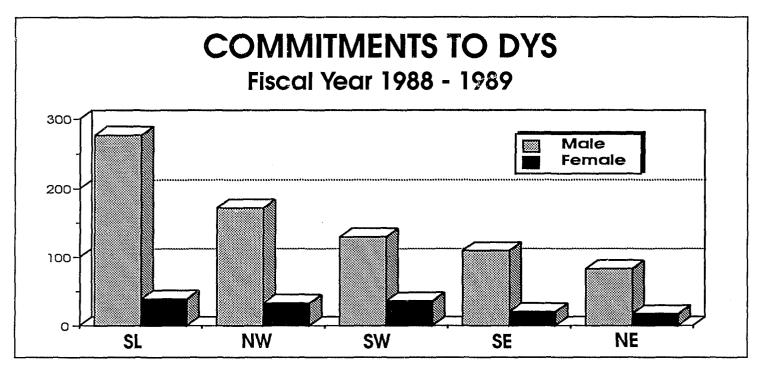
When the male and female commitment populations are analyzed separately, slightly more than 6% of the males but only 4% of the females were recommitments.



Over the last five years, the male/female ratio of first time commitments has been relatively stable. However, the rate of recommitment varies considerably from year to year.



COMMITMENTS BY REGION

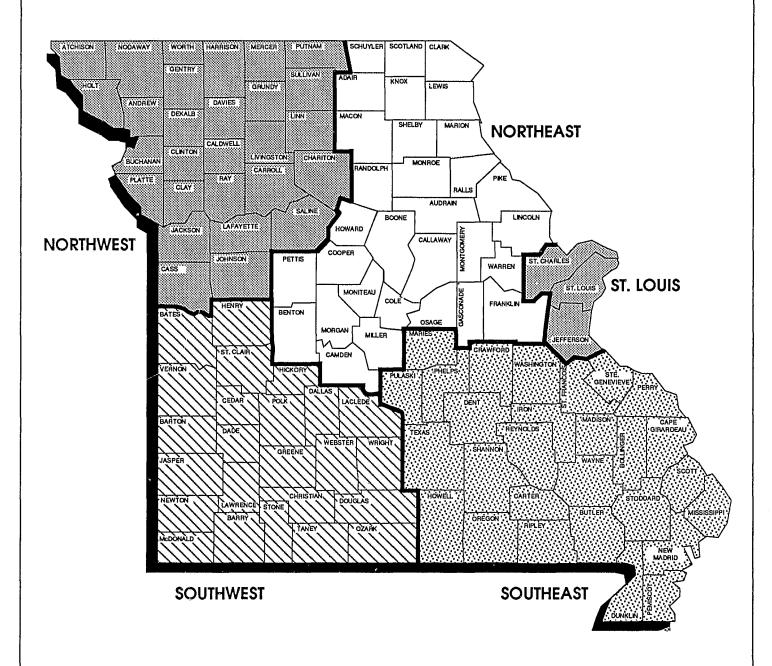


| Region | Percent of Total Commitments | Percent of Male Commitments | Percent of Female Commitments |
|------------------|------------------------------------|-----------------------------------|-------------------------------------|
| St. Louis Region | 34.3 | 3 5.8 | 26.7 |
| Northwest Region | 22.4 | 22.3 | 22.6 |
| Southwest Region | 18.1 | 16.8 | 24.7 |
| Southeast Region | 14.3 | 14.3 | 14,4 |
| Northeast Region | 10.9 | 10.8 | 11.6 |

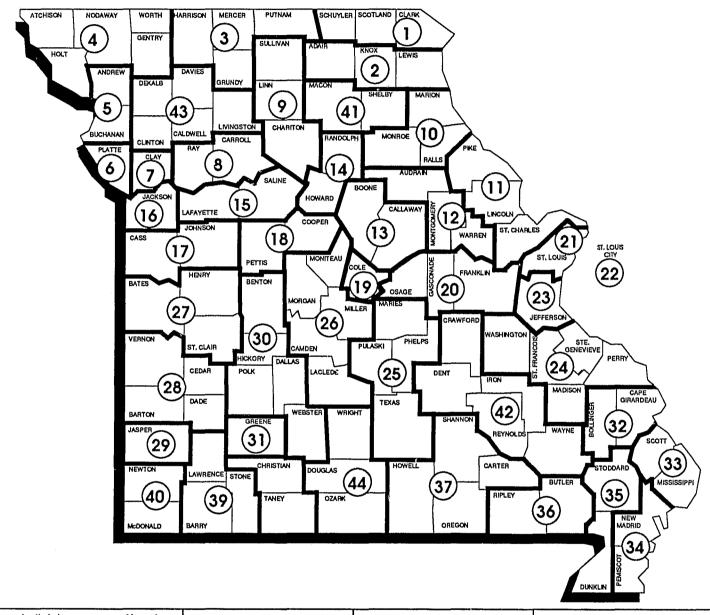
More than one-third of the total commitments for this fiscal year came from the St. Louis Region. Males and females were committed with approximately the same relative frequency in the Northwest, Southeast and Northeast Regions, but significant differences exist in the St. Louis and Southwest Regions.

The St. Louis Region committed a relatively higher percentage of males and the Southwest Region committed a relatively higher percentage of females.

Division of Youth Services Regions



Commitments by Judicial Circuit Fiscal Year 1989




| Judicial Circuit | No. of Commits | Circuit #11 | 47 | Circuit #23 | 25 | Circuit #35 | 21 |
|---------------------|-------------------|-------------|-----|-------------|----|-------------|-----|
| | | Circuit #12 | 5 | Circuit #24 | 22 | Circuit #36 | 10 |
| Circuit #1 | 3 | Circuit #13 | 28 | Circuit #25 | 9 | Circuit #37 | 2 |
| Circuit #2 | 3 | Circuit #14 | 7 | Circuit #26 | 10 | Circuit #38 | 7 |
| Circuit #3 | 0 | Circuit #15 | 13 | Circuit #27 | 6 | Circuit #39 | 17 |
| Circuit #4 | 0 | Circuit #16 | 129 | Circuit #28 | 0 | Circuit #40 | 9 |
| Circuit #5 | 9 | Circuit #17 | 6 | Circuit #29 | 38 | Circuit #41 | 9 |
| Circuit #6 | 1 | Circuit #18 | 11 | Circuit #30 | 4 | Circuit #42 | 8 |
| Circuit #7 | 24 | Circuit #19 | 4 | Circuit #31 | 73 | Circuit #43 | 6 |
| Circuit #8 | 17 | Circuit #20 | 10 | Circuit #32 | 16 | Circuit #44 | 8 |
| Circuit #9 | 0 | Circuit #21 | 108 | Circuit #33 | 27 | | |
| Circuit #10 | 0 | Circuit #22 | 149 | Circuit #34 | 16 | Total Stats | 917 |

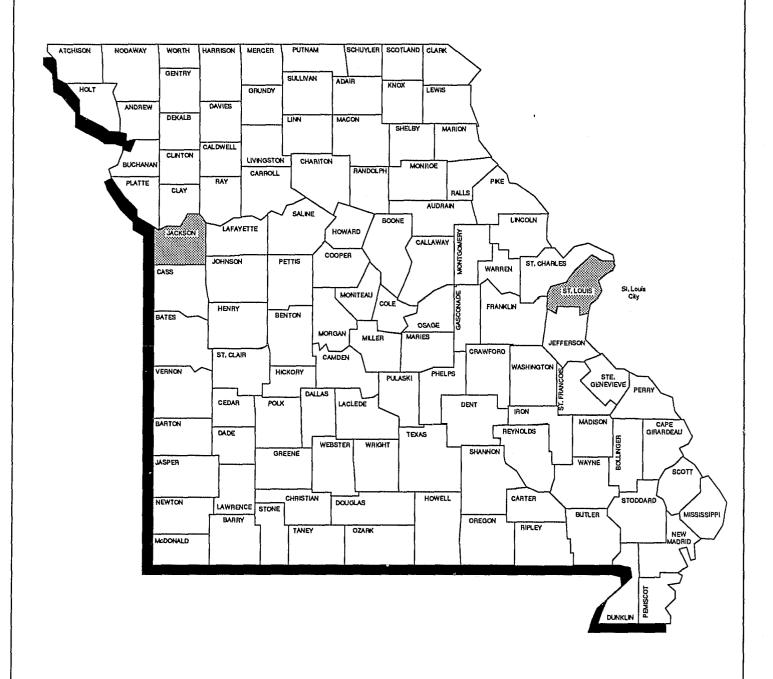
PREVIOUS RATE OF COMMITMENT BY POPULATION AREA

In prior years, the rate of commitment has been presented in a metropolitan area versus rural area form. Those areas designated as metropolitan were limited to Jackson County, St. Louis County and St. Louis City.

Using this premise, the commitment population for fiscal year 1989 (58% rural and 42% metro) is consistent with previous years' rates of approximately 60% rural and 40% metropolitan.



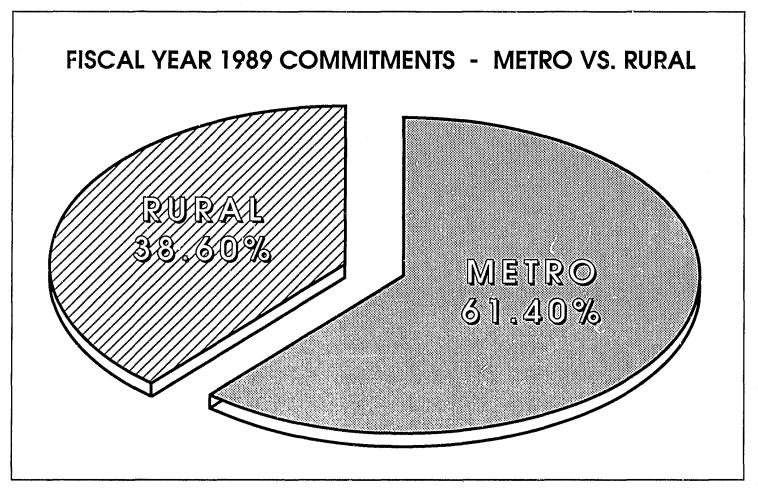
Metropolitan Areas Previous Definition



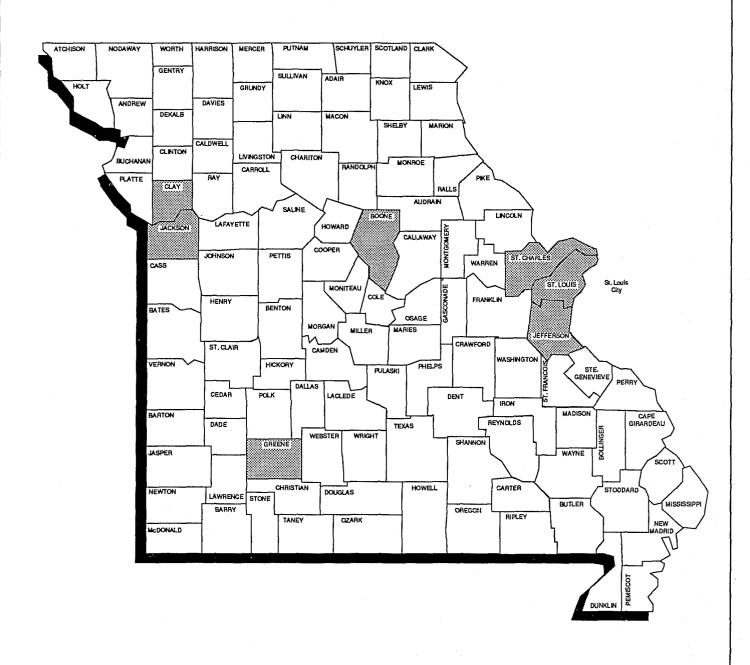
CURRENT RATE OF COMMITMENT BY POPULATION AREA

However, if we modify our definition of metropolitan area to include all counties with a population greater than 100,000, this group expands to include the counties of Boone, Clay, Greene, Jackson, Jefferson, St. Charles, St. Louis and St. Louis City.

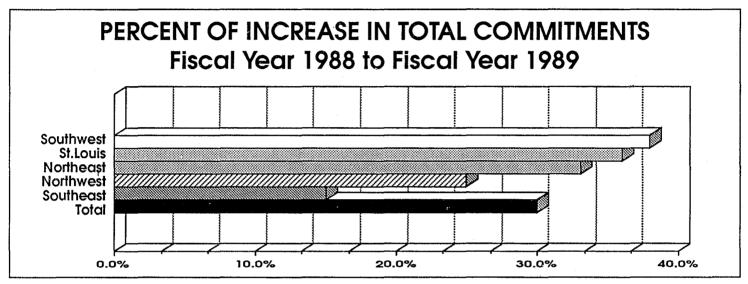
Using this definition, a major shift is obvious. Again we have an approximate 60%/40% split, but now 60% of the commitments are from these seven counties, and only 40% from the remaining 108 "rural" counties.



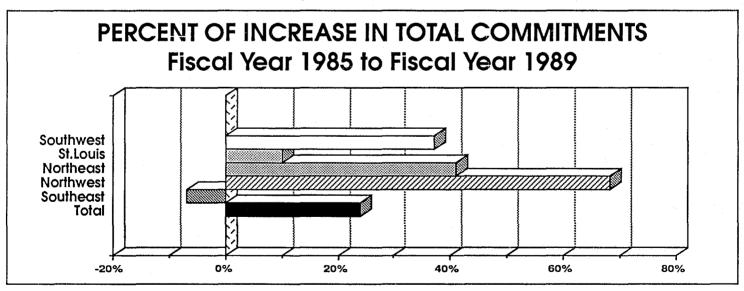
METROPOLITAN AREAS REVISED DEFINITION



PERCENT INCREASE IN TOTAL COMMITMENTS




The number of youth committed to DYS increased a dramatic 30% in fiscal year 1989 after steadily declining the three previous fiscal years. This increase in the commitment rate affected all regions but was least pronounced in the Southeast.

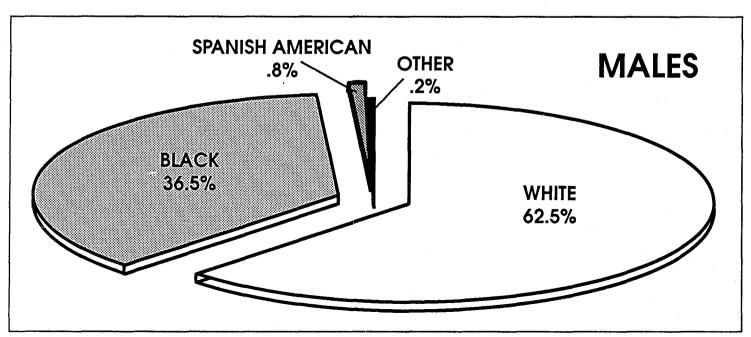


When examined over the last five years, the percentage of increase in total commitments is 24%, very close to the 30% rate for 1989. However, the variance between regions is much greater for the five year period. The Northwest Region had 68% **more** commitments in 1989 than in 1985, and the Southeast Region had 7% **fewer** commitments in 1989 than in 1985.

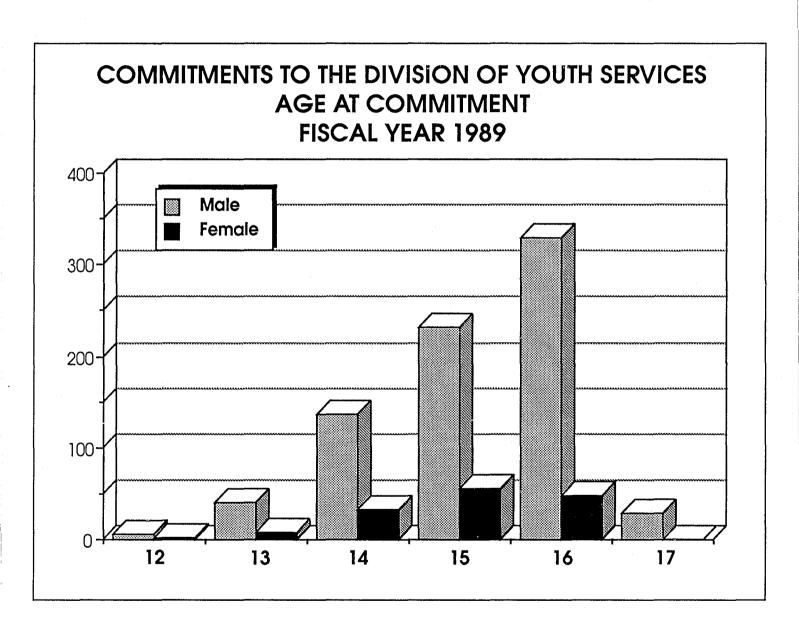
COMMITMENTS BY RACE



The percentage of commitments to the Division of Youth Services by race did not vary significantly between males and females during fiscal year 1989. Approximately 6% more black males were committed than were black females, and the commitments of Spanish Americans and other were less than 1% each.

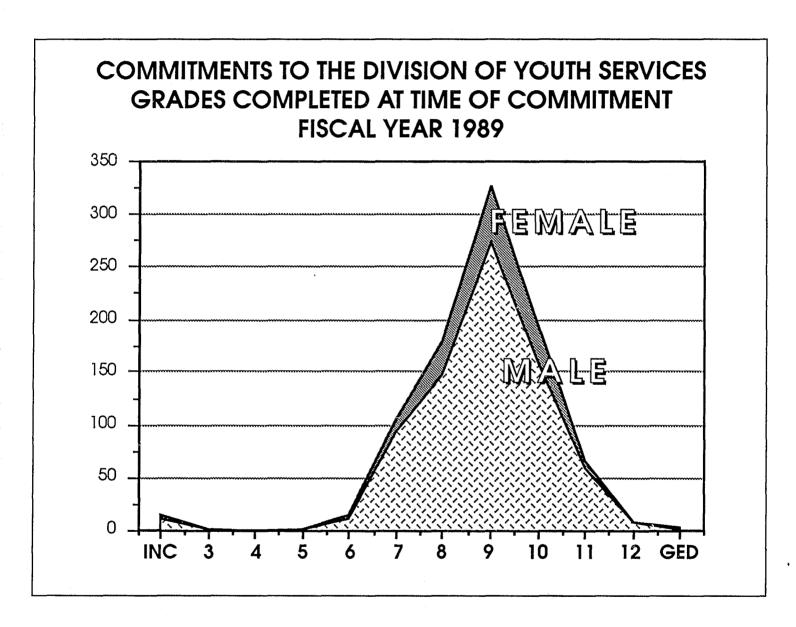


COMMITMENTS BY AGE



During this fiscal year, 55 youth (six percent of the total) under the age of 14 at the time of commitment were remanded to the Division of Youth Services as compared to only 29 (four percent of the total) the year before. Commitments peaked at the age of 15 for females and 16 for males this year. Although commitments always drop sharply during the 17th year (at age 18 youth become legal adults and must be discharged by DYS), no females over the age of 16 were committed during fiscal year 1989.

COMMITMENTS BY SCHOOL GRADE



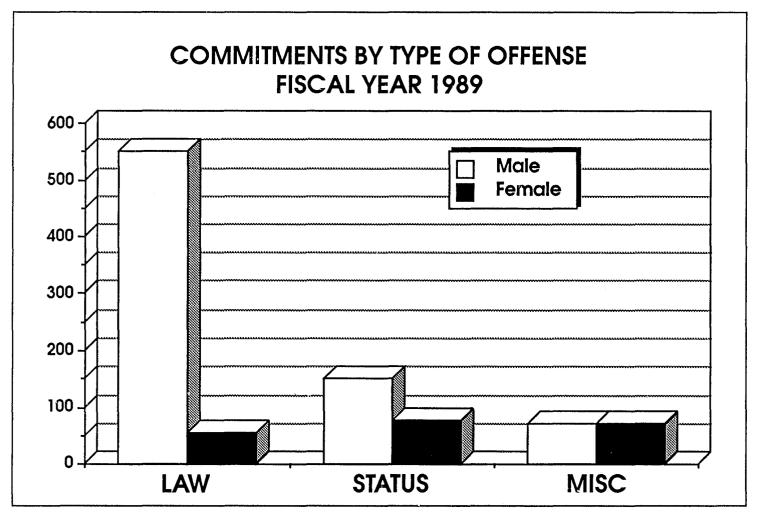
Eighteen of the youth committed this fiscal year had not yet completed grade school. At the other extreme, only 13 youth had either completed high school or received a GED. The great majority – 88% – had completed between the seventh and tenth grades. There were no commitments during this year that were listed as special education students at the time of their commitment. The remaining 16 youth initially had incomplete information on grade level at the time of their commitment.

COMMITMENTS BY TYPE OF OFFENSE

A significant difference exists between male and female commitments in the type of offense for which the youth has been committed to the Division of Youth Services.

An equal proportion of both males and females (9%) were committed for miscellaneous offenses. However, the similarity ends there. 71% of the males were committed for law offenses compared to only 38% of the females. More than half of the females (53%) were committed for status offenses (offenses that would not be considered crimes for an adult) but only 20% of the males were status offenders.

For a complete listing of offenses by type, please see Appendix B.

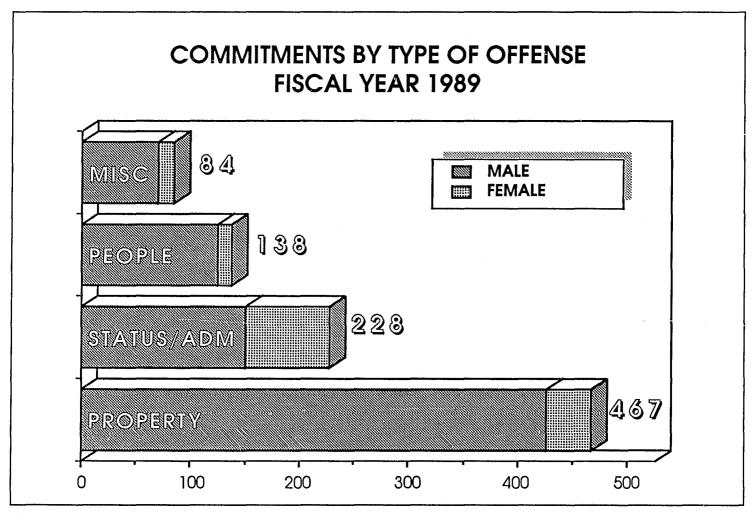


COMMITMENTS BY TYPE OF OFFENSE

When the category of law offenses is further divided into crimes committed against people and crimes committed against property, property offenses outnumber people offenses by a ratio of more than three to one.

There is only a slight difference between the types of offenses committed by males and females. Of the law offenders, 23% of the males committed offenses against people while 25% of the law offenses by females were against people.

Overall, law offenses against property constituted 51% of all commitments, status offenses were 25%, law offenses against people were 15%, and miscellaneous offenses were 9%.



AFTERCARE

AFTERCARE POPULATION MOVEMENT FISCAL YEAR 1989

| | Missouri Youth | Interstate Placement Youth | Total |
|--|-------------------|----------------------------------|-------|
| Youth in Aftercare 6/30/89 | 281 | 130 | 411 |
| Youth Released to Aftercare Fiscal Year 1989 | 691 | 135 | 826 |
| TOTAL YOUTH SERVED | 972 | 265 | 1237 |
| Youth Discharged from Aftercare | 487 | 148 | 635 |
| Youth Violations, Recommitments, or Transfers to Adult Corrections | 107 | 0 | 107 |
| Youth in Aftercare 6/30/89 | 378 | 117 | 495 |

The total number of youth in the aftercare program increased by 20% during this fiscal year. Missouri youth increased by 35% while interstate placements decreased by 10%.

Due to unavoidable time lags in processing, the beginning numbers for youth in aftercare will not necessarily match the ending numbers in last year's report. Also, youth may be released to the aftercare program more than once during the year but they are counted only once for the purpose of this report.

DISCHARGES

JUVENILE DISCHARGES BY TYPE OF DISCHARGE FISCAL YEAR 1989

SATISFACTORY DISCHARGES

370 Satisfactory Discharge Federal Service Discharge 33 Marginal Satisfactory Discharge 90 Discharge From Institution 61 Over 18 Discharge 12 Discharge Other 149 Death 717 **Total Satisfactory**

UNSATISFACTORY DISCHARGES

| Unsatisfactory Discharge | 38 |
|--------------------------|----|
| Recommitment | 21 |
| Unsatisfactory Direct | |
| Discharge | 6 |
| Aftercare Runaway | 13 |
| Dropped From Rolls | 9 |
| | |
| | |
| Total Unsatisfactory | 87 |

Satisfactory Discharges

Youth who successfully complete the aftercare program receive a satisfactory discharge. Federal service discharges are youth who are discharged in order to enter either the military service or the Job Corps. Marginal satisfactory discharges are youth who exhibited no major problems with DYS programs but less than adequately completed the aftercare program. Discharges other include 148 interstate placement discharges who were involved only with the division's aftercare program. Discharges from institutions and over 18 discharges are youth who have reached the mandatory discharge age of 18 and are included in the satisfactory category.

Unsatisfactory Discharges

Youth whose involvement in a law violation results in commitment to the adult correctional system receive either an unsatisfactory discharge or an unsatisfactory direct discharge. These two categories made up only 5% of all discharges for fiscal year 1989. Recommitments are those who, while under a commitment to DYS, are involved in law violations that result in a new commitment by the juvenile court to the division. Aftercare runaway and dropped from rolls are those youth who have absconded from aftercare or run away from a facility and remain unapprehended after a stated period of time.

For fiscal year 1989, 89% of the total discharges were satisfactory and 11% were unsatisfactory. These percentages show no change from fiscal year 1988.

APPENDIX A

Commitments by County - Fiscal Year 1989

| Adair Andrew Atchison Atchison Audrain Barry S Barton Barton Barton Barton Barton Barton Bollinger Boone 17 Boone 17 Boone 17 Bour - Caldwell Cardwell Carder Carder Cass A Carder Chariton Carder Chariton Clark Barton Cape Clark Barton Dada Cape Clard Barton Dada Cape Clard Code Code Code Code Code Code Code Cod | County | Male | Female | Totai |
|---|----------------|------|-------------|-------|
| Atchlson -< | Adair | 2 | • | 2 |
| Audrain 3 | Andrew | - | | - |
| Barry S | Atchison | | - | - |
| Barton - - - - - | Audrain | 3 | 1 | 4 |
| Barton | Barry | 5 | 4 | 9 |
| Benton - - - - | Barton | - | - | - |
| Bollinger 1 | Bates | 1 | - | 1 |
| Boone | | - | <u>-</u> | |
| Buchanan 5 | Bollinger | 1 | - | |
| Butler | Boone | | | |
| Caldwell - - - - - - - Caldway 5 1 6 Camden 1 6 Caden 1 6 Caden 1 - 1 5 1 6 Carrer - < | | | 4 | |
| Callaway 5 1 6 Camden 1 - 1 Carden 1 - 1 Carroll 4 - 4 Carroll 4 - 4 Carroll 4 - 4 Cass 4 - 4 Cedar - - - Charlton - - - Charlton - - - Christian 5 1 6 Clark 3 - 3 Clark 3 - 3 2 Clark 3 - 3 2 Clary 21 3 24 2 Clory 21 3 24 2 Clary 21 3 24 2 Clory 2 2 2 4 2 Clary 2 2 2 2< | | 7 | • | 7 |
| Camden 1 - 1 Cape Glrardeau 13 2 15 Carroll 4 - 4 Carrer - - - Cass 4 - 4 Cedar - - - Charlton - - - Charlton 5 1 6 Clark 3 - 3 Clark 5 - 5 Dade - - - Daviss | | | _ | |
| Cape Glrardeau 13 2 15 Carroll 4 - 4 Carter - - - Cass 4 - 4 Cedar - - - Chariton - - - Chariton 5 1 6 Clark 3 - 3 Clay 21 3 24 Clinton 5 1 6 Clay 21 3 24 Clinton 5 1 6 Cole 2 2 4 Cole 2 2 4 Cole 2 2 4 Cooper 3 - 3 Crawford 5 - 5 Dade - - - Dallas 2 - 2 Dekallb - - - Dekallb | | 5 | 1 | 6 |
| Carroll 4 - 4 Carfer - - - Cass 4 - 4 Cedar - - - Charlon - - - Christian 5 1 6 Christian 5 1 6 Clark 3 - 3 Clay 21 3 24 Clark 3 - 3 Clay 21 3 24 Clope 2 2 4 Cooper 3 - - Dade - - - Davless - <td>Camden</td> <td></td> <td>-</td> <td></td> | Camden | | - | |
| Carter - <td>Cape Girardeau</td> <td>13</td> <td>2</td> <td>15</td> | Cape Girardeau | 13 | 2 | 15 |
| Cass 4 - 4 Cedar - - - Charlton - - - Christian 5 1 6 Clark 3 - 3 Clay 21 3 24 Clinton 5 1 6 Cole 2 2 4 Cooper 3 - 3 Crawford 5 - 5 Dade - - - Dade - | Carroll | 4 | | 4 |
| Cedar - - - Charistian 5 1 6 Clark 3 - 3 Clay 21 3 24 Clinton 5 1 6 Cole 2 2 4 Cooper 3 - 3 Crawford 5 - 5 Dade - - - Dade - - - Dallas 2 - 2 Daviess - - - Dekalb - - - Dental 1 - 1 Douglas 6 - 6 Dunklin 12 1 13 Franklin 8 - 8 Gasconade 2 - 2 Gentry - - - Greene 57 16 73 Grundy | | _ | • | |
| Christian - | | 4 | - | 4 |
| Christian 5 1 6 Clark 3 - 3 Clay 21 3 24 Clinton 5 1 6 Cole 2 2 4 Cooper 3 - 3 Crawford 5 - 5 Dade - - - Dade - - - Dallas 2 - 2 Davless - - - Dekalb - - - Dey Kalb - - - Dunklin 12 1 13 Franklin 8 - 8 Gascon | | | + | - |
| Clark 3 - 3 Clay 21 3 24 Clinton 5 1 6 Cole 2 2 4 Cooper 3 - 3 Crawford 5 - 5 Dade - - - Dallas 2 - 2 Dallas 2 - 2 Dallas 2 - - Dallas 2 - - Dallas 2 - - Dallas 2 - 2 Dallas 2 - 2 Dallas 2 - - Dallas 2 - 2 Dallas 2 - 2 Dallas - - - Dallas - - - Dallas - - - Dallas - | | | | - |
| Clay 21 3 24 Clinton 5 1 6 Cole 2 2 4 Cooper 3 - 3 Crawford 5 - 5 Dade - - - Dallas 2 - 2 Dallas 2 - 2 Davless - - - DeKalb - - - Dentalla 1 - 1 Donglas 6 - 6 Dunklin 12 1 13 Franklin 8 - 8 Gasconade 2 - 2 Gentry - - - Greene 57 16 73 Grundy - - - Harrison - - - Holt - - - Howell <td></td> <td>5</td> <td>1</td> <td>6</td> | | 5 | 1 | 6 |
| Clinton 5 1 6 Cole 2 2 4 Cooper 3 - 3 Crawford 5 - 5 Dade - - - Dallas 2 - 2 Daviess - - - Dekalb - - - Dekalb - - - Dewiss - - - Dekalb - - - Dekalb - - - Dewiss - - - Dewiss - - - Dewiss - - - Dent 1 - 1 1 Douglas 6 - 6 0 Dunklin 12 1 13 1 Franklin 8 - 8 8 Gasconade 2 < | | 3 | - | |
| Cole 2 2 4 Cooper 3 - 3 Crawford 5 - 5 Dade - - - Dallas 2 - 2 Davless - - - DeKallb - - - Dent 1 - 1 Douglas 6 - 6 Dunklin 12 1 13 Franklin 8 - 6 Dunklin 12 1 13 Franklin 8 - 8 Gasconade 2 - 2 Gentry - - - Greene 57 16 73 Grundy - - - Henry 3 - 3 Hickory - - - Howell 1 - - Howell </td <td></td> <td></td> <td>3</td> <td></td> | | | 3 | |
| Cooper 3 - 3 Crawford 5 - 5 Dade - - - Dallas 2 - 2 Davless - - - DeKalb - - - Dent 1 - 1 Douglas 6 - 6 Dunklin 12 1 13 Franklin 8 - 8 Gasconade 2 - 2 Gentry - - - Greene 57 16 73 Grundy - - - Harrison - - - Henry 3 - 3 Hickory - - - Howard - - - Howard - - - Howard - - - Jackson <td></td> <td>5</td> <td></td> <td></td> | | 5 | | |
| Crawford 5 - 5 Dade - - - Dallas 2 - 2 Daviess - - - DeKalb - - - Dent 1 - 1 Douglas 6 - 6 Dunklin 12 1 13 Franklin 8 - 8 Gasconade 2 - 2 Gentry - - - Greene 57 16 73 Grundy - - - Harrison - - - Henry 3 - 3 Hickory - - - Howard - - - Howard - - - Howard - - - Jackson 109 20 129 Jasp | | | 2 | |
| Dade - - - Dallas 2 - 2 Daviess - - - Dekalb - - - Dent 1 - 1 Douglas 6 - 6 Dunklin 12 1 13 Franklin 8 - 8 Gasconade 2 - 2 Gentry - - - Greene 57 16 73 Grundy - - - Harrison - - - Henry 3 - 3 Hickory - - - Holt - - - Howell 1 - 1 Iron - - - Jasper 27 11 38 Jefferson 22 3 25 Johnson< | Cooper | | - | |
| Dallas 2 - 2 Daviess - - - DeKalb - - - Dent 1 - 1 Douglas 6 - 6 Dunklin 12 1 13 Franklin 8 - 8 Gasconade 2 - 2 Gentry - - - Grene 57 16 73 Grundy - - - Harrison - - - Henry 3 - 3 Hickory - - - Holt - - - Howard - - - Howell 1 - 1 Iron - - - Jackson 109 20 129 Jasper 27 11 38 Jeffer | | 5 | - | |
| Daviess - - - DeKalb - - - Dent 1 - 1 Douglas 6 - 6 Dunklin 12 1 13 Franklin 8 - 8 Gasconade 2 - 2 Gentry - - - Greene 57 16 73 Grundy - - - Harrison - - - Henry 3 - 3 Hickory - - - Holt - - - Howard - - - Howell 1 - 1 Iron - - - Jackson 109 20 129 Jasper 27 11 38 Jefferson 22 3 25 | | | - | |
| DeKalb - - - Dent 1 - 1 Douglas 6 - 6 Dunklin 12 1 13 Franklin 8 - 8 Gasconade 2 - 2 Gentry - - - Greene 57 16 73 Grundy - - - Harrison - - - Henry 3 - 3 Hickory - - - Holt - - - Howard - - - Howell 1 - 1 Iron - - - Jackson 109 20 129 Jasper 27 11 38 Jefferson 22 3 25 Johnson 1 1 2 | | 2 | - | 2 |
| Dent 1 - 1 Douglas 6 - 6 Dunklin 12 1 13 Franklin 8 - 8 Gasconade 2 - 2 Gentry - - - Greene 57 16 73 Grundy - - - Harrison - - - Henry 3 - 3 Hickory - - - Holt - - - Howard - - - Howell 1 - 1 Iron - - - Jackson 109 20 129 Jasper 27 11 38 Jefferson 22 3 25 Johnson 1 1 2 Knox - - - La | | - | - | |
| Douglas 6 - 6 Dunklin 12 1 13 Franklin 8 - 8 Gasconade 2 - 2 Gentry - - - Greene 57 16 73 Grundy - - - Harrison - - - Henry 3 - 3 Hickory - - - Holt - - - Howard - - - Howell 1 - 1 Iron - - - Jackson 109 20 129 Jasper 27 11 38 Jefferson 22 3 25 Johnson 1 1 2 Knox - - - Laclede 4 - 4 <td< td=""><td></td><td></td><td>-</td><td>-</td></td<> | | | - | - |
| Dunklin 12 1 13 Franklin 8 - 8 Gasconade 2 - 2 Gentry - - - Greene 57 16 73 Grundy - - - Harrison - - - Henry 3 - 3 Hickory - - - Holt - - - Howard - - - Howell 1 - 1 Iron - - - Jackson 109 20 129 Jasper 27 11 38 Jefferson 22 3 25 Johnson 1 1 2 Knox - - - Laclede 4 - 4 Laclede 4 - 4 <td< td=""><td></td><td></td><td>-</td><td></td></td<> | | | - | |
| Franklin 8 - 8 Gasconade 2 - 2 Gentry - - - Greene 57 16 73 Grundy - - - Harrison - - - Henry 3 - 3 Hickory - - - Holt - - - Howard - - - Howell 1 - 1 Iron - - - Jackson 109 20 129 Jasper 27 11 38 Jefferson 22 3 25 Johnson 1 1 2 Knox - - - Laclede 4 - 4 Lafayette 9 2 11 | | | | |
| Gasconade 2 - 2 Gentry - - - Greene 57 16 73 Grundy - - - Harrison - - - Henry 3 - 3 Hickory - - - Holt - - - Howard - - - Howell 1 - 1 Iron - - - Jackson 109 20 129 Jasper 27 11 38 Jefferson 22 3 25 Johnson 1 1 2 Knox - - - Laclede 4 - 4 Lafayette 9 2 11 | | | 1 | |
| Gentry - - - Greene 57 16 73 Grundy - - - Harrison - - - Henry 3 - 3 Hickory - - - Holt - - - Howard - - - Howell 1 - 1 Iron - - - Jackson 109 20 129 Jasper 27 11 38 Jefferson 22 3 25 Johnson 1 1 2 Knox - - - Laclede 4 - 4 Lafayette 9 2 11 | | | - | |
| Greene 57 16 73 Grundy - - - Harrison - - - Henry 3 - 3 Hickory - - - Holt - - - Howard - - - Howell 1 - 1 Iron - - - Jackson 109 20 129 Jasper 27 11 38 Jefferson 22 3 25 Johnson 1 1 2 Knox - - - Laclede 4 - 4 Lafayette 9 2 11 | Gasconade | 2 | | 2 |
| Grundy - - - Harrison - - - Henry 3 - 3 Hickory - - - Holt - - - Howard - - - Howell 1 - 1 Iron - - - Jackson 109 20 129 Jasper 27 11 38 Jefferson 22 3 25 Johnson 1 1 2 Knox - - - Laclede 4 - 4 Lafayette 9 2 11 | | | | - |
| Harrison - - - Henry 3 - 3 Hickory - - - Holt - - - Howard - - - Howell 1 - 1 Iron - - - Jackson 109 20 129 Jasper 27 11 38 Jefferson 22 3 25 Johnson 1 1 2 Knox - - - Laclede 4 - 4 Lafayette 9 2 11 | Greene | 57 | 16 | |
| Henry 3 - 3 Hickory - - - Holt - - - Howard - - - Howell 1 - 1 Iron - - - Jackson 109 20 129 Jasper 27 11 38 Jefferson 22 3 25 Johnson 1 1 2 Knox - - - Laclede 4 - 4 Lafayette 9 2 11 | | | - | - |
| Hickory - - - Holt - - - Howard - - - Howell 1 - 1 Iron - - - Jackson 109 20 129 Jasper 27 11 38 Jefferson 22 3 25 Johnson 1 1 2 Knox - - - Laclede 4 - 4 Lafayette 9 2 11 | | | | - |
| Holt - - - Howard - - - Howell 1 - 1 Iron - - - Jackson 109 20 129 Jasper 27 11 38 Jefferson 22 3 25 Johnson 1 1 2 Knox - - - Laclede 4 - 4 Lafayette 9 2 11 | Henry | | - | |
| Howard - - - Howell 1 - 1 Iron - - - Jackson 109 20 129 Jasper 27 11 38 Jefferson 22 3 25 Johnson 1 1 2 Knox - - - Laclede 4 - 4 Lafayette 9 2 11 | | | - | - |
| Howell 1 - 1 Iron - - - Jackson 109 20 129 Jasper 27 11 38 Jefferson 22 3 25 Johnson 1 1 2 Knox - - - Laclede 4 - 4 Lafayette 9 2 11 | | · | - | |
| Iron - - - Jackson 109 20 129 Jasper 27 11 38 Jefferson 22 3 25 Johnson 1 1 2 Knox - - - Laclede 4 - 4 Lafayette 9 2 11 | | | | |
| Jackson 109 20 129 Jasper 27 11 38 Jefferson 22 3 25 Johnson 1 1 2 Knox - - - Laclede 4 - 4 Lafayette 9 2 11 | | 1 | | |
| Jasper 27 11 38 Jefferson 22 3 25 Johnson 1 1 2 Knox - - - Laclede 4 - 4 Lafayette 9 2 11 | | | | |
| Jefferson 22 3 25 Johnson 1 1 2 Knox - - - Laclede 4 - 4 Lafayette 9 2 11 | | | | 129 |
| Johnson 1 1 2 Knox - - - Laclede 4 - 4 Lafayette 9 2 11 | | | | 38 |
| Knox - - - Laclede 4 - 4 Lafayette 9 2 11 | | | | |
| Laclede 4 - 4 Lafayette 9 2 11 | | | | 2 |
| Lafayette 9 2 11 | Knox | | | |
| | | | | |
| I Lawrence 4 2 6 | | | 2 | |
| | | | | 6 |
| Lewis - 1 1 | | | | |
| Lincoln 10 - 10 | | 10 | | 10 |
| Linn | LINN | - | - | - |

| ily - riscai | real i | 707 | |
|------------------|--|----------|--------------|
| County | Male | Female | Total |
| Livingston | - | - | - |
| Macon | 5 | 2 | 7 |
| Madison | 4 | <u> </u> | 5 |
| Maries | 2 | | 2 |
| Marion | | • | <u> </u> |
| McDonald | 4 | • | 4 |
| Mercer | | | - |
| Miller | 3 | - | 3 |
| Mississippl | 13 | 2 | 15 |
| Moniteau | | | **** |
| | | | - |
| Monroe | - | | - |
| Montgomery | - | | - |
| Morgan | - | 2 | 2 |
| New Madrid | 3 | • | 3 |
| Newton | 3 | 2 | 5 |
| Nodaway | - | - | - |
| Oregon | 1 | | 1 |
| Osage | - | | |
| Ozark | - | - | - |
| Pemiscot | 12 | 1 | 13 |
| Perry | 1 | | 1 |
| Pettis | 7 | 1 | 8 |
| Phelps | 3 | 1 | 4 |
| Pike | 4 | - ' | 4 |
| Platte | 1 | - | 1 |
| Polk | 2 | - | 2 |
| Pulaski | 1 | 1 | 2 |
| Putnam | - | | |
| Ralls | - | - | - |
| Randolph | 6 | 1 | 7 |
| Ray | 11 | 2 | 13 |
| Reynolds | | 4 | |
| Photos | 2 | 1 | 3 |
| Ripley | | | |
| Saline | 2 | - | 2 |
| Schuyler | - | - | - |
| Scotland | - | | |
| Scott | 7 | 5 | 12 |
| Shannon | • | | • |
| Shelby | 1 |] | 2 |
| St. Charles | 29 | 4 | 33 |
| St. Clair | 7 | | 2 |
| St. François | | 3 | 10 |
| Ste. Genevleve | 3 | • | 3 |
| St. Louis City | 126 | 23 | 149 |
| St. Louis County | 99 | 9 | 108 |
| Stoddard | 7 | 1 | 8 |
| Stone | 2 | - | 2 |
| Sullivan | | _ | - |
| Taney | <u> </u> | - | 1 |
| Texas | i | - | <u> </u> |
| Vernon | | | |
| Warren | 1 | · | - |
| Washington | 2 | 1 | 3 |
| | | <u>-</u> | 2 |
| Wayne | 1 | 1 | |
| Webster | | | - |
| Worth | | | |
| Wrlght | 2 | • | 2 |
| TOTAL | 771 | 146 | 917 |
| | ······································ | | |

APPENDIX B

| Reasons for Commitment Fiscal Year 1989 | | | | | | | |
|---|------------|--|-----|--|--|--|--|
| | | OFFENSES - PEOPLE | | | | | |
| Mandaughtor | 1 | | 15 | | | | |
| Manslaughter Vahlaulas | • | Assault 2nd Degree | 15 | | | | |
| Manslaughter - Vehicular | 1 5 | Assault 3 Physical Injury | 39 | | | | |
| Rape | 1 | Assault 3rd Degree | 39 | | | | |
| Sexual Assault 1st Degree | 1 | Sexual Abuse -1- Harm or w/Weapon | 1 | | | | |
| Sexual Assault - 1 | 3 | Sexual Abuse 1st Degree | 1 | | | | |
| Sexual Assault 2nd Degree | 10 | Sexual Abuse 2nd Degree | 1 | | | | |
| Sodomy | 10 | Sexual Abuse 3rd Degree | 1 | | | | |
| Robbery 1st Degree | 9 | Carrying Concealed Weapon | 5 | | | | |
| Robbery 2nd Degree | 9 | Weapon - Felony - Other | 5 | | | | |
| Assault - 1 with Weapon | 3 | Flourish Dangerous/Deadly Weapon | 1 | | | | |
| Assault 1st Degree | 11 | TOTAL OFFENSES - PEOPLE | 138 | | | | |
| | (| OFFENSES - PROPERTY | | | | | |
| Burglary 1st Degree | 35 | Tampering 2 | 1 | | | | |
| Burglary 2nd Degree | 94 | Property Damage 1st Degree | 4 | | | | |
| Possession Burglary Tools | 1 | Property Damage 2nd Degree | 5 | | | | |
| Stealing | 83 | Property Damage 3rd Degree | 9 | | | | |
| Stealing Motor Vehicle | 37 | Trespass 1st Degree | 1Ó | | | | |
| Stealing - Misdemeanor | 43 | Trespass 2nd Degree | 4 | | | | |
| Arson 1st Degree | 1 | Receiving Stolen Property over \$150 | 3 | | | | |
| Arson 2nd Degree | 3 | Receiving Stolen Property | 1 | | | | |
| | 1 | Uniawful Use of Weapon - Misdemean. | 1 | | | | |
| Knowingly Burning or Exploding | • | | 1 | | | | |
| Forgery | 3 | Unlawful Poss/Trpt/Mfg Illegal Weap. | 6 | | | | |
| Forgery - Instrumentality Possession | 1 | Violation Controlled Sub Felony | - | | | | |
| Issued False Instrument | 2 | Violation MO Ctrid. Sub. Law - Poss. | 17 | | | | |
| Fraudulent Use Credit Device - Felony | 1 | Violation Ctrid. Sub Poss Misd. | 2 | | | | |
| Tampering 1st Degree | 63 | Violation Ctrld, Sub No Labels |] | | | | |
| Tampering 2nd Degree | 29 | Minor Poss, Intoxic, Liquor | 5 | | | | |
| | | TOTAL OFFENSES - PROPERTY | 467 | | | | |
| | OFF | ENSES - MISCELLANEOUS | | | | | |
| Prostitution | 2 | Fallure to Appear - Misdemeanor | 5 | | | | |
| Indecent Exposure | 2 | Probation Violation | 42 | | | | |
| Pornography - 2 - Promoting | 1 | Violation of Probation/Super. | 12 | | | | |
| Resisting Arrest | 3 | Curfew | 6 | | | | |
| Escape Custody | 4 | Operating Vehicle - No Drivers License | 3 | | | | |
| Escape Confinement | 2 | Vehicle Law - Felony - Other | 1 | | | | |
| Disturbing a Judicial Proceeding | ī | TOTAL OFFENSES - MISCELLANEOUS | 84 | | | | |
| | • | | • | | | | |
| 0 | FFENS | ES - STATUS/ADMINISTRATIVE | | | | | |
| Truant | 19 | Relief of Custody | 6 | | | | |
| Disobedient Child | 25 | Violation of Probation/Super. | 58 | | | | |
| Absent from Home w/o Justification | 65 | Violation of Valid Court Order | 5 | | | | |
| Behavior/Assoc. Injurious to Self | 25 | Motion to Modify - Other | 1 | | | | |
| | Z O | MEDICAL ECONOMICALITY = CALLER | 1 | | | | |

APPENDIX C

Average Length of Stay

| | | Fac Fiscal Y | Exiting cility ear 1989 | of (d | Length Stay ays) | in Fo at 06 | Youth icility /30/89 | Y Se | otal outh erved |
|---------------------------|------|-----------------|-------------------------------|----------|------------------------|----------------|----------------------------|---------|-----------------------|
| Facility | Cap. | Male | Female | Male | Female | Male | Female | Male | Female |
| Camp Avery | 30 | 37 | 17 | 190 | 180 | 21 | 11 | 58 | 28 |
| Babler Lodge | 20 | 21 | 20 | 186 | 204 | 12 | 12 | 33 | 32 |
| Delmina Woods | 30 | 0 | 52 | | 214 | 0 | 33 | 0 | 85 |
| Watkins Mill | 30 | 33 | 0 | 279 | 0 | 40 | 0 | 73 | 0 |
| Group Home #1 | 10 | 29 | 0 | 148 | 0 | 15 | 0 | 44 | 0 |
| Group Home #2 | 10 | 0 | 13 | 0 | 165 | 0 | 12 | 0 | 25 |
| Group Home #5 | 10 | 29 | 0 | 138 | 0 | 13 | 0 | 42 | 0 |
| Group Home #6 | 10 | 71 | 0 | 32 | 0 | 12 | 0 | 83 | 0 |
| Group Home #7 | 10 | 29 | 0 | 97 | 0 | 14 | 0 | 43 | 0 |
| Group Home #14 | 10 | 34 | 0 | 106 | 0 | 9 | 0 | 43 | 0 |
| Group Home #16 | 10 | 20 | 0 | 181 | 0 | 10 | 0 | 30 | 0 |
| Group Home #17 | 10 | 26 | 0 | 160 | 0 | 12 | 0 | 38 | 0 |
| Northeast Com. | | | | | | | | | |
| Treatment Center | 10 | 26 | 0 | 142 | . 0 | 10 | 0 | 36 | 0 |
| Northwest Regional | | | | | | | | | |
| Youth Center | 30 | 42 | 17 | 176 | 168 | 29 | 12 | 71 | 29 |
| Sears Youth Center | 74 | 148 | 0 | 206 | 0 | 76 | 0 | 224 | 0 |
| Hogan Street | 30 | 74 | 0 | 158 | 0 | 40 | 0 | 114 | 0 |
| Community Learning | | | | | | | | | |
| Center | 10 | 12 | 0 | 251 | 0 | 7 | 0 | 19 | 0 |
| St. Louis Regional | ,,, | | | | | | | | |
| Youth Center | 40 | 77 | 0 | 164 | o | 41 | 0 | 118 | 0 |
| Pa-He-Tsi | 10 | 40 | 0 | 41 | 0 | 10 | 0 | 50 | 0 |
| | 10 | 40 | | 41 | | 10 | • | 30 | |
| Special Treatment Unit | 20 | 29 | 0 | 205 | 0 | 22 | 0 | 51 | 0 |
| Subtotals | 414 | 777 | 119 | 156 | 196 | 393 | 80 | 1170 | 199 |
| TOTALS | 414 | 14 896 | | 161 | | 473 | | 1369 | |

NOTES:

A length of stay is calculated each time a youth is paroled, transferred, discharged, runs or furloughs out for more than 15 days. A run or furlough of 15 days or less is counted as part of a continuous stay.

