STATE OF CALIFORNIA YOUTH AND ADULT CORRECTIONAL AGENCY



LIFE PRISONER REPORT BIANNUAL JULY 1, 1989 THROUGH DECEMBER 31, 1989

BOARD OF PRISON TERMS MAY 1, 1990

STATE OF CALIFORNIA GEORGE DEUKMEJIAN, Governor

YOUTH AND ADULT CORRECTIONAL AGENCY JOE SANDOVAL, Secretary



RON E. KOENIG, Chairman

Commissioners JOSEPH A. ACETO DAVID E. BROWN RUDOLPH CASTRO RAY JAUREGUI ALBERT M. LEDDY WARREN H. MORGAN MAUREEN A. O'CONNELL EDMUND Y. S. TONG

ROBERT L. PATTERSON Executive Officer

MAY 1, 1990

U.S. Department of Justice National Institute of Justice

This document has been reproduced exactly as received from the person or organization originating it. Points of view or opinions stated in this document are those of the authors and do not necessarily represent the official position or policies of the National Institute of Justice.

Permission to reproduce this copyrighted material has been granted by

California Board of Prison

Terms

to the National Criminal Justice Reference Service (NCJRS).

Further reproduction outside of the NCJRS system requires permission of the copyright owner.

LIFE PRISONER REPORT JULY 1, 1989 THROUGH DECEMBER 31, 1989

Prepared by

Management Information Section

ERLINDA T. CRUZ Chief

BEULAH HAYWARD Research Analyst II

LAVERNE LOW-NAKASHIMA Research Analyst I

> LUCINDA S. LAW Office Technician

BOARD OF PRISON TERMS 545 Downtown Plaza, Suite 200 Sacramento, Ca 95814 (916) 322-8148

CONTENTS

Pa	ide
CHARTS Length Of Time Until Next Parole Consideration Hearing For Life Prisoners Found Unsuitable For Parole During Hearings Held, By Offense	1
Location Of Life Prisoner Population, By Institution/Sentence	2
Average Denial Rate By Quarter, For Parole Consideration Hearings Held	3
LIFE PRISONER POPULATION Population Of Life Prisoners With Sentences Of Death and Life With and Without Parole, By Institution And Offense, For Life Prisoners In Prison As Of June 30, 1989 Population Of Life Prisoners With Sentences Of Death and Life With and Without Parole, By Institution And Offense, For Life Prisoners In Prison	4
As of December 31, 1989	6
DECISION RESULTS Suitable/Unsuitable Decision Rate For Parole Consideration Hearings Held, By Offense	8
Suitable/Unsuitable Decision For Cases Heard For Parole Consideration, By Offense And By Type Of Hearing	9
DECISION BY ETHNICITY Decision By Ethnicity For Life Prisoners With Parole Consideration Hearings Held	.1

i

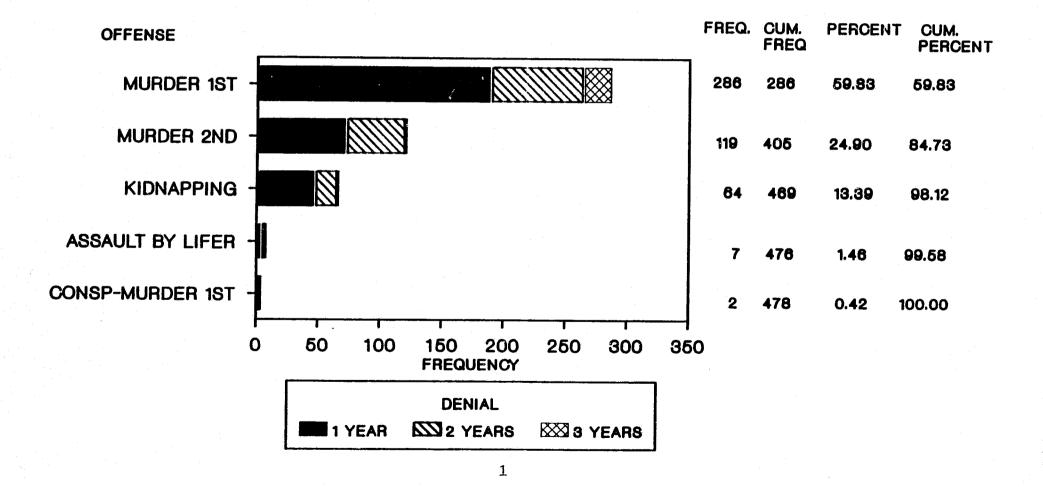
RELEASED TO PAROLE

Life Prisoners Released To Parole, By County of Commitment And Offense
Life Prisoners Released To Parole, By County Of Parole And Offense
SUITABILITY HEARINGS IN INSTITUTIONS Number Of Life Prisoner Parole Suitability and Progress Hearings Completed, By Institution And By Hearing Type14
TIME UNTIL NEXT HEARING Length Of Time Until Next Parole Consideration Hearing For Life Prisoners Found Unsuitable For Parole During Hearings Held, By Offense

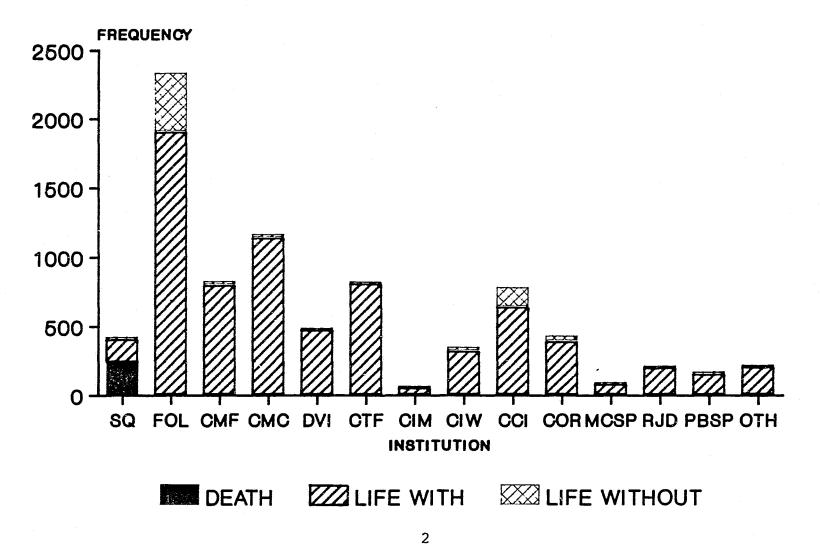
Ζ.

LENGTH OF TIME UNTIL NEXT PAROLE CONSIDERATION HEARING FOR LIFE PRISONERS FOUND UNSUITABLE FOR PAROLE

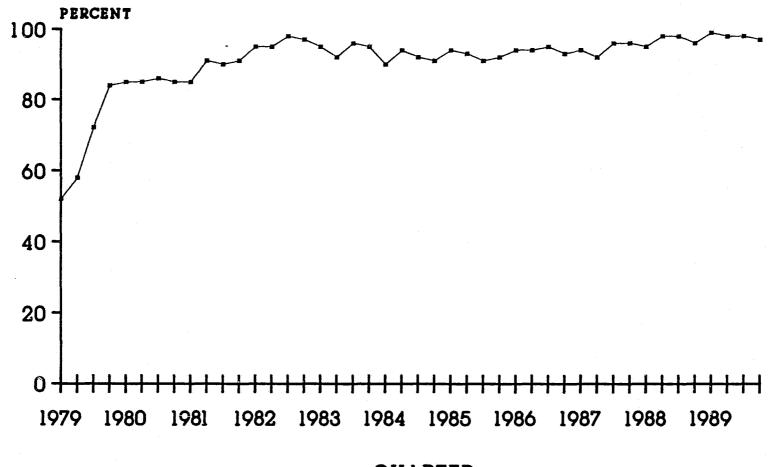
DURING HEARINGS HELD BETWEEN JULY 1, 1989 AND DECEMBER 31, 1989 BY OFFENSE



LOCATION OF LIFE PRISONER POPULATION BY INSTITUTION/SENTENCE AS OF MAY 31, 1990



AVERAGE DENIAL RATE BY QUARTER FOR PAROLE CONSIDERATION HEARINGS HELD FROM JULY 1, 1989 TO DECEMBER 31, 1989



- QUARTER

POPULATION OF LIFE PRISONERS WITH A "DEATH", "LIFE WITHOUT" OR "LIFE WITH"* SENTENCE By Institution and Offense For Life Prisoners in Prison as of June 30, 1989

INSTITUTION	FIRST Degree Murder	SECOND DEGREE MURDER	KID- Napping	CONSPIRACY To commit Murder 1st	CONSPIRACY To commit Murder 2nd	CONSPIRACY To commit Kidnapping	ATT FIRST Degree Murder	ASSAULT By life Prisoner	TRAIN WRECKING	TOTAL
AVENAL STATE PRISON	-	10	1	-	-	-	-	-	-	11
CA CORRECTIONAL CENTER	1	6	1	-	· _	-	-	-	_	8
CA CORRECTIONAL INST	24	38	4	1	· · · ·	-	-	-	_	67
CA CORRECTIONAL INST MAX A	226	80	35	2	-	 .	2	2	-	347
CA CORRECTIONAL INST MAX B	220	82	28	2	2	-	1	5	-	340
CA INST FOR MEN	-	1	-	* _ ·	-	-	-		-	1
CA INST FOR MEN, EAST	2	2	-	_	-	-	-	-	-	4
CA INST FOR HOMEN	155	157	9	4	-	_	3	-	-	328
CA INST FOR NOMEN RECEP	1	1	-	-	-	-	-	-	_	2
CA MEN'S COLONY	546	525	97	4	1	-	4	5	-	1182
CA MEDICAL FACILITY	304	151	41	3	-	-	1	2	-	502
CA MEDICAL FACILITY, SOUTH	101	158	25	1	_	1		-	-	286
CA STATE PRISON, CORCORAN	198	132	30	3	2	-	1	8	-	374
CA REHABILITATION CENTER	11	20	2	-	-	-	-		-	33
CORR TRAINING FACILITY, C	229	354	41	2	1	-	2	1	-	630
CORR TRAINING FACILITY, N	38	128	20	-	-	-	-	-	1	187
CORR TRAINING FACILITY, S	2	2	-	-	-	-	-	_		4
DEUEL VOCATIONAL INST	199	204	45	3	1	-	· -	-	-	452
DEUEL VOCATIONAL INST RECEP	· -	2	-	-	-	-	-	-	-	2
FOLSOM STATE PRISON	809	395	120	3	2	3	12	1	_	1345
FOLSOM STATE PRISON (NEW)	589	312	90	11	2	2	3	2	-	1011
MULE CREEK STATE PRISON	12	28	2		-		-	- -	-	42.
NO CA HOMEN'S FACILITY	1	-	-	-	-	-	-	-	-	1
NORTHERN RECEPTION CENTER	6	3	-	-	-	-	-	-	-	9

*EXCLUDES 43 HABITUAL OFFENDERS AND 6 SEX OFFENDERS SERVING "LIFE WIIH" SENTENCES.

POPULATION OF LIFE PRISONERS WITH A "DEATH", "LIFE WITHOUT" OR "LIFE WITH"× SENTENCE By Institution and Offense For Life Prisoners in Prison as of June 30, 1989

Ъ.

 $\langle \gamma \rangle$:

INSTITUTION	FIRST DEGREE MURDER	SECOND DEGREE MURDER	KID- Napping	CONSPIRACY To commit Murder 1st	CONSPIRACY To commit Murder 2nd	CONSPIRACY To commit Kidnapping	ATT FIRST Degree Murder	ASSAULT By life Prisoner	TRAIN WRECKING	TOTAL
RECEPTION CENTER CENTRAL	13	18	4	1	. –	-	-	- '	-	36
RECEPTION CENTER HEST	1	-		-	_	-	-	-	-	1
R. J. DONOVAN CORR FACILITY	50	119	17	-	-	-	-	-	· _	186
SIERRA CONSERVATION CENTER	5	10	1	-	-	-	-	-	· - ·	16
SAN QUENTIN STATE PRISON	352	56	25	2	· _	-	-	-	-	435
SAN QUENTIN PRISON RECEP	. 3	-	-	-	-	-	-	-	-	3
OUT OF STATE AND OTHER	61	38	9	-	-	<u>_</u>	1	1	-	110
	====	====	===	==	==	=	22	==	=	=== =
	4159	3032	647	42	11	6	30	27	1	7955

*EXCLUDES 43 HABITUAL OFFENDERS AND 6 SEX OFFENDERS SERVING "LIFE WIIH" SENTENCES.

__ \$)

POPULATION OF LIFE PRISONERS WITH A "DEATH", "LIFE WITHOUT" OR "LIFE WITH"* SENTENCE By Institution and Offense For Life Prisoners in Prison as of December 31, 1989

INSTITUTION	FIRST Degree Murder	SECOND Degree Murder	KID- Napping	CONSPIRACY To commit Murder 1st	CONSPIRACY To commit Murder 2nd	CONSPIRACY To commit Kidnapping	ATT FIRST Degree Murder	ASSAULT By life Prisoner	TRAIN WRECKING	TOTAL
AVENAL STATE PRISON	2	11	1	-	-	-	-	-	-	14
CA CORRECTIONAL CENTER	2	7	1	-	-	-	-	<u> </u>	-	10
CA CORRECTIONAL INST	37	43	9	-		-	-	-	-	89
CA CORRECTIONAL INST MAX A	238	97	39	5		-	3	1	-	383
CA CORRECTIONAL INST MAX B	202	76	20	2	1	-	1	6	-	308
CA INST FOR MEN	1	1		-	-	-	-	-	-	2
CA INST FOR MEN, EAST	3	5	-	-	-		-	-	-	8
CA INST FOR WOMEN	163	165	9	5	-	-	3	-	-	345
CA INST FOR WOMEN RECEP	-	4	-	-	- .	-	-	-	-	4
CA MEN'S COLONY	550	504	97	4	1	-	4	5	-	1165
CA MEDICAL FACILITY	281	151	46	3	-	-	1	2	-	484
CA MEDICAL FACILITY, SOUTH	133	173	27	1	- '	1	-	-	-	335
CA STATE PRISON, CORCORAN	220	155	44	3	2	-	1	7	-	432
CA REHABILITATION CENTER	10	23	3	-	— .	-	·	-	-	36
CORR TRAINING FACILITY, C	232	359	44	2	1	-	3	1	-	642
CORR TRAINING FACILITY, N	33	124	13	-	· -	-		-	1	171
CORR TRAINING FACILITY, S	1	2	- '	-	-	-	-	-	-	3
DEUEL VOCATIONAL INST	204	215	43	3	1		1	-	-	467
DEUEL VOCATIONAL INST RECEP	4	5	-	-		-	-	-	-	9
FOLSOM STATE PRISON	846	405	126	4	2	3	15	1	-	1402
FOLSOM STATE PRISON (NEW)	547	264	80	11	2	1	2	2	-	909
MULE CREEK STATE PRISON	20	52	7	. -	1	-	1	· _	-	81
NO CA HOMEN'S FACILITY	1	-	-	-	-	-	. –	-	-	1
NORTHERN RECEPTION CENTER	4	5	-	-	-	-	· -	-	-	9

*EXCLUDES 50 HABITUAL OFFENDERS AND 7 SEX OFFENDERS SERVING "LIFE WIIH" SENTENCES.

POPULATION OF LIFE PRISONERS WITH A "DEATH", "LIFE WITHOUT" OR "LIFE WITH"* SENTENCE by Institution and Offense for Life Prisoners in Prison as of December 31, 1989

INSTITUTION	FIRST DEGREE MURDER	SECOND Degree Murder	KID- Napping	CONSPIRACY To commit Murder 1st	CONSPIRACY To commit Murder 2nd	CONSPIRACY To commit Kidnapping	ATT FIRST Degree Murder	ASSAULT By life Prisoner	TRAIN Wrecking	TOTAL
PELICAN BAY STATE PRISON	99	72	15	-	1	1	3	2	-	193
RECEPTION CENTER CENTRAL	18	21	3	-	-	-	3	-	- 1	45
R. J. DONOVAN CORR FACILITY	65	122	19	-	_	-	1		. -	207
SIERRA CONSERVATION CENTER	9	16	3	- :	-		-	-	-	28
SAN QUENTIN STATE PRISON	328	53	19	2	-	-	-	-	-	402
SAN QUENTIN PRISON RECEP	5	11	1	-	-	-	1	-	-	13
OUT OF STATE AND OTHER	69	48	8	-	-	• _	3	1	-	129
	====	====	===	==	==	=	==	==	=	====
· · · · · · · · · · · · · · · · · · ·	4327	3189	677	45	12	6	46	28	1	8331

*EXCLUDES 50 HABITUAL OFFENDERS AND 7 SEX OFFENDERS SERVING "LIFE HIIH" SENTENCES.

SUITABLE/UNSUITABLE DECISION RATE FOR PAROLE CONSIDERATION HEARINGS HELD BETWEEN JULY 1, 1989 AND DECEMBER 31, 1989 BY OFFENSE

					DECISION		
OFFENSE	S	UIT	ABLE	UNS	UITABLE	тот	AL
FIRST DEGREE MURDER	3	C	1.0%)	286	(99.0%)	289	(58.9%)
SECOND DEGREE MURDER	3		2.5%)	119	(97.5%)	122	(24.8%)
KIDNAPPING	7	(9.9%)	64	(90.1%)	71	(14.5%)
ASSAULT BY LIFE PRISONER	Û	C	0.0%)	7	(100.0%)	7	(1.4%)
CONSPIRACY TO COMMIT MURDER 1ST	0	C	0.0%)	2	(100.0%)	2	(0.4%)
TOTAL HEARINGS HELD	13	C	2.6%)	478	(97.4%)	491	(100.0%)

58

SUITABLE/UNSUITABLE DECISION FOR CASES HEARD FOR PAROLE CONSIDERATION BETWEEN JULY 1, 1989 AND DECEMBER 31, 1989 BY OFFENSE AND BY TYPE OF HEARING

FIRST DEGREE MURDER

			DECISION	
		SUITABLE	UNSUITABLE	TOTAL
HEARING TYPE	INITIAL SUBSEQUENT	0 3	6 280	6 283
	TOTAL	3	286	289

SECOND DEGREE MURDER

DECISION

		SUITABLE	UNSUITABLE	TOTAL
HEARING TYPE	INITIAL SUBSEQUENT	3 0	99 20	102 20
	TOTAL	3	119	122

KIDNAPPING

		DECISION			•	
				SUITABLE	UNSUITABLE	TOTAL
HEARING TYPE	INITIAL SUBSEQUENT			0 7	12 52	12 59
	TOTAL			7	64	71

SUITABLE/UNSUITABLE DECISION FOR CASES HEARD FOR PAROLE CONSIDERATION BETWEEN JULY 1, 1989 AND DECEMBER 31, 1989 BY OFFENSE AND BY TYPE OF HEARING

ASSAULT BY LIFE PRISONER

DECISION	

		SUITABLE	UNSUITABLE	TOTAL
HEARING TYPE	INITIAL SUBSEQUENT	0 0	0 7	0 7
	TOTAL	0	7	7

CONSPIRACY TO COMMIT MURDER FIRST

DECISION

		SUITABLE	UNSUITABLE	TOTAL
HEARING TYPE	INITIAL SUBSEQUENT	0 0	0 2	0 2
	TOTAL	0	2	2



DECISION BY ETHNICITY FOR LIFE PRISONERS WITH PAROLE CONSIDERATION HEARINGS HELD BETWEEN JULY 1, 1989 AND DECEMBER 31, 1989

DECISION

 \hat{z}

ETHNICITY	SL	JITABLE	UNSU	ITABLE	Т	DTAL
	MALE	FEMALE	MALE	FEMALE	MALE	FEMALE
WHITE	3	1	. 160	9 	163	10
BLACK	5	0	184	5	189	5
HISPANIC	4	0	96	0	100	D
AMERICAN INDIAN	0	0	2	0	2	0
CHINESE	0	0	3	0	3	0
FILIPINO	0	0	6	0	6	0
HAWAIIAN	0	0	1	0	1	0
OTHER	0	0	12	0	12	0
TOTAL HEARINGS HELD	12	1	464	14	476	15

11

ି

LIFE PRISONERS RELEASED TO PAROLE Between July 1, 1989 and December 31, 1989 By County of Commitment and offense

OFFENSE

COUNTY OF COMMITMENT	FIRST DEGREE MURDER	SECOND DEGREE Murder	KIDNAPPING	ASSAULT BY Life prisoner	CONSPIRACY TO Commit Murder	TOTAL
ALAMEDA	2	0	0	0	0	2
CONTRA COSTA	2	0	0	0	0	- 2
FRESNO	2 ····	Ö, sin sin sin s	0	0	n	2
LOS ANGELES	4	1	3	0	0	8
MONTEREY	1	0	0		n	1
ORANGE	1	0	0	0	ñ	-
SAN BERNARDINO	2	0	1	0	0	े ू *
SAN DIEGO	i	Û	0	0	Ū	J 1
SAN FRANCISCO	2	0	0	0	0	2
STANISLAUS	··· 1	0	0	0	0	1
TULARE	1	0	1	0	0	2
VENTURA	0	0	1	0	0	1
TOTAL RELEASED	19	1	6	0	0	26

LIFE FRISONERS RELEASED TO PAROLE BETWEEN JULY 1, 1989 AND DECEMBER 31, 1989 BY COUNTY OF PAROLE AND OFFENSE

OFFENSE

COUNTY OF PAROLE	FIRST DEGREE MURDER	SECOND DEGREE MURDER	KIDNAPPING	ASSAULT BY LIFE PRISONER	CONSPIRACY TO COMMIT MURDER	TOTAL
ALAMEDA	2	0	0	0	0	2
CONTRA COSTA	2	0	0	0	0	2
FRESNO	0	0	1	0	0	1
LOS ANGELES	4	1	2	0	0	7
MADERA	1	0	0	0	0	1
MARIN	1	0	0	0	0	1
MONTEREY	1 a.	0	0	0	0	-
ORANGE	1	0	0	0	0	-
SAN BERNARDINO	0	0	1	0	0	-
SANTA CLARA	1	0	0	0	0	1
SAN DIEGO	I	0	1	0	0	2
SAN FRANCISCO	2	0	8	0	0	2
SAN JDAQUIN	1	0	0	0	0	- 1
SOLANO	1	0	0	0	0	1
STANISLAUS	1 · · · ·	0	0	0	n	1
VENTURA	0	0	1	0	0	1
TOTAL RELEASED	19	1	6	0	0	26

NUMBER OF LIFE PRISONER PAROLE SUITABILITY HEARINGS COMPLETED BETWEEN JULY 1, 1989 AND DECEMBER 31, 1989 BY INSTITUTION AND BY HEARING TYPE

INSTITUTION	INITIAL	SUBSEQUENT	PROGRESS	TOTAL
AVENAL STATE PRISON	-	1	-	1
CALIFORNIA CORRECTIONAL INSTITUTION	6	21	3	30
CALIFORNIA CORRECTIONAL INSTIT MAX A	1	2	—	3
CALIFORNIA CORRECTIONAL INSTIT MAX B	2	10	_	12
CALIFORNIA INSTITUTION FOR MEN	2	-	_	2
CALIFORNIA INSTITUTION FOR WOMEN	7	8		15
CALIFORNIA MEN'S COLONY	25	115	8	148
CALIFORNIA MEDICAL FACILITY	9	63	5	77
CALIFORNIA MEDICAL FACILITY, SOUTH	6	14	1	21
CALIFORNIA STATE PRISON, CORCORAN	2	5	-	7
CALIFORNIA REHABILITATION CENTER	2	6	1	9
CORRECTIONAL TRAINING FACILITY, CENTRAL	31	30	2	63
DEUEL VOCATIONAL INSTITUTION	9	25	2	36
FOLSOM STATE PRISON	10	19	1	30
FOLSOM STATE PRISON (NEW FACILITY)	2	9	-	11
MULE CREEK STATE PRISON		4	-	4
RICHARD J. DONOVAN CORRECTIONAL FACILITY	3	16	1	20
SIERRA CONSERVATION CENTER	_	1	-	1
SAN QUENTIN PRISON	1	16	3	20
OUT OF STATE AND OTHER JURISDICTIONS	2	6	2	10
	===	===	==	===
	120	371	29	520

LENGTH OF TIME UNTIL NEXT PAROLE CONSIDERATION HEARING FOR LIFE PRISONERS FOUND UNSUITABLE FOR PAROLE DURING HEARINGS HELD BETWEEN JULY 1, 1989 AND DECEMBER 31, 1989 BY OFFENSE

	TIME UNTIL NEXT HEARING					
OFFENSE	ONE YEAR		TWO YEARS	THREE YEARS	TOTAL	
FIRST DEGREE MURDER	188	(65.7%)	75 (26.2%)	23 (8.0%)	286 (59.8%)	
SECOND DEGREE MURDER	71	(59.7%)	48 (40.3%)	0 (0.0%)	119 (24.9%)	
KIDNAPPING	46	(71.9%)	18 (28.1%)	Û (0.0%)	64 (13.4%)	
ASSAULT BY LIFE PRISONER	3	(42.9%)	3 (42.9%)	1 (14.3%)	7 (1.5%)	
CONSPIRACY TO COMMIT MURDER 1ST	0	(0.0%)	2 (109.0%)	0 (0.0%)	2 (0.4%)	
TOTAL HEARINGS HELD	308	(64.4%)	146 (30.5%)	24 (5.0%)	478 (100.0%)	