
128932



ANNUAL REPORT FISCAL YEAR 1990

State of Maine Judicial Department

Administrative Office of the Courts 70 Center Street, P.O. Box 4820, D.T.S. Portland, Maine 04112

This annual report reports activity and caseload statistics on a fiscal year (July 1 - June 30) basis. Until fiscal year 1989, State of Maine Judicial Department reports had been done on a calendar year (January - December) basis. For the next several years, previous calendar year caseload data will be displayed in addition to the new fiscal year data in order to preserve the ability to perform trend analyses.

128932

U.S. Department of Justice National Institute of Justice

This document has been reproduced exactly as received from the person or organization originating it. Points of view or opinions stated in this document are those of the authors and do not necessarily represent the official position or policies of the National Institute of Justice.

Permission to reproduce this copyrighted material has been granted by

Maine Administrative Office
of the Courts

to the National Criminal Justice Reference Service (NCJRS).

Further reproduction outside of the NCJRS system requires permission of the copyright owner.

State of Maine

ADMINISTRATIVE OFFICE OF THE COURTS

P.O. Box 4820 Downtown Station Portland, Maine 04112 207-879-4792

Dana R. Baggett State Court Administrator

January 1991

The Honorable Vincent L. McKusick, Chief Justice of the Supreme Judicial Court The Honorable John R. McKernan, Governor of Maine Ladies and Gentlemen of the 115th Maine Legislature

It is my pleasure and privilege to transmit the Annual Report of the Judicial Department for the 12 month period between July 1, 1989 and June 30, 1990. This is the 14th such report.

The total number of filings in all courts of the Judicial Department declined by about one percent after climbing steadily since 1984. Dispositions in all courts reached an unprecedented peak of 326,070, however.

Filings in the Superior Court reached an all time high of 20,583, an increase of nearly 10% in one year. Dispositions kept pace with 19,837 being recorded, also record-breaking. Last year was the first one in which over 18,000 cases were disposed by Superior Courts statewide.

This report presents in words and data the activities and results achieved by nearly 400 women and men of the Judicial Department in its four court systems and offices located throughout the state, literally from Fort Kent to York and Calais to Springvale. No report can adequately describe the good work they do in service to the citizens of Maine.

This report was prepared by Marcy Kamin, Management Analyst in the AOC, ably assisted by Sherry Reed who compiled and edited the data. Debra Olken provided overall direction. Fran Norton produced the final report for publication. Many thanks to them all.

Sincerely,

Grand Boygut

f

	TABLE OF CONTENTS					
			\$ 1 m	IV.	Administrative Court Caseload Statistics	
"THE	STATE OF THE JUDICIARY"	1			Statistical Tables	119
	ief Justice Vincent L. McKusick					
. ,				٧.	Court Mediation Service Caseload Statistics	
THE	YEAR IN REVIEW				Narrative Summary of Caseload Statistics	121
	7				Statistical Tables	121
Fiscal	Information	7				
Court	Structure	12		VI.	Court Appointed Special Advocate	
State	Court Caseload Summary	15			(CASA) Program	
	Administration	17			Narrative Summary of Caseload Statistics	125
Statu	tory Responsibilities of the Admin-	18			Statistical Table	126
	strative Office of the Courts					
Activi	ties and Projects	20			<u>TABLES_INDEX</u>	
Comr	nittees of the Judicial Department	29				
	ial Roster	37		FISCA	L INFORMATION	
Clerk	Roster	39				
				F-1	Comparative Expenditure Summary	7
APP	ENDICES			F-2	Expenditures by Category	8
				F-3	Comparative Revenue Summary	9
l.	Law Court Caseload Statistics			F-4	Comparative Revenue Summary	10
	Narrative Summary of Caseload Statistics	41			for Superior Court	
	Statistical Tables	42		F-5	Comparative Revenue Summary for	11
					District Court and Administrative Court	
II.	Superior Court Caseload Statistics					
	Map of Superior Court Locations	49		AR-1	Active Retired Judges Status	14
	Narrative Summary of Caseload Statistics	50				
	(including Medical Malpractice claims)			<u>S TATI</u>	E COURT CASELOAD SUMMARY	16
	Total Caseload Statistical Table	52				
	Civil Statistical Tables	53		CJR-1	Committee on Judicial Responsibility	26
	Civil Definitions	63			Complaints	
	URESA Statistical Tables	65				
	Criminal Statistical Tables	69		CS-1	Court Security Incidents	28
	Criminal Definitions	83				
				L AW	COURT CASELOAD	
III.	District Court Caseload Statistics					
	Map of District Court Locations	85		LC-1	Total Caseload and Written Opinions	42
	Narrative Summary of Caseload Statistics	86		LC-2	Dispositions	43
	Statistical Tables	87		LC-3	Average Time to Disposition	44
	Case Type Definitions	116		LC-4	Actual Time to Disposition	46
	Footnotes	117		LC-5	Appellate Division Caseload	48

SUPERIOR COURT CASELOAD

MM-1	Medical Malpractice Cases	50
SC-1	Total Caseload Summary	52
SC-2	Civil Filings Summary	53
SC-3	Civil Dispositions Summary	54
SC-4	Civil Pending Caseload Summary	55
SC-5	Civil Filings and Dispositions	56
	by Type of Case	
SC-6	Civil Dispositions by Type of Disposition	57
SC-7	Civil Jury Trials	58
SC-8	Civil Non-Jury Trials	59
SC-9	Age of Civil Pending Caseload	60
SC-10	Average Time to Civil Jury Trial	61
SC-11	Actual Time to Civil Disposition	62
SC-12	URESA Filings Summary	65
SC-13	URESA Dispositions Summary	66
SC-14	URESA Pending Caseload Summary	67
SC-15	Criminal Filings Summary	69
SC-16	Criminal Dispositions Summary	70
SC-17	Criminal Pending Caseload Summary	71
SC-18	Criminal Filings and Dispositions	72
	by Type of Case	
SC-19	Criminal Filings and Dispositions	73
	by Class of Charge	
SC-20		74
	and Outstanding Warrants of Arrest	
SC-21	Criminal Dispositions by Type of Case	75
	and Class of Charge	
SC-22	. , , , ,	76
SC-23		77
SC-24		78
SC-25		79
SC-26		80
	to Trial and Disposition	
SC-27	Criminal Transfers - Average Time	81
	to Trial and Disposition	
SC-28	Actual Time to Criminal Disposition	82

DISTRICT COURT CASELOAD

DC-1	Total Filings	87
DC-2	Total Filings in the Ten Largest Court Locations	89
DC-3	Filings, Excluding "Civil Violations and Traffic Infractions"	90
DC-4	Caseload by Type of Case	92
DC-5	Child Protective Filings Detail	111
DC-6	Waivers	112
DC-7	Electronic Recording Division, Number of Transcriptions	114
DC-8	Electronic Recording Division, Recording Time by Court Location	115
ADMI	NISTRATIVE COURT CASELOAD	
AC-1	Caseload Statistics	119
AÇ-2	District Court and Superior Court Cases Heard by Administrative Court Judges	120
COUF	T MEDIATION SERVICE CASELOAD	
CM-1	Caseload Summary by Type	121
CM-2	Statewide Summary by Case Type and Disposition	122
СМ-3	Cases Mediated by Type of Case - Detail	123
	A) ACTIVITY SUMMARY	126

"THE STATE OF THE JUDICIARY"

by

Chief Justice Vincent L. McKusick

A Report to the Joint Convention of the 114th Maine Legislature (Second Regular Session)

February 20, 1990

"THE STATE OF THE JUDICIARY"

A Report to the Joint Convention of the 114th Legislature

By Chief Justice Vincent L. McKusick

February 20, 1990

I come to this podium for the 12th time to report to you of the Legislature on the "State of the Judiciary." I come before you at a time when you are wrestling with money problems caused by a slowing economy. We who work in the courts know we must do what we can to help you meet those problems. It is times like these when the 3 C's of communication, cooperation, and comity among the three great branches are more important than ever. In a moment I will have something to say about budget matters, but my first obligation to you is to report on how the Maine courts are doing - where we've been in the last year and where we should be going.

The State of the Judiciary is sound. We are fulfilling our role as the backbone of a democratic society by ensuring the rule of law. In the most elementary terms an effective judiciary ensures that those who do violence against society can be prosecuted and punished; that a forum is available to resolve disputes among private citizens so that resort to lawlessness is avoided; and that elected and appointed boards and officials, whether state regulatory agencies, local zoning boards, police officers or others, are held to the rule of law by judicial review of their actions. Courts are the prerequisite to a society living under the rule of law as opposed to rule by force. The central place occupied by courts in our constitutional democracy is dramatized by the fact that from our earliest days the principal government building in every county has been designated the "Courthouse".

Going beyond those basic functions that have always made our courts of premier importance in maintaining the kind of society we

all desire, we in Maine have in recent decades turned time and again to the courts for help in addressing emerging public needs. Let me tick off some of the many areas in which the Legislature has added to the responsibilities of the courts: Fighting drunk driving, consumer protection, creation of strict product liability. protection against discrimination, protection of children and sponses from abuse and neglect, protection against harassment. environmental protection and regulation of land use, protection of our institutionalized citizens, control of health care costs, and the list goes on. In each case the courts become involved by the Legislature's creation of a new criminal offense or a new civil cause of action or a new right to judicial review of administrative action, or some combination of the three. In the last session alone, 40 new laws increased access to the courts: each of them represents the application of a judicial solution to a public problem. The Maine judiciary is performing well its steadily increasing role in society. At the same time we do it with a remarkably small judiciary. Maine stands either 48th or 49th among the states in the number of judges per capita.

In 1989 the workloads of all our courts continued at an all-time high. Filings in the Law Court fell just short of setting a new record; yet the Court again heard and decided that heavy load of appeals with reasonable promptness. No State Supreme Court in the country has a better record for sustained diligence and promptness in handling its appellate case load.

More than 340,000 new cases - an astonishing number to contemplate - were filed in our trial courts last year. The District Court did experience a drop in the number of traffic infractions brought to court, but that drop was more than offset by a 6.7% increase in all the rest of its civil and criminal case filings. It is those other cases, numbering 179,000 new cases last year, that make the greatest demand on District Court time and resources. The Superior Court saw a significant increase in the filings of both civil and criminal cases. Superior Court criminal filings were up 13% over 1988. At the same time the cases in both of our basic trial courts are becoming more complex and take more time to try.

in the Superior Court the prelitigation screening panels for medical malpractice cases continue to produce a success story. In the three years the program has been in operation, about 100 notices of malpractice claims have been filed each year. The screening panels are succeeding in disposing of the great bulk of these cases, thus avoiding suit being brought on those claims.

In 1989 the Court Mediation Service, under its director Jane Orbeton, had its busiest year ever, conducting almost 4700 mediations; over 70% in domestic relations. The high quality of the Maine Mediation Service has been recognized by the State Justice Institute. The Institute has given us a substantial grant to determine whether mediation can be safely and appropriately used for cases where domestic violence has occurred and if so to design a program of special mediation techniques and special mediator training for those cases.

1989 was a year of tremendous growth in our Court Appointed Special Advocates or CASA program. CASA, directed by Mary-Gay Kennedy, provides volunteer guardians ad litem in child protection proceedings. 306 new cases were assigned to CASA volunteers at 16 different court locations across the state. Typically a CASA volunteer works 10 to 15 hours a month for about 24 months on each case. At year's end, 195 dedicated and specially trained volunteers were actively representing the needs of children in 527 pending cases. Without these public-spirited volunteers the courts would have to appoint lawyers as guardians ad litem for the children. The CASA volunteers are saving the courts money and at the same time are rendering an invaluable service to children at risk.

Last summer the Supreme Judicial Court appointed a blue ribbon committee to review the Maine Code of Judicial Conduct. That Code has been in place since 1974. Colin Hampton, the former Chairman of the Committee on Judicial Responsibility and Disability, chairs the committee and Dean Wroth of the University of Maine Law School serves as consultant. As its first task, the Committee is drafting extensive financial reporting requirements for judges. I understand that in a matter of days the Committee's

draft will be distributed to the public for comment. My Court intends to take prompt action on this matter of financial disclosure by judges.

Last fall, our trial courts put into effect uniform child support guidelines. The federal government had mandated that all states adopt child support guidelines by October 12, 1989. In response to that mandate and to state legislation, the Supreme Judicial Court on the recommendation of an advisory committee experienced in such matters promulgated child support guidelines to meet the federal deadline. Pending before you is legislation on the same subject to remove any question of the proper division of responsibility between the legislative and judicial branches.

You also have before you a proposed resolve to support the creation of a Task Force on Gender Bias in the Courts, such as the task forces that now exist in more than half the states. This proposal results from my appointment last summer of an exploratory committee on that subject, co-chaired by Attorney Estelle Lavoie and Superior Court Justice G. Arthur Brennan. Most certainly gender bias has no place whatsoever in the Temple of Justice. All of us who have any responsibility with respect to the courts must be sensitized to guard against gender discrimination of any form or description. I commend that legislation to your favorable consideration.

In 1989, the Judicial Department's Education Committee, headed by my colleague Justice Hornby, developed an arrangement with the University of Maine Law School for the expanded and more effective use of our own in-state resources for continuing training for our judges. The arrangement recognizes that the law is becoming more complex and that continuing judicial education is essential to make best use of our Department's most valuable resource - our judges. Professor Zarr at the Law School has already produced two excellent programs for all of us judges and has started a library of video and other judicial education materials. The current budget strictures have forced us to cut the program back to a mere holding

position, but in the long haul it will be false economy not to make use of our resources right here at home in keeping our judges informed and productive.

All the promise of the Maine Court Facilities Authority that I reported to you last year is coming true. The addition to the Cumberland County Courthouse, financed in part by the Authority, is now well into construction and will be open by July 1 next year. The need to rebid that project turned out to be a blessing in discuise; the redesigned building has an additional large courtroom and is more functional and efficient, and still the second time around the project came in within budget. The Authority is now working on the bond issue to construct the new District Court building in West Bath (which will consolidate the Bath and Brunswick courts) and the District Court building in Presque Isle. That bond issue will also fund planning for court improvements in Dover-Foxcroft, Machias and York County. Under the guidance of the experts in finance and real estate development who serve on the Authority, we are achieving a more standardized and professional approach to planning court facizaties.

I now turn to the budget. We have been working diligently on these matters with Finance Commissioner Millett and your Joint Committee on Appropriations and Financial Affairs. We in the courts have taken up the challenge to control expense. We now regularly ask ourselves the same question that was asked in the gas rationing days of World War II - some of us can remember those days - we ask, "Is this trip necessary?"

It is very difficult indeed for the courts to make adjustments of the magnitude asked of us. In my appearance before you last year I identified our number one need to be 50 new people in the clerks' offices at our 49 trial court locations. That need remains unmet. We have always run a tight ship. Now it must be an even tighter ship, but the opportunity for savings in our operational budgets is limited.

In this connection, let me make three points. First, the services

rendered by the courts are not discretionary on the part of the courts. Most of what the courts do is mandated by constitution or statute. The discretion to use the courts lies elsewhere. The courts have to take each case that comes in the door and address it fairly, judiciously and promptly. Once the Legislature defines criminal offenses, what comes to court depends upon law enforcement activity and prosecutorial discretion. On the civil side, nearly every session of the Legislature creates new causes of action or new areas of judicial review of governmental action. Discretion rests with the litigants who can obtain on demand the services of the courts. Let me give you one example of how that discretion was exercised under a statute now only 2-1/2 years old. Pursuant to the Protection from Harassment Act enacted in 1987, a person subjected by another to repeated acts of intimidation may obtain a court protective order. The Act requires the District Court to give clerical assistance to the plaintiffs in preparing the petition and other papers and then requires the court to hold a full hearing within 21 days. In its first full year in effect this new law produced about 3400 cases; almost as many as were produced that same year by the Protection from Family Abuse statute enacted 8 years earlier. The courts are entirely willing to take on this task - which the figures show is a necessary service for an harmonious society - but my point is that the courts have no discretion in the volume of additional work resulting from an expansion of the litigation rights of our citizens. Another very large item in the courts budget is made nondiscretionary by the United States and Maine Constitutions which mandate that the State provide counsel to indigent criminal defendants. In sum, the courts have relatively little in discretionary spending to eliminate.

My second point is that the courts are not big spenders. Our gross budget this year is of the order of \$32 million, only 1% of the total State budget. Furthermore, on the other side of the revenue-and-expenditure account, the courts collect fines and fees of well over \$22 million. Though the courts don't have any dedicated revenues for their support, the net burden of the Judicial Department on the public fisc is a relatively small one. I must note also that a curtailment in the operations of the courts

can have a counterproductive effect on court revenues.

My third point is this: Our budget problems present a challenge to all of us in State Government. A joint challenge is presented to us in the courts and you in the Legislature to identify and implement all those other savings in court expenditures that can be accomplished only by legislative action. To meet this joint challenge we look forward to working closely with a special subcommittee of your Appropriations Committee. Let me suggest merely by way of illustration three areas where you might help us in achieving desirable economies and budget control.

First, for two years the Probation and Parole Division of Corrections has conducted an indigency screening program in York and Cumberland Counties. This pilot program which screens out criminal defendants who do not qualify by indigency for appointment of state-paid counsel, is scheduled next month to be ended by Probation and Parole. Indigency screening more than pays for itself by reducing calls upon the sizeable line item for court-appointed counsel in our court budget. I hope we can find a way to continue and expand that program. The integrity of our court appointed counsel system is also at stake.

Second, by an historical anomaly the Judicial Department pays the fees for police officers and other prosecution witnesses in the District Court, even though the courts have no effective way of monitoring and controlling those expenses. Rationally, these witness fees, substantial in total amount, should be paid from the budgets of the district attorney offices, where those expenses can be monitored and controlled in the same way as all other prosecution expenses. Indeed, the district attorney offices do assume these expenses when the cases get into the Superior Court. Of course, we must work out a way for the district attorneys to have the wherewithal to take over this budget expense.

Third, in a time of fiscal stringency we might well consider consolidation of some of our 50 trial court facilities. Many are partime courts. Some operate with a judge one day or less a week.

yet must be maintained and staffed full time to receive filings and to process necessary paperwork. The challenge is to carry out these cost-saving consolidations with a minimum of inconvenience to the public.

These three suggestions I submit to you as examples of what we jointly might do to meet the budget challenge. I know there are others. If we take joint action to make improvements in the operations of the courts, we will turn that budget challenge into a budget opportunity for the long pull.

Your Joint Committee on the Judiciary, through a subcommittee, has issued a final report on its Court Jurisdiction Study. I applaud its recommendations for increased liaison between the Legislature and the courts, including membership of the Judiciary Committee chairs on the Judicial Council. The Judicial Council is the body created by statute to "make a continuous study of the judicial system" of Maine. I also believe firmly in the Study's recommendation that our Administrative Court be merged into our basic trial courts - its appellate jurisdiction going to the Superior Court and its licensing iurisdiction to the District Court. Now is the time for that sensible restructuring. By it we will be able to make the best use possible of our judicial resources. We in the courts look forward to implementing the Study's correlative recommendation that we set up a Family and Administrative Law Division for a two-year test at the Portland District Court. Our Chief Administrative Court Judge Dana A. Cleaves, very experienced in family law matters, will be in charge of that experiment. In organizing that new division and developing its method of operating, Judge Cleaves will have the full support and the personal involvement of myself and the other Chiefs, Pease, Goranites, and Brody.

The principal recommendation of the Judiciary Committee's Report I leave to the last. It recommends the creation of a commission to study the future of Maine's courts. It is timely that we lift our eyes up from our daily chores to look at the horizon ahead of us. Like the rest of the world, Maine is facing a host of demographic, economic, environmental, technological and other

societal changes. We must all become futurists to anticipate what new demands the 21st Century - less than a decade away - will make of our courts. I concur that a wide-ranging review of our court system could well be undertaken either by a special commission or by the existing Judicial Council.

We can be proud of our Maine courts. You in the Legislature and we in the Third Branch, year in and year out, in good times and not so good times, have worked together step-by-step to improve our courts - and thereby to improve the quality of justice rendered Maine citizens. We have made steady progress toward our goal - that's the State of Maine way. What I see as I go around the country as President-Elect of the Conference of Chief Justices confirms the high quality of our Maine courts. We must do our best in addressing budget exigencies of the moment to preserve the quality of justice in our beloved State. That is our challenge!

THE YEAR IN REVIEW

FISCAL INFORMATION

COURT STRUCTURE

- Supreme Judicial Court (Law Court)
- Superior Court
- District Court
- Administrative Court
- Judicial Scheduling
- Use of Active Retired Judges

STATE COURT CASELOAD SUMMARY

COURT ADMINISTRATION

STATUTORY RESPONSIBILITIES OF THE ADMINISTRATIVE OFFICE OF THE COURTS

ACTIVITIES AND PROJECTS

- Court Facilities
- Trial Court Computerization
- Administrative Computerization
- Fiscal Department Activities
- Indigent Defense Activities
- Legislative Highlights
- Judicial Education
- County Law Libraries
- Maine Commission to Commemorate the Bicentennial of the United States Constitution
- Committee on Judicial Responsibility and Disability
- Maine Judicial Council
- Court Security Services

COMMITTEES OF THE JUDICIAL DEPARTMENT

- Committee Listing
- Committee Membership

JUDICIAL ROSTER

CLERK ROSTER

FISCAL INFORMATION

The Judicial Department operates from the State general funds which are appropriated by the Legislature. It also administers several grants from public sources. The expenditure and revenue data are presented for the State fiscal year ended June 30, 1990.

Expenditures

Judicial Dept expenditures for FY'90 totaled \$31,035,501, an increase of 12.5% over the previous year. The following is a summary of expenditures by Department subdivision:

COMPARATIVE EXPENDITURE SUMMARY FOR FISCAL YEARS ENDED JUNE 30TH

TABLE F-1

SUBDIVISION						% of	% Change	% Change
	FY'86	FY'87	FY'88	FY'89	FY'90	Total	86-90	89-90
District Court	\$8,709,312	\$9,591,748	\$10,638,773	\$12,564,983	\$12,235,340	39.4	40.5	-2.6 (d)
Superior Court (a)	\$7,674,554	\$8,111,336	\$9,287,113	10,068,416	8,744,533	28.2	13.9	-13.1 (d)
Supreme Judicial Court	\$1,633,938	\$1,732,209	\$2,031,360	2,429,509	2,437,554	7.9	49.2	0.3 (d)
Administrative Office of the Courts	\$778,073	\$697,175	\$812,600	1,004,438	876,379	2.8	12.6	-12,7
Court Automation	\$266,547	\$429,574	\$456,203	456,049	347,027	. 1.1	30.2	-23.9
Other Department Activities (e)	\$339,068	\$398,450	\$399,842	413,912	1,372,822	4.4	304.9	231.7
Administrative Court	\$228,212	\$290,714	\$331,788	356,127	372,411	1.2	63.2	4.6
Court Appointed Special Advocate		\$49,988	\$57,936	72,343	75,157	0.2		3.9
Court Security Administration	-	\$36,900	\$49,044	90,201	151,646	0.5	•	68.1
Special Projects (b)	\$46,912	\$31,962	\$62,395	97,237	89,781	0.3	91.4	-7.7
Bicentennial Commission	-	\$31,877	\$42,005	31,293	24,367	0.1	-	-22.1
Judicial Council (c)	\$7,007	\$8,275	\$6,732	13,865	6,316	0.0	-09.9	-54,4
Indigent Defense (d)	<u>.</u>	- .	-	•	4,302,168	13.9		-
TOTAL	\$19,683,623	\$21,410,208	\$24,175,791	\$27,598,373	\$31,035,501	100.0	57.7	12.5

- (a) As in prior years, statutory payments to county law libraries have been included within Superior Court expenditures.
- (b) Special Projects which were administered with federal and private monies during the fiscal year were as follows:

Court Automation: \$86,811 \$2,970

Purchase of books for various Law Libraries:

(c) The increase in Judicial Council expenditures from FY'88 - FY'89 is due to \$7,443 spent in FY'89 for the Alternative Dispute Resolution program, administered through the

separately due to conversion to a new internal accounting system. (e) This category increased dramatically in FY'90 due to the absorption of costs associated with construction of the Cumberland County Courthouse parking garage.

Council. (d) Prior to FY'90, indigent defense costs were included in expenditure figures for the courts in which the costs originated. Indigent defense costs for FY'90 are broken out

	. 90	of "All		· %	of All		· · · · · · · · · · · · · · · · · · ·	of "All		9	6 of "All		- %	of "All	
	FY86	Other*	% of	FY'87	Other*	% of	FY88	Other"	% of	FY'89	Other*	% of	FY'90	Other*	% of
	Expenditures	Total	Total	Expenditures	Total	Total	Expenditures	Total	Total	Expenditures	Total	Total	Expenditures	Total	Total
PERSONAL SERVICES	\$9,417,648		48.0	\$10,491,081		49.1	\$12,993,706		53.9	\$13,965,295		50.6	\$15,394,892		49.6
ALL OTHER															
Court Appt. Counsel	\$1,962,178	20.0		\$2,162,649	20.8		\$2,087,750	19.5		2,925,974	22.6		3,649,054	24.0	
Pensions	\$1,290,029	13.1		\$1,348,635	12.9		\$1,467,626	13.7		1,450,729	11.2		1,527,953	10.1	
Traverse Jury Costs	\$1,133,717	11.5		\$1,187,574	11.4		\$1,194,790	11.2		1,297,370	10.0		1,242,543	8.2	
Leases	\$835,585	8.5		\$1,030,181	9.9		\$1,052,249	9.8		1,504,443	11.6		2,240,653	14.8	
Court Officers*	\$699,936	7.1		\$587,453	5.6		\$631,847	5.9		742,075	5.7		726,932	4.8	
Medical Services*	\$402,464	4.1		\$370,960	3.6		\$317,239	3.0		357,669	2.8		413,437	2.7	
Witness Fees*	\$384,495	3.9		\$426,497	4.1		\$434,988	4.1		461,676	3.6		585,740	3.9	
Telephone	\$345,516	3.5		\$401,388	3.9		\$325,473	3.0		350,962	2.7		415,173	2.7	
Bailiffs*	\$332,588	3.4		\$418,889	4.0		\$465,885	4.4		556,448	4.3		557,798	3.7	
In-State Travel	\$322,873	3.3		\$305,859	2.9		\$354,734	3.4		365,093	2.8		329,033	2.2	
Postage -	\$301,870	3.1		\$302,584	2.9		\$326,187	3.0		393,886	3.0		421,135	2.8	
Mediators	\$204,159	2.1		\$273,502	2.6		\$257,621	2.4	_	245,405	1.9		341,698	2.3	
Printing/Binding	\$192,812	2.0		\$169,591	1.6		\$145,526	1.4		130,000	1.0		128,412	0.8	
County Law Libraries	\$189,085	1.9		\$189,250	1.8		\$189,250	1.8		195,490	1.5		204,594	1.3	
Photocopying	\$133,105	1.4		\$144,864	1.4		\$141,260	1.3		140,738	1.1		173,263	1.1	-
Grand Juny Costs	\$132,323	1.3		\$128,690	1.2		\$122,370	1.1		121,478	0.9		162,459	1.1	
Office Supplies	\$131,201	1.3		\$131,907	1.3		\$129,073	1.2		157,722	1.2		160,682	1.1	
Books	\$106,740	1.1		\$93,489	0.9		\$102,576	1.0		150,717	1.2		211,198	1.4	
Transcript Costs*	\$100,322	1.0		\$90,355	0.9	-	\$91,030	0.9		101.328	8.0		124,867	0.8	
Misc. Professional Fees		0.9		\$67,394	0.6		\$67,122	0.6		214,400	1.7		126,391	0.8	
Investigators*	\$73,540	0.7		\$64,546	0.6		\$45,607	0.4		61.898	0.5		87,151	0.6	
. Other*	\$459,568	4.7		\$525,745	5.0		\$746,666	7.0		993,159	7.7		1,343,415	8.9	
Total All Other	\$9,823,838	100.0	50.0	\$10,422,002	100.0	48.8	\$10,706,869	100.0	44.4	\$12,918,660	100.0	46.8	\$15,173,581	100.0	48.9
CAPITAL	\$395,226		2.0	\$465,163		2.2	\$412,821		1.7	\$714,420		2.6	\$467,028		1.5
TOTAL **	\$19,636,712		100.0	\$21,378,246		100.0	\$24,113,396		100.0	\$27,598,375		100.0	\$31,035,501		100.0

*DEFINITIONS

Court Officers: Payments to county sheriffs to provide security in Superior Court and payments to county sheriffs and municipal police departments to surve as court complaint officers in District Court.

Medical Services: Psychiatric examinations and testimony under the following circumstances: involuntary hospitalization of mentally ill and mentally retarded individuals; periodic review of mentally ill individuals and re-certification of mentally retarded individuals; indigent criminal defendants, and any other criminal defendants upon the order of the judge, in Superior Court and District Court cases.

Witness Fees: Payments to municipal police departments, county sheriffs, state police and the State Department of Inland Fisheries and Wildlife for their officers to serve as witnesses for the prosecution in District Court cases, and for indigent defendants in Superior Court and District Court cases, and to private citizens serving as witnesses in any case.

Balliffs: Payments to county sheriffs and municipal police departments to provide security in the District Court.

Transcript Costs: Transcript costs for indigent defendants, and for judicial review in sentencing.

Investigators: Investigators in indigent defense cases.

Other: Data processing, casual labor, complaint justices, research services, analysis and lab services, out of state travel, utilities, rent and repairs to equipment, subscriptions, dues, janitorial services, clothing, miscellaneous and minor equipment, training, and disability compensation.

^{**} Does not include special projects administered with federal monies.

REVENUE

Judicial Department gross revenue for FY90 totaled \$22,055,022. Table F-3 below identifies a source breakdown of that revenue for FY86 through FY90.

Revenue for Superior Court locations is shown on Table F-4. Revenue for the District Court locations, including the Administrative Court, is shown on Table F-5.

All funds collected by the Judicial Department, except project grants, go into the State general fund. A relatively small proportion of these funds consists of fines for specific violations of law which are dedicated to certain agencies. A comparative summary of dedicated fines by fiscal year is also shown below.

COMPARATIVE REVENUE SUMMARY FOR FISCAL YEARS ENDED JUNE 30TH

TABLE F-3

REVENUE	1986	1987	% Chg. '86-'87	1988	% Chg. '86-'87	1989	% Chg. '86-'87	1990	% Chg. '86-'87
Superior Court	\$1,243,496	\$1,480,868	19.1	\$1,779,142	20.1	\$1,821,387	2.4	\$2,091,233	14.8
District Court	12,273,563	14,497,824	18.1	17,307,393	19.4	18,568,536	7.3	19,619,219	5.7
 Administrative Court 	82,932	100,672	21.4	96,032	-4.6	94,782	-1.3	113,226	19.5
Miscellaneous (a)	154,947	218,194	40.8	228,999	5.0	72,525	-68.3	231,344	219.0
TOTAL REVENUE	\$13,754,938	\$16,297,558	18.5	\$19,411,566	19.1	\$20,557,230	5.9	\$22,055,022	7.3
LESS DEDICATED REVENUE									
Dept. of Transportation	\$665,145	\$717,399	7.9	\$739,960	3.1	\$1,034,348	39.8	\$953,318	-7.8
• Dept. of Inland Fisheries & Wildlife	345,978	458,381	32.5	436,156	-4.8	499,658	14.6	506,806	1.4
Transportation Safety Fund	118,720	102,160	-13.9	139,365	36.4	193,672	39.0	311,759	61.0
Municipalities	49,631	52,186	5.1	64,373	23.4	51,440	-20.1	65,526	27.4
Dept. of Agriculture	0	0	0.0	0		. 0		0	
• Dept. of Conservation	2,580	2,750	6.6	4,770	73.5	4,591	-3.8	3,970	-13.5
Miscellaneous Agencies	5,929	3,950	-33.4	1,100	-72.2	32,951	2895.5	1,943	-94.1
Jail Fund				250,739		348,551	39.0	367,688	5.5
TOTAL DEDICATED REVENUE	\$(1,187,983) 	\$(1,336,826)	12.5	\$(1,636,463)	22.4	\$(2,165,211)	32.3	\$(2,211,010)	2.1
NET GENERAL FUND REVENUE	\$12,566,955	\$14,960,732	19.0	\$17,775,103	18.8	\$18,392,019	3.5	\$19,844,012 =======	7.9
REVENUE FOR SPECIAL PROJECTS	\$71,469	\$23,291		\$0		\$44,985		\$0	

NOTE: This information is prepared on a cash basis and does not take into consideration any accruals.

(a) FY'88 includes receipt of \$112,500 from Cumberland County District Attorney Extradition Account.

COMPARATIVE REVENUE SUM	MARY FOR SUP	ERIOR COURT	LOCATION	S FOR FISCAL	YEARS EN	DED JUNE 30TH	1	TÀ	BLE F-4
COURT	1986 Revenue	1987 Revenue	% chg. '86-'87	1988 Revenue	% chg. '87-'88	1989 Revenue	% chg. '88-'89	1990 Revenue	% chg. '89-'90
ANDROSCOGGIN	\$91,415	\$95,593	4.6	\$116,768	22.2	\$114,638	-1.8	\$186,563	62.7
(Auburn) AROOSTOOK	64,378	60,369	-6.2	74,653	23.7	89,027	19.3	90,374	1.5
(Houlton) CUMBERLAND	253,520	296,531	17.0	399,435	34.7	402,216	0.7	451,613	12.3
(Portland) FRANKLIN	52,129	65,669	26.0	70,169	6.9	62,191	-11.4	83,817	34.8
(Farmington)	39,974	47,875	19.8	60,897	27.2	64,186	5.4	77,323	20.5
(Ellsworth) KENNEBEC	115,640	105,188	-9.0	113,662	8.1	129,908	14.3	127,761	-1.7
(Augusta) KNOX	74,112	88,138	18.9	90,302	2.5	88,692	-1.8	98,714	11.3
(Rockland)	53,826	103,314	91.9	70,345	-31.9	81,988	16.6	77,945	-4.9
(Wiscasset) OXFORD	41,080	49,806	21.2	70,821	42.2	54,394	-23.2	50,859	-6.5
(South Paris) PENOBSCOT	109,865	154,942	41.0	191,043	23.3	191,002	0.0	237,166	24.2
(Bangor) PISCATAQUIS	14,455	11,594	-19.8	21,070	81.7	24,917	18.3	13,593	-45.4
(Dover-Foxcroft) SAGADAHOC	29,698	19,997	-32.7	51,010	155.1	49,253	-3.4	59,983	21.8
(Bath) SOMERSET	107,706	131,931	22.5	126,384	-4.2	136,815	8.3	137,318	0.4
(Skowhegan) WALDO	25,979	38,452	48.0	26,974	-29.9	35,015	29.8	39,272	12.2
(Belfast) WASHINGTON	25,936	29,983	15.6	52,196	74.1	67,451	29.2	62,613	-7.2
(Machias) YOFK (Alfred)	143,783	181,486	26.2	243,413	34.1	229,694	-5.6	296,319	29.0
(Villen)									
TOTAL	\$1,243,496	\$1,480,868	19.1	\$1,779,142	20.1	\$1,821,387	2.4	\$2,091,233	14.8

	1986	1987	% chg	1988	% chg	1989	% chg	1990	% chg	
COURT	Revenue	Revenue	86-87	Revenue	87-88	Revenue	88-89	Revenue	89-90	
AUGUSTA	\$864,544	\$1,093,871	26.5	\$1,191,999	9.0	\$1,146,203	-3.8	\$1,067,674	-6.9	
BANGOR	938,575	1,106,843	17.9	1,341,067	21.2	1,469,045	9.5	1,632,589	11.1	
BAR HARBOR	69,944	107,440	53.6	108,397	0.9	163,493	50.8	162,625	-0.5	
BATH	219,098	267,491	22.1	325,269	21.6	340,766	4.8	391,701	14.9	
BELFAST	189,945	244,279	28.6	290,273	18,8	363,358	25.2	331,633	-8.7	
BIDDEFORD	1,024,056	965,692	-5.7	1,494,282	54.7	1,537,475	2.9	1,496,709	-2.7	
BRIDGTON	122,822	185,961	51.4	295,740	59.0	298,167	0.8	359,897	20.7	
BRUNSWICK	368,851	372,437	1.0	568,573	52.7	606,459	6.7	546,660	-9.9	
CALAIS	133,329	166,675	25.0	212,115	27.3	261,850	23.4	311,800	19.1	
CARIBOU	144,499	175,423	21.4	209,772	19.6	222,469	6.1	225,878	1.5	
DOVER-FOXICHOFT	159,848	214,056	33.9	265,722	24.1	332,428	25.1	281,067	-15.5	
ELLSWORTH	276,740	340,534	23.1	399,935	17.4	512,091	28.0	540,298	5.5	
FARMINGTON	277,317	291,280	5.0	294,802	1.2	392,139	33.0	380,638	-2.9	
FORT KENT	73,597	67,005	-9.0	83,028	23.9	75,937	-8.5	80,951	6.6	
HOULTON	141,728	237,717	67.7	268,401	12.9	295,186	10.0	297,812	0.9	
LEWISTON	814,686	910,611	11.8	1,127,120	23.8	1,077,214	-4.4	1,323,315	22.8	
LINCOLN	172,309	206,436	19.8	285,803	38.4	305,097	6.8	295,567	-3.1	
LIVERNICHE FLS	62,824	94,548	50.5	118,376	25.2	151,522	28.0	136,695	-9.8	
MACHIAS	132,519	181,905	37.3	184,275	1.3	194,494	5.5	203,786	4.8	
MADAWASKA	66,135	76,934	16.3	79,715	3.6	66,070	-17.1	70,091	6.1	
MILLINOCKET	129,761	154,735	19.2	178,456	15.3	197,338	10.6	193,901	-1.7	
NEWPORT	224,544	307,377	36.9	430,197	40.0	444,512	3.3	461,285	3.8	
PORTLAND	2,259,729	2,615,402	15.7	2,977,347	13.8	3,231,717	8.5	3,456,027	6.9	
PRESQUE ISLE	240,693	285,963	18.8	339,780	18.8	335,886	-1.1	389,955	16.1	
PIOCKLAND	294,987	550,372	86.6	373,986	-32.0	357,324	-4.5	426,830	19.5	
FLIMFORD	166,552	210,912	26.6	242,778	15.1	250,864	3.3	296,403	18.2	
SKOWHEGAN	490,414	559,756	14.1	680,974	21.7	818,159	20.1	859,559	5.1	
SOUTH PARIS	143,915	169,037	17.5	198,913	17.7	230,929	16.1	221,248	-4.2	
SPREWGVALE	378,356	487,888	28.9	566,846	16.2	559,844	-1.2	590,375	5.5	
VAN BUREN	13,298	17,164	29.1	12,831	-25.2	26,994	110.4	29,936	10.9	
WATERVILLE	545,192	664,241	21.8	747,818	12,6	886,379	18.5	878,143	-0.9	
WISCASSET	252,666	289,994	14.8	334,021	15.2	325,489	-2.6	331,597	1.9	
YORK	880,090	877,845	-0.3	1,078,782	22.9	1,091,638	1.2	1,346,576	23.4	
TOTAL	\$12,273,563	\$14,497,824	18.1	\$17,307,393	19.4	\$18,568,536	7.3	\$19,619,221	5.7	
ADMIN. COURT (Portland)	\$82,932	\$100,672	21.4	\$96,032	-4.6	\$94,782	-1.3	\$113,226	19.5	
GRAND TOTAL	\$12,356,495	\$14,598,496	18.1	\$17,403,425	19.2	\$18,663,318	7.2	\$19,732,447	5.7	

DISTRICT COURT BUILDING FUND

Pursuant to 4 MRSA §163(3), \$3,000 per month is transferred from the District Court appropriations to the District Court Building Fund. This fund is "to be used solely for the building, remodeling and furnishing of quarters for the District Court......". Monies in this fund are carried forward from year to year. The balance forward from fiscal year 1989 was \$8,545. The addition of \$36,000 from the appropriation for fiscal year 1989 plus a \$59,352 reimbursement from the Maine Court Facilities Authority brought the total available fund to \$103,897. Of this amount, \$30,628 was spent during the year on architect fees for the proposed West Bath facility, as well as for renovations in the Portland, Augusta, Lewiston, Rumford, Bangor and Springvale court locations, leaving a year-end balance of \$73,269.

COURT STRUCTURE

Supreme Judicial Court (Law Court)

The Supreme Judicial Court is the governing body of the Judicial Department and, sitting as the Law Court, it is the court of final appeal. The Law Court hears appeals of civil and criminal cases from the Superior Court; appeals from final judgments, orders and decrees of the Probate Court; appeals of decisions of the Public Utilities Commission and the Workers Compensation Commission's Appellate Division; appeals from the District Court in parental rights termination and foreclosure cases; interlocutory criminal appeals from the District and Superior Courts; and appeals of decisions of a single justice of the Supreme Judicial Court. A justice of the Supreme Judicial Court has jurisdiction to hear, with his consent, non-jury civil actions, except divorce or annulment of marriage, and can be assigned by the chief justice to sit in the Superior Court to hear cases of any type, including post-conviction matters and jury trials. In addition, the Supreme Judicial Court defines and regulates the practice of law and the conduct of attorneys in Maine by the promulgation of the Maine Bar Rules, published in the annual Maine Rules of Court. It is also the ultimate authority for admitting lawyers to the bar, and for administering lawyer discipline including disbarment. The justices of the Supreme Judicial Court make decisions regarding legislative apportionment and render advisory opinions concerning important questions of law on solemn occasions when requested by the governor. Senate or House of Representatives. Three members of the Supreme Judicial Court, appointed by the chief justice, serve as the Appellate Division for the review of criminal sentences of one year or more.

By statute, the chief justice is head of the Judicial Department, and the Supreme Judicial Court has general administrative and supervisory authority over the Judicial Department.

The Supreme Judicial Court has seven members: the chief justice and six associate justices. The justices are appointed by

the governor for seven-year terms, with the consent of the Legislature. The court determines the number, time and place of its terms depending on the volume of cases. The court sits in Portland four times a year and in Bangor twice a year. Each term runs from two to three weeks and handles from 50 to 60 cases.

Upon retirement, a Supreme Judicial Court justice may be appointed an active retired justice by the governor for a seven-year term, with the consent of the Legislature. On assignment by the chief justice, an active retired justice has the same authority as an active justice, and may sit in either the Supreme Judicial Court or the Superior Court. As of the end of Fiscal Year 1990, there were three active retired justices of the Supreme Judicial Court.

Superior Court

The Superior Court was created by the Legislature in 1929 as Maine's trial court of general jurisdiction. The court has original jurisdiction over all matters (either exclusively or concurrently with other courts) that are not within the exclusive jurisdiction of the District Court. This is the only court in which civil and criminal jury trials are held. In addition, justices of this court hear appeals on questions of law from the District Court and from the Administrative Court.

There are 16 justices of the Superior Court who hold sessions of the Court in each of the 16 counties. The justices are appointed by the governor for seven-year terms, with the consent of the Legislature. A single justice is designated by the chief justice of the Supreme Judicial Court to serve as the chief justice of the Superior Court.

Upon retirement, a Superior Court Justice may be appointed an active retired justice by the governor for a seven-year term, with the consent of the Legislature. On assignment by the Superior Court chief justice, an active retired justice has the same authority as an active justice. As of the end of Fiscal Year 1990, there were three active retired justices of the Superior Court.

District Court

The District Court was created by the Legislature in 1961 as Maine's court of limited jurisdiction. The court has original jurisdiction in non-felony criminal cases, traffic infractions and civil violations, can accept guilty pleas in felony cases and conducts probable cause hearings in felony cases. The court has concurrent jurisdiction with the Superior Court in divorce, nonequitable civil cases involving not more than \$30,000, and also may grant equitable relief in cases of unfair trade practices and in cases involving local land use violations. In practice, the District Court hears virtually all child abuse and neglect cases, termination of parental rights cases, protection from abuse cases and cases involving local land use violations. The District Court is the small claims court (for cases involving not more than \$1400) and the juvenile court. In addition, the court hears mental health. forcible entry and detainer, quiet title and foreclosure cases. It is the only court available for the enforcement of money iudaments.

There are 25 judges in the District Court; the chief judge, who is designated by the chief justice of the Supreme Judicial Court, 9 judges-at-large who serve throughout the state, and 16 resident judges (including the chief judge) who sit principally within the districts where they live. The judges are appointed by the governor for seven-year terms, with the consent of the Legislature. On assignment by the chief justice of the Supreme Judicial Court, District Court judges may also sit in the Superior Court. Upon retirement, a District Court judge may be appointed an active retired judge by the governor for a seven-year term, with the consent of the Legislature. On assignment by the chief judge, an active retired judge has the same authority as an active judge. As of the end of Fiscal Year 1990, there were nine active retired judges of the District Court.

Administrative Court

The Administrative Court was created by the Legislature in 1973

and became a part of the Judicial Department in 1978. Prior thereto, the Administrative Court had jurisdiction over suspension and revocation of licenses issued by a specific list of executive agencies. Effective July 1, 1978, the Legislature substantially expanded the jurisdiction of the Administrative Court. Other than in emergency situations, the Administrative Court was granted exclusive jurisdiction upon complaint of an agency (or, if the licensing agency fails or refuses to act within a reasonable time, upon complaint of the Attorney General), to revoke or suspend licenses issued by the agency, and original jurisdiction upon complaint of a licensing agency to determine whether renewal or issuance of a license of that agency may be refused. Effective in 1983, the Administrative Court also was granted exclusive jurisdiction to hear appeals from disciplinary decisions of the Real Estate Commission.

There are two judges of the Administrative Court; the Administrative Court judge and the Associate Administrative Court judge. The judges must be lawyers and are appointed by the governor for seven-year terms, with the consent of the Legislature. On assignment by the chief justice of the Supreme Judicial Court, Administrative Court judges regularly sit in the District Court and in the Superior Court, almost exclusively in Portland.

Judicial Scheduling

In the District Court, 16 resident judges serve in the one of thirteen districts to which they are appointed by the governor, although occasionally they may assist in other districts in emergency instances. There are nine at-large judges who are scheduled by the deputy chief judge on a monthly basis. Seven District Court locations require the services of an at-large judge every month, leaving only one judge available to cover special assignments and vacancies due to illness, vacations, and educational conferences, and to assist courts experiencing particular backlog problems.

The chief justice of the Superior Court assigns Superior Court

justices to serve throughout the state, although justices serve primarily in a few courts close to their homes for most of the year. On a monthly or bi-monthly basis, the court administrators, in coordination with justices, clerks and attorneys, prepare schedules detailing the daily work of justices and court reporters, for approval by the chief justice.

Use of Active Retired Judges

Upon retirement, any justice of the Supreme Judicial Court or Superior Court, or any judge of the District Court or Administrative Court, may be appointed by the governor to active retired status. These members of the judiciary render invaluable service by their availability to serve throughout the state assisting overburdened courts. During Fiscal Year '90, three active retired Supreme Judicial Court justices, three active retired Superior Court justices, and nine active retired District Court judges served a total of 910 days, equivalent to the work of nearly four full-time judges.

Expenditures for days served in FY'90 totaled \$137,421. These expenditures yielded an average cost of \$151 per day of service, or \$36,163 per annum per full time equivalent judge.

Effective September 4, 1989, the Legislature doubled the per diem pay from \$75 to \$150 per full day, and from \$45 to \$90 per half day. This significantly increased the expenditures to active retired judges, yet the cost for these judicial services remained very reasonable.

1985 - 88, AND FY'8		D JUDGES	u.	ABLE AH-1
1986	1987	1988	FY'89	FY'90
TOTAL NUMBER RE	TIRED JUDGI	ES:		
10	10	14	14	15
NUMBER OF DAYS : - Supreme	SERVED:			
0	1.5	2.5	0	1
- Superior	1.0	2.0		•
453.5	336.5	463	512	392
- District			· · · ·	
387	375.5	501	568.5	487
TOTAL COURT DAYS	3			
840.5	713.5	966.5	1080.5	880
- Other (conference	s, committees	5)		
0	13	26.5	33	30
TOTAL DAYS SE				
840.5	726.5	993	1113.5	910
COST OF SERVICE	<u>S:</u>			
- Per diem Cost (a)				
\$63,443	\$54,720	\$75,135	\$84,330	\$121,920
- Other expenses (b	•	645 044	A40 704	045 504
\$7,122 TOTAL ANNUAL	\$10,105	\$15,911	\$16,701	\$15,501
**TOTAL ANNUAL \$70,565	\$64,825	\$91,046	\$101 001 T	6107.401
\$70,565	ψ04,02 3	φ 3 1,040	\$101,031	\$137,421
- Number Full-Time	Equivalent Jud	lges (c)		
3.5	3.1	4.2	4.7	3.8
- Average Cost per I	Day (d)			
\$84.00	\$89.00	\$92.00	\$91.00	\$151.00
Annual Cost per F.T.		-	. "	
\$19,982	\$21,237	\$21,822	\$21,594	\$36,163

TARIE AD.1

STATUS OF ACTIVE RETIRED JURGES

⁽a) Per diem cost was \$75 per full day, and \$45 per half day, 1985-FY'89. Effective 9/4/89, daily rates increased to \$150/full day; \$90/half day.

⁽b) Other expenses include mileage, lodging, meals and miscellaneous (phone, postage, etc.)

⁽c) Number of total days served, divided by 238 (working days per year).

⁽d) Total annual cost, divided by total number of days served.

⁽e) Total annual cost, divided by number of full-time equivalent judges.

STATE COURT CASELOAD SUMMARY

Caseloads throughout Maine's state system have undergone significant changes during the past several years. There are characteristic differences in today's court caseload compared to that of the 1970's, but these changes are difficult to quantify. For instance, statistics cannot demonstrate the degree to which civil litigation has become increasingly complex, and it is often impossible to document the actual impact of new legislation each year. Nonetheless, the statistics summarized on the following page and detailed in the appendices to this report should provide a basic understanding of state court caseload.

In the Law Court, 1989 filings increased by 2.3% compared to calendar year 1988. There were 540 cases filed and 452 cases disposed of in calendar year 1989. In cases for which opinions were written, the average time from notice of appeal to final disposition by the Law Court was slightly over nine months. The Court wrote 142 opinions in criminal cases and 199 opinions in civil cases. It took an average of 48 days for a case to proceed from oral argument to disposition, less than half the time required in 1981.

The Superior Court is the state's court of general jurisdiction. There were 20,583 cases filed in FY'90, of which 6,299 (31%) were civil cases. The average civil case required 455 days to reach disposition, an increase of only two days from FY'89. Of the 6,089 civil dispositions during FY'90, close to one-half were dismissed upon agreement of the parties. The 219 civil jury trials accounted for 3.5% of all dispositions.

The number of criminal filings in the Superior Court rose to an all-time high of 13,690 in FY'90, a 14.8% increase over the record previously set in FY'89. Although dispositions rose by 8%, the 12,702 dispositions still fell short of incoming filings, resulting in a pending caseload of over 8,313 cases. It should be noted, however, that 30% of all pending criminal cases are pending as a result of outstanding warrants of arrest. Almost one-half of all criminal case filings were transfers from the District Court involving Class D and Class E proceedings. Cases involving murder, Class A, Class B and Class C crimes (formerly classified as felonies) constituted 34% of the state's criminal caseload. A total of 56% of all dispositions were convictions, while dismissals by either the court or the District Attorney accounted

for 26%. Of the 7,360 convictions, 94% were by a plea of guilty. The 550 criminal jury trials accounted for 4% of all criminal dispositions.

The state's major court of limited jurisdiction is the District Court. The Court experienced a slight decrease in caseload during the past year, with 315,123 filings in FY'90, a 3.2% decrease from FY'89. This decrease reflects, in part, a decrease in the number of civil violations and traffic infractions, (the case category responsible for 43% of the Court's caseload), which totaled 135,455, 9.3% less than the number filed in FY'89. In FY'90, civil fillings excluding civil violations and traffic infractions rose by 5% from FY'89 levels, and criminal filings increased by .3%.

The Administrative Court has jurisdiction over the suspension and revocation of administrative agency licenses. Almost all of this Court's caseload originates from the Bureau of Liquor Enforcement. In FY'90, fillings in the Administrative Court remained constant from the level reported in FY'89, for a total of 357.

STATE COURT CASELOAD SUMMARY

Calendar Year	1981	1982	1983	1984	1985	1986	1987	1988	FY'89	FY'90	% Change '81-'90	Change
LAW COURT												
Filings Dispositions	521 549	478 468	486 480	513 493	518 520	520 516	565 492	528 542	(a) (a)	540 452	(b) 3.6 (b) -17.7	(a) (a)
SUPERIOR COURT					-							
Filings	17,309	16,898	16,703	15,522	17,738	17,766	17,643	18,162	18,743	20,583	18.9	9.8
Dispositions	16,612	15,859	17,001	16,768	16,794	17,978	17,276	16,886	18,105	19,837	19.4	
DISTRICT COURT								•				
Filings	228,523	215,471	227,920	220,717	248,869	268,355	293,896	321,557	325,560	315,123	37.9	-3.2
Dispositions	226,234	215,253	224,512	213,234	235,653	256,845	277,556	306,491	310,269	305,404	35.0	-1.6
ADMINISTRATIVE CO	DURT											
Filings	311	285	349	422	278	364	341	- 283	357	357	14.8	0.0
Dispositions	298	307	320	424	290	378	309	286	350	377	26.5	
TOTAL CASELOAI								-				
Filings	246,664	233,132	245,458	237,174	267,403	287,005	312,445	340,530	(a)	336,603	36.5	\ /
Dispositions	243,693	231,887	242,313	230,919	253,257	275,717	295,633	324,205	. (a)	326,070	33.8	(a)

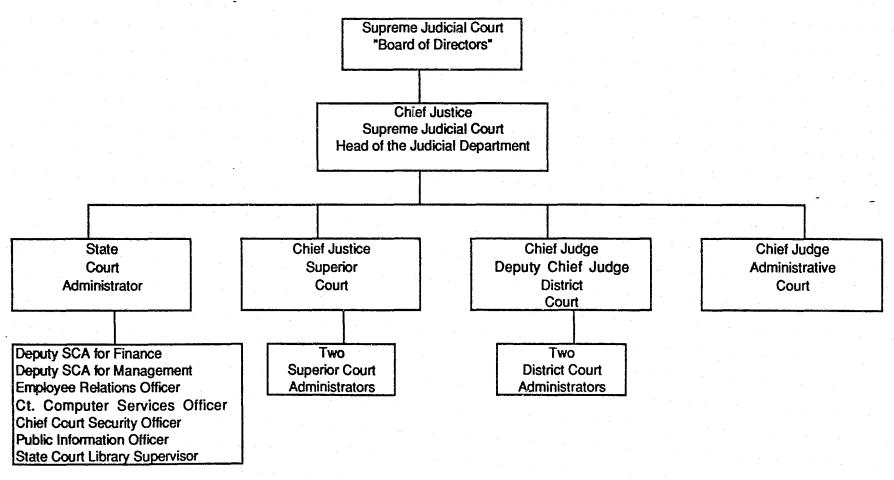
⁽a) Due to the record-keeping system used in the Law Court, and the transition from a calendar year to a fiscal year annual report, figures for FY'89 are not available.

⁽b) Due to the record-keeping system used in the Law Court, only calendar year 1989 figures are available.

COURT ADMINISTRATION

The administrative structure of the Maine Judicial Department is similar to that of a corporation. The Supreme Judicial Court serves as the Department's "board of directors" and by statute has general administrative and supervisory authority over the Department. This authority is exercised by promulgating rules, issuing administrative orders, establishing policies and procedures, and generally advising the chief justice. The chief justice is designated as head of the Judicial Department and is assisted by the state court administrator. Each of the four operating courts has a single administrative head, responsible to the chief justice, who also heads the Law Court. The chief justice in the Superior Court and the chief judge in the District Court are each assisted by two court administrators. All four chiefs, together with the state court administrator, the trial court administrators, and some members of the Administrative Office of the Courts, meet at least every other month to address administrative and policy issues, although each court's chief meets with the respective administrators on a more frequent basis.

JUDICIAL DEPARTMENT MANAGEMENT STRUCTURE



STATUTORY RESPONSIBILITIES OF THE ADMINISTRATIVE OFFICE OF THE COURTS

The Administrative Office of the Courts was created in 1975. The office is directed by the state court administrator who is appointed by and serves at the pleasure of the chief justice. The Administrative Office staff is appointed by the state court administrator with the approval of the chief justice, and includes the following positions: Accounting Clerks (4), Administrative Secretaries (2), Chief Court Security Officer, Computer Field Engineer, Court Computer Services Officer, Deputy Budget and Fiscal Officer, Deputy State Court Administrator for Finance, Deputy State Court Administrator for Management, Employee Relations Officer, Management Analyst, Programmer/Analysts (3), Public Information Officer, Purchasing Manager/Accountant, Revenue and Collections Manager, Senior Programmer/Analyst, and State Court Library Supervisor.

The state court administrator's responsibilities are detailed in 4 M.R.S.A. §17, as follows:

- I. Continuous survey and study. Carry on a continuous survey and study of the organization, operation, condition of business, practice and procedure of the Judicial Department and make recommendations to the Chief Justice concerning the number of judges and other judicial personnel required for the efficient administration of justice. Assist in long and short range planning;
- 2. Examine the status of dockets. Examine the status of dockets of all courts so as to determine cases and other judicial business that have been unduly delayed. From such reports, the administrator shall indicate which courts are in need of additional judicial personnel and make recommendations to the Chief Justice, to the Chief Justice of the Superior Court and to the Chief Judge of the District Court concerning the assignment or reassignment of personnel to courts that are in need of such personnel. The administrator shall also carry out the directives of the Chief Justice as to the assignment of

personnel in these instances;

- 3. Investigate complaints. investigate complaints with respect to the operation of the courts and relating to court and judicial security;
- 4. Examine statistical systems. Examine the statistical systems of the courts and make recommendations for a uniform system of judicial statistics. The administrator shall also collect and analyze statistical and other data relating to the business of the courts;
- 5. Prescribe uniform administrative and business methods, etc. Prescribe uniform administrative and business methods, systems, forms, docketing and records to be used in the Supreme Judicial Court, in the Superior Court and in the District Court:
- 6. Implement standards and policies set by the Chief Justice. Implement standards and policies set by the Chief Justice regarding hours of court, the assignment of term parts and justices;
- 7. Act as fiscal officer. Act as fiscal officer of the courts and in so doing:
- a. Maintain fiscal controls and accounts of funds appropriated for the Judicial Department;
- b. Prepare all requisitions for the payment of state moneys appropriated for the maintenance and operation of the Judicial Department;
- c. Prepare budget estimates of state appropriations necessary for the maintenance and operation of the Judicial Department and make recommendations with respect thereto:

- d. Collect statistical and other data and make reports to the Chief Justice, to the Chief Justice of the Superior Court and to the Chief Judge of the District Court relating to the expenditures of public moneys for the maintenance and operation of the Judicial Department;
- e. Develop a uniform set of accounting and budgetary accounts for the Supreme Judicial Court, for the Superior Court and for the District Court and serve as auditor of the Judicial Department;
- 8. Examine arrangements for use and maintenance of court facilities. Examine the arrangements for the use and maintenance of court facilities and supervise the purchase, distribution, exchange and transfer of judicial equipment and supplies thereof;
- 9. Act as secretary. Act as secretary to the Judicial Conference;
- 10. Submit an annual report. Submit an annual report to the Chief Justice, Legislature and Governor of the activities and accomplishments of the office for the preceding calendar year;
- II. MaIntain Ilaison. Maintain liaison with executive and legislative branches and other public and private agencies whose activities impact the Judicial Department;
- 12. Prepare and plan clerical offices. Prepare and plan for the organization and operation of clerical offices serving the Superior Court and the District Court;
- 13. Implement preservice and inservice educational and training programs. Develop and implement preserves and inservice educational and training programs for nonjudicial personnel of the Judicial Department;

- 14. Perform duties and attend other matters. Perform such other duties and attend to such other matters consistent with the powers delegated herein assigned to him by the Chief Justice and the Supreme Judicial Court; and,
- 15. Provide for court security. Plan and implement arrangements for safe and secure court premises to ensure the orderly conduct of judicial proceedings. This includes the authority to contract for the services of qualified deputy sheriffs and other qualified individuals as needed on a per diem basis to perform court security-related functions and services. "Qualified deputy sheriffs and other qualified individuals" means those individuals who hold valid certification as law enforcement officers, as defined by the Maine Criminal Justice Academy. pursuant to Title 25, chapter 341, to include successful completion of such additional training in court security as provided by the academy or equivalent training. When under such contract and then only for the assignment specifically contracted for, the qualified deputy sheriffs or other qualified individuals shall have the same duties and powers throughout the counties of the State as sheriffs have in their respective counties. Qualified deputy sheriffs performing these contractual services shall continue to be employees of the counties in which they are deputized. Other qualified individuals performing such contractual services shall not be considered employees of the State for any purpose, provided that the other qualified individuals shall be treated as employees of the State for purposes of the Maine Tort Claims Act and the Workers' Compensation Act. They shall be paid a reasonable per diem fee plus reimbursement of their actual, necessary and reasonable expenses incurred in the performance of their duties, consistent with policies established by the State Court Administrator.

ACTIVITIES AND PROJECTS JULY 1, 1989 - JUNE 30, 1990

COURT FACILITIES

Maine Court Facility Authority Projects

Bids were opened on the Cumberland County Courthouse Addition in August 1989 after it was substantially redesigned following a bid opening in November of 1988 which produced a low bid that was \$1.7 million over budget. The Cumberland County Commissioners subsequently awarded a construction contract and ground was broken in the fall of 1989. Construction was contemplated to take 20 months, with completion in May of 1991.

The addition will provide a new facility for the Ninth Maine District Court. The Maine Superior Court will obtain three additional courtrooms and offices for the clerk of court. The project is funded by a \$4 million county bond issue and a \$6.5 million Maine Court Facilities Authority (MCFA) bond issue. The Judicial Department will amortize both bond issues by leasing the facility over an initial period of 20 years. The lease payments will cover both bond payments and operating costs. After the bonds are paid off, future Judicial Department lease payments will be reduced to cover operating costs only. Title to the addition is held by the Cumberland County Commissioners.

In the spring of 1990 the 114th Maine Legislature authorized the MCFA to issue an \$8.5 million bond issue for the construction of a new district court building in Presque Isle and a new district court facility in West Bath to accommodate a consolidation of the Bath and Brunswick district courts. Other projects contemplated in the bond issue are a study of the possible consolidation of both district and superior courts in York County, and the purchase of furniture and equipment for the Cumberland County Courthouse Addition.

The 114th Legislature also passed a resolution directing that the Presque Isle courthouse be named in honor of Judge Julian W.

Turner, who was the first resident judge of the district court there. Judge Turner was initially appointed in 1962 and served continuously until his retirement in 1988. Judge Turner then served as an active retired judge and devoted much of his energy to both planning and generating support for a new Presque Isle district court facility before his death on April 1, 1990.

As the fiscal year closed, bid documents on the West Bath and Presque Isle projects were being distributed to potential bidders.

Supreme Judicial Court Facility in Augusta

Work proceeded during the period on refining plans and cost estimates for a new Supreme Judicial Court in Augusta. The Supreme Judicial Court Plan and Design Commission received a comprehensive final report on February 28, 1990 from a nationally recognized court planning consultant, Michael Wong of Space Management, Inc., that recommended a site on state owned property near the Augusta Mental Health Institute, directly across the Kennebec River and east of the State Capitol.

The facility itself was estimated to cost about \$19 million.

The 114th Maine Legislature received the report in the spring of 1990 but decided not to include the project as part of a package of seven bond issues totaling nearly \$66 million to be included in a referendum in November 1990, citing budget problems.

The Commission was empowered to continue its study for the purpose of resubmitting the proposal to either the 115th or 116th Legislature.

TRIAL COURT COMPUTERIZATION

Fiscal Year 1990 has been a period of transition for the Administrative Office of the Courts' court computer services department.

Major focus was placed on personnel issues during the year. During the fall of 1989, the Administrative Office of the Courts' Deputy State

Court Administrator for Management became actively involved in the operations of the department, and worked with the director to implement both short and long range planning. Much time was spent on recruitment to fill two vacancies. The staffing organization was reconfigured to include a director, a senior programmer-analyst, three programmer analysts and a field engineer. And in March 1990, the director submitted his intention to resign, effective June 30, at which time a current employee assumed the position.

Changes in the computer systems were occurring as well. In December 1989, the decision to embark on automation of the Superior Court's criminal caseload was re-visited, and it was decided to indefinitely terminate that effort due to inadequate staffing resources. During the second half of the fiscal year, the priority placed on the development of a communications network for the District Court system was renewed and meetings were held with the state's Office of Information Services to insure close coordination of telecommunication efforts. Programs were standardized in all 33 court locations, enabling the computer staff to make program modifications and install them via mailed diskettes rather than personal visits.

ADMINISTRATIVE COMPUTERIZATION

During FY'90 the Judicial Department made greater use of microcomputers to increase productivity in the trial courts as well as the administrative support units. By the close of the fiscal year approximately 90 work stations were equipped with Apple computers. All Supreme Court Justices, secretaries and law clerks, Superior Court law clerks and clerks of court, and AOC staff (including all accounting personnel) now have a microcomputer workstation and access to a printer.

Three communications networks were established during FY'90, including: a secured network for the exclusive use of Supreme Judicial Court justices; a general communications network linking all AOC functions, regional court administrators and Superior Court locations, and several other administrative units, and; a linkage between the AOC accounting microcomputers and the State's

MFASIS mainframe computer.

Based on these installations, there have been several key application developments which have had a dramatic impact on the efficiency of operations. These are:

- 1. The use of the Supreme Court network for opinion review. This system has revolutionized the review and discussion process because all opinion review and data storage is now handled by this system, saving mail costs, accelerating the review process, and making better use of secretarial time.
- 2. The use of the Superior Court network for transmission of juror payments. Formerly there were at least four manual and duplicative accounting steps necessary in order to issue checks to jurors. Because of the previously mentioned computer purchases and network installations in the Superior Court and the AOC, the original request is used to directly issue the check to the juror with no intermediate manual checks or reviews. This has reduced the payment cycle from up to four months under the manual system down to five working days, eliminated the need for two data entry clerks in the State Bureau of Accounts and Control, and reduced the number of payment errors.
- 3. The use of external legal data bases by Superior Court law clerks. The microcomputers for the Superior Court law clerks have been linked to two specialized legal data bases reducing the need for complete on-site reference materials.
- 4. <u>Electronic mail capabilities.</u> The communications networks now handle information, phone messages and documents within the AOC, the Superior Courts and various other administrative units which are dispersed geographically, reducing mailing costs, paper, and secretarial time.
- 5. <u>Fixed asset recordkeeping.</u> Through the use of an in-house application, immediate on-demand fixed asset status and inventory reports can be provided. Unlike the former manual system which was

slow, paper and labor intensive, and inaccurate, the new system allows better control and utilization of the fixed asset equipment base which now exceeds \$3,000,000.

FISCAL DEPARTMENT ACTIVITIES

Unpaid Fines/Collections

The addition to AOC staff of a full-time revenue/collections manager has resulted in greatly improved efficiency of statewide fees and fines collection efforts. The problem of unpaid fines, now in excess of \$3,000,000, has been attacked on several fronts:

- 1. Development of standard procedures regarding the administration of unpaid fines for use by all District and Superior Courts.
- 2. Formation of a special task force to review unpaid fines in each District Court including, in many cases, initiating arrest warrants. In excess of \$700,000 has been collected on old fines that would have remained uncollected prior to this effort.
- 3. Development of a statewide management reporting system for unpaid fines which includes aging reports and consolidation of fines by social security number.
- 4. Development of an automated interface with the State Bureau of Taxation so that unpaid fines can be offset against overwithheld state income taxes.
- 5. Installation of better controls over partial and deferred unpaid fines to ensure installment arrangements are honored.

Court Financial Audit Program

With the courts now handling over \$22,000,000 in fees and fines and operating with a combined budget which exceeds \$31,000,000, several steps were taken during FY'90 to broaden and improve the court audit program. They were:

- 1. Development and distribution of a fiscal procedures manual, approved by the State Audit Department, for use by all court locations. Compliance with this manual is the program for all court audits. This has prevented the audit from being idiosyncratic and has fostered a constructive client relationship between the courts and the State Audit Department.
- 2. Acceleration of the audit program so that now all courts have been audited within a year of the latest fiscal year. This has been achieved by giving the audit program a management orientation and by using sampling rather than a total review of all transactions.
- 3. Formalization of audit recommendation/compliance procedure so that every audit is now responded to in writing by the clerk, court administrator, and court financial officer with plans for compliance or, occasionally, disagreement with the findings.
- 4. Broadening of the scope of the audit to now include fixed asset review and installment fine recordkeeping.

INDIGENT DEFENSE ACTIVITIES

Indigency Screening Project

Legislation creating the Indigency Screening Project was enacted in 1987 during the first regular session of the 113th Legislature (34 MRSA § 5405), effective September 29, 1987. Under the auspices of the Department of Corrections' Division of Probation and Parole, the legislation provided that two indigency screening units be established as pilot programs to operate for a two-year period, an advisory committee be appointed, and the Supreme Judicial Court promulgate appropriate guidelines.

An advisory committee established Cumberland County and York County as the pilot sites and developed standardized forms and guidelines for program operation. The Division of Probation and Parole assigned two of its probation officers to serve as the project's full-time indigency investigators. By July 1988, the two investigators

were covering all of the District Court and Superior Court locations in York and Cumberland counties. The program operated through 1989, providing information and advice to judges making indigency determinations. Without exception, judges whose courts were served by the screeners stated that the program added integrity and accuracy to their determinations of eligibility for court-appointed counsel. In February 1990, a final report was submitted to the Legislature lauding the project's cost effectiveness and recommending its continuation. Unfortunately, however, legislation to continue the program was defeated.

Indigent Defense Data Collection and Analysis

During FY'90, the Administrative Office of the Courts (AOC) continued the task of compiling and evaluating information about Maine's court-appointed counsel system. The most readily available detailed data about clients, cases and costs is provided through the attorney vouchers processed by the AOC. The method of data-collection centered on compiling information from these vouchers, as well as from invoices submitted by others (particularly mental health professionals) who provide services to indigent clients.

The task of keying and sorting this multitude of data was not a simple one. In addition to the great amount of time to key up to fifteen fields of information from each of over 12,000 vouchers, the process was further complicated by the need to accurately interpret inconsistencies in the information provided on the vouchers. The final pool of data represents the most complete source that has ever been available in this State. Specifics about case types, numbers of attorney hours, hourly rates of payment, and general costs are now available for each individual court, as well as statewide.

LEGISLATIVE HIGHLIGHTS

Overview: During the legislative session, the Judicial Department Legislation Committee met regularly and continued to monitor legislation of interest to the courts. The Administrative Office of the Courts Department of Research and Analysis staff reviewed all 698 pieces of proposed legislation, tracked the status of 263 bills and

amendments that were determined to have potential impact on or interest to the Judicial Department, and prepared 77 fiscal and programmatic impact statements. The following listing summarizes the highlights of the 155 pieces of legislation ultimately enacted in fiscal year 1990 which were deemed to have impact on or to be of concern to the Judicial Department.

Second Regular Session of the 114th Maine Legislature (1990)

Extension of Maine Tort Claims Act protection against civil liability for mediators, court appointed special advocates, bail commissioners, and Court Mediation and CASA directors (P.L. 1990, Ch. 617).

Creation of new Class C and Class D crimes relating to criminal invasion of computer privacy (P.L. 1990, Ch. 620).

Allowance of proration of prison sentences for work performed by inmates for charitable organizations (P.L. 1990, Ch. 629).

Creation of a new Class C crime for attempting to convey contraband to any person in official custody (P.L. 1990, Ch. 706).

Clarification of laws regarding court security operations (P.L. 1990, Ch. 722).

Creation of a new civil cause of action allowing any water utility to bring a civil action for violation of municipal shoreland zoning ordinances in District or Superior Court (P.L. 1990, Ch. 733).

Revision of various sections of the Juvenile Code, including new requirements for sealing juvenile records (P.L. 1990, Ch. 744).

Strengthening of penalties for OUI offenses involving minors as passengers (P.L. 1990, Ch. 771).

Expansion of OUI laws including: allowing for chemical testing procedures which include urine tests for drug concentration levels, and establishing ignorance of the effects of prescription drugs as an affirmative defense to OUI charges (P.L.1990, Ch.784).

Codification and clarification of state child support guidelines as required by federal law (P.L. 1990, Ch. 834).

Creation of new Class B and Class C crimes for cultivation of large quantities of marijuana plants, and enactment of new provision relating to the suspension of driver's licenses of juveniles violating drug laws (P.L. 1990, Ch. 850).

Expansion of protection of the domestic abuse laws including requirement for provision of social services resource information to plaintiffs by court clerks and requirement that plaintiff be heard by a judge before temporary relief is denied (P.L. 1990, Ch. 862).

Revision of motor vehicle laws, including the establishment of a \$30 surcharge to OUI fines and penalties (P.L. 1990, Ch. 866).

Establishment of new civil and criminal penalties for habitual offenders, and new procedures requiring surrender of registration certificate and plates for offenses currently requiring suspension of drivers' licenses (P.L. 1990, Ch. 872).

Revision of child support award procedures relating to Department of Human Services cases (P.L. 1990, Ch. 877).

Implementation of recommendations of Court Jurisdiction Study including: establishment of Bath-Brunswick as a single judicial division; amendment of civil and criminal penalties relating to suspension of drivers' licenses; establishment of a family court pilot project; creation of a Commission to Study the Future of Maine's Courts (P.L. 1990, Ch. 891).

Creation of Department of Corrections sponsored community restitution centers and establishment of residence in a restitution center as a possible condition of probation (P.L. 1990, Ch. 898), subject to ratification of bond issue in November 1990 general election.

Authorization of increase from \$5,500,000 to \$8,500,000 in the

amount of the bond issue authorized by P.L. 1989, ch. 501, to be used for full or partial payment of the cost of courthouse projects (P.L. 1990, Ch. 920).

Amendment of definitions, schedules, and penalties relating to various drug offenses (P.L. 1990, Ch. 924).

Revision of correctional policy pertaining to juvenile offenders (P.L. 1990, Ch. 925).

Expansion of payments of "per employee fee" funding of the state employee assistance program to include Judicial Department (P.L. 1990, Ch. 936).

Expansion of MCJUSTIS Commission scope to include warrants administration (P&S Law 1990, Ch. 99).

Extension of benefits to excepted Judicial Department employees (P&S Law 1990, Ch. 107).

In addition, numerous pieces of legislation were enacted which created new civil or criminal violations. While each law affects the Judicial Department in only a limited way, the laws in aggregate significantly impact court workload. (All are P.L. 1990).

JUDICIAL EDUCATION

The annual Judicial Conference was held September 24-26, 1989 at Sugarloaf U.S.A. In addition to the collegial meetings held by the justices/judges, subjects such as Abused Child Syndrome, Identification of Drug and Alcohol Impairment, and Traditional Character Evidence were covered in depth through forums including guest speakers and judicial panel members. At the close of the conference, Governor John R. McKernan, Jr. addressed the judiciary.

Members of the judiciary attended various professional and specialty programs during FY'90, including the National Judicial College in Nevada.

COUNTY LAW LIBRARIES

Legislation enacted in 1981 (4 M.R.S.A., sec. 191 et seq.) regionalized the 18 law libraries located in Maine's county courthouses and created the State Court Library Committee with seven members appointed by the chief justice of the Supreme Judicial Court. The libraries are assigned to one of four tiers (based on collection size and potential use), and the state court library supervisor is charged with the general supervision of their professional functions.

Visits to each library included collection appraisals; meetings with local library committees on a variety of concerns; and working with those clerks of court and judicial secretaries responsible for the day to day operation of the libraries.

The conversion of briefs submitted to the Supreme Judicial Court to microfiche is an on-going project which has been extended to records as well. Fiche copies of the briefs are distributed to Cleaves Law Library (Portland), Penobscot County Law Library (Bangor), the Donald L. Garbracht Law Library at the University of Maine School of Law and the Maine State Law and Legislative Library (Augusta). Masters are on file at the Administrative Office of the Courts.

MAINE COMMISSION TO COMMEMORATE THE BICENTENNIAL OF THE UNITED STATES CONSTITUTION

In 1987, the Legislature extended the life of the Maine Commission to Commemorate the Bicentennial of the United States Constitution to encompass the full 5 years of the Bicentennial celebration, which ends following the celebration in 1991 of the Bicentennial of the Bill of Rights. The celebration of the Bicentennial of the Constitution itself culminated in the publication by the Commission of the book, A Rising Sun, a collection of the addresses given by noted jurists and public figures at Commission sponsored events.

The Commission obtained a grant from the national Bicentennial Commission to support the writing and production of a play based on the trial and hanging of Thomas Bird in Portland in 1790. Richard Sewell, founder of the Theater at Monmouth, was commissioned to write the script and the Commission discussed production possibilities with appropriate theater companies. The Commission designed an art project on the Bill of Rights, for which it is seeking funding from public and private sources. Information and materials distributed by the national Bicentennial Commission were made available by the Maine Commission to educators and others.

COMMITTEE ON JUDICIAL RESPONSIBILITY AND DISABILITY

The Committee on Judicial Responsibility and Disability was created by the Supreme Judicial Court by court order dated June 26, 1978, effective July 5, 1978. The Committee is empowered to receive and investigate complaints of judicial misconduct and disability. Judicial misconduct is defined by the Maine Code of Judicial Conduct, which was promulgated by the Supreme Judicial Court. By order of the Court, the Code of Judicial Conduct is binding on all state judges, except that it applies to judges of probate only as specifically provided in the Court's order promulgating the Code.

The Committee on Judicial Responsibility and Disability consist of seven members appointed by the Supreme Judicial Court. Two

members are either active or active retired justices of the Superior Court, active or active retired judges of the District Court, or active judges of probate. Two members are attorneys at law admitted to practice in the State of Maine, and three members are representatives of the general public of the State of Maine. The public and attorney members are appointed by the Supreme Judicial Court upon the recommendation of the Governor. Four alternate members are also appointed to serve with respect to any matter from which a regular member is excused or otherwise unavailable.

Proceedings before the Committee are typically begun upon receipt of a complaint concerning the conduct of a judge. If the Committee members decide that the facts involved in the complaint appear to come within its authority, a copy of the complaint is submitted to the judge for his/her response, and an investigation is conducted appropriate to the circumstances. Based upon its investigation and the judge's response, the Committee determines whether the complaint should be dismissed or if an evidentiary hearing is necessary. The Committee itself cannot impose disciplinary sanctions. Its findings and conclusions, together with recommendations, are reported to the Supreme Judicial Court. Thereafter, the matter is in the hands of the Court. The Committee may also seek informal correction of any judicial conduct or practice that may create an appearance of judicial misconduct.

Upon written request of the Governor or the Legislature's Joint Standing Committee on the Judiciary, in connection with consideration of the appointment of a person who is or has been a judge, the Committee is directed to provide information on any complaints made against that person and the Committee's disposition thereof. The Committee annually provides a summary of each year's activities to the Supreme Judicial Court.

Complaints may be lodged by writing: Committee on Judicial Responsibility and Disability, P.O. Box 8058, Portland, Maine 04104-8058. A booklet containing the Committee's rules and court orders is available upon request.

<u>Disposition of Complaints before the Committee on Judicial Responsibility and Disability.</u>

	CY'85	CY'86	<u>CY'87</u>	CY'88	CY'89
New Complaints	50	39	27	41	37
Dispositive Action Taken	45	46	28	40	31
Dismissed Without Referral	31	35	18	32	25
Dismissed After Referral	9	9	9	7	5
Referred to the SJC	5	2	1	1	1]
Pending at End of the Year	14	7	6	7	13
Complaints Received as Defined by AJS-CJCO	NA	NA	47	56	65

MAINE JUDICIAL COUNCIL

As set forth in 4 M.R.S.A. § 451, the purpose of the Judicial Council is to "make a continuous study of the organization, rules, and methods of procedures and practices of the judicial system of the State, the work accomplished, and the results produced by that system and its various parts."

The Council consists of the following members: the chief justice of the Supreme Judicial Court (chair, ex officio), the attorney general, the chief justice of the Superior Court, the chief judge of the District Court, the dean of the University of Maine Law School, an active or retired justice of the Supreme Judicial Court, one justice of the Superior Court, one judge of the District Court, one judge of a Probate Court, one clerk of courts, two lawyers, six laypersons, and the co-chairs of the Legislative Judiciary Committee. The executive secretary, a part-time contract employee, prevides all executive services to the Council.

The full council met on two occasions during 1989.

The Council acted as a sponsor for a study of traffic case processing in the District Court, the review being conducted by the National Center for State Courts. Implementation of the study awaits funding that was not available in 1990.

During the 1990 legislative session, the Council worked unsuccessfully to support the merger of the Maine Administrative Court into the District and Superior Courts. It also endorsed the creation of a pilot project to establish a Family and Administrative Law Division in the District Court.

As a result of legislative action, and to improve communication between the Legislature and the Judicial Department, the co-chairs of the Legislative Judiciary Committee were made members of the Council, bringing its membership to 20.

The Council also continued its oversight of efforts to streamline the administration of arrest warrants within the State.

Members of the Maine Judicial Council

Chief Justice Vincent L. McKusick, chair Associate Justice Robert W. Clifford, SJC Chief Justice Thomas E. Delahanty, II, Superior Court Justice Herbert T. Silsby, II Chief Judge Alan C. Pease, District Court Judge Peter J. Goranites Probate Judge Richard C. Poland Madeleine R. Freeman Maurice Harvey Perry M. Hudson **Eugene Mawhinney** Deborah Hjort, District Court Clerk Cecilia B. Rhoda, Reg. of Probate C. R. deRochemont Peter J. Rubin, Esq. Attorney General James E. Tierney L. Kinvin Wroth Barry Zimmerman, Esq. Sen. Barry J. Hobbins Rep. Patrick E. Paradis

Executive Secretary
Murrough H. O'Brien, Esq.

COURT SECURITY SERVICES

Once again this year, Maine experienced an increase in the number of incidents of courtroom disorder caused by a greater number of individuals seeking to influence the judicial process by threatening the judge, jurors, and/or witnesses. The figures presented in Table CS-1 reflect the efforts of Court Security Services to meet the increasingly difficult task of providing for court security, as mandated by statute.

The Judicial Department reimburses the county for all reasonable expenses associated with providing court security services. The provision of these services is now subject to formal contract relationships in 14 of the 15 participating counties. In Androscoggin County, and in limited other special cases, the Department contracts directly with qualified individuals to provide these services. These arrangements have proven to be both cost and time effective.

Despite cost-reduction measures taken during fiscal year 1990, the total budget for court security services reached close to the \$1.4 million dollar figure due to increased caseloads and the general increase in activity in this area. Cost-reduction measures included the reduction in court security staffing at every level, and the enactment of statutory revisions clarifying the role of county sheriffs in providing transportation and custody of prisoners at all court locations.

During this fiscal period, the Court concluded the federal grant project designed to determine if sharing court security staff between adjoining counties was effective in terms of costs and general staff availability. The final report suggests that such an arrangement has merit throughout the state.

A second federal grant project, sponsored by the Justice Assistance Administration in the amount of \$15,000, was begun during this fiscal period. The department is using these funds to substantially improve its drug evidence control and custody procedures within the Superior Court.

COURT SECURITY INCIDENTS

Table CS-1

	* <u>1987</u>	<u>1988</u>	FY'89	FY'90
Superior Court				
Special Threats	11	3	* 3 ·	9
General Threats	14	26	44	45
Bomb Threats	. 1	1	2	1
 High Risk Trials/Hearings 	7	17	17	14
• Escapes	. <u></u> .	<u>. </u>		1
Sub Total	33	47	66	70
District Court				
Special Threats	9	7	17	13
General Threats	9	19	36	50
 Bomb Threats 	0	0 -	2	´ 3
 High Risk Trials/Hearings 	6	2	4	2
• Escapes	_=		<u></u>	- <u>3</u>
Sub Total	24	28	59	<u>3</u> 71
<u>Total</u>				
 Special Threats 	20	10	20	22
General Threats	23	45	80	95
Bomb Threats	1	1	4	4
 High Risk Trials/Hearings 	13	19	- 21	16
• Escapes	·		<u>-</u>	4
Grand Total	57	75	125	141

^{*1987} represents the first full year of comprehensive data collection.

COMMITTEES OF THE JUDICIAL DEPARTMENT

Committee Listing

There are numerous functional committees within the Judicial Department. The purpose of these committees, which include judges, lawyers, and private citizens, is to assist the Supreme Judicial Court, as well as the chief justice of the Supreme Judicial Court, the Superior Court chief justice, and the District Court chief judge in carrying out their respective responsibilities.

The committee listing below is organized by appointing authority, with the exception of the Board of Bar Examiners whose members are appointed by the Governor upon recommendation by the Supreme Judicial Court. The following pages list all committee members as of June 30, 1990.

SUPREME JUDICIAL COURT Board of Examiners for the Examination of Applicants for Admission to the Bar

Board of Overseers of the Bar

Civil Rules Committee

Committee on Judicial Responsibility and Disability

Committee on Professional Responsibility

Criminal Rules Committee Evidence Rules Committee Judicial Records Committee Probate Rules Committee

<u>-CHIEF JUSTICE</u> Committee on Continuing Judicial Education

Committee on Court-Appointed Counsel

Committee on Judicial Conference (1989 & 1990)

Court Mediation Committee

Judicial Department Legislation Committee

Judicial Policy Committee

Committee on the Code of Judicial Conduct

State Court Library Committee

SUPERIOR COURT CHIEF JUSTICE Superior Court Civil Forms Committee

Superior Court Criminal Forms Committee

DISTRICT COURT CHIEF JUDGE District Court Civil Forms Committee

District Court Criminal Forms Committee

Committee Membership

APPOINTING AUTHORITY: SUPREME JUDICIAL COURT

BOARD OF EXAMINERS FOR THE EXAMINATION OF APPLICANTS FOR ADMISSION TO THE BAR:

William J. Kayatta, Esq., chair Rita Blacherby Kenneth R. Clegg, Esq. Laurie A. Gibson, Esq. Shirley K. Jaster Paul F. Macri, Esq.

Constance P. O'Neil, Esq. Clare Hudson Payne, Esq. Arthur E. Strout, Esq.

Judicial Liaison:

Assoc. Justice Caroline D. Glassman

BOARD OF OVERSEERS OF THE BAR:

Chadbourn H. Smith, chair Peter B. Webster, vice-chair

Barbara E. Chesley Diane S. Cutler Roger S. Elliott, Esq. Susan R. Kominsky, Esq. Donald H. Marden, Esq. Richard A. McKittrick, Esq.

Mark V. Schnur Judicial Liaison:

Assoc. Justice David G. Roberts

APPOINTING AUTHORITY: SUPREME JUDICIAL COURT - continued

CIVIL RULES COMMITTEE:

Charles A. Harvey, Jr., Esq., chair

Rufus E. Brown, Esq. Kevin M. Cuddy, Esq. Peter W. Culley, Esq. Elliott L. Epstein, Esq.

Sumner Peter Mills, Jr., Esq. Dana E. Prescott, Esq. Edith A. Richardson, Esq.

Harrison L. Richardson, Esq. Nathaniel M. Rosenblatt, Esq.

Jack H. Simmons, Esq. Arlyn H. Weeks, Esq.

Assistant Attorney General H. Cabanne Howard, member ex officio,

by designation of the Attorney General

Consultants:

Dean L. Kinvin Wroth Prof. Melvyn Zarr Judicial Liaison:

Assoc. Justice Robert W. Clifford

Trial Court Liaison:

Justice Donald G. Alexander
Justice Carl O. Bradford, Alternate

Judge Susan W. Calkins

COMMITTEE ON JUDICIAL RESPONSIBILITY AND DISABILITY:

Roger C. Lambert, chair
Justice G. Arthur Brennan
Judge Robert W. Donovan
Helen Sloane Dudman
James S. Erwin, Sr., Esq.
Madeleine R. Freeman
William B. Talbot, Esq.
Alternate Members:
Justice Donald G. Alexander

Justice Donald G. Alexander Judge Courtland D. Perry

Milton Lindholm

Robert B. Williamson, Jr., Esq.

Judicial Liaison:

Assoc. Justice Daniel E. Wathen

Executive Secretary: Merle W. Loper, Esq.

APPOINTING AUTHORITY: SUPREME JUDICIAL COURT - continued

COMMITTEE ON PROFESSIONAL RESPONSIBILITY:

Edwin A. Heisler, Esq., chair

Anne L. Bonney Prof. Stephen Cert

Kathryn R. Greenleaf, Esq.

Nancy N. Masterton Janet T. Mills, Esq.

Thomas E. Needham, Esq. Gordon H.S. Scott, Esq. Jeffrey A. Thaler, Esq. Louise K. Thomas, Esq.

Assistant Attorney General H. Cabanne Howard, member ex officio,

by designation of the Attorney General

Consultant:

Dean L. Kinvin Wroth Judicial Liaison:

Assoc. Justice Caroline D. Glassman

CRIMINAL RULES COMMITTEE:

Michael D. Seitzinger, Esq., chair

Sandra Hylander Collier, Esq.

Mark E. Dunlap, Esq. Joseph H. Field, Esq. Alan V. Harding, Esq. Martha J. Harris, Esq.

Theodore K. Hoch, Esq. Mary C. Tousignant, Esq.

Assistant Attorney General Charles K. Leadbetter, member ex officio,

by designation of the Attorney General

Consultants:

Prof. Melvyn Zarr

Prof. David P. Cluchey

Judicial Liaison:

Assoc. Justice Caroline D. Glassman

Trial Court Liaison:

Justice William S. Brodrick

Justice G. Arthur Brennan, Alternate

Judge David M. Cox

APPOINTING AUTHORITY: SUPREME JUDICIAL COURT - continued

EVIDENCE RULES COMMITTEE:

George S. Isaacson, Esq., chair

Paul W. Chaiken, Esq. Martica Douglas, Esq. Richard C. Engels, Esq. Carl R. Griffin III, Esq. Steven D. Silin, Esq. Alton C. Stevens, Esq.

Assistant Attorney General Thomas D. Warren, member ex officio,

by designation of the Attorney General

Consultant:

Peter L. Murray, Esq. Judicial Liaison:

Assoc, Justice Robert W. Clifford

JUDICIAL RECORDS COMMITTEE:

Jessie B. Gunther, chair

Philips F.W. Ahrens, III, Esq.

John E. Frost

Gordon F. Grimes, Esq. Robert B. Hanscom, Esq. Joseph M. O'Donnell, Esq. Dean L. Kinvin Wroth

Consultant:

Lyman L. Holmes, Esq.

Judicial Liaison:

Assoc. Justice David G. Roberts

PROBATE RULES COMMITTEE:

Probate Judge Richard M. Morton, chair

Milda A. Castner, Esq. Jill A. Checkoway, Esq. Neal C. Corson, Esq. John L.Knight, Esq. James E. Mitchell, Esq.

Probate Judge James E. Patterson Probate Register Cecilia B. Rhoda

James H. Young, III, Esq.

Consultants:

Dean L. Kinvin Wroth Prof. Merle W. Loper

Probate Judge James E. Mitchell

Judicial Liaison:

Assoc. Justice Caroline D. Glassman

APPOINTING AUTHORITY: CHIEF JUSTICE

COMMITTEE ON CONTINUING

JUDICIAL EDUCATION:

Associate Justice David G. Roberts, chair

Justice Kermit V. Lipez Judge Peter J. Goranites

COMMITTEE ON COURT-APPOINTED

COUNSEL:

Assoc. Justice Daniel E. Wathen, chair

Superior Court Chief Justice Morton A. Brody

Justice William E. McKinley

District Court Chief Judge Bernard M. Devine

Deputy Chief Judge Alan C. Pease

State Court Administrator Dana R. Baggett

COMMITTEE ON JUDICIAL CONFERENCE - 1989:

Assoc. Justice Robert W. Clifford, chair

Justice Donald G. Alexander

Justice Roland A. Cole Judge John B. Beliveau Judge Margaret J. Kravchuk Judge John C. Sheldon

Administrative Court Chief Judge Dana A. Cleaves

State Court Administrator Dana R. Baggett

COMMITTEE ON JUDICIAL CONFERENCE - 1990:

Justice Roland A. Cole, chair Assoc. Justice Robert W. Clifford

Justice Bruce W. Chandler Justice Kermit V. Lipez Judge Jane S. Bradley Judge Robert E. Crowley

State Court Administrator Dana R. Baggett

COURT MEDIATION COMMITTEE:

Assoc. Justice Caroline D. Glassman, chair

Justice Kermit V. Lipez

District Court Chief Judge Alan C. Pease

Judge Peter J. Goranites

Administrative Court Chief Judge Dana A. Cleaves

Court Mediation Director Jane Orbeton State Court Administrator Dana R. Baggett

APPOINTING AUTHORITY: CHIEF JUSTICE - continued

JUDICIAL DEPARTMENT LEGISLATION COMMITTEE

Assoc. Justice Robert W. Clifford, chair Chief Justice Vincent L. McKusick Assoc. Justice Samuel W. Collins, Jr. Active Retired Justice Elmer H. Violette Superior Court Chief Justice Morton A. Brody Justice Eugene W. Beaulieu

Justice Bruce W. Chandler Justice Stephen L. Perkins

District Court Chief Judge Bernard M. Devine

Deputy Chief Judge Alan C. Pease

Judge Andre G. Janelle Judge Clifford O'Rourke Judge S. Kirk Studstrup

State Court Administrator Dana R. Baggett Public Information Officer Edward H. Kelleher

COMMITTEE ON THE CODE OF JUDICIAL CONDUCT:

Colin C. Hampton, chair Superior Court Chief Justice Thomas E. Delahanty, II District Court Judge Susan W. Calkins Probate Court Judge Allan Woodcock, Jr. Pamela B. Anderson, Esq. John W. Ballou, Esq. Louise P. James Margaret J. Tibbetts Kinvin L. Wroth

STATE COURT LIBRARY COMMITTEE:

Active Retired Justice Sidney W. Wernick, chair

Justice Bruce W. Chandler Robert M. Filgate

Merton G. Henry, Esq. Norman Minsky, Esq. Douglas M. Myers, Esq.

Patricia E. Renn Members ex officio:

State Law Librarian Lynn E. Randall

State Court Administrator Dana R. Baggett

Judicial Liaison:

Assoc. Justice Samuel W. Collins, Jr.

APPOINTING AUTHORITY: SUPERIOR COURT CHIEF JUSTICE

SUPERIOR COURT CIVIL FORMS

COMMITTEE:

Chief Justice Thomas E. Delahanty, II, chair

Lynda C. Haskell Jeffrey D. Henthorn

Lucille J. Lepitre
Robert V. Miller
Joyce M. Page

SUPERIOR COURT CRIMINAL FORMS

COMMITTEE:

Justice Stephen L. Perkins, chair

Susan E. (Simmons) Guillette

Lynda C. Haskell Jeffrey D. Henthorn Rosemary K. Merchant

Robert V. Miller

APPOINTING AUTHORITY: DISTRICT COURT CHIEF JUDGE

DISTRICT COURT CIVIL FORMS

COMMITTEE:

Judge Susan W. Calkins, chair

Judge Ronald A. Daigle

Sandra Carroll Terry L. Curtis Dana T. Hagerthy Norman R. Ness Robert F. Poulin

DISTRICT COURT CRIMINAL FORMS

COMMITTEE:

Judge David B. Griffiths, chair

Judge Douglas A. Clapp

Dana T. Hagerthy Thelma A. Holmes Norman R. Ness

Judith L. (Case) Pellerin

Robert F. Poulin

JUDICIAL ROSTER (July 1, 1989 through June 30, 1990)

SUPREME JUDICIAL COURT

Justices - (In seniority order)

Hon. Vincent L. McKusick, Chief Justice

Hon, David G. Roberts

Hon, Daniel E. Wathen

Hon. Caroline D. Glassman

Hon. Robert W. Clifford

Hon. D. Brock Hornby (resigned 5/7/90)

Hon. Samuel W. Collins, Jr.

Hon. Morton A. Brody (appointed 6/6/90)

Active Retired Justices

Hon. James P. Archibald

Hon. Sidney W. Wernick

Hon. Elmer H. Violette

SUPERIOR COURT

Justices - (In seniority order)

Hon. Thomas E. Deiahanty, II (appointed C. J. 6/6/90)

Hon. Morton A. Brody (appointed to SJC 6/6/90)

Hon. Stephen L. Perkins

Hon. Herbert T. Silsby, II

Hon. William E. McKinley (retired 1/31/90)

Hon. Donald G. Alexander

Hon. Carl O. Bradford

Hon. William S. Brodrick

Hon. Paul T. Pierson

Hon. G. Arthur Brennan

Hon. Bruce W. Chandler

Hon. Eugene W. Beaulieu

Hon. Kermit V. Lipez

Hon. Jack O. Smith

Hon. Paul A. Fritzsche

Hon, Roland A. Cole

Hon. Margaret J. Kravchuk (appointed 3/27/90)

Active Retired Justices

Hon. Ian MacInnes

Hon. Robert L. Browne

Hon. William E. McKinley (appointed 2/6/90)

JUDICIAL ROSTER

(July 1, 1989 through June 30, 1990)

DISTRICT COURT

- Hon. Bernard M. Devine, Chief Judge (retired 1/31/90)
- Hon. Alan C. Pease, Chief Judge (appointed 1/31/90)
- Hon. Peter J. Goranites, Deputy C.J. (appointed 2/1/90; resigned 5/4/90)
- Hon. Susan W. Calkins, Deputy C.J. (appointed 5/8/90)

Resident Judges

DISTRICT 1: (Caribou, Fort Kent, Madawaska, Van Buren)

· Hon. Ronald A. Daigle

DISTRICT 2: (Houlton, Presque Isle)

. Hon. David B. Griffiths

DISTRICT 3: (Bangor, Newport)

- Hon, David M. Cox
- Hon. Margaret J. Kravchuk (appointed to S.C. 3/27/90)
- Hon Andrew M. Mead (appointed 6/1/90)

DISTRICT 4: (Calais, Machias)

· Hon. Douglas A. Clapp

DISTRICT 5: (Bar Harbor, Belfast, Ellsworth)

· Hon. Bernard C. Staples

DISTRICT 6: (Bath, Brunswick, Rockland, Wiscasset)

- Hon. Clifford O'Rourke (transferred to resident 8/28/89)
- · Hon. Alan C. Pease

DISTRICT 7: (Augusta, Waterville)

· Hon. Courtland D. Perry, II

DISTRICT 8: (Lewiston)

· Hon. John B. Beliveau

DISTRICT 9: (Bridgton, Portland)

- Hon. Bernard M. Devine (chief judge, retired 1/31/90)
- Hon. Alexander A. MacNichol (transferred to resident 4/24/90) Hon. L. Damon Scales

Hon. Peter J. Goranites

DISTRICT 10: (Biddeford, Springvale, York)

· Hon. Andre G. Janelle

DISTRICT 11 (Livermore Falls, Rumford, South Paris)

· Hon. John C. Sheldon

DISTRICT 12: (Farmington, Skowhegan)

· Hon. John W. Benoit, Jr.

DISTRICT 13: Dover-Foxcroft, Lincoln, Millinocket)

· Hon, Susan W. Calkins

Judges-At-Large

Hon. Jane S. Bradley

Hon. Robert E. Crowley

Hon, Edward F. Gaulin

Hon, Ellen A. Gorman

Hon. Harriet P. Henry (retired 6/30/90)

Hon. Alexander A. MacNichol (transferred to resident 4/24/90)

Hon, Clifford O'Rourke (transferred to resident 8/28/89)

Hon, Ronald D. Russell

Hon. Leigh I. Saufley (appointed 4/24/90)

Hon, S. Kirk Studstrup

Hon. Michael N. Westcott (appointed 10/30/89)

Active-Retired Judges

Hon, John L. Batherson

Hon. F. Davis Clark

Hon. Bernard M. Devine (appointed 2/15/90)

Hon, Robert W. Donovan

Hon. Paul A. MacDonald

Hon. Edward W. Rogers (appointed 2/6/90)

Hon, Edwin R. Smith (fully retired 2/28/90)

Hon. Julian W. Turner (deceased 4/1/90)

ADMINISTRATIVE COURT

Hon. Edward W. Rogers, Chief Judge (retired 2/6/90)

Hon. Dana A. Cleaves (appointed Chief Judge 2/6/90)

Hon. Roland Beaudoin (appointed 2/23/90)

CLERK ROSTER (July 1, 1989 through June 30, 1990)

SUPREME JUDICIAL COURT

Clerk of the Law Court; James C. Chute (Also serves as Executive Clerk of the Supreme Judicial Court and Reporter of Decisions)

SUPERIOR COURT

Androscoggin
Aroostook
Cumberland
Franklin
Hancock
Kennebec
Knox
Sally A. Bourget
Robert R. Rush
Lucille J. Lepitre
Lynda C. Haskell
Rosemary K. Merchant
Nancy A. Desjardins
Susan E. Simmons

Lincoln Debra E. Nowak (resigned 3/30/90)

Sharon Simpson (appointed 3/6/90)

Oxford Donna L. Howe
Penobscot Margaret M. Gardner
Piscataquis Lisa C. Richardson
Sagadahoc Debra E. Nowak
Somerset Esther L. Waters
Waldo Joyce M. Page
Washington Marilyn E. Braley

York Dianne M. Hill

CLERK ROSTER (July 1, 1989 through June 30, 1990)

DISTRICT COURT

<u>District</u>		District VI	
Norma A. Duheme	Caribou	Anita M. Alexander	Bath
Linda A. Cyr	Fort Kent	Anita M. Alexander	Brunswick
Norma H. Gerard	Madawaska	Mary C. Ledger	Rockland
Carmen D. Cyr	Van Buren	(resigned 10/6/89)	
(retired 6/22/90)		Penny Reckards	
Linda A. Cyr		(appointed 10/6/89)	
(appointed 7/1/90)		Lucy A. Russell	Wiscasset
District II		District VII	
Charlene M. Benn	Houlton	Sharon A. Burns	Augusta
(retired 10/31/89)		Judy L. Pellerin	Waterville
Barbara Stevens			
(appointed 11/1/89)		District VIII	
Diane S. Sharpe	Presque Isle	Rita D. Desjardins	Lewiston
District III		District IX	
Thelma Holmes	Bangor	Beverly J. MacKerron	Bridgton
Jane C. Sawyer	Newport	Deborah A. Hjort	Portland
District IV		District X	
Elsie L. McGarrigle	Calais	Vivian H. Hickey	Biddeford
Annie H. Hanscom	Machias	Alice A. Monroe	Springvale
		Nellie E. Bridges	York
District V			
Dorothy L. Drake	Bar Harbor	District XI	
Terri L. Curtis	Belfast	Dolores T. Richards	Livermore Falls
Dorothy L. Drake	Ellsworth	Laura J. Nokes	Rumford
		Joan C. Millett	South Paris

District XII Constance H. Small Farmington (retired 5/31/90) Vicki Hardy (appointed 6/1/90) Sandra F. Carroll Skowhegan District XIII Lisa C. Richardson Dover-Foxcroft Ann G. Dusenbery Lincoln Nancy L. Turmel Millinocket (retired 5/31/90) Patricia Hall (appointed 6/1/90)

ADMINISTRATIVE COURT

Diane P. Nadeau Portland

APPENDIX I

LAW COURT

LAW COURT NARRATIVE SUMMARY OF CASELOAD STATISTICS

Note: All data are provided by calendar year.

Table LC-1

This table presents Law Court caseload information, including filings, dispositions and pending caseload since 1976. The "end pending" category includes four distinct sub-groups: cases not yet at issue (awaiting completion of the record on appeal or completion of briefing); cases at issue awaiting oral argument (cases fully briefed as of the end of the previous year); cases orally argued awaiting opinion; and cases remanded to the Superior Court prior to oral argument for correction of procedural defects. The comparison of filings and dispositions on this table indicates the degree to which dispositions have risen to meet the demand of incoming filings.

Table LC-2

This table details the type and outcome of Law Court dispositions during 1989. Several categories require some explanation. "Other Administrative Proceedings" are cases seeking review of action (or refusal to act) by agencies of the Executive Department governed by the Maine Administrative Procedure Act and M.R.Civ.P.80C, or by agencies of local government such as planning boards pursuant to M.R.Civ.P.80B. Since the creation of the Appellate Division of the Workers Compensation Division in September 1981, most workers compensation cases are now disposed of by denial of petition for appellate review and do not involve full briefing, argument and opinion. "Discretionary Appeals" are requests for certificates of probable cause in post-conviction review (15 M.R.S.A. §2131) and review of extradition (15 M.R.S.A. §210-A) cases. "Change in Results" means a reversal, vacation, or substantive modification of the trial court's judgment.

Table LC-3

The average time required from notice of appeal to disposition for cases in which written opinions were issued is presented for 1981 through 1989 on Table LC-3. Since most non-opinion disposition cases do not complete all of the steps of an opinion disposition, the inclusion of these cases in this table would skew the results, particularly in the early stages. The four sections correspond to (a)

work done primarily by trial court clerks and court reporters; (b) work done by the parties' attorneys; (c) pre-argument study by justices and law clerks and scheduling lag; and (d) the actual decision making process and preparation of the opinion. The fifth section traces the cases through the entire Law Court process, from notice of appeal to final disposition.

Table LC-4

More complete timeframe data for only 1989 are included on this table, detailing the actual number of cases during each stage of case processing.

Table LC-5

This table presents the Appellate Division's caseload statistics for the past ten years, itemizing filings, dispositions and pending caseload. However, statutory changes effective September 30, 1989 replaced the Appellate Division of the Supreme Judicial Court with the Sentence Review Panel. The Appellate Division continued to function to dispose of sentence appeals that had been filed in the trial courts prior to September 30, 1989. Because Appellate Division cases were held in abeyance during the pendency of appeals to the Law Court from the underlying conviction, the Appellate Division continued to issue decisions throughout 1990 and still had 3 cases pending at the end of fiscal year 1990.

Applications for leave to appeal from sentence filed in the trial courts after September 30, 1989 come before the Sentence Review Panel, which either grants or denies leave to appeal. When leave to appeal is granted, the sentence appeal is then docketed in the Law Court and proceeds as a regular criminal appeal before the full court. When there is also an appeal from the conviction pending in the Law Court, the sentence appeal merges into that case and they are briefed and decided together.

Sentence Review Panel.10/1/89 - 12/31/89

- Begin Pending	0
- Filings	16
- Denied	5
- Granted	0
- End Pending	11

	1976	1977	1978	1979	1980	1981	1982	1983	1984	1985	1986	1987	1988	1989
					(b)	(c)								
CIVIL														
- Begin Pending	119	143	205	187	180	288	248	230	249	250	241	247	290	274
- Filings (a)	145	174	240	238	382	384	325	332	343	349	338	363	328	339
- Dispositions	121	112	258	245	274	402	343	313	342	358	332	320	344	274
- End Pending	143	205	187	180	288	270	230	249	250	241	247	290	274	339
CRIMINAL														
- Begin Pending	127	136	164	. 70	56	77	54	82	69	88	95	93	123	125
- Filings (a)	124	152	125	118	131	137	153	154	170	169	182	202	200	201
- Dispositions	115	124	219	132	110	147	125	167	151	162	184	172	198	178
- End Pending	136	164	70	56	77	67	82	69	88	. 95	93	123	125	148
TOTAL														
- Begin Pending	246	279	369	257	236	365	302	312	318	338	336	340	413	399
- Filings (a)	269	326	365	356	513	521	478	486	513	518	520	565	528	540
- Dispositions	236	236	477	377	384	549	468	480	493	520	516	492	542	452
- End Pending	279	369	257	236	365	337	312	318	338	336	340	413	399	487
CASES ARGUED														
AWAITING OPINION														
AT END OF YEAR	119	173	65	42	82	44	52	66	59	46	41	44	22	N/A
WRITTEN OPINIONS														
- Civil	88	90	218	174	160	238	189	183	194	188	181	193	204	199
- Criminal	67	74	161	100	82	114	91	105	101	115	139	108	142	142
TOTAL	155	164	379	274	242	352	280	288	295	303	320	301	346	341

⁽a) Includes new appeals, interlocutory appeals, and reports.

N/A = not available

⁽b) As of September 1, 1980, M.R.Civ.P. 73(f) was amended to provide for docketing of civil appeals in the Law Court promptly upon the filing of the notice of appeal in the Superior Court. Under the amended rule, a total of 61 civil appeals were docketed in 1980 that would not have been docketed in that year under the former rule.

⁽c) It appears that a tabulation error in the previous year is responsible for the discrepancy in the number of cases pending at the end of 1981 versus the beginning of 1982.

%OF

				%OF	· · · · · · · · · · · · · · · · · · ·
	CHANGE			TOTAL	
	IN	NO		DISPO-	•
	RESULTS	CHANGE	TOTAL	SITION	
	HEODEIG	CHICE	IOIAL	3111014	
CRIMINAL					ALL OTHER CIVIL
- Signed Opinion	28	65	93		- Signed Opinion
- Per Curiam	0	1	1		- Per Curiam
- Memorandum	0	49	49	-	- Memorandum
Total Written Opinions	28	115	143		Total Written Opin
- No Opinion	. 0	58	58		- No Opinion
TOTAL DISPOSITIONS	28	173	201	38.9%	TOTAL DISPO
				ļ	· · · · · · · · · · · · · · · · · · ·
PUBLIC UTILITIES COMMISSION					
			_		DISCRETIONARY APPEA
- Signed Opinion - Per Curiam	1	1	2		- Signed Opinion
	0	0	0		- Per Curiam
- Memorandum	. 0	0	0		- Memorandum
Total Written Opinions	1	1	2		Total Written Opir
- No Opinion	0	1	- 1		- No Opinion
TOTAL DISPOSITIONS	. 1	2	3	0.6%	TOTAL DISPO
WORKERS COMPENSATION				·	TOTAL
- Signed Opinion	6	4	10		- Signed Opinion
- Per Curiam	. 0	2	2		- Per Curiam
- Memorandum	0	1	1		- Memorandum
Total Written Opinions	6	. 7	13		Total Written Opin
- No Opinion	0	32	32		- No Opinion
TOTAL DISPOSITIONS	6	39	. 45	8.7%	TOTAL DISPO
OTHER ADMINISTRATIVE PROCEEDINGS					
- Signed Opinion		4.0			
- Per Curiam	8	13	21		
- Memorandum	. 0	0	0		
Total Written Opinions		4	4		
- No Opinion	8	17	25		
TOTAL DISPOSITIONS	0	10	10		
TOTAL DISPUSITIONS	8	27	35	6.8%	

	CHANGE			TOTAL
	IN	М		DISPO-
	RESULTS	CHANGE	TOTAL	SITION
ALL OTHER CIVIL				
- Signed Opinion	45	79	124	
- Per Curiam	• 1	4	. 5	
- Memorandum	2	23	25	
Total Written Opinions	48	106	154	
- No Opinion	0	79	79	
TOTAL DISPOSITIONS	48	185	233	45.1%
· · · · · · · · · · · · · · · · · · ·				
DISCRETIONARY APPEAL				
- Signed Opinion	. 0	0	0	
- Per Curiam	0	0	0	
- Memorandum	. 0.	0	0	
Total Written Opinions	0	0	0	
- No Opinion	0	. 0	0	
TOTAL DISPOSITIONS	0	0	0	0.0%
TOTAL			*	
- Signed Opinion	88	162	250	
- Per Curiam	1	7		
- Memorandum		•	8	
	2	77	79	
	. 91	246	337	
- No OpinionTOTAL DISPOSITIONS	0	180	180	
TOTAL DISPOSITIONS	91	426	517	100.0%

CASES FOR WHICH OPINIONS WERE WRITTEN - CY'89

		1981	1982	1983	1984	1985	1986	1987	1988	1989
(a)	NO. OF DAYS FROM NOTICE OF APPEAL									
	TO COMPLETION OF RECORD						-			-
•	- Criminal	76.8	74.0	95.1	97.9	101.2	101.2	90.8	89.2	109.8
	- Public Utilities Commission	23.3	33.7	31.5	19.0	40.5	19.0	21.5	0.0	20.0
	- Workers Compensation	61.4	53.2	58.3	63.0	73.7	94.0	64.0	69.5	94.0
	- Other Administrative Proceedings	62.7	58.0	50.3	31.1	57.4	47.5	21.9	30.5	21.6
	- All Other Civil	100.0	70.4	55.9	50.0	62.8	40.8	67.9	53.8	67.7
	- Discretionary Appeal	99.7	78.3	95.9	120.0	49.8	23.0	0.0	21.0	0.0
	TOTAL	80.5	67.7	70.5	64.1	76.2	68.9	72.4	66.7	82.9
(b)	NO. OF DAYS FROM COMPLETION OF									
	RECORD TO COMPLETION OF BRIEFING									
	- Criminal	89.9	82.6	93.2	89.8	82.3	78.4	98.0	90.8	88.5
	- Public Utilities Commission	60.8	99.7	89.5	67.0	89.0	70.0	117.5	0.0	77.0
	- Workers Compensation	80.5	86.4	83.7	18.0	12.7	2.5	8.0	16.3	9.3
	- Other Administrative Proceedings	68.7	74.2	68.3	86.1	58.8	65.7	74.2	79.3	75.6
	- All Other Civil	81.5	80.0	80.3	79.0	79.3	77.6	81.6	77.4	84.7
	- Discretionary Appeal	106.8	86.8	78.3	101.0	66.6	64.0	0.0	61.0	0.0
	TOTAL	82.5	81.2	83.7	82.6	75.5	75.0	86.8	82.1	83.8
(c)	NO. OF DAYS FROM COMPLETION OF BRIEFING TO ORAL ARGUMENT								-	
	- Criminal	52.4	54.2	57.2	51.3	59.2	54.0	50.4	60.7	67.9
	- Public Utilities Commission	57.0	53.3	64.0	35.8	27.5	69.0	60.0	0.0	59.0
	- Workers Compensation	72.5	89.9	41.5	67.6	51.3	50.6	57.0	56.8	59.5
	- Other Administrative Proceedings	69.7	52.0	67.9	57.3	54.7	57.3	69.7	61.7	74.8
	- All Other Civil	70.6	60.0	62.0	62.5	54.3	65.4	56.5	63.5	70.3
	- Discretionary Appeal	55.3	38.0	47.8	25.0	48.4	104.0	0.0	26.0	0.0
	TOTAL	64.4	60.3	60.3	57.6	55.8	59.7	55.4	61.9	69.1

LAW COURT - AVERAGE TIME TO DISPOSITION

CASES FOR WHICH OPINIONS WERE WRITTEN - CY'89

		1981	1982	1983	1984	1985	1986	1987	1988	1989
(d)	NO. OF DAYS FROM ORAL ARGUMENT TO DISPOSITION									
	- Criminal	106.4	66.7	65.8	76.1	74.8	47.3	46.0	47.4	42.0
	- Public Utilities Commission	132.8	99.0	99.0	78.0	119.0	143.0	67.0	0.0	93.5
	- Workers Compensation	84.0	97.2	77.0	106.6	186.7	62.2	131.5	95.6	54.8
	- Other Administrative Proceedings	121.1	74.2	93.3	75.2	97.6	84.8	61.0	64.9	53.0
	- All Other Civil	120.6	70.6	75.7	104.2	86.7	60.6	66.5	65.8	51.5
	- Discretionary Appeal	122.7	58.8	60.5	54.0	137.2	104.0	0.0	29.0	0.0
	TOTAL	110.7	73.0	74.1	90.2	87.9	57.5	59.0	58.6	48.0
(e)	NO. OF DAYS FROM NOTICE OF APPEAL TO DISPOSITION									
	- Criminal	325.5	277.6	311.3	315.1	315.8	276.8	284.3	288.4	308.2
	- Public Utilities Commission	273.8	285.7	284.0	184.3	276.0	301.0	266.0	0.0	249.5
	- Workers Compensation	298.4	329.1	249.8	255.2	324.3	-205.9	260.5	235.9	209.8
	- Other Administrative Proceedings	322.1	258.4	279.9	249.7	268.6	253.9	226.0	236.4	225.0
	- All Other Civil	370.6	280.8	269.3	295.3	283.1	243.1	271.3	259.6	273.2
	- Discretionary Appeal	384.5	261.8	282.4	300.0	302.0	214.0	0.0	137.0	0.0
	TOTAL	337.5	282.6	286.2	293.9	294.8	257.4	272.1	268.5	281.9

LAW COURT - ACTUAL TIME TO DISPOSITION CASES FOR WHICH OPINIONS WERE WRITTEN - CY'89

	0-25 DAYS	26-50 DAYS	51-75 DAYS	76-100 DAYS	100-UP DAYS	TOTAL CASES N	AVERAGE NO. OF DAYS
NOTICE OF APPEAL TO COMPLETION OF REC	ORD						
- Criminal	28	22	32	13	48	143	109.8
- Public Utilities Commission	2	0	. 0	. 0	0	2	20.0
- Workers Compensation	0	0	2	2	4	8	94.0
- Other Administrative Proceedings	21	4	0	0	0	25	21.6
- All Other Civil	66	37	11	10	26	150	67.7
- Discretionary Appeal	0	0	0	. 0	0	0	0.0
TOTAL	-117-	63	45	25	78	328	82.9
COMPLETION OF RECORD TO COMPLETION O	F BRIEFIN	IG					
- Criminal	. 1	9	60	40	33	143	88.5
- Public Utilities Commission	0	0	1 .	1	0	2	77.0
- Workers Compensation	6	2	0	0	0	8	9.3
- Other Administrative Proceedings	. 0 -	2	14	6	3	25	75.6
- All Other Civil	1	6	70	50	23	150	84.7
- Discretionary Appeal	0	0	0	. 0	0	0	0.0
TOTAL	. 8	19	145	97	59	328	83.8
COMPLETION OF BRIEFING TO ORAL ARGUM	ENT						
- Criminal	1	28	64	45		143	67.9
- Public Utilities Commission	0	0	2	0	0	2	59.0
- Workers Compensation	0	2 -	. 11	0	0	13	59.5
- Other Administrative Proceedings	0	. 2	12	6	5	25	74.8
- All Other Civil	2	28	63	45	16	154	70.3
- Discretionary Appeal	0	0	. 0	. 0	0	0	0.0
TOTAL	3	60	152	96	26	337	69.1

LAW COURT - ACTUAL TIME TO DISPOSITION CASES FOR WHICH OPINIONS WERE WRITTEN - CY'89

TABLE LC-4 (con't.)

	0-25 DAYS	26-50 DAYS	51-75 DAYS	76-100 DAYS	100-UP DAYS	TOTAL CASES N	AVERAGE IO. OF DAYS
ORAL ARGUMENT TO DISPOSITION							
- Criminal	73	36	9	9	16	143	42.0
- Public Utilities Commission	0	0	. 1	0	1	2	93.5
- Workers Compensation	4	2	5	1	1 .	13	54.8
- Other Administrative Proceedings	7	7	5	3	3	25	53.0
- All Other Civil	45	54	23	14	18	154	51.5
- Discretionary Appeal	0	0	0	0	0	- ¹ 0	0.0
TOTAL	129	99	43	27	39	337	48.0
NOTICE OF APPEAL TO DISPOSITION							
- Criminal	0	0	0	9 J	143	143	308.2
- Public Utilities Commission	0	· O	. 0	0	2	2	249.5
- Workers Compensation	0	0	0	0	13	13	209.8
- Other Administrative Proceedings	-0	0	0	0	25	25	225.0
- All Other Civil	.0	0	0	· 0,	154	154	273.2
- Discretionary Appeal	0	0	0	0	0	. • • 0	0.0
TOTAL	0	0	0	. 0	337	337	281.9

										4
TOTAL CASELOAD	1980	1981	1982	1983	1984	1985	1986	1987	1988	1989 (b)
Beginning Pending	21	42	38	26	30	42 (a)	57	29	52	56
Filings	51	54	53	52	61	84	59	66	70	83
Dispositions	30	58	65	48	56	69	87	43	66	107
End Pending	42	38	26	30	35	57	29	52	56	32
DISPOSITIONS	1980	1981	1982	1983	1984	1985	1986	1987	1988	1989 (c)
Case Withdrawn	0	1	5	2	3	2	10	4	2	
Case Dismissed:Lack of Jurisdiction	5	7	9	8		10	16	9	5	
Case Dismissed:Appeal Moot	2	3	. , 5	4	3	5	0	O	6	
Sentence Increased	0	0		0	0	2	0	0	. 0	
Sentence Reduced	3	. 1	1	3	0	1	· · · · · · · · · · · · · · · · · · ·	1	0	
Appeal Denied	20	46	45	31	49	49	61	29	53	
TOTAL	30	58	65	48	£ 6	69	87	43	66	

⁽a) Unexplained discrepancy between 1984 end pending and 1985 beginning pending.

⁽b) Legislation which became effective on September 30, 1989 abolished the Appellate Division and created the Sentence Review Panel. See narrative on Page 41.

⁽c) Detail not available.

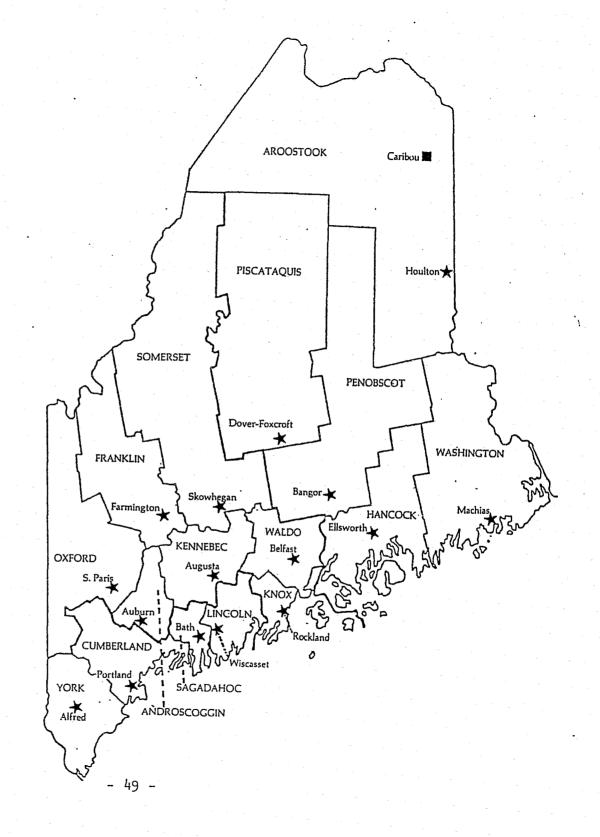
APPENDIX II

SUPERIOR COURT
CASELOAD STATISTICS



State of Maine Superior Court Locations

★ principal court location
■ auxiliary court location



SUPERIOR COURT NARRATIVE SUMMARY OF CASELOAD STATISTICS

The data tables contained in this section are organized into four segments, detailing the composition and flow of Superior Court caseload for the past eight years. These data are derived from the Superior Court Statistical Reporting System established in 1977. Statistical sheets for each case are prepared manually by Superior Court clerks; these sheets are subsequently entered for computerized editing and updating on a monthly basis. Numerous reporting programs provide caseload information for management purposes throughout the year and serve as the source of the data presented in this Annual Report. Definitions of types of cases and dispositions for civil and criminal cases appear at the end of their respective sections.

In order to determine trends over a period of time, many tables in this FY'90 report include information for five or ten previous years. As a result of periodic auditing, however, some of these figures may not match those which appeared in previous Annual Report publications, although the variations in most instances are minimal.

It should also be noted that all figures reflecting filings also include refilings. Refilings are cases which were previously disposed, but have returned to the Superior Court for substantial further action. The specific circumstances under which a civil or criminal action is considered a refiling appear at the end of their respective sections. Refilings constitute from one to two percent of the total caseload.

MEDICAL MALPRACTICE CLAIMS: Effective January 1, 1986, 24 M.R.S.A. §2851-2859 went into effect. The legislation established mandatory prelitigation screening and mediation panels for claims of professional negligence brought pursuant to §2903 to be administered by the Superior Court, and delineated guidelines for the formation of the panels and the procedures to be followed for the presentation of claims. Data relating to caseload pursuant to this law are presented at right. All figures are presented by calendar year.

MEDICAL MALPRACTICE CASES: 1987 - 1989

TABLE MM-1

	Notic	e of C	aim F	iled	Case	s Disp	osed	
Court	<u> 1987</u>	1988	1989	<u>Total</u>	1987	1988	1989	Total
Androscoggin	8	5	- 9	22	4	4	6 .	14
Aroostook	9	10	5	24	4	5	6	15
Cumberland	19	35	41	95	12	18	6	35
Franklin	0	0	2	2	0	0	0	0
Hancock	4	5	4	13	0	6	0	6
Kennebec	13	10	. 9	32	3	12	2	17
Knox	2	3	3	8	Ğ.	2	0	2
Lincoln	0	. 0	2	- 2	0	0	0	0
Oxford	5	7	2	. 14	0	6	2	8
Penobscot	19	16	9	44	6	13	15	34
Piscataquis	0	. 2	0	2	0	0	1	1
Sagadahoc	1	2	2	5	1	2	. 0	3
Somerset	2	6	- 1 -	9	0	3	3	6
Waldo	1	3	0	4	0	4	0	4
Washington	2	0	4	6	0	1	0	1
York	13	<u>15</u>	ユ	<u>35</u>	4	Z	_1	12
TOTAL	98	119	100	317	34	83	42	159

	Media	ation H	earings	s Held	Comp	aints F	led In S	<u>3.C.</u>
<u>Court</u>	<u> 1987</u>	1988	1989	Total	1987	1988	1989	<u>Total</u>
Androscoggin	. 0	1	3	4	2	3	2	7
Aroostook	0	3	1	4	. 1	. 3	2	6
Cumberland	3	4	3	10	.3	16	4	23
Franklin	0	0	0	0	0	0	0	0
Hancock	0	0	1	. 1	0	2	0	2
Kennebec	0	8	1	9	0	8	1	. 9
Knox	0	2	0	2	1.	_1	1	3
Lincoln	-0	. 0	0	0	0	0	0	0
Oxford	1	2	0	3	1 -	4	1	6
Penobscot	0	-9	. 2	11	1	12	1	14
Piscataquis	0	0	0	0	0 "	1	0	. 1
Sagadahoc	0	0	0	0	. 1	0	0	1
Somerset	0	0	2	2	1	2	1	- 4
Waldo	0	1	0	1	- 0	1	0	1 .
Washington	0	0	0	0	0	0	1	1
York	Ω	Q	1	1	_2	_5	_1	_8_
TOTAL	4	30	14	48	13	58	15	86

Cases in Which Venue is Changed

Venue changes affect caseload in several ways: 1) the court receiving a case via venue change is handling cases not originating within its jurisdiction, thereby inflating that county's litigation rate; 2) the court disposing of a case via venue change disposes of it sooner than if the case had remained with that court for its ultimate disposition; 3) statewide, cases are being counted twice; once by the court in which the case was originally filed, and a second time when the case is filed in the court to which venue has been changed. Venue changes of significant volume are footnoted on Table SC-2 (civil filings) and Table SC-15 (criminal filings).

Counting Criminal Cases

Criminal caseload in the Superior Court may be counted by either docket number or defendant number. When counted by docket number, the actual number of cases assigned a docket number is reflected. Often, a single defendant may be listed on a multiple number of dockets. Occasionally, multiple-defendant cases are reported, due to differing District Attorney practices, resulting in docket numbers which contain more than one defendant. Hence, the number of individual defendants cannot be determined. In this report, the core analysis of fillings, dispositions and pending caseloads are counted by docket number, as are the types of cases, such as appeals, transfers, indictments, etc. However, classes of charges are counted by defendant, as are types of dispositions and trials. The latter two items are counted by defendant because of the likelihood for the multiple defendants included in a single docket number to be tried and/or disposed in different manners.

Statistical Analysis

During FY'90, the Superior Court experienced a 9.8% increase in caseload, with a total of 20,583 cases being filed.

Of the total number of cases filed, 6299 or 31% were civil cases, an increase of 4.2% over last fiscal year. The average civil case required 455 days to reach disposition, an increase of only two days from

FY'89. Of the 6089 civil dispositions during FY'90 close to one-half were dismissed upon agreement of the parties. The 219 civil jury trials accounted for 3.5% of all dispositions. Almost half of the civil caseload consisted of contract and personal injury cases.

The 13,690 criminal filings in FY'90 represent an increase in criminal caseload of 14.9% over FY'89 levels. Of the 13,031 criminal dispositions during this period over half resulted in convictions, and guilty pleas accounted for over half of those convictions. 550 criminal jury trials were held during this period.

SUPERIOR COURT - TOTAL CASELOAD SUMMARY

FILINGS

DISPOSITIONS

COUNTY	1981	<u>1982</u>	1983	1984	<u> 1985</u>	1986	1987	1988	FY'89	FY'90	1981	1982	1983	1984	1985	<u>1986</u>	<u> 1987</u>	1988	FY'89	FY'90
Androscoggin	1,189	1,410	1,355	1,364	1,465	1,416	1,420	1,372	1,405	1,603	1,187	1,276	1,354	1,443	1,462	1,476	1,369	1,320	1,377	1554
Aroostook	1,240	1,130	1,093	827	905	779	787	754	822	972	1,314	1,124	1,151	996	896	822	625	822	788	880
Cumberland	3,840	3,573	3,565	3,307	3,824	3,893	4,048	3,896	4,162	4,593	3,322	3,345	3,805	3,744	3,668	3,816	3,885	3,479	4,053	4583
Franklin	640	605	573	558	650	626	702	674	768	732	609	580	625	506	691	691	659	575	696	823
Hancock	487	528	495	495	489	464	585	651	597	667	482	419	588	454	509	543	459	593	540	604
Kennebec	1,479	1,706	1,609	1,480	1,659	1,462	1,215	1,332	1,357	1,549	1,691	1,602	1,731	1,603	1,602	1,582	1,119	1,251	1,304	1247
Knox	617	594	654	781	863	751	684	887	923	910	665	576	597	747	803	794	739	722	888	898
Lincoln	449	445	549	461	518	813	701	595	593	669	388	351	430	493	527	797	586	587	586	651
Oxford	586	723	574	496	745	670	593	617	568	626	543	597	553	540	704	762	623	556	551	563
Penobscot	1,631	1,607	1,597	1,473	1,676	.1,614	1,682	1,804	1,843	2,003	1,538	1,770	1,561	1,632	1,521	1,824	1,702	1,802	14	1850
Piscataquis	195	224	211	172	194	181	193	232	230	213	254	219	165	155	233	182	158	226	100	213
Sagadahoc	443	405	490	475	570	575	482	615	533	708	449	369	358	548	526	699	472	568	594	599
Somerset	1,401	1,151	1,145	1,111	1,168	1,157	1,194	1,225	1,353	1,385	1,338	1,082	1,231	1,053	1,080	1,067	1,286	1,124	1,233	1314
Waldo	387	367	404	398	389	465	364	394	445	430	399	361	374	443	326	482	410	339	404	458
Washington	474	372	515	476	460	. 429	530	566	565	611	477	338	504	460	502	370	543	577	583	608
York	2,251	2,058	1,874	1,648	2,163	2,471	2,463	2,548	2,579	2,912	1,956	1,850	1,974	1,951	1,744	2,071	2,541	2,345	2,474	2005
STATE TOTAL	17,309	16,898	16,703	15,522	17,738	17,766	17,643	18,162	18,743	20,583	16,612	15,859	17,001	16,768	16,794	17,978	17,276	16,886	18,105	19,837

^{*} All cases counted by docket number. Includes cases filed and refiled . Includes URESA cases.

SUPERIOR COURT CASELOAD STATISTICS

CIVIL CASELOAD

SUPERIOR COURT -- CIVIL FILINGS SUMMARY*

COURT LOCATION	<u>1981</u>	1982	1983	1984	1985	1986	1987	1988	F Y 1989	F Y 1990	1981- <u>FY'90</u>	FY'89- <u>FY'90</u>
Androscoggin	623	596	599	545	544	507	547	520	530	525	-15.7	-0.9
Aroostook	312	361	379	307	322	293	265	264	302	316	1.3	4.6
Cumberland	1606	1530	1418	1335	1361	1384	1379	1570	1668	1678	4.5	0.6
Franklin	169	135	129	107	87	9,7	110	83	92	123	-27.2	33.7
Hancock	211	213	201	194	191	201	169	196	188	219	3.8	16.5
Kennebec	631	626	608	590	625	573	475	496	545	636	0.8	16.7
Knox	194	164	158	148	152	152	167	192	199	171	-11.9	-14.1
Lincoln	135	152	170	125	119	181	129	146	150	166	23.0	10.7
Oxford	199	208	171	172	186	189	152	177	193	209	5.0	8.3
Penobscot	693	645	606	594	608	505	503	497	518	590	-14.9	13.9
Piscataquis	49	41	49	30	.37	25	31	55	64	49	0.0	-23.4
Sagadahoc	137	111	139	142	144	130	92	187	177	133	-2.9	-24.9
Somerset	316	291	248	243	233	219	219	211	234	248	-21.5	6.0
Waldo	117	96	85	108	99	99	74	116	154	120	2.6	-22.1
Washington	167	122	121	133	114	100	137	159	173	144	-13.8	-16.8
York	810	791	754	669	698	694	767	827	858	972	20.0	13.3
STATE TOTAL	6369	6082	5835	5442	5520	5349	5216	5696	6045	6299	-1.1	4.2

^{*}Includes cases filed and refiled. Does NOT include URESA cases.

1981-1988: Calendar Year (January 1 - December 31)

FY'89, FY'90: Fiscal Year (July 1 - June 30)

Significant Changes of Venue: In 1983 there were 51 civil cases in which venue was changed to Lincoln from Cumberland; In 1986 there were 14 civil cases in which venue was changed to Lincoln from Sagadahoc; There were also 24 civil cases in which venue was changed to Lincoln from Cumberland.

SUPERIOR COURT - CIVIL DISPOSITIONS SUMMARY*

COURT LOCATION	1981	1982	1983	1984	1985	1986	1987	1988	F Y 1989	FY 1990	1981- <u>FY'90</u>	FY'83- FY'90
Androscoggin	607	612	564	590	675	610	578	533	506	626	3.1	23.7
Aroostook	363	323	376	392	340	293	243	319	244	373	2.8	52.9
Cumberland	1445	1461	1634	1523	1536	1486	1314	1461	1555	1462	1.2	-6.0
Franklin	154	163	158	106	127	103	108	105	111	117	-24.0	5.4
Hancock	210	199	231	212	193	219	192	185	182	199	-5.2	9.3
Kennebec	737	704	677	651	686	711	. 483	487	517	566	-23.2	9.5
Knox	226	201	176	162	166	167	174	168	172	194	-14.2	12.8
Lincoln	103	145	167	130	123	183	128	140	116	161	56.3	38.8
Oxford	175	213	180	157	214	203	203	159	180	189	8.0	5.0
Penobscot	645	808	619	618	548	594	602	541	568	590	-8.5	3.9
Piscataquis	56	48	28	41	- 41 .	43	27	43	44	58	3.6	31.8
Sagadahoc	133	125	130	109	139	204	107	162	184	114	-14.3	-38.0
Somerset	292	295	288	232	257	298	228	198	214	236	-19.2	10.3
Waldo	141	135	112	83	95	127	108	94	111	140	-0.7	26.1
Washington	216	127	1,16	125	161	116	139	173	167	139	-35.6	-16.8
York	699	707	777	749	672	697	721	801	818	925	32.3	13.1
STATE TOTAL	6202	6266	6233	5880	5973	6054	5355	5569	5689	6089	-1.8	7.0

^{*}Includes the disposition of cases filed and refiled.

1981-1988: Calendar Year (January 1 - December 31) FY'89, FY'90: Fiscal Year (July 1 - June 30)

COURT LOCATION	1981	1982	1983	1984	1985	1986	1987	1988	FY 1989	FY 1990	1981- <u>FY'90</u>	FY'89- <u>FY'90</u>
Androscoggin	992	976	. 1011	966	835	732	701	688	727	626	-36.9	-13.9
Aroostook	507	545	548	463	445	445	467	412	458	401	-20.9	-12.4
Cumberland	2412	2481	2265	2077	1902	1800	1865	1974	1967	2183	-9.5	11.0
Franklin	225	197	168	169	129	123	125	103	95	101	-55.1	6.3
Hancock	352	366	336	318	316	298	275	286	287	307	-12.8	7.0
Kennebec	975	897	828	767	706	568	560	569	578	648	-33.5	12.1
Knox	258	221	203	189	175	160	153	177	186	163	-36.8	-12.4
Lincoln	185	192	195	190	186	184	185	191	208	213	15.1	2.4
Oxford	272	267	258	273	245	231	180	198	208	228	-16.2	9.6
Penobscot	1090	927	914	890	950	861	762	718	667	667	-38.8	0.0-
Piscataquis	57	50	71	60	- 56	38	42	54	70	61	7.0	-12.9
Sagadahoc	204	190	199	232	237	163	148	173	173	192	-5.9	11.0
Somerset	349	345	305	316	292	213	204	217	224	236	-32.4	5.4
Waldo	183	144	117	142	146	118	84	106	127	107	-41.5	-15.7
Washington	216	211	216	224	177	161	159	145	158	163	-24.5	3.2
York	1090	1174	1151	1071	1097	1094	1140	1166	1121	1168	7.2	4.2
STATE TOTAL	9367	9183	8785	8347	7894	7189	7050	7177	7254	7464	-20.3	2.9

^{*}Includes cases filed and refiled.

Cases pending as of December 31st.

1981-1988: Calendar Year (January 1 - December 31)

FY'89, FY'90: Fiscal Year (July 1 - June 30)

FY90

6089

			FILINGS										DISPOS	TIONS						
STATE TOTAL	1981	1982	1983	1984	1985	1986	1987	1988	FY89	FY90	1981	1982	1983	1984	1985	1986	1987	1988	FY89	
Damages	875	932	1050	899	789	858	467	466	497	533	924	876	969	911	1013	1029	791	708	610	
Personal Injury	1055	1101	1204	1192	1286	1209	1332	1310	1465	1345	926	1048	1067	1086	1320	1350	1206	1469	1452	
Contract	1463	1498	1218	1109	1174	1002	1086	1402	1500	1541	1373	1501	1384	1330	1195	1198	1081	1175	1291	
Divorce	539	451	406	361	344	372	390	454	439	375	525	486	427	393	339	388	333	412	392	
Rule 80B/80C Appeal	1	4	- 8	9	14	57	363	339	351	363	-	. • .	-	-	•	1	181	331	326	
Appeal/Lower Court	322	267	302	262	221	234	225	243	235	299		286	282	276	253	252	207	236	218	
Real Property Action	1	8	8	12	21	32	366	483	501	753	-				-	-	154	318	348	
Equitable Action	. 3	. 7	12	20	41	70	342	335	349	343	-	-	-	-	" З	1	135	301	325	
Other	2110	1814	1627	1578	1630	1515	645	664	708	747	2164	2069	2104	1884	1850	1835	1267	619	727	
TOTAL	6369	6082	5835	5442	5520	5349	5216	5696	6045	6299	6202	6266	6233	5880	5973	6054	5355	5569	5689	
PERCENTAGE OF CIVI	L FILING	GS BY T	YPE OF	CASE*						-										
	1981	1982	1983	1984	1985	1986	1987	1988	FY89	FY90										
Damages	13.7	15.3	18.0	16.5	14.3	16.0	9.0	8.2	8.2	8.5	-									
Personal Injury	16.6	18.1	20.6	21.9	23.3	22.6	25.5	23.0	24.2		NOTE:									
Contract	23.0	24.6	20.9	20.4	21.3	18.7	20.8	24.6	24.8		The dec	rease in	damaq	es and	other typ	oes of c	ases			
Divorce	8.5	7.4	7.0	6.6	6.2	7.0	7.5	8.0	7.3		is due		_							
Rule 80B/80C Appeal	-		-	-	-	_	7.0	6.0	5.8		system.				•					
Appeal/Lower Court	5.1	4.4	5.2	4.8	4.0	4.4	4.3	4.3	3.9		to extra	_	-	•	• • •		_			
Real Property Action	-	-	-		-		7.0	8.5	8.3		actions				• •					
Equitable Action	_	-	-		-	_	6.6	5.9	5.8	5.4	gory, ar	nd some	damage	s cases	are no	w more	appro-			
Other	33.1	29.8	27.9	29.0	29.5	28.3	12.4	11.7	11.7		priately appeari	being c	ounted	in the n	ew cate	gories.	Numbe	ŗs		
TOTAL	100.0	100.0	100.0	100.0	100.0	100.0	100.0	100.0	100.0	100.0	are the	result	of audits		orrection	s made	during	be		
		_									1:55. 4		,,,,	.50,00			J.10010			

Includes cases filed and refiled.

Types of cases are defined at the end of this section.

Percentages may not total 100.0 due to rounding.

1981-1988: Calendar Year (January 1 - December 31)

FY'89, FY'90: Fiscal Year (July 1 - June 30)

disregarded when analyzing data for trends.

SUPERIOR COURT - CIVIL	DISPOSITION	S BY TY	PE OF DISPOS	SITION*					TABI	E SC-6
CO. Littori COOM										
	1986 NO.	1986 %OF	1987 NO.	1987 %OF	1988 NO.	1988 %OF	FY '89 NO.	FY '89 %OF	FY '90 NO.	FY '90 %OF
TYPE OF DISPOSITION	DISP.		DISP.			TOTAL		TOTAL		TOTAL
STATE TOTAL										
Default Judgment	145	2.4	131	2.4	110	2.0	129	2.3	205	3.4
Rule 41 (A)	3145	51.9	2544	47.5	2702	48.5	2729	48.0	2661	43.7
Rule 41 (B)	195	3.2	186	3.5	167	3.0	141	2.5	319	5.2
Dismissal	471	7.8	538	10.0	541	9.7	569	10.0	557	9.1
Summary Judgment	220	3.6	190	3.5	172	3.1	165	2.9	290	4.8
Final Order	399	6.6	476	8.9	456	8.2	575	10.1	702	11.5
Divorce Decree	295	4.9	257	4.8	328	5.9	313	5.5	295	4.8
Appeal Sustained	42	0.7	74	1.4	60	1.1	67	1.2	70	1.1
Appeal Denied	130	2.1	196	3.7	161	2.9	164	2.9	216	3.5
Court Judgment	- 124	2.0	132	2.5	122	2.2	124	2.2	105	. 1.7
Jury Verdict	184	3.0	201	3.8	221	4.0	202	3.6	187	3.1
Directed Verdict	6	0.1	14	0.3	10	0.2	- 6	0,1	11	0.2
Multiple Judgments	27	0.4	18	0.3	21	0.4	11	0.2	5	0.1
Change of Venue	1	0.0	33	0.6	102	1.8	77	1.4	31	0.5
Other	670	11.1	365	6.8	396	7.1	417	7.3	435	7.1

TOTAL 6054 100.0

5569 100.0

5689 100.0

6089 100.0

5355 100.0

^{*-}Does not include URESA cases.

⁻includes the disposition of cases filed and refiled.

⁻Percentages may not total 100.0 due to rounding.

⁻Types of dispositions are defined at the end of this section.

^{-1986-1988:} Calendar Year (January 1 - December 31)

⁻FY '89, FY'90: Fiscal Year (July 1 - June 30)

SUPERIOR COURT -- CIVIL JURY TRIALS

TABLE SC-7

		1981	1981	1982	1982	1983	1983	1984	1984	1985	1985	1986	1986	1987	1987	1988	1988	FY'89	FY'89	FY'90	FY'90	
		No. of Trials		No. of Trials		No. of Trials	No. of Days	No. of Trials		No. of Trials	No. of Days	No. of Trials										
Androscoggin		16	33.0	26	65,5	. 17	32.0	13	40.0	29	76.0	19	58.0	30	67.0	32	66.5	23	64.0	17	28.5	
Aroostook		6	17.5	18	44.0	25	53.0	21	35.5	16	27.5	- 9.	29.0	15	37.0	15	24.0	8	13.5	20	26.0	
Cumberland		34	79.0	32	120.5	50	154.0	41	124.5	42	103.5	55	134.5	57	168.5	52	130.5	45	118.5	48	109,5	
Franklin		7	15.5	- 8	10.5	4	14.0	4	9.0	8	18.5	- 5	13.0	10	13.5	5	9.0	3	8.5	8	16.5	
Hancock		6	13.5	- 6	13.5	7	12.0	11	19.0	9	18.5	12	25.0	8	18.0	8	31.0	6	20.0	12	26.0	
Kennebec		18	67.5	22	52.0	13	49.0	21	54.0	20	49.0	33	85.5	15	44.0	25	55.5	26	50.0	22	44.5	
Knox		8	34.0	. 7	21.5	. 8	27.0	13	30.0	6	13.0	- 7	17.0	9	29.0	8	21.5	. 8	28.0	11	31.5	
Lincoln		4	12.5	- 4	-11,0	8	34.0	6	22.0	5	21.5	17	40.5	12	63.0	9	29.0	5	14.5	2	5.5	
Oxford		i	1.5	- 5	9.0	. 8	15.5	6	9.5	8	21.5	8	18.0	13	25.5	9	24.5	9	23.0	- 2·	13.5	
Penobscot		20	34.5	20	39.5	19	33.0	13	25.5	22	45.5	15	52.0	. 16	39.5	21	53.0	35	93 5	22	54.0	
Piscataquis		0	0.0	2	5.0	0	0.0	0	0.0	3	9.0	2	6.0	1	2.5	1	2.5	1	2.5	- 4	10.0	
Sagadahoc		6	15.0	5	21.5	. 7	21.5	5	8.5	8	19.0	0	0.0	. 0	0.0	10	28.0	6	16.0	3	14.0	
Somerset		8	12.5	11	25.0	.14	34.5	6	13.0	9	23.5	2	3.0	. 9	13.5	10	22.5	14	32.5	12	32.5	
Waldo		5	9.5	4	8.0	. 8	18.0	4	8.0	2	7.0	13	22.0	6	12.0	5	19.0	J	14.0	. 6	15.5	
Washington		8	14.5	4	0.8	2	2.0	3	2.5	6	11.5	5	13.0	9	12.5	11	21.5	9	19.0	5	7.5	
York		26	64.5	27	60.0	15	34.5	27	64.0	27	57.0	18	59.5	31	57.0	35	64.5	30	57.5	25	67,5	
	STATE TOTAL	173	424.5	201	514.5	205	534.0	194	465.0	220	521.5	220	576.0	241	602.5	256	602.5	231	575.0	219	502.5	
									-													

Includes cases filed and refiled.

Prior to 1984, there were some discrepancies in calculating the number of jury trial days which may have affected the accuracy of these figures. The problem occurred when cases scheduled for trial underwent multiple voir dire (the justice conducted voir dire for several cases on one day, instead of limiting it to the one case facing imminent trial). Since the clerks were instructed to calculate the nearest .5 day, each of four cases voir dired on one day, for example, would have .5 days added to their total trial time, resulting in a total of 2 trial days being reported for only 1 day of trial activity.

Due to construction, Sagadahoc held no jury trials from June 1986 through September 1987; most cases were transferred to Lincoln for trial. Androscoggin held no jury trials from May through August 1987.

1981-1988: Calendar Year (January 1 - December 31)

FY'89, FY'90: Fiscal Year (July 1 - June 30)

	1981	1981	1982	1982	1983	1983	1984	1984	1985	1985	1986	1986	1987	1987	1988	1988	FY'89	FY'89	FY'90	FY'90	
	No. of Trials	No. of Days			No. of Trials		No. of Trials	No. of Days			No. of Trials		No. of Trials		No. of Trials		No. of Trials	2	No. of Trials		
Androscoggin	22	15.0	10	6.5	8	6.0	12	20.5	1,8	19.0	. 7	4.5	16	15.5	17	19.0	18	15.5	10	12.0	
Aroostook	. 8	7.0	10	6.5	15	10.5	20	13.0	19	12.5	19	13.0	18	12.0	18	13.0	16	12.0	12	9.0	
Cumberland	31	39.5	24	25.5	38	50.0	21	25.0	45	54.0	38	46.0	39	48.5	1.6	24.5	14	14.0	21	39.0	
Franklin	8	9.5	3	2.0	4	2.5	5	3.0	. ·	9,5	. 6	8.5	10	15.0	6	8.0	4	2.5	- 4	3.5	
Hancock	7	6.0	. 3	3.0	12	10.0	1,6	19.0	5	11.0	13	15.5	. 7	9.0	6	14.0	5	5.0	3	4.5	
Kennebec	29	31,0	- 16	26.0	28	26.5	5	6.0	17	30.5	29	22.5	. 19	27.5	12	10.0	11	11.0	14	17.0	
Knox	25	16.5	18	12.0	12	16.0	6	5.5	10	17,5	14	18.5	. 10	9.5	6	10.0	9	12.0	2	1.0	
Lincoln	8	8.0	10	5.5	6	4.0	4	3.0	6	6.0	5	8.5	- 7	8.0	10	17.5	4	8.5	1	1.0	
Oxford	4	3.0	9	5.5	5	6,0	2	1.0	6	5.0	3	2.0	7	7.0	7	5.0	6	6.0	5	4.5	
Penobscot	43	42.0	29	24.5	31	24.5	24	19.5	13	11.5	23	17.0	24	27.5	24	24.0	18	14.5	16	17.0	
Piscataquis	0	0.0	3	1.5	2	1.0	1	1.0	0	0.0	1	.5	3	2.0	1.	2.5	0	0.0	1	1.0	
Sagadahoc	6	5.5	9	8.5	8	7.5	7	4.0	3	2.0	10	13.5	15	15.5	8	5.5	7	5.0	4	3.0	
Somerset	13	7.0	5	5.5	9	9.5	10	10.5	5	5.5	7	6.5	5	4.5	10	6.5	10	8.0	9	5.5	
Waldo	7	5.5	7	4.0	4	3.0	8	8.5	4	7.5	4	3.0	8	5.0	5	5.5	4	4.5	4	3.5	
Washington	15	11.5	11	6.0	 7	7.5	6	3.0	. 4	4.0	4	4.0	11	9.0	13	8.0	13	9.0	7	5.5	
York	33	27.0	26	26.0	12	8.5	32	30.5	11	10.0	28	31.0	16	15.5	30	40.0	28	28.0	29	25.0	
STATE TOTAL	259	234.0	193	168.5	201	193.0	179	173.0	173	205.5	211	214.5	215	231.0	189	213.0	167	155.5	142	152.0	

^{*}Includes cases filed and refiled.

In the years prior to 1984, the statistical definition of non-jury trials may have been interpreted differently throughout the state. It is not known whether this discrepancy has significantly skewed the number of trials reported.

1981-1988: Calendar Year (January 1 - December 31)

FY'89, FY'90: Fiscal Year (July 1 - June 30)

NUMBER OF CASES FROM FILING OR REFILING TO 6/30/90

	0-90	91-180	181-270	271 Days	1 Yr	2 Yrs	3 Yrs	5 Yrs	Total No.	Average
COUNTY	Days	Days	Days	to 1 Yr.	2 Yrs.	3 Yrs.	5 Yrs.	& Up	of Cases N	lo. of Days
Androscoggin	138	102	66	60	156	64	30	10	626	415
Aroostook	73	54	55	42	114	39	16	8	401	424
Cumberland	400	337	253	251	575	190	136	41	2183	435
Franklin	24	14	14	15	23	6	5	0	101	341
Hancock	49	3,9	31	32	84	33	27	12	307	550
Kennebec	159	101	84	72	136	53	25	18	648	401
Knox	42	23	13	19	39	18	7	2	163	397
Lincoln	44	27	25	23	54	1.7	15	8	213	491
Oxford	43	37	25	25	56	27	9	6	228	438
Penobscot	156	82	82	70	157	48	41	31	667	494
Piscataquis	5	10	6	7	16	11	5	1	61	526
Sagadahoc	28	28	26	17	54	19	14	6	192	496
Somerset	57	20	30	32	51	23	10	13	236	486
Waldo	17	23	8	15	27	5	10	2	107	430
Washington	25	29	20	16	44	16	. 8	5	163	460
York	237	191	121	147	283	108	60	21	1168	415
STATE TOTAL	1497	1117	859	843	1869	677	418	184	7464	441

^{*}Fiscal Year (July 1 - June 30)

SUPERIOR COURT -- AVERAGE TIME TO CIVIL JURY TRIAL AVERAGE NUMBER OF DAYS FROM FILING OR REFILING TO JURY TRIAL

	1981	1981	1982	1982	1983	1983	1984	1984	1985	1985	1986	1986	<u> 1987</u>	1987	1988	1988
	No. of Jury Trials	Avg. Days/ Trial	No. of Jury Trials	Avg. Days/ Trial	No. of. Jury Trials	Avg. Days/ Trial	No. of Jury Trials	Avg. Days/ Trial								
Androscoggin	16	1089	26	1156	17	1034	13	1138	29	1222	19	1067	30	793	32	639
Aroostook	6	1138	18	714	25	909	21	639	16	820	9	1446	15	1304	15	1039
Cumberland	34	927	32	1249	50	1179	41	1222	42	1056	55	909	57	893	52	861
Franklin	7	989	8	737	4	1187	4	1024	8	922	. 5	991	10	1087	5	384
Hancock	6	809	6	1495	7	977	11	885	9	1055	12	760	8	1004	8	1293
Kennebec	18	1025	22	973	13	873	21	1045	20	1131	33	758	15	800	25	702
Knox	8	1343	7	1215	8	1196	13	773	6	620	7	689	9	936	8	764
Lincoln	4	585	4	767	8	508	6	694	5	1095	17	254	12	371	9	765
Oxford	1	459	5	958	8	591	, 6	679	8	899	8	1003	13	608	9	842
Penobscot	20	726	20	783	19	773	- 13	855	22	1037	15	1171	16	1518	21	1267
Piscataquis	. 0	-	2	871	0		. 0.	-	3	1134	2	1027	1	942	. 1	1165
Sagadahoc	. 6	416	5	671	7	943	. 5	665	8	672	0	-	0	-	10	320
Somerset	.8	813	11	571	14	821	6	478	. 9	577	2	752	. 9	749	10	892
Waldo	5	927	4	890	8	1180	4	822	2	1437	13	702	6	1148	- 5 -	897
Washington	8	816	4	457	2	613	3	540	6	1304	5	1099	9	835	11	928
York	26	815	27	820	15	730	27	826	27	819	18	1076	31	1016	35	642
STATE TOTAL	173	898	201	946	205	951	194	912	220	993	. 220	885	241	929	256	813

⁻Includes the disposition of cases filed and refiled.

NOTE: FY'89 & FY'90 data unavailable.

									TOTAL	AVERAGE
COUNTY	0-90 DAYS	91-180 DAYS	181-270 DAYS	271 DAYS TO 1 YR.	1 YR 2 YRS.	2 YRS 3 YRS.	3 YRS 5 YRS.	5 YRS. & UP	NO. CASES	NO. DAYS
Androscoggie	90	61	67	61	193	69	60	25	626	551
Aroostook	55	38	31	23	113	71	34	8	373	560
Cumperland	227	232	176	165	424	156	67 /	15	1462	421
Franklin	35	20	10	13	27	9	3	0	.117	303
Hancock	45	18	20	17	47	23	22	7	199	531
Kennebec	138	79	79	69	132	35	21	13	566	374
Knox	51	26	17	32	32	29	6	1	194	364
Lincoln	25	23	13	19	51	19	9	2	161	456
Oxiord	· 52·	29	20	22	41	13	10	2	189	357
Penobscot	109	79	67	59	130	64	51	31	590	532
Piscataquis	15	8	6	6	15	6	0	2	58	379
Sagadahoc	14	20	14	18	31	11	3	3	114	440
Somerset	86	37	25	22	44	13	9	0	236	273
Waldo	47	17	19	12	28	13	3	1	140	320
Washington	43	17	14	- 8.	37	10	4	6	139	404
York	139	131	112	105	213	102	91	32	925	525
STATE TOTAL	1171	835	690	651	1558	643	393	148	6,089	455

^{*}Fiscal Year (July 1, 1989 - June 30, 1990)
Includes the disposition of cases filed and refiled.

See "Narrative Summary of Caseload Statistics" for explanation of this table.

CIVIL DEFINITIONS

REFILING:

These are matters which have been previously disposed and which have been brought before the Superior Court for further action. For statistical purposes, such matters are limited to the following circumstances:

- 1. When a case remanded to the District Court returns to the Superior Court for further action.
- 2. When a case appealed to the Law Court returns to the Superior Court for further action.
- 3. When a mistrial occurs and a second trial is required; when a motion for a new trial is granted; or when a case, for any other reason, requires a trial after its original disposition.
- 4. When a motion for relief from judgment is granted, or a case is reinstated on the docket after judgment has been entered (Rule 60(b)).

TYPE OF CASE:

- I. <u>Damages</u>: An action in which claim for relief is based on physical damage to property or reputation. Includes automobile accidents not involving person injury. If a complaint involves damages as well as personal injury issues, it is recorded as a "personal injury" case.
- 2. <u>Personal Injury</u>: An action in which claim for relief is based on physical or mental injury. Examples include medical malpractice, products liability, automobile accidents involving personal injury, and other cases involving personal injury.
- 3. <u>Contract</u>: An action in which claim for relief arises out of alleged violation of an agreement. Includes cases referred to as agreements, promissory notes, liens, account annexed, etc.

- 4. <u>URESA</u>: An action resulting from non-payment of support by an individual ordered to pay support by a court.
- 5. <u>Divorce</u>: An action brought in order to dissolve a marriage.
- 6. <u>Rule 80B/80C Appeal</u>: A complaint brought under Rule 80B (review of governmental actions) or Rule 80C (review of final agency actions) of the Maine Rules of Court.
- 7. <u>Appeal from Lower Court</u>: Any case appealed from the District Court (small claims, traffic infractions, etc.) or Administrative Court.
- 8. <u>Real Property Action</u>: Includes such cases as foreclosure, quiet title, boundary disputes and partitions.
- 9. <u>Equitable Action/Injunctive Relief</u>: Includes such cases as temporary restraining orders and preliminary injunctions (Rule 65) and declaratory judgments (Rule 57).
- 10. Other: All actions that do not fall in one of the above categories. Examples include, but are not limited to: protection from abuse, foreign deposition, foreign judgment, forfeiture of motor vehicles, minor's settlement.

TYPE OF DISPOSITION:

- 1. <u>Default Judgment</u>: The justice or clerk of court enters a judgment resulting from the failure of the defendant to take a necessary step under the civil rules.
- 2. <u>Rule 41(a)</u>: A voluntary dismissal of the plaintiff or stipulation of all the parties.
- 3. <u>Rule 41(b)</u>: A dismissal on court order for failure to take significant action in a case for two years.
- 4. <u>Dismissal</u>: A judicial determination of dismissal after a motion and hearing.

- 5. <u>Summary Judgment</u>: A judgment rendered on the basis of the pleadings.
- 6. <u>Final Order</u>: An order entered to dispose of such cases as injunctions, temporary restraining orders, minor's settlement, Proforma Decrees, or for a case handled by a referee.
- 7. <u>Divorce Decree</u>: A court decree issued to dissolve a marriage.
- 8. <u>Appeal Sustained</u>: A judicial decision reversing the judgment entered in the District Court.
- 9. <u>Appeal Denied</u>: A judicial decision upholding the judgment entered in the District Court.
- 10. URESA Order: An order to dispose of a URESA case.
- 11. <u>Court Judgment</u>: A judgment entered by a justice in a court (non-jury) trial.
- 12. Jury Verdict: A disposition rendered by a jury.
- 13. <u>Directed Verdict</u>: A direction by the justice to the jury to make a specific finding.
- 14. Multiple Judgments: Cases consolidated for jury or non-jury trial.
- 15. <u>Change of Venue</u>: Venue changed from one Superior Court to another.
- 16. Other: A disposition which is not included in any of the above categories (e.g., removals to District Court or to the U.S. District Court, withdrawals, etc.)

SUPERIOR COURT CASELOAD STATISTICS

URESA CASELOAD

COURT LOCATION	1981	1982	1983	1984	1985	1986	1987	1988	FY'89	EY'90	1981- <u>FY'90</u>	FY'89- <u>FY'90</u>
Androscoggin	122	124	89	118	134	127	53	99	67	37	-69.7	-44.8
Aroostook	144	120	129	113	157	120	86	92	72	48	-66.7	-33.3
Cumberland	283	259	273	222	237	208	148	174	127	95	-66.4	-25.2
Franklin	41	47	30	29	37	45	18	27	22	18	-56.1	-18.2
Hancock	64	71	63	59	62	42	28	42	27	25	-60.9	-7.4
Kennebec	151	114	160	113	147	104	48	84	75	63	-58.3	-16.0
Knox	58	48	58	46	63	22	18	31	25	21	-63.8	-16.0
Lincoln	30	21	26	25	44	19	. 15	21	18	14	-53.3	-22,2
Oxford	76	76	62	57	92	55	41	50	36	19	-75.0°	-47.2
Penobscot	243	204	203	167	213	159	92	135	104	63	-74.1	-39.4
Piscatequis	33	31	29	32	30	12	14	22	20	6	-81.8	-70.0
Sagadahoc	55	40	56	36	39	38	23	38	24	12	-78.2	-50.0
Somerset	68	93	82	64	106	57	37	72	51	28	-58.8	-45.1
Waldo	51	36	51	45	43	45	25	40	29	24	-52.9	-17.2
Washington	75	59	74	62	73	60	41	47	31	23	-69.3	-25.8
York	255	195	180	162	215	190	114	168	114	98	-61.6	-14.0
STATE TOTAL	1749	1538	1565	1350	1692	1303	801	1142	842	594	-66.0	-29.5
_												

^{*}URESA: Uniform Reciprocal Enforcement of Support Act.

In mid-1985, the Superior Court transferred the handling of all routine URESA cases to the Department of Human Services. The decrease in caseload by 1987 is largely due to this transfer.

A Department of Human Services representative explained that the large filings increase in 1988 was due to: an increase in their caseload; the hiring of additional staff to enforce collections; and the fact that administrative remedies have been exhausted in many old cases and the Department of Human Services is now turning to the Superior Court for court orders.

1980-1988: Calendar Year (January 1 - December 31)

FY'89, FY'90: Fiscal Year (July 1 - June 30)

COURT LOCATION	1981	1982	1983	1984	1985	1986	1987	1988	FY'89	FY:90	1981- FY'90	FY'89- FY'90
Androscoggin	98	1,02	96	174	58	98	5.5	73	131	80	-18.4	-38.9
Aroostook	137	127	120	114	149	148	72	101	75	51	-62.8	-32.0
Cumberland	223	295	196	409	213	70	115	101	115	315	41.3	173.9
Franklin	32	42	23	25	51	24	14	15	57	13	-59.4	-77.2
Hancock	72	38	85	64	37	37	24	21	28	2	-97.2	-92.9
Kennebec	259	90	108	113	119	93	57	58	43	44_	-83.0	2.3
Knox	53	44	37	72	44	48	30	29	17,	31	-41.5	82.4
Lincoln	19	19	26	23	27	26	35	6	21	10	-47.4	-52.4
Oxford	67	63	47	57	85	39	35	35	19	117	74.6	515.8
Penobscot	155	194	183	174	255	288	. 75	83	112	60	-61.3	-46.4
Piscataquis	57	24	24	20	17	- · · 7	- 5	. 6	5	7	-87.7	40.0
Sagadahoc	49	41.	35	73	38	59	12	18	22	17	-65.3	-22.7
Somerset	74	78	81	77	60	36	29	15	7	17	-77.0	142.9
Waldo	53	40	47	51	37	21	34	49	37	41	-22.6	10.8
Washington	64	64	79	70	58	42	56	20	40	37	-42.2	-7.5
York	205	178	149	243	112	99	82	162	149	204	-0.5	36.9
STATE TOTAL	1617	1439	1336	1759	1360	1135	730	792	878	1046	-35.3	19.1

^{*}URESA: Uniform Reciprocal Enforcement of Support Act.

In mid-1985, the Superior Court transferred the handling of all routine URESA cases to the Department of Human Services. The decrease in caseload by 1987 is largely due to this transfer.

^{1980-1988:} Calendar Year (January 1 - December 31)

FY'89, FY'90: Fiscal Year (July 1 - June 30)

COURT LOCATION	1981	1982	1983	1984	1985	1986	<u> 1987</u>	1988	FY 1989	FY 1990	% CHG. <u>'81-'90</u>	% CHG. <u>'89-'90</u>
Androscoggin	129	151	144	88	164	193	191	217	133	90	-30.2	-32.3
Aroostook	30	23	32	31	39	. 11.	25	16	16	13	-56.7	-18.8
Cumberland	418	382	459	272	296	434	467	540	516	296	-29.2	-42.6
Franklin	36	- 41	48	52	38	59	63	75	35	40	11.1	14.3
Hancock	59	92	70	65	90	95	99	120	115	138	133.9	20.0
Kennebec	167	191	243	243	271	282	273	299	315	334	100.0	6.0
Knox	60	64	85	59	78	52	40	42	49	39	-35.0	-20.4
Lincoln	34	36	36	38	55	48	28	43	35	39	14.7	11.4
Oxford	73	86	101	101	108	124	130	145	156	58	-20.5	-62.8
Penobscot	353	363	383	376	334	205	222	274	246	249	-29.5	1.2
Piscataquis	19	26	31	43	56	61	70	86	92	91	378.9	-1.1
Sagadahoc	72	71	92	55	56	35	46	66	65	60	-16.7	-7.7
Somerset	42	57	58	4.5	91	112	7120	177	190	201	378.6	5.8
Waldo	41	37	41	35	41	65	56	47	54	37	-9.8	-31.5
Washington	71	66	61	53	68	86	71	98	83	69	-2.8	-16.9
York	225	242	273	192	295	386	418	424	355	249	10.7	-29.9
STATE TOTAL	1829	1928	2157	1748	2080	2248	2319	2669	2455	2003	9.5	-18.4

^{*}URESA: Uniform Reciprocal Enforcement of Support Act.

Cases pending as of December 31st.

1980-1988: Calendar Year (January 1 - December 31) FY'89, FY90: Fiscal Year (July 1 - June 30)

SUPERIOR COURT CASELOAD STATISTICS

CRIMINAL CASELOAD

COURT LOCATION	1981	1982	1983	1984	1985	1986	1987	1988	FY 1989	FY 1990	% CHG. '81-'90	% CHG. '89-90
Androscoggin	444	690	667	701	787	782	822	753	805	1,041	134.5	29.3
Aroostock	784	649	585	407	426	367	434	398	461	608	-22.4	31.9
Cumberland	1,951	1,783	1,874	1,751	2,225	2,302	2,538	2,152	2,376	2,820	44.5	18.7
Franklin	430	423	414	422	526	484	569	564	653	591	37.4	-9.5
Hancock	212	244	230	242	236	221	390	413	390	423	99.5	8.5
Kennebec	697	966	840	777	887	788	696	752	740	850	22.0	14.9
Knox	365	382	438	587	649	577	502	664	704	718	96.7	2.0
Lincoln	284	272	354	311	355	614	562	428	425	489	72.2	15.1
Oxford	311	439	341	267	467	424	404	390	340	398	28.0	17.1
Penobscot	695	758	788	712	855	950	1,104	1,172	1,226	1,350	94.2	10.1
Piscataquis	113	152	133	110	127	144	150	- 155	146	158	39.8	8.2
Sagadahoc	251	254	295	297	387	407	369	390	337	563	124.3	67.1
Somerset	1,017	767	815	804	829	882	937	942	1,058	1,109	9.0	4.8
Waldo	219	235	268	245	247	321	265	238	269	286	30.6	6.3
Washington	232	191	320	281	273	269	354	360	363	444	91.4	22.3
York	1,186	1,072	940	816	1,249	1,589	1,590	1,553	1,625	1,842	55.3	13.4
STATE TOTAL	9,191	9,277	9,302	8,730	10,525	11,121	11,686	11,324	11,918	13,690	49.0	14.9

⁻Includes cases filed and refiled.

⁻Cases counted by docket number.

^{-1981-1988:} Calendar Year (January 1 - December 31)

⁻FY '89, FY90: Fiscal Year (July 1 - June 30)

⁻ Significant Changes of Venue: In 1986, there were 222 criminal cases in which venue was changed to Lincoln from Sagadahoc. In 1987, there were 171 criminal cases in which venue was changed to Lincoln from Sagadahoc.

COURT LOCATION	1981	1982	1983	1984	1985	1986	<u>1987</u>	1988	F Y 1989	FY 1990	% CHG. <u>'81-'90</u>	% CHG. '89-'90
Androscoggin	482	562	694	679	729	770	752	714	759	848	75.9	11.7
Aroostook	814	674	655	490	407	382	318	402	478	456	-44.0	-4.6
Cumberland	1,654	1,589	1,975	1,811	1,918	2,257	2,508	1,917	2,431	2,806	69.6	15.4
Franklin	423	375	444	375	514	564	546	455	537	693	63.8	29.1
Hancock	200	182	272	180	279	287	248	387	348	403	101.5	15.8
Kennebec	696	808	946	839	799	779	590	706	748	637	-8.5	-14.8
Knox	386	331	384	513	594	579	540	525	706	673	74.4	-4.7
Lincoln	266	187	237	340	377	588	538	441	453	480	80.5	6.0
Oxford	301	321	326	326	405	520	398	362	354	257	-14.6	-27.4
Penobscot	738	768	759	840	7.18	942	1,064	1,178	1,184	1,200	62.6	1.4
Piscataquis	141	147	113	94	175	132	130	177	153	135	-4.3	-11.8
Sagadahoc	267	203	193	366	349	436	357	388	392	468	75.3	19.4
Somerset	972	709	862	744	763	733	1,028	911	1,009	1,061	9.2	5.2
Waldo	205	186	215	309	194	334	275	196	264	277	35.1	4.9
Washington	197	147	309	265	283	212	355	384	382	432	119.3	13.1
York	1,052	966	1,051	960	960	1,278	1,770	1,382	1,560	1,876	78.3	20.3
STATE TOTAL	8,794	8,155	9,435	9,131	9,464	10,793	11,417	10,525	11,758	12,702	44.4	8.0

⁻Includes the disposition of cases filed and refiled.
-Cases counted by docket number.

^{-1981-1988:} Calendar Year (January 1 - December 31) -FY '89, FY'90: Fiscal Year (July 1 - June 30)

COURT LOCATION	1981	1982	1983	1984	1985	1986	1987	1988	FY '89	FY '90	%CHG. '81-'90	%CHG. <u>'89-'90</u>
Androscoggin	372	500	473	495	553	565	635	674	673	866	132.8	28.7
Aroostook	411	386	316	233	252	237	353	349	324	476	15.8	46.9
Cumberland	1,009	1,203	1,102	1,042	1,349	1,390	1,420	1,655	1,481	1,495	48.2	0.9
Franklin	172	220	190	237	249	169	192	301	265	163	-5.2	-38.5
Hancock	147	209	167	229	186	120	262	288	279	299	103.4	7.2
Kennebec	419	577	471	409	497	505	611	657	548	761	81.6	38.9
Knox	170	221	275	349	404	402	364	503	439	484	184.7	10.3
Lincoln	100	185	302	273	251	277	301	288	273	282	182.0	3.3
Oxford	202	320	335	276	338	243	249	277	234	375	85.6	60.3
Penobscot	384	374	403	275	412	420	460	454	429	579	50.8	35.0
Piscataquis	94	99	119	135	87	99	119	97	69	92	-2.1	33,3
Sagadahoc	106	157	259	190	228	199	211	213	173	268	152.8	54.9
Somerset	337	395	348	408	474	623	532	563	599	647	92.0	8.0
Waldo	127	176	229	165	218	205	195	237	217	226	78.0	4.1
Washington	153	197	208	224	214	269	268	244	258	270	76.5	4.7
York	638	744	633	489	778	1,088	908	1,079	1,064	1,030	61.4	-3.2
STATE TOTAL	4,841	5,963	5,830	5,429	6,490	6,811	7,080	7,879	7,325	8,313	71.7	13.5

⁻Includes cases filed and refiled.

⁻Cases counted by docket number.

⁻Cases pending as of December 31st., or June 30th.

^{-1981-1988:} Calendar Year (January 1- December 31)

⁻FY'89, FY'90: Fiscal Year (July 1 -June 30)

					FILINGS									DIS	POSITIO	NS				
STATE TOTAL	1981	1982	1983	1984	1985	1986	1987	1988	FY '89	FY'90	1981	1982	1983	1984	1985	1986	1987	1988	FY '89	FY'90
Bail Review	210	222	159	200	273	299	339	464	500	656	216	223	156	201	266	295	343	444	479	631
Transfer .	4,054	4,653	4,671	4,274	5,297	5,619	5,852	5,531	5,598	6,355	3,888	3,802	4,760	4,593	4,763	5,419	5,784	5,258	5,734	5948
Appeal (a)	732	259	161	127	158	166	163	. 144	130	197	734	441	219	193	142	170	174	165	144	189
Boundover	544	464	402	253	357	325	214	178	220	272	471	476	475	326	339	. 321	247	242	231	236
Indictment	2,352	2,680	2,724	2,696	3,035	2,968	3,211	3,239	3,523	3,905	2,260	2,249	2,722	2,721	2,736	2,937	2,974	2,757	3,318	3618
Information	860	641	704	668	682	794	806	787	877	1,010	861	619	710	654	676	785	806	763	867	985
Juvenile Appeal	29	23	8	18	10	9	11	7	12	7	46	34	10	14	16	8	15	. 8	15	2
Other	177	140	128	141	218	364	336	167	172	222	124	152	137	144	140	377	372	165	185	190
Refiling-Prob.Rev.	194	175	278	326	454	543	721	750	833	1,011	139	134	201	265	355	445	676	674	732	855
Refiling-New Tria	ıl 39	20	37	27	41	34	33	57	53	55	55	25	45	20	3 1	43	26	49	53	48
TOTAL	9,191	9,277	9,302	8,730	10,525	11,121	11,686	11,324	11,918	13,690	8,794	8,155	9,435	9,131	9,464	10,800	11,417	10,525	11,758	12,702

^{*-}Includes cases filed and refiled, counted by docket number.

⁻⁽a) In FY'90, 38 dockets (in Piscataquis County) were simultaneously filed against one defendant.

⁻Cases counted by docket number.

^{-1981 -1988;} Calendar Year January 1- December 31)

⁻FY'89FY'90: Fiscal Year (July 1- June 30)

⁻Types of cases are described at the end of this section.

⁻Boundovers from the District Court create a difficult situation with regard to the counting of cases for statistical purposes. When a boundover is filed in the Superior Court, it remains a "boundover" type of case even if an indictment results. When a boundover results in an information being filed, the boundover is dismissed and a new docket number is assigned for the information.

⁻The decline in the number of appeals was due to the implementation of the "Single Trial Law". Effective January 1, 1982, this law provided that in Class D and E proceedings, the defendant may waive his right to jury trial and elect to be tried in the District Court, but that an appeal to the Superior Court following trial and conviction in the District Court may be only on questions of law. If the defendant demands a trial by jury, the case is then transferred to the Superior Court for trial. This new law resulted in an increased number of transfers and a reduced rate of appeal to the Superior Court.

FILINGS

DISPOSITIONS

	1981	1982	1983	1984	1985	1986	1987	1988	FY '89	FY '90	1981	1982	1983	1984	1985	1986	1987	1988	FY '89	FY '90
STATE TOT	TAL																			
A	427	419	395	520	572	533	511	467	501	538	329	405	421	459	523	542	546	383	477	447
В	1,056	1,126	944	902	996	925	911	959	1,191	1,193	1,032	976	1,077	923	853	957	873	791	1,062	1,106
C	1,800	1,882	1,905	1,765	2,138	2,128	2,211	2,231	2,517	3,014	1,736	1,624	1,907	1,800	1,955	2,094	2,074	1,977	2,327	2,750
D	1,271	2,009	1,828	1,838	2,390	2,573	2,725	2,467	2,677	2,984	1,268	1,524	1,912	1,915	2,)90	2,515	2,705	2,350	2,681	2,866
E	728	891	875	980	959	1,206	1,301	1,098	1,173	1,315	725	765	868	991	929	1,157	1,273	1,047	1,165	1,304
TITLE 29	3,473	2,512	2,777	2,206	2,708	2,983	2,928	2,836	2,625	3,100	3,319	2,411	2,751	2,512	2,468	2,822	2,928	2,741	2,803	2,854
OTHER	800	763	809	780	1,065	1,089	1,352	1,508	1,574	1,959	764	699	771	784	888	1,032	1,286	1,417	1,502	1,706
TOTAL	9.555	9.602	9.533	8.991	10.828	11.437	11.939	11.566	12.258	14.103	9.173	8.404	9.707	9.384	9.706	11.119	11.685	10.706	12.017	13.033

NOTES:

⁻Includes cases filed and refiled.

⁻Cases counted by defendant.

^{-1981-1988:} Calendar Year (January 1 - December 31) -FY '89, FY'90: Fiscal Year (July 1 - June 30)

SUPERIOR COURT - CRIMINAL PENDING CASELOAD AND OUTSTANDING WARRANTS OF ARREST

NO. OF PENDING CASES							NO. O	FOUTST	ANDING	WARRA	INTS			G CASES IOT BE R		
COUR	I .	1985	1986	1987	1988	FY'90	1985	1986	1987	1988	FY'90	1985	<u>1986</u>	1987	1988	FY'90
Androscoggi	n -	620	628	705	737	866	211	296	243	158	281	34.0	47.1	34.5	21.4	32.4
Aroostook		254	239	364	351	476	83	102	139	127	131	32.7	42.7	38.2	36.2	27.5
Cumberland		1422	1467	1553	1764	1495	442	388	457	541	398	31.1	26.4	29.4	30.7	26.6
Franklin		267	189	221	310	163	52	40	44	52	55	19.5	21.2	19.9	16.8	33.7
Hancock		213	137	283	308	299	57	52	43	40	59	26.8	38.0	15.2	13.0	19.7
Kennebec		509	515	620	669	761	103	109	168	113	117	20.2	21.2	27.1	16.9	15.4
Knox		409	407	373	506	484	102	130	147	132	148	24.9	31.9	39.4	26.1	30.6
Lincoln		261	292	315	293	282	52	7.3	67	57	91	19.9	25.0	21.3	19.5	32.3
Oxford		359	256	277	299	375	125	116	137	126	152	34.8	45.3	49.5	42.1	40.5
Penobscot		415	423	502	456	579	94	125	92	123	127	22.7	29.6	18.3	27.0	21.9
Piscataquis		88	100	120	104	92	21	24	25	11	23	23.9	24.0	20.8	10.6	25.0
Sagadahoc		246	203	219	220	268	44	46	51	57	54	17.9	22.7	23.3	25.9	20.1
Somerset		480	628	535	568	647	239	254	316	310	279	49.8	40.4	59.1	54.6	43.1
Waldo		221	208	202	238	226	75	65	70	76	79	33.9	31.3	34.7	31.9	35.0
Washington		235	295	295	255	270	94	97	103	101	111	40.0	32.9	34.9	39.6	41.1
York		870	1211	1042	1202	1030	180	249	307	334	390	20.7	20.6	29.5	27.8	37.9
	TOTAL	6869	7198	7626	8280	8313	1974	2166	2409	2358	2495	28.7	30.1	31.6	28.5	30.0

Number of Pending cases - counted by defendant, as of December 31st (in calendar years) or June 30 (in fiscal years).

Number of Outstanding warrants for disposed cases for which there are outstanding fines, as of December 31st or June 30th.

NOTE: This table was prepared in order to document the effect of outstanding warrants of arrest upon criminal pending caseload. In general, the assumption has been made that pending caseload serves as an indication of a court's ability or inability to efficiently dispose of cases in relationship to incoming workload. In reality, cases may be pending in the Superior Court that cannot be processed because a warrant issued for the defendant is not or cannot be served. Thus it may be unfair to hold the courts responsible for increases in pending caseload which in fact may be beyond their control. The effect of outstanding warrants upon pending caseload varies considerably throughout the state. Statewide, 30% of all criminal pending caseload appears to be a result of outstanding warrants.

CRIMINAL DISPOSITIONS BY TYPE OF CASE - FY'90

TABLE SC-21

	CONVIC	CTED	ACQUIT	TED	DISMIS	SED*	OTHE	R**	TOT	ΓAL
TYPE OF CASE	#	%	#	%	# ,	%	#	%	· #	%
Bail Review (a)		-	•	•	53	- .	578 (a)	91.6	631	100.0
Transfer	3,299	55.5	116	2.0	2,177	36.6	356	6.0	5,948	100.0
Appeal	4	2.1	0	0.0	18	9.5	167	88.4	189	100.0
Boundover	63	26.8	3	1.3	162	68.9	7	3.0	235	100.0
Indictment	2,976	75.5	. 88	2.2	839	21.3	41	1.0	3,944	100.0
Information	961	97.4	1	0.1	19	1.9	6	0.6	987	100.0
Juvenile Appeal	0	0.0	0	0.0	0	0.0	- 2	100.0	2	100.0
Other	28	14.7	4	2.1	52	27.4	106	55.8	190	100.0
Refiling-Prob. Revoc. (b)	0	0.0	· 0	0.0	59	6.9	796 (b)	93.1	855	100.0
Refiling-New Trial	27	54.0	3	6.0	17	34.0	3	6.0	50	100.0
TOTAL	7,358	56.5	215	1.6	3,396	26.1	2,062	15.8	13,031	100.0

CRIMINAL DISPOSITIONS BY CLASS OF CHARGE - FY'90

CLASS OF CHARG	Ε	CONVI	CTED	ACQUIT	TED	DISMIS	SED*	OTHE	3 73	тот	AL
		* #	%	#	%	#	%	#	%	#	%
						•					
Α		298	66.7	. 19	4.3	99	22.1	31	6.9	447	100.0
В		783	70.9	17	1.5	256	23.2	48	4.3	1,104	100.0
C		2,021	73.5	39	1.4	613	22.3	77	2.8	2,750	100.0
D		1,589	55.4	48	1.7	992	34.6	237	8.3	2,866	100.0
. E		709	54.4	13	1.0	453	34.7	129	9.9	1,304	100.0
TITLE 29		1,830	64.1	59	2.1	776	27.2	189	6.6	2,854	100.0
OTHER		130	7.6	6	0.4	207	12.1	1,363	79.9	1,706	100.0
· · · · · · · · · · · · · · · · · · ·	OTAL	7,360	56.5	201	1.5	3,396	26.1	2,074	15.9	13,031	100.0

Fiscal Year (July 1 - June 30)

⁻Includes cases filed and refiled.

⁻Does not include "no bill" dispositions.

⁻Cases counted by defendant.

⁻Percentages may not total 100.0 due to rounding.

⁻See footnote to Table SC-24 for caveat concerning boundover case statistics.

^{*-}Dismissed by court or D.A.

^{**-}Other dispositions include: Bail Revised/Affirmed, Mistrial, Not Guilty by Reason of Insanity, Probation Revocation, Juvenile Appeal, Filed and Miscellaneous.

(a) Of the 578 bail reviews disposed in the "Other" type of disposition category, 411 were revised, 111 affirmed, and 56 were otherwise disposed.

⁽b) In 651 of the 796 probation revocation cases included in the "Other" type of disposition category, probation was revoked.

		OF DISPOSITION

TABLE SC-22

TYPE OF DISPOSITION # DIS- DISPO- POSED SITIONS POSED SITION		1986	1986 %OF	1987	1987 %OF	<u>1988</u>	1988 %OF	FY'89	<u>FY'89</u> %OF	FY'90	FY'90 %OF	
District Court Bail Revised 214 1.9 233 2.0 338 3.2 341 2.8 412 3.2	TYPE OF DISPOSITION		DISPO-		DISPO-		DISPO-		DISPO-		DISPO-	
District Court Bail Affirmed 61 0.5 65 0.6 78 0.7 92 0.8 111 0.9 Dismissed by Court 184 1.7 265 2.3 157 1.5 197 1.6 277 2.1 Dismissed by D.A. Rule 48(A) 2,962 26.7 3,161 27.1 2,717 25.4 3,013 25.1 3,119 23.9 Filed Case 142 1.3 141 1.2 149 1.4 201 1.7 194 1.5 Juvenile Appeal Denied 3 0.0 2 0.0 8 0.1 7 0.1 1 0.0 Juvenile Appeal Sustained 0 0.0 1 0.0 1 0.0 1 0.0 2 0.0 3 0.0 Juvenile Appeal, New Sentence 0 0.0 0 0 0.0 0 0.0 0 0.0 0 0.0 1 0.0 Not Guilty, Reason of Insanity 2 0.0 5 0.0 1 0.0 1 0.0 1 0.0 0 0.0 Probation Revoked 328 3.0 378 3.2 505 4.7 541 4.5 653 5.0 Convicted - Plea 5,817 52.4 5,814 49.9 5,472 51.1 6,315 52.6 6.914 53.1 Convicted - Jury Trial 309 2.8 378 3.2 379 3.5 383 3.2 349 2.7 Convicted - Jury Waived Trial 167 1.5 160 1.4 144 1.3 163 1.4 165 1.3 Acquitted - Jury Waived Trial 39 0.4 36 0.3 46 *4 25 0.2 36 0.3 Mistrial 15 0.1 27 0.2 41 0.4 45 0.4 34 0.3 Other 732 6.6 869 7.5 563 5.3 582 4.8 665 5.1	STATE TOTAL											
Dismissed by Court 184 1.7 265 2.3 157 1.5 197 1.6 277 2.1 Dismissed by D.A. Rule 49(A) 2,962 26.7 3,161 27.1 2,717 25.4 3,013 25.1 3,119 23.9 Filed Case 142 1.3 141 1.2 149 1.4 201 1.7 194 1.5 Juvenile Appeal Denied 3 0.0 2 0.0 8 0.1 7 0.1 1 0.0 Juvenile Appeal Sustained 0 0.0 1 0.0 1 0.0 1 0.0 2 0.0 3 0.0 Juvenile Appeal, New Sentence 0 0.0 0.0 0 0.0 0 0.0 0 0.0 1 0.0 1 0.0 Not Guilty, Reason of Insanity 2 0.0 5 0.0 1 0.0 1 0.0 1 0.0 1 0.0 0 0.0 0 0.0 1 0.0 0.0 0 0.0 0.0 0 0.0 0 0.0 0 0.0 0 0.0 0 0.0 0 0.0 0 0.0 0 0.0 0 0.0 0 0.0 0.0 0 0.0 0 0.0 0 0.0 0 0.0 0 0.0 0 0.0 0 0.0 0 0.0 0 0.0 0 0.0 0.0 0.0 0 0.0 0 0.0 0 0.0 0 0.0 0 0.0 0 0.0 0 0.0 0 0.0 0 0.0 0 0.0 0.0 0 0.0 0 0.0 0 0.0 0 0.0 0 0.0 0.0 0 0.0 0 0.0 0 0.0 0 0.0 0.0 0 0.0 0 0.0 0 0.0 0 0.0 0 0.0 0 0.0 0 0.0 0 0.0 0 0.0 0 0.0 0.	District Court Bail Revised	214	1.9	233	2.0	338	3.2	341	2.8	412	3.2	
Dismissed by D.A. Rule 48(A) 2,962 26.7 3,161 27.1 2.717 25.4 3,013 25.1 3,119 23.9 Filed Case 142 1.3 141 1.2 149 1.4 201 1.7 194 1.5 Juvenile Appeal Denied 3 0.0 2 0.0 8 0.1 7 0.1 1 0.0 Juvenile Appeal Sustained 0 0.0 1 0.0 1 0.0 2 0.0 3 0.0 Juvenile Appeal, New Sentence 0 0.0 0 0 0.0 0 0.0 0 0.0 0 0.0 1 0.0 Not Guilty, Reason of Insanity 2 0.0 5 0.0 1 0.0 1 0.0 1 0.0 0.0 0 0.0 0 0.0 0 0.0 0 0.0 0 0.0 0 0.0 0 0.0 0 0.0 0 0.0 0 0.0 0.0 0 0.0 0 0.0 0 0.0 0 0.0 0 0.0 0 0.0 0 0.0 0 0.0 0 0.0 0 0.0 0.0 0 0.0 0 0.0 0 0.0 0 0.0 0 0.0 0 0.0 0 0.0 0 0.0 0.0 0 0.0 0 0.0 0 0.0 0 0.0 0 0.0 0 0.0 0 0.0 0 0.0 0 0.0 0 0.0 0 0.0 0 0.0 0.0 0 0.0 0 0.0 0 0.0 0 0.0 0 0.0	District Court Bail Affirmed	61	0.5	65	0.6	78	0.7	92	0.8	111	0.9	
Filed Case 142 1.3 141 1.2 149 1.4 201 1.7 194 1.5 Juvenile Appeal Denied 3 0.0 2 0.0 8 0.1 7 0.1 1 0.0 Juvenile Appeal Sustained 0 0.0 1 0.0 1 0.0 2 0.0 3 0.0 Juvenile Appeal Sustained 0 0.0 0 0 0.0 0 0.0 0 0.0 0 0.0 1 0.0 1 0.0 Not Guilty, Reason of Insanity 2 0.0 5 0.0 1 0.0 1 0.0 1 0.0 0.0 0 0.0 0 0.0 0 0.0 0 0.0 0 0.0 0 0.0 0 0.0 0 0.0 0 0.0 0 0.0 0.0 0 0.0 0 0.0 0 0.0 0 0.0 0 0.0 0 0.0 0 0.0 0 0.0 0 0.0 0 0.0 0	Dismissed by Court	184	1.7	265	2.3	157	1.5	197	1.6	277	2.1	
Juvenile Appeal Denied 3 0.0 2 0.0 8 0.1 7 0.1 1 0.0 Juvenile Appeal Sustained 0 0.0 1 0.0 1 0.0 2 0.0 3 0.0 Juvenile Appeal Sustained 0 0.0 0	Dismissed by D.A. Rule 48(A)	2,962	26.7	3,161	27.1	2,717	25.4	3,013	25.1	3,119	23.9	
Juvenile Appeal Sustained 0 0.0 1 0.0 1 0.0 2 0.0 3 0.0 Juvenile Appeal, New Sentence 0 0.0 0 0.0 0 0.0 0 0.0 0 0.0 1 0.0 1 0.0 1 0.0 0 0 0.0 0 0 0.0 0 0 0 0 0 0 0 0 0 <td>Filed Case</td> <td>142</td> <td>1.3</td> <td>141</td> <td>1.2</td> <td>149</td> <td>1.4</td> <td>201</td> <td>1.7</td> <td>194</td> <td>1.5</td> <td></td>	Filed Case	142	1.3	141	1.2	149	1.4	201	1.7	194	1.5	
Juvenile Appeal, New Sentence 0 0.0 0 0.0 0 0.0 1 0.0 Not Guilty, Reason of Insanity 2 0.0 5 0.0 1 0.0 1 0.0 0 0.0 Probation Revoked 328 3.0 378 3.2 505 4.7 541 4.5 653 5.0 Convicted - Plea 5,817 52.4 5,814 49.9 5,472 51.1 6,315 52.6 6.914 53.1 Convicted - Jury Trial 309 2.8 378 3.2 379 3.5 383 3.2 349 2.7 Convicted - Jury Waived Trial 130 1.2 120 1.0 104 1.0 107 0.9 97 0.7 Acquitted - Jury Trial 167 1.5 160 1.4 144 1.3 163 1.4 165 1.3 Acquitted - Jury Waived Trial 39 0.4 36 0.3 46 *4 25 <td>Juvenile Appeal Denied</td> <td>· . 3 .</td> <td>0.0</td> <td>2</td> <td>0.0</td> <td>8</td> <td>0.1</td> <td>7</td> <td>0.1</td> <td>1</td> <td>0.0</td> <td></td>	Juvenile Appeal Denied	· . 3 .	0.0	2	0.0	8	0.1	7	0.1	1	0.0	
Not Guilty, Reason of Insanity 2 0.0 5 0.0 1 0.0 1 0.0 0 0.0 Probation Revoked 328 3.0 378 3.2 505 4.7 541 4.5 653 5.0 Convicted - Plea 5,817 52.4 5,814 49.9 5,472 51.1 6,315 52.6 6 914 53.1 Convicted - Jury Trial 309 2.8 378 3.2 379 3.5 383 3.2 349 2.7 Convicted - Jury Waived Trial 130 1.2 120 1.0 104 1.0 107 0.9 97 0.7 Acquitted - Jury Waived Trial 167 1.5 160 1.4 144 1.3 163 1.4 165 1.3 Acquitted - Jury Waived Trial 39 0.4 36 0.3 46 *4 25 0.2 36 0.3 Mistrial 15 0.1 27 0.2 41	Juvenile Appeal Sustained	· 0	0.0	1	0.0	1	0.0	2	0.0	3	0.0	
Probation Revoked 328 3.0 378 3.2 505 4.7 541 4.5 653 5.0 Convicted - Plea 5,817 52.4 5,814 49.9 5,472 51.1 6,315 52.6 6 914 53.1 Convicted - Jury Trial 309 2.8 378 3.2 379 3.5 383 3.2 349 2.7 Convicted - Jury Waived Trial 130 1.2 120 1.0 104 1.0 107 0.9 97 0.7 Acquitted - Jury Trial 167 1.5 160 1.4 144 1.3 163 1.4 165 1.3 Acquitted - Jury Waived Trial 39 0.4 36 0.3 46 #4 25 0.2 36 0.3 Mistrial 15 0.1 27 0.2 41 0.4 45 0.4 34 0.3 Other 732 6.6 869 7.5 563 5.3 <th< td=""><td>Juvenile Appeal, New Sentence</td><td>• 0</td><td>0.0</td><td>0</td><td>0.0</td><td>0</td><td>0.0</td><td>· · · · · · · · - ·</td><td>0.0</td><td>1</td><td>0.0</td><td></td></th<>	Juvenile Appeal, New Sentence	• 0	0.0	0	0.0	0	0.0	· · · · · · · · - ·	0.0	1	0.0	
Convicted - Plea 5,817 52.4 5,814 49.9 5,472 51.1 6,315 52.6 6.914 53.1 Convicted - Jury Trial 309 2.8 378 3.2 379 3.5 383 3.2 349 2.7 Convicted - Jury Waived Trial 130 1.2 120 1.0 104 1.0 107 0.9 97 0.7 Acquitted - Jury Trial 167 1.5 160 1.4 144 1.3 163 1.4 165 1.3 Acquitted - Jury Waived Trial 39 0.4 36 0.3 46 #4 25 0.2 36 0.3 Mistrial 15 0.1 27 0.2 41 0.4 45 0.4 34 0.3 Other 732 6.6 869 7.5 563 5.3 582 4.8 665 5.1	Not Guilty, Reason of Insanity	2	0.0	5	0.0	1	0.0	1	0.0	ŭ	0.0	
Convicted - Jury Trial 309 2.8 378 3.2 379 3.5 383 3.2 349 2.7 Convicted - Jury Waived Trial 130 1.2 120 1.0 104 1.0 107 0.9 97 0.7 Acquitted - Jury Trial 167 1.5 160 1.4 144 1.3 163 1.4 165 1.3 Acquitted - Jury Waived Trial 39 0.4 36 0.3 46 4 25 0.2 36 0.3 Mistrial 15 0.1 27 0.2 41 0.4 45 0.4 34 0.3 Other 732 6.6 869 7.5 563 5.3 582 4.8 665 5.1	Probation Revoked	328	3.0	378	3.2	505	4.7	541	4.5	653	5.0	
Convicted - Jury Waived Trial 130 1.2 120 1.0 104 1.0 107 0.9 97 0.7 Acquitted - Jury Trial 167 1.5 160 1.4 144 1.3 163 1.4 165 1.3 Acquitted - Jury Waived Trial 39 0.4 36 0.3 46 4 25 0.2 36 0.3 Mistrial 15 0.1 27 0.2 41 0.4 45 0.4 34 0.3 Other 732 6.6 869 7.5 563 5.3 582 4.8 665 5.1	Convicted - Plea	5,817	52.4	5,814	49.9	5,472	51.1	6,315	52.6	6.914	53.1	
Acquitted - Jury Trial 167 1.5 160 1.4 144 1.3 163 1.4 165 1.3 Acquitted - Jury Waived Trial 39 0.4 36 0.3 46 44 25 0.2 36 0.3 Mistrial 15 0.1 27 0.2 41 0.4 45 0.4 34 0.3 Other 732 6.6 869 7.5 563 5.3 582 4.8 665 5.1	Convicted - Jury Trial	309	2.8	378	3.2	379	3.5	383	3.2	349	2.7	
Acquitted - Jury Waived Trial 39 0.4 36 0.3 46 44 25 0.2 36 0.3 Mistrial 15 0.1 27 0.2 41 0.4 45 0.4 34 0.3 Other 732 6.6 869 7.5 563 5.3 582 4.8 665 5.1	Convicted - Jury Waived Trial	130	1.2	120	1.0	104	1.0	107	0.9	97	0.7	
Mistrial 15 0.1 27 0.2 41 0.4 45 0.4 34 0.3 Other 732 6.6 869 7.5 563 5.3 582 4.8 665 5.1	Acquitted - Jury Trial	167	1.5	160	- 1.4	144	1.3	163	1.4	165	1.3	
Other 732 6.6 869 7.5 563 5.3 582 4.8 665 5.1	Acquitted - Jury Waived Trial	39	0.4	36	0.3	46	* ব	25	0.2	36	0.3	
	Mistrial	15	0.1	27	0.2	41	0.4	45	0.4	34	- 0,3	
TOTAL 11,105 100.0 11,655 100.0 10,703 100.0 12,015 100.0 13,031 100.0	Other	732	6.6	869	7.5	563	5.3	582	4.8	665	5.1	
		TOTAL 11,105	100.0	11,655	100.0	10,703	100.0	12,015	100.0	13,031	100.0	

NOTES:

1986-1988: Calendar Year (January 1 - December 31)

FY'89, FY'90: Fiscal Year (July 1 - June 30)

Includes the disposition of cases filed and refiled.

Does not include "no bill" dispositions.

Cases counted by defendant.

Types of dispositions are defined at the end of this section.

SUPERIOR COURY -- CRIMINAL JURY TRIALS

TABLE SC-23

	<u> 1981</u>	1981	1982	1982	1983	1983	1984	1984	1985	1985	1986	1986	1987	1987	1986	1988	FY'89	F Y '89	FY'90	FY'90
COUNTY	No. of Trials	No. of Days	No. of Trials		No. of Trials	No.of Days	No. of Trials		No. of Trials	No. of Days										
Androscoggin	36	57.5	. 34	61.5	35	67.0	33	49.5	29	42.5	40	73.0	36	72.0	40	56.0	41	58.0	46	67.5
Aroostook	32	36.0	32	44.0	31	40.0	43	43.5	31	42.5	38	35.5	. 40	48.0	31	37.0	56	59.5	46	42.0
Cumberland	52	126.5	46	98.0	59	135.5	56	112.5	90	169.5	57	120.0	. 70	105.0	52	93.5	60	94.5	39	53.5
Franklin	21	32.0	. 22	30.5	15	22.0	19	32.5	26	34.0	16	21.5	16	22.0	18	22.0	18	23.5	20	25.5
Hancock	16	20.0	21	35.0	16	23.0	17	34.0	19	26.5	15	21.0	14	26.5	24	49.0	25	39.0	45	85.0
Kennebec	54	54.5	48	73.0	48	68.0	38	71.5	31	50.0	57	91.5	41	72.5	43	63.5	49	55.5	30	33.5
Кпох	13	33.0	.11.	27.0	12	14.5	111	15.0	12	25.5	11	15.5	20	40.5	16	40.0	25	61.5	33	62.5
Lincoln	17	44.0	10	12.0	9	23.5	16	27.5	20	31.0	34	51.0	32	67.0	23	76.5	19	50.5	33	46.0
Oxford	21	23.0	24	30.0	29	38.5	21	52.5	25	34.0	24	38.0	18	24.5	14	17.0	14	19.5	10	16.5
Penobscot	66	101.0	79	124.0	52	93.0	59	94.5	59	70.5	68	122.5	79	106.5	89	102.0	81	98.5	79	148.5
Piscataquis	3	5.0	- 5	8.5	2	2.0	2	7.0	13	15.5	11	19.5	19	34.0	. 8	12.0	9	17.5	6	14.5
Sagadahoc	12	18.0	10	15.0	7	16.0	15	24.0	19	26.0	12	18.0	9	15.5	20	37.5	26	52.0	19	34.5
Somerset	35	54.5	20	34.5	23	32.5	16	30.5	32	41.5	22	36.0	- 28	35.5	39	58.0	37	54.5	24	41.0
Waldo	12	16.0	10	24.5	20	25.0	2.9	27.0	18	26.0	16	26.5	- 10	17.5	13	26.0	18	31.0	22	31.5
Washington	26	41.0	30	43.0	26	25.0	18	36.0	24	30.0	18	17.0	31	40.5	. 17	17.5	25	27.5	24	30.0
York	38	54.0	43	84.5	29	59.5	27	34.0	42	66.5	46	72.0	74	101.5	67	89.5	77	98.5	74	103.0
ТОТА	L 454	716.0	445	745.0	423	685.0	420	691.5	490	731.5	485	778.5	537	829.0	514	797.0	580	841.0	550	835.0

⁻Includes cases filed and refiled.

^{-1981-1988:} Calandar Year (January 1 - December 31)

⁻FY '89: Fiscal Year (July 1, 1988 - June 30, 1989)

⁻One trial may include more than one defendant.

⁻Due to construction, Sagadahoc held no jury trials from June 1986 through September 1987; most cases were transferred to Lincoln for trial. Androscoggin held no jury trials from May through August 1987.

		<u> 1986</u>			1987			1988			Y '89		F	Υ '90	
TYPE OF CASE	No. of Jury Trials	No. of Jury Trial Days	% of Ali Jury Trials	No. of Jury Trials	No. of Jury Trial Days	% of All Jury Trials	No. of Jury Trials	No. of Jury Trial Days	% of Ail Jury Trials	No. of Jury Trials	No. of Jury Trial Days	% of All Jury Trials	No. of Jury Trials	No. of Jury Trial Days	% of All Jury Trials
Transfer	221	242.0	45.6	245	278.0	45.6	264	324.0	51.4	289	332.5	49.8	282	314.5	51.3
Appeal	× 0	0.0	0.0	0	0.0	0.0	1	0.5	0.2	0	0.0	0.0	· · · · · · · · · · · · · · · · · · ·	0.0	0.0
Boundover	17	33.0	3.5	21	49.0	3.9	5	14.5	1.0	11	23.0	1.9	6	9.5	1.1
Indictment	225	442.5	46.4	247	454.0	46.0	227	406.0	44.2	259	437.0	44.7	239	437.0	43.5
Information	1	3.0	0.2	7	16.5	1.3	. 1	1.0	0.2	3	6.0	0.5	2	5.0	0.4
Other	9	35.5	1.9	12	25.0	2.2	3	10.0	0.6	7	25.0	1.2	11	55.5	2.0
Refiling-New Trial	- 12	22,5	2.5	5	6.5	0.9	13	41.0	2.5	11	17.5	1.9	10	13.5	1.8
STATE TOTAL	485	778.5	100.0	537	829.0	100.0	514	797.0	100.0	580	841.0	100.0	550	835.0	100.0

NOTES:

⁻Includes cases filed and refiled.

^{-1983-1988:} Calendar Year (January 1 - December 31)

⁻FY '89: Fiscal Year (July 1,1988 - June 30, 1989)

⁻Trials counted by defendant.

⁻The boundovers are cases which were originally filed in the Superior Court as boundovers from the District Court, but which resulted in indictments in the Superior Court. (See Table SC-20).

⁻The decline in the number of appeals was due to the implementation of the "Single Trial Law". Effective January 1, 1982, this law provided that in Class D and E proceedings, the defendant may waive his right to jury trial and elect to be tried in the District Court, but that an appeal to the Superior Court following trial and conviction in the District Court may be only on questions of law. If the defendant demands a trial by jury, the case is then transferred to the Superior Court for trial. This new law resulted in an increased number of transfers and a reduced rate of appeal to the Superior Court.

SUPERIOR COURT - CRIMINAL JURY WAIVED TRIALS

TABLE SC-25

		1981	1981	1982	1982	1983	1983	1984	1984	1985	1985	1986	1986	1987	1987	1988	1988	EY_'89	FY '89	FY '90	FY '90
COUNTY		No. of Trials	No. of Days	No. of Trials			No. of Days			No. of Trials		No. of Trials		No. of Trials	No. of Days						
Androscoggin	i	5	3.5	. 9	5.0	8	5.5	: 1	0.5	7	5.5	6	6.5	6	4.0	4	3.5	·. 6	4.5	7	5.5
Aroostook		9	5.5	10	6.5	5	2.5	9	5.5	11	6.5	11	6.0	4	2.5	3	2.0	3	2.0	2	1.5
Cumberland		20	19.5	. 12	15.0	13	15.0	16	16.5	24	22.0	21	13.5	13	9.5	6	6.5	- 12	9.0	16	13.5
Franklin		12	6.0	- 6	3.5	7	4.0	2	1.0	4	2.0	0	0.0	2	1.0	6	3.0	5	5.0	5	2.5
Hancock		1	0.5	0	0.0	6	3.0	2	3.5	5	8.5	7	7.5	. 0	0.0	2	1.5	4	10.5	6	8.0
Kennebec		15	10.0	13	8.5	12	9.5	16	13.0	11	11.5	10	12.5	4	4.0	10	15.5	3	7.0	1	1.0
Knox		8	5.5	6	4.0	6	6.0	6	4 9	3	1.5	8	10.5	11	6.0	8	7.5	10	10.0	6	4.5
Lincoln		10	5.0	- 3	2.5	0	0.0	6	4 0	14	10.5	14	9,5	8.	11.0	9	24.0	7	17.5	9	6.5
Oxford		5	3.0	5	2.5	6	3.5	5	4.0	5	2.5	10	5.5	- 1,1	6.0	5	2.5	3	1.5	3	1.5
Penobscot		23	22.5	20	23.5	15	13.5	12	15.0	15	26.5	19	15.0	20	19.5	14	11.0	13	10.5	13	18.0
Piscataquis		2	1.0	0 -	0.0	2	1.0	0	0.0	2	1.0	- 2	1.0	9	6.0	8	6.0	2	1.5	0	0.0
Sagadahoc		9	5.0	5	5.0	13	8.5	16	9.0	19	10.0	4	4.0	2	1.0	6	3.5	10	8.5	9	5.0
Somerset		19	12.0	19	10.0	24	12.0	17	9.5	21	13.0	15	11.5	- 18	19.5	10	20.5	3	2.5	8	5.0
Waldo		4	4.5	3	2.5	8	6.5	6	3.0	4	2.0	6	5.5	- 1.	0.5	. 0	0.0	1	1.0	1	2.0
Washington		3	1.5	- 7	3.5	1	0.5	7	3.5	5	3.0	2	1.0	- 0	0.0	. 6	5.0	2	1.0	1	0.5
York		11	6.5	.9	9.0	7	8.0	21	26.0	12	7.0	10	7.0	17	10.0	15	12.5	18	15.0	12	10.0
															-		-				
	TOTAL	156	111.5	127	101.0	133	99.0	142	118.0	162	133.0	145	116.5	126	100.5	112	124.5	102	107.0	99	85.0

⁻Includes cases filed and refiled.

^{-1981-1988:} Calendar Year (January 1 - December 31)

⁻FY '89: Fiscal Year (July 1, 1988 - June 30, 1989)

⁻One trial may include more than one defendant.

⁻Due to construction, Sagadahoc held no trials from June 1986 through September 1987; most cases were transferred to Lincoln for trial.

AVERAGE NUMBER OF DAYS FROM

SUPERIOR COURT - INDICTMENTS Average Time To Criminal Jury Trial and Average Time To Criminal Disposition

AVERAGE NUMBER OF DAYS FROM

FIRST APPEARANCE TO JURY TRIAL FIRST APPEARANCE TO DISPOSITION COURT FY'89 FY'90 FY'89 FY'90 Androscoggin Aroostook Cumberland Franklin Hancock Kennebec Knox Lincoln Oxford Penobscot **Piscataquis** Sagadahoc Somerset Waldo Washington York

NOTES:

STATE AVERAGE

1986-1988: Calendar Year (January 1 - December 31)

FY'89 - FY'90: Fiscal Year (July 1 - June 30)

Cases counted by defendant.

Cases in which more than 15 days elapsed between the date of capias issuance and the first appearance date are not included. Also, any case in which more than 999 days has elapsed is recorded only as 999 days.

The "indictments" category does not include indictments in cases originally filed in Superior Court as boundovers from District Court.

TABLE SC-27

AVERAGE NUMBER OF DAYS FROM FILING TO JURY TRIAL

AVERAGE NUMBER OF DAYS FROM FILING TO DISPOSITION

COURT	<u>1986</u>	<u>1987</u>	<u>1988</u>	FY'89	FY'90	1986	<u>1987</u>	<u>1988</u>	FY'89	FY'90
Androscoggin	166	274	247	339	104	171	217	194	217	173
Aroostook	182	181	212	313	272	156	127	200	271	183
Cumberland	159	180	171	171	94	193	134	170	148	121
Franklin	169	122	170	165	126	112	101	118	122	111
Hancock	153	143	190	195	265	137	234	146	182	254
Kennebec	267-	284	363	326	476	137	191	249	203	239
Knox	206	188	181	212	207	193	168	161	168	182
Lincoln	364	227	369	229	239	254	244	226	191	143
Oxford	260	208	205	155	204	178	127	127	110	153
Penobscot	146	74	105	91	123	85	58	58	56	60
Piscataquis	159	224	195	123	361	1.06	118	184	125	219
Sagadahoc	228	112	151	132	156	144	95	143	142	123
Somerset	188	200	203	175	230	120	124	103	97	123
Waldo	214	197	222	232	286	164	162	198	207	225
Washington	239	264	178	223	164	153	177	164	159	127
York	183	124	153	185	147	140	128	130	146	153
STATE AVERAGE	211	176	192	203	203	156	137	149	146	141

NOTES:

1986-1988: Calendar Year (January 1 - December 31)

FY'89 - FY'90: Fiscal Year (July 1- June 30)

Cases counted by defendant.

Cases in which more than 15 days elapsed between the date of capias issuance and the first appearance date are not included. Also, any case in which more than 999 days has elapsed is recorded only as 999 days.

INDICTMENTS First Appearance To Disposition

TRANSFERS Filing To Disposition

	NO.OF CASES	NO. OF CASES	NO. OF CASES	NO. OF CASES	NO.OF CASES		NO.OF CASES	NO. OF CASES	NO.OF CASES	NO, OF CASES	NO. OF CASES	
	0-30 DAYS	31-60 DAYS	61-90 DAYS	91-1201 DAYS	121 DAYS AND UP	TOTAL	0-30 Days	31-60 DAYS	61-90 DAYS	91-120 DAYS	121 DAYS AND UP	TOTAL
ANDROSCOGGIN	48	28	42	45	215	378	6	11	42	21	131	211
AROOSTOOK	31	6	18	10	58	123	11	23	16	10	85	145
CUMBERLAND	66	65	200	109	243	683	94	234	496	157	244	1225
FRANKLIN	10	5	21	1	18	55	23	100	128	90	165	506
HANCOCK	12	13	. 8	17	55	105	3	16	16	17	139	191
KENNEBEC	28	8	6	11	97	150	39	24	14	- 11	203	291
KNOX	3	9	8	9	65	94	23	- 17	19	5.0	273	382
LINCOLN	13	7	11	5	29	65	10	59	45	43	143	300
OXFORD	9	8	4	11	52	84	8	9	15	11	49	92
PENOBSCOT	63	130	47	` 34	75	349	178	153	78	22	63	494
PISCATAQUIS	1	2	5	-2	12	22	3	5	4	- 11	25	48
SAGADAHOC	21	4	11	1.8	20	74	13	20	45	75	135	288
SOMERSET	64	5	1	9	10	89	106	163	154	52	207	682
WALDO	11	1	6	9	40	67	8	4	- 4	9	110	135
WASHINGTON	12	18	20	28	36	114	8	42	42	37	88	217
YORK	89	28	57	101	454	729	27	43	81	110	301	562
STATE TOTAL	481	337	465	419	1479	3181	560	923	1199	726	2361	5769

Cases counted by defendant.

Indictments measured from first appearance date.

Transfers measured from filing date.

Cases in which more than 15 days elapsed between the date of capias issuance and the first appearance date are not included. Also, any case in which more than 999 days has elapsed is recorded only as 999 days.

The "indictments" category does not include indictments in cases originally filed in Superior Court as boundovers from District Court.

CRIMINAL DEFINITIONS

REFILING:

These are matters which have been previously disposed and which have been brought before the Superior Court for further action. For statistical purposes, such matters are limited to the following circumstances:

- 1. When a case remanded to the District Court returns to the Superior Court for further action.
- 2. When a case appealed to the Law Court returns to the Superior Court for further action.
- 3. When a mistrial occurs and a second trial is required; when a motion for a new trial is granted; or when a case, for any other reason, requires a trial after its original disposition.
- 4. When a probation revocation is filed.

TYPE OF CASE:

- 1. <u>Bail Review</u>: Review and hearing of bail set in the District Court by a justice of the Superior Court.
- 2. <u>Transfer</u>: A criminal matter removed from the District Court to the Superior Court after the defendant has been arraigned and entered a plea of not guilty in the District Court.
- 3. <u>Appeal</u>: A criminal matter removed from the District Court to the Superior Court after judgment has been entered in the District Court.
- 4. <u>Boundover</u>: An action filed in the Superior Court after probable cause has been found in the District Court, even if an indictment is filed subsequently.

- 5. <u>Indictment</u>: An action brought to the Superior Court for determination after the Grand Jury has found that the prosecutor has sufficient evidence to bring the case to trial.
- 6. <u>Information</u>: An action brought to the Superior Court for trial after the defendant has waived his right to be indicted by the Grand Jury and allows the prosecutor to proceed on a complaint describing the alleged offense.
- 7. <u>Juvenile Appeal</u>: A juvenile case removed to the Superior Court for review after judgment has been entered in the juvenile court.
- 8. Other: An action which is not included in any of the above categories, (e.g., motions to suppress in a District Court case, reviews of indigency determination, post-conviction reviews).
- 9. Refiling-Probation Revocation: A petition to revoke probation.
- 10. Refiling-New Trial: A previously tried matter requiring retrial.

TYPE OF DISPOSITION:

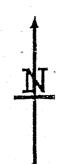
- 1. <u>District Court Bail Revised</u>: Bail set by the District Court is changed by a justice of the Superior Court.
- 2. <u>District Court Bail Affirmed</u>: Bail set by the District Court is maintained at the same level by a justice of the Superior Court.
- 3. <u>Dismissed By Court</u>: Dismissed by a justice of the Superior Court.
- 4. <u>Dismissed by D.A. Rule 48(a)</u>: Dismissed by the District Attorney.

- 5. <u>Filed Case</u>: Upon consent of the defendant and District Attorney, the case is terminated without final judgment of guilt or innocence.
- 6. <u>Juvenile Appeal Dispositions</u>: A Superior Court justice affirms the order of adjudication of a juvenile crime and any other orders, or reverses the juvenile order and remands the matter for further proceedings.
- 7. Not Guilty. Reason Of Insanity: The judgment reflects a finding of insanity by either the court or a jury.
- 8. <u>Probation Revoked</u>: A justice finds that probation conditions have been violated and probation is revoked.
- 9. Convicted: There is a finding of guilty by either the court or a jury.
- 10. <u>Acquitted</u>: There is a finding of not guilty by either the court or a jury.
- 11. <u>Mistrial</u>: A justice rules that an erroneous or invalid trial has occurred.
- 12. Other: A disposition which is not included in any of the above categories (e.g., change of venue).

APPENDIX III

DISTRICT COURT

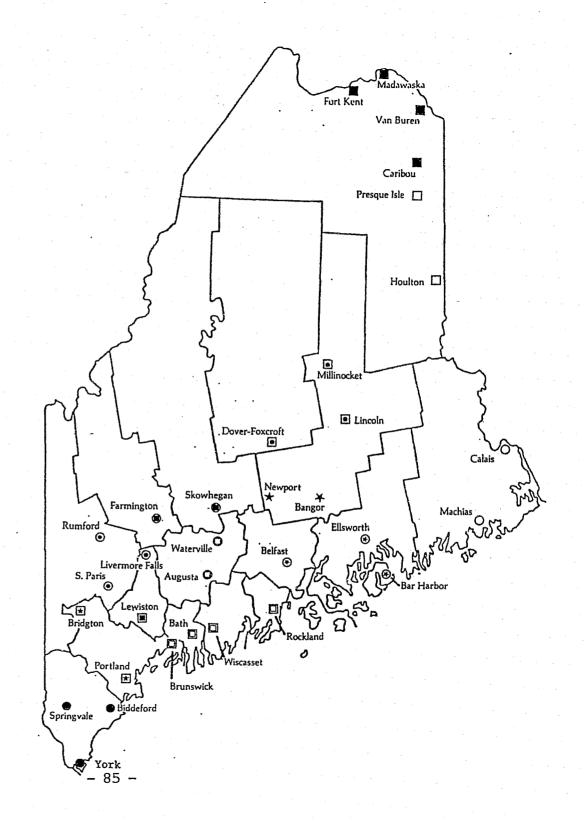
CHSELOAD STATISTICS



State of Maine District Court Locations

Court Locations

*	District	1		District	8
	H	2	天	"	9
*	31	3	•	11 .	10
0	11	4	•	n .	11
①	11	5		. 11	12
	33	6	•		13
	11	7			



DISTRICT COURT NARRATIVE SUMMARY OF CASELOAD STATISTICS

The District Court Statistical Reporting System was established in July 1978 to collect information concerning filings, dispositions and various caseload activities by type of case, although the reporting of gross filings and dispositions began in fiscal year 1975. Beginning in 1982, only those statistics relating to filings, dispositions and waivers have been collected. Monthly statistical forms are manually completed by each District Court clerk and submitted to the Administrative Office of the Courts for manual compilation and analysis on a quarterly and annual basis. Some discrepancies have arisen during the past several years, primarily due to the enormous volume of cases being manually tallied. While the statistics may be less than 100% accurate, they do nevertheless indicate gross trends since 1981.

It should be noted that much judge and clerk activity occurs after judgment is entered and the case is reported as disposed which is not reflected in these figures. For instance, many divorce cases may require the processing and hearing of numerous motions which are not reported in the caseload statistics. Similarly, when judgment is entered in a small claims case, a disclosure (money judgment) is often filed, requiring a separate filing fee and considerable judge and clerk time. Since the disclosure is filed under the original small claims case docket number, it is never included as a distinct case in the caseload statistics. Consequently, actual judge and clerk workload is considerably higher than may be indicated simply from the statistical figures. As District Court operations become computerized, the collection of more detailed caseload statistics will be facilitated.

The following tables present statistics relating to District Court filings and dispositions for 16 case type categories, waivers and electronic recordings. Footnotes and case type definitions for these tables appear at the end of this section.

Two tables may need clarification. Table DC-3 (Filings, Excluding

"Civil Violations and Traffic Infractions") was prepared because civil violations and traffic infractions constitute such a significant portion of the District Court's caseload and generally require less than average judge-time and clerk time than other types of cases. It is estimated that about 95% of this case category are traffic infractions. The "waivers" detailed in Table DC-5 are disposed cases in which the defendant waives court appearance in favor of paying a fine. The bulk of these waivers are for civil violations and traffic infraction cases, but some sea and shore, and fish and game waivers are also included.

Statistical Analysis

During FY'90, the District Court experienced a slight decrease in caseload, with 3.2% fewer cases being filed than in the previous fiscal year. This decrease reflects, in part, a decrease in the number of civil violations and traffic infractions filed, the case category responsible for 43% of the Court's caseload, which totaled 135,455 or 9.3% less than the number filed in FY'89. Civil filings excluding civil violations and traffic infractions rose by 5%, while criminal filings increased by .3%. Waivers also decreased from FY'89 levels by 10%, for a total of 113,820 in FY'90.

DISTRICT COURT - TOTAL FILINGS

				-						- "		% CHG.
		1981	1982	1983	1984	1985	1986	1987	1988	FY'89	FY'90	<u>'89-'90</u>
DISTRICT 1:	Caribou	3,459	3,577	2,809	2,528	2,626	3,060	3,183	3,627	4,053	3,777	-6.8
	Fort Kent	1,618	1,234	1,237	957	1,116	941	932	1,012	932	1,013	8.7
	Madawaska	1,458	1,312	1,295	1,070	1,435	1,490	1,531	1,380	1,331	1,365	2.6
	Van Buren (a)	499	345	301	280	270	390	263	227	274	378	38.0
	Sub Total	7,034	6,468	5,642	4,835	5,447	5,881	5,909	6,246	6,590	6,533	9
DISTRICT 2:	Houlton	5,863	4,630	3,795	3,183	3,270	3,639	4,018	4,546	4,517	4,241	-6.1
	Presque isle	5,151	4,591	4,603	4,444	4,138	4,600	5,261	4,873	5,261	6,003	14.1
	Sub Total	11,014	9,221	8,398	7,627	7,408	8,239	9,279	9,419	9,778	10,244	4.8
DISTRICT 3:	Bangor	15,920	16,123	15,071	15,408	17,896	21,017	22,360	23,500	24,371	24,331	2
	Newport	3,931	3,497	3,988	4,030	4,183	4,655	6,254	6,779	6,924	6,479	-6.4
* ,	Sub Total	19,851	19,620	19,059	19,438	22,079	25,672	28,614	30,279	31,295	30,810	-1.5
DISTRICT 4:	Calais	2,690	2,600	3,182	2,905	2,995	3,002	3,113	3,455	4,247	4,479	- 5.5
	Machias	2,182	2,683	2,742	2,389	2,464	3,218	3,026	3,063	3,381	3,145	-7.0
	Sub Total	4,872	5,283	5,924	5,294	5,459	6,220	6,139	6,518	7,628	7,624	1
DISTRICT 5:	Bar Harbor	1,486	1,442	1,186	1,245	1,587	1,832	1,794	2,188	2,523	2,439	-3.3
	Belfast (d)	4,421	4,244	3,766	3,229	3,916	4,547	5,366	5,311	5,663	5,159	-8.9
	Ellsworth	5,668	6,458	6,251	5,620	5,876	6,039	6,722	7,452	7,639	8,472	10.9
	Sub Total	11,575	12,144	11,203	10,094	11,379	12,418	13,882	14,951	15,825	16,070	1.5
DISTRICT 6:	Bath	6,548	5,480	6,254	4,734	4,825	4,725	5,696	6,017	6,123	6,516	6.4
	Brunswick	9,190	8,578	9,028	7,343	7,337	7,348	8,572	10,863	10,073	8,957	-11.1
	Rockland	5,474	5,972	5,311	6,252	6,341	6,131	6,699	6,569	6,793	7,271	7.0
	Wiscasset	4,718	4,753	4,536	3,897	4,938	4,428	5,048	4,771	4,583	4,493	-2.0
	Sub Total	25,930	24,783	25,129	22,226	23,441	22,632	26,015	28,220	27,572	27,237	-1.2

Footnotes appear at the end of this section.

TABLE DC-1 (con't.)

												% CHG.	
		1981	1982	1983	1984	1985	1986	1987	1988	FY'89	FY'90	'89-'90	
DISTRICT 7:	Augusta	15,336	14,387	13,345	13,454	17,285	18,460	20,330	20,583	19,375	18,230	-5.9	
	Waterville	7,083	7,363	8,398	8,237	10,919	11,048	11,148	12,375	12,839	12,471	-2.9	
	Sub Total	22,419	21,750	21,743	21,691	28,204	29,508	31,478	32,958	32,214	30,701	-4.7	
DISTRICT 8:	Lewiston	17,320	16,850	17,834	17,875	22,961	20,968	23,928	24,291	24,046	23,226	-3.4	
	Sub Total	17,320	16,850	17,834	17,875	22,961	20,968	23,928	24,291	24,046	23,226	-3.4	
DISTRICT 9:	Bridgton	2,996	2,871	3,155	2,988	2,579	3,339	4,719	5,765	5,830	6,806	16.7	
	Portland	40,290	37,361	44,344	41,057	45,141	56,110	58,257	67,714	67,054	63,579	-5.2	
	Sub Total	43,286	40,232	47,499	44,045	47,720	59,449	62,976	73,479	72,884	70,385	-3.4	
DISTRICT 10:		17,653	14,625	16,631	18,115	21,415	22,360	25,927	30,382	30,476	24,986	-18.0	
	Springvale	6,658	6,162	7,675	7,245	8,059	8,980	9,391	10,136	10,245	10,435	1.9	
	York	9,314	9,191	11,803	13,178	14,918	14,122	14,753	15,989	16,543	17,252	4.3	
	Sub Total	33,625	29,978	36,109	38,538	44,392	45,462	50,071	56,507	57,264	52,673	-8.0	
DISTRICT 11:	Livermore Falls	1,600	1,638	1,536	1,577	1,518	1,701	2,036	2,405	2,554	2,479	-2.9	
	Rumford	3,760	3,591	3,258	2,743	3,075	3,467	4,114	3,730	4,149	4,781	15.2	
	South Paris	2,800	2,983	3,189	2,793	3,513	4,040	4,453	4,633	5,160	4,826	-6.5	
	Sub Total	8,160	8,212	7,983	7,113	8,106	9,208	10,603	10,768	11,863	12,086	1.9	
DISTRICT 12:	•	5,107	4,891	4,440	4,632	4,744	4,290	4,528	5,273	5,762	5,329	-7.5	
	Skowhegan	9,248	7,738	8,304	8,669	8,676	9,176	9,424	10,715	11,234	10,963	-2.4	
	Sub Total	14,355	12,629	12,744	13,301	13,420	13,466	13,952	15,988	16,996	16,292	-4.1	
DISTRICT 13:	Dover-Foxcroft	2,856	3,019	3,061	3,048	3,318	3,463	4,224	4,487	4,287	4,384	2.3	
	Lincoln	3,361	3,274	3,168	3,227	3,061	3,085	3,710	4,373	4,326	4,091	-5.4	
	Millinocket	2,865	2,008	2,424	2,365	2,474	2,684	3,116	3,073	2,992	2,767	-7.5	
	Sub Total	9,082	8,301	8,653	8,640	8,853	9,232	11,050	11,933	11,605	11,242	-3.1	
	TOTAL	228,523	215,471	227,920	220,717	248,869	268,355	293,896	321,557	325,560	315,123	-3.2	

Footnotes appear at the end of this section.

DISTRICT COURT - TOTAL FILINGS IN THE TEN LARGEST COURT LOCATIONS: 1981 - FY'90

	1981	1982	1983	1984	<u>1985</u>	<u>1986</u>	1987	1988	FY'89	FY'90
Portland	40,290	37,361	44,344	41,057	45,141	56,110	58,257	67,714	67,054	63,579
Biddeford	17,653	14,625	16,631	18,115	21,415	22,360	25,927	30,382	30,476	24,986
Lewiston	17,320	16,850	17,834	17,875	22,961	20,968	23,928	24,291	24,046	23,226
Bangor	15,920	16,123	15,071	15,408	17,896	21,017	22,360	23,500	24,371	24,331
Augusta	15,336	14,387	13,345	13,454	17,285	18,460	20,330	20,583	19,375	18 230
York	9,314	9,191	11,803	13,178	14,918	14,122	14,753	15,989	16,543	17,252
Waterville	7,083	7,363	8,398	8,237	10,919	11,048	11,148	12,375	12,839	12,471
Brunswick	9,190	8,578	9,028	7,343	7,337	7,348	8,572	10,863	10,073	8,957
Skowhegan	9,248	7,738	8,304	8,669	8,676	9,176	9,424	10,715	11,234	10,963
Springvale	6,658	6,162	7,675	7,245	8,059	8,980	9,391	10,136	10,245	10,435
TOTAL	148,012	138,378	152,433	150,581	174,607	189,589	204,090	226,548	226,256	214,430
% of Total District Court										
Filings	64.8	64.2	66.9	68.2	70.2	70.6	69.4	70.5	69.5	68.1

TABLE DC-3

		1981	1982	1983	1094	1985	1026	1987	1988	EVIDO	FY'90	% CHG.
		1301	1302	1303	1984	1303	1986	1301	1300	FY'89	ETSU	<u>'89-'90</u>
DISTRICT 1:	Caribou	2,487	2,376	1,825	1,641	1,797	2,040	2,174	2,409	2,629	2,409	-8.4
	Fort Kent	935	671	646	447	496	508	461	400	363	508	39.9
	Madawaska	969	859	974	792	968	965	1,044	963	898	1,038	15.6
	Van Buren (a)	267	210	157	152	142	218	158	128	122	117	-4.1
	Sub Total	4,658	4,116	3,602	3,032	3,403	3,731	3,837	3,900	4,012	4,072	1.5
DISTRICT 2:	Houlton	3,702	3,198	2,516	2,108	2,097	2,231	2,509	2,743	2,868	2,843	-0.9
	Presque Isle	3,706	3,374	3,294	3,143	3,108	3,128	3,361	3,100	3,271	3,634	11.1
	Sub Total	7,408	6,572	5,810	5,251	5,205	5,359	5,870	5,843	6,139	6,477	5.5
DISTRICT 3:	Bangor	10,431	10,436	10,038	9,823	10,384	10,496	10,978	12,543	13,587	14,156	4.2
	Newport	1,902	1,659	1,814	1,788	1,799	1,949	2,339	2,689	2,689	3,102	15.4
	Sub Total	12,333	12,095	11,852	11,611	12,183	12,445	13,317	15,232	16,276	17,258	6.0
DISTRICT 4:	Calais	2,035	2,002	2,080	2,001	2,030	2,097	2,196	2,068	2,472	2,600	5.2
	Machias	1,656	2,078	2,041	1,878	2,040	2,551	1,880	2,050	2,195	2,043	-6.9
	Sub Total	3,691	4,080	4,121	3,879	4,070	4,648	4,076	4,118	4,667	4,643	-0.5
DISTRICT 5:	Bar Harbor	914	839	762	863	928	1,052	1,157	1,319	1,422	1,435	0.9
	Belfast (d)	3,067	2,937	2,700	2,388	2,847	2,993	3,027	3,396	3,655	3,568	-2.4
	Ellsworth	3,677	3,959	3,784	3,471	3,837	3,701	3,957	4,385	4,422	4,969	12.4
	Sub Total	7,658	7,735	7,246	6,722	7,612	7,746	8,141	9,100	9,499	9,972	5.0
DISTRICT 6:	Bath	3,592	3,282	3,095	2,549	2,616	2,753	3,173	3,286	3,282	3,749	14.2
	Brunswick	4,644	4,020	4,093	3,231	3,279	3,301	3,635	4,341	4,411	4,531	2.7
	Rockland	4,078	4,325	4,031	4,486	4,378	4,416	4,487	4,407	4,564	4,730	3.6
	Wiscasset	2,973	3,034	2,761	2,432	2,687	2,455	2,785	2,972	3,125	3,085	-1.3
	Sub Total	15,287	14,661	13,980	12,698	12,960	12,925	14,080	15,006	15,382	16,095	4.6

Footnotes appear at the end of this section.

DISTRICT COURT FILINGS-EXCLUDING "CIVIL VIOLATIONS AND TRAFFIC INFRACTIONS"

TABLE DC-3 (con't.) % CHG

												% CHG.
		<u> 1981</u>	1982	1983	1984	<u>1985</u>	1986	1987	<u>1988</u>	FY'89	FY'90	<u>'89-'90</u>
DISTRICT 7:	Augusta	9,563	7,728	7,752	7,365	8,256	9,448	9,045	10,059	10,334	10,318	-0.2
	Waterville	5,180	5,363	5,471	5,387	5,962	5,733	5,980	7,380	7,721	8,019	3.9
	Sub Total	14,743	13,091	13,223	12,752	14,218	15,181	15,025	17,439	18,055	18,337	1.6
DISTRICT 8:	Lewiston	12,081	11,260	10,267	9,290	11,009	10,509	12,433	12,783	13,473	13,569	0.7
	Sub Total	12,081	11,260	10,267	9,290	11,009	10,509	12,433	12,783	13,473	13,569	0.7
DISTRICT 9:	Bridgton	1,692	1,951	1,972	1,837	1,720	2,292	2,553	2,690	2,986	3,614	21.0
	Portland	24,130	21,673	23,526	21,551	23,315	25,119	28,042	29,939	31,167	31,113	-0.2
	Sub Total	25,822	23,624	25,498	23,388	25,035	27,411	30,595	32,629	34,153	34,727	1.7
DISTRICT 10:	Biddeford	9,058	8,796	8,986	9,419	11,233	10,892	12,541	13,531	14,002	12,724	-9.1
	Springvale	4,405	4,196	4,710	4,663	5,691	6.162	5,819	6,169	6,322	6,721	6.3
	York	5,927	5,986	7,310	7,391	8,125	7,275	6,922	8,744	9,399	9,290	-1.2
	Sub Total	19,390	18,978	21,006	21,473	25,049	24,329	25,282	28,444	29,723	28,735	-3.3
DISTRICT 11:	Livermore Falls	1,188	1,052	920	837	929	1,109	1,263	1,372	1,416	1,433	1.2
	Rumford	2,868	2,636	2,261	2,031	2,340	2,571	2,929	2,508	~ 2,632	3,078	16.9
	South Paris	2,334	2,468	2,646	2,108	2,810	3,102	3,493	3,332	3,802	3,717	-2.2
	Sub Total	6,390	6,156	5,827	4,976	6,079	6,782	7,685	7,212	7,850	8,228	4.8
DISTRICT 12:	: Farmington	3,019	3,077	2,794	2,919	3,047	2,908	3,016	3,255	3,604	3,437	-4.6
	Skowhegan	5,718	5,137	5,588	5,448	5,638	6,192	6,429	7,100	7,492	7,790	4.0
	Sub Total	8,737	8,214	8,382	8,367	8,685	9,100	9,445	10,355	11,096	11,227	1.2
DISTRICT 13	: Dover-Foxcroft	2,315	2,265	2,112	2,013	2,131	2,176	2,491	2,638	2,531	2,762	9.1
	Lincoln	1,352	1,470	1,283	1,291	1,215	1,316	1,637	1,734	1,812	1,775	-2.0
	Millinocket	1,901	1,371	1,561	1,559	1,533	1,345	1,600	1,456	1,533	1,791	16.8
	Sub Total	5,568	5,106	4,956	4,863	4,879	4,837	5,728	5,828	5,876	6,328	7.7
	STATE TOTAL	143,766	135,688	135,770	128,302	140,387	145,003	155,514	167,889	176,201	179,668	2.0

Footnotes appear at the end of this section.

DISTRICT COURT CASELOAD BY TYPE OF CASE		TABLE DC-4
	EII INCC	

				FILINGS							
STATE TOTAL	1981	1982	1983	1984	1985	1986	1987	1988	FY'89	FY'90	% CHANGE '89-'90
-General Civil	14,542	13,324	12,481	12,263	12,100	12,013	13,567	10,106	10,488	12,293	17.2
-Forcible Entry	n/a	3,022	3,150	2,903	-7.8						
-Land Use	n/a	132	158	148	-6.3						
-Money Judgments	5,530	4,705	4,463	3,883	3,801	3,758	3,519	4,245	4,148	4,552	9.7
-Small Claims	21,063	22,174	24,051	22,718	24,880	26,981	25,734	26,012	27,582	29,740	7.8
-Protection From Abuse	0	1,574	2,107	2,556	2,751	3,223	3,566	3,430	3,682	3,978	8.0
-Divorce	7,742	6,992	7,001	7,511	7,370	6,988	7,310	7,377	7,395	7,320	-1.0
-Protection From Harassment	n/a	2,974	3,393	2,217	-34.7						
-Other Family Matters	n/a	1,360	1,359	1,377	1.3						
-Protective Custody	n/a	554	580	506	-12.8						
-Mental Health	682	811	712	1,054	1,072	1,068	1,016	1,046	1,000	1,071	7.1
Sub Total	49,559	49,580	50,815	49,985	51,974	54,031	54,712	60,258	62,935	66,105	5.0
-Juvenile	3,864	3,405	3,240	3,065	3,896	3,840	4,224	4,717	5,070	5,082	0.2
-Criminal A,B,C	2,962	3,338	3,399	3,556	3,960	4,117	4,263	4,936	5,255	5,520	5.0
-Criminal D,E	26,521	27,287	27,017	27,418	32,998	34,096	29,439	30,430	32,030	34,588	8.0
-Traffic Criminal	60,860	52,078	51,291	44,278	47,559	48,917	62,876	67,548	70,911	68,373	-3.6
Sub Total	94,207	86,108	84,947	78,317	88,413	90,970	100,802	107,631	113,266	113,563	0.3
-Civil Violations/Traffic Inf.	84,757	79,783	92,158	92,415	108,482	123,354	138,382	153,668	149,359	135,455	-9.3
TOTAL	228,523	215,471	227,920	220,717	248,869	268,355	293,896	321,557	325,560	315,123	-3.2

NOTES:

In late September 1987, a law became effective establishing a new "Protection from Harassment" type of case. During the October through December 1987 period, a total of 429 protection from harassment cases were filed and 288 disposed. They are included in the "civil" category in 1987 but are separately reported in 1988.

Prior to 1988, FORCIBLE ENTRY, LAND USE, PROTECTION FROM HARASSMENT, OTHER FAMILY MATTERS (paternity, emancipation, support of children of unmarried parents), and PROTECTIVE CUSTODY, were included in the GENERAL CIVIL category. As a result, increased numbers of dispositions (perhaps greater than filings listed in these particular cases) may appear in these case types. This is because they are recorded as disposed by their specific type in 1988, but previously recorded as filed under the general civil category in 1987. Similarly, the number of filings and dispositions in the general civil category are lower than in previous years, since many case types previously included are now being recorded in a separate category.

Family abuse filings and dispositions were counted in the "General Civil" category in 1981.

DISTRICT COURT CASELOAD BY TYPE OF CASE			TABLE DC-4
	DISPOSITIONS	ranger in the second of the se	(con't.)
			% CHANGE

			្រស	SPOSITIONS				· •			(con't.) % CHANGE
STATE TOTAL	<u>1981</u>	1982	1983	1984	1985	1986	1987	1988	FY'89	EA.80	<u>'89-'90</u>
-General Civil	15,063	14,034	12,781	12,829	11,997	11,940	12,461	10,428	9,441	11,056	17.1
-Forcible Entry	n/a	n/a	n/a	n/a	n/a	n/a	n/a	2,702	2,671	2,449	-8.3
-Land Use	n/a	n/a	n/a	n/a	n/a	n/a	n/a	56	92	110	19.6
-Money Judgments	5,717	4,590	4,365	3,593	3,103	4,165	4,335	4,927	4,195	3,397	-19.0
-Small Claims	18,713	20,694	23,093	20,977	22,616	24,050	24,076	23,908	24,240	27,090	11.8
-Protection From Abuse	0	1,422	1,954	2,064	2,274	2,819	3,202	2,945	3,243	3,498	7.9
-Divorce	8,454	6,751	6,990	6,840	7,243	6,661	7,238	7,253	7,301	6,354	-13.0
-Protection From Harassment	n/a	n/a	n/a	n/a	n/a	n/a	n/a	2,464	2,941	2,003	-31.9
-Other Family Matters	n/a	n/a	n/a	n/a	n/a	n/a	n/a	764	885	768	-13.2
-Protective Custody	n/a	n/a	n/a	n/a	n/a	n/a	n/a	396	397	392	-1.3
-Mental Health	737	760	722	990	1,030	1,104	947	781	713	1,006	41.1
Sub Total	48,684	48,251	49,905	47,293	48,263	50,739	52,259	56,624	56,119	58,123	3.6
-Juvenile	3,795	3,148	3,325	2,920	3,276	3,392	3,379	4,073	4,453	4,544	2.0
-Criminal A,B,C	2,971	3,120	3,137	3,113	3,612	3,593	3,866	4,149	4,620	4,786	3.6
-Criminal D,E	26,368	27,646	26,915	24,664	28,128	29,506	25,692	27,279	29,151	33,521	15.0
-Traffic Criminal	58,420	52,827	51,813	44,071	45,979	47,186	57,647	64,066	67,902	66,772	-1.7
Sub Total	91,554	86,741	85,190	74,768	80,995	83,677	90,584	99,567	106,126	109,623	3.3
-Civil Violations/Traffic Inf.	85,996	80,261	89,417	91,173	106,395	122,429	134,713	150,300	148,024	137,658	-7.0
TOTAL	226,234	215,253	224,512	213,234	235,653	256,845	277,556	306,491	310,269	305,404	-1.6

NOTES:

In late September 1987, a law became effective establishing a new "Protection from Harassment" type of case. During the October through December 1987 period, a total of 429 protection from harassment cases were filed and 288 disposed. They are included in the "civil" category in 1987 but are separately reported in 1988.

Prior to 1988, FORCIBLE ENTRY, LAND USE, PROTECTION FROM HARASSMENT, OTHER FAMILY MATTERS (paternity, emancipation, support of children or unmarried parents), and PROTECTIVE CUSTODY, were included in the GENERAL CIVIL category. As a result, increased numbers of dispositions (perhaps greater than filings listed in these particular cases) may appear in these case types. This is because they are recorded as disposed by their specific type in 1988, but previously recorded as filed under the general civil category in 1987. Similarly, the number of filings and dispositions in the general civil category are lower than in previous years, since many case types previously included are now being recorded in a separate category.

Family abuse filings and dispositions were counted in the "General Civil" category in 1981.

																			TAB	LE DC-4
DISTRICT I CARIBOU	1981	1982	1983	FILINGS 1984	1985	1986	1987	1988	EY'89	FY'90	1981	1982	DISI 1983	POSITIOI 1984	1985	1986	1987	1988	FY'89	(con't.) FY'90
SARONA	1801	1302	1000	1404	1802	1500	1441	1500	L1.98	CLAA	1401	1946	1303	1904	1803	1700	TAAT	1700	1.1.04	LLEX
General Civil	279	290	228	233	260	223	304	221	263	218	284	320	275	253	277	228	253	266	260	238
Forcible Entry	n/a	n/a	n/a	n/a	n/a	ភ/a	n/a	6	13	32	n/a	n/a	n/a	n/a	n/a	n/a	n/a	4.	8	26
and Use	n/a	n/a	n/a	n/a	n/a	n/a	n/a	0	0 -	1	n/a	n/a	n/a	n/a	n/a	n/a	n/a	- 0	. 0	1
Aoney Judgments	141	132	120	115	148	105	114	107	146	108	142	139	123	103	137	86	114	88	123	115
mall Claims	472	453	366	366	404	643	546	648	- 710	553	495	479	398	342	380	618	539	606	706	598
rotection From Abuse	0	28	36	31	54	39	60	40	37	42	0	20	26	27	50	59	56	39	46	39
livorce	195	196	199	199	165	190	187	189	224	181	197	204	199	193	157	184	187	186	210	183
rotection From Harassment	n/a	n/a	n/a	n/a	n/a	n/a	n/a	80	111	58	n/a	n/a	n/a	n/a	n/a	n/a	n/a	78	90	63
ther Family Matters	n/a	n/a	n/a	n/a	n/a	n/a	n/a	44	34	38	n/a	n/a	n/a	n/a	n/a	n/a	n/a	30	36	23
Protective Custody	⊤n/a	n/a	n/a	n/a	n/a	n/a	n/a	13	15	- 13	n/a	n/a	n/a	n/a	n/a	n/a	n/a	16	17	. 16
Aentai Health	0	0	2	. 0	0	. 0	0	. 0	0	0	0	.0	0	- 0.	O	0	0	0	0	0
Sub Total	1,087	1,107	951	944	1,031	1,200	1,211	1,348	1,553	1,244	1,118	1,162	1,021	918	1,001	1,175	1,149	1,313	1,496	1,302
uvenile	60	70	58	54	60	59	53	77	76	61	85	63	62	57	52	56	50	70	72	52
riminal A,B,C	41	26	28	26	32	52	38	79	63	85	50	32	28	29	29	46	36	67	66	73
riminal D.E	388	304	200	183	178	225	350	369	342	433	37.1	300	213	181	179	234	329	345	316	385
raffic Criminal	911	869	588	434	496	504	522	536	595	586	932	867	569	398	485	531	523	525	572	544
Sub Total	1,400	1,269	874	697	766	840	963	1,061	1,076	1,165	1,438	1,262	872	. 665	745	867	938	1,007	1,026	1,054
civil Violations/Traffic Inf.	972	1,201	984	887	829	1,020	1,009	1,218	1,424	1,368	983	1,185	915	833	800	967	989	1,182	1,381	1,347
TOTAL	3,459	3,577	2,809	2,528	2,626	3,060	3,183	3,627	4,053	3,777	3,539	3,609	2,808	2,416	2,546	3,009	3,076	3,502	3,903	3,703
*																				
DISTRICT I FORT.KENT	1981	1982	1983	FILINGS 1984	1985	1986	1987	1988	FY'89	FY'90	1981	1982	1983	POSITIO 1984		1986	1987	1988	FY'89	FY'90
					-															****
General Civil]									
Forcible Entry																				
and Use																				
Money Judgments Small Claims Protection From Abuse		CIVIL CAS	ES ARE N	OT HAND	LED IN FO	ART KENT						CIVIL CAS	ES ARE N	OT HAND	LED IN FO	RT KENT				
Sivorce Light VD056																				
rotection From Harassment																				
Other Family Matters																				
Protective Custody																				
Wental Health											1 .									
											İ									
Sub Total																				
luvenile	8	13	10	6	20	15	18	42	25	22	1	12	12	3	13	17	.18	21	24	31
Criminal A,B,C	11	19	14	7	9	15	. 7	11	7	1.4	11	18	12	4	9	11	8	10	_	12
Criminal D.E Traffic Criminal	387 529	337 302	253 369	170 264	160 307	182 296	174 262	138 209	132	222 250	390 494	312 300	250 354	170 257	144 308	183 292	167 261	134 160		192 227
													- 77 -							
Sub Total	935	671	646	447	496	508	461	400	363	508	896	642	628	434	474	503	454	325		462
Civil Violations/Traffic Inf.	883	583	591	510	620	433	471	612	569	505	692	544	575	486	629	413	469	570	545	490
TOTAL	1,618	1,234	1,237	957	1,116	941	932	1,012	932	1,013	1,588	1,186	1,203	920	1,103	- 916	923	895	856	952

DISTRICT (en moc															TAB	LE DC-4	
MADAWASKA	1981	1982	1983	FILINGS 1984	1985	1986	1987	1988	FY'89	FY'90	1001	1000		POSITIO					·	(con't.)	
	1831	7444	7.5.5	1473	1677	1. <u>\$ 6.8</u>	1551	1500	LIGE	LIAN	1981	1982	1983	1984	1985	1986	1987	1988	FY'89	EX.60	
General Civil	181	173	149	128	123	166	226	143	164	174	129	114	176	149	142	165	178	179	203	203	
Forcible Entry	n/a	n/a	n/a	n/a	n/a	n/a	n/a	7	9	7	n/a	n/a	n/a	n/a	n/a	n/a	n/a	- 8	10	10	
Land Use	n/a	n/a	n/a	n/a	n/a	n/a	n/a	0	0	0	n/a	n/a	n/a	n/a	n/a	n/a	n/a	ō	0	0	
Money Judgments	134	91	76	46	62	50	66	73	61	57	119	97	73	86	71	89	75	7.1	81	48	
Small Claims	289	272	306	310	439	419	335	321	317	388	228	254	239	201	349	342	292	261	256		
Protection From Abuse	0	0	3	4	13	22	20	12	22	20	0	0	3	4	14	23	19	16		308	
Divorca	55	58	51	53	79	57	75	64	50	66	71	61	64	77	85	52°	73	75	17	22	
Protection From Harassment	n/a	n/a	n/a	n/a	n/a	n/a	n/s	18	15	19	n/a	n/a	n/a	n/ai	n/a				81	67	
Other Family Matters	n/a	n/a	n/a	n/a	n/a	n/a	n/a	25	13	- 4	n/a	n/a	n/a			n/a	n/a	16	17	19	
Protective Custody	n/a	n/a	n/a	n/a	n/a	n/a	n/a	10	10	17	n/a	n/a	n/a	n/a	n/a	n/a	n/a	29	24	.10	
Mental Health	0	0		0	0	0		. 0	0	Ó	110	117 et.	11/4	n/a 0	n/a 0	n/a 0	n/a 0	5	7	20	
			-	-		•	•	•						U	U	U	U	. 0 -	0	0	
Sub Total	659	594	585	541	716	714	722	673	. 661	752	547	526	555	517	661	671	635	. 660	696	707	
Juvenile	-										1										
Criminal A.B.C	7	23	26	27	22	28	- 22	. 19	20	31	7	28	25	25	25	26	. 24	19	17	30	
Criminal D.E		- 11	13	12	11	4	5	9	17	15	11	11	11	12	11	4	5	7	7-	7	
	185	111	140	88	100	144	215	146	115	123	181	111	131	92	100	144	215	121	85	104	
Traffic Criminal	107	120	210	124	115	77	80	116	85	117	108	120	202	129	119	77	80	106	79	99	
Sub Total	310	265	389	251	252	251	322	290	237	286	307	270	369	258	255	251	324	253	188	240	
Civil Violations/Traffic Inf.	489	453	321	278	467	525	487	. 417	433	327	487	452	318	286	467	525	487	391	406	332	
TOTAL	1,458	1,312	1.295	1,070	1,435	1,490	1,531	1,380	1,331	1.365	1										
10172	., 100	1,012	1,230	1,070	1,433	1,480	1,551	1,360	1,331	1,355	1,341	1,248	1,242	1,061	- 1,383	1,447	1,446	1,304	1,290	1,279	
DISTRICT I	4			FILINGS					<u>.</u>				DIS	POSITION	NS						
VAN BUREN (a)	1981	1982	1983	1984	<u> 1985</u>	1986	1987	1988	FY'89	FY'90	1981	1982	1983	1984	1985	1956	1987	1988	FY'89	EY'90	
General Civil											1										
Forcible Entry				-																	
Land Use																					
Money Judgments																					
Small Claims		HVIL CASE	ER ARKE NO	OT HANDI	ED IN VAI	N RUDEN					1 ^	NA CACE	C ADE M	T I I A A I DA							
Protection From Abuse						1 001 1011					"	IVIL CASE	O VUE IAC	JI HANUL	ED IM AW	A BOHEN					
Divorce											1										
Protection From Harassment																					
Other Family Matters																					
Protective Custody											1										
Mental Health																					
Sub Total																					
Juvenile	4	12	. 11	7	2	3	18		ò			10		_		_					
Criminal A.B.C	31	24	51	49	39	- 58	30	1 20	3	" 0 9	4	12	11	5	1	1	6	. 1	. 0.	. 0	
Criminal D.E	124	7.8	47	66	59	98				-	31	40	46	31	30	49	20	12	0	7	
Traffic Criminal	108	98	48	30	42	59	68 42	60 47	52 67	48	124	68	54	46	51	83	53	33	31	37	
	. 100	•0	40	30	72	38	74	47	87	60	107	98	58	29	. 37	54	31	36	59	50	
Sub Total	287	210	157	152	142	218	158	128	122	117	266	218	169	. 111	119	187	110	82	90	94	
											1										
Civil Violations/Traffic Inf.	232	135	144	128	128	172	105	99	152	261	230	132	165	114	123	172	117	95	135	240	
Civil Violations/Traffic Inf.	232 499	135 345	144 301	128 280	128 270	172 390	105 263	99 227	152 274	261 378	230 496	132 350	165 334	114 225	123 242	172 359	117 227	95 178	135 225	240 334	

DISTRICT II HOULTON (c)	1981	1982	1983	FILINGS	1985	1986	1987	1988	FY'89	FY'90	1981	1982	DIS 1983	POSITIO		4000	4000			LE DC-4 (con't.)	
							111	TEXE		TTXX	1441	TEAR	1000	1984	1985	1986	1987	1988	FY'89	EA.80	
General Civil	319	336	307	274	219	196	247	119	116	155	334	333	267	249	245	240	223	109	106	134	
Forcible Entry	n/a	n/a	n/a	n/a	n/a	n/a	n/a	20	24	21	n/a	n/a	n/a	n/a	n/a	n/a	n/a	22	26	21	
Land Use	n/a	n/a	n/a	n/a	n/a	n/a	n/a	0	2	Ö	n/a	n/a	n/a	n/a	n/a	n/a	n/a	0	2		
Money Judgments	190	150	173	134	126	73	- 90	. 50	51	74	135	93	102	95	90	62	58	39	_		
Small Claims	453	416	403	422	519	482	379	558	505	591	403	344	377	389	462				43	50	
Protection From Abuse	0	11	25	17	42	45	. 42	65	72	64	1 700	2	14	9		460	348	451	433	536	
Divorce	103	103	95	95	103	107	121	108	118	94	91	98	101	_	-19	28	38	57	65	58	
Protection From Harassment	n/a	n/a	n/a	n/a	n/a	n/a	n/a	63	77	29	n/a			87	93	89	87	91	111	111	
Other Family Matters	n/a	n/a	n/a	n/a	n/a	n/a	n/a	36	28	28		n/a	n/a	n/a	n/a	n/a	n/a	61	80	23	
Protective Custody	n/a	n/a	n/a	n/a	n/a	n/a	n/a	17			n/a	n/a	n/a	n/a	n/a	n/a	n/a	25	33	20	
Mental Health	0		0			0	11/4	. '6	32 0	21	n/a	n/a	n/a	n/a	n/a	n/a	n/a	5	7	26	
monta Houter				Ū	U	U	U	U	Ü	- 0	0	0	0	0	0	. 0	. 0	. 0	. 0	. 0	
Sub Total	1,065	1,016	1,003	942	1,009	903	879	1,036	1,025	1,077	963	870	861	829	909	879	752	860	906	979	
Juvenile	119	84	58	32	41	62	43	40	35	68	92	90	41	33	33	55	40	40	30	47	
Criminal A,B,C	84	68	48	54	52	47	43	47	57	82	76	55	48	44	55	44	31	51	. 57	74	
Criminal D,E	908	531	443	501.	404	359	371	417	469	527	876	415	455	460	433	340	344	387	439	496	
Traffic Criminal	1,526	1,501	964	579	591	860	1,173	1,203	1,282	1,089	1,520	1,476	1.134	599	566	851	1,119	1,144	1,264	992	
Cub Taket	0.007	0.400	4.540										•				.,	1,174	1,204	332	
Sub Total	2,637	2,182	1,513	1,166	1,088	1,328	1,630	1,707	1,843	1,766	2,564	2,036	1,678	1,136	1,087	1,290	1,534	1,822	1,790	1,609	
Civil Violations/Traffic Inf.	2,161	1,432	1,279	1,075	1,173	1,408	1,509	1,803	1,649	1,398	2,090	1,474	1,329	1,093	1,207	1,307	1,498	1,809	1,694	1,348	
TOTAL	5,863	4,630	3,795	3,183	3,270	3,639	4,018	4,546	4,517	4,241	5,617	4,380	3,868	3,058	3,203	3,476	3,784	4,291	4,390	3,936	
											ŀ										
DICTRICT II			_																		
DISTRICT II	. 4004	4000		FILINGS	-								DIS	POSITIO	NS						
DISTRICT II PRESQUE ISLE	1981	1982	1983	FILINGS 1984	1985	1986	1987	1988	<u>FY'89</u>	FY'90	1981	1982	DIS 1983	POSITION 1984	NS 1985	1986	1987	1988	FY'89	EY.80	
	1981 762	1982 753			<u>1985</u> 486	1986 473	1987 632	1988 393	FY'89 458	FY'90 370	1981 580		1983	1984	1985						
PRESQUE ISLE General Civil Forcible Entry			1983	1984							580	718	1983 660	1984 628	<u>1985</u> 551	458	444	455	383	393	
PRESQUE ISLE General Civil	762	753	1983 646	1984 594	486	473	632	393	458 45	370	580 n/a	718 n/a	1983 660 n/a	1984 628 n/a	1985 551 n/a	458 n/a	444 n/a	455 42	383	393 56	
PRESQUE ISLE General Civil Forcible Entry	762 n/a	753 n/a	1983 646 n/a	1984 594 n/a	486 n/a	473 п/в	632 n/a	393 55 3	458 45 2	370 71 1	580 n/a n/a	718 n/a n/a	1983 660 n/a n/a	1984 628 n/a n/a	1985 551 n/a n/a	458 n/a n/a	444 n/a n/a	455 42 2	383 36 2	393 56 1	
PRESQUE ISLE General Civil Forcible Entry Land Use	762 n/a n/a	753 n/a n/a	1983 646 n/a n/a	1984 594 n/a n/a	486 n/a n/a	473 n/a n/a	632 n/a n/a	393 55	458 45 2 199	370 71 1 234	580 n/a n/a 401	718 n/a n/a 351	1983 660 n/a n/a 371	1984 628 n/a n/a 289	1985 551 n/a n/a 282	458 n/a n/a 182	444 n/a n/a 205	455 42 2 249	383 36 2 205	393 56 1 226	
PRESQUE ISLE General Civil Forcible Entry Land Use Money Judgments	762 n/a n/a 410	753 n/a n/a 358	1983 646 n/a n/a 370	1984 594 n/a n/a 293	486 n/a n/a 286	473 n/a n/a 212	632 n/a n/a 214 705	393 55 3 264 539	458 45 2 199 542	370 71 1 234 780	580 n/a n/a 401 341	718 n/a n/a 351 258	1983 660 n/a n/a 371 321	1984 628 n/a n/a 289 398	1985 551 n/a n/a 282 403	458 n/a n/a 182 535	444 n/a n/a 205 606	455 42 2 249 452	383 36 2 205 404	393 56 1 226 558	
PRESCUE ISLE General Civil Forcible Entry Land Use Money Judgments Small Claims	762 n/a n/a 410 338	753 n/a n/a 358 333	1983 646 n/a n/a 370 404 24	594 n/a n/a 293 494 39	486 n/a n/a 286 455 37	473 n/a n/a 212 659 57	632 n/a n/a 214 705 69	393 55 3 264 539 46	458 45 2 199 542 32	370 71 1 234 780 68	580 n/a n/a 401 341	718 n/a n/a 351 258 22	1983 660 n/a n/a 371 321 24	1984 628 n/a n/a 289 398 32	1985 551 n/a n/a 282 403 38	458 n/a n/a 182 535 57	444 n/a n/a 205 606 58	455 42 2 249 452 40	383 36 2 205 404 32	393 56 1 226 558 65	
PRESCUE ISLE General Civil Forcible Entry Land Use Money Judgments Small Claims Protection From Abuse	762 n/a n/a 410 338	753 n/a n/a 358 333 25	1983 646 n/a n/a 370 404 24 157	594 n/a n/a 293 494 39	486 n/a n/a 286 455 37 152	473 n/a n/a 212 659 57 167	632 n/a n/a 214 705 69 135	393 55 3 264 539 46 142	458 45 2 199 542 32 124	370 71 1 234 780 68 179	580 n/a n/a 401 341 0 170	718 n/a n/a 351 258 22	1983 660 n/a n/a 371 321 24 164	1984 628 n/a n/a 289 398 32 130	1985 551 n/a n/a 282 403 38 137	458 n/a n/a 182 535 57	444 n/a n/a 205 606 58 129	455 42 2 249 452 40 124	383 36 2 205 404 32 138	393 56 1 226 558 65	
PRESCUE ISLE General Civil Forcible Entry Land Use Money Judgments Small Claims Protection From Abuse Divorce Protection From Harassment	762 n/a n/a 410 338 0 177	753 n/a n/a 358 333 25 148 n/a	1983 646 n/a n/a 370 404 24 157 n/a	594 n/a n/a 293 494 39 172 n/a	486 n/a n/a 286 455 37 152 n/a	473 n/a n/a 212 659 57 167 n/a	632 n/a n/a 214 705 69 135 n/a	393 55 3 264 539 46 142	458 45 2 199 542 32 124 86	370 71 1 234 780 68 179 50	580 n/a n/a 401 341 0 170 n/a	718 n/a n/a 351 258 22 131 n/a	1983 660 n/a n/a 371 321 24 164 n/a	1984 628 n/a n/a 289 398 32 130 n/a	1985 551 n/a n/a 282 403 38 137 n/a	458 n/a n/a 182 535 57 134 n/a	444 n/a n/a 205 606 58 129 n/a	455 42 2 249 452 40 124 71	383 36 2 205 404 32 138 68	393 56 1 226 558 65 129 58	
PRESQUE ISLE General Civil Forcible Entry Land Use Money Judgments Small Claims Protection From Abuse Divorce Protection From Harassment Other Family Matters	762 n/a n/a 410 338 0 177 n/a n/a	753 n/a n/a 358 333 25 148 n/a	1983 646 n/a n/a 370 404 24 157 n/a n/a	594 n/a n/a 293 494 39 172 n/a n/a	486 n/a n/a 286 455 37 152 n/a	473 n/a n/a 212 659 57 167 n/a n/a	632 n/a n/a 214 705 69 135 n/a	393 55 3 264 539 46 142 77 47	458 45 2 199 542 32 124 86 42	370 71 1 234 780 68 179 50	580 n/a n/a 401 341 0 170 n/a n/a	718 n/a n/a 351 258 22 131 n/a n/a	1983 660 n/a n/a 371 321 24 164 n/a n/a	1984 628 n/a n/a 289 398 32 130 n/a n/a	1985 551 n/a n/a 282 403 38 137 n/a n/a	458 n/a n/a 182 535 57 134 n/a	444 n/a n/a 205 608 58 129 n/a n/a	455 42 2 249 452 40 124 71	383 36 2 205 404 32 138 68	393 56 1 226 558 65 129 58 30	
PRESCUE ISLE General Civil Forcible Entry Land Use Money Judgments Small Claims Protection From Abuse Divorce Protection From Harassment Other Family Matters Protective Custody	762 n/a n/a 410 338 0 177 n/a n/a	753 n/a n/a 358 333 25 148 n/a	1983 646 n/a n/a 370 404 24 157 n/a n/a	594 n/a n/a 293 494 39 172 n/a n/a	486 n/a n/a 286 455 37 152 n/a n/a	473 n/a n/a 212 859 57 167 n/a n/a	632 n/a n/a 214 705 69 135 n/a n/a	393 55 3 264 539 46 142 77 47	458 45 2 199 542 32 124 86 42	370 71 1 234 780 68 179 50 36 16	580 n/a n/a 401 341 0 170 n/a n/a	718 n/a n/a 351 258 22 131 n/a n/a	1983 660 n/a n/a 371 321 24 164 n/a n/a	1984 628 n/a n/a 289 398 32 130 n/a n/a	1985 551 n/a n/a 282 403 38 137 n/a n/a	458 n/a n/a 182 535 57 134 n/a n/a	444 n/a n/a 205 606 58 129 n/a n/a	455 42 2 249 452 40 124 71 24	383 36 2 205 404 32 138 68 29	393 56 1 226 558 65 129 58 30	
PRESQUE ISLE General Civil Forcible Entry Land Use Money Judgments Small Claims Protection From Abuse Divorce Protection From Harassment Other Family Matters	762 n/a n/a 410 338 0 177 n/a n/a	753 n/a n/a 358 333 25 148 n/a	1983 646 n/a n/a 370 404 24 157 n/a n/a	594 n/a n/a 293 494 39 172 n/a n/a	486 n/a n/a 286 455 37 152 n/a	473 n/a n/a 212 659 57 167 n/a n/a	632 n/a n/a 214 705 69 135 n/a	393 55 3 264 539 46 142 77 47	458 45 2 199 542 32 124 86 42	370 71 1 234 780 68 179 50	580 n/a n/a 401 341 0 170 n/a n/a	718 n/a n/a 351 258 22 131 n/a n/a	1983 660 n/a n/a 371 321 24 164 n/a n/a	1984 628 n/a n/a 289 398 32 130 n/a n/a	1985 551 n/a n/a 282 403 38 137 n/a n/a	458 n/a n/a 182 535 57 134 n/a	444 n/a n/a 205 608 58 129 n/a n/a	455 42 2 249 452 40 124 71	383 36 2 205 404 32 138 68	393 56 1 226 558 65 129 58 30	
PRESCUE ISLE General Civil Forcible Entry Land Use Money Judgments Small Claims Protection From Abuse Divorce Protection From Harassment Other Family Matters Protective Custody	762 n/a n/a 410 338 0 177 n/a n/a	753 n/a n/a 358 333 25 148 n/a	1983 646 n/a n/a 370 404 24 157 n/a n/a	594 n/a n/a 293 494 39 172 n/a n/a	486 n/a n/a 286 455 37 152 n/a n/a	473 n/a n/a 212 859 57 167 n/a n/a	632 n/a n/a 214 705 69 135 n/a n/a	393 55 3 264 539 46 142 77 47	458 45 2 199 542 32 124 86 42	370 71 1 234 780 68 179 50 36 16	580 n/a n/a 401 341 0 170 n/a n/a	718 n/a n/a 351 258 22 131 n/a n/a	1983 660 n/a n/a 371 321 24 164 n/a n/a	1984 628 n/a n/a 289 398 32 130 n/a n/a	1985 551 n/a n/a 282 403 38 137 n/a n/a	458 n/a n/a 182 535 57 134 n/a n/a	444 n/a n/a 205 606 58 129 n/a n/a	455 42 2 249 452 40 124 71 24	383 36 2 205 404 32 138 68 29	393 56 1 226 558 65 129 58 30	
General Civil Forcible Entry Land Use Money Judgments Small Claims Protection From Abuse Divorce Protection From Harassment Other Family Matters Protective Custody Mental Health Sub Total Juvenile	762 n/a 410 338 0 177 n/a n/a 0	753 n/a n/a 358 333 25 148 n/a n/a 1,617	1983 646 n/a n/a 370 404 24 157 n/a n/a 0	1984 594 n/a 193 494 39 172 n/a n/a 0	486 n/a n/a 286 455 37 152 n/a n/a 0	473 n/a n/a 212 659 57 167 n/a n/a 0	632 n/a n/a 214 705 69 135 n/a n/a	393 55 3 264 539 46 142 77 47 13	458 45 2 199 542 32 124 86 42 14	370 71 1 234 780 68 179 50 36 16 2	580 n/a n/a 401 341 0 170 n/a n/a n/a	718 n/a n/a 351 258 22 131 n/a n/a n/a	1983 660 n/a n/a 371 321 24 164 n/a n/a 0	1984 628 n/a n/a 289 398 32 130 n/a n/a 0	1985 551 n/a 1/a 282 403 38 137 n/a n/a 0	458 n/a n/a 182 535 57 134 n/a n/a 0	444 n/a n/a 205 606 58 129 n/a n/a 0	455 42 2 249 452 40 124 71 24 16 0	383 36 2 205 404 32 138 68 29 6	393 56 1 226 558 65 129 58 30 13 2	
General Civil Forcible Entry Land Use Money Judgments Small Claims Protection From Abuse Divorce Protection From Harassment Other Family Matters Protective Custody Mental Health Sub Total Juvenile Criminal A,B,C	762 n/a n/a 410 338 0 177 n/a n/a 0	753 n/a n/a 358 333 25 148 n/a n/a	1983 646 n/a n/a 370 404 24 157 n/a n/a n/a	1984 594 n/a n/a 293 494 39 172 n/a n/a 0	486 n/a n/a 286 455 37 152 n/a n/a 0	473 n/a n/a 212 859 57 167 n/a n/a 0	632 n/a n/a 214 705 69 135 n/a n/a 0	393 55 3 264 539 46 142 77 47 13 0	458 45 2 199 542 32 124 86 42 14 7	370 71 1 234 780 68 179 50 36 16 2	580 n/a n/a 401 341 0 170 n/a n/a n/a 0 1,492	718 n/a n/a 351 258 22 131 n/a n/a n/a 0	1983 660 n/a n/a 371 321 24 164 n/a n/a 0	1984 628 n/a 289 398 32 130 n/a n/a 0	1985 551 n/a n/a 282 403 38 137 n/a n/a 0	458 n/a n/a 182 535 57 134 n/a n/a 0	444 n/a n/a 205 606 58 129 n/a n/a 0	455 42 2 249 452 40 124 71 24 16 0	383 36 2 205 404 32 138 68 29 6 0	393 56 1 226 558 65 129 58 30 13 2	
General Civil Forcible Entry Land Use Money Judgments Small Claims Protection From Abuse Divorce Protection From Harassment Other Family Matters Protective Custody Mental Health Sub Total Juvenile	762 n/a 410 338 0 177 n/a n/a 0	753 n/a n/a 358 333 25 148 n/a n/a 1,617	1983 646 n/a n/a 370 404 24 157 n/a n/a 0	1984 594 n/a 293 494 39 172 n/a n/a 0	486 n/a 286 455 37 152 n/a n/a 0	473 n/a n/a 212 859 57 167 n/a n/a n/a 0 1,568	632 n/a n/a 214 705 69 135 n/a n/a 0	393 55 3 264 539 46 142 77 47 13 0	458 45 2 199 542 32 124 86 42 14 7	370 71 1 234 780 68 179 50 36 16 2	580 n/a n/a 401 341 0 170 n/a n/a n/a 0 1,492	718 n/a n/a 351 258 22 131 n/a n/a n/a 0 1,480	1983 660 n/a n/a 371 321 24 164 n/a n/a 0 1,540	1984 628 n/a n/a 289 398 32 130 n/a n/a 0 1,477 37 55	1985 551 n/a 282 403 38 137 n/a n/a 0 1,411	458 n/a n/a 182 535 57 134 n/a n/a 0 1,366	444 n/a n/a 205 606 58 129 n/a n/a n/a 0	455 42 249 452 40 124 71 24 16 0	383 36 2 25 404 32 138 68 29 6 0	393 56 1 226 558 65 129 58 30 13 2	
General Civil Forcible Entry Land Use Money Judgments Small Claims Protection From Abuse Divorce Protection From Harassment Other Family Matters Protective Custody Mental Health Sub Total Juvenile Criminal A,B,C	762 n/a 410 338 0 177 n/a n/a 0 1,687	753 n/a n/a 358 333 25 148 n/a n/a 1,617	1983 646 n/a 370 404 24 157 n/a n/a 0 1,601 58	1984 594 n/a 293 494 39 172 n/a n/a 0 1,592	486 n/a n/a 286 455 37 152 n/a n/a 0 1,416	473 n/a n/a n/a 212 659 57 167 n/a n/a n/a 0 1,568	632 n/a n/a 214 705 69 135 n/a n/a 0	393 55 3 264 539 46 142 77 47 13 0	458 45 2 199 542 32 124 86 42 14 7	370 71 1 234 780 68 179 50 36 16 2 1,807	580 n/a n/a 401 341 0 170 n/a n/a n/a 0 1,492 73 50	718 n/a n/a 351 258 22 131 n/a n/a 0	1983 660 n/a n/a 371 321 24 164 n/a n/a 0	1984 628 n/a 289 398 32 130 n/a n/a 0	1985 551 n/a n/a 282 403 38 137 n/a n/a 0	458 n/a n/a 182 535 57 134 n/a n/a 0	444 n/a n/a 205 606 58 129 n/a n/a 0	455 42 2 249 452 40 124 71 24 16 0	383 36 2 205 404 32 138 68 29 6 0	393 56 1 226 558 65 129 58 30 13 2	
General Civil Forcible Entry Land Use Money Judgments Small Claims Protection From Abuse Divorce Protection From Harassment Other Family Matters Protective Custody Mental Health Sub Total Juvenile Criminal A,B,C Criminal D,E	762 n/a 410 338 0 177 n/a n/a n/a 7 82 35 676	753 n/a 1/a 358 333 25 148 n/a n/a 1,617 70 60 516	1983 646 n/a 370 404 24 157 n/a n/a 0 1,601 58 70 605	1984 594 n/a 293 494 39 172 n/a n/a 0 1,592 11 64 512	486 n/a n/a 286 455 37 152 n/a n/a 0 1,416	473 n/a n/a 212 859 57 167 n/a n/a n/a 0 1,568 59 75	632 n/a n/a 214 705 69 135 n/a n/a 0 1,755	393 55 3 264 539 46 142 77 47 13 0	458 45 2 199 542 32 124 86 42 14 7 1,551	370 71 1 234 780 68 179 50 36 16 2 1,807 99 102 576	580 n/a n/a 401 341 0 170 n/a n/a 0 1,492 73 50 636	718 n/a n/a 351 258 22 131 n/a n/a n/a 0 1,480 62 59 622	1983 660 n/a 371 321 24 164 n/a n/a 0 1,540 57 64 586	1984 628 n/a n/a 289 398 32 130 n/a n/a 0 1,477 37 55 525	1985 551 n/a 282 403 38 137 n/a n/a 0 1,411	458 n/a n/a 182 535 57 134 n/a n/a n/a 0 1,966	444 n/a n/a 205 606 58 129 n/a n/a n/a 0 1,442 60 74 498	455 42 249 452 40 124 71 24 16 0 1,475	383 36 2 205 404 32 138 68 29 6 0 1,303 50 72 508 934	393 56 1 226 558 65 129 58 30 13 2 1,531 67 86 518 1,016	
General Civil Forcible Entry Land Use Money Judgments Small Claims Protection From Abuse Divorce Protection From Harassment Other Family Matters Protective Custody Mental Health Sub Total Juvenile Criminal A,B,C Criminal D,E Traffic Criminal	762 n/a n/a 4100 338 0 1777 n/a n/a 0 1,687 82 35 676 1,226	753 n/a n/a 358 333 25 148 n/a n/a 1,617 70 60 516 1,011	1983 646 n/a 170 404 24 157 n/a n/a 0 1,601 58 70 605 980	1984 594 n/a 293 494 39 172 n/a n/a 0 1,592 11 64 512 964	486 n/a n/a 286 455 37 152 n/a n/a n/a 0 1,416 54 91 462 1,085	473 n/a n/a 212 659 57 167 n/a n/a n/a n/a 0 1,568 59 75 509 917	632 n/a n/a 214 705 69 135 n/a n/a 0 1,755 80 86 539 901	393 55 3 264 539 46 142 77 47 13 0 1,579 65 70 500 886	458 45 2 199 542 32 124 86 42 14 7 1,551 63 79 572 1,006	370 71 1 234 780 68 179 50 36 16 2 1,807 99 102 576 1,050	580 n/a n/a 401 341 0 170 n/a n/a 0 1,492 73 50 636 1,186	718 n/a n/a 351 258 22 131 n/a n/a n/a 0 1,480 62 59 622 965	1983 660 n/a n/a 371 321 24 164 n/a n/a 0 1,540 57 64 586 974	1984 628 n/a 289 398 32 130 n/a n/a 0 1,477 37 55 525 859	1985 551 n/a 282 403 38 137 n/a n/a 0 1,411 33 58 442 971	458 n/a n/a 182 535 57 134 n/a n/a n/a 0 1,366 41 64 481 841	444 n/a n/a 205 606 58 129 n/a n/a 0 1,442 60 74 498 833	455 42 2 249 452 40 124 71 24 16 0 1,475 51 81 463 837	383 36 2 205 404 32 138 68 29 6 0 1,303	393 56 1 226 558 65 129 58 30 13 2 1,531 67 86 518 1,016	
General Civil Forcible Entry Land Use Money Judgments Small Claims Protection From Abuse Divorce Protection From Harassment Other Family Matters Protective Custody Mental Health Sub Total Juvenile Criminal A,B,C Criminal D,E Traffic Criminal	762 n/a 410 338 0 177 n/a n/a 0 1,687 82 35 676 1,226	753 n/a n/a 358 333 25 148 n/a n/a 1,617 70 60 616 1,011	1983 646 n/a n/a 370 404 24 157 n/a n/a 0 1,601 58 70 605 980	1984 594 n/a 293 494 39 172 n/a n/a 0 1,592 11 64 512 964	486 n/a 286 455 37 152 n/a n/a 0 1,416 54 91 462 1,085	473 n/a n/a 212 659 57 167 n/a n/a 0 1,568 59 75 509 917 1,580	632 n/a 214 705 69 135 n/a n/a 0 1,755 80 86 539 901	393 55 3 264 539 46 142 77 47 13 0 1,579 65 70 500 886	458 45 2199 542 32 124 86 42 14 7 1,551 63 79 572 1,006	370 71 1 234 780 68 179 50 36 16 2 1,807 99 102 576 1,050	580 n/a n/a 401 341 0 170 n/a n/a n/a 0 1,492 73 50 636 1,186 1,945	718 n/a n/a 351 258 22 131 n/a n/a 0 1,480 62 59 622 965	1983 660 n/a n/a 371 321 24 164 n/a n/a 0 1,540 57 64 586 974	1984 628 n/a n/a 289 398 32 130 n/a n/a 0 1,477 37 55 525 859	1985 551 n/a 282 403 38 137 n/a n/a 0 1,411 33 58 442 971 1,504	458 n/a n/a 182 535 57 134 n/a n/a 0 1,366 41 64 461 841	444 n/a 205 606 58 129 n/a n/a 0 1,442 60 74 498 833	455 42 249 452 40 124 71 124 16 0 1,475 51 81 463 837	383 36 2 275 404 32 138 68 29 6 0 1,303 50 72 508 934	393 56 1 226 558 65 129 58 30 13 2 1,531 67 86 518 1,016	

							-													
DISTRICT III				50 W.S.															TAB	SLE DC-4
BANGOR	1981	1982	1983	FILINGS 1984	1985	4000	1007	4000	EVIDA	CVICA				POSITIO						(con't.)
23.05VI	TEAT	TAAR	1203	1403	1903	1986	<u> 1987</u>	<u>1988</u>	FY'89	EY:00	1981	1982	1983	1984	1985	1986	<u> 1987</u>	1988	FY'89	EA.80
General Civil	1,481	1,222	1,253	1,152	1,269	1,159	1,192	859	887	1.011	1,583	1,344	1,158	1.074	961	1.052	1.212	733	768	1.043
Forcible Entry	n/a	n/a	n/a	n/a	n/a	n/a	n/a	306	300	284	n/a	n/a	n/a	n/a	n/a	n/a	n/a	300	301	274
Land Use	n/a	n/a	n/a	n/a	n/a	n/a	n/a	18	15	24	n/a	n/a	n/a	n/a	n/a	n/a	n/a	18	14	25
Money Judgments	438	334	311	251	260	298	298	305	318	351	512	346	235	233	237	288	207	143	231	405
Small Claims	1,823	2,022	1,608	1,314	1,896	2,071	1,928	2,154	2,311	2,537	1,788	1,982	1,850	1,492	1,808	1,825	2,033	2,192	2,194	2,535
Protection From Abuse Divorce	0	206	221	253	291	377	402	332	361	354	0	204	203	228	241	303	294	202	233	318
Protection From Harasament	567 n/a	607 n/a	648	622	636	536	582	606	633	607	824	560	648	539	750	540	540	485	561	555
Other Family Matters	n/a	n/a	n/a n/a	n/a n/a	n/a n/a	n/a n/a	n/a n/a	295 106	322 104	205	n/a	n/a	n/a	n/a	n/a	n/a	n/a	178	193	188
Protective Custody	n/a	n/a	n/a	n/a	n/a	n/a	n/a	65	83	127 - 70	n/a	n/a	n/a	n/a	n/a	n/a	n/a	82	87	. 78
Mental Health	220	222	277	326	364	286	266	286	324	311	n/a 215	n/a 217	n/a 295	n/a 293	n/a 326	n/a 260	n/a 226	50 113	70 160	57 267
Out Taket	4 500	4.040	4.040												UL U	200		113	100	207
Sub Total	4,529	4,613	4,318	4,418	4,716	4,727	4,668	5,332	5,658	5,881	4,900	4,653	4,389	3,859	4,323	4,268	4,512	4,496	4,810	5,745
Juvenile	345	330	294	272	347	354	300	366	357	370	433	307	296	264	344	267	301	284	333	423
Criminal A.B.C Criminal D.E	267	266	248	303	362	337	288	333	321	378	274	264	299	263	320	291	286	323	311	362
Traific Criminal	1,718	2,388	2,600	2,533	2,698	2,831	1,740	1,934	2,198	2,437	1,695	2,256	2,514	2,463	2,685	2,592	1,653	1,909	2,086	2,435
rrainc Griminal	3,572	2,839	2,578	2,297	2,261	2,247	3,984	4,578	5,053	5,090	3,426	2,868	2,526	2,261	2,207	2,008	3,795	4,466	4,833	4,985
Sub Total	5,902	5,823	5,720	5,405	5,868	5,769	6,310	7,211	7,929	8,275	5,828	5,695	5,635	5,251	5,556	5,158	6,045	6,982	7,563	8,185
Civil Violations/Traffic Inf.	5,489	5,687	5,033	5,585	7,512	10,521	11,382	10,957	10,784	10,175	5,399	5,734	5.093	5,599	7.571	10.184	11,133	10,889	10,573	9,920
TOTAL	15.920	16,123	15 071	15 408				•	•	24 221									•	•
	10,020	10,120	10,071	13,400	17,080	21,017	22,300	23,300	24,371	24,331	(0,127	16,082	15,117	14,709	17,450	19,610	21,690	22,367	22,946	23,850
DISTRICT III				FILINGS							}									
NEWPORT	1981	1982	1983	1984	1985	1985	1987	1988	FY:39	EVION	1	4000		POSITIO						
India, Selec	- 1.22.1	TENA	TEXX	1573	7.4.3.3	1900	1331	1300		EY'90	1981	1982	1983	1984	1965	1986	1987	1988	FY'89	FY'90
General Civil	128	120	119	132	146	153	177	147	163	167	108	126	133	153	157	-172	177	172	181	193
Forcible Entry	n/a	n/a	n/a	n/a	n/a	n/a	n/a	38	41	38	n/a	n/a	n/a	n/a	n/a	n/a	n/a	33	33	-36
Land Use	n/a	n/a	n/a	n/a	n/a	n/a	n/a	1	4	8	n/a	n/a	n/a	n/a	n/a	ก/a	n/a	1	3	14
Money Judgments	73	59	46	33	60	57	52	52	- 56	87	69	60	49	36	64	62	55	58	61	99
Small Claims Protection From Abuse	293	279	489	383	434	452	352	501	529	510	245	264	477	291	416	426	336	460	472	498
Divorce	137	32 139	47 145	57 138	52	49	54	48	63	67	0	29	47	51	51	41	52	- 40	46	60
Protection From Harassment	n/a	n/a	. 145 n/a	n/a	156 n/a	133 n/a	147 n/a	129 48	137 58	138	115	128	153	131	155	139	177	134	151	140
Other Family Matters	n/a	n/a	n/a	n/a	n/a	n/a	n/a	30	30	42 17	n/a	n/a	n/a	n/a	n/a	n/a	n/a	43	55	34
Protective Custody	n/a	n/a	n/a	n/a	n/a	n/a	n/a	10	9	16	n/a n/a	n/a n/a	n/a	n/a	n/a	n/a	n/a	15	21	12
Mental Health	0	0	0	0	0	0	1	. 0		0	0	0	n/a 0	n/a 0	- n/a 0	n/a 0	n/a 1	14	- 0	16 0
Sub Total	631	629	846	743	848	044	700	1 004	4 000	4 000								_	•	
OLD TOTAL	- 031	025	040	743	040	844	783	1,004	1,090	1,090	537	607	859	662	843	840	798	970	1,032	1,100
Juvanile	66	46	57	60	49	36	.78	69	68	115	57	37	51	60	44	24	58	66	63	72
Criminal A,B,C	- 50	.40	57	67	70	54	84	52	55	77	48	44	50	68	76	45	62	50	51	69
Criminal D,E	439	421	296	403	287	368	398	419	382	433	436	420	275	379	287	355	384	391	356	442
Traffic Criminal	716	523	558	515	545	647	1,016	1,145	1,094	1,387	774	536	551	496	548	618	937	1,109	1,025	1,419
		1 020	968	1,045	951	1,105	1,556	1,685	1,599	2,012	1,315	1,037	927	4 000	055					2,002
Sub Total	1,271	1,030	300	1,043	901	1,100	.,555	.,000	.,000	2,012	1,0,0	1,007	921	1,003	955	1,042	1,441	1,616	1,495	2,002
Sub Total Civil Violations/Traffic Inf.	2,029	1,838	2,174	2,242	2,384	2,706	3,915	4,090	4,235	3,377	1,900	1,673	2,051	2,171	2,309	2,591	3,641	1,616 4,166	4,066	•
						•	3,915		•					•			·			3,472 8,574

DISTRICT IV																			TAB	E DC-4	
	4004	4000		FILINGS	4						1			POSITION						(con't.)	
CALAIS	1981	1982	1983	1984	<u> 1985</u>	1986	1987	1988	EX.95	FY'90	1981	1982	1983	1984	<u> 1985</u>	1986	1987	1988	FY'89	FY'90	
Comment Otall											1										
General Civil	211	203	197	159	129	174	134	112	128	140	217	223	175	172	159	181	150	143	140	144	
Forcible Entry	n/a	n/a	n/a	n/a	n/a	n/a	n/a	10	12	13	n/a	n/a	n/a	n/a	n/a	n/a	n/a	. 6	8	13	
Land Use	n/a	n/a	n/a	n/a	n/a	n/a	n/a	2	0	O	n/a	n/a	n/a	n/a	n/a	n/a	n/a	2	0	0	
Money Judgments	78	89	89	51	20	33	41	52	47	49	102	119	103	96	61	62	61	74	56	58	
Small Claims	247	320	571	507	485	475	565	504	515	611	282	318	630	536	473	475	490	496	425	595	
Protection From Abuse	0	6	15	36	26	40	31	48	46	37	0	5	19	35	23	39	31	33	37	39	
Divorce	119	95	87	112	108	99	88	88	64	89	158	104	101	114	117	101	101	100	89	62	
Protection From Harassment	n/a	n/a	n/a	n/a	n/a	n/a	n/a	7	19	31	n/a	n/a	n/a	n/a	n/a	n/a	n/a	7	15	28	
Other Family Matters	n/a	n/a	n/a	n/a	n/a	n/a	n/a	33	28	18	n/a	n/a	n/a	n/a	n/a	n/a	n/a	6	18	24	
Protective Custody	n/a	n/a	n/a	n/a	n/a	n/a	n/a	10	7	12	n/a	n/a	n/a	n/a	n/a	n/a	n/a	13			
Mental Health	0	0	0	0	0	0	-0	0	Ó		l "o	0	.,, a				11/ea O	-0	17	8	
						_		•	•	•	"			U	v	u		.0	- 0	. 0	
Sub Total	655	713	959	865	768	821	859	866	864	1.000	759	769	1.028	953	833	858	000	200			
			555	-		UL.	003	000	304	1,000	/39	705	1,020	900	633	838	833	880	805	971	
Juvenile	58	48	32	78	88	104	96	50	115	79	62	40	53	72	- 70	404	70				
Criminal A.B.C	72	37	23	49	46	42	52	35	53	60	79	43	26	49	70	104	72	61	101	77	
Criminal D.E	574	551	465	524	557	- 524	539	428	537	308	587	530	535		51	43	53	29	39	63	
Traffic Criminal	676	653	601	485	573	604	650	689	903					492	536	519	455	513	545	573	
Traine Orinina	070	033	001	400	3/3	004	650	009	903	853	676	616	640	499	604	605	599	673	831	819	
Sub Total	1,380	1,289	1,121	1,136	1,262	1,274	4 007	4 000	4 600	4 000		4 000									
San Itali	1,500	1,209	1,121	1,130	1,202	1,2/4	1,337	1,202	1,608	1,600	1,404	1,229	1,254	1,112	1,261	1,271	1,179	1,276	1,516	1,532	
Civil Violations/Traffic Inf.	655	598	1,102	904	965	007		4 007	4 775	4 000											
OIVII VIOIAMONS/ITAMIC IIII.	055	596	1,102	904	300	907	917	1,387	1,775	1,879	731	594	995	847	954	876	835	1,364	1,718	1,959	
TOTAL	2,690	2,600	3,182	2,905	2.995	0.000	0.440	0.455	4 0 4 7	4 470											
IOIAL	2,050	2,000	3,102	2,803	2,850	3,002	3,113	3,455	4,247	4,479	2,894	2,592	3,277	2,912	3,048	3,005	2,847	3,520	4,039	4,462	
											1										
DISTRICT IV				EII INGS									nic.	DOOTIO!							
DISTRICT IV	1081	1082		FILINGS	1085	1006	1007		EVICO	EVIOR	4004	4000		POSITION						-	
DISTRICT IV Machias	1981	1982	1983	FILINGS 1984	1985	1986	1987	1988	FY'60	FY'90	1981	1982	DIS 1983	POSITION 1984	NS 1985	1986	1987	1988	FY'89	FY'90	
MACHIAS			1983	1984			-						1983	1984	1985						
MACHIAS General Civil	151	117	1983 123	1984 95	89	79	69	130	136	104	-115	132	1983 128	1984 85	1985 161	62	119	108	151	103	
MACHIAS General Civil Forcible Entry	151 n/a	117 n/a	1983 123 n/a	1984 95 n/a	89 n/a	79 n/a	69 n/a	130 7	136 11	104 13	-115 n/a	132 n/a	1983 128 n/a	1984 85 n/a	1985 161 n/a	62 n/a	119 n/a	108	151 6	103	
MACHIAS General Civil Forcible Entry Land Use	151 n/a n/a	117 n/a n/a	1983 123 n/a n/a	95 n/a n/a	89 n/a n/a	79 n/a n/a	69 n/a n/a	130 7 2	136 11 0	104 13 0	-115 n/a n/a	132 n/a n/a	1983 128 n/a n/a	1984 85 n/a n/a	1985 161 n/a n/a	62 n/a n/a	119 n/a n/a	108 3 2	151 6 1	103 7 0	
MACHIAS General Civil Forcible Entry Land Use Money Judgments	151 n/a n/a 39	117 n/a n/a 35	1983 123 n/a n/a 35	95 n/a n/a 26	89 n/a n/a 24	79 n/a n/a 33	69 n/a n/a 20	130 7 2 32	136 11 0 41	104 13 0 42	-115 n/a n/a 8	132 n/a n/a 5	1983 128 n/a n/a 11	1984 85 n/a n/a 5	1985 161 n/a n/a 3	62 n/a n/a 6	119 n/a n/a 5	108 3 2 4	151 6 1	103 7 0 46	
MACHIAS General Civil Forcible Entry Land Use Money Judgments Small Claims	151 n/a n/a 39 203	117 n/a n/a 35 398	1983 123 n/a n/a 35 362	95 n/a n/a 26 422	89 n/a n/a 24 559	79 n/a n/a 33 705	69 n/a n/a 20 373	130 7 2 32 339	136 11 0 41 440	104 13 0 42 461	-115 n/a n/a 8 94	132 n/a n/a 5 310	1983 128 n/a n/a 11	1984 85 n/a n/a 5 371	1985 161 n/a n/a 3 511	62 n/a n/a 6 501	119 n/a n/a 5 378	108 3 2 4 301	151 6 1 12 375	103 7 0 46 408	
MACHIAS General Civil Forcible Entry Land Use Money Judgments Small Claims Protection From Abuse	151 n/a n/a 39 203 0	117 n/a n/a 35 398 22	1983 123 n/a n/a 35 362 23	95 n/a n/a 26 422 30	89 n/a n/a 24 559 20	79 n/a n/a 33 705 51	69 n/a n/a 20 373 42	130 7 2 32 339 56	136 11 0 41 440 55	104 13 0 42 461 54	-115 n/a n/a 8 94	132 n/a n/a 5 310 21	1983 128 n/a n/a 11 329 26	85 n/a n/a 5 371 34	1985 161 n/a n/a 3 511	62 n/a n/a 6 501 47	119 n/a n/a 5 378 25	108 3 2 4 301 45	151 6 1 12 375 46	103 7 0 46	
MACHIAS General Civil Forcible Entry Land Use Money Judgments Small Claims Protection From Abuse Divorce	151 n/a n/a 39 203 0 134	117 n/a n/a 35 398 22 93	1983 123 n/a n/a 35 362 23 104	95 n/a n/a 26 422 30 122	89 n/a n/a 24 559 20	79 n/a n/a 33 705 51 113	69 n/a n/a 20 373 42 124	130 7 2 32 339 56 155	136 11 0 41 440 55	104 13 0 42 461 54 106	-115 n/a n/a 8 94 0 109	132 n/a n/a 5 310 21	1983 128 n/a n/a 11 329 26 116	85 n/a n/a 5 371 34 98	1985 161 n/a n/a 3 511 15	62 n/a n/a 6 501 47 87	119 n/a n/a 5 378 25	108 3 2 4 301 45	151 6 1 12 375	103 7 0 46 408	
MACHIAS General Civil Forcible Entry Land Use Money Judgments Small Claims Protection From Abuse Divorce Protection From Harassment	151 n/a n/a 39 203 0 134	117 n/a n/a 35 398 22 93 n/a	1983 n/a n/a 35 362 23 104 n/a	95 n/a n/a 26 422 30 122 n/a	89 n/a n/a 24 559 20 111 n/a	79 n/a n/a 33 705 51 113 n/a	69 n/a n/a 20 373 42 124 n/a	130 7 2 32 339 56 155 36	136 11 0 41 440 55 131	104 13 0 42 461 54 106 22	-115 n/a n/a 8 94 0 109 n/a	132 n/a n/a 5 310 21 100 n/a	1983 128 n/a n/a 11 329 26 116 n/a	85 n/a n/a 5 371 34 98 n/a	1985 161 n/a n/a 3 511 15 137 n/a	62 n/a n/a 6 501 47 87 n/a	119 n/a n/a 5 378 25	108 3 2 4 301 45	151 6 1 12 375 46	103 7 0 46 408 50	
MACHIAS General Civil Forcible Entry Land Use Money Judgments Small Claims Protection From Abuse Divorce Protection From Harassment Other Family Matters	151 n/a n/a 39 203 0 134 n/a	117 n/a n/a 35 398 22 93 n/a n/a	1983 n/a n/a 35 362 23 104 n/a n/a	95 n/a n/a 26 422 30 122 n/a n/a	89 n/a n/a 24 559 20 111 n/a n/a	79 n/a n/a 33 705 51 113 n/a n/a	69 n/a n/a 20 373 42 124 n/a	130 7 2 32 339 56 155 38 27	136 11 0 41 440 55 131 40 27	104 13 0 42 461 54 106 22 16	115 n/a n/a 8 94 0 109 n/a n/a	132 n/a n/a 5 310 21 100 n/a n/a	1983 128 n/a n/a 11 329 26 116 n/a n/a	85 n/a n/a 5 371 34 98	1985 161 n/a n/a 3 511 15	62 n/a n/a 6 501 47 87	119 n/a n/a 5 378 25	108 3 2 4 301 45	151 6 1 12 375 46 148	103 7 0 46 408 50	
MACHIAS General Civil Forcible Entry Land Use Money Judgments Small Claims Protection From Abuse Divorce Protection From Harassment Other Family Matters Protective Custody	151 n/a n/a 39 203 0 134 n/a n/a	117 n/a n/a 35 398 22 93 n/a n/a	1983 n/a n/a 35 362 23 104 n/a n/a	95 n/a n/a 26 422 30 122 n/a n/a	89 n/a n/a 24 559 20 111 n/a n/a	79 n/a n/a 33 705 51 113 n/a n/a n/a	69 n/a n/a 20 373 42 124 n/a n/a	130 7 2 32 339 56 155 36 27	136 11 0 41 440 55 131 40 27	104 13 0 42 461 54 106 22 16 8	115 n/a n/a 8 94 0 109 n/a n/a	132 n/a n/a 5 310 21 100 n/a n/a	1983 128 n/a n/a 11 329 26 116 n/a n/a	85 n/a n/a 5 371 34 98 n/a	1985 161 n/a n/a 3 511 15 137 n/a	62 n/a n/a 6 501 47 87 n/a	119 n/a n/a 5 378 25 131	108 3 2 4 301 45 134 28	151 6 1 12 375 46 148 35	103 7 0 46 408 50 69 18	
MACHIAS General Civil Forcible Entry Land Use Money Judgments Small Claims Protection From Abuse Divorce Protection From Harassment Other Family Matters	151 n/a n/a 39 203 0 134 n/a	117 n/a n/a 35 398 22 93 n/a n/a	1983 n/a n/a 35 362 23 104 n/a n/a	95 n/a n/a 26 422 30 122 n/a n/a	89 n/a n/a 24 559 20 111 n/a n/a	79 n/a n/a 33 705 51 113 n/a n/a	69 n/a n/a 20 373 42 124 n/a	130 7 2 32 339 56 155 38 27	136 11 0 41 440 55 131 40 27	104 13 0 42 461 54 106 22 16	115 n/a n/a 8 94 0 109 n/a n/a	132 n/a n/a 5 310 21 100 n/a n/a	1983 128 n/a n/a 11 329 26 116 n/a n/a	85 n/a n/a 5 371 34 98 n/a n/a	1985 161 n/a n/a 3 511 15 137 n/a n/a	62 n/a n/a 6 501 47 87 n/a	119 n/a n/a 5 378 25 131 n/a	108 3 2 4 301 45 134 28 7	151 6 1 12 375 46 148 35 8	103 7 0 46 408 50 99 18	
MACHIAS General Civil Forcible Entry Land Use Money Judgments Small Claims Protection From Abuse Divorce Protection From Harassment Other Family Matters Protective Custody Mental Health	151 n/a n/a 39 203 0 134 n/a n/a n/a	117 n/a n/a 35 398 22 93 n/a n/a n/a	1983 123 n/a n/a 35 362 23 104 n/a n/a 0	95 n/a n/a 26 422 30 122 n/a n/a 2	89 n/a n/a 24 559 20 111 n/a n/a 1	79 n/a n/a 33 705 51 113 n/a n/a n/a 0	69 n/a n/a 20 373 42 124 n/a n/a 1	130 7 2 32 339 58 155 36 27 13	136 11 0 41 440 55 131 40 27 11	104 13 0 42 461 54 106 22 18 8	-115 n/a n/a 8 94 0 109 n/a n/a 0	132 n/a n/a 5 310 21 100 n/a n/a 0	1983 128 n/a n/a 11 329 26 116 n/a n/a 0	1984 85 n/a n/a 5 371 34 98 n/a n/a 1	1985 161 n/a n/a 3 511 15 137 n/a n/a n/a 0	62 n/a n/a 6 501 47 87 n/a n/a	119 n/a n/a 5 378 25 131 n/a n/a	108 3 2 4 301 45 134 28 7	151 6 1 12 375 46 148 35 8	103 7 0 46 408 50 99 18 10	
MACHIAS General Civil Forcible Entry Land Use Money Judgments Small Claims Protection From Abuse Divorce Protection From Harassment Other Family Matters Protective Custody	151 n/a n/a 39 203 0 134 n/a n/a	117 n/a n/a 35 398 22 93 n/a n/a	1983 n/a n/a 35 362 23 104 n/a n/a	95 n/a n/a 26 422 30 122 n/a n/a	89 n/a n/a 24 559 20 111 n/a n/a	79 n/a n/a 33 705 51 113 n/a n/a n/a	69 n/a n/a 20 373 42 124 n/a n/a	130 7 2 32 339 56 155 36 27	136 11 0 41 440 55 131 40 27	104 13 0 42 461 54 106 22 16 8	115 n/a n/a 8 94 0 109 n/a n/a	132 n/a n/a 5 310 21 100 n/a n/a	1983 128 n/a n/a 11 329 26 116 n/a n/a	85 n/a n/a 5 371 34 98 n/a n/a	1985 161 n/a n/a 3 511 15 137 n/a n/a	62 n/a n/a 6 501 47 87 n/a n/a	119 n/a n/a 5 378 25 131 n/a n/a	108 3 2 4 301 45 134 28 7	151 6 1 12 375 46 148 35 8	103 7 0 46 408 50 99 18 10	
MACHIAS General Civil Forcible Entry Land Use Money Judgments Small Claims Protection From Abuse Divorce Protection From Harassment Other Family Matters Protective Custody Mental Health	151 n/a n/a 39 203 0 134 n/a n/a 0	117 n/a n/a 35 398 22 93 n/a n/a 0	1983 123 n/a n/a 35 362 23 104 n/a n/a 0 647	95 n/a n/a 26 422 30 122 n/a n/a 2	89 n/a n/a 24 559 20 111 n/a n/a 1	79 n/a n/a 33 705 51 113 n/a n/a n/a 981	69 n/a n/a 20 373 42 124 n/a n/a 1	130 7 2 32 339 56 155 36 27 13 0	136 11 0 41 440 55 131 40 27 11 1	104 13 0 42 461 54 106 22 16 8 0	115 n/a n/a 8 94 0 109 n/a n/a 0	132 n/a n/a 5 310 21 100 n/a n/a 0	128 n/a n/a 11 329 26 116 n/a n/a 0	85 n/a n/a 5 371 34 98 n/a n/a 1	1985 161 1/a 1/a 1/a 3 511 15 137 1/a 1/a 1/a 0 827	62 n/a n/a 6 501 47 87 n/a n/a 0	119 n/a n/a 5 378 25 131 n/a n/a 2 660	108 3 2 4 301 45 134 28 7 0	151 6 1 122 375 46 148 35 8 0 1	103 7 0 46 408 50 99 18 10 4	
General Civil Forcible Entry Land Use Money Judgments Small Claims Protection From Abuse Divorce Protection From Harassment Other Family Matters Protective Custody Mental Health Sub Total	151 n/a 152 153 154 154 164 174 175 175 175 175 175 175 175 175	117 n/a n/a 35 398 22 93 n/a n/a 0	1983 123 n/a 35 362 23 104 n/a n/a 0	95 n/a n/a 26 422 30 122 n/a n/a 2 697	89 n/a n/a 24 559 20 111 n/a n/a 1	79 n/a n/a 33 705 51 113 n/a n/a 0 981	69 n/a n/a 20 373 42 124 n/a n/a 1 629	130 7 2 32 339 58 155 36 27 13 0	136 11 0 41 440 55 131 40 27 11 1	104 13 0 42 461 54 106 22 16 8 0	115 n/a n/a 8 94 0 109 n/a n/a n/a 0	132 n/a n/a 5 310 21 100 n/a n/a 0	128 n/a n/a 11 329 26 116 n/a n/a 0 610	85 n/a n/a 5 371 34 98 n/a n/a n/a n/a 1 594	1985 161 n/a n/a 3 511 15 137 n/a n/a n/a 18	62 n/a n/a 6 501 47 87 n/a n/a 0	119 n/a n/a 5 378 25 131 n/a n/a 2 660	108 3 2 4 301 45 134 28 7 0	151 6 1 12 375 46 148 35 8 0	103 7 0 46 408 50 99 18 10 4	
General Civil Forcible Entry Land Use Money Judgments Small Claims Protection From Abuse Divorce Protection From Harassment Other Family Matters Protective Custody Mental Health Sub Total Juvenile Criminal A,B,C	151 n/a n/a 39 203 0 134 n/a n/a 0 527	117 n/a n/a 35 398 22 93 n/a n/a 0 665	1983 123 n/a 35 362 23 104 n/a n/a 0 647	95 n/a n/a 26 422 30 122 n/a n/a 2 697 19 43	89 n/a n/a 24 559 20 111 n/a n/a 1 804	79 n/a n/a 33 705 51 113 n/a n/a n/a 125 42	69 n/a n/a 20 373 42 124 n/a n/a 1 629	130 7 2 32 339 56 155 36 27 13 0	136 11 0 41 440 55 131 40 27 11 1	104 13 0 42 461 54 106 22 16 8 0 826	115 n/a n/a 8 94 0 109 n/a n/a 0 326	132 n/a n/a 5 310 21 100 n/a n/a 0 568	1983 128 n/a n/a 11 329 26 116 n/a n/a 0 610	1984 85 n/a 5 371 34 98 n/a n/a 1 594 21	1985 161 n/a n/a 3 511 15 137 n/a n/a n/a 18 38	62 n/a n/a 6 501 47 87 n/a n/a 0	119 n/a n/a 5 378 25 131 n/a n/a 2 660	108 3 2 4 301 45 134 28 7 0	151 6 1 122 375 46 148 35 8 0 1	103 7 0 408 50 99 18 10 4 0	
General Civil Forcible Entry Land Use Money Judgments Small Claims Protection From Abuse Divorce Protection From Harasament Other Family Matters Protective Custody Mental Health Sub Total Juvenile Criminal A,B,C Criminal D,E	151 n/a n/a 39 203 0 134 n/a n/a n/a 527 12 57 678	117 n/a n/a 35 398 22 93 n/a n/a n/a 0 665	1983 123 n/a n/a 35 362 23 104 n/a n/a n/a 0 647 34 42 670	95 n/a n/a 26 422 30 122 n/a n/a 126 697 19 43 671	89 n/a n/a 24 559 20 111 n/a n/a 1 804	79 n/a n/a 33 705 51 113 n/a n/a n/a 125 42 717	69 n/a n/a 20 373 42 124 n/a n/a 1 629 30 35 544	130 7 2 32 339 56 155 36 27 13 0 797	136 11 0 41 440 55 131 40 27 11 1 1 893	104 13 0 42 461 54 106 22 16 8 0 826 37 72 520	115 n/a n/a 8 94 0 109 n/a n/a 0 326 6 50	132 n/a n/a 5 310 21 100 n/a n/a 0 568	1983 128 n/a n/a 11 329 26 116 n/a n/a 0 610 27 39 710	1984 85 n/a 5 371 34 98 n/a n/a 1 594 21 49 657	1985 161 n/a n/a 3 511 15 137 n/a n/a n/a 18	62 n/a n/a 6 501 47 87 n/a n/a 0	119 n/a n/a 5 378 25 131 n/a n/a 2 660	108 3 2 4 301 45 134 28 7 0 0	151 6 1 122 375 46 148 35 8 0 1	103 7 0 46 408 50 99 18 10 4 0	
General Civil Forcible Entry Land Use Money Judgments Small Claims Protection From Abuse Divorce Protection From Harassment Other Family Matters Protective Custody Mental Health Sub Total Juvenile Criminal A,B,C	151 n/a n/a 39 203 0 134 n/a n/a 0 527	117 n/a n/a 35 398 22 93 n/a n/a 0 665	1983 123 n/a 35 362 23 104 n/a n/a 0 647	95 n/a n/a 26 422 30 122 n/a n/a 2 697 19 43	89 n/a n/a 24 559 20 111 n/a n/a 1 804	79 n/a n/a 33 705 51 113 n/a n/a n/a 125 42	69 n/a n/a 20 373 42 124 n/a n/a 1 629	130 7 2 32 339 56 155 36 27 13 0	136 11 0 41 440 55 131 40 27 11 1	104 13 0 42 461 54 106 22 16 8 0 826	115 n/a n/a 8 94 0 109 n/a n/a 0 326	132 n/a n/a 5 310 21 100 n/a n/a 0 568	1983 128 n/a n/a 11 329 26 116 n/a n/a 0 610	1984 85 n/a 5 371 34 98 n/a n/a 1 594 21	1985 161 n/a n/a 3 511 15 137 n/a n/a n/a 18 38	62 n/a n/a 6 501 47 87 n/a n/a n/a 0 703	119 n/a n/a 5 378 25 131 n/a n/a 2 660	108 3 2 4 301 45 134 28 7 0 0	151 6 1 12 375 46 148 35 8 0 1 783	103 7 0 46 408 50 99 18 10 4 0 745	
General Civil Forcible Entry Land Use Money Judgments Small Claims Protection From Abuse Divorce Protection From Harassment Other Family Matters Protective Custody Mental Health Sub Total Juvenile Criminal A,B,C Criminal D,E Traffic Criminal	151 n/a 399 203 0 134 n/a n/a 0 527 12 57 678 382	117 n/a n/a 35 398 22 93 n/a n/a 0 665 38 39 661 675	1983 123 n/a n/a 35 362 23 104 n/a n/a n/a 0 647 34 42 670 648	95 n/a n/a 26 422 30 122 n/a n/a n/a 2 697 19 43 671 448	89 n/a n/a 24 559 20 111 n/a n/a 1 804 19 46 682 489	79 n/a n/a 33 705 51 113 n/a n/a n/a 125 42 717 686	69 n/a n/a 20 373 42 124 n/a n/a 1 629 30 35 544 642	130 7 2 32 339 56 155 36 27 13 0 797 130 40 485 598	136 11 0 41 440 55 131 40 27 11 1 893 136 39 494 633	104 13 0 42 461 54 106 22 18 8 0 826 37 72 520 588	115 n/a n/a 8 94 0 109 n/a n/a 0 326 8 50 579 380	132 n/a n/a 5310 21 100 n/a n/a 0 568 19 46 685 675	128 n/a n/a 11 329 26 116 n/a n/a n/a 0 610 27 39 710 683	1984 85 n/a 5 371 34 98 n/a n/a 1 594 21 49 657	1985 161 n/a n/a 3 511 15 137 n/a n/a n/a 10 827 18 38 631	62 n/a n/a 6 501 47 87 n/a n/a 0 703	119 n/a n/a 5 378 25 131 n/a n/a 2 660 43 34 499	108 3 2 4 301 45 134 28 7 0 0 632 37 44 467	151 6 1 12 375 46 148 35 8 0 1 783	103 7 0 46 408 50 99 18 10 4 0 745	
MACHIAS General Civil Forcible Entry Land Use Money Judgments Small Claims Protection From Abuse Divorce Protection From Harasament Other Family Matters Protective Custody Mental Health Sub Total Juvenile Criminal A,B,C Criminal D,E	151 n/a n/a 39 203 0 134 n/a n/a n/a 527 12 57 678	117 n/a n/a 35 398 22 93 n/a n/a n/a 0 665	1983 123 n/a n/a 35 362 23 104 n/a n/a n/a 0 647 34 42 670	95 n/a n/a 26 422 30 122 n/a n/a 126 697 19 43 671	89 n/a n/a 24 559 20 111 n/a n/a 1 804	79 n/a n/a 33 705 51 113 n/a n/a n/a 125 42 717	69 n/a n/a 20 373 42 124 n/a n/a 1 629 30 35 544	130 7 2 32 339 56 155 36 27 13 0 797	136 11 0 41 440 55 131 40 27 11 1 1 893	104 13 0 42 461 54 106 22 16 8 0 826 37 72 520	115 n/a n/a 8 94 0 109 n/a n/a 0 326 6 50	132 n/a n/a 5 310 21 100 n/a n/a 0 568	1983 128 n/a n/a 11 329 26 116 n/a n/a 0 610 27 39 710	1984 85 n/a 5 371 34 98 n/a n/a 1 594 21 49 657	1985 161 n/a n/a 3 511 15 137 n/a n/a n/a 10 827 18 38 631	62 n/a n/a 6 501 47 87 n/a n/a 0 703	119 n/a n/a 5 378 25 131 n/a n/a 2 660 43 34 499	108 3 2 4 301 45 134 28 7 0 0 632 37 44 467	151 6 1 12 375 46 148 35 8 0 1 783	103 7 0 46 408 50 99 18 10 4 0 745	
General Civil Forcible Entry Land Use Money Judgments Small Claims Protection From Abuse Divorce Protection From Harassment Other Family Matters Protective Custody Mental Health Sub Total Juvenile Criminal A,B,C Criminal D,E Traffic Criminal	151 n/a 19 203 0 134 n/a n/a 0 527 12 57 678 382 1,129	117 n/a n/a 35 398 22 93 n/a n/a 0 665 38 39 661 675	1983 123 n/a 35 362 23 104 n/a n/a 0 647 34 42 870 648 1,394	95 n/a n/a 26 422 30 122 n/a n/a 2 697 19 43 671 448	89 n/a n/a 24 559 20 111 n/a n/a 1 804 19 46 682 489 1,236	79 n/a n/a 33 705 51 113 n/a n/a 0 981 125 42 717 686	69 n/a n/a 20 373 42 124 n/a n/a 1 629 30 35 544 642 1,251	130 7 2 32 339 56 155 36 27 13 0 797 130 40 485 598 1,253	136 11 0 41 440 55 131 40 27 11 1 893 136 39 494 633	104 13 0 42 461 54 106 22 16 8 0 826 37 72 520 588	115 n/a n/a 8 94 0 109 n/a n/a n/a 0 326 6 50 579 380 1,015	132 n/a n/a 5 310 21 100 n/a n/a 0 568 19 46 685 675	128 n/a n/a n/a 11 329 26 116 n/a n/a 0 610 27 39 710 683 1,459	1984 85 n/a n/a 5 371 34 98 n/a n/a n/a 1 594 21 49 657 426 1,153	1985 161 n/a n/a 3 511 15 137 n/a n/a n/a 0 827 18 38 631 486 1,173	62 n/a n/a 6 501 47 87 n/a n/a 0 703 81 46 740 641	119 n/a n/a n/a 5 378 25 131 n/a n/a n/a 2 660 43 34 499 597	108 3 2 4 301 45 134 28 7 0 0 632 37 44 467 586	151 6 1 12 375 46 148 35 8 0 1 783 133 41 470 607	103 7 0 46 408 50 99 18 10 4 0 745 23 65 496 557	
General Civil Forcible Entry Land Use Money Judgments Small Claims Protection From Abuse Divorce Protection From Harassment Other Family Matters Protective Custody Mental Health Sub Total Juvenile Criminal A,B,C Criminal D,E Traffic Criminal	151 n/a 399 203 0 134 n/a n/a 0 527 12 57 678 382	117 n/a n/a 35 398 22 93 n/a n/a 0 665 38 39 661 675	1983 123 n/a n/a 35 362 23 104 n/a n/a n/a 0 647 34 42 670 648	95 n/a n/a 26 422 30 122 n/a n/a n/a 2 697 19 43 671 448	89 n/a n/a 24 559 20 111 n/a n/a 1 804 19 46 682 489	79 n/a n/a 33 705 51 113 n/a n/a n/a 0 981 125 42 717 686	69 n/a n/a 20 373 42 124 n/a n/a 1 629 30 35 544 642	130 7 2 32 339 56 155 36 27 13 0 797 130 40 485 598	136 11 0 41 440 55 131 40 27 11 1 893 136 39 494 633	104 13 0 42 461 54 106 22 18 8 0 826 37 72 520 588	115 n/a n/a 8 94 0 109 n/a n/a 0 326 8 50 579 380	132 n/a n/a 5310 21 100 n/a n/a 0 568 19 46 685 675	128 n/a n/a 11 329 26 116 n/a n/a n/a 0 610 27 39 710 683	1984 85 n/a 1/a 5 371 34 98 n/a n/a 1 594 21 49 657 426	1985 161 n/a 3 3 511 15 137 n/a n/a n/a 827 18 38 631 486	62 n/a n/a 6 501 47 87 n/a n/a 0 703 81 46 740 641	119 n/a n/a n/a 5 378 25 131 n/a n/a n/a 2 660 43 34 499 597	108 3 2 4 301 45 134 28 7 0 0 632 37 44 467 586	151 6 1 12 375 46 148 35 8 0 1 783 133 41 470 607	103 7 0 46 408 50 99 18 10 4 0 745 23 65 496 557	
General Civil Forcible Entry Land Use Money Judgments Small Claims Protection From Abuse Divorce Protection From Harasament Other Family Matters Protective Custody Mental Health Sub Total Juvenile Criminal A,B,C Criminal D,E Traffic Criminal Sub Total Civil Violations/Traffic Inf.	151 n/a 152 153 154 154 154 155 157 157 157 157 157 157 157	117 n/a n/a 35 398 22 93 n/a n/a n/a 0 665 38 39 861 675	1983 123 n/a n/a 35 362 23 104 n/a n/a n/a 0 647 34 42 870 648 1,394 701	95 n/a n/a 26 422 30 122 n/a n/a 2 697 19 43 671 448 1,181 511	89 n/a n/a 24 559 20 111 n/a n/a 1 804 19 46 682 489 1,236 424	79 n/a n/a 33 705 51 113 n/a n/a n/a 125 42 717 686 1,570 667	69 n/a n/a 20 373 42 124 n/a n/a n/a 1 629 35 544 642 1,251 1,146	130 7 2 32 339 56 155 36 27 13 0 797 130 40 485 598 1,253 1,013	136 11 0 41 440 55 131 40 27 11 1 1 893 136 39 494 633 1,302	104 13 0 42 461 54 106 22 16 8 0 826 37 72 520 588 1,217	115 n/a n/a 8 94 0 109 n/a n/a 0 326 6 50 579 380 1,015 504	132 n/a n/a 5310 21 100 n/a n/a 0 568 19 46 685 675 1,425	1983 128 n/a n/a 11 329 26 116 n/a n/a 0 610 27 39 710 683 1,459 706	1984 85 n/a n/a 5 371 34 98 n/a n/a n/a 1 594 21 49 657 426 1,153	1985 161 n/a n/a 3 511 15 137 n/a n/a n/a 0 827 18 38 631 486 1,173	62 n/a n/a 6 501 47 87 n/a n/a 0 703 81 46 740 641	119 n/a n/a 5 378 25 131 n/a n/a 1/a 1/a 1/a 1/a 1/a 1/a 1/a 1/a 1/a 1	108 3 2 4 301 45 134 28 7 0 0 632 37 44 467 586	151 6 1 12 375 46 148 35 8 0 1 783 41 470 607	103 7 0 46 408 50 69 18 10 4 0 745 23 65 496 557 1,141	
General Civil Forcible Entry Land Use Money Judgments Small Claims Protection From Abuse Divorce Protection From Harassment Other Family Matters Protective Custody Mental Health Sub Total Juvenile Criminal A,B,C Criminal D,E Traffic Criminal	151 n/a 19 203 0 134 n/a n/a 0 527 12 57 678 382 1,129	117 n/a n/a 35 398 22 93 n/a n/a 0 665 38 39 661 675	1983 123 n/a 35 362 23 104 n/a n/a 0 647 34 42 870 648 1,394	95 n/a n/a 26 422 30 122 n/a n/a 2 697 19 43 671 448	89 n/a n/a 24 559 20 111 n/a n/a 1 804 19 46 682 489 1,236	79 n/a n/a 33 705 51 113 n/a n/a 0 981 125 42 717 686	69 n/a n/a 20 373 42 124 n/a n/a 1 629 30 35 544 642 1,251	130 7 2 32 339 56 155 36 27 13 0 797 130 40 485 598 1,253	136 11 0 41 440 55 131 40 27 11 1 893 136 39 494 633	104 13 0 42 461 54 106 22 16 8 0 826 37 72 520 588	115 n/a n/a 8 94 0 109 n/a n/a n/a 0 326 6 50 579 380 1,015	132 n/a n/a 5 310 21 100 n/a n/a 0 568 19 46 685 675	128 n/a n/a n/a 11 329 26 116 n/a n/a 0 610 27 39 710 683 1,459	1984 85 n/a n/a 5 371 34 98 n/a n/a n/a 1 594 21 49 657 426 1,153	1985 161 n/a n/a 3 511 15 137 n/a n/a n/a 0 827 18 38 631 486 1,173	62 n/a n/a 6 501 47 87 n/a n/a 0 703 81 46 740 641	119 n/a n/a 5 378 25 131 n/a n/a 1/a 1/a 1/a 1/a 1/a 1/a 1/a 1/a 1/a 1	108 3 2 4 301 45 134 28 7 0 0 632 37 44 467 586	151 6 1 12 375 46 148 35 8 0 1 783 41 470 607	103 7 0 46 408 50 69 18 10 4 0 745 23 65 496 557 1,141	

								200													
DISTRICT V				FILINGS															TAB	LE DC-4	
BAR HARBOR	1981	1982	1983	1984	1985	1986	1987	1988	FY'89	FY'90	1981	1000		POSITION		4000	4007	4000	-	(con't.)	
				1533	1444	T-2-7-F	TAAL	1200	LIZE	1.1.50	1801	1982	1983	1984	1985	1986	1987	1988	FY'89	FY'90	
General Civil	94	115	.67	85	102	62	80	57	52	93	60	104	52	86	118	- 20	54	21	10	22	
Forcible Entry	n/a	∘n/a	n/a	n/a	n/a	n/a	n/a	11	12	7	n/a	n/a	n/a	n/a	n/a	n/a	n/a	4	4		
Land Use	n/a	n/a	n/a	n/a	n/a	n/a	n/a	2	2	. 2	n/a	n/a	п/a	n/a	. n/a	n/a	n/a	0	0	3	
Money Judgments	36	20	13	18	12	19	13	37	26	38	37	46	11	11	6	. 11/a	14	-	•	0	
Small Claims	157	174	178	124	163	270	255	252	263	262	141	191	190	104	150		235	22	10	9	
Protection From Abuse	0	19	5	20	7	13	18	18	17	33	170	12	. 190	14	3	138 9	235	202	241	195	
Divorce	88	62	55	66	79	50	68	67	71	69	67	79	52			-		. 12	16	11	
Protection From Harassment	n/a	n/a	n/a	n/a	n/a	n/a	n/a	7	9	26	n/a			68	56	36	48	58	58	59	
Other Family Matters	n/a	n/a	n/a	n/a	_ n/a	n/a	n/a	10	14	13	n/a	n/a	n/a	n/a	n/a	n/a	n/a	4	6	8	
Protective Custody	n/a	n/a	n/a	n/a	n/a	n/a	n/a	. 3	4	7	n/a	n/a	n/a	n/a	n/a	n/a	n/a	0	2	0 .	
Mental Health		. 0			0		0		ō	2	1 17 a	n/a O	n/a	n/a	n/a	.n/a	n/a	3	3	0	
	•	•	.	ĭ				v	U	2	, ,	U	0	0	. 0	0	0	0	. 0	. 0	
Sub Total	375	390	318	313	363	414	434	464	470	552	305	432	309	283	333	211	357	200	050	007	
				. •							""	704	003	203	333	211	337	326	350	307	
Juvenile	. 11	30	29	21	19	25	50	15	23	16	15	25	27	21	12	16	35	12	12	4	
Criminal A,B,C	25	15	21	19	1.5	11	28	24	25	28	18	18	15	22	12	7	27	15	15	32	
Criminal D,E	252	319	281	260	343	250	241	283	307	300	221	305	305	260	306	239	172	257	286	280	
Traffic Criminal	251	- 85	. 113	250	188	352	404	533	597	539	223	83	135	222	179	274	342	574	606	528	
																	V-12	9/4	000	. 528	
Sub Total	539	449	444	550	565	638	723	855	952	883	477	431	482	525	509	536	576	858	919	844	
Civil Violations/Traffic Inf	570	000									1		100						• -		
Civil Violations/Traffic Inf.	572	603	424	382	659	780	637	869	1,101	1,004	513	615	459	355	639	677	593	898	1,124	1,055	
TOTAL	1,486	1,442	1,186	1,245	1,587	1,832	1,794	2,188	2,523	2,439	1,295	1 470	1.050	4.400	4 404		4 500	4			
	.,	.,	.,	1,210	,,00,	1,002	1,134	2,100	2,023	2,408	1,293	1,478	1,250	1,163	1,481	1,424	1,526	2,082	2,393	2,206	
											1										
											l .										
DISTRICT V				FILINGS							1		DIS	POSITIO	NS						
DISTRICT V BELFAST (d)	1981	1982	1983	FILINGS 1984	1985	1986	1987	1988	EY:89	FY'90	1981	1982	DIS 1983	POSITIOI 1984	NS 1985	1985	1967	1988	FY'89	FY'90	
BELFAST (d)			1983	1984						-			1983	1984		1985	1967	1988	FY'89	FY'90	
BELFAST (d) General Civil	219	228	1983 186	1984 188	138	161	243	150	161	208	158	175	1 <u>983</u> 78	1984 126		1985 121	1967 212	1988 198	FY'89 179	FY'90 183	
BELFAST (d) General Civil Forcible Entry	219 n/a	228 n/a	1963 186 n/a	1984 188 n/a	138 n/a	161 n/a	243 n/a	150 35	161 34	208 33			1983	1984	1985			-	.,		
BELFAST (d) General Civil Forcible Entry Land Use	219 n/a n/a	228 n/a n/a	1983 186 n/a n/a	1984 188 n/a n/a	138 n/a n/a	161 n/a n/a	243 n/a n/a	150 35 2	161 34 0	208 33 2	158 n/a n/a	175	1 <u>983</u> 78	1984 126	<u>1985</u> 114	121	212	198	179	183	
BELFAST (d) General Civil Forcible Entry Land Use Money Judgments	219 n/a n/a 119	228 n/a n/a 66	1983 186 n/a n/a 69	1984 188 n/a n/a 62	138 n/a n/a 44	161 n/a n/a 37	243 n/a n/a 52	150 35 2 59	161 34 0 66	208 33 2 115	158 n/a n/a 88	175 n/a	1983 76 n/a	1984 126 n/a	1985 114 n/a	121 n/a	212 n/a	198	179 28	183 35 0	
BELFAST (d) General Civil Forcible Entry Land Use Money Judgments Small Claims	219 n/a n/a 119 494	228 n/a n/a 66 458	1983 186 n/a n/a 69 652	1984 188 n/a n/a 62 492	138 n/a n/a 44 557	161 n/a n/a 37 855	243 n/a n/a 52 811	150 35 2 59 783	161 34 0 66 754	208 33 2 115 854	158 n/a n/a 88 428	175 n/a n/a	1983 78 n/a n/a	1984 126 n/a n/a	1985 114 n/a n/a	121 n/a n/a	212 n/a n/a	198 31 2	179 28 0	183 35 0 76	
BELFAST (d) General Civil Forcible Entry Land Use Money Judgments Small Claims Protection From Abuse	219 n/a n/a 119 494	228 n/a n/a 66 458	1983 186 n/a n/a 69 652 28	1984 188 n/a n/a 62 492 43	138 n/a n/a 44 557 43	161 n/a n/a 37 855 68	243 n/a n/a 52 811	150 35 2 59 783 102	161 34 0 66 754	208 33 2 115	158 n/a n/a 88	175 n/a n/a 59	78 n/a n/a 52	1984 126 n/a n/a 35	1985 114 n/a n/a 41	121 n/a n/a 20	212 n/a n/a 54	198 31 2 48	179 28 0 48	183 35 0 76 750	
BELFAST (d) General Civil Forcible Entry Land Use Money Judgments Small Claims Protection From Abuse Divorce	219 n/a n/a 119 494 0	228 n/a n/a 66 458 17	1983 186 n/a n/a 69 652 28 167	1984 188 n/a n/a 62 492 43 194	138 n/a n/a 44 557 43 161	161 n/a n/a 37 855 68 171	243 n/a n/a 52 811 81	150 35 2 59 783 102 203	161 34 0 66 754	208 33 2 115 854	158 n/a n/a 88 428	175 n/a n/a 59	78 n/a n/a 52 534	1984 126 n/a n/a 35 465	1985 114 n/a n/a 41 489	121 n/a n/a 20 699	212 n/a n/a 54 629	198 31 2 48 730	179 28 0 48 628 89	183 35 0 76 750 70	
BELFAST (d) General Civil Forcible Entry Land Use Money Judgments Small Claims Protection From Abuse Divorce Protection From Harassment	219 n/a n/a 119 494 0 192 n/a	228 n/a n/a 66 458 17 172 n/a	1983 186 n/a n/a 69 652 28	1984 188 n/a n/a 62 492 43	138 n/a n/a 44 557 43	161 n/a n/a 37 855 68	243 n/a n/a 52 811	150 35 2 59 783 102	161 34 0 66 754	208 33 2 115 854 91	158 n/a n/a 88 428	175 n/a n/a 59 391	78 n/a n/a 52 534 18	1984 126 n/a n/a 35 465 24	1985 114 n/a n/a 41 489 29	121 n/a n/a 20 699 51 159	212 n/a n/a 54 629 71 166	198 31 2 48 730 78 198	179 28 0 48 628 89 210	183 35 0 76 750 70 180	
BELFAST (d) General Civil Forcible Entry Land Use Money Judgments Small Claims Protection From Abuse Divorce Protection From Harassment Other Family Matters	219 n/a n/a 119 494 0 192 n/a n/a	228 n/a n/a 66 458 17	1983 186 n/a n/a 69 652 28 167	1984 188 n/a n/a 62 492 43 194	138 n/a n/a 44 557 43 161	161 n/a n/a 37 855 68 171	243 n/a n/a 52 811 81	150 35 2 59 783 102 203	161 34 0 66 754 97 226	208 33 2 115 854 91 193	158 n/a n/a 88 428 0 156	175 n/a n/a 59 391 15	78 n/a n/a 52 534 18	1984 126 n/a n/a 35 465 24 173	1985 114 n/a n/a 41 489 29 125	121 n/a n/a 20 699 51	212 n/a n/a 54 629 71	198 31 2 48 730 78 198 61	179 28 0 48 628 89 210	183 35 0 76 750 70 180 51	
BELFAST (d) General Civil Forcible Entry Land Use Money Judgments Small Claims Protection From Abuse Divorce Protection From Harassment Other Family Matters Protective Custody	219 n/a n/a 119 494 0 192 n/a n/a	228 n/a n/a 66 458 17 172 n/a n/a	1983 186 n/a n/a 69 652 28 167 n/a	1984 188 n/a n/a 62 492 43 194 n/a	138 n/a n/a 44 557 43 161 n/a	161 n/a n/a 37 855 68 171 n/a	243 n/a n/a 52 811 81 185 n/a	150 35 2 59 783 102 203 127	161 34 0 68 754 97 226 143	208 33 2 115 854 91 193 74	158 n/a n/a 88 428 0 156 n/a	175 n/a n/a 59 391 15 126 n/a	78 n/a n/a 52 534 16 104 n/a	1984 126 n/a n/a 35 465 24 173 n/a	1985 114 n/a n/a 41 489 29 125 n/a n/a	121 n/a n/a 20 699 51 159 n/a n/a	212 n/a n/a 54 629 71 166 n/a	198 31 2 48 730 78 198 61	179 28 0 48 628 89 210 89	183 35 0 76 750 70 180 51 25	
BELFAST (d) General Civil Forcible Entry Land Use Money Judgments Small Claims Protection From Abuse Divorce Protection From Harassment Other Family Matters	219 n/a n/a 119 494 0 192 n/a n/a	228 n/a n/a 66 458 17 172 n/a	1983 186 n/a n/a 69 652 28 167 n/a n/a	1984 188 n/a n/a 62 492 43 194 n/a	138 n/a n/a 44 557 43 161 n/a	161 n/a n/a 37 855 68 171 n/a	243 n/a n/a 52 811 81 185 n/a	150 35 2 59 783 102 203 127 28	161 34 0 68 754 97 226 143	208 33 2 115 854 91 193 74	158 n/a n/a 88 428 0 156 n/a	175 n/a n/a 59 391 15 126 n/a	78 n/a n/a 52 534 18 104 n/a n/a	1984 126 n/a n/a 35 465 24 173 n/a n/a	1985 114 n/a n/a 41 489 29 125 n/a	121 n/a n/a 20 699 51 159 n/a	212 n/a n/a 54 629 71 166 n/a	198 31 2 48 730 78 198 61	179 28 0 48 628 89 210 89 17 6	183 35 0 76 750 70 180 51 25	
BELFAST (d) General Civil Forcible Entry Land Use Money Judgments Small Claims Protection From Abuse Divorce Protection From Harassment Other Family Matters Protective Custody Mental Health	219 n/a n/a 119 494 0 192 n/a n/a 0	228 n/a n/a 68 458 17 172 n/a n/a 0	1983 186 n/a n/a 69 652 28 167 n/a n/a 0	1984 188 n/a n/a 62 492 43 194 n/a n/a 0	138 n/a n/a 44 557 43 161 n/a n/a 0	161 n/a n/a 37 855 68 171 n/a n/a 0	243 n/a n/a 52 811 81 185 n/a n/a 0	150 35 2 59 783 102 203 127 28 15	161 34 0 68 754 97 226 143 49	208 33 2 115 854 91 193 74 34	158 n/a n/a 88 428 0 156 n/a n/a	175 n/a n/a 59 391 15 126 n/a n/a	78 n/a n/a 52 534 18 104 n/a n/a n/a	1984 126 n/a n/a 35 465 24 173 n/a n/a	1985 114 n/a n/a 41 489 29 125 n/a n/a	121 n/a n/a 20 699 51 159 n/a n/a	212 n/a n/a 54 629 71 166 n/a n/a	198 31 2 48 730 78 198 61 10	179 28 0 48 628 89 210 89	183 35 0 76 750 70 180 51 25	
BELFAST (d) General Civil Forcible Entry Land Use Money Judgments Small Claims Protection From Abuse Divorce Protection From Harassment Other Family Matters Protective Custody	219 n/a n/a 119 494 0 192 n/a n/a	228 n/a n/a 66 458 17 172 n/a n/a	1983 186 n/a n/a 69 652 28 167 n/a n/a	1984 188 n/a n/a 62 492 43 194 n/a n/a	138 n/a n/a 44 557 43 161 n/a n/a	161 n/a n/a 37 855 68 171 n/a n/a	243 n/a n/a 52 811 81 185 n/a n/a	150 35 2 59 783 102 203 127 28 15	161 34 0 68 754 97 226 143 49	208 33 2 115 854 91 193 74 34	158 n/a n/a 88 428 0 156 n/a n/a	175 n/a n/a 59 391 15 126 n/a n/a	78 n/a n/a 52 534 18 104 n/a n/a n/a	1984 126 n/a n/a 35 465 24 173 n/a n/a	1985 114 n/a n/a 41 489 29 125 n/a n/a	121 n/a n/a 20 699 51 159 n/a n/a	212 n/a n/a 54 629 71 166 n/a n/a	198 31 2 48 730 78 198 61 10	179 28 0 48 628 89 210 89 17 6	183 35 0 76 750 70 180 51 25	
General Civil Forcible Entry Land Use Money Judgments Small Claims Protection From Abuse Divorce Protection From Harassment Other Family Matters Protective Custody Mental Health	219 n/a n/a 119 494 0 192 n/a n/a 0	228 n/a n/a 68 458 17 172 n/a n/a 0	1983 186 n/a n/a 69 652 28 167 n/a n/a 0	1984 188 n/a 62 492 43 194 n/a n/a 0	138 n/a n/a 44 557 43 161 n/a n/a 0	161 n/a n/a 37 855 68 171 n/a n/a 0	243 n/a n/a 52 811 81 185 n/a n/a 0	150 35 2 59 783 102 203 127 28 15 0	161 34 0 66 754 97 226 143 49 18 0	208 33 2 115 854 91 193 74 34 9 0	158 n/a n/a 88 428 0 156 n/a n/a 0 830	175 n/a n/a 59 391 15 126 n/a n/a 0	78 n/a n/a 52 534 16 104 n/a n/a n/a 782	1984 126 n/a n/a 35 465 24 173 n/a n/a 0	1985 114 n/a n/a 41 489 29 125 n/a n/a 0	121 n/a n/a 20 699 51 159 n/a n/a 0	212 n/a n/a 54 629 71 166 n/a n/a 0	198 31 2 48 730 78 198 61 10 0	179 28 0 48 628 89 210 89 17 6 0	183 35 0 76 750 70 180 51 25 7 0	
General Civil Forcible Entry Land Use Money Judgments Small Claims Protection From Abuse Divorce Protection From Harassment Other Family Matters Protective Custody Mental Health Sub Total	219 n/a n/a 119 494 0 192 n/a n/a 0	228 n/a n/a 68 458 17 172 n/a n/a 0	1983 186 n/a n/a 69 652 28 167 n/a n/a 0	1984 188 n/a n/a 62 492 43 194 n/a n/a 0 979	138 n/a n/a 44 557 43 161 n/a n/a 0	161 n/a n/a 37 855 68 171 n/a n/a 0	243 n/a n/a 52 811 81 185 n/a n/a 0	150 35 2 59 783 102 203 127 28 15 0	161 34 0 66 754 97 226 143 49 18 0	208 33 2 115 854 91 193 74 34 9 0	158 n/a n/a 88 428 0 156 n/a n/a 0 830	175 n/a n/a 59 391 15 126 n/a n/a 0	78 n/a n/a 52 534 18 104 n/a n/a 0 782 63	1984 126 n/a n/a 35 465 24 173 n/a n/a 0 823	1985 114 n/a n/a 41 489 29 125 n/a n/a 0 798	121 n/a n/a 20 699 51 159 n/a n/a 0	212 n/a n/a 54 629 71 166 n/a n/a 0	198 31 2 48 730 78 198 61 10 0	179 28 0 48 628 89 210 89 17 6 0	183 35 0 76 750 70 180 51 25 7 0	
BELFAST (d) General Civil Forcible Entry Land Use Money Judgments Small Claims Protection From Abuse Divorce Protection From Harassment Other Family Matters Protective Custody Mental Health Sub Total Juvenile Criminal A,B,C	219 n/a n/a 119 494 0 192 n/a n/a n/a 0	228 n/a n/a 66 458 17 172 n/a n/a 0 941	1983 186 n/a n/a 69 652 28 167 n/a n/a 0 1,102 30 47	1984 188 n/a 62 492 43 194 n/a n/a 0 979	138 n/a n/a 44 557 43 161 n/a n/a 0 943 117 51	161 n/a n/a 37 855 68 171 n/a n/a n/a 0	243 n/a n/a 52 811 81 185 n/a n/a n/a 0 1,372	150 35 2 59 783 102 203 127 28 15 0	161 34 0 66 754 97 226 143 49 18 0	208 33 2 115 854 91 193 74 34 9 0	158 n/a n/a 88 428 0 156 n/a n/a 0 830 81 90	175 n/a n/a 59 391 15 126 n/a n/a 0 766	78 n/a n/a 52 534 16 104 n/a n/a 1782 63 44	1984 126 n/a n/a 35 465 24 173 n/a n/a n/a 71 38	1985 114 n/a n/a 41 489 29 125 n/a n/a 0 798	121 n/a n/a 20 699 51 159 n/a n/a n/a 0 1,050 108 60	212 n/a n/a 54 629 71 166 n/a n/a 0 1,132	198 31 2 48 730 78 198 61 10 0 1,366	179 28 0 48 628 89 210 89 17 6 0	183 35 0 76 750 70 180 51 25 7 0	
BELFAST (d) General Civil Forcible Entry Land Use Money Judgments Small Claims Protection From Abuse Divorce Protection From Harassment Other Family Matters Protective Custody Mental Health Sub Total Juvenile Criminal A,B,C Criminal D,E	219 n/a n/a 119 494 0 192 n/a n/a n/a n/a 733	228 n/a n/a 66 458 17 172 n/a n/a 941 95 78	1983 186 n/a 69 652 28 167 n/a n/a 0 1,102 30 47 649	1984 188 n/a 62 492 43 194 n/a n/a 0 979 101 47 573	138 n/a n/a 44 557 43 161 n/a n/a n/a 117 51 642	161 n/a n/a 37 855 68 171 n/a n/a n/a 1,292	243 n/a n/a 52 811 81 185 n/a n/a n/a 1,372 85 43 560	150 35 2 59 783 102 203 127 28 15 0	161 34 0 66 754 97 226 143 49 18 0 0 1,548	208 33 2 115 854 91 193 74 34 9 0	158 n/a n/a 88 428 0 156 n/a n/a n/a 0 830 81 90 814	175 n/a n/a 59 391 15 126 n/a n/a 0 766	78 n/a n/a 52 534 18 104 n/a n/a n/a 18 0 782 63 44 639	1984 126 n/a n/a 35 465 24 173 n/a n/a n/a 173 173 823 71 38 584	1985 114 n/a 141 489 29 125 n/a n/a 0 798 131 52 585	121 n/a n/a 20 699 51 159 n/a n/a n/a n/a n/a 60 552	212 n/a n/a 54 629 71 166 n/a n/a n/a 1,132 73 56 534	198 31 2 48 730 78 198 61 10 0 1,366	179 28 0 48 628 89 210 89 17 6 0 1,294	183 35 0 76 750 70 180 51 25 7 0 1,377	
BELFAST (d) General Civil Forcible Entry Land Use Money Judgments Small Claims Protection From Abuse Divorce Protection From Harassment Other Family Matters Protective Custody Mental Health Sub Total Juvenile Criminal A,B,C	219 n/a n/a 119 494 0 192 n/a n/a n/a 0	228 n/a n/a 66 458 17 172 n/a n/a 0 941	1983 186 n/a n/a 69 652 28 167 n/a n/a 0 1,102 30 47	1984 188 n/a 62 492 43 194 n/a n/a 0 979	138 n/a n/a 44 557 43 161 n/a n/a 0 943 117 51	161 n/a n/a 37 855 68 171 n/a n/a n/a 0	243 n/a n/a 52 811 81 185 n/a n/a n/a 0 1,372	150 35 2 59 783 102 203 127 28 15 0	161 34 0 66 754 97 226 143 49 18 0	208 33 2 115 854 91 193 74 34 9 0	158 n/a n/a 88 428 0 156 n/a n/a 0 830 81 90	175 n/a n/a 59 391 15 126 n/a n/a 0 766	78 n/a n/a 52 534 16 104 n/a n/a 1782 63 44	1984 126 n/a n/a 35 465 24 173 n/a n/a n/a 71 38	1985 114 n/a n/a 41 489 29 125 n/a n/a 0 798	121 n/a n/a 20 699 51 159 n/a n/a n/a 0 1,050 108 60	212 n/a n/a 54 629 71 166 n/a n/a 0 1,132	198 31 2 48 730 78 198 61 10 0 1,366	179 28 0 48 628 89 210 89 17 6 0	183 35 0 76 750 70 180 51 25 7 0	
BELFAST (d) General Civil Forcible Entry Land Use Money Judgments Small Claims Protection From Abuse Divorce Protection From Harassment Other Family Matters Protective Custody Mental Health Sub Total Juvenile Criminal A,B,C Criminal D,E	219 n/a n/a 119 494 0 192 n/a n/a n/a n/a 733	228 n/a n/a 66 458 17 172 n/a n/a 941 95 78	1983 186 n/a 69 652 28 167 n/a n/a 0 1,102 30 47 649	1984 188 n/a 62 492 43 194 n/a n/a 0 979 101 47 573	138 n/a n/a 44 557 43 161 n/a n/a n/a 117 51 642	161 n/a n/a 37 855 68 171 n/a n/a n/a 1,292	243 n/a n/a 52 811 81 185 n/a n/a n/a 1,372 85 43 560	150 35 2 59 783 102 203 127 28 15 0	161 34 0 66 754 97 226 143 49 18 0 0 1,548	208 33 2 115 854 91 193 74 34 9 0	158 n/a n/a 88 428 0 156 n/a n/a n/a 0 830 81 90 814 1,152	175 n/a 59 391 15 126 n/a n/a 0 766 69 81 1,054	76 n/a n/a 52 534 16 104 n/a n/a n/a 0 782 63 44 639 852	1984 126 n/a n/a 35 465 24 173 n/a n/a n/a 38 584 656	1985 114 n/a n/a 41 489 29 125 n/a n/a 0 798 131 52 585 1,037	121 n/a n/a 20 699 51 159 n/a n/a n/a 0 1,050 108 60 552 879	212 n/a n/a 549 71 166 n/a n/a 0 1,132 73 56 534 897	198 31 2 48 730 78 198 61 10 0 0 1,366 73 62 685 956	179 28 0 48 628 89 210 89 17 6 0 1,294 68 97 788	183 35 0 76 750 70 180 51 25 7 0 1,377 117 95 755 1,035	
General Civil Forcible Entry Land Use Money Judgments Small Claims Protection From Abuse Divorce Protection From Harassment Other Family Matters Protective Custody Mental Health Sub Total Juvenile Criminal A,B,C Criminal D,E Traffic Criminal	219 n/a n/a 119 494 0 192 n/a n/a n/a 0 1,024 86 94 733 1,130 2,043	228 n/a n/a 66 458 17 172 n/a n/a n/a 745 1,078	1983 186 n/a n/a 69 652 28 167 n/a n/a 0 1,102 30 47 649 872 1,598	188 n/a 62 492 43 194 n/a n/a 0 979 101 47 573 688	138 n/a n/a 44 557 43 161 n/a n/a 0 943 117 51 642 1,094	161 n/a n/a 37 855 68 171 n/a n/a 0 1,292 105 50 499 1,047	243 n/a n/a 52 811 185 n/a n/a 0 1,372 85 43 560 967	150 35 2 59 783 102 203 127 28 15 0 1,504 85 87 728 991	161 34 0 66 754 97 226 143 49 18 0 1,548 88 98 785	208 33 2 115 854 91 193 74 34 9 0	158 n/a n/a 88 428 0 156 n/a n/a n/a 0 830 81 90 814	175 n/a n/a 59 391 15 126 n/a n/a 0 766	78 n/a n/a 52 534 18 104 n/a n/a n/a 18 0 782 63 44 639	1984 126 n/a n/a 35 465 24 173 n/a n/a n/a 173 173 823 71 38 584	1985 114 n/a 141 489 29 125 n/a n/a 0 798 131 52 585	121 n/a n/a 20 699 51 159 n/a n/a n/a n/a n/a 60 552	212 n/a n/a 54 629 71 166 n/a n/a n/a 1,132 73 56 534	198 31 2 48 730 78 198 61 10 0 1,366	179 28 0 48 628 89 210 89 17 6 0 1,294	183 35 0 76 750 70 180 51 25 7 0 1,377	
General Civil Forcible Entry Land Use Money Judgments Small Claims Protection From Abuse Divorce Protection From Harassment Other Family Matters Protective Custody Mental Health Sub Total Juvenile Criminal A,B,C Criminal D,E Traffic Criminal	219 n/a n/a 119 494 0 192 n/a n/a n/a 0 1,024 86 94 733 1,130	228 n/a n/a 68 458 17 172 n/a n/a 0 941 95 745 1,078	1983 186 n/a n/a 69 652 28 167 n/a n/a 0 1,102 30 47 649 872	188 n/a 62 492 43 194 n/a n/a 0 979 101 47 573 688	138 n/a n/a 44 557 43 161 n/a n/a 0 943 117 51 642 1,094	161 n/a n/a 37 855 68 171 n/a n/a 0 1,292 105 50 499 1,047	243 n/a n/a 52 811 185 n/a n/a 0 1,372 85 43 560 967	150 35 2 59 783 102 203 127 28 15 0 1,504 85 87 728 991	161 34 0 66 754 97 226 143 49 18 0 1,548 88 98 785	208 33 2 115 854 91 193 74 34 9 0	158 n/a n/a 88 428 0 156 n/a n/a n/a 0 830 81 90 814 1,152	175 n/a 59 391 15 126 n/a n/a 0 766 69 81 1,054	76 n/a n/a 52 534 16 104 n/a n/a n/a 0 782 63 44 639 852	1984 126 n/a n/a 35 465 24 173 n/a n/a n/a 38 584 656	1985 114 n/a n/a 41 489 29 125 n/a n/a 0 798 131 52 585 1,037	121 n/a n/a 20 699 51 159 n/a n/a n/a 0 1,050 108 60 552 879	212 n/a n/a 549 71 166 n/a n/a 0 1,132 73 56 534 897	198 31 2 48 730 78 198 61 10 0 0 1,366 73 62 685 956	179 28 0 48 628 89 210 89 17 6 0 1,294 68 97 788	183 35 0 76 750 70 180 51 25 7 0 1,377 117 95 755 1,035	
General Civil Forcible Entry Land Use Money Judgments Small Claims Protection From Abuse Divorce Protection From Harassment Other Family Matters Protective Custody Mental Health Sub Total Juvenile Criminal A,B,C Criminal D,E Traffic Criminal Sub Total Civil Violations/Traffic Inf.	219 n/a n/a 119 494 0 192 n/a n/a n/a n/a 1,024 86 94 733 1,130 2,043	228 n/a n/a 66 458 17 172 n/a n/a n/a 745 1,078 1,998	1983 186 n/a 69 652 28 167 n/a n/a n/a 0 1,102 30 47 649 872 1,598	1984 188 n/a 62 492 43 194 n/a n/a n/a 0 979 101 47 573 688 1,409	138 n/a n/a 44 557 43 161 n/a n/a n/a 151 642 1,094 1,904 1,069	161 n/a n/a 37 855 68 171 n/a n/a n/a 1,292 105 50 499 1,047 1,701 1,554	243 n/a n/a 52 811 81 185 n/a n/a n/a 0 1,372 85 43 560 967 1,655 2,339	150 35 2 59 783 102 203 127 28 15 0 1,504 85 87 728 991 1,892	161 34 0 66 754 97 226 143 49 18 0 1,548 88 98 785 1,136 2,107 2,008	208 33 2 115 854 91 193 74 34 9 0 1,613 121 116 743 975 1,955	158 n/a n/a 88 428 0 156 n/a n/a n/a 0 830 81 90 814 1,152 2,137	175 n/a n/a 59 391 15 126 n/a n/a n/a n/a n/a 1558 1,054 1,862 1,279	78 n/a n/a 52 534 18 104 n/a n/a n/a 0 782 63 44 639 852 1,598 1,082	1984 126 n/a n/a 35 465 24 173 n/a n/a n/a 0 823 71 38 584 656 1,349 736	1985 114 n/a n/a 41 489 29 125 n/a n/a 0 798 131 52 585 1,037	121 n/a n/a 20 699 51 159 n/a n/a 0 1,050 108 60 552 879 1,599	212 n/a n/a 54 629 71 166 n/a n/a 0 1,132 73 56 534 897	198 31 2 48 730 78 198 61 10 10 0 1,366 73 62 685 956	179 28 0 48 628 89 210 89 17 6 0 1,294 68 97 788 1,135 2,088	183 35 0 76 750 70 180 51 25 7 0 1,377 117 95 755 1,035	
General Civil Forcible Entry Land Use Money Judgments Small Claims Protection From Abuse Divorce Protection From Harassment Other Family Matters Protective Custody Mental Health Sub Total Juvenile Criminal A,B,C Criminal D,E Traffic Criminal	219 n/a n/a 119 494 0 192 n/a n/a n/a 0 1,024 86 94 733 1,130 2,043	228 n/a n/a 66 458 17 172 n/a n/a n/a 745 1,078	1983 186 n/a n/a 69 652 28 167 n/a n/a 0 1,102 30 47 649 872 1,598	1984 188 n/a n/a 62 492 43 194 n/a n/a 0 979 101 47 573 688 1,409	138 n/a n/a 44 557 43 161 n/a n/a 0 943 117 51 642 1,094 1,904	161 n/a n/a 37 855 68 171 n/a n/a 0 1,292 105 50 499 1,047	243 n/a 52 811 81 185 n/a n/a 0 1,372 85 43 560 967	150 35 2 59 783 102 203 127 28 15 0 1,504 85 87 728 991	161 34 0 66 754 97 226 143 49 18 0 1,548 88 98 785 1,136	208 33 2 115 854 91 193 74 34 9 0 1,613 121 116 743 975	158 n/a n/a 88 428 0 156 n/a n/a 0 830 81 90 814 1,152 2,137	175 n/a n/a 59 391 15 126 n/a n/a 0 766 69 81 658 1,054	78 n/a n/a n/a 16 104 n/a n/a n/a 0 782 63 44 639 852 1,598	1984 126 n/a n/a 35 465 24 173 n/a n/a 0 823 71 38 584 656	1985 114 n/a n/a 41 489 29 125 n/a n/a 0 798 131 52 585 1,037	121 n/a n/a 20 699 51 159 n/a n/a 0 1,050 108 60 552 879 1,599	212 n/a n/a 54 629 71 166 n/a n/a 0 1,132 73 56 534 897	198 31 2 48 730 78 198 61 10 10 0 1,366 73 62 685 956	179 28 0 48 628 89 210 89 17 6 0 1,294 68 97 788 1,135 2,088	183 35 0 76 750 70 180 51 25 7 0 1,377 117 95 755 1,035	

DISTRICT V			;	FILINGS									DIS	POSITIO	NS.				TAB	LE DC-4 (con't.)	
ELLSWORTH	1981	1982	1983	1984	<u>1985</u>	1986	1987	1988	FY'89	EY'90	1981	1982	1983	1984	1985	1986	1987	1988	FY'89	EY'90	
General Civil	259	285	232	264	265	247	334	318	289	412	255	296	224	278	272	122	141	114	177	94	
Forcible Entry	n/a	n/a	n/a	n/a	n/a	n/a	n/a	27	29	38	n/a	n/a	n/a	n/a	n/a	n/a	n/a	9	10	7	
Land Use	n/a	n/a	n/a	n/a	n/a	n/a	n/a	7	10	30	n/a	n/a	n/a	n/a	n/a	n/a	n/a	0	0	5	
Money Judgments	115	74	61	77	73	91	88	87	97	87	156	149	111	80	79	69	51	36	57	67	
Small Claims	648	747	770	631	891	778	767	759	740	693	556	725	722	601	71.7	714	759	587	540	602	
Protection From Abuse Divorce	0 221	34 222	54 238	62 223	50 219	. 83 201	82	79	77	96	0	27	49	59	48	37	31	51	56	64	
Protection From Harassment	n/a	n/a	n/a	223 n/a	219 n/a	201 n/a	192 n/a	206 42	207 40	236 64	213	219	213	219	207	183	153	209	174	195	
Other Family Matters	n/a	n/a	n/a	n/a	n/a	n/a	n/a	52	54	53	n/a n/a	n/a n/a	n/a n/a	n/a n/a	n/a n/a	n/a n/a	n/a	20	20	61	
Protective Custody	n/a	n/a	n/a	n/a	n/a	n/a	n/a	19	28	34	n/a	n/a	n/a	n/a	n/a	n/a	n/a n/a	- 16	. 16	21 4	
Mental Health	0	0	0	0	0	0	0	1	0	2	0	0	0	0	0	. "0	. 0	1	ó	ō	
Sub Totai	1,243	1,362	1,355	1,257	1,498	1,400	1,463	1,597	1,571	1,745	1,180	1,416	1,319	1,237	1,323	1,125	1,135	1,043	1,051	1,120	
Juvenile	70	88	114	68	119	116	51	69	98	78	67	79	98	96	106	88	57	50	00		
Criminal A,B,C	51	73	63	97	75	84	108	106	111	127	53	77	54	79	65	81	106	58 97	98 110	69 112	
Criminal D,E	728	1,001	884	850	967	967	899	932	870	989	650	954	709	726	897	1.002	850	863	849	906	
Traffic Criminal	1,585	1,435	1,368	1,199	1,178	1,134	1,436	1,681	1,772	2,030	1,556	1,441	1,379	1,247	1,128	1,135	1,170	1,656	1,797	1,815	
Sub Total	2,434	2,597	2,429	2,214	2,339	2,301	2,494	2,788	2,851	3,224	2,326	2,551	2,240	2,148	2,196	2,306	2,183	2,674	2,854	2,902	
Civil Violations/Traffic Inf.	1,991	2,499	2,487	2,149	2,039	2,338	2,765	3,067	3,217	3,503	1,911	3,232	2,512	2,213	2,087	2,131	2,694	3,171	3,285	3,323	
TOTAL	5,668	6,458	6,251	5,620	5,876	6,039	6,722	7,452	7,639	8,472	5,417	7,199	6,071	5,598	5,606	5,562	6,012	8,888	7,190	7,345	
DISTRICT VI				ILINGS										· · · · · ·							
BATH	1981	1982	1983	1984	1985	1986	1987	1988	FY'89	EY'90	1981	1982	DIS 1983	POSITION 1984	NS 1985	1986	1987	1988	FY'89	FY'90	
General Civil	373	303	267	296	254	240	297	242	282	. 302	275	403	275	314	243	247	284				
Forcible Entry	n/a	n/a	n/a	n/a	n/a	n/a	n/a	74	75	83	n/a	n/a	n/a	n/a	n/a	n/a	n/a	220 60	242 66	217 84	-
Land Use	n/a	n/a	n/a	n/a	n/a	n/a	n/a	3	. 1	1	n/a	n/a	n/a	n/a	n/a	n/a	n/a	2	1	0	
Money Judgments	138	98	119	101	85	86	69	96	88	115	117	67	77	60	49	71	57	83	86	101	
Small Claims	517	524	571	476	510	539	491	518	577	656	473	440	535	480	551	495	465	483	536	530	
Protection From Abuse	0	32	38	46	80	88	119	104	124	135	0	22	31	41	50	81	119	109	115	129	
Divorce Protection From Harassment	240 n/a	215 n/a	207 n/a	196 n/a	183	247	240	212	243	238	214	208	204	202	210	210	203	206	275	200	
Other Family Matters	n/a	ព/a ព/a	n/a n/a	n/a -n/a	n/a n/a	n/a n/a	n/a n/a	106 40	112 41	8.1 3.1	n/a	n/a	n/a	n/a	n/a	n/a	n/a	96	108	52	
Protective Custody	n/a	n/a	n/a	n/a	n/a	n/a	n/a	13	18	3 1	n/a n/a	n/a n/a	n/a n/a	n/a n/a	n/a n/a	n/a	n/a	23	20	25	
Mental Health	0	1	0	0	2	0	0	ő	0	ő	0	11/4	. 0	0	1/a	n/a 0	n/a 0	9	13 0	- 7 0	
Sub Total																					
	1,268	1,173	1,202	1,115	1,114	1,200	1,216	1,408	1,561	1,625	1,079	1,141	1,122	1.097	1,104	1.104	1.128	1.291	1.442	1 445	
	•			•	-		•		•	•		•			1,104	1,104	1,128	1,291	1,442	1,445	
Juvenile	97	129	58	57	68	87	106	155	125	106	105	118	52	52	70	59	107	146	127	61	
	•			•	68 163	87 134	106 88	155 121	125 108	106 171	105 81	118 103	52 62	52 83	70 138	59 157	107 92	146 122	127 100	61 157	
Juvenile Criminal A,B,C	97 84	129 112	58 68	57 95	68	87	106	155	125	106	105	118	52	52	70	59	107	146	127	61	
Juvenile Criminal A,B,C Criminal D,E	97 84 533	129 112 505	58 68 439	57 95 483	68 163 584	87 134 514	106 88 539	155 121 596	125 108 594	106 171 812	105 81 505	118 103 459	52 62 439	52 83 485	70 138 544	59 157 520	107 92 495	146 122 570	127 100 560	61 157 753	
Juvenile Criminal A,B,C Criminal D,E Traffic Criminal	97 84 533 1,610	129 112 505 1,363	58 68 439 1,328	57 95 483 799	68 163 584 687	87 134 514 818	106 88 539 1,224	155 121 596 1,006	125 108 594 894	106 171 812 1,035	105 81 505 1,588	118 103 459 1,318	52 62 439 1,331	52 83 485 822	70 138 544 627	59 157 520 782	107 92 495 1,171	146 122 570 980	127 100 560 862	61 157 753 973	
Juvenile Criminal A,B,C Criminal D,E Traffic Criminal Sub Total	97 84 533 1,610 2,324	129 112 505 1,363 2,109	58 68 439 1,328	57 95 483 799 1,434	68 163 584 687 1,502	87 134 514 818 1,553	106 88 539 1,224 1,957	155 121 596 1,006	125 108 594 894 1,721	106 171 812 1,035	105 81 505 1,588 2,279	118 103 459 1,318	52 62 439 1,331 1,884	52 83 485 822 1,442	70 138 544 627 1,379	59 157 520 782 1,518	107 92 495 1,171 1,865	146 122 570 980 1,818	127 100 560 862 1,649	61 157 753 973 1,944	

											i										
DISTRICT VI				FILINGS									Dis	POSITION	ue .				IABI	LE DC-4 (con't.)	
BRUNSWICK	1981	1982	1983	1984	1985	1986	1987	1988	FY'89	FY'90	1981	1982	1983	1984	1985	1986	1987	1988	FY'89	EY'90	
							-	-			1									T. XX	
General Civil	301	280	243	223	228	241	221	200	188	235	170	204	366	172	162	280	314	228	202		
Forcible Entry	n/a	n/a	n/a	n/a	n/a	n/a	n/a	44	45	3.7	n/a	n/a	n/a	n/a	n/a	n/a	n/a	40	44	230	
Land Use	n/a	n/a	n/a	n/a	n/a	n/a	n/a	0	2	2.	n/a	n/a	n/a	n/a	n/a	n/a	n/a	. 0	. 0	37	
Money Judgments Small Claims	114 540	78 524	94 455	47 443	62 458	76	72	67	71	76	82	54	66	32	36	45	51	48	39	1	
Protection From Abuse	340	35	435 36	443	458 41	401 48	32 ≉ 51	432	585	629	219	502	400	421	427	418	436	383	454	59	
Divorce	233	199	196	217	188	225	178	88 186	83	93	0	19	17	26	26	43	41	64	77	586	
Protection From Harassment		n/a	n/a	n/a	n/a	225 n/a	n/a	64	184 65	210 39	193	177	185	168	224	183	186	190	181	84	
Other Family Matters	n/a	n/a	n/a	n/a	n/a	n/a	n/a	16	24	20	n/a n/a	n/a n/a	n/a n/a	n/a n/a	n/a	n/a	n/a	37	51	199	
Protective Custody	n/a	n/a	n/a	n/a	n/a	n/a	n/a	10	6	1	n/a	n/a	n/a	n/a	n/a n/a	- n/a n/a	n/a n/a	6	16	36	
Mental Health	0	0	0	0		. 5	1	ō	ō	0		0		0	0	1/2	11/a	0	- 3 0	14	
										•	"		U					U	v	0	
Sub Total	1,188	1,116	1,024	978	977	996	847	1,107	1,253	1,342	664	956	1,034	819	875	970	1,030	996	1,067	1.249	
			_								ļ								.,	.,,	
Juvenile	87	73	72	49	67	81	46	76	54	60	69	66	. 61	45	51	61	55	60	62	54	
Criminal A,B,C	42	79	72	40	58	69	48	151	139	93	45	26	48	53	53	75	35	118	124	9.1	
Criminal D,E Traffic Criminal	878	590	503	388	639	531	557	567	558	897	1,532	606	490	447	557	420	483	495	513	768	
Traine Offminal	2,451	2,162	2,422	1,778	1,538	1,624	2,137	2,440	2,407	2,139	1,728	1,597	2,016	1,665	1,199	1,031	1,614	2,348	2,299	2,103	
Sub Total	3,456	2,904	3,069	2,255	2,302	2,305	2,788	3,234	3,158	3,189	2 274	2,295	0.045	0.040	4 000	4 507	0.402				
	٠, ،٠٠٠	_,00,	0,000	-,200	2,002	2,000	2,700	0,204	3,130	3,103	3,374	2,295	2,615	2,210	1,860	1,587	2,187	3,021	2,998	3,016	
Civil Violations/Traffic Int.	4,546	4,558	4,935	4,112	4,058	4,047	4,937	6,522	5,662	4,426	4,831	4.788	4,662	4,298	3.920	4,119	4,552	6,497	5.753	4,382	
·										•			.,	.,	0,020		1,001	0,457	0,700	7,002	
TOTAL	9,190	8,578	9,028	7,343	7,337	7,348	8,572	10,863	10,073	8,957	8,869	8,039	8,311	7,327	6,655	6,676	7,769	10,514	9,818	8,647	
											i										
											1										
DISTRICT VI			1	FILINGS									O.e	poemioi							
DISTRICT VI ROCKLAND	1981	1982		FILINGS	1985	1986	1987	1988	FY'89	FY'90	1981	1982		POSITION		1088	1227	1090	EViso	EVino	
HOCKLAND	1981	1982	1983	FILINGS 1984	1985	1986	1957	1988	FY'89	FY'90	1981	1982	DIS 1983	POSITION 1984	VS 1985	1986	1987	1988	FY'89	EY'90	
ROCKLAND General Civil	446	362	1983 364	1984 339	1985 365	1986 323	1987 403	<u>1988</u> 258	FY'89 240	FY'90 291	1981 409	1982 345				<u>1986</u> 325	1987 298	1988 215			
ROCKLAND General Civil Forcible Entry	446 n/a	362 n/a	1983 364 n/a	1984 339 n/a									1983	1984	1985				FY'89 196 62	201	
ROCKLAND General Civil Forcible Entry Land Use	446 n/a n/a	362 n/a n/a	1983 364 n/a n/a	1984 339 n/a n/a	365 n/a n/a	323 n/a n/a	403 n/a n/a	258 58 10	240 82 4	291 69 1	409	345	<u>1983</u> 417	1984 327	1985 330	325	298	215	196		
ROCKLAND General Civil Forcible Entry Land Use Money Judgments	446 n/a n/a 243	362 n/a n/a 205	364 n/a n/a 185	339 n/a n/a 135	365 n/a n/a 151	323 n/a n/a 98	403 n/a n/a 107	258 58 10	240 82 4 118	291 69 1	409 n/a n/a 133	345 n/a n/a 140	1983 417 n/a	1984 327 n/a	1985 330 n/a	325 n/a	298 n/a	215 46	196 62	201 52	
ROCKLAND General Civil Forcible Entry Land Use Money Judgments Small Claims	446 n/a n/a 243 816	362 n/a n/a 205 1,310	1983 364 n/a n/a 185 1,161	339 n/a n/a 135 1,112	365 n/a n/a 151 1,135	323 n/a n/a 98 1,299	403 n/a n/a 107 1,063	258 58 10 106 1,035	240 82 4 118 1,127	291 69 1 111 1,027	409 n/a n/a 133 762	345 n/a n/a 140 1,186	1983 417 n/a n/a 127 1,526	1984 327 n/a n/a	1985 330 n/a n/a	325 n/a n/a	298 n/a n/a	215 46 2	196 62 9	201 52 0	
ROCKLAND General Civil Forcible Entry Land Use Money Judgments Small Claims Protection From Abuse	446 n/a n/a 243 816 0	362 n/a n/a 205 1,310	364 n/a n/a 185 1,161 38	339 n/a n/a 135 1,112 64	365 n/a n/a 151 1,135	323 n/a n/a 98 1,299	403 n/a n/a 107 1,063 90	258 58 10 106 1,035 123	240 82 4 118 1,127 124	291 69 1 111 1,027 140	409 n/a n/a 133 762	345 n/a n/a 140 1,186 14	1983 417 n/a n/a 127 1,526 32	327 n/a n/a 94 1,237	330 n/a n/a 83 985 67	325 n/a n/a 76 1,058 77	298 n/a n/a 56	215 46 2 61	196 62 9 68	201 52 0 49	
ROCKLAND General Civil Forcible Entry Land Use Money Judgments Small Claims Protection From Abuse Divorce	446 n/a n/a 243 816 0 272	362 n/a n/a 205 1,310 22 227	364 n/a n/a 185 1,161 38 257	339 n/a n/a 135 1,112 64 257	365 n/a n/a 151 1,135 81 221	323 n/a n/a 98 1,299 90 225	403 n/a n/a 107 1,083 90 273	258 58 10 106 1,035 123 276	240 82 4 118 1,127 124 270	291 69 1 111 1,027 140 251	409 n/a n/a 133 762 0 226	345 n/a n/a 140 1,186 14 200	1983 417 n/a n/a 127 1,526 32 254	327 n/a n/a 94 1,237 50 250	330 n/a n/a 83 985 67 234	325 n/a n/a 76 1,058 77 214	298 n/a n/a 56 959	215 46 2 61 945 110 271	196 62 9 68 1,013	201 52 0 49 1,002	
ROCKLAND General Civil Forcible Entry Land Use Money Judgments Small Claims Protection From Abuse Divorce Protection From Harassment	446 n/a n/a 243 816 0 272 n/a	362 n/a n/a 205 1,310 22 227 n/a	364 n/a n/a 185 1,161 38 257 n/a	339 n/a n/a 135 1,112 64 257 n/a	365 n/a n/a 151 1,135 81 221	323 n/a n/a 98 1,299 90 225 n/a	403 n/a n/a 107 1,063 90 273 n/a	258 58 10 106 1,035 123 276 6	240 82 4 118 1,127 124 270 6	291 69 1 111 1,027 140 251 8	409 n/a n/a 133 762 0 226 n/a	345 n/a n/a 140 1,186 14 200 n/a	1983 417 n/a n/a 127 1,526 32 254 n/a	327 n/a n/a 94 1,237 50 250 n/a	330 n/a n/a 83 985 67 234 n/a	325 n/a n/a 76 1,058 77 214 n/a	298 n/a n/a 56 959 93 233 n/a	215 46 2 61 945 110 271	196 62 9 68 1,013 109 269	201 52 0 49 1,002 110 207	
ROCKLAND General Civil Forcible Entry Land Use Money Judgments Small Claims Protection From Abuse Divorce Protection From Harassment Other Family Matters	446 n/a n/a 243 816 0 272 n/a n/a	362 n/a n/a 205 1,310 22 227 n/a n/a	364 n/a n/a 185 1,161 38 257 n/a	339 n/a n/a 135 1,112 64 257 n/a n/a	365 n/a n/a 151 1,135 81 221 n/a n/a	323 n/a n/a 98 1,299 90 225 n/a n/a	403 n/a n/a 107 1,083 90 273 n/a	258 58 10 106 1,035 123 276 6 48	240 82 4 118 1,127 124 270 6 55	291 69 1 111 1,027 140 251 8 37	409 n/a n/a 133 762 0 226 n/a n/a	345 n/a n/a 140 1,186 14 200 n/a n/a	1983 417 n/a n/a 127 1,526 32 254 n/a n/a	327 n/a n/a 94 1,237 50 250 n/a n/a	330 n/a n/a 83 985 67 234 n/a	325 n/a n/a 76 1,058 77 214 n/a n/a	298 n/a n/a 56 959 93 233 n/a	215 46 2 61 945 110 271 2	196 62 9 68 1,013 109 269 4	201 52 0 49 1,002 110 207 4 25	
ROCKLAND General Civil Forcible Entry Land Use Money Judgments Small Claims Protection From Abuse Divorce Protection From Harassment Other Family Matters Protective Custody	446 n/a n/a 243 816 0 272 n/a n/a	362 n/a n/a 205 1,310 22 227 n/a n/a	1983 364 n/a n/a 185 1,161 38 257 n/a n/a	339 n/a n/a 135 1,112 64 257 n/a n/a	365 n/a n/a 151 1,135 81 221 n/a n/a	323 n/a n/a 98 1,299 90 225 n/a n/a	403 n/a n/a 107 1,083 90 273 n/a n/a	258 58 10 106 1,035 123 276 6 48 15	240 82 4 118 1,127 124 270 6 55	291 69 1 111 1,027 140 251 8 37	409 n/a n/a 133 762 0 226 n/a n/a	345 n/a n/a 140 1,186 14 200 n/a n/a	1983 417 n/a n/a 127 1,526 32 254 n/a n/a	327 n/a n/a 94 1,237 50 250 n/a n/a	330 n/a n/a 83 985 67 234 n/a n/a	325 n/a n/a 76 1,058 77 214 n/a n/a	298 n/a n/a 56 959 93 233 n/a n/a	215 46 2 61 945 110 271 2 26	196 62 9 68 1,013 109 269 4 26	201 52 0 49 1,002 110 207 4 25	
ROCKLAND General Civil Forcible Entry Land Use Money Judgments Small Claims Protection From Abuse Divorce Protection From Harassment Other Family Matters	446 n/a n/a 243 816 0 272 n/a n/a	362 n/a n/a 205 1,310 22 227 n/a n/a	364 n/a n/a 185 1,161 38 257 n/a	339 n/a n/a 135 1,112 64 257 n/a n/a	365 n/a n/a 151 1,135 81 221 n/a n/a	323 n/a n/a 98 1,299 90 225 n/a n/a	403 n/a n/a 107 1,083 90 273 n/a	258 58 10 106 1,035 123 276 6 48	240 82 4 118 1,127 124 270 6 55	291 69 1 111 1,027 140 251 8 37	409 n/a n/a 133 762 0 226 n/a n/a	345 n/a n/a 140 1,186 14 200 n/a n/a	1983 417 n/a n/a 127 1,526 32 254 n/a n/a	327 n/a n/a 94 1,237 50 250 n/a n/a	330 n/a n/a 83 985 67 234 n/a	325 n/a n/a 76 1,058 77 214 n/a n/a	298 n/a n/a 56 959 93 233 n/a	215 46 2 61 945 110 271 2	196 62 9 68 1,013 109 269 4	201 52 0 49 1,002 110 207 4 25	
ROCKLAND General Civil Forcible Entry Land Use Money Judgments Small Claims Protection From Abuse Divorce Protection From Harassment Other Family Matters Protective Custody	446 n/a n/a 243 816 0 272 n/a n/a	362 n/a n/a 205 1,310 22 227 n/a n/a	1983 364 n/a n/a 185 1,161 38 257 n/a n/a	339 n/a n/a 135 1,112 64 257 n/a n/a	365 n/a n/a 151 1,135 81 221 n/a n/a	323 n/a n/a 98 1,299 90 225 n/a n/a	403 n/a n/a 107 1,083 90 273 n/a n/a	258 58 10 106 1,035 123 276 6 48 15	240 82 4 118 1,127 124 270 6 55	291 69 1 111 1,027 140 251 8 37	409 n/a n/a 133 762 0 226 n/a n/a 0	345 n/a n/a 140 1,186 14 200 n/a n/a 0	1983 417 n/a 127 1,526 32 254 n/a n/a 0	1984 327 n/a n/a 94 1,237 50 250 n/a n/a 0	1985 330 n/a n/a 83 985 67 234 n/a n/a 0	325 n/a n/a 76 1,058 77 214 n/a n/a n/a	298 n/a n/a 56 959 93 233 n/a n/a n/a	215 46 2 61 945 110 271 2 26 9	196 62 9 68 1.013 109 269 4 26 9	201 52 0 49 1,002 110 207 4 25 2	
ROCKLAND General Civil Forcible Entry Land Use Money Judgments Small Claims Protection From Abuse Divorce Protection From Harassment Other Family Matters Protective Custody Mental Health	446 n/a n/a 243 816 0 272 n/a n/a 0	362 n/a n/a 2055 1,310 22 227 n/a n/a 0	1983 364 n/a 185 1,161 38 257 n/a n/a 0	339 n/a n/a 135 1,112 64 257 n/a n/a 1,907	365 n/a n/a 151 1,135 81 221 n/a n/a 0	323 n/a n/a 98 1,299 90 225 n/a n/a 0	403 n/a n/a 107 1,063 90 273 n/a n/a 0	258 58 10 106 1,035 123 276 6 48 15 0	240 82 4 118 1,127 124 270 6 55 6 0	291 69 1 111 1,027 140 251 8 37 13 0	409 n/a n/a 133 762 0 226 n/a n/a	345 n/a n/a 140 1,186 14 200 n/a n/a	1983 417 n/a n/a 127 1,526 32 254 n/a n/a	327 n/a n/a 94 1,237 50 250 n/a n/a	330 n/a n/a 83 985 67 234 n/a n/a	325 n/a n/a 76 1,058 77 214 n/a n/a	298 n/a n/a 56 959 93 233 n/a n/a	215 46 2 61 945 110 271 2 26	196 62 9 68 1,013 109 269 4 26	201 52 0 49 1,002 110 207 4 25	
General Civil Forcible Entry Land Use Money Judgments Small Claims Protection From Abuse Divorce Protection From Harassment Other Family Matters Protective Custody Mental Health Sub Total	446 n/a n/a 243 816 0 272 n/a n/a 0	362 n/a n/a 205 1,310 22 227 n/a n/a 0	1983 364 n/a 185 1,161 38 257 n/a n/a 0 2,005	339 n/a n/a 135 1,112 64 257 n/a n/a n/a 1,907	365 n/a n/a 151 1,135 81 221 n/a n/a 0	323 n/a n/a 98 1,299 90 225 n/a n/a 0	403 n/a n/a 107 1,063 90 273 n/a n/a n/a 0	258 58 100 106 1,035 123 276 6 48 15 0	240 82 4 118 1,127 124 270 6 55 6 0	291 69 1 111 1,027 140 251 8 37 13 0 1,948 158	409 n/a n/a 133 762 0 226 n/a n/a 0	345 n/a n/a 140 1,186 14 200 n/a n/a 0	1983 417 n/a 127 1,526 32 254 n/a n/a 0	1984 327 n/a n/a 94 1,237 50 250 n/a n/a 0	1985 330 n/a n/a 83 985 67 234 n/a n/a 0	325 n/a n/a 76 1,058 77 214 n/a n/a n/a	298 n/a n/a 56 959 93 233 n/a n/a n/a	215 46 2 61 945 110 271 2 26 9	196 62 9 68 1.013 109 269 4 26 9	201 52 0 49 1,002 110 207 4 25 2	
General Civil Forcible Entry Land Use Money Judgments Small Claims Protection From Abuse Divorce Protection From Harassment Other Family Matters Protective Custody Mental Health Sub Total Juvenile Criminal A,B,C	446 n/a n/a 243 816 0 272 n/a n/a 0 1,777	362 n/a n/a 205 1,310 22 227 n/a n/a 0 2,126	1983 364 n/a n/a 185 1,161 38 257 n/a n/a 0 2,005	339 n/a n/a 135 1,112 64 257 n/a n/a 0 1,907	365 n/a 1/31 1,135 81 221 n/a n/a 0 1,953	323 n/a 98 98 1,299 90 225 n/a n/a 0 2,035	403 n/a 107 1,063 90 273 n/a n/a 0 1,936	258 58 100 106 1,035 123 276 6 48 15 0	240 82 4 118 1,127 124 270 6 55 6 0 2,032	291 89 1 111 1,027 140 251 8 37 13 0 1,948 158 97	409 n/a n/a 133 762 0 226 n/a n/a n/a 0 1,530	345 n/a 140 1,186 14 200 n/a n/a 0 1,885	1983 417 n/a n/a 127 1,526 32 254 n/a n/a 0 2,356	327 n/a n/a 94 1,237 50 250 n/a n/a 0 1,958	330 n/a n/a 83 985 67 234 n/a n/a 0 1,699	325 n/a n/a 76 1,058 77 214 n/a n/a 0	298 n/a n/a 56 959 93 233 n/a n/a 0	215 46 2 61 945 110 271 2 26 9 0	196 62 9 68 1,013 109 269 4 26 9 0	201 52 0 49 1,002 110 207 4 25 2 0	
ROCKLAND General Civil Forcible Entry Land Use Money Judgments Small Claims Protection From Abuse Divorce Protection From Harassment Other Family Matters Protective Custody Mental Health Sub Total Juvenile Criminal A,B,C Criminal D,E	446 n/a n/a 243 816 0 272 n/a n/a n/a 0 1,777	362 n/a n/a 205 1,310 22 227 n/a n/a n/a 0 2,126	1983 364 n/a n/a 185 1,161 38 257 n/a n/a 0 2,005	339 n/a n/a 135 1,112 64 257 n/a n/a n/a 1,907	365 n/a 1/a 151 1,135 81 221 n/a n/a 0 1,953	323 n/a 98 1,299 90 225 n/a n/a 0 2,035	403 n/a n/a 107 1,063 90 273 n/a n/a n/a 1,936	258 58 100 106 1,035 123 276 6 48 15 0 1,935	240 82 4 118 1,127 124 270 6 55 6 0 2,032 142 105 943	291 89 1111 1,027 140 251 8 37 13 0 1,948 158 97 1,035	409 n/a n/a 133 762 0 226 n/a n/a n/a 0 1,530 88 74	345 n/a 140 1,186 14 200 n/a n/a 0 1,885	1983 417 n/a n/a 127 1,526 32 254 n/a n/a n/a 0 2,356 118 579	327 n/a n/a 94 1,237 50 250 n/a n/a 0	3300 n/a n/a 83 985 67 234 n/a n/a 0 1,699 102	325 n/a 76 1,058 77 214 n/a n/a 0	298 n/a n/a 56 959 93 233 n/a n/a 0 1,639	215 46 2 61 945 110 271 2 26 9 0	196 62 9 68 1,013 109 269 4 26 9 0	201 52 0 49 1,002 110 207 4 25 2 0	
General Civil Forcible Entry Land Use Money Judgments Small Claims Protection From Abuse Divorce Protection From Harassment Other Family Matters Protective Custody Mental Health Sub Total Juvenile Criminal A,B,C	446 n/a n/a 243 816 0 272 n/a n/a 0 1,777	362 n/a n/a 205 1,310 22 227 n/a n/a 0 2,126	1983 364 n/a n/a 185 1,161 38 257 n/a n/a 0 2,005	339 n/a n/a 135 1,112 64 257 n/a n/a 0 1,907	365 n/a 1/31 1,135 81 221 n/a n/a 0 1,953	323 n/a 98 98 1,299 90 225 n/a n/a 0 2,035	403 n/a 107 1,063 90 273 n/a n/a 0 1,936	258 58 100 106 1,035 123 276 6 48 15 0	240 82 4 118 1,127 124 270 6 55 6 0 2,032	291 89 1 111 1,027 140 251 8 37 13 0 1,948 158 97	409 n/a n/a 133 762 0 226 n/a n/a n/a 0 1,530	345 n/a 140 1,186 14 200 n/a n/a 0 1,885	1983 417 n/a n/a 127 1,526 32 254 n/a n/a 0 2,356	327 n/a n/a 94 1,237 50 250 n/a n/a 0 1,958	330 n/a n/a 83 985 67 234 n/a n/a 0 1,699	325 n/a n/a 76 1,058 77 214 n/a n/a n/a 0 1,750	298 n/a n/a 56 959 93 233 n/a n/a n/a 1,639	215 46 2 61 945 110 271 2 26 9 0	196 62 9 68 1.013 109 269 4 26 9 0	201 52 0 49 1,002 110 207 4 25 2 0	
ROCKLAND General Civil Forcible Entry Land Use Money Judgments Small Claims Protection From Abuse Divorce Protection From Harassment Other Family Matters Protective Custody Mental Health Sub Total Juvenile Criminal A,B,C Criminal D,E	446 n/a n/a 243 816 0 272 n/a n/a 0 1,777 95 650 650	362 n/a n/a 205 1,310 22 227 n/a n/a n/a 0 2,126	1983 364 n/a 185 1,161 38 257 n/a n/a 0 2,005 116 91 598 1,221	339 n/a n/a 135 1,112 64 257 n/a n/a 0 1,907 104 96 677 1,702	365 n/a n/a 151 1,135 81 221 n/a n/a 0 1,953 108 11,967	323 n/a 98 1,299 90 225 n/a n/a 0 2,035 173 83 977 1,168	403 n/a n/a 107 1,063 90 273 n/a n/a 0 1,936 133 88 840 1,490	258 58 10 106 1,035 123 276 6 48 15 0 1,935 106 97 900 1,369	240 82 4 118 1,127 124 270 6 55 6 0 2,032 142 105 943 1,342	291 69 1 1111 1,027 140 251 8 37 13 0 1,948 158 97 1,035 1,492	409 n/a n/a 133 762 0 226 n/a n/a n/a 0 1,530 88 74 643 1,447	345 n/a n/a 140 1,186 14 200 n/a n/a 0 1,885 111 79 660 1,171	1983 417 n/a n/a 127 1,526 32 254 n/a n/a 0 2,356 118 118 579 1,204	1984 327 n/a 94 1,237 50 250 n/a n/a 0 1,958 97 102 641 1,660	1985 330 n/a n/a 83 985 67 234 n/a n/a 0 1,699 102 90 780 1,286	325 n/a n/a 76 1,058 77 214 n/a n/a 0 1,750 167 64 895 1,096	298 n/a n/a 56 959 93 233 n/a n/a 0 1,639 114 84 783 1,452	215 46 2 61 945 110 271 2 26 9 0 1,687 116 94 876 1,298	196 62 9 68 1,013 109 269 4 26 9 0 1,765	201 52 0 49 1,002 110 207 4 25 2 0 1,652 135 100 980 1,439	
General Civil Forcible Entry Land Use Money Judgments Small Claims Protection From Abuse Divorce Protection From Harassment Other Family Matters Protective Custody Mental Health Sub Total Juvenile Criminal A,B,C Criminal D,E Traffic Criminal	446 n/a n/a 243 816 0 272 n/a n/a n/a 0 1,777	362 n/a n/a 2055 1,310 22 227 n/a n/a 0 2,126 106 109 731 1,253	1983 364 n/a n/a 185 1,161 38 257 n/a n/a 0 2,005	339 n/a n/a 135 1,112 64 257 n/a n/a n/a 1,907	365 n/a 1/a 151 1,135 81 221 n/a n/a 0 1,953	323 n/a 98 1,299 90 225 n/a n/a 0 2,035	403 n/a n/a 107 1,063 90 273 n/a n/a n/a 1,936	258 58 100 106 1,035 123 276 6 48 15 0 1,935	240 82 4 118 1,127 124 270 6 55 6 0 2,032 142 105 943	291 89 1111 1,027 140 251 8 37 13 0 1,948 158 97 1,035	409 n/a n/a 133 762 0 226 n/a n/a n/a 0 1,530 88 74	345 n/a 140 1,186 14 200 n/a n/a 0 1,885	1983 417 n/a n/a 127 1,526 32 254 n/a n/a n/a 0 2,356 118 579	327 n/a n/a 94 1,237 50 250 n/a n/a 0 1,958	1985 330 n/a n/a 83 985 67 234 n/a n/a n/a 0 1,699	325 n/a n/a 76 1,058 77 214 n/a n/a n/a 1,750	298 n/a n/a 56 959 93 233 n/a n/a n/a 1,639	215 46 2 61 945 110 271 2 26 9 0	196 62 9 68 1.013 109 269 4 26 9 0	201 52 0 49 1,002 110 207 4 25 2 0 1,652 135 100 980	
General Civil Forcible Entry Land Use Money Judgments Small Claims Protection From Abuse Divorce Protection From Harassment Other Family Matters Protective Custody Mental Health Sub Total Juvenile Criminal A,B,C Criminal D,E Traffic Criminal	446 n/a 243 816 0 272 n/a n/a 0 1,777 95 65 650 1,491	362 n/a n/a 2055 1,310 22 227 n/a n/a 0 2,126 106 109 731 1,253	1983 364 n/a 185 1,161 38 257 n/a n/a 0 2,005 116 91 598 1,221	339 n/a n/a 135 1,112 64 257 n/a n/a 0 1,907 104 96 677 1,702	365 n/a n/a 151 1,135 81 221 n/a n/a 0 1,953 108 11,967	323 n/a 98 1,299 90 225 n/a n/a 0 2,035 173 83 977 1,168	403 n/a n/a 107 1,063 90 273 n/a n/a 0 1,936 133 88 840 1,490	258 58 10 106 1,035 123 276 6 48 15 0 1,935 106 97 900 1,369	240 82 4 118 1,127 124 270 6 55 6 0 2,032 142 105 943 1,342	291 69 1 1111 1,027 140 251 8 37 13 0 1,948 158 97 1,035 1,492	409 n/a n/a 133 762 0 226 n/a n/a n/a 0 1,530 88 74 643 1,447	345 n/a n/a 140 1,186 14 200 n/a n/a 0 1,885 111 79 660 1,171	1983 417 n/a n/a 127 1,526 32 254 n/a n/a 0 2,356 118 118 579 1,204 2,019	1984 327 n/a 94 1,237 50 250 n/a n/a 0 1,958 97 102 641 1,660	1985 330 n/a n/a 83 985 67 234 n/a n/a 0 1,699 102 90 780 1,286	325 n/a 76 1,058 77 214 n/a n/a 0 1,750 167 64 895 1,096	298 n/a n/a 566 959 93 233 n/a n/a n/a 1,639 114 84 783 1,452 2,433	215 46 2 61 945 110 271 2 26 9 0 1,687 116 94 876 1,298	196 62 9 68 1,013 109 269 4 26 9 0 1,765 114 99 896 1,392 2,501	201 52 0 49 1,002 110 207 4 25 2 0 1,652 135 100 980 1,439 2,654	
General Civil Forcible Entry Land Use Money Judgments Small Claims Protection From Abuse Divorce Protection From Harassment Other Family Matters Protective Custody Mental Health Sub Total Juvenile Criminal A,B,C Criminal D,E Traffic Criminal Sub Total Civil Violations/Traffic Inf.	446 n/a n/a 243 816 0 272 n/a n/a n/a 0 1,777 95 650 1,491 2,301	362 n/a n/a 205 1,310 22 227 n/a n/a n/a 0 2,126 106 109 731 1,253 2,199	1983 364 n/a n/a 185 1,161 38 257 n/a n/a n/a 0 2,005 116 91 598 1,221 2,026	339 n/a n/a 135 1,112 64 257 n/a n/a n/a 0 1,907 104 96 677 1,702 2,579 1,766	365 n/a 1/a 151 1,135 81 221 n/a n/a n/a 1,953 108 112 838 1,367 2,425	323 n/a 98 1,299 90 225 n/a n/a 0 2,035 173 63 977 1,168 2,381 1,715	403 n/a n/a 107 1,063 90 273 n/a n/a n/a n/a 1936 133 88 840 1,490 2,551 2,212	258 58 100 106 1,095 123 276 6 48 15 0 1,935 106 97 900 1,369 2,472 2,162	240 82 4 118 1,127 124 270 6 55 6 0 2,032 142 105 943 1,342 2,532	291 89 1111 1,027 140 251 8 37 13 0 1,948 158 97 1,035 1,492 2,782 2,541	409 n/a n/a 133 762 0 226 n/a n/a 0 1,530 88 74 643 1,447	345 n/a 140 1,186 14 200 n/a n/a 0 1,885 111 79 660 1,171 2,021	1983 417 n/a n/a 127 1,526 32 254 n/a n/a 0 2,356 118 118 579 1,204	1984 327 n/a n/a 94 1,237 50 250 n/a n/a 0 1,958 97 102 641 1,660 2,500	3300 n/a n/a 83 985 67 234 n/a n/a 0 1,699 102 90 780 1,286 2,258	325 n/a n/a 76 1,058 77 214 n/a n/a 0 1,750 167 64 895 1,096	298 n/a n/a 56 959 93 233 n/a n/a 0 1,639 114 84 783 1,452	215 46 2 61 945 110 271 2 26 9 0 1,687 116 94 876 1,298	196 62 9 68 1,013 109 269 4 26 9 0 1,765	201 52 0 49 1,002 110 207 4 25 2 0 1,652 135 100 980 1,439	
General Civil Forcible Entry Land Use Money Judgments Small Claims Protection From Abuse Divorce Protection From Harassment Other Family Matters Protective Custody Mental Health Sub Total Juvenile Criminal A,B,C Criminal D,E Traffic Criminal	446 n/a n/a 243 816 0 272 n/a n/a 0 1,777 95 65 650 1,491	362 n/a n/a 205 1,310 22 227 n/a n/a 0 2,126 106 109 731 1,253	1983 364 n/a 185 1,161 38 257 n/a n/a 0 2,005 116 91 598 1,221 2,026	339 n/a n/a 135 1,112 64 257 n/a n/a n/a 0 1,907 104 96 677 1,702 2,579	365 n/a 1/31 1,135 81 221 n/a n/a 0 1,953 108 112 838 1,367 2,425	323 n/a 98 1,299 90 225 n/a n/a 0 2,035 173 83 977 1,168	403 n/a n/a 107 1,063 90 273 n/a n/a n/a 0 1,936 133 88 840 1,490 2,551	258 58 100 106 1,035 123 276 6 48 15 0 1,935 106 97 900 1,369 2,472	240 82 4 118 1,127 124 270 6 55 6 0 2,032 142 105 943 1,342 2,532	291 89 1 111 1,027 140 251 8 37 13 0 1,948 158 97 1,035 1,492 2,782	409 n/a n/a 133 762 0 226 n/a n/a 0 1,530 88 74 643 1,447	345 n/a 140 1,186 14 200 n/a n/a 0 1,885 111 79 660 1,171 2,021	1983 417 n/a n/a 127 1,526 32 254 n/a n/a 0 2,356 118 118 579 1,204 2,019	1984 327 n/a n/a 94 1,237 50 250 n/a n/a 0 1,958 97 102 641 1,660 2,500	3300 n/a n/a 83 985 67 234 n/a n/a 0 1,699 102 90 780 1,286 2,258	325 n/a 76 1,058 77 214 n/a n/a 0 1,750 167 64 895 1,096	298 n/a n/a 566 959 93 233 n/a n/a n/a 1,639 114 84 783 1,452 2,433	215 46 2 61 945 110 271 2 26 9 0 1,687 116 94 876 1,298	196 62 9 68 1,013 109 269 4 26 9 0 1,765 114 99 896 1,392 2,501	201 52 0 49 1,002 110 207 4 25 2 0 1,652 135 100 980 1,439 2,654	

DISTRICT VI				FILINGS							1								TAB	LE DC-4	
WISCASSET	1981	1982	1983	1984	1985	1986	1987	1988	FY'89	FY'90	1981	1982		POSITIO		1006	4007	4000	PVIce	(con't.)	
			4.04.2.2		1111	TEXE	TEXT	7444	LIVE	11.48	1 1881	1002	1983	1984	1985	1986	1987	1988	FY'89	FY'90	
General Civil	215	202	210	206	193	156	218	247	293	388	254	179	22€	162	146	128	138	230	217	290	
Forcible Entry	n/a	n/a	n/a	n/a	n/a	n/a	n/a	29	26	25	n/a	n/a	n/a	n/a	n/a	n/a	n/a	- 22	23	17	
Land Use	n/a	n/a	n/a	n/a	n/a	n/a	n/a	5	3	2	n/a	n/a	n/a	n/a	n/a	n/a	n/a	2	3	2	
Money Judgments	109	70	75	56	59	48	48	59	84	118	88	85	65	58	52	45	22	50	70	92	
Small Claims	684	775	519	462	568	465	434	554	553	605	591	673	475	409	434	370	370	445	446	532	
Protection From Abuse	0	31	28	36	33	46	45	67	7.5	39	0	28	23	31	27	45	31	52	58	34	
Divorce Protection From Harassment	187	160	158	161	161	158	192	181	177	177	158	139	135	128	126	142	163	152	158	148	
Other Family Matters	n/a n/a	n/a n/a	n/a	n/a	n/a	n/a	n/a	8	18	13	n/a	n/a	n/a	n/a	n/a	n/a	n/a	6	9	9	
Protective Custody	n/a	n/a	n/a n/a	n/a n/a	n/a n/a	n/a n/a	n/a n/a	47	41	20	n/a	n/a	n/a	n/a	n/a	n/a	n/a	26	33	16	
Mental Health		3	0	0	117 6	117 a	0	1 0	2	.0	n/a	n/a	n/a	n/a	n/a	n/a	n/a	6	1	6	
monta mount	·	Ū		U			U	U	·	·U	0	2	0	0	0	0	0	0	.0	0	
Sub Total	1,195	1,241	990	921	1,014	873	937	1,198	1,272	1,395	1,091	1,106	924	788	785	730	724	991	1,018	1,146	
Juvenile	63	54	77	56	135	75	107	73	140	41	44	19	77	35	87	96	89	7.0	•		
Criminal A,B,C	41	113	111	74	52	66	96	116	129	107	40	96	115	72	77	68	75	110	75	99	
Criminal D,E	389	685	614	626	604	550	525	600	633	684	394	562	569	588	601	514	486	676	135 719	120	
Traffic Criminal	1,285	941	969	755	882	891	1,120	985	951	858	1,201	837	941	777	737	793	1,004	1,050	1,092	774 955	
											.,,				,	, 30	1,004	1,000	1,082	900	
Sub Total	1,778	1,793	1,771	1,511	1,673	1,582	1,848	1,774	1,853	1,690	1,679	1,514	1,702	1,472	1,502	1,471	1,654	1,906	2,021	1,948	
Civil Violations/Traffic Inf.	1,745	.1,719	1,775	1,465	2,251	1,973	2,263	1,799	1,458	1,408	1,582	1,489	1,693	1,472	2,215	1,924	2,149	1,913	1,768	1,680	
TOTAL	4,718	4,753	4,536	3,897	4,938	4,428	5,048	4,771	4,583	4,493	4,352	4,109	4,319	3,732	4,502	4,125	4,527	4,810	4,805	4,774	
														-							
DISTRICT VII			1	FII INGS									Die	nocitio.	Ne.					• .	
DISTRICT VII Augusta	1981	1982	1983	FILINGS 1984	1985	1986	1987	1988	FY'89	FY'90	1981	1982		POSITIO		1086	1097		EVian	Evico	
AUGUSTA			1983	1984	1985	1986	1987	1988	FY'80	FY'90	1981	1982	DIS 1983	POSITIO 1984	NS 1985	1986	1987	1988	EY'89	FY'90	
AUGUSTA General Civil	971	884	1983 782	1984 733	697	723	1987 759	510	517	FY'90 677	1981 781	1 982 973				1986 698	1987 731	1988 743	FY:89 687		
AUGUSTA General Civil Forcible Entry	971 n/a	884 n/a	1983 782 n/a	1984 733 n/a	697 n/a	723 n/a	759 n/a	*					1983	1984	1985					FY'90 573 112	
AUGUSTA General Civil Forcible Entry Land Use	971 n/a n/a	884 n/a n/a	1983 782 n/a n/a	1984 733 n/a n/a	697 n/a n/a	723 n/a n/a	759 n/a n/a	510 176 5	517 207 14	677 139 7	781 n/a n/a	973 п/а п/а	1983 804	1984 741	1985 668	698	731	743	687	573	
AUGUSTA General Civil Forcible Entry Land Use Money Judgments	971 n/a n/a 427	884 n/a n/a 380	782 n/a n/a 330	733 n/a n/a 360	697 n/a n/a 285	723 n/a n/a 278	759 n/a n/a 182	510 176 5 191	517 207 14 164	677 139 7 192	781 n/a n/a 663	973 п/а	1983 804 n/a	1984 741 n/a	1985 668 n/a	698 n/a	731 n/a	743 168	687 188	573 112	
AUGUSTA General Civil Forcible Entry Land Use Money Judgments Small Claims	971 n/a n/a 427 1,638	884 n/a n/a 380 1,274	782 n/a n/a 330 1,430	733 n/a n/a 360 1,387	697 n/a n/a 285 1,443	723 n/a n/a 278 1,870	759 n/a n/a 182 1,522	510 176 5 191 1,805	517 207 14 164 1,952	677 139 7 192 1,912	781 n/a n/a 663 1,632	973 n/a n/a 327 1,502	1983 804 n/a n/a	741 n/a n/a	1985 668 n/a n/a	698 n/a n/a	731 n/a n/a	743 188 2	687 188 5	573 112 4	
AUGUSTA General Civil Forcible Entry Land Use Money Judgments Small Claims Protection From Abuse	971 n/a n/a 427 1,638	884 n/a n/a 380 1,274 128	782 n/a n/a 330 1,430	733 n/a n/a 360 1,387	697 n/a n/a 285 1,443 206	723 n/a n/a 278 1,870 201	759 n/a n/a 182 1,522 191	510 176 5 191 1,805 228	517 207 14 164 1,952 225	677 139 7 192 1,912 199	781 n/a n/a 663 1,632	973 n/a n/a 327 1,502 129	1983 804 n/a n/a 321 1,500	741 n/a n/a 387 1,600 193	1985 668 n/a n/a 296 1,371 190	698 n/a n/a 273	731 n/a n/a 206	743 168 2 206	687 188 5 185	573 112 4 136	
AUGUSTA General Civil Forcible Entry Land Use Money Judgments Small Claims Protection From Abuse Divorce	971 n/a n/a 427 1,638 0 544	884 n/a n/a 380 1,274 128 444	782 n/a n/a 330 1,430 174 462	733 n/a n/a 360 1,387 228 464	697 n/a n/a 285 1,443 206 440	723 n/a n/a 278 1,870 201 423	759 n/a n/a 182 1,522 191 402	510 176 5 191 1,805 228 461	517 207 14 164 1,952 225 451	677 139 7 192 1,912 199 440	781 n/a n/a 663 1,632 0 795	973 n/a n/a 327 1,502 129 422	1983 804 n/a n/a 321 1,500 171 474	741 n/a n/a 387 1,600 193 472	1985 668 n/a n/a 296 1,371 190 441	698 n/a n/a 273 1,166	731 n/a n/a 206 1,357	743 168 2 206 1,632	687 188 5 185 1,799	573 112 4 136 1,563	
AUGUSTA General Civil Forcible Entry Land Use Money Judgments Small Claims Protection From Abuse Divorce Protection From Harassment	971 n/a n/a 427 1,638 0 544 n/a	884 n/a n/a 380 1,274 128 444 n/a	782 n/a n/a 330 1,430 174 482 n/a	733 n/a n/a 360 1,387 228 464 n/a	697 n/a n/a 285 1,443 206 440 n/a	723 n/a n/a 278 1,870 201 423 n/a	759 n/a n/a 182 1,522 191 402 n/a	510 176 5 191 1,805 228 461 262	517 207 14 164 1,952 225 451 250	677 139 7 192 1,912 199 440 73	781 n/a n/a 663 1,632 0 795 n/a	973 n/a n/a 327 1,502 129 422 n/a	1983 804 n/a n/a 321 1,500 171 474 n/a	741 n/a n/a 387 1,600 193 472 n/a	1985 668 n/a n/a 296 1,371 190 441 n/a	698 n/a n/a 273 1,166 217 391 n/a	731 n/a n/a 206 1,357 191 395 n/a	743 168 2 206 1,632 246 475 254	687 188 5 185 1,799 226 514 261	573 112 4 136 1,563 169	
AUGUSTA General Civil Forcible Entry Land Use Money Judgments Small Claims Protection From Abuse Divorce Protection From Harassment Other Family Matters	971 n/a n/a 427 1,638 0 544 n/a	884 n/a n/a 380 1,274 128 444 n/a	782 n/a n/a 330 1,430 174 482 n/a	733 n/a n/a 360 1,387 228 464 n/a n/a	697 n/a n/a 285 1,443 206 440 n/a n/a	723 n/a n/a 278 1,870 201 423 n/a	759 n/a n/a 182 1,522 191 402 n/a	510 176 5 191 1,805 228 461 262 65	517 207 14 164 1,952 225 451 250 55	677 139 7 192 1,912 199 440 73	781 n/a n/a 663 1,632 0 795 n/a n/a	973 n/a n/a 327 1,502 129 422 n/a n/a	804 n/a n/a 321 1,500 171 474 n/a	741 n/a n/a 387 1,600 193 472 n/a n/a	1985 668 n/a n/a 296 1,371 190 441 n/a n/a	698 n/a n/a 273 1,165 217 391 n/a n/a	731 n/a n/a 206 1,357 191 395 n/a n/a	743 168 2 206 1,632 246 475 254	687 188 5 185 1,799 226 514 261 40	573 112 4 136 1,563 169 407 71 83	
AUGUSTA General Civil Forcible Entry Land Use Money Judgments Small Claims Protection From Abuse Divorce Protection From Harassment Other Family Matters Protective Custody	971 n/a n/a 427 1,638 0 544 n/a n/a	884 n/a n/a 380 1,274 128 444 n/a n/a	782 n/a n/a 330 1,430 174 482 n/a n/a	733 n/a n/a 360 1,387 228 464 n/a n/a	697 n/a n/a 285 1,443 206 440 n/a n/a	723 n/a n/a 278 1,870 201 423 n/a n/a	759 n/a n/a 182 1,522 191 402 n/a n/a n/a	510 176 5 191 1,805 228 461 262 65 21	517 207 14 164 1,952 225 451 250 55 23	677 139 7 192 1,912 199 440 73 79 22	781 n/a n/a 663 1,632 0 795 n/a n/a	973 n/a n/a 327 1,502 129 422 n/a n/a	1983 804 n/a n/a 321 1,500 171 474 n/a n/a	741 n/a n/a 387 1,600 193 472 n/a n/a	1985 668 n/a n/a 296 1,371 190 441 n/a n/a	698 n/a n/a 273 1,166 217 391 n/a n/a	731 n/a n/a 206 1,357 191 395 n/a n/a	743 168 2 206 1,632 246 475 254 25	687 188 5 185 1,799 226 514 261 40	573 112 4 136 1,563 169 407 71 83 18	
AUGUSTA General Civil Forcible Entry Land Use Money Judgments Small Claims Protection From Abuse Divorce Protection From Harassment Other Family Matters	971 n/a n/a 427 1,638 0 544 n/a	884 n/a n/a 380 1,274 128 444 n/a	782 n/a n/a 330 1,430 174 482 n/a	733 n/a n/a 360 1,387 228 464 n/a n/a	697 n/a n/a 285 1,443 206 440 n/a n/a	723 n/a n/a 278 1,870 201 423 n/a	759 n/a n/a 182 1,522 191 402 n/a	510 176 5 191 1,805 228 461 262 65	517 207 14 164 1,952 225 451 250 55	677 139 7 192 1,912 199 440 73	781 n/a n/a 663 1,632 0 795 n/a n/a	973 n/a n/a 327 1,502 129 422 n/a n/a	804 n/a n/a 321 1,500 171 474 n/a	741 n/a n/a 387 1,600 193 472 n/a n/a	1985 668 n/a n/a 296 1,371 190 441 n/a n/a	698 n/a n/a 273 1,165 217 391 n/a n/a	731 n/a n/a 206 1,357 191 395 n/a n/a	743 168 2 206 1,632 246 475 254	687 188 5 185 1,799 226 514 261 40	573 112 4 136 1,563 169 407 71 83	
AUGUSTA General Civil Forcible Entry Land Use Money Judgments Small Claims Protection From Abuse Divorce Protection From Harassment Other Family Matters Protective Custody	971 n/a n/a 427 1,638 0 544 n/a n/a	884 n/a n/a 380 1,274 128 444 n/a n/a	782 n/a n/a 330 1,430 174 482 n/a n/a	733 n/a n/a 360 1,387 228 464 n/a n/a	697 n/a n/a 285 1,443 206 440 n/a n/a	723 n/a n/a 278 1,870 201 423 n/a n/a	759 n/a n/a 182 1,522 191 402 n/a n/a n/a	510 176 5 191 1,805 228 461 262 65 21	517 207 14 164 1,952 225 451 250 55 23	677 139 7 192 1,912 199 440 73 79 22	781 n/a n/a 663 1,632 0 795 n/a n/a	973 n/a n/a 327 1,502 129 422 n/a n/a	1983 804 n/a n/a 321 1,500 171 474 n/a n/a	741 n/a n/a 387 1,600 193 472 n/a n/a	1985 668 n/a n/a 296 1,371 190 441 n/a n/a	698 n/a n/a 273 1,166 217 391 n/a n/a	731 n/a n/a 206 1,357 191 395 n/a n/a	743 168 2 206 1,632 246 475 254 25	687 188 5 185 1,799 226 514 261 40	573 112 4 136 1,563 169 407 71 83 18	
AUGUSTA General Civil Forcible Entry Land Use Money Judgments Small Claims Protection From Abuse Divorce Protection From Harassment Other Family Matters Protective Custody Mental Health	971 n/a n/a 427 1,638 0 544 n/a n/a 279	884 n/a n/a 380 1,274 128 444 n/a n/a 350	782 n/a 330 1,430 174 462 n/a n/a 246	733 n/a n/a 360 1,387 228 464 n/a n/a 475	697 n/a n/a 285 1,443 206 440 n/a n/a 487	723 n/a n/a 278 1,870 201 423 n/a n/a 509	759 n/a n/a 182 1,522 191 402 n/a n/a 491 3,547	510 176 5 191 1,805 228 461 262 65 21 512	517 207 14 164 1,952 225 451 250 55 23 458	677 139 7 192 1,912 199 440 73 79 22 438	781 n/a n/a 663 1,632 0 795 n/a n/a 332 4,203	973 n/a n/a 327 1,502 129 422 n/a n/a 317	1983 804 n/a 1/a 321 1,500 171 474 n/a n/a 222 3,492	741 n/a n/a 387 1,600 193 472 n/a n/a 445	1985 668 n/a n/a 296 1,371 190 441 n/a n/a 483 3,449	698 n/a n/a 273 1,166 217 391 n/a n/a 573 3,318	731 n/a n/a 206 1,357 191 395 n/a n/a 516	743 168 2 206 1,632 246 475 254 25 20 436	687 188 5 185 1.799 226 514 261 40 12 376	573 112 4 136 1,563 169 407 71 83 18 445	
General Civil Forcible Entry Land Use Money Judgments Small Claims Protection From Abuse Divorce Protection From Harassment Other Family Matters Protective Custody Mental Health	971 n/a n/a 427 1,638 0 544 n/a n/a 279	884 n/a n/a 380 1,274 128 444 n/a n/a 350	782 n/a n/a 330 1,430 174 482 n/a n/a 246	733 n/a n/a 360 1,387 228 464 n/a n/a 475 3,647	697 n/a n/a 285 1,443 206 440 n/a n/a 487 3,558	723 n/a n/a 278 1,870 201 423 n/a n/a 509	759 n/a n/a 182 1,522 191 402 n/a n/a 491	510 176 5 191 1,805 228 461 262 65 21 512 4,236	517 207 14 164 1,952 225 451 250 55 23 458 4,316	677 139 7 192 1,912 199 440 73 79 22 438 4,178	781 n/a 663 1,632 0 795 n/a n/a 332 4,203	973 n/a n/a 327 1,502 129 422 n/a n/a 317 3,670	1983 804 n/a 321 1,500 171 474 n/a 222 3,492	741 741 743 741 743 743 746 746 746 746 746 747 747 748 748 748 749 749 749 749 749 749 749 749	1985 668 n/a 296 1,371 190 441 n/a n/a 483 3,449	698 n/a n/a 273 1,165 217 391 n/a n/a 573 3,318	731 n/a n/a 206 1,357 191 395 n/a n/a 516 3,396	743 168 2 206 1,632 246 475 25 20 436 4,207	687 188 5 185 1,799 226 514 261 40 12 376 4,293	573 112 4 136 1,563 169 407 71 83 18 445 3,581	
AUGUSTA General Civil Forcible Entry Land Use Money Judgments Small Claims Protection From Abuse Divorce Protection From Harassment Other Family Matters Protective Custody Mental Health Sub Total Juvenile	971 n/a n/a 427 1,638 0 544 n/a n/a 279 3,859	884 n/a 380 1,274 128 444 n/a n/a 350 3,460	1983 782 n/a n/a 330 1,430 174 482 n/a n/a 246 3,424	733 n/a 360 1,387 228 464 n/a n/a 475 3,647	697 n/a n/a 285 1,443 206 440 n/a n/a 487 3,558	723 n/a n/a 278 1,870 201 423 n/a n/a 509 4,004	759 n/a n/a 182 1,522 191 402 n/a n/a n/a 491 3,547	510 176 5 191 1,805 228 461 262 65 21 512	517 207 14 164 1,952 225 451 250 55 23 458 4,316 315	677 139 7 192 1,912 199 440 73 79 22 438 4,178	781 n/a n/a 663 1,632 0 795 n/a n/a 332 4,203 393 161	973 n/a n/a 327 1,502 129 422 n/a n/a 317 3,870	1983 804 n/a 321 1,500 171 474 n/a 222 3,492 229 153	741 n/a 387 1,600 193 472 n/a n/a 445 3,838 255 209	1985 668 n/a n/a 296 1,371 190 441 n/a n/a 483 3,449 210 202	698 n/a n/a 273 1,166 217 391 n/a n/a 573 3,318 211 221	731 n/a n/a 206 1,357 191 395 n/a n/a 516 3,396	743 1688 2 206 1,632 246 475 25 20 436 4,207 218 239	687 188 5 185 1,799 226 514 261 40 12 376 4,293 276 265	573 112 4 136 1,563 169 407 71 83 18 445 3,581	
AUGUSTA General Civil Forcible Entry Land Use Money Judgments Small Claims Protection From Abuse Divorce Protection From Harassment Other Family Matters Protective Custody Mental Health Sub Total Juvenile Criminal A,B,C	971 n/a n/a 427 1,638 0 544 n/a n/a 279 3,859	884 n/a 380 1,274 128 444 n/a n/a 350 3,460	782 n/a n/a 330 1,430 174 462 n/a n/a 246 3,424 211 184	733 n/a n/a 360 1,387 228 464 n/a n/a 475 3,647	697 n/a n/a 285 1,443 206 440 n/a n/a 487 3,558	723 n/a n/a 278 1,870 201 423 n/a n/a 509 4,004	759 n/a n/a 182 1,522 191 402 n/a n/a n/a 491 3,547	510 176 5 191 1,805 228 461 262 65 21 512 4,236 242 337	517 207 14 164 1,952 225 451 250 55 23 458 4,316	677 139 7 192 1,912 199 440 73 79 22 438 4,178 268 353 2,030	781 n/a n/a 663 1,632 0 795 n/a n/a 332 4,203 393 161 1,931	973 n/a n/a 327 1,502 129 422 n/a n/a 317 3,670	1983 804 n/a 321 1,500 171 474 n/a 1/2 222 3,492 229 153 1,414	741 n/a 387 1,600 193 472 n/a n/a 445 3,838 255 209 1,540	1985 668 n/a n/a 296 1,371 190 441 n/a n/a 483 3,449 210 202 1,930	698 n/a n/a 273 1,166 217 391 n/a n/a 573 3,318 211 221 1,870	731 n/a 206 1,357 191 395 n/a n/a 516 3,396 224 214 1,303	743 1688 2 206 1,632 248 475 254 25 20 436 4,207 218 239 1,352	687 188 5 185 1.799 226 514 261 40 12 376 4,293 276 265 1,615	573 112 4 136 1,563 169 407 71 83 18 445 3,581 267 264 1,926	
AUGUSTA General Civil Forcible Entry Land Use Money Judgments Small Claims Protection From Abuse Divorce Protection From Harassment Other Family Matters Protective Custody Mental Health Sub Total Juvenile Criminal A,B,C Criminal D,E Traffic Criminal	971 n/a n/a 427 1,638 0 544 n/a n/a 279 3,859 349 1,881 3,286	884 n/a n/a 380 1,274 128 444 n/a n/a 350 3,460 132 156 1,807 2,173	782 n/a 330 1,430 1,74 462 n/a n/a 246 3,424 211 184 1,905 2,028	733 n/a n/a 360 1,387 228 464 n/a n/a 475 3,647 239 211 1,281 1,987	697 n/a n/a 285 1,443 206 440 n/a n/a 487 3,558 211 224 2,193 2,070	723 n/a n/a 278 1,870 201 423 n/a n/a 509 4,004 245 287 2,726 2,186	759 n/a n/a 182 1,522 191 402 n/a n/a 491 3,547 221 270 1,708 3,301	510 176 5 191 1,805 228 461 262 65 21 512 4,236 242 337 1,668	517 207 14 164 1,952 225 451 250 55 23 458 4,316 315 354	677 139 7 192 1,912 199 440 73 79 22 438 4,178	781 n/a n/a 663 1,632 0 795 n/a n/a 332 4,203 393 161	973 n/a n/a 327 1,502 129 422 n/a n/a 317 3,870	1983 804 n/a 321 1,500 171 474 n/a 222 3,492 229 153	741 n/a 387 1,600 193 472 n/a n/a 445 3,838 255 209	1985 668 n/a n/a 296 1,371 190 441 n/a n/a 483 3,449 210 202	698 n/a n/a 273 1,166 217 391 n/a n/a 573 3,318 211 221	731 n/a n/a 206 1,357 191 395 n/a n/a 516 3,396	743 1688 2 206 1,632 246 475 25 20 436 4,207 218 239	687 188 5 185 1,799 226 514 261 40 12 376 4,293 276 265	573 112 4 136 1,563 169 407 71 83 18 445 3,581	
AUGUSTA General Civil Forcible Entry Land Use Money Judgments Small Claims Protection From Abuse Divorce Protection From Harassment Other Family Matters Protective Custody Mental Health Sub Total Juvenile Criminal A,B,C Criminal D,E	971 n/a n/a 427 1,638 0 544 n/a n/a 279 3,859 349 1,881	884 n/a 380 1,274 128 444 n/a n/a 350 3,460 132 156 1,807	782 n/a n/a 330 1,430 174 462 n/a n/a 246 3,424 211 184 1,905	733 n/a 360 1,387 228 464 n/a n/a 475 3,647 239 211 1,281	697 n/a n/a 285 1,443 206 440 n/a n/a 487 3,558 211 224 2,193	723 n/a n/a 278 1,870 201 423 n/a n/a 509 4,004 245 287 2,726	759 n/a n/a 182 1,522 191 402 n/a n/a 491 3,547 221 270 1,708	510 176 5 191 1,805 228 461 262 65 21 512 4,236 242 337 1,668	517 207 14 164 1,952 225 451 250 55 23 458 4,316 315 354	677 139 7 192 1,912 199 440 73 79 22 438 4,178 268 353 2,030	781 n/a n/a 663 1,632 0 795 n/a n/a 332 4,203 393 161 1,931	973 n/a n/a 327 1,502 129 422 n/a n/a 317 3,670	1983 804 n/a 321 1,500 171 474 n/a 1/a 222 3,492 229 153 1,414	741 n/a 387 1,600 193 472 n/a n/a 445 3,838 255 209 1,540	1985 668 n/a n/a 296 1,371 190 441 n/a n/a 483 3,449 210 202 1,930	698 n/a n/a 273 1,166 217 391 n/a n/a 573 3,318 211 221 1,870	731 n/a 206 1,357 191 395 n/a n/a 516 3,396 224 214 1,303	743 1688 2 206 1,632 248 475 254 25 20 436 4,207 218 239 1,352	687 188 5 185 1.799 226 514 261 40 12 376 4,293 276 265 1,615	573 112 4 136 1,563 169 407 71 83 18 445 3,581 267 264 1,926	
AUGUSTA General Civil Forcible Entry Land Use Money Judgments Small Claims Protection From Abuse Divorce Protection From Harassment Other Family Matters Protective Custody Mental Health Sub Total Juvenile Criminal A,B,C Criminal D,E Traffic Criminal	971 n/a n/a 427 1,638 0 544 n/a n/a 279 3,859 349 1,881 3,286	884 n/a n/a 380 1,274 128 444 n/a n/a 350 3,460 132 156 1,807 2,173	782 n/a 330 1,430 1,74 462 n/a n/a 246 3,424 211 184 1,905 2,028	733 n/a n/a 360 1,387 228 464 n/a n/a 475 3,647 239 211 1,281 1,987	697 n/a n/a 285 1,443 206 440 n/a n/a 487 3,558 211 224 2,193 2,070	723 n/a n/a 278 1,870 201 423 n/a 509 4,004 245 287 2,726 2,188 5,444	759 n/a n/a 182 1,522 191 402 n/a n/a n/a 491 3,547 221 270 1,708 3,301 5,498	510 176 5 191 1,805 228 461 262 65 21 512 4,236 242 337 1,668 3,576	517 207 14 164 1,952 225 451 250 53 458 4,316 315 354 1,856 3,493	677 139 7 192 1,912 199 440 73 79 22 438 4,178 268 353 2,030 3,489	781 n/a n/a 663 1,632 0 795 n/a n/a n/a 332 4,203 393 161 1,931 2,552	973 n/a n/a 327 1,502 129 422 n/a n/a 317 3,670 186 162 1,150	1983 804 n/a 321 1,500 171 474 n/a n/a 222 3,492 229 153 1,414 1,785	741 n/a 387 1,600 193 472 n/a n/a 445 3,838 255 209 1,540 1,655	1985 668 n/a 296 1,371 190 441 n/a 483 3,449 210 202 1,930 2,548 4,890	698 n/a n/a 273 1,166 217 391 n/a n/a n/a 573 3,318 211 221 1,870 2,669	731 n/a 206 1,357 191 395 n/a n/a 516 3,396 224 214 1,303 2,872	743 1688 2 206 1,632 246 475 25 20 436 4,207 218 239 1,352 3,209 5,018	687 188 5 1,799 226 514 261 40 12 376 4,293 276 2,65 1,615 3,413	573 112 4 136 1,563 169 407 71 83 18 445 3,581 267 264 1,926 3,298	

DISTRICT VII				ILINGS									Diei	POSITION	use ·				TAB	LE DC-4
WATERVILLE	1981	1982	1983	1984	1985	1986	1987	1988	FY'89	EY'90	1981	1982	1983	1984	1985	1986	1987	1988	EY'89	(con't.) EY'9 0
									-											
General Civil	533	442	413	381	417	342	420	314	315	4.14	615	668	306	374	338	402	351	501	330	328
Forcible Entry	n/a	n/a	n/a	n/a	n/a	n/a	n/a	65	76	110	n/a	n/a	n/a	n/a	n/a	n/a	n/a	57	75	107
Land Use	n/a	n/a	n/a	n/a	n/a	n/a	n/a	4	4		n/a	n/a	n/a	n/a	n/a	n/a	n/a	1	2	4
Money Judgments	192	182	128	128	140	127	90	150	105	185	177	235	170	109	103	101	70	288	294	415
Small Claims	1,216	1,057	1,262	1,018	1,193	1,067	1,256	1,265	1,396	1,711	909	933	1,130	1,044	1,066	1,016	1,315	1,125	1,237	1,562
Protection From Abuse	0	6.4	118	110	130	155	161	194	201	194	0	42	112	116	101	129	157	187	185	185
Divorce	287	248	257	283	272	264	241	286	284	246	364	239	217	241	234	340	232	265	337	240
Protection From Harassment	n/a	n/a n/a	n/a n/a	n/a n/a	n/a n/a	n/a n/a	n/a n/a	138 55	146 36	71 64	n/a n/a	n/a n/a	n/a n/a	n/a	n/a n/a	n/a	n/a n/a	135 38	160 46	81
Other Family Matters Protective Custody	n/a n/a	n/a	n/a	n/a	n/a	n/a	n/a	12	15	10	n/a	n/a	n/a	n/a n/a	n/a	n/a n/a	n/a	4	10	39 15
Mental Health	0	. 0	· 0	1// 2		11/2		0	0	0		. 0	. 0	11/2	0	11/2	117 0	0	. 10	0
Monta Monta	•	•	•	, •		•			. •			•		۲					·	Ū
Sub Total	2,228	1,991	2,178	1,920	2,152	1,955	2,168	2,483	2,578	3,006	2,065	2,117	1,935	1,884	1,842	1,988	2,125	2,601	2,676	2,976
Juvenile	182	241	181	173	198	232	266	383	422	349	160	150	247	128	168	210	190	307	348	338
Criminal A,B,C	71	121	158	183	226	249	162	170	184	243	62	98	155	- 177.	144	266	128	130	109	157
Criminal D,E	1,055	1,390	1,574	2,118	2,675	2,550	1,704	1,568	1,590	1,580	936	1,223	1,595	1,624	2,062	2,383	1,704	1,475	1,286	1,425
Traffic Criminal	1,644	1,620	1,380	993	711	747	1,680	2,776	2,947	2,841	1,056	1,177	1,186	1,021	841	608	1,782	2,801	2,630	2,652
Sub Total	2,952	3,372	3,293	3,467	3,810	3,778	3,812	4,897	5,143	5,013	2,214	2,648	3,183	2,950	3,215	3,467	3,804	4,713	4,373	4,572
Civil Violations/Traffic Inf.	1,903	2,000	2,927	2,850	4,957	5,315	5,168	4,995	5,118	4,452	1,381	1,850	2,896	3,315	4,328	5,291	5,264	4,902	4,908	4,514
TOTAL	7,083	7,363	8,398	8,237	10,919	11,048	11,148	12,375	12,839	12,471	5,640	6,615	8,014	8,149	9,385	10,746	11,193	12,216	11,957	12,062
											1									
DISTRICT VIII				FILINGS										POSITIO						
DISTRICT VIII LEWISTON	1981	1982	1982	FILINGS 1984	1985	1986	1987	1988	FY'69	FY'90	1981	1982	DIS 1983	POSITIO 1984	NS 1985	1986	<u> 1987</u>	1988	FY'89	FY'90
	1981 1,700	1982 1,414			1985 1,278	<u>1986</u> 1,279	1987 1,412	1988 898	FY'69 861	FY'90 992	1981 1,534	1982 1,350				1986 1,048	<u>1987</u> 1,170	<u>1988</u> 771	FY'89 760	<u>FY'90</u> 705
LEWISTON		-	1983	1984									1983	1984	1985					
LEWISTON General Civil	1,700	1,414	1983 1,356	1984 1,402	1,278	1,279	1,412	898	861	992	1,534	1,350	1983 1,220	1984 1,202	1985 1,362	1,048	1,170	771	760	705
LEWISTON General Civil Forcible Entry	1,700 n/a	1,414 n/a	1982 1,356 n/a	1984 1,402 n/a	1,278 n/a	1,279 n/a	1,412 n/a	898 596	861 592	992 478	1,534 n/a	1,350 n/a	1983 1,220 n/a	1984 1,202 n/a	1985 1,362 n/a	1,048 n/a	1,170 n/a	771 539	760 559	705 414
LEWISTON General Civil Forcible Entry Land Use	1,700 n/a n/a	1,414 n/a n/a	1983 1,356 n/a n/a	1984 1,402 n/a n/a	1,278 n/a n/a	1,279 n/a n/a	1,412 n/a n/a	898 596 13	861 592 17	992 478 20	1,534 n/a n/a	1,350 n/a n/a	1983 1,220 n/a n/a	1984 1,202 n/a n/a	1985 1,362 n/a n/a	1,048 n/a n/a	1,170 n/a n/s	771 539 4	760 559 9	705 414 11
LEWISTON General Civil Forcible Entry Land Use Money Judgments	1,700 n/a n/a 517	1,414 n/a n/a 414	1983 1,356 n/a n/a 408	1,402 n/a n/a 365	1,278 n/a n/a 322	1,279 n/a n/a 328	1,412 n/a n/a 268	898 596 13	861 592 17 333	992 478 20 339	1,534 n/a n/a 570	1,350 n/a n/a 343	1983 1,220 n/a n/a 335	1,202 n/a n/a 327	1985 1,362 n/a n/a 133	1,048 n/a n/a 315	1,170 n/a n/s 214	771 539 4 275	760 559 9 218	705 414 11 264
LEWISTON General Civil Forcible Entry Land Use Money Judgments Small Claims	1,700 n/a n/a 517 1,387	1,414 n/a n/a 414 1,205	1983 1,356 n/a n/a 406 1,214	1,402 n/a n/a 365 1,250	1,278 n/a n/a 322 1,473	1,279 n/a n/a 328 1,544	1,412 n/a n/a 268 1,592	898 596 13 380 1,627	861 592 17 333 1,854	992 478 20 339 1,757	1,534 n/a n/a 570 1,355	1,350 n/a n/a 343 1,185	1983 1,220 n/a n/a 335 1,277	1,202 n/a n/a 327 1,041	1985 1,362 n/a n/a 133 1,493	1,048 n/a n/a 315 1,385	1,170 n/a n/s 214 1,358	771 539 4 275 1,442	760 559 9 216 1,448	705 414 11 264 1,652
LEWISTON General Civil Forcible Entry Land Use Money Judgments Small Claims Protection From Abuse	1,700 n/a n/a 517 1,367	1,414 n/a n/a 414 1,205 249	1,356 n/a n/a 406 1,214 357	1984 1,402 n/a n/a 365 1,250 424	1,278 n/a n/a 322 1,473 478	1,279 n/a n/a 328 1,544 467	1,412 n/a n/a 268 1,592 504	898 596 13 380 1,627 366	861 592 17 333 1,854 420	992 478 20 339 1,757	1,534 n/a n/a 570 1,355	1,350 n/a n/a 343 1,185 246	1983 1,220 n/a n/a 335 1,277 276	1,202 n/a n/a 327 1,041 333	1985 1,362 n/a n/a 133 1,493 406	1,048 n/a n/a 315 1,385 458	1,170 n/a n/s 214 1,358 504	771 539 4 275 1,442 378	760 559 9 218 1,448 412	705 414 11 264 1,652 557
LEWISTON General Civil Forcible Entry Land Use Money Judgments Small Claims Protection From Abuse Divorce	1,700 n/a n/a 517 1,367 0 713	1,414 n/a n/a 414 1,205 249 626	1,356 n/a n/a 406 1,214 357 584	1984 1,402 n/a n/a 365 1,250 424 683	1,278 n/a n/a 322 1,473 478 616	1,279 n/a n/a 328 1,544 467 570	1,412 n/a n/a 268 1,592 504 667	898 596 13 380 1,627 366 679 546 132	861 592 17 333 1,654 420 687	992 478 20 339 1,757 554 632	1,534 n/a n/a 570 1,355 0	1,350 n/a n/a 343 1,185 246 658	1983 1,220 n/a n/a 335 1,277 276 687	1,202 n/a n/a 327 1,041 333 759	1985 1,362 n/a n/a 133 1,493 406 724	1,048 n/a n/a 315 1,365 458 787	1,170 n/a n/s 214 1,358 504 731	771 539 4 275 1,442 378 911	760 559 9 216 1,448 412 717	705 414 11 264 1,652 557 590
LEWISTON General Civil Forcible Entry Land Use Money Judgments Small Ctaims Protection From Abuse Divorce Protection From Harassment Other Family Matters Protective Custody	1,700 n/a n/a 517 1,367 0 713 n/a	1,414 n/a n/a 414 1,205 249 626 n/a n/a	1,356 n/a n/a 406 1,214 357 584 n/a	1,402 n/a n/a 365 1,250 424 663 n/a	1,278 n/a n/a 322 1,473 478 616 n/a n/a	1,279 n/a n/a 328 1,544 467 570 n/a n/a	1,412 n/a n/a 268 1,592 504 667 n/a n/a	898 596 13 380 1,627 366 679 546 132	861 592 17 333 1,854 420 687 584 132	992 478 20 339 1,757 554 632 309 101 22	1,534 n/a n/a 570 1,355 0 862 n/a n/a	1,350 n/a n/a 343 1,185 246 658 n/a n/a	1983 1,220 n/a n/a 335 1,277 276 687 n/a n/a	1984 1,202 n/a n/a 327 1,041 333 759 n/a n/a n/a	1,362 n/a n/a 133 1,493 406 724 n/a	1,048 n/a n/a 315 1,385 458 787 n/a	1,170 n/a n/s 214 1,358 504 731 n/a	771 539 4 275 1,442 378 911 537	760 559 9 216 1,448 412 717 587	705 414 11 264 1,652 557 590 312
General Civil Forcible Entry Land Use Money Judgments Small Claims Protection From Abuse Divorce Protection From Harasament Other Family Matters	1,700 n/a n/a 517 1,367 0 713 n/a	1,414 n/a n/a 414 1,205 249 626 n/a n/a	1982 1,356 n/a n/a 406 1,214 357 584 n/a	1,402 n/a n/a 365 1,250 424 683 n/a n/a	1,278 n/a n/a 322 1,473 478 616 n/a n/a	1,279 n/a n/a 328 1,544 467 570 n/a n/a	1,412 n/a n/a 268 1,592 504 667 n/a n/a	898 596 13 380 1,627 366 679 546 132	861 592 17 333 1,854 420 687 584 132	992 478 20 339 1,757 554 632 309	1,534 n/a n/a 570 1,355 0 892 n/a n/a	1,350 n/a n/a 343 1,185 246 658 n/a n/a	1,220 n/a n/a 335 1,277 276 687 n/a n/a	1984 1,202 n/a n/a 327 1,041 333 759 n/a n/a	1985 1,362 n/a n/a 133 1,493 406 724 n/a n/a	1,048 n/a n/a 315 1,385 458 787 n/a n/a	1,170 n/a n/s 214 1,358 504 731 n/a	771 539 4 275 1,442 378 911 537	760 559 9 216 1,448 412 717 587 125	705 414 11 264 1,652 557 590 312 63
LEWISTON General Civil Forcible Entry Land Use Money Judgments Small Ctaims Protection From Abuse Divorce Protection From Harassment Other Family Matters Protective Custody	1,700 n/a n/a 517 1,367 0 713 n/a n/a	1,414 n/a n/a 414 1,205 249 626 n/a n/a	1982 1,356 n/a n/a 406 1,214 357 584 n/a n/a	1984 1,402 n/a n/a 365 1,250 424 663 n/a n/a	1,278 n/a n/a 322 1,473 478 616 n/a n/a	1,279 n/a n/a 328 1,544 467 570 n/a n/a	1,412 n/a n/a 268 1,592 504 667 n/a n/a	898 596 13 380 1,627 366 679 546 132	861 592 17 333 1,854 420 687 584 132	992 478 20 339 1,757 554 632 309 101 22	1,534 n/a n/a 570 1,355 0 862 n/a n/a	1,350 n/a n/a 343 1,185 246 658 n/a n/a	1983 1,220 n/a n/a 335 1,277 276 687 n/a n/a	1984 1,202 n/a n/a 327 1,041 333 759 n/a n/a n/a	1985 1,362 n/a n/a 133 1,493 406 724 n/a n/a	1,048 n/a n/a 315 1,385 458 787 n/a n/a	1,170 n/a n/s 214 1,358 504 731 n/a n/a	771 539 4 275 1,442 378 911 537 130 62	760 559 9 216 1,448 412 717 587 125 62	705 414 11 264 1,652 557 590 312 63 30
General Civil Forcible Entry Land Use Money Judgments Small Claims Protection From Abuse Divorce Protection From Harasament Other Family Matters Protective Custody Mental Health	1,700 n/a n/a 517 1,387 0 713 n/a n/a 0	1,414 n/a n/a 414 1,205 249 626 n/a n/a 0	1983 1,356 n/a 406 1,214 357 584 n/a n/a 0	1984 1,402 n/a n/a 365 1,250 424 663 n/a n/a 0	1,278 n/a n/a 322 1,473 478 616 n/a n/a 0	1,279 n/a n/a 328 1,544 467 570 n/a n/a 0	1,412 n/a n/a 268 1,592 504 687 n/a n/a 0	898 596 13 380 1,627 366 679 546 132 50 0	861 592 17 333 1,854 420 687 584 132 54 0	992 478 20 339 1,757 554 632 309 101 22 0	1,534 n/a n/a 570 1,355 0 892 n/a n/a 14	1,350 n/a n/a 343 1,185 246 658 n/a n/a 0	1983 1,220 n/a n/a 335 1,277 276 687 n/a n/a 0 3,795	1,202 n/a n/a 327 1,041 333 759 n/a n/a 0	1985 1,362 n/a 133 1,493 406 724 n/a n/a 0	1,048 n/a n/a 315 1,385 458 787 n/a n/a 0	1,170 n/a n/s 214 1,358 504 731 n/a n/a 0	771 539 4 275 1,442 378 911 537 130 62 0	760 559 9 216 1,448 412 717 587 125 62 0	705 414 11 264 1,652 557 590 312 63 30 0
General Civil Forcible Entry Land Use Money Judgments Small Claims Protection From Abuse Divorce Protection From Harassment Other Family Matters Protective Custody Mental Health Sub Total	1,700 n/a n/a 517 1,387 0 713 n/a n/a n/a 0	1,414 n/a n/a 414 1,205 249 626 n/a n/a 0 3,908	1983 1,356 n/a n/a 408 1,214 357 584 n/a n/a 0 3,917	1984 1,402 n/a 365 1,250 424 683 n/a n/a 0 4,104	1,278 n/a n/a 322 1,473 478 616 n/a n/a 0 4,167	1,279 n/a n/a 328 1,544 467 570 n/a n/a 0	1,412 n/a n/a 268 1,592 504 687 n/a n/a 0	898 596 13 380 1,627 366 679 546 132 50 0	861 592 17 333 1,854 420 687 584 132 54 0	992 478 20 339 1,757 554 632 309 101 22 0 5,204	1,534 n/a n/a 570 1,355 0 892 n/a n/a n/a 14 4,275	1,350 n/a n/a 343 1,185 246 658 n/a n/a 0 3,782	1983 1,220 n/a n/a 335 1,277 278 687 n/a n/a 0 3,795	1,202 n/a n/a 327 1,041 333 759 n/a n/a 0	1985 1,362 n/a 133 1,493 406 724 n/a n/a 0 4,118	1,048 n/a n/a 315 1,385 458 787 n/a n/a 0	1,170 n/a n/s 214 1,358 504 731 n/a n/a 0	771 539 4 275 1,442 378 911 537 130 62 0	760 559 9 218 1,448 412 717 587 125 62 0	705 414 11 264 1,652 557 590 312 63 30 0
General Civil Forcible Entry Land Use Money Judgments Small Claims Protection From Abuse Divorce Protection From Harassment Other Family Matters Protective Custody Mental Health Sub Total Juvenile Criminal A,B,C	1,700 n/a n/a 517 1,367 0 713 n/a n/a n/a 24,297	1,414 n/a n/a 414 1,205 249 626 n/a n/a 0 3,908 263 268	1983 1,356 n/a 1,24 408 1,214 357 584 n/a n/a 0 3,917 280 270	1984 1,402 n/a 365 1,250 424 663 n/a n/a 0 4,104 252 278	1,278 n/a n/a 322 1,473 478 618 n/a n/a 0 4,167	1,279 n/a n/a 328 1,544 467 570 n/a n/a 0 4,188 271 336	1,412 n/a n/a 268 1,592 504 687 n/a n/a n/a 308 395	898 596 13 380 1,627 368 679 546 132 50 0	861 592 177 333 1,654 420 687 584 132 54 0 5,334	992 478 20 339 1,757 554 632 309 101 22 0 5,204	1,534 n/a n/a 570 1,355 0 862 n/a n/a n/a 14 4,275 258 238	1,350 n/a 1,43 3,43 1,185 248 658 n/a n/a 0 3,782 273 291	1983 1,220 n/a n/a 335 1,277 278 687 n/a n/a 0 3,795 396 213	1984 1,202 n/a n/a 327 1,041 333 759 n/a n/a 0 3,662 282 192	1985 1,362 n/a 133 1,493 406 724 n/a n/a 0 4,118 291 385	1,048 n/a n/a 315 1,385 458 787 n/a n/a n/a 20 3,991	1,170 n/a n/s 214 1,358 504 731 n/a n/a 0 3,977	771 539 4 275 1,442 378 911 537 130 62 0 5,049	760 559 9 218 1,448 412 717 587 125 62 0 4,895	705 414 11 264 1,652 557 590 312 63 30 0 4,598
General Civil Forcible Entry Land Use Money Judgments Small Claims Protection From Abuse Divorce Protection From Harasament Other Family Matters Protective Custody Mental Health Sub Total	1,700 n/a n/a 517 1,387 0 713 n/a n/a n/a 0	1,414 n/a n/a 414 1,205 249 626 n/a n/a 0 3,908	1983 1,356 n/a 1,24 408 1,214 357 584 n/a n/a 0 3,917 280 270	1984 1,402 n/a 365 1,250 424 683 n/a n/a 0 4,104	1,278 n/a n/a 322 1,473 478 616 n/a n/a 0 4,167	1,279 n/a n/a 328 1,544 467 570 n/a n/a 0	1,412 n/a n/a 268 1,592 504 687 n/a n/a 0	898 596 13 380 1,627 366 679 546 132 50 0	861 592 17 333 1,854 420 687 584 132 54 0	992 478 20 339 1,757 554 632 309 101 22 0 5,204	1,534 n/a n/a 570 1,355 0 892 n/a n/a n/a 14 4,275	1,350 n/a n/a 343 1,185 246 658 n/a n/a 0 3,782	1983 1,220 n/a n/a 335 1,277 278 687 n/a n/a 0 3,795	1,202 n/a n/a 327 1,041 333 759 n/a n/a 0	1985 1,362 n/a 133 1,493 406 724 n/a n/a 0 4,118	1,048 n/a n/a 315 1,385 458 787 n/a n/a 0	1,170 n/a n/s 214 1,358 504 731 n/a n/a 0	771 539 4 275 1,442 378 611 537 130 62 0 5,049	760 559 9 218 1,448 412 717 587 125 62 0	705 414 11 264 1,652 557 590 312 63 30 0 4,598 447 447
General Civil Forcible Entry Land Use Money Judgments Small Claims Protection From Abuse Divorce Protection From Harasament Other Family Matters Protective Custody Mental Health Sub Total Juvenile Criminal A,B,C Criminal D,E	1,700 n/a n/a 517 1,367 0 713 n/a n/a 0 4,297 286 246 2,035 5,217	1,414 n/a n/a 414 1,205 249 626 n/a n/a 0 3,908 263 268 2,004 4,819	1983 1,356 n/a 408 1,214 357 584 n/a n/a 0 3,917 280 270 2,226 3,574	1984 1,402 n/a 365 1,250 424 683 n/a n/a 0 4,104 252 278 2,032 2,624	1,278 n/a n/a 322 1,473 478 616 n/a n/a 0 4,167 337 332 2,860 3,313	1,279 n/a n/a 328 1,544 487 570 n/a n/a n/a 2,188 2,71 336 2,951 2,763	1,412 n/a n/a 268 1,592 504 687 n/a n/a n/a 306 395 2,508	898 596 13 380 1,627 366 679 546 132 50 0	861 592 17 333 1,854 420 687 584 132 54 0 5,334 387 4112 2,622 4,718	992 478 20 339 1.757 554 632 309 101 22 0 5,204 347 463 2,899 4,658	1,534 n/a n/a 570 1,355 0 802 n/a n/a 14 4,275 258 258 1,781 4,999	1,350 n/a n/a 343 1,185 248 658 n/a n/a 0 3,782 273 291 1,855 4,874	1983 1,220 n/a 335 1,277 278 687 n/a n/a 0 3,795 396 213 1,929 3,687	1984 1,202 n/a n/a 327 1,041 333 759 n/a n/a n/a 0 3,662 282 1,926 2,533	1985 1,362 n/a 133 1,493 406 724 n/a n/a 0 4,118 291 385 2,047 2,838	1,048 n/a n/a 3155 1,385 458 787 n/a n/a 0 3,991 271 241 2,797 2,949	1,170 n/a n/s 214 1,358 504 731 n/a n/a 0 3,977 176 3,4040	771 539 4 275 1,442 378 911 537 130 62 0 5,049 199 315 1,972 4,409	760 559 9 218 1,448 412 717 587 125 62 0 4,895 276 318 2,235 4,440	705 414 11 264 1,652 557 590 312 63 30 0 4,598 447 4,081 5,193
General Civil Forcible Entry Land Use Money Judgments Small Claims Protection From Abuse Divorce Protection From Harassment Other Family Matters Protective Custody Mental Health Sub Total Juvenile Criminal A,B,C Criminal D,E Traffic Criminal	1,700 n/a n/a 517 1,367 0 713 n/a n/a n/a 0 4,297 286 2,035 5,217 7,784	1,414 n/a n/a 414 1,205 249 626 n/a n/a 0 3,908 263 2,004 4,819 7,352	1983 1,356 n/a 1,214 357 584 n/a n/a 0 3,917 280 270 2,228 3,574 6,350	1984 1,402 n/a 365 1,250 424 683 n/a n/a 0 4,104 252 278 2,032 2,624 5,188	1,278 n/a n/a 322 1,473 478 616 n/a n/a n/a 7,467 337 332 2,860 3,313 6,842	1,279 n/a n/a 328 1,544 487 570 n/a n/a n/a 0 4,188 271 336 2,951 2,763 6,321	1,412 n/a 268 1,592 504 667 n/a n/a 0 4,443 306 395 2,508 4,781 7,990	898 596 13 380 1,627 366 679 546 132 50 0 5,287 292 360 2,300 4,544 7,498	861 592 17 333 1,854 420 687 584 132 54 0 5,334 387 412 2,622 4,718	992 478 20 339 1,757 554 632 309 101 22 0 5,204 347 463 2,899 4,656 8,365	1,534 n/a n/a 570 1,355 0 892 n/a n/a 14 4,275 258 298 1,781 4,999 7,276	1,350 n/a 343 1,185 248 658 n/a n/a 0 3,782 273 291 1,855 4,874 7,293	1983 1,220 n/a n/a 335 1,277 278 687 n/a n/a 0 3,795 396 213 1,929 3,687 6,105	1984 1,202 n/a n/a 327 1,041 333 759 n/a n/a 0 3,662 282 1,926 2,533 4,933	1985 1,362 n/a 133 1,493 406 724 n/a n/a 0 4,118 291 385 2,047 2,838 5,561	1,048 n/a n/a 315 1,385 458 787 n/a n/a n/a 271 241 2,797 2,949 6,258	1,170 n/a n/s 214 1,358 504 731 n/a n/a 0 3,977 176 341 2,252 4,040 6,809	771 539 4 275 1,442 378 911 537 130 62 0 5,049 199 315 1,972 4,409	760 559 9 218 1,448 412 717 587 125 62 0 4,895 278 316 2,235 4,440	705 414 11 264 1,652 557 590 312 63 30 0 4,598 447 447 4,081 5,193
General Civil Forcible Entry Land Use Money Judgments Small Claims Protection From Abuse Divorce Protection From Harasament Other Family Matters Protective Custody Mental Health Sub Total Juvenile Criminal A,B,C Criminal D,E Traffic Criminal	1,700 n/a n/a 517 1,367 0 713 n/a n/a n/a 0 4,297 286 2,035 5,217 7,784 5,239	1,414 n/a 414 1,205 249 626 n/a n/a n/a 0 3,908 263 2,004 4,819 7,352 5,590	1983 1,356 n/a 1,214 357 584 n/a n/a 0 3,917 280 270 2,228 3,574 6,350	1984 1,402 n/a 365 1,250 424 683 n/a n/a 0 4,104 252 278 2,032 2,624 5,186 8,585	1,278 n/a n/a 322 1,473 478 616 n/a n/a n/a 4,167 337 2,860 3,313 6,842 11,952	1,279 n/a n/a 328 1,544 467 570 n/a n/a n/a 2,188 2,951 2,763 6,321 10,459	1,412 n/a n/a 268 1,592 504 687 n/a n/a n/a 308 395 2,508 4,781 7,990 11,495	898 596 13 380 1,627 366 679 546 132 50 0 5,287 292 360 2,300 4,544 7,498	861 592 17 333 1,854 420 687 584 1322 54 0 5,334 387 412 2,622 4,718 8,139	992 478 20 339 1,757 554 632 309 101 22 0 5,204 347 463 2,899 4,656 8,365 9,857	1,534 n/a n/a 570 1,355 0 862 n/a n/a 14 4,275 258 258 1,781 4,999 7,276 5,025	1,350 n/a n/a 3,43 1,185 248 658 n/a n/a n/a 291 1,855 4,874 7,293	1983 1,220 n/a n/a 335 1,277 276 687 n/a n/a n/a 0 3,795 396 213 1,929 3,587 6,105	1984 1,202 n/a n/a 327 1,041 333 759 n/a n/a n/a 2 1,926 2,533 4,933 8,226	1985 1,362 n/a 133 1,493 406 724 n/a n/a 0 4,118 291 385 2,047 2,838	1,048 n/a n/a 315 1,385 458 787 n/a n/a n/a 271 2,797 2,949 6,258	1,170 n/a n/s 214 1,358 504 731 n/a n/a 0 3,977 176 341 2,252 4,040 6,809	771 539 4 275 1,442 378 611 537 130 62 0 5,049 199 315 1,972 4,409 6,895	760 559 9 218 1,448 412 717 587 125 62 0 4,895 276 316 2,235 4,440 7,267	705 414 11 264 1,652 557 590 312 63 30 0 4,598 447 447 4,081 5,193 10,168 12,903

											1										
DISTRICT IV																			TAB	LE DC-4	
DISTRICT IX	4004	4000		FILINGS							1		DIS	POSITIO	NS					(con't.)	
BRIDGTON (e)	1981	1982	<u> 1983</u>	1984	<u> 1985</u>	<u> 1986</u>	<u> 1987</u>	1988	FY'89	FY'90	1981	<u> 1982</u>	<u> 1983</u>	1984	1985	1986	1987	1988	FY'89	FY'90	
0											1										
General Civil	149	142	124	70	97	128	166	121	136	215	193	161	114	87	125	134	153	91	110	155	
Forcible Entry	n/a	n/a	n/a	n/a	n/a	n/a	n/a	22	19	26	n/a	n/a	n/a	n/a	n/a	n/a	n/a	- 22	. 17	26	
Land Use	n/a	n/a	n/a	n/a	n/a	n/a	n/a	5	6	6	n/a	n/a	n/a	n/a	n/a	n/a	n/a	4	4	7	
Money Judgments	58	37	34	25	22	50	33	55	40	61	65	29	47	35	25	40	28	55	36	62	
Small Claims	210	281	308	313	369	762	454	583	645	428	292	152	378	322	350	731	446	536	591	481	
Protection From Abuse	0	16	21	36	58	56	42	43	51	62	1 0	0	22	33	49	49	42	41	51	80	
Divorce	110	112	109	114	122	124	95	114	100	141	122	200	118	90	108	104	127	101	88	108	
Protection From Harassment	n/a	n/a	n/a	n/a	n/a	n/a	n/a	51	58	44	n/a	n/a	n/a	n/a	n/a	n/a	n/a	44	54	41	
Other Family Matters	n/a		n/a	n/a	n/a	n/a	n/a	8	11	13	n/a	n/a	n/a	n/a	n/a			5	4		
Protective Custody	n/a	n/a	n/a	n/a	n/a	n/a	n/a	7	6	5	n/a	n/a	n/a			n/a	n/a			13	
Mental Health			0	0	0	0			Ö	0	1 0	0	11/a -	n/a	n/a	n/a	n/a	7	5	6	
morned riodill				·	U	v	U	U	U		1	U	U	0	0	0	. 0	. 0	0	0	
Sub Total	527	588	596	558	668	4 400	700	4 000	4 070	4 004											
Sub Itial	321	. 300	350	330	000	1,120	790	1,009	1,072	1,001	672	542	679	567	657	1,058	796	906	960	959	
Juvenile	124	72	40	22	61	18	11	16	31	102	1						_				
Criminal A,B,C	55	72	39								91	84	64	35	26	50	7	13	21	53	
Criminal D.E				36	37	27	28	61	56	75	38	67	37	45	40	28	23	34	44	56	
•	417	720	373	428	333	442	551	468	554	940	404	767	416	444	300	424	551	386	465	777	
Traffic Criminal	569	499	924	793	621	685	1,173	1,136	1,273	1,496	449	357	759.	764	602	691	980	981	1,095	1,327	
				1.1.							1										
Sub Total	1,165	1,363	1,376	1,279	1,052	1,172	1,763	1,681	1,914	2,613	982	1.275	1,276	1,288	968	1,193	1,561	1,414	1,625	2,213	
											1										
Civil Violations/Traffic Inf.	1,304	920	1,183	1,151	859	1,047	2,166	3,075	2,844	3,192	1,373	883	1,188	1,179	881	1,012	2,026	2,853	2,769	2,968	
-											1 .					•		-,	·-	_,	
TOTAL	2,996	2,871	3,155	2,988	2,579	3,339	4,719	5,765	5,830	6,806	3,027	2,700	3,143	3,034	2,506	3,263	4,383	5,173	5,354	6,140	
IUIAL																					
TOTAL				•	•	-					į.							•		•	
		-									-							•			
DISTRICT IX	- -	-		FILINGS	•								DIS	POSITIOI	NS			·			
	1981	1982			1985	1986	1987	1988	FY'89	FY'90	1981	1982	DIS 1983					1988	FY'89	FY'90	
DISTRICT IX PORTLAND (f)	1981	1982		FILINGS		1986	1987	1988	FY'89	FY'90	1981	1982		POSITIOI 1984	NS 1985	1986	1987	1988	FY'89	FY'90	
DISTRICT IX PORTLAND (f) General Civil				FILINGS		1986 2,846	1 987 3,062	<u>1988</u> 2,331	FY'89 2,340	FY'90 2,600	1981 4,179	1982 3,258			1985	1986	1987				
DISTRICT IX PORTLAND (f)	1981	1982	1983	FILINGS 1984	1985								1983	1984		1986 3,525	<u>1987</u> 3,603	2,550	2,226	3,138	
DISTRICT IX PORTLAND (f) General Civil	1981 3,054	1982 2,960	1983 2,955	FILINGS 1984 2,871	1985 2,799	2,846	3,062	2,331	2,340	2,600	4,179	3,258 n/a	1983 3,520 n/a	1984 4,123 n/a	1985 3,228 n/a	1986 3,525 n/a	1987 3,603 n/a	2,550 813	2,226 678	3,138 628	
DISTRICT IX PORTLAND (I) General Civil Forcible Entry	1981 3,054 n/a	1982 2,960 n/a	1983 2,955 n/a	FILINGS 1984 2,871 n/a	1985 2,799 n/a	2,846 n/a	3,062 n/a	2,331 860 4	2,340 916 8	2,600 825 2	4,179 n/a n/a	3,258 n/a n/a	1983 3,520 n/a n/a	1984 4,123 n/a n/a	1985 3,228 n/a n/a	1986 3,525 n/a n/a	1987 3,603 n/a n/a	2,550 813 0	2,226 678 1	3,138 628 1	
DISTRICT IX PORTLAND (f) General Civil Forcible Entry Land Use	1981 3,054 n/a n/a	1982 2,960 n/a n/a 885	1983 2,955 n/a n/a	FILINGS 1984 2,871 n/a n/a	1985 2,799 n/a n/a 782	2,846 n/a n/a 847	3,062 n/a n/a 796	2,331 860 4 1,029	2,340 916 8 1,090	2,600 825 2 1,003	4,179 n/a n/a 668	3,258 n/a n/a 843	1983 3,520 n/a n/a 1,192	1984 4,123 n/a n/a 738	1985 3,228 n/a n/a 505	1986 3,525 n/a n/a 1,623	1987 3,603 n/a n/a 2,077	2,550 813 0 2,245	2,226 678 1	3,138 628 1 146	
DISTRICT IX PORTLAND (I) General Civil Forcible Entry Land Use Money Judgments Small Claims	1981 3,054 n/a n/a 798 2,116	1982 2,960 n/a n/a 865 2,232	1983 2,955 n/a n/a 943 3,039	FILINGS 1984 2,871 n/a n/a 768 2,625	1985 2,799 n/a n/a 782 3,073	2,846 n/a n/a 847 2,956	3,062 n/a n/a 796 3,187	2,331 860 4 1,029 3,198	2,340 916 8 1,090 3,403	2,600 825 2 1,003 3,732	4,179 n/a n/a 668 2,156	3,258 n/a n/a 843 1,923	1983 3,520 n/a n/a 1,192 2,584	1984 4,123 n/a n/a 738 2,537	1985 3,228 n/a n/a 505 2,806	1986 3,525 n/a n/a 1,623 2,431	1987 3,603 n/a n/a 2,077 2,939	2,550 813 0 2,245 3,016	2,226 678 1 1,615 2,907	3,138 628 1 146 3,355	
DISTRICT IX PORTLAND (f) General Civil Forcible Entry Land Use Money Judgments Small Claims Protection From Abuse	1981 3,054 n/a n/a 798 2,116	1982 2,960 n/a n/a 885 2,232 237	1983 2,955 n/a n/a 943 3,039 332	FILINGS 1984 2,871 n/a 768 2,625 344	1985 2,799 n/a n/a 782 3,073 349	2,846 n/a n/a 847 2,956 414	3,062 n/a n/a 796 3,187 497	2,331 860 4 1,029 3,198 385	2,340 916 8 1,090 3,403 425	2,600 825 2 1,003 3,732 529	4,179 n/a n/a 668 2,156	3,258 n/a n/a 843 1,923 261	3,520 n/a n/a 1,192 2,584 457	1984 4,123 n/a n/a 738 2,537 271	1985 3,228 n/a n/a 505 2,806 226	1986 3,525 n/a n/a 1,623 2,431 365	1987 3,603 n/a n/a 2,077 2,939 479	2,550 813 0 2,245 3,016 341	2,226 678 1 1,615 2,907 431	3,138 628 1 146 3,355 401	
DISTRICT IX PORTLAND (f) General Civil Forcible Entry Land Use Money Judgments Small Claims Protection From Abuse Divorce	1981 3,054 n/a n/a 798 2,116 0 1,223	1982 2,960 n/a n/a 865 2,232 237 1,102	1983 2,955 n/a n/a 943 3,039 332 1,069	FILINGS 1984 2,871 n/a 768 2,625 344 1,219	1985 2,799 n/a n/a 782 3,073 349 1,245	2,846 n/a n/a 847 2,956 414 1,084	3,062 n/a n/a 796 3,187 497 1,184	2,331 860 4 1,029 3,198 385 1,118	2,340 916 8 1,090 3,403 425 1,080	2,600 825 2 1,003 3,732 529 1,032	4,179 n/a n/a 668 2,156 0 1,204	3,258 n/a n/a 843 1,923 261 1,003	3,520 n/a n/a 1,192 2,584 457 1,080	1984 4,123 n/a n/a 738 2,537 271 1,023	1985 3,228 n/a n/a 505 2,806 226 1,069	1986 3,525 n/a n/a 1,623 2,431 365 940	1987 3,603 n/a n/a 2,077 2,939 479 1,227	2,550 813 0 2,245 3,016 341 1,014	2,226 678 1 1,615 2,907 431 1,044	3,138 628 1 146 3,355 401 719	
DISTRICT IX PORTLAND (f) General Civil Forcible Entry Land Use Money Judgments Small Claims Protection From Abuse Divorce Protection From Harassment	1981 3,054 n/a n/a 798 2,118 0 1,223 n/a	1982 2,960 n/a n/a 865 2,232 237 1,102 n/a	1983 2,955 n/a n/a 943 3,039 332 1,069 n/a	FILINGS 1984 2,871 n/a 768 2,625 344 1,219 n/a	1985 2,799 n/a n/a 782 3,073 349 1,245 n/a	2,846 n/a n/a 847 2,956 414 1,084 n/a	3,062 n/a n/a 796 3,187 497 1,184 n/a	2,331 860 4 1,029 3,198 385 1,118 243	2,340 916 8 1,090 3,403 425 1,080 293	2,600 825 2 1,003 3,732 529 1,032 258	4,179 n/a n/a 668 2,156 0 1,204 n/a	3,258 n/a n/a 843 1,923 261 1,003 n/a	3,520 n/a n/a 1,192 2,584 457 1,080 n/a	1984 4,123 n/a n/a 738 2,537 271 1,023 n/a	1985 3,228 n/a n/a 505 2,806 226 1,069 n/a	1986 3,525 n/a n/a 1,623 2,431 365 940 n/a	1987 3,603 n/a n/a 2,077 2,939 479 1,227 n/a	2,550 813 0 2,245 3,016 341 1,014 173	2,226 678 1 1,615 2,907 431 1,044 284	3,138 628 1 146 3,355 401 719	
DISTRICT IX PORTLAND (f) General Civil Forcible Entry Land Use Money Judgments Small Claims Protection From Abuse Divorce Protection From Harassment Other Family Matters	1981 3,054 n/a n/a 798 2,116 0 1,223 n/a n/a	1982 2,960 n/a n/a 885 2,232 237 1,102 n/a n/a	1983 2,955 n/a n/a 943 3,039 332 1,069 n/a n/a	FILINGS 1984 2,871 n/a 7/88 2,625 344 1,219 n/a n/a	1985 2,799 n/a n/a 782 3,073 349 1,245 n/a n/a	2,846 n/a n/a 847 2,956 414 1,084 n/a	3,062 n/a n/a 796 3,187 497 1,184 n/a	2,331 860 4 1,029 3,198 385 1,118 243 183	2,340 916 8 1,090 3,403 425 1,080 293 214	2,600 825 2 1,003 3,732 529 1,032 258 234	4,179 n/a n/a 668 2,156 0 1,204 n/a n/a	3,258 n/a n/a 843 1,923 261 1,003 n/a n/a	3,520 n/a n/a 1,192 2,584 457 1,080 n/a n/a	1984 4.123 n/a n/a 738 2,537 271 1.023 n/a n/a	1985 3,228 n/a n/a 505 2,806 226 1,069 n/a n/a	1986 3,525 n/a 1,623 2,431 365 940 n/a n/a	1987 3,603 n/a n/a 2,077 2,939 479 1,227 n/a n/a	2,550 813 0 2,245 3,016 341 1,014 173 80	2,226 678 1 1,615 2,907 431 1,044 284 82	3,138 628 1 146 3,355 401 719 199 27	
DISTRICT IX PORTLAND (I) General Civil Forcible Entry Land Use Money Judgments Small Claims Protection From Abuse Divorce Protection From Harassment Other Family Matters Protective Custody	1981 3,054 n/a n/a 798 2,116 0 1,223 n/a n/a	1982 2,960 n/a n/a 885 2,232 237 1,102 n/a n/a	1983 2,955 n/a n/a 943 3,039 332 1,069 n/a n/a	FILINGS 1984 2,871 n/a 768 2,625 344 1,219 n/a n/a	1985 2,799 n/a n/a 782 3,073 349 1,245 n/a n/a	2,846 n/a n/a 847 2,956 414 1,084 n/a n/a	3,062 n/a n/a 796 3,187 497 1,184 n/a n/a	2,331 860 4 1,029 3,198 385 1,118 243 183 92	2,340 916 8 1,090 3,403 425 1,080 293 214 72	2,600 825 2 1,003 3,732 529 1,032 258 234 63	4,179 n/a n/a 668 2,156 0 1,204 n/a n/a	3,258 n/a n/a 843 1,923 261 1,003 n/a n/a	3,520 n/a n/a 1,192 2,584 457 1,080 n/a n/a	1984 4,123 n/a n/a 738 2,537 271 1,023 n/a n/a	1985 3,228 n/a n/a 505 2,806 226 1,069 n/a n/a	1986 3,525 n/a n/a 1,623 2,431 365 940 n/a	1987 3,603 n/a n/a 2,077 2,939 479 1,227 n/a	2,550 813 0 2,245 3,016 341 1,014 173	2,226 678 1 1,615 2,907 431 1,044 284	3,138 628 1 146 3,355 401 719	
DISTRICT IX PORTLAND (f) General Civil Forcible Entry Land Use Money Judgments Small Claims Protection From Abuse Divorce Protection From Harassment Other Family Matters	1981 3,054 n/a n/a 798 2,116 0 1,223 n/a n/a	1982 2,960 n/a n/a 885 2,232 237 1,102 n/a n/a	1983 2,955 n/a n/a 943 3,039 332 1,069 n/a n/a	FILINGS 1984 2,871 n/a 7/88 2,625 344 1,219 n/a n/a	1985 2,799 n/a n/a 782 3,073 349 1,245 n/a n/a	2,846 n/a n/a 847 2,956 414 1,084 n/a	3,062 n/a n/a 796 3,187 497 1,184 n/a	2,331 860 4 1,029 3,198 385 1,118 243 183	2,340 916 8 1,090 3,403 425 1,080 293 214	2,600 825 2 1,003 3,732 529 1,032 258 234	4,179 n/a n/a 668 2,156 0 1,204 n/a n/a	3,258 n/a n/a 843 1,923 261 1,003 n/a n/a	3,520 n/a n/a 1,192 2,584 457 1,080 n/a n/a	1984 4.123 n/a n/a 738 2,537 271 1.023 n/a n/a	1985 3,228 n/a n/a 505 2,806 226 1,069 n/a n/a	1986 3,525 n/a 1,623 2,431 365 940 n/a n/a	1987 3,603 n/a n/a 2,077 2,939 479 1,227 n/a n/a	2,550 813 0 2,245 3,016 341 1,014 173 80	2,226 678 1 1,615 2,907 431 1,044 284 82	3,138 628 1 146 3,355 401 719 199 27	
DISTRICT IX PORTLAND (f) General Civil Forcible Entry Land Use Money Judgments Small Claims Protection From Abuse Divorce Protection From Harassment Other Family Matters Protective Custody Mental Health	3,054 n/a n/a 798 2,116 0 1,223 n/a n/a 183	1982 2,960 n/a n/a 885 2,232 237 1,102 n/a n/a 234	1983 2,955 n/a n/a 943 3,039 332 1,069 n/a n/a 184	FILINGS 1984 2,871 n/a 7/8 2,625 344 1,219 n/a n/a 248	1985 2,799 n/a n/a 782 3,073 349 1,245 n/a n/a 215	2,846 n/a n/a 847 2,956 414 1,084 n/a n/a 281	3,062 n/a 796 3,187 497 1,184 n/a n/a 236	2,331 860 4 1,029 3,198 385 1,118 243 183 92 245	2,340 916 8 1,090 3,403 425 1,080 293 214 72 209	2,600 825 2 1,003 3,732 529 1,032 258 234 63 312	4,179 n/a n/a 668 2,156 0 1,204 n/a n/a 176	3,258 n/a n/a 843 1,923 261 1,003 n/a n/a 221	3,520 n/a n/a 1,192 2,584 457 1,080 n/a n/a	1984 4,123 n/a n/a 738 2,537 271 1,023 n/a n/a	1985 3,228 n/a n/a 505 2,806 226 1,069 n/a n/a	1986 3,525 n/a n/a 1,623 2,431 365 940 n/a n/a	1987 3,603 n/a n/a 2,077 2,939 479 1,227 n/a n/a	2,550 813 0 2,245 3,016 341 1,014 173 80 62	2,226 678 1 1,615 2,907 431 1,044 284 82 45	3,138 628 1 146 3,355 401 719 199 27 32	
DISTRICT IX PORTLAND (I) General Civil Forcible Entry Land Use Money Judgments Small Claims Protection From Abuse Divorce Protection From Harassment Other Family Matters Protective Custody	1981 3,054 n/a n/a 798 2,116 0 1,223 n/a n/a	1982 2,960 n/a n/a 885 2,232 237 1,102 n/a n/a	1983 2,955 n/a n/a 943 3,039 332 1,069 n/a n/a	FILINGS 1984 2,871 n/a 768 2,625 344 1,219 n/a n/a	1985 2,799 n/a n/a 782 3,073 349 1,245 n/a n/a	2,846 n/a n/a 847 2,956 414 1,084 n/a n/a	3,062 n/a n/a 796 3,187 497 1,184 n/a n/a	2,331 860 4 1,029 3,198 385 1,118 243 183 92	2,340 916 8 1,090 3,403 425 1,080 293 214 72	2,600 825 2 1,003 3,732 529 1,032 258 234 63	4,179 n/a n/a 668 2,156 0 1,204 n/a n/a	3,258 n/a n/a 843 1,923 261 1,003 n/a n/a	3,520 n/a n/a 1,192 2,584 457 1,080 n/a n/a	1984 4,123 n/a n/a 738 2,537 271 1,023 n/a n/a	1985 3,228 n/a n/a 505 2,806 226 1,069 n/a n/a	1986 3,525 n/a n/a 1,623 2,431 365 940 n/a n/a	1987 3,603 n/a n/a 2,077 2,939 479 1,227 n/a n/a	2,550 813 0 2,245 3,016 341 1,014 173 80 62	2,226 678 1 1,615 2,907 431 1,044 284 82 45	3,138 628 1 146 3,355 401 719 199 27 32	
DISTRICT IX PORTLAND (f) General Civil Forcible Entry Land Use Money Judgments Small Claims Protection From Abuse Divorce Protection From Harassment Other Family Matters Protective Custody Mental Health	1981 3,054 n/a n/a 798 2,116 0 1,223 n/a n/a 183 7,374	2,960 n/a n/a 865 2,237 1,102 n/a n/a 234	1983 2,955 n/a 943 3,039 1,069 n/a n/a 184	FILINGS 1984 2,871 n/a 768 2,625 344 1,219 n/a n/a 248 8,075	1985 2,799 n/a n/a 782 3,073 349 1,245 n/a n/a 215 8,463	2,846 n/a n/a 847 2,956 414 1,084 n/a n/a 261 8,408	3,062 n/a n/a 796 3,187 497 1,184 n/a n/a 236	2,331 860 4 1,029 3,198 385 1,118 243 183 92 245 9,688	2,340 916 8 1,090 3,403 425 1,080 293 214 72 209	2,600 825 2 1,003 3,732 529 1,032 258 234 63 312	4,179 n/a n/a 668 2,156 0 1,204 n/a n/a n/a 176 8,383	3,258 n/a n/a 843 1,923 261 1,003 n/a n/a 221 7,509	1983 3,520 n/a n/a 1,192 2,584 457 1,080 n/a n/a n/a 202	4,123 n/a n/a 738 2,537 271 1,023 n/a n/a 248	3,228 n/a n/a 505 2,806 226 1,069 n/a n/a 217	1986 3,525 n/a 1,623 2,431 365 940 n/a n/a 263	1987 3,603 n/a 2,077 2,939 479 1,227 n/a n/a 184	2,550 813 0 2,245 3,016 341 1,014 173 80 62 229	2,226 678 1 1,615 2,907 431 1,044 284 82 45	3,138 628 1 146 3,355 401 719 199 27 32 288	
DISTRICT IX PORTLAND (f) General Civil Forcible Entry Land Use Money Judgments Small Claims Protection From Abuse Divorce Protection From Harassment Other Family Matters Protective Custody Mental Health Stab Total Juvenile	1981 3,054 n/a n/a 798 2,118 0 1,223 n/a n/a 183 7,374	1982 2,960 n/a n/a 885 2,232 237 1,102 n/a n/a 234 7,630	1983 2,955 n/a 943 3,039 332 1,069 n/a n/a 184 8,522 462	FILINGS 1984 2,871 n/a 768 2,625 344 1,219 n/a n/a 248 8,075	1985 2,799 n/a n/a 782 3,073 349 1,245 n/a n/a 215 8,463	2,846 n/a n/a 847 2,956 414 1,084 n/a n/a 261 8,408	3,062 n/a n/a 796 3,187 497 1,184 n/a n/a 236 8,962 698	2,331 860 4 1,029 3,198 385 1,118 243 183 92 245 9,688	2,340 916 8 1,090 3,403 425 1,080 293 214 72 209 10,050	2,600 825 2 1,003 3,732 529 1,032 258 234 63 312 10,590	4.179 n/a n/a 668 2,156 0 1,204 n/a n/a n/a 176 8,383	3,258 n/a n/a 843 1,923 261 1,003 n/a n/a 221	1983 3,520 n/a n/a 1,192 2,584 457 1,080 n/a n/a n/a 202	4,123 n/a n/a 738 2,537 271 1,023 n/a n/a 248	3,228 n/a n/a 505 2,806 226 1,069 n/a n/a 217	1986 3,525 n/a 1,623 2,431 365 940 n/a n/a 263	1987 3,603 n/a 2,077 2,939 479 1,227 n/a n/a 184	2,550 813 0 2,245 3,016 341 1,014 173 80 62 229	2,226 678 1 1,615 2,907 431 1,044 284 82 45	3,138 628 1 146 3,355 401 719 199 27 32 288	
DISTRICT IX PORTLAND (f) General Civil Forcible Entry Land Use Money Judgments Small Claims Protection From Abuse Divorce Protection From Harassment Other Family Matters Protective Custody Mental Health Stub Total Juvenile Criminal A,B,C	1981 3,054 n/a n/a 798 2,118 0 1,223 n/a n/a 183 7,374 548 298	1982 2,960 n/a n/a 8855 2,232 237 1,102 n/a n/a 234 7,630 414 504	1983 2,955 n/a 943 3,039 332 1,069 n/a n/a 184 8,522 462 586	FILINGS 1984 2,871 n/a 7/88 2,625 344 1,219 n/a n/a 248 8,075	1985 2,799 n/a n/a 782 3,073 349 1,245 n/a n/a 215 8,463	2,846 n/a n/a 847 2,956 414 1,084 n/a n/a 261 8,408	3,062 n/a n/a 796 3,187 497 1,184 n/a n/a 236 8,962 698 912	2,331 860 4 1,029 3,198 385 1,118 243 183 92 245 9,688	2,340 916 8 1,090 3,403 425 1,080 293 214 72 209	2,600 825 2 1,003 3,732 529 1,032 258 234 63 312	4,179 n/a n/a 668 2,156 0 1,204 n/a n/a n/a 176 8,383	3,258 n/a n/a 843 1,923 261 1,003 n/a n/a 221 7,509	3,520 n/a n/a 1,192 2,584 457 1,080 n/a n/a n/a 202 9,035	1984 4,123 n/a n/a 738 2,537 271 1,023 n/a n/a 248 8,940	1985 3,228 n/a n/a 505 2,806 226 1,069 n/a n/a 217 8,051	1986 3,525 n/a n/a 1,623 2,431 365 940 n/a n/a 263 9,147	1987 3,603 n/a n/a 2,077 2,939 479 1,227 n/a n/a 184	2,550 813 0 2,245 3,016 341 1,014 173 80 62 229	2,226 678 1,615 2,907 431 1,044 284 82 45 175	3,138 628 1 146 3,355 401 719 199 27 32 288 8,934	
DISTRICT IX PORTLAND (f) General Civil Forcible Entry Land Use Money Judgments Small Claims Protection From Abuse Divorce Protection From Harassment Other Family Matters Protective Custody Mental Health Stab Total Juvenile Criminal A,B,C Criminal D,E	1981 3,054 n/a n/a 798 2,118 0 1,223 n/a n/a 183 7,374	1982 2,960 n/a n/a 8855 2,232 237 1,102 n/a n/a 234 7,630 414 504	1983 2,955 n/a 943 3,039 332 1,069 n/a n/a 184 8,522 462	FILINGS 1984 2,871 n/a 768 2,625 344 1,219 n/a n/a 248 8,075	1985 2,799 n/a n/a 782 3,073 349 1,245 n/a n/a 215 8,463	2,846 n/a n/a 847 2,956 414 1,084 n/a n/a 261 8,408	3,062 n/a n/a 796 3,187 497 1,184 n/a n/a 236 8,962 698	2,331 860 4 1,029 3,198 385 1,118 243 183 92 245 9,688	2,340 916 8 1,090 3,403 425 1,080 293 214 72 209 10,050	2,600 825 2 1,003 3,732 529 1,032 258 234 63 312 10,590	4.179 n/a n/a 668 2,156 0 1,204 n/a n/a n/a 176 8,383	3,258 n/a n/a 843 1,923 261 1,003 n/a n/a 221 7,509	3,520 n/a n/a 1,192 2,584 457 1,080 n/a n/a 202 9,035 418 496	1984 4,123 n/a n/a 738 2,537 271 1,023 n/a n/a 248 8,940 437 455	1985 3,228 n/a n/a 505 2,806 226 1,069 n/a n/a 217 8,051 388 551	1986 3,525 n/a 1,623 2,431 365 940 n/a n/a 263 9,147 367 535	1987 3,603 n/a n/a 2,077 2,939 479 1,227 n/a n/a 184 10,509 507 918	2,550 813 0 2,245 3,016 341 1,014 173 80 62 229 10,523	2,226 678 1 1,615 2,907 431 1,044 284 45 175 9,488 579 1,020	3,138 628 1 146 3,355 401 719 27 32 288 8,934 492 828	
DISTRICT IX PORTLAND (f) General Civil Forcible Entry Land Use Money Judgments Small Claims Protection From Abuse Divorce Protection From Harassment Other Family Matters Protective Custody Mental Health Stub Total Juvenile Criminal A,B,C	1981 3,054 n/a n/a 798 2,118 0 1,223 n/a n/a 183 7,374 548 298	2,960 n/a n/a 885 2,232 237 1,102 n/a n/a 234 7,630 414 504 3,188	1983 2,955 n/a 943 3,039 332 1,069 n/a n/a 184 8,522 462 586	FILINGS 1984 2,871 n/a 7/88 2,625 344 1,219 n/a n/a 248 8,075	1985 2,799 n/a n/a 782 3,073 349 1,245 n/a n/a 215 8,463	2,846 n/a 847 2,956 414 1,084 n/a n/a 261 8,408 446 762 6,176	3,062 n/a n/a 796 3,187 497 1,184 n/a n/a 236 8,962 698 912 4,796	2,331 860 4 1,029 3,198 385 1,118 243 183 92 245 9,688 561 982 5,115	2,340 916 8 1,090 3,403 425 1,080 293 214 72 209 10,050 610 1,079	2,600 825 2 1,003 3,732 529 1,032 258 234 63 312 10,590 555 925	4.179 n/a n/a 668 2.156 0 1.204 n/a n/a n/a 176 8,383 517 364 2,902	3,258 n/a n/a 843 1,923 261 1,003 n/a n/a 221 7,509	3,520 n/a n/a 1,192 2,584 457 1,080 n/a n/a 202 9,035 418 496 5,045	1984 4,123 n/a n/a 738 2,537 271 1,023 n/a n/a 248 8,940	3,228 n/a n/a 505 2,806 226 1,069 n/a n/a 217 8,051 388 551 3,610	1986 3,525 n/a 1,623 2,431 365 940 n/a n/a 263 9,147 367 535 2,978	1987 3,603 n/a 2,077 2,939 479 1,227 n/a n/a 184 10,509 507 918 3,742	2,550 813 0 2,245 3,016 341 1,014 173 80 62 229 10,523 664 876 4,332	2,226 678 1,615 2,907 431 1,044 284 82 45 175 9,488 579 1,020 4,823	3,138 628 1 146 3,355 401 719 199 27 32 288 8,934 492 828 4,963	
DISTRICT IX PORTLAND (f) General Civil Forcible Entry Land Use Money Judgments Small Claims Protection From Abuse Divorce Protection From Harassment Other Family Matters Protective Custody Mental Health Stab Total Juvenile Criminal A,B,C Criminal D,E	1981 3,054 n/a n/2 798 2,116 0 1,223 n/a n/a 183 7,374 546 298 3,052	2,960 n/a n/a 885 2,232 237 1,102 n/a n/a 234 7,630 414 504 3,188	1983 2,955 n/a n/a 943 3,039 332 1,069 n/a n/a 184 8,522 462 586 4,256	FILINGS 1984 2,871 n/a 7/8 2,625 344 1,219 n/a n/a 248 8,075 397 548 4,520	1985 2,799 n/a n/a 782 3,073 349 1,245 n/a n/a 215 8,463 454 661 5,350	2,846 n/a 847 2,956 414 1,084 n/a n/a 261 8,408 446 762 6,176	3,062 n/a n/a 796 3,187 497 1,184 n/a n/a 236 8,962 698 912 4,796	2,331 860 4 1,029 3,198 385 1,118 243 183 92 245 9,688 561 982 5,115	2,340 916 8 1,090 3,403 425 1,080 293 214 72 209 10,050 610 1,079 5,167	2,600 825 2 1,003 3,732 529 1,032 258 234 63 312 10,590 555 925 5,585	4.179 n/a n/a 668 2.156 0 1.204 n/a n/a n/a 176 8,383 517 364 2,902	3,258 n/a n/a 843 1,923 261 1,003 n/a n/a 221 7,509 339 457 5,138	3,520 n/a n/a 1,192 2,584 457 1,080 n/a n/a 202 9,035 418 496 5,045	1984 4.123 n/a n/a 738 2,537 271 1,023 n/a n/a 248 8,940 437 455 2,643	1985 3,228 n/a n/a 505 2,806 226 1,069 n/a n/a 217 8,051 388 551	1986 3,525 n/a 1,623 2,431 365 940 n/a n/a 263 9,147 367 535	1987 3,603 n/a 2,077 2,939 479 1,227 n/a n/a 184 10,509 507 918 3,742	2,550 813 0 2,245 3,016 341 1,014 173 80 62 229 10,523	2,226 678 1,615 2,907 431 1,044 284 82 45 175 9,488 579 1,020 4,823	3,138 628 1 146 3,355 401 719 27 32 288 8,934 492 828	
DISTRICT IX PORTLAND (f) General Civil Forcible Entry Land Use Money Judgments Small Claims Protection From Abuse Divorce Protection From Harassment Other Family Matters Protective Custody Mental Health Stab Total Juvenile Criminal A,B,C Criminal D,E	1981 3,054 n/a n/2 798 2,118 0 1,223 n/a n/a 183 7,374 546 2,982 12,860	2,960 n/a n/a 865 2,232 237 1,102 n/a n/a 234 7,630 414 504 3,188 9,937	1983 2,955 n/a n/a 943 3,039 1,069 n/a n/a 184 8,522 462 586 4,256 9,700	FILINGS 1984 2,871 n/a 768 2,625 344 1,219 n/a n/a 248 8,075 397 548 4,520 8,011	1985 2,799 n/a n/a 782 3,073 349 1,245 n/a n/a 215 8,463 454 661 5,350 8,387	2,846 n/a n/a 847 2,956 414 1,084 n/a 261 8,408 446 762 6,176 9,327	3,062 n/a n/a 796 3,187 497 1,184 n/a 236 8,962 698 912 4,796 12,674	2,331 860 4 1,029 3,198 385 1,118 243 183 92 245 9,688 561 982 5,115 13,593	2,340 916 8 1,090 3,403 425 1,080 293 214 72 209 10,050 610 1,079 5,167 14,261	2,600 825 2 1,003 3,732 529 1,032 258 234 63 312 10,590 555 925 5,585 13,458	4,179 n/a n/a 668 2,156 0 1,204 n/a n/a 176 8,383 517 364 2,902 13,430	3,258 n/a n/a 843 1,923 261 1,003 n/a n/a 221 7,509 339 457 5,138 11,612	1983 3,520 n/a n/a 1,192 2,584 457 1,080 n/a n/a 202 9,035 418 496 5,045 11,650	1984 4,123 n/a n/a 738 2,537 271 1,023 n/a n/a 248 8,940 437 455 2,643 9,090	3,228 n/a n/a 505 2,806 226 1,069 n/a n/a 217 8,051 3,610 8,688	1986 3,525 n/a n/a 1,623 2,431 365 940 n/a n/a 263 9,147 367 535 2,978 8,543	1987 3,603 n/a n/a 2,077 2,939 479 1,227 n/a n/a 184 10,509 507 918 3,742 11,395	2,550 813 0 2,245 3,016 341 1,014 173 80 62 229 10,523 664 876 4,332 12,333	2,226 678 1 1,615 2,907 431 1,044 284 45 175 9,488 579 1,020 4,823 13,737	3,138 628 1 146 3,355 401 719 27 32 288 8,934 492 828 4,963 13,192	
DISTRICT IX PORTLAND (I) General Civil Forcible Entry Land Use Money Judgments Small Claims Protection From Abuse Divorce Protection From Harassment Other Family Matters Protective Custody Mental Health Sub Total Juvenile Criminal A,B,C Criminal D,E Traffic Criminal	1981 3,054 n/a n/2 798 2,118 0 1,223 n/a n/a 183 7,374 546 2,982 12,860	2,960 n/a n/a 865 2,232 237 1,102 n/a n/a 234 7,630 414 504 3,188 9,937	1983 2,955 n/a n/a 943 3,039 1,069 n/a n/a 184 8,522 462 586 4,256 9,700	FILINGS 1984 2,871 n/a 768 2,625 344 1,219 n/a n/a 248 8,075 397 548 4,520 8,011	1985 2,799 n/a n/a 782 3,073 349 1,245 n/a n/a 215 8,463 454 661 5,350 8,387	2,846 n/a n/a 847 2,956 414 1,084 n/a 261 8,408 446 762 6,176 9,327	3,062 n/a n/a 796 3,187 497 1,184 n/a 236 8,962 698 912 4,796 12,674	2,331 860 4 1,029 3,198 385 1,118 243 183 92 245 9,688 561 982 5,115 13,593	2,340 916 8 1,090 3,403 425 1,080 293 214 72 209 10,050 610 1,079 5,167 14,261	2,600 825 2 1,003 3,732 529 1,032 258 234 63 312 10,590 555 925 5,585 13,458	4,179 n/a n/a 668 2,156 0 1,204 n/a n/a 176 8,383 517 364 2,902 13,430	3,258 n/a n/a 843 1,923 261 1,003 n/a n/a 221 7,509 339 457 5,138 11,612	1983 3,520 n/a n/a 1,192 2,584 457 1,080 n/a n/a 202 9,035 418 496 5,045 11,650	1984 4,123 n/a n/a 738 2,537 271 1,023 n/a n/a 248 8,940 437 455 2,643 9,090	3,228 n/a n/a 505 2,806 226 1,069 n/a n/a 217 8,051 3,610 8,688	1986 3,525 n/a n/a 1,623 2,431 365 940 n/a n/a 263 9,147 367 535 2,978 8,543	1987 3,603 n/a n/a 2,077 2,939 479 1,227 n/a n/a 184 10,509 507 918 3,742 11,395	2,550 813 0 2,245 3,016 341 1,014 173 80 62 229 10,523 664 876 4,332	2,226 678 1 1,615 2,907 431 1,044 284 45 175 9,488 579 1,020 4,823 13,737	3,138 628 1 146 3,355 401 719 27 32 288 8,934 492 828 4,963 13,192	
DISTRICT IX PORTLAND (f) General Civil Forcible Entry Land Use Money Judgments Small Claims Protection From Abuse Divorce Protection From Harassment Other Family Matters Protective Custody Mental Health Stab Total Juvenile Criminal A,B,C Criminal D,E Traffic Criminal	1981 3,054 n/a n/a 798 2,116 0 1,223 n/a 183 7,374 546 298 3,052 12,860	1982 2,960 n/a n/a 8855 2,232 237 1,102 n/a n/a 234 7,630 414 504 3,188 9,937	1983 2,955 n/a 943 3,039 332 1,069 n/a n/a 184 8,522 462 586 4,256 9,700	FILINGS 1984 2,871 n/a n/a 2,625 344 1,219 n/a 1/a 248 8,075 397 548 4,520 8,011	1985 2,799 n/a n/a 782 3,073 349 1,245 n/a n/a 215 8,463 454 661 5,350 8,387	2,846 n/a 847 2,956 414 1,084 n/a n/a 261 8,408 446 762 6,176 9,327	3,062 n/a n/a 796 3,187 497 1,184 n/a n/a 236 8,962 698 912 4,796 12,674	2,331 860 4 1,029 3,198 385 1,118 243 92 245 9,688 561 982 5,115 13,593	2,340 916 8 1,090 3,403 425 1,080 293 214 72 209 10,050 610 1,079 5,167 14,261 21,117	2,600 825 2 1,003 3,732 529 1,032 258 234 63 312 10,590 555 925 5,585 13,458	4.179 n/a n/a 668 2.156 0 1.204 n/a n/a 176 8.383 517 364 2.902 13.430 17,213	3,258 n/a n/a 843 1,923 261 1,003 n/a n/a 221 7,509 339 457 5,138 11,612	1983 3,520 n/a n/a 1,192 2,584 457 1,080 n/a n/a 202 9,035 418 496 5,045 11,650	1984 4,123 n/a 738 2,537 271 1,023 n/a n/a 248 8,940 437 455 2,643 9,090	3,228 n/a n/a 505 2,806 226 1,069 n/a n/a 217 8,051 388 551 3,610 8,688	1986 3,525 n/a 1,623 2,431 365 940 n/a 263 9,147 367 535 2,978 8,543	1987 3,603 n/a 2,077 2,939 479 1,227 n/a 184 10,509 507 918 3,742 11,395	2,550 813 0 2,245 3,016 341 1,014 173 80 62 229 10,523 664 876 4,332 12,333	2,226 678 1 1,615 2,907 431 1,044 284 45 175 9,488 579 1,020 4,823 13,737	3,138 628 1 146 3,355 401 719 27 32 288 8,934 492 828 4,963 13,192	
DISTRICT IX PORTLAND (f) General Civil Forcible Entry Land Use Money Judgments Small Claims Protection From Abuse Divorce Protection From Harassment Other Family Matters Protective Custody Mental Health Sub Total Juvenile Criminal A,B,C Criminal D,E Traffic Criminal	1981 3,054 n/a n/a 798 2,116 0 1,223 n/a 183 7,374 546 298 3,052 12,860	1982 2,960 n/a n/a 8855 2,232 237 1,102 n/a n/a 234 7,630 414 504 3,188 9,937	1983 2,955 n/a 943 3,039 332 1,069 n/a n/a 184 8,522 462 586 4,256 9,700	FILINGS 1984 2,871 n/a n/a 2,625 344 1,219 n/a 1/a 248 8,075 397 548 4,520 8,011	1985 2,799 n/a n/a 782 3,073 349 1,245 n/a n/a 215 8,463 454 661 5,350 8,387	2,846 n/a 847 2,956 414 1,084 n/a n/a 261 8,408 446 762 6,176 9,327	3,062 n/a n/a 796 3,187 497 1,184 n/a n/a 236 8,962 698 912 4,796 12,674	2,331 860 4 1,029 3,198 385 1,118 243 92 245 9,688 561 982 5,115 13,593	2,340 916 8 1,090 3,403 425 1,080 293 214 72 209 10,050 610 1,079 5,167 14,261 21,117	2,600 825 2 1,003 3,732 529 1,032 258 234 63 312 10,590 555 925 5,585 13,458	4.179 n/a n/a 668 2.156 0 1.204 n/a n/a 176 8.383 517 364 2.902 13.430 17,213	3,258 n/a n/a 843 1,923 261 1,003 n/a n/a 221 7,509 339 457 5,138 11,612	1983 3,520 n/a n/a 1,192 2,584 457 1,080 n/a n/a 202 9,035 418 496 5,045 11,650	1984 4,123 n/a 738 2,537 271 1,023 n/a n/a 248 8,940 437 455 2,643 9,090	3,228 n/a n/a 505 2,806 226 1,069 n/a n/a 217 8,051 388 551 3,610 8,688	1986 3,525 n/a 1,623 2,431 365 940 n/a 263 9,147 367 535 2,978 8,543	1987 3,603 n/a 2,077 2,939 479 1,227 n/a 184 10,509 507 918 3,742 11,395	2,550 813 0 2,245 3,016 341 1,014 173 80 62 229 10,523 664 876 4,332 12,333	2,226 678 1 1,615 2,907 431 1,044 284 45 175 9,488 579 1,020 4,823 13,737	3,138 628 1 146 3,355 401 719 27 32 288 8,934 492 828 4,963 13,192	
DISTRICT IX PORTLAND (f) General Civil Forcible Entry Land Use Money Judgments Small Claims Protection From Abuse Divorce Protection From Harassment Other Family Matters Protective Custody Mental Health Stab Total Juvenile Criminal A,B,C Criminal D,E Traffic Criminal Sub Total Civil Violations/Traffic Inf.	1981 3,054 n/a n/2 798 2,116 0 1,223 n/a n/a 183 7,374 546 298 3,052 12,860 16,756	2,960 n/a n/a 865 2,232 237 1,102 n/a n/a 234 7,630 414 504 3,188 9,937 14,043 15,688	1983 2,955 n/a n/a 943 3,039 1,069 n/a n/a 184 8,522 462 586 4,256 9,700 15,004	FILINGS 1984 2,871 n/a n/a 2,88 2,625 344 1,219 n/a n/a 248 8,075 397 548 4,520 8,011 13,476	1985 2,799 n/a n/a 782 3,073 349 1,245 n/a 215 8,463 454 661 5,350 8,387 14,852 21,826	2,846 n/a 847 2,956 414 1,084 n/a 261 8,408 446 762 6,176 9,327 16,711 30,991	3,062 n/a n/a 796 3,187 497 1,184 n/a n/a 236 8,962 698 912 4,796 12,674 19,080	2,331 860 4 1,029 3,198 385 1,118 243 92 245 9,688 561 982 5,115 13,593 20,251 37,775	2,340 916 8 1,090 3,403 425 1,080 293 214 72 209 10,050 610 1,079 5,167 14,261 21,117 35,887	2,600 825 2 1,003 3,732 529 1,032 258 234 63 312 10,590 555 925 5,585 13,458 20,523	4.179 n/a n/a 668 2.156 0 1.204 n/a n/a n/a 176 8.383 517 364 2.902 13.430 17.213 16,213	3,258 n/a n/a 843 1,923 261 1,003 n/a n/a 221 7,509 339 457 5,138 11,612 17,546	1983 3,520 n/a n/a 1,192 2,584 457 1,080 n/a n/a 202 9,035 418 496 5,045 11,650 17,609	1984 4.123 n/a n/a 738 2,537 271 1,023 n/a n/a 248 8,940 437 455 2,643 9,090 12,625 19,293	1985 3,228 n/a n/a 505 2,806 226 1,069 n/a n/a 217 8,051 3,88 551 3,610 8,688 13,237	1956 3,525 n/a 1,623 2,431 365 940 n/a 263 9,147 367 535 2,978 8,543 12,423 28,986	1987 3,603 n/a 2,077 2,939 479 1,227 n/a n/a 184 10,509 507 918 3,742 11,395 16,562	2,550 813 0,2,245 3,016 341 1,014 173 80 62 229 10,523 664 876 4,332 12,333 18,205	2,226 678 1,615 2,907 431 1,044 284 82 45 175 9,488 579 1,020 4,823 13,737 20,159	3,138 628 1 146 3,355 401 719 199 27 32 288 8,934 492 828 4,963 13,192 19,475	
DISTRICT IX PORTLAND (f) General Civil Forcible Entry Land Use Money Judgments Small Claims Protection From Abuse Divorce Protection From Harassment Other Family Matters Protective Custody Mental Health Stab Total Juvenile Criminal A,B,C Criminal D,E Traffic Criminal Sub Total Civil Violations/Traffic Inf.	1981 3,054 n/a n/2 798 2,116 0 1,223 n/a n/a 183 7,374 546 298 3,052 12,860 16,756	1982 2,960 n/a n/a 8855 2,232 237 1,102 n/a n/a 234 7,630 414 504 3,188 9,937	1983 2,955 n/a n/a 943 3,039 1,069 n/a n/a 184 8,522 462 586 4,256 9,700 15,004	FILINGS 1984 2,871 n/a n/a 2,88 2,625 344 1,219 n/a n/a 248 8,075 397 548 4,520 8,011 13,476	1985 2,799 n/a n/a 782 3,073 349 1,245 n/a 215 8,463 454 661 5,350 8,387 14,852 21,826	2,846 n/a 847 2,956 414 1,084 n/a 261 8,408 446 762 6,176 9,327 16,711 30,991	3,062 n/a n/a 796 3,187 497 1,184 n/a n/a 236 8,962 698 912 4,796 12,674 19,080	2,331 860 4 1,029 3,198 385 1,118 243 92 245 9,688 561 982 5,115 13,593 20,251 37,775	2,340 916 8 1,090 3,403 425 1,080 293 214 72 209 10,050 610 1,079 5,167 14,261 21,117 35,887	2,600 825 2 1,003 3,732 529 1,032 258 234 63 312 10,590 555 925 5,585 13,458 20,523	4.179 n/a n/a 668 2.156 0 1.204 n/a n/a n/a 176 8.383 517 364 2.902 13.430 17.213 16,213	3,258 n/a n/a 843 1,923 261 1,003 n/a n/a 221 7,509 339 457 5,138 11,612 17,546	1983 3,520 n/a n/a 1,192 2,584 457 1,080 n/a n/a 202 9,035 418 496 5,045 11,650 17,609	1984 4.123 n/a n/a 738 2,537 271 1,023 n/a n/a 248 8,940 437 455 2,643 9,090 12,625 19,293	1985 3,228 n/a n/a 505 2,806 226 1,069 n/a n/a 217 8,051 3,88 551 3,610 8,688 13,237	1956 3,525 n/a 1,623 2,431 365 940 n/a 263 9,147 367 535 2,978 8,543 12,423 28,986	1987 3,603 n/a 2,077 2,939 479 1,227 n/a n/a 184 10,509 507 918 3,742 11,395 16,562	2,550 813 0 2,245 3,016 341 1,014 173 80 62 229 10,523 664 876 4,332 12,333	2,226 678 1,615 2,907 431 1,044 284 82 45 175 9,488 579 1,020 4,823 13,737 20,159	3,138 628 1 146 3,355 401 719 199 27 32 288 8,934 492 828 4,963 13,192 19,475	

																			TAB	LE DC-4	
DISTRICT X		-		FILINGS							1		DIS	POSITION	NS				,	(con't.)	
BIDDEFORD	1981	<u> 1982</u>	1983	1984	1985	<u> 1986</u>	1987	1988	FY'89	FY'90	1981	1982	1983	1984	1985	1986	1987	1988	FY'89	FY'90	
O Civil		_1.						-										,——			
General Civil	733	724	675	681	764	738	869	571	626	859	753	602	514	479	350	425	467	672	306	538	
Forcible Entry	n/a	n/a	n/a	n/a	n/a	n/a	n/a	230	211	183	n/a	n/a	n/a	n/a	n/a	n/a	n/a	159	143	140	
Land Use	n/a	n/a	n/a	n/a	n/a	n/a	n/a	28	29	17	n/a	∘n/a	n/a	n/a	n/a	n/a	n/a	7	10	5	
Money Judgments	221	185	157	143	140	168	190	202	186	189	109	28	34	136	27	63	- 54	65	48	78	
Small Claims	1,220	1,390	1,610	1,673	1,358	1,273	1,240	1,434	1,375	1,657	611	1,427	1,295	1,222	965	1,419	1,190	1,193	1,077	1,278	
Protection From Abuse	0	85	118	140	157	171	235	207	239	207	0	33	49	63	79	58	217	144	170	169	
Divorce	429	426	405	448	484	449	449	367	414	428	515	355	354	335	391	349	540	331	344	352	
Protection From Harassment	n/a	n/a	n/a	n/a	n/a	n/a	n/a	255	352	267	n/a	n/a	n/a	n/a	n/a	n/a	n/a	190	264	242	
Other Family Matters	n/a	n/a	n/a	n/a	n/a	n/a	n/a	69	81	145	n/a	n/a	n/a	n/a	n/a	n/a	n/a	- 25	24	30	
Protective Custody	n/a	n/a	n/a	n/æ	n/a	n/a	n/a	40	42	25	n/a	n/a	n/a	n/a	n/a	n/a	n/a	11	6	13	
Mental Health	. 0	0	0	0	0	0	0	- 0	. 0	0	0	0	0	0	0	0	. 0	. 0	ō	0	
											l									,	
Sub Total	2,603	2,810	2,965	3,085	2,903	2,799	2,983	3,403	3,555	3,977	1,988	2,445	2,246	2,235	1,812	2,314	2,468	2,797	2,392	2,845	
t																					
Juvenile	313	282	271	288	413	298	499	544	447	739	318	254	223	203	305	257	311	474	382	417	
Criminal A,B,C	313	274	282	292	255	397	390	503	550	377	312	256	256	244	304	386	326	362	446	327	
Criminal D,E	1,907	1,757	1,499	1,818	2,843	2,352	2,275	-2,884	2,875	2,378	1,945	1,746	1,784	1,894	2,413	2,975	1,796	2,410	2,415	2.185	
Traffic Criminal	3,922	3,673	3,961	3,936	4,819	5,048	6,394	6,192	6,575	5,253	3,726	3,372	3,975	4,053	4,448	4,903	6,059	6,083	6,387	5,299	
				2.52.5														•	•	•	
Sub Total	6,455	5,986	6,013	6,334	8,330	8,093	9,558	10,128	10,447	8,747	6,301	5,828	6,238	6,394	7,470	8,521	8,492	9,329	9,630	8,228	
And the second of																			•		
Civil Violations/Traffic Inf.	8,595	5,829	7,653	8,696	10,182	11,468	13,386	16,851	16,474	12,262	8,821	6,049	7,548	8,278	9,993	11,728	13,198	16,337	15,712	12,255	
TOTAL	47.656	44.005																			
TOTAL	17,653	14,625	16,631	18,115	21,415	22,360	25,927	30,382	30,476	24.986	l 17.110	14.122	16.032	16 907	19.275	22.563	24.158	28,463	27 734	23 328	
													,	101261		,_,	,	,	21,107	20,020	
													,	10,507	.0,210	,	,		27,704	20,020	
DISTRICT Y				Eil INGE												22,000		-	27,104	20,020	
DISTRICT X SPRINGVALE		1989	-	FILINGS	1025	1006		1000	EVien				DIS	POSITIO	48						
DISTRICT X SPRINGVALE	1981	1982		FILINGS 1984	1935	1986	1987	1988	EY'89	FY'90	1981	1982				1986	1987	1988	FY'89	FY'90	
SPRINGVALE	1981		1983	1984	-		1987			FY'90	1981	1982	DISI 1983	POSITIO! 1984	VS 1985	1986	1987	1988	FY'89	FY'90	
SPRINGVALE General Civil	1981 302	245	1983 264	1984 303	331	349	<u>1987</u> 350	350	378	<u>FY'30</u>	<u>1981</u> 265	1982 377	DISI 1983 210	POSITION 1984 226	45 1885 449	<u>1986</u> 436	<u>1987</u> 307	1988 280	FY'89 269	FY'90 341	
SPRINGVALE General Civil Forcible Entry	1981 302 n/a	245 n/a	1983 264 n/a	1984 303 n/a	331 n/a	349 n/a	1987 350 n/a	350 74	378 82	<u>FY'90</u> 446 91	1981 265 n/a	1982 377 n/a	DISI 1983 210 n/a	POSITIO! 1984 225 n/a	449 n/a	1986 436 n/a	1987 307 n/a	1988 280 71	FY'89 269 75	FY'90 341 86	
SPRINGVALE General Civil Forcible Entry Land Use	1981 302 n/a n/a	245 n/a n/a	1983 264 n/a n/a	1984 303 n/a n/a	331 n/a n/a	349 n/a n/a	1987 350 n/a n/a	350 74 3	378 82 20	FY'90 446 91 12	1981 265 n/a n/a	1982 377 n/a n/a	DIS 1983 210 n/a n/a	POSITION 1984 225 n/a n/a	1985 1985 449 n/a n/a	1986 436 n/a n/a	1987 307 n/a n/a	1988 280 71 1	FY'89 269 75 16	FY'90 341 86 16	
SPRINGVALE General Civil Forcible Entry Land Use Money Judgments	1981 302 n/a n/a 77	245 n/a n/a 59	1983 264 n/a n/a 47	303 n/a n/s 54	331 n/a n/a 59	349 n/a n/a 96	1987 350 n/a n/a 82	350 74 3 136	378 82 20 104	FY'90 446 91 12 142	1981 265 n/a n/a 67	1982 377 n/a n/a 65	DISI 1983 210 n/a n/a 28	225 n/a n/a 24	449 n/a n/a 33	1986 436 n/a n/a 34	1987 307 n/a n/a 62	1988 280 71 1 93	FY'89 269 75 16 87	FY'90 341 86 16 91	
SPRINGVALE General Civil Forcible Entry Land Use Money Judgments Small Claims	1981 302 n/a n/a 77 581	245 n/a n/a 59 588	1983 264 n/a n/a 47 696	303 n/a n/s 54 869	331 n/a n/a 59 777	349 n/a n/a 96 766	1987 350 n/a n/a 82 703	350 74 3 136 498	378 82 20 104 666	FY'90 446 91 12 142 847	1981 265 n/a n/a 67 385	1982 377 n/a n/a 65 375	DISI 1983 210 n/a n/a 28 366	225 n/a n/a 24 484	1985 1985 449 n/a n/a 33 555	1986 436 n/a n/a 34 512	1987 307 n/a n/a 62 485	1988 280 71 1 93 593	FY'89 269 75 16 87 426	FY'90 341 86 16 91 864	
SPRINGVALE General Civil Forcible Entry Land Use Money Judgments	1981 302 n/a n/a 77 581	245 n/a n/a 59 588 69	1983 264 n/a n/a 47 696 90	303 n/a n/a 54 869 105	331 n/a n/a 59 777 88	349 n/a n/a 96 766 104	1987 350 n/a n/a 82 703 134	350 74 3 136 498 136	378 82 20 104 866 153	FY'90 446 91 12 142 847 165	265 n/a n/a 67 385	1982 377 n/a n/a 65 375 82	DISI 1983 210 n/a n/a 28 366 84	225 n/a n/a 24 484	1985 1985 449 n/a n/a 33 555 123	1986 436 n/a n/a 34 512 98	1987 307 n/a n/a 62 485 119	1968 280 71 1 93 593 90	FY'89 269 75 16 87 426 91	FY'90 341 86 16 91 664 120	
SPRINGVALE General Civil Forcible Entry Land Use Money Judgments Small Claims Protection From Abuse Divorce	1981 302 n/a n/a 77 581 0	245 n/a n/a 59 588 69 268	1983 264 n/a n/a 47 696 90 266	303 n/a n/s 54 869 105 298	331 n/a n/a 59 777 88 288	349 n/a n/a 96 766 104 274	1987 350 n/a n/a 82 703 134 300	350 74 3 136 498 136 274	378 82 20 104 866 153 270	FY'90 446 91 12 142 847 165 315	1981 265 n/a n/a 67 385 0	1982 377 n/a n/a 65 375 82 265	DISI 1983 210 n/a n/a 28 366 84 229	225 n/a n/a 24 484 74 242	1985 1985 449 n/a n/a 33 555 123 349	1986 436 n/a n/a 34 512 98 265	1987 307 n/a n/a 62 485 119 238	1988 280 71 1 93 593 90 309	FY'89 269 75 16 87 426 91 279	FY'80 341 86 16 91 864 120 265	
SPRINGVALE General Civil Forcible Entry Land Use Money Judgments Small Claims Protection From Abuse Divorce Protection From Harassment	1981 302 n/a n/a 77 581 0 292 n/a	245 n/a n/a 59 588 69 268 n/a	1983 264 n/a n/a 47 696 90 266 n/a	1984 303 n/a n/a 54 869 105 298 n/a	331 n/a n/a 59 777 88 288 n/a	349 n/a n/a 96 766 104 274 n/a	1987 350 n/a n/a 82 703 134 300 n/a	350 74 3 136 498 136 274	378 82 20 104 866 153 270 46	FY'90 446 91 12 142 847 165 315 84	1981 265 n/a n/a 67 385 0 353 n/a	1982 377 n/a n/a 65 375 82 265 n/a	DISI 1983 210 n/a n/a 28 366 84 229 n/a	225 n/a n/a 24 484 74 242 n/a	1985 1985 449 n/a n/a 33 555 123 349 n/a	1986 436 n/a n/a 34 512 98 265 n/a	1987 307 n/a n/a 62 485 119 238 n/a	1988 280 71 1 93 593 90 309 24	FY'89 269 75 16 87 426 91 279 30	FY'90 341 86 16 91 664 120 265 61	
SPRINGVALE General Civil Forcible Entry Land Use Money Judgments Small Claims Protection From Abuse Divorce Protection From Harassment Other Family Matters	1981 302 n/a n/a 77 581 0 292 n/a n/a	245 n/a n/a 59 588 69 268 n/a	1983 264 n/a n/a 47 696 90 266 n/a n/a	1984 303 n/a n/a 54 869 105 298 n/a n/a	331 n/a n/a 59 777 88 288 n/a n/a	349 n/a n/a 96 766 104 274 n/a	1987 350 n/a n/a 82 703 134 300 n/a n/a	350 74 3 136 498 136 274 39	378 82 20 104 866 153 270 46 47	FY'90 446 91 12 142 847 165 315 84 55	1981 265 n/a n/a 67 385 0 353 n/a n/a	377 n/a n/a 65 375 82 265 n/a n/a	DISS 1983 210 n/a n/a 28 366 84 229 n/a n/a	POSITION 1984 225 n/a n/a 24 484 74 242 n/a n/a	1985 1985 449 n/a n/a 33 555 123 349 n/a n/a	1986 436 n/a n/a 34 512 98 265 n/a n/a	1987 307 n/a n/a 62 485 119 238 n/a n/a	1988 280 71 1 93 593 90 309 24 18	FY'89 269 75 16 87 426 91 279 30 27	FY'90 341 86 16 91 864 120 265 61 35	
SPRINGVALE General Civil Forcible Entry Land Use Money Judgments Small Claims Protection From Abuse Divorce Protection From Harassment Other Family Matters Protective Custody	1981 302 n/a n/a 77 561 0 292 n/a n/a	245 n/a n/a 59 588 69 268 n/a n/a	1983 264 n/a n/a 47 696 90 266 n/a n/a	1984 303 n/a n/s 54 869 105 298 n/a n/a	331 n/a n/a 59 777 88 288 n/a n/a	349 n/a n/a 96 766 104 274 n/a n/a	1987 350 n/a n/a 82 703 134 300 n/a n/a	350 74 3 136 498 136 274 39 35	378 82 20 104 866 153 270 46 47	FY'90 446 91 12 142 847 165 315 84 55	1981 265 n/a n/a 67 385 0 353 n/a n/a	1982 377 n/a n/a 65 375 82 265 n/a n/a	DISI 1983 210 n/a n/a 28 366 84 229 n/a n/a	POSITION 1984 225 n/a n/a 24 484 74 242 n/a n/a	1985 1985 449 n/a n/a 33 555 123 349 n/a n/a	1986 436 n/a n/a 34 512 98 265 n/a n/a	1987 307 n/a n/a 62 485 119 238 n/a n/a	1988 280 71 1 93 593 90 309 24 18 22	FY'89 269 75 16 87 426 91 279 30 27 23	FY'90 341 86 16 91 864 120 265 61 35	
SPRINGVALE General Civil Forcible Entry Land Use Money Judgments Small Claims Protection From Abuse Divorce Protection From Harassment Other Family Matters	1981 302 n/a n/a 77 581 0 292 n/a n/a	245 n/a n/a 59 588 69 268 n/a	1983 264 n/a n/a 47 696 90 266 n/a n/a	1984 303 n/a n/a 54 869 105 298 n/a n/a	331 n/a n/a 59 777 88 288 n/a n/a	349 n/a n/a 96 766 104 274 n/a	1987 350 n/a n/a 82 703 134 300 n/a n/a	350 74 3 136 498 136 274 39	378 82 20 104 866 153 270 46 47	FY'90 446 91 12 142 847 165 315 84 55	1981 265 n/a n/a 67 385 0 353 n/a n/a	377 n/a n/a 65 375 82 265 n/a n/a	DISS 1983 210 n/a n/a 28 366 84 229 n/a n/a	POSITION 1984 225 n/a n/a 24 484 74 242 n/a n/a	1985 1985 449 n/a n/a 33 555 123 349 n/a n/a	1986 436 n/a n/a 34 512 98 265 n/a n/a	1987 307 n/a n/a 62 485 119 238 n/a n/a	1988 280 71 1 93 593 90 309 24 18	FY'89 269 75 16 87 426 91 279 30 27	FY'90 341 86 16 91 864 120 265 61 35	
SPRINGVALE General Civil Forcible Entry Land Use Money Judgments Small Claims Protection From Abuse Divorce Protection From Harassment Other Family Matters Protective Custody Mental Health	1981 302 n/a n/a 77 561 0 292 n/a n/a 0	245 n/a n/a 59 588 69 268 n/a n/a 1	1983 264 n/a n/a 47 696 90 266 n/a n/a 0	1984 303 n/a n/s 54 869 105 298 n/a n/a 1	331 n/a n/a 59 777 88 288 n/a n/a 0	349 n/a n/a 96 766 104 274 n/a n/a 0	1967 350 n/a n/a 82 703 134 300 n/a n/a 0	350 74 3 136 498 136 274 39 35 20	378 82 20 104 666 153 270 46 47 18	FY'90 446 91 12 142 847 165 315 84 55 22 0	1981 265 n/a n/a 67 385 0 353 n/a n/a n/a 0	1982 377 n/a 65 375 82 265 n/a n/a 1	DISS 1983 210 n/a n/a 28 366 84 229 n/a n/a 0	225 n/a n/a 244 484 242 n/a n/a n/a 1	1985 1985 449 n/a 33 555 123 349 n/a n/a 0	1986 436 n/a n/a 34 512 98 265 n/a n/a 0	1987 307 n/a n/a 62 485 119 238 n/a n/a 0	1988 280 71 1 93 593 90 309 24 18 22 0	FY'89 269 75 16 87 426 91 279 30 27 23	FY'90 341 86 16 91 120 265 61 35	
SPRINGVALE General Civil Forcible Entry Land Use Money Judgments Small Claims Protection From Abuse Divorce Protection From Harassment Other Family Matters Protective Custody	1981 302 n/a n/a 77 561 0 292 n/a n/a	245 n/a n/a 59 588 69 268 n/a n/a	1983 264 n/a n/a 47 696 90 266 n/a n/a	1984 303 n/a n/s 54 869 105 298 n/a n/a	331 n/a n/a 59 777 88 288 n/a n/a	349 n/a n/a 96 766 104 274 n/a n/a	1987 350 n/a n/a 82 703 134 300 n/a n/a	350 74 3 136 498 136 274 39 35	378 82 20 104 866 153 270 46 47	FY'90 446 91 12 142 847 165 315 84 55	1981 265 n/a n/a 67 385 0 353 n/a n/a	1982 377 n/a n/a 65 375 82 265 n/a n/a	DISS 1983 210 n/a n/a 28 366 84 229 n/a n/a	POSITION 1984 225 n/a n/a 24 484 74 242 n/a n/a	1985 1985 449 n/a n/a 33 555 123 349 n/a n/a	1986 436 n/a n/a 34 512 98 265 n/a n/a	1987 307 n/a n/a 62 485 119 238 n/a n/a	1988 280 71 1 93 593 90 309 24 18 22	FY'89 269 75 16 87 426 91 279 30 27 23	FY'90 341 86 16 91 864 120 265 61 35	
SPRINGVALE General Civil Forcible Entry Land Use Money Judgments Small Claims Protection From Abuse Divorce Protection From Harassment Other Family Matters Protective Custody Mental Health	1981 302 n/a n/a 77 581 0 292 n/a n/a 0	245 n/a n/a 59 588 69 268 n/a n/a 1	1983 264 n/a n/a 47 698 90 266 n/a n/a 0	1984 303 n/a n/a 54 869 105 298 n/a n/a 1 1,630	331 n/a n/a 59 777 88 288 n/a n/a 0	349 n/a n/a 96 768 104 274 n/a n/a 0	1987 350 n/a n/a 82 703 134 300 n/a n/a 0	350 74 3 136 498 136 274 39 35 20 0	378 82 20 104 666 153 270 46 47 18 0	FY'90 446 91 12 142 847 165 315 84 55 22 0	1981 265 n/a n/a 67 385 0 353 n/a n/a n/a 0	1982 377 n/a n/a 65 375 82 265 n/a n/a 1	DISS 1983 210 n/a n/a 286 84 229 n/a n/a 0	POSITION 1884 225 n/a n/a 24 484 74 242 n/a n/a 1,051	1985 1985 449 n/a n/a 33 555 123 349 n/a n/a 0	1986 436 n/a n/a 34 512 98 265 n/a n/a 0	1987 307 n/a n/a 62 485 119 238 n/a n/a n/a 0	1988 280 71 1 93 599 309 24 18 22 0	FY'89 269 75 16 87 426 91 279 30 27 23 0	FY'90 341 86 16 91 664 120 265 61 35 11 0	
SPRINGVALE General Civil Forcible Entry Land Use Money Judgments Small Claims Protection From Abuse Divorce Protection From Harassment Other Family Matters Protective Custody Mental Health Sub Total Juvenile	1981 302 n/a n/a 77 561 0 292 n/a n/a 0 1,232	245 n/a n/a 59 588 69 268 n/a n/a 1,230	1983 264 n/a n/a 47 696 90 266 n/a n/a n/a 0	1984 303 n/s 10/s 54 869 105 298 n/s n/s 1,630	331 n/a n/a 59 777 88 288 n/a n/a 0 1,543	349 n/a n/a 96 768 104 274 n/a n/a 0	1987 350 n/a n/a 82 703 134 300 n/a n/a 0	350 74 3 136 498 136 274 39 35 20 0	378 82 20 104 666 153 270 46 47 18 0	FY'90 446 91 12 142 847 165 315 84 55 22 0 2,179 234	1981 265 n/a n/a 67 385 0 353 n/a n/a n/a 0	1982 377 n/a 65 375 82 265 n/a n/a 1 1,165	DISI 1983 210 n/a 28 366 84 229 n/a n/a n/a 0	225 n/a n/a 24 484 74 242 n/a n/a 1 1,051	1985 1985 449 n/a 33 555 123 349 n/a n/a 0	1985 436 n/a 34 512 98 265 n/a n/a 0 1,345	1987 307 n/a n/a 62 485 119 238 n/a n/a n/a 1,211	1988 280 71 1 93 593 90 309 24 18 22 0	FY'89 269 75 16 87 426 91 279 30 27 23 0 1,323	FY'90 341 86 16 91 664 120 265 61 35 11 0	
SPRINGVALE General Civil Forcible Entry Land Use Money Judgments Small Claims Protection From Abuse Divorce Protection From Harassment Other Family Matters Protective Custody Mental Health	1981 302 n/a n/a 77 561 0 292 n/a n/a 0 1,232	245 n/a n/a 59 588 69 268 n/a n/a 1 1,230	1983 264 n/a 1/a 47 696 90 266 n/a n/a 0 1,363	1984 303 n/s 54 869 105 298 n/s n/s 1 1,630	331 n/a n/a 59 777 88 288 n/a n/a 0 1,543 297 265	349 n/a n/a 96 766 104 274 n/a n/a 0 1,589	1987 350 n/a 82 703 134 300 n/a n/a 1,569	350 74 3 136 498 136 274 39 35 20 0	378 82 20 104 666 153 270 46 47 18 0	FY'90 446 91 12 142 847 165 315 84 55 22 0 2,179	1981 265 n/a n/a 67 385 0 353 n/a n/a 0 1,070 85	1982 377 n/a 65 375 82 265 n/a n/a 1 1,165	DISI 1983 210 n/a 28 366 84 229 n/a n/a n/a 0 917	225 n/a n/a 24 484 74 242 n/a n/a 1 1,051 117 179	1985 1985 449 n/a 33 555 123 349 n/a n/a 0 1,509 200 210	1985 436 n/a n/a 34 512 98 265 n/a n/a 0 1,345 200 220	1987 307 n/a 62 485 119 238 n/a n/a 1,211 180 174	1988 280 71 1 93 593 90 309 24 18 22 0	FY'89 269 75 16 87 426 91 279 30 27 23 0 1,323	FY'80 341 86 16 91 864 120 265 61 35 11 0	
General Civil Forcible Entry Land Use Money Judgments Small Claims Protection From Abuse Divorce Protection From Harassment Other Family Matters Protective Custody Mental Health Sub Total Juvenile Criminal A,B,C	1981 302 n/a n/a 77 561 0 292 n/a n/a 0 1,232	245 n/a n/a 59 588 69 268 n/a n/a 1,230	1983 264 n/a n/a 47 696 90 266 n/a n/a n/a 1,363 149 179 948	1984 303 n/a n/s 54 869 105 298 n/a n/a 1 1,630 189 222 1,023	331 n/a n/a 59 777 88 288 n/a n/a n/a 265 1,494	349 n/a n/a 96 768 104 274 n/a n/a 0 1,589 257 254 1,527	1967 350 n/a n/a 82 703 134 300 n/a n/a n/a 1,569 199 213 1,396	350 74 3 136 498 136 274 39 35 20 0 1,565 331 378 1,457	378 82 20 104 666 153 270 46 47 18 0	FY'90 446 91 12 142 847 165 315 84 55 22 0 2,179 234 322 1,569	1981 265 n/a n/a n/a 353 n/a n/a n/a 0 1,070 85 104 713	1982 377 n/a 65 375 82 265 n/a n/a 1 1,165 77	DISI 1983 210 n/a n/a 28 366 84 229 n/a n/a n/a 0 917 145 163 913	POSITION 1984 225 n/a n/a 244 484 74 242 n/a n/a n/a 1,051 117 179 955	1985 1985 449 n/a 33 555 123 349 n/a n/a 0 1,509 200 210 1,225	1986 436 n/a n/a 34 512 98 265 n/a n/a n/a 20 220 1,318	1987 307 n/a n/a 62 485 119 238 n/a n/a 0 1,211 180 174 1,226	1988 280 71 1 93 593 90 309 24 18 22 0	FY'89 269 75 16 87 426 91 279 30 27 23 0 1,323	FY'90 341 86 16 91 120 265 61 35 11 0 1,690 206 286 1,434	
SPRINGVALE General Civil Forcible Entry Land Use Money Judgments Small Claims Protection From Abuse Divorce Protection From Harassment Other Family Matters Protective Custody Mental Health Sub Total Juvenile Criminal A,B,C Criminal D,E	1981 302 n/a n/a 77 581 0 292 n/a n/a 0 1,232 119 119 762	245 n/a n/a 59 588 69 268 n/a n/a 1 1,230	1983 264 n/a 1/a 47 696 90 266 n/a n/a 0 1,363	1984 303 n/s 54 869 105 298 n/s n/s 1 1,630	331 n/a n/a 59 777 88 288 n/a n/a 0 1,543 297 265	349 n/a n/a 96 766 104 274 n/a n/a 0 1,589	1987 350 n/a 82 703 134 300 n/a n/a 1,569	350 74 3 136 498 136 274 39 35 20 0	378 82 20 104 666 153 270 46 47 18 0	FY'90 446 91 12 142 847 165 315 84 55 22 0 2,179	1981 265 n/a n/a 67 385 0 353 n/a n/a 0 1,070 85	1982 377 n/a 65 375 82 265 n/a n/a 1 1,165	DISI 1983 210 n/a 28 366 84 229 n/a n/a n/a 0 917	225 n/a n/a 24 484 74 242 n/a n/a 1 1,051 117 179	1985 1985 449 n/a 33 555 123 349 n/a n/a 0 1,509 200 210	1985 436 n/a n/a 34 512 98 265 n/a n/a 0 1,345 200 220	1987 307 n/a 62 485 119 238 n/a n/a 1,211 180 174	1988 280 71 1 93 593 90 309 24 18 22 0	FY'89 269 75 16 87 426 91 279 30 27 23 0 1,323	FY'80 341 86 16 91 864 120 265 61 35 11 0	
SPRINGVALE General Civil Forcible Entry Land Use Money Judgments Small Claims Protection From Abuse Divorce Protection From Harassment Other Family Matters Protective Custody Mental Health Sub Total Juvenile Criminal A,B,C Criminal D,E	1981 302 n/a n/a 77 581 0 292 n/a n/a 0 1,232 119 119 762	245 n/a n/a 59 588 69 268 n/a n/a 1 1,230	1983 264 n/a n/a 47 696 90 266 n/a n/a n/a 1,363 149 179 948	1984 303 n/a 54 869 105 298 n/a n/a 1 1,630 189 222 1,023 1599	331 n/a 1,59 777 88 288 n/a n/a 0 1,543 297 265 1,494 2092	349 n/a 966 768 104 274 n/a n/a 0 1,589 257 254 1,527 2535	1987 350 n/a n/a 82 703 134 300 n/a n/a 0 1,569 199 213 1,396 2442	350 74 3 136 498 136 274 39 35 20 0 1,585 331 378 1,457 2438	378 82 20 104 866 153 270 46 47 18 0 1,784 326 356 1,400 2458	FY'90 446 91 12 142 847 165 315 84 55 22 0 2,179 234 322 1,569 2417	1981 265 n/a n/a 67 385 0 353 n/a n/a n/a 1,070 85 104 713 2346	1982 377 n/a n/a 65 375 82 265 n/a n/a 1 1,165 77 103 799 1958	DISI 1983 210 n/a n/a 28 366 84 229 n/a n/a n/a 0 917 145 163 913 2038	POSITION 1884 225 n/a n/a 244 484 74 242 n/a n/a 1 1,051 117 179 955 1810	1985 1985 449 n/a 33 555 123 349 n/a n/a 0 1,509 200 210 1,225 1995	1986 436 n/a 1/a 34 512 98 265 n/a n/a 0 1,345 200 220 1,318 2509	1987 307 n/a n/a 62 485 119 238 n/a n/a 0 1,211 180 1,724 1,226 2404	1988 280 71 1 93 593 90 309 24 18 22 0 1,501 228 1,371 2595	FY'89 269 75 16 87 426 91 279 30 27 23 0 1,323 299 333 1,329 2,492	FY'90 341 86 16 91 664 120 265 61 35 11 0 1,690 206 206 1,434 2,422	
SPRINGVALE General Civil Forcible Entry Land Use Money Judgments Small Claims Protection From Abuse Divorce Protection From Harassment Other Family Matters Protective Custody Mental Health Sub Total Juvenile Criminal A,B,C Criminal D,E Traffic Criminal	1981 302 n/a n/a 77 581 0 292 n/a n/a 0 1,232 119 119 762 2173	245 n/a n/a 59 588 69 268 n/a n/a 1 1,230 102 152 843 1869	1983 264 n/a 1/a 47 696 90 266 n/a n/a 0 1,363 149 179 948 2071	1984 303 n/a n/s 54 869 105 298 n/a n/a 1 1,630 189 222 1,023	331 n/a n/a 59 777 88 288 n/a n/a n/a 265 1,494	349 n/a n/a 96 768 104 274 n/a n/a 0 1,589 257 254 1,527	1967 350 n/a n/a 82 703 134 300 n/a n/a n/a 1,569 199 213 1,396	350 74 3 136 498 136 274 39 35 20 0 1,565 331 378 1,457	378 82 20 104 666 153 270 46 47 18 0	FY'90 446 91 12 142 847 165 315 84 55 22 0 2,179 234 322 1,569	1981 265 n/a n/a n/a 353 n/a n/a n/a 0 1,070 85 104 713	1982 377 n/a 65 375 82 265 n/a n/a 1 1,165 77	DISI 1983 210 n/a n/a 28 366 84 229 n/a n/a n/a 0 917 145 163 913	POSITION 1984 225 n/a n/a 244 484 74 242 n/a n/a n/a 1,051 117 179 955	1985 1985 449 n/a 33 555 123 349 n/a n/a 0 1,509 200 210 1,225	1986 436 n/a n/a 34 512 98 265 n/a n/a n/a 20 220 1,318	1987 307 n/a n/a 62 485 119 238 n/a n/a 0 1,211 180 174 1,226	1988 280 71 1 93 593 90 309 24 18 22 0	FY'89 269 75 16 87 426 91 279 30 27 23 0 1,323	FY'90 341 86 16 91 120 265 61 35 11 0 1,690 206 286 1,434	
SPRINGVALE General Civil Forcible Entry Land Use Money Judgments Small Claims Protection From Abuse Divorce Protection From Harassment Other Family Matters Protective Custody Mental Health Sub Total Juvenile Criminal A,B,C Criminal D,E Traffic Criminal	1981 302 n/a n/a 77 581 0 292 n/a n/a 0 1,232 119 119 762 2173	245 n/a n/a 59 588 69 268 n/a n/a 1 1,230 102 152 843 1869	1983 264 n/a 1/a 47 696 90 266 n/a n/a 0 1,363 149 179 948 2071	1984 303 n/a 54 869 105 298 n/a n/a 1 1,630 189 222 1,023 1599	331 n/a 1,59 777 88 288 n/a n/a 0 1,543 297 265 1,494 2092	349 n/a 966 768 104 274 n/a n/a 0 1,589 257 254 1,527 2535	1987 350 n/a n/a 82 703 134 300 n/a n/a 0 1,569 199 213 1,396 2442	350 74 3 136 498 136 274 39 5 20 0 1,565 331 378 1,457 2438	378 82 20 104 666 153 270 46 47 18 0 1,784 326 356 1,400 2458	FY'90 446 91 12 142 847 165 315 84 55 22 0 2,179 234 322 1,569 2417 4,542	1981 265 n/a 67 385 0 353 n/a n/a 0 1,070 85 104 713 2346 3,248	1982 377 n/a 65 375 82 265 n/a n/a 1 1,165 77 103 789 1958 2,937	DISI 1983 210 n/a 28 366 84 229 n/a n/a 0 917 145 163 913 2038 3,259	POSITION 1984 225 n/a 24 24 24 242 1/a 1,051 117 179 955 1610 2,861	1985 1985 449 n/a 33 555 123 349 n/a n/a 0 1,509 200 210 1,225 1995 3,630	1986 436 n/a 34 512 98 265 n/a n/a 0 1,345 200 220 1,318 2509 4,247	1987 307 n/a 62 485 119 238 n/a n/a 0 1,211 180 174 1,226 2404 3,984	1988 280 71 1 93 593 90 309 24 18 22 0 1,501 228 286 1,371 2595	FY'89 269 75 16 87 426 91 279 30 27 23 0 1,323 299 333 1,329 2,492 4,453	FY'90 341 86 16 91 864 120 265 61 35 11 0 1,690 206 286 1,434 2,422 4,348	
General Civil Forcible Entry Land Use Money Judgments Small Claims Protection From Abuse Divorce Protection From Harassment Other Family Matters Protective Custody Mental Health Sub Total Juvenile Criminal A,B,C Criminal D,E Traffic Criminal	1981 302 n/a 77 581 0 292 n/a n/a n/a 0 1,232 119 782 2173 3,173	245 n/a 1/8 59 588 69 268 n/a 1/2 1,230 102 152 843 1869 2,966	1983 264 n/a 47 696 90 266 n/a n/a 0 1,363 149 179 948 2071 3,347	1984 303 n/a n/s 54 869 105 298 n/a n/a 1,630 189 222 1,023 1599 3,033	331 n/a n/a 59 777 88 288 n/a n/a n/a 0 1,543 297 265 1,494 2092 4,148	349 n/a n/a 96 768 104 274 n/a n/a 0 1,589 257 254 1,527 2535	1987 350 n/a 82 703 134 300 n/a n/a 1,569 199 213 1,396 2442 4,250	350 74 3 136 498 136 274 39 35 20 0 1,585 331 378 1,457 2438	378 82 20 104 866 153 270 46 47 18 0 1,784 326 356 1,400 2458	FY'90 446 91 12 142 847 165 315 84 55 22 0 2,179 234 322 1,569 2417	1981 265 n/a n/a 67 385 0 353 n/a n/a n/a 1,070 85 104 713 2346	1982 377 n/a n/a 65 375 82 265 n/a n/a 1 1,165 77 103 799 1958	DISI 1983 210 n/a n/a 28 366 84 229 n/a n/a n/a 0 917 145 163 913 2038	POSITION 1884 225 n/a n/a 244 484 74 242 n/a n/a 1 1,051 117 179 955 1810	1985 1985 449 n/a 33 555 123 349 n/a n/a 0 1,509 200 210 1,225 1995	1986 436 n/a 1/a 34 512 98 265 n/a n/a 0 1,345 200 220 1,318 2509	1987 307 n/a n/a 62 485 119 238 n/a n/a 0 1,211 180 1,724 1,226 2404	1988 280 71 1 93 593 90 309 24 18 22 0 1,501 228 1,371 2595	FY'89 269 75 16 87 426 91 279 30 27 23 0 1,323 299 333 1,329 2,492	FY'90 341 86 16 91 664 120 265 61 35 11 0 1,690 206 206 1,434 2,422	
General Civil Forcible Entry Land Use Money Judgments Small Claims Protection From Abuse Divorce Protection From Harassment Other Family Matters Protective Custody Mental Health Sub Total Juvenile Criminal A,B,C Criminal D,E Traffic Criminal	1981 302 n/a 77 581 0 292 n/a n/a n/a 0 1,232 119 782 2173 3,173	245 n/a 1/8 59 588 69 268 n/a 1/2 1,230 102 152 843 1869 2,966	1983 264 n/a 47 696 90 266 n/a n/a 0 1,363 149 179 948 2071 3,347	1984 303 n/a n/s 54 869 105 298 n/a n/a 1,630 189 222 1,023 1599 3,033	331 n/a n/a 59 777 88 288 n/a n/a n/a 0 1,543 297 265 1,494 2092 4,148	349 n/a n/a 96 768 104 274 n/a n/a 0 1,589 257 254 1,527 2535	1987 350 n/a 17/a 82 703 134 300 n/a n/a 0 1,569 199 213 1,396 2442 4,250	350 74 3 136 498 136 274 39 35 20 0 1,565 331 378 1,457 2438 4,604 3,967	378 82 20 104 666 153 270 46 47 18 0 1,784 326 356 1,400 2458	FY'90 446 91 12 142 847 165 315 84 55 22 0 2,179 234 322 1,569 2417 4,542 3,714	1981 265 n/a 67 385 0 353 n/a n/a 0 1,070 85 104 713 2346 3,248	1982 377 n/a 65 375 82 265 n/a n/a 1 1,165 77 103 789 1958 2,937	DISI 1983 210 n/a 28 366 84 229 n/a n/a 0 917 145 163 913 2038 3,259	POSITION 1984 225 n/a 24 24 24 242 1/a 1,051 117 179 955 1610 2,861	1985 1985 449 n/a 33 555 123 349 n/a n/a 0 1,509 200 210 1,225 1995 3,630	1986 436 n/a 34 512 98 265 n/a n/a 0 1,345 200 220 1,318 2509 4,247	1987 307 n/a n/a 62 485 119 238 n/a n/a n/a 1,211 180 174 1,226 2404 3,984	1988 280 71 1 93 593 90 309 24 18 22 0 1,501 228 286 1,371 2595	FY'89 269 75 16 87 426 91 279 30 27 23 0 1,323 299 333 1,329 2,492 4,453	FY'90 341 86 16 91 864 120 265 61 35 11 0 1,690 206 286 1,434 2,422 4,348	

											•										
			_																TABI	E DC-4	
DISTRICT X	4004	4000	-	FILINGS	4005	4000	4007	4000	-	F1/100	4004	4000		POSITIO		4000	4000		*****	(con't.)	
<u>YORK</u>	1981	1982	1983	1984	<u> 1985</u>	1986	<u>1987</u>	1988	FY'89	FY'90	1981	1982	1983	1984	1985	1986	<u> 1987</u>	1988	<u>FY'89</u>	EY'90	
General Civil	194	205	209	211	205	- 216	226	220	225	384	254	177	206	206	. 189	166	175	164	130	258	
Forcible Entry	n/a	n/a	n/a	n/a	n/a	n/a	n/a	41	34	43	n/a	n/a	n/a	n/a	n/a	n/a	n/a	29	31	26	
Land Use	n/a	n/a	n/a	n/a	n/a	n/a	n/a	4	2	3	n/a	n/a	n/a	n/a	n/a	n/a	n/a	1	1	3	
Money Judgments	56	53	40	40	40	47	66	59	56	50	85	43	33	46	43	31	45	58	56	44	
Smali Claims	291	226	346	428	452	350	347	411	381	422	298	227	307	382	483	386	308	362	361	359	
Protection From Abuse	0	20	37	44	58	55	64	53	38	42	0	13	32	35	58	40	42	40	29	32	
Divorce	199	192	154	174	179	155	175	223	214	194	214	187	176	125	167	130	126	180	197	161	
Protection From Harassment	n/a	n/a	n/a	n/a	n/a	n/a	n/a	17	30	43	n/a	n/a	n/a	n/a	n/a	n/a	n/a	15	19	35	
Other Family Matters	n/a	n/a	n/a	n/a	n/a	n/a	n/a	8	7	12	n/a	n/a	n/a	n/a	n/a	n/a	n/a	- 3 .	. 4	. 7	
Protective Custody	n/a	n/a	n/a	n/a	n/a	n/a	n/a	4	2	2	n/a	n/a	n/a	n/a	n/a	n/a	n/a	0	1	2	
Mental Health	0	Ō	. 0	0	0	0	0	0	0	,0	0	.0	0	0	0	0	. 0	0	. 0	0	
Sub Total	740	696	786	897	934	823	878	1,040	989	1,195	851	647	754	794	940	753	696	852	829	927	
Juvenile	41	71	52	51	86	65	85	122	145	115	37	55	45	53	46	. 41	40	102	152	93	
Criminal A,B,C	122	130	127	104	127	103	199	214	273	307	114	123	108	80	94	110	108	153	215	230	
Criminal D,E	679	683	626	650	738	561	603	708	753	871	739	615	588	530	508	549	432	656	687	838	
Traffic Criminal	4,345	4,406	5,719	5,689	6,240	5,723	5,157	6,660	7,239	6,802	4,338	6,137	5,447	5,235	6,030	6,158	5,061	6,450	6,803	6,662	
Sub Total	5,187	5,290	6,524	6,494	7,191	6,452	6,044	7,704	8,410	8,095	5,228	6,930	6,188	5,898	6,678	6,858	5,641	7,361	7,857	7,823	
Civil Violations/Traffic Inf.	3,387	3,205	4,493	5.787	6.793	6.847	7.831	7,245	7,144	7,962	3,522	2,982	4,381	5,489	6,366	7,112	8.229	7.693	7,181	7.955	
TOTAL	•	·			•	•	•	•	·	,				-	•	•	•	- •			
IUIAL	9,314	9,191	11,803	13,170	14,910	14,122	14,755	15,969	10,043	17.252	9,601	10,559	11,323	12,101	13,984	14,7,23	14,500	15,906	15,867	16,705	
DISTRICT VI			,	EII INCO									nic	DOCITIO	NO.						
DISTRICT XI	1081	1982		FILINGS	1985	1986	1987	1088	FV'80	FV'an	1981	1089		POSITIO		1088	1087	1088	EV'80	EV'00	
DISTRICT XI LIVERMORE FALLS	1981	1982	1983	FILINGS 1984	1985	1986	1987	1988	FY'89	FY'90	1981	1952	DIS 1983	POSITIO 1984	NS 1985	1986	1987	1988	FY'89	FY'90	
	1981 84	<u>1982</u> 58			1985 47	1986 58	1987 58	1988 56	FY'89 52	FY'90 57	1981 73	1982 76				1986 51	1987 51	1988 61	FY'89 61	<u>FY'90</u>	
LIVERMORE FALLS		-	1983	1984			-						1983	1984	1985				-,		
LIVERMORE FALLS General Civil	84	58	1983 35	1984 52	47	58	58	56	52	57	73	76	1983 45	1984 47	1985 55	51	51	61	61	63.	
LIVERNORE FALLS General Civil Forcible Entry Land Use Money Judgments	84 n/a n/a 33	58 n/a n/a 25	35 n/a n/a 9	1984 52 n/a n/a 20	47 n/a n/a 21	58 n/a n/a 17	58 n/a n/a 24	56 16 2 17	52 17 2 16	57 17 0	73 n/a n/a 7	76 n/a n/a 42	1983 45 n/a n/a 17	1984 47 n/a n/a 28	1985 55 n/a n/a 21	51 n/a n/a 12	51 n/a	61 16	61 17	63 13	
LIVERNORE FALLS General Civil Forcible Entry Land Use Money Judgments Small Claims	84 n/a n/a 33 186	58 n/a n/a 25 249	35 n/a n/a 9	52 n/a n/a 20 202	47 n/a n/a 21 220	58 n/a n/a 17 276	58 n/a n/a 24 245	56 16 2 17 226	52 17 2 16 214	57 17 0 26 302	73 n/a n/a 7 128	76 n/a n/a 42 279	1983 45 n/a n/a 17 224	1984 47 n/a n/a 28 191	1985 55 n/a n/a 21 21	51 n/a n/a 12 254	51 n/a n/a 12 205	61 16 0 31 246	61 17 0 30 215	63 13 1 24 301	
General Civil Forcible Entry Land Use Money Judgments Small Claims Protection From Abuse	84 n/a n/a 33 186	58 n/a n/a 25 249 6	1983 35 n/a n/a 9 207	1984 52 n/a n/a 20 202 12	47 n/a n/a 21 220 24	58 n/a n/a 17 276 20	58 n/a n/a 24 245 41	56 16 2 17 226 31	52 17 2 16 214 38	57 17 0 26 302 41	73 n/a n/a 7 128	76 n/a n/a 42 279 8	1983 45 n/a n/a 17 224 12	1984 47 n/a n/a 28 191	1985 55 n/a n/a 21 219 18	51 n/a n/a 12 254 21	51 n/a n/a 12 205 39	61 16 0 31 246 26	61 17 0 30 215 37	63 13 1 24 301 41	
General Civil Forcible Entry Land Use Money Judgments Small Claims Protection From Abuse Divorce	84 n/a n/a 33 186 0	58 n/a n/a 25 249 6 50	1983 35 n/a n/a 9 207 11 50	52 n/a n/a 20 202 12 48	47 n/a n/a 21 220 24 56	58 n/a n/a 17 276 20 47	58 n/a n/a 24 245 41 57	56 16 2 17 226 31 52	52 17 2 16 214 38 53	57 17 0 26 302 41 51	73 n/a n/a 7 128 0 58	76 n/a n/a 42 279 8 60	1983 45 n/a n/a 17 224 12 55	1984 47 n/a n/a 28 191 11 45	1985 55 n/a n/a 21 219 18 57	51 n/a n/a 12 254 21 57	51 n/a n/a 12 205 39 46	61 16 0 31 246 26 54	61 17 0 30 215 37 56	63 13 1 24 301 41 53	
General Civil Forcible Entry Land Use Money Judgments Small Claims Protection From Abuse Divorce Protection From Harassment	84 n/a n/a 33 186 0 64 n/a	58 n/a n/a 25 249 6 50 n/a	35 n/a n/a 9 207 11 50 n/a	52 n/a n/a 20 202 12 48 n/a	47 n/a n/a 21 220 24 56 n/a	58 n/a n/a 17 276 20 47 n/a	58 n/a n/a 24 245 41 57 n/a	56 16 2 17 226 31 52	52 17 2 16 214 38 53 33	57 17 0 26 302 41 51 24	73 n/a n/a 7 128 0 58 n/a	76 n/a n/a 42 279 8 60 n/a	1983 45 n/a n/a 17 224 12 55 n/a	1984 47 n/a n/a 28 191 11 45 n/a	1985 55 n/a n/a 21 219 18 57 n/a	51 n/a n/a 12 254 21 57 n/a	51 n/a n/a 12 205 39 46 n/a	61 16 0 31 246 26 54	61 17 0 30 215 37 56 29	63 13 1 24 301 41 53 25	
General Civil Forcible Entry Land Use Money Judgments Small Claims Protection From Abuse Divorce Protection From Harassment Other Family Matters	84 n/a n/a 33 186 0 64 n/a	58 n/a n/a 25 249 6 50 n/a n/a	1983 35 n/a n/a 9 207 11 50 n/a n/a	1984 52 n/a n/a 20 202 12 48 n/a n/a	47 n/a n/a 21 220 24 56 n/a n/a	58 n/a n/a 17 276 20 47 n/a	58 n/a n/a 24 245 41 57 n/a	56 16 2 17 226 31 52 31	52 17 2 16 214 38 53 33 8	57 17 0 26 302 41 51 24	73 n/a n/a 7 128 0 58 n/a n/a	76 n/a n/a 42 279 8 60 n/a n/a	1983 45 n/a n/a 17 224 12 55 n/a n/a	1984 47 n/a n/a 28 191 11 45 n/a n/a	1985 55 n/a n/a 21 219 18 57 n/a n/a	51 n/a n/a 12 254 21 57 n/a n/a	51 n/a n/a 12 205 39 46 n/a n/a	61 16 0 31 246 26 54 28	61 17 0 30 215 37 56 29	63 13 1 24 301 41 53 25	
General Civil Forcible Entry Land Use Money Judgments Small Claims Protection From Abuse Divorce Protection From Harassment Other Family Matters Protective Custody	84 n/a n/a 33 186 0 64 n/a n/a	58 n/a n/a 25 249 6 50 n/a n/a	1983 35 n/a n/a 9 207 11 50 n/a n/a	1984 52 n/a n/a 20 202 12 48 n/a n/a	47 n/a n/a 21 220 24 56 n/a n/a	58 n/a n/a 17 276 20 47 n/a n/a	58 n/a n/a 24 245 41 57 n/a n/a	56 16 2 17 226 31 52 31 5	52 17 2 16 214 38 53 33 8	57 17 0 26 302 41 51 24 6	73 n/a n/a 7 128 0 58 n/a n/a	76 n/a n/a 42 279 8 60 n/a n/a	1983 45 n/a n/a 17 224 12 55 n/a n/a	1984 47 n/a n/a 28 191 11 45 n/a n/a	1985 55 n/a n/a 21 219 18 57 n/a n/a	51 n/a n/a 12 254 21 57 n/a n/a	51 n/a n/a 12 205 39 46 n/a n/a	61 16 0 31 246 26 54 28 2	61 17 0 30 215 37 56 29 3	63 13 1 24 301 41 53 25 2	
General Civil Forcible Entry Land Use Money Judgments Small Claims Protection From Abuse Divorce Protection From Harassment Other Family Matters	84 n/a n/a 33 186 0 64 n/a	58 n/a n/a 25 249 6 50 n/a n/a	1983 35 n/a n/a 9 207 11 50 n/a n/a	1984 52 n/a n/a 20 202 12 48 n/a n/a	47 n/a n/a 21 220 24 56 n/a n/a	58 n/a n/a 17 276 20 47 n/a	58 n/a n/a 24 245 41 57 n/a	56 16 2 17 226 31 52 31	52 17 2 16 214 38 53 33 8	57 17 0 26 302 41 51 24	73 n/a n/a 7 128 0 58 n/a n/a	76 n/a n/a 42 279 8 60 n/a n/a	1983 45 n/a n/a 17 224 12 55 n/a n/a	1984 47 n/a n/a 28 191 11 45 n/a n/a	1985 55 n/a n/a 21 219 18 57 n/a n/a	51 n/a n/a 12 254 21 57 n/a n/a	51 n/a n/a 12 205 39 46 n/a n/a	61 16 0 31 246 26 54 28	61 17 0 30 215 37 56 29	63 13 1 24 301 41 53 25	
General Civil Forcible Entry Land Use Money Judgments Small Claims Protection From Abuse Divorce Protection From Harassment Other Family Matters Protective Custody	84 n/a n/a 33 186 0 64 n/a n/a	58 n/a n/a 25 249 6 50 n/a n/a	1983 35 n/a n/a 9 207 11 50 n/a n/a	1984 52 n/a n/a 20 202 12 48 n/a n/a	47 n/a n/a 21 220 24 56 n/a n/a	58 n/a n/a 17 276 20 47 n/a n/a	58 n/a n/a 24 245 41 57 n/a n/a	56 16 2 17 226 31 52 31 5	52 17 2 16 214 38 53 33 8	57 17 0 26 302 41 51 24 6	73 n/a n/a 7 128 0 58 n/a n/a	76 n/a n/a 42 279 8 60 n/a n/a	1983 45 n/a n/a 17 224 12 55 n/a n/a	1984 47 n/a n/a 28 191 11 45 n/a n/a	1985 55 n/a n/a 21 219 18 57 n/a n/a	51 n/a n/a 12 254 21 57 n/a n/a	51 n/a n/a 12 205 39 46 n/a n/a	61 16 0 31 246 26 54 28 2	61 17 0 30 215 37 56 29 3	63 13 1 24 301 41 53 25 2	
General Civil Forcible Entry Land Use Money Judgments Small Claims Protection From Abuse Divorce Protection From Harassment Other Family Matters Protective Custody Mental Health	84 n/a n/a 33 186 0 64 n/a n/a 0	58 n/a n/a 25 249 6 50 n/a n/a n/a	35 n/a n/a 9 207 11 50 n/a n/a 0	1984 52 n/a 20 202 12 48 n/a n/a 0	47 n/a n/a 21 220 24 56 n/a n/a 0	58 n/a n/a 17 276 20 47 n/a n/a n/a	58 n/a n/a 24 245 41 57 n/a n/a n/a	56 16 2 17 226 31 52 31 5 3	52 17 2 16 214 38 53 33 8 2	57 17 0 26 302 41 51 24 6	73 n/a n/a 7 128 0 58 n/a n/a 0	76 n/a n/a 42 279 8 60 n/a n/a n/a	1983 45 n/a n/a 17 224 12 55 n/a n/a 0	1984 47 n/a 28 191 11 45 n/a n/a 0	1985 55 n/a 21 219 18 57 n/a n/a 0	51 n/a n/a 12 254 21 57 n/a n/a 0	51 n/a n/a 12 205 39 46 n/a n/a 0	61 16 0 31 246 26 54 28 2 3 0	61 17 0 30 215 37 56 29 3 1 0	63 13 1 24 301 41 53 25 2 0 0	
General Civil Forcible Entry Land Use Money Judgments Small Claims Protection From Abuse Divorce Protection From Harassment Other Family Matters Protective Custody Mental Health	84 n/a n/a 33 186 0 64 n/a n/a 0	58 n/a n/a 255 249 6 50 n/a n/a 0	1983 35 n/a n/a 9 207 11 50 n/a n/a 0	1984 52 n/a 200 202 12 48 n/a n/a 0	47 n/a n/a 21 220 24 56 n/a n/a 0	58 n/a n/a 17 276 20 47 n/a n/a 0	58 n/a n/a 24 245 41 57 n/a n/a 0	56 16 2 17 226 31 52 31 5 3 0	52 17 2 16 214 38 53 33 8 2 0	57 17 0 26 302 41 51 24 6 1 0	73 n/a n/a 7 128 0 58 n/a n/a 0	76 n/a n/a 42 279 8 60 n/a n/a 0	1983 45 n/a 17 224 12 55 n/a n/a 0	1984 47 n/a 28 191 11 45 n/a n/a 0	1985 55 n/a n/a 21 219 18 57 n/a n/a 0	51 n/a n/a 12 254 21 57 n/a n/a n/a	51 n/a n/a 12 205 39 46 n/a n/a 0	61 16 0 31 246 26 54 28 2	61 17 0 30 215 37 56 29 3 1 0	63 13 1 24 301 41 53 25 2 0 0	
General Civil Forcible Entry Land Use Money Judgments Small Claims Protection From Abuse Divorce Protection From Harassment Other Family Matters Protective Custody Mental Health Sub Total Juvenile	84 n/a n/a 33 186 0 64 n/a n/a 0	58 n/a n/a 25 249 6 50 n/a n/a 0 388	1983 35 n/a n/a 9 207 11 50 n/a n/a 0 312	1984 52 n/a 20 202 12 48 n/a n/a 0 334	47 n/a n/a 21 220 24 56 n/a n/a 0 368	58 n/a n/a 17 276 20 47 n/a n/a 0	58 n/a n/a 24 245 41 57 n/a n/a 0 425	56 16 2 17 226 31 52 31 52 31 5 3 0	52 17 2 16 214 38 53 33 8 2 0	57 17 0 26 302 41 51 24 6 1 0	73 n/a n/a 7 128 0 58 n/a n/a 0 266	76 n/a n/a 42 279 8 60 n/a n/a n/a 465	1983 45 n/a n/a 17 224 12 55 n/a n/a 0 353	1984 47 n/a 28 191 11 45 n/a n/a 0 322	1985 55 n/a 1/a 21 219 18 57 n/a n/a 0 370	51 n/a n/a 12 254 21 57 n/a n/a 0	51 n/a n/a 12 205 39 46 n/a n/a 0	61 16 0 31 246 26 54 28 2 3 0	61 17 0 30 215 37 56 29 3 1 0	63 13 1 24 301 41 53 25 2 0 0	
General Civil Forcible Entry Land Use Money Judgments Small Claims Protection From Abuse Divorce Protection From Horassment Other Family Matters Protective Custody Mental Health Sub Total Juvenile Criminal A,B,C	84 n/a n/a 33 186 0 64 n/a n/a 0 367	58 n/a n/a 255 249 6 50 n/a n/a n/a 0 388	1983 35 n/a n/a 9 207 11 50 n/a n/a 0 312	1984 52 n/a 20 202 12 48 n/a n/a 0 334 28 18	47 n/a n/a 211 220 24 56 n/a n/a 0 368	58 n/a n/a 1/7 276 20 47 n/a n/a n/a 1/418 58 21	58 n/a n/a 24 245 41 57 n/a n/a n/a 2 425 27 14	56 16 2 17 226 31 52 31 52 31 52 31 52 31 52 31 52 31 52 31 52 31 52 31 52 31 53 64 64 64 64 64 64 64 64 64 64 64 64 64	52 17 2 16 214 38 53 33 8 2 0	57 17 0 26 302 41 51 24 6 1 0	73 n/a n/a 7 128 0 58 n/a n/a 0 266	76 n/a n/a 42 279 8 60 n/a n/a n/a 465 20 30	1983 45 n/a n/a 17 224 12 55 n/a n/a 0 353	1984 47 n/a 28 191 111 45 n/a n/a 0 322 28 18	1985 55 n/a 21 219 18 57 n/a n/a n/a 0 370 23	51 n/a n/a 12 254 21 57 n/a n/a 0 395	51 n/a n/a 12 205 39 46 n/a n/a 0 353	61 16 0 31 246 26 54 28 2 3 0	61 17 0 30 215 37 56 29 3 1 0	63 13 1 24 301 41 53 25 2 0 0	
General Civil Forcible Entry Land Use Money Judgments Small Claims Protection From Abuse Divorce Protection From Horassment Other Family Matters Protective Custody Mental Health Sub Total Juvenile Criminal A,B,C Criminal D,E	84 n/a n/a 33 186 0 64 n/a n/a n/a 267	58 n/a n/a 255 249 6 50 n/a n/a n/a 12 19 228	1983 35 n/a 1/a 9 207 11 50 n/a n/a 0 312 15 28 196	1984 52 n/a 200 202 12 48 n/a n/a 0 334 28 18	47 n/a n/a 21 220 224 56 n/a n/a 0 368 27 23 183	58 n/a n/a n/a 177 276 20 47 n/a n/a n/a 18 58 21 254	58 n/a n/a 24 245 41 57 n/a n/a n/a 24 245 27 14 226	56 16 2 17 226 31 52 31 52 31 52 31 52 439	52 17 2 16 214 38 53 33 8 2 0 435	57 17 0 26 302 41 51 24 6 1 0 525 45 42 264	73 n/a n/a 7 128 0 58 n/a n/a 0 266 57 17	76 n/a n/a 422 279 8 60 n/a n/a n/a 20 465 20 30 254	1983 45 n/a 17 224 12 55 n/a n/a 0 353 16 18 171	1984 47 n/a 28 191 11 45 n/a n/a 0 322 28 18 148 953	1985 55 n/a 21 219 18 57 n/a n/a 0 370 23 26 191 336	51 n/a n/a 122 254 21 57 n/a n/a 0 395 48 22 232 350	51 n/a n/a 12 205 39 46 n/a n/a 0 353 37 16 196 511	61 16 0 31 246 26 54 28 2 3 0 467 29 32 225 621	61 17 0 30 215 37 56 29 3 1 0 449 22 31 220 645	63 13 1 24 301 41 53 25 2 0 0 523 30 36 279 552	
General Civil Forcible Entry Land Use Money Judgments Small Claims Protection From Abuse Divorce Protection From Harassment Other Family Matters Protective Custody Mental Health Sub Total Juvenile Criminal A,B,C Criminal D,E Traffic Criminal Sub Total	84 n/a n/a 33 186 0 64 n/a n/a 0 367 64 26 267 464	58 n/a n/a 25 249 6 50 n/a n/a 0 388 12 19 226 407 664	1983 35 n/a n/a 9 207 11 50 n/a n/a 0 312 15 26 196 369 608	1984 52 n/a 20 202 12 48 n/a n/a 0 334 28 18 139 318	47 n/a n/a 21 220 24 56 n/a n/a 0 368 27 23 183 328 581	58 n/a n/a 177 276 20 477 n/a n/a 0 418 58 21 254 358 691	58 n/a n/a 24 245 41 57 n/a n/a n/a 27 14 226 571 838	56 16 2 17 226 31 52 31 5 3 0 439 19 24 241 649	52 17 2 16 214 38 53 33 8 2 0 435 18 28 269 666	57 17 0 26 302 41 51 24 6 1 0 525 45 42 264 557	73 n/a n/a 7 128 0 58 n/a n/a n/a 0 266 57 17 227 478	76 n/a n/a 42 279 8 60 n/a n/a n/a n/a 0 465 20 30 254 397	1983 45 n/a n/a 17 224 12 55 n/a n/a 0 353 16 18 171 329	1984 47 n/a 28 191 111 45 n/a n/a 0 322 28 18 148 353	1985 555 n/a n/a 21 219 18 57 n/a n/a 0 370 23 26 191 336 578	51 n/a n/a 12 254 21 57 n/a n/a 0 395 48 22 232 350 652	51 n/a n/a 12 205 39 46 n/a n/a 0 353 37 16 196 511	61 16 0 31 246 26 54 28 2 3 0 467 29 32 225 621	61 17 0 30 215 37 56 29 3 1 0 449 22 31 220 645	63 13 1 24 301 41 53 25 2 0 0 523 36 279 552 897	
General Civil Forcible Entry Land Use Money Judgments Small Claims Protection From Abuse Divorce Protection From Harassment Other Family Matters Protective Custody Mental Health Sub Total Juvenile Criminal A,B,C Criminal D,E Traffic Criminal	84 n/a n/a 33 186 0 64 n/a n/a 0 367 64 267 464	58 n/a n/a 255 249 6 50 n/a n/a n/a 0 388 12 19 226 407	1983 35 n/a 19 207 11 50 n/a n/a 0 312 15 26 196 369 608	1984 52 n/a 1/a 20 202 12 48 n/a n/a 0 334 28 18 139 318	47 n/a n/a 21 220 24 56 n/a n/a 0 368 27 23 183 328	58 n/a n/a n/a 177 276 20 47 n/a n/a n/a 0 418 58 211 254 358	58 n/a n/a 24 245 41 57 n/a n/a n/a 2 27 14 226 571	56 16 2 17 226 31 52 31 5 3 0 439 19 24 241 649	52 17 2 16 214 38 53 33 8 2 0 435	57 17 0 26 302 41 51 24 6 1 0 525 45 42 264 557	73 n/a n/a 7 128 0 58 n/a n/a n/a 0 266 57 17 227 478	76 n/a n/a 42 279 8 60 n/a n/a n/a n/a 90 254 397 701 576	1983 45 n/a 17 224 12 55 n/a n/a 0 353 16 18 171 329	1984 47 n/a 28 191 11 45 n/a n/a 0 322 28 18 148 953	1985 55 n/a 21 219 18 57 n/a n/a 0 370 23 26 191 336	51 n/a n/a 122 254 21 57 n/a n/a 0 395 48 22 232 350	51 n/a n/a 12 205 39 46 n/a n/a 0 353 37 16 196 511	61 16 0 31 246 26 54 28 2 3 0 467 29 32 225 621	61 17 0 30 215 37 56 29 3 1 0 449 22 31 220 645	63 13 1 24 301 41 53 25 2 0 0 523 30 36 279 552	

DISTRICT XI			i	FILINGS							ļ.		. nie	POSITIO	ue.				TAB	LE DC-4	
RUMFORD	1981	1982	1983	1984	1985	<u>1986</u>	1987	<u>1988</u>	FY'89	FY'90	1981	1982	1983	1984	1 <u>985</u>	1986	1987	1988	FY'89	(con't.) FY'90	
General Civil	170	164	122	101	156	174	199	141	156	158	264	- 163	152	87	171	163	211	161	171	169	
Forcible Entry	n/a	n/a	n/a	n/a	n/a	n/a	n/a	22	35	24	n/a	n/a	n/a	n/a	n/a	n/a	n/a	21	36	19	
Land Use	n/a	n/a	n/a	n/a	n/a	n/a	n/a	0	0	. 0 -	n/a	n/a	n/a	n/a	n/a	n/a	n/a	-0	0	0	
Money Judgments	117	126	73	101	98	9.0	87	92	80	75	343	280	156	85	79	145	138	108	74	94	
Small Claims	779	838	761	665	741	882	1,002	587	545	701	799	833	799	727	690	832	1.033	644	537	703	
Protection From Abuse	0	11	-10	37	42	68	75	55	48	56	0	8	7	24	50	73	68	67	53	58	
Divorce	118	98	112	118	115	120	106	108	120	117	191	84	121	105	122	97	139	116	112	117	
Protection From Harassment		n/a	n/a	n/a	n/a	n/a	n/a	73	82	43	n/a	n/a	. n/a	n/a	n/a	n/a	n/a	73	90	46	
Other Family Matters	n/a	n/a	n/a	n/a	n/a	n/a	n/a	22	14	11	n/a	n/a	n/a	n/a	n/a	n/a	n/a	9	10	9	
Protective Custody	n/a	n/a	n/a	n/a	n/a	n/a	n/a	3	4	. 3	n/a	n/a	n/a	n/a	n/a	n/a	n/a	0	0	3	
Mental Health	0	0	0	0	0	0	0	0	0	0	0	0	0	0	. 0	0	,0	. 0	0	0	
Sub Total	1,184	1,237	1,078	1,022	1,152	1,334	1,469	1,103	1,084	1,168	1,597	1,368	1,235	1,028	.1,112	1,310	1,587	1,199	1,083	1,218	
Juvenile	135	65	78	48	83	77	56	82	78	118	105	89	52	53	70	92	59	75	74	81	
Criminal A,B,C	64	34	36	41	46	24	37	43	51	122	62	35	12	46	13	12	112	41	34	100	
Criminal D,E	591	440	404	370	446	542	482	440	463	714	524	401	384	344	386	500	409	318	390	628	
Traffic Criminal	894	860	665	550	613	594	885	840	956	936	744	736	626	510	565	555	780	720	893	853	
Sub Total	1,684	1,399	1,183	1,009	1,188	1,237	1,460	1,405	1,548	1,890	1,435	1,261	1,074	953	1,034	1,159	1,360	1,154	1,391	1,662	
Civil Violations/Traffic Inf.	892	955	997	712	735	896	1,185	1,222	1,517	1,703	779	937	968	719	745	873	1,117	1,140	1,502	1,867	
TOTAL	3,760	3,591	3,258	2,743	3,075	3,467	4,114	3,730	4,149	·					1 1 -						
	0,, 00	0,001	0,200	2,740	0,073	0,707	7,117	3,730	4,149	4,781	3,811	3,566	3,277	2,700	2,891	3,342	4,084	3,493	3,976	4,547	
DISTRICT XI				FILINGS									. Die	POSITIO	NO.						
SOUTH PARIS	1981	1982	1983	1984	1985	1986	1987	1958	FY'82	EY'90	1981	1982	1983	1984	1985	1965	1987	1988	EY:89	FY'90	
General Civil	138	115	97	153	147	210	243	162	165	203	153	90	144	118	117	207	179	176	4.05	470	
Forcible Entry	·n/a	n/a	n/a	n/a	n/a	n/a	n/a	41	-28	42	n/a	n/a	n/a	n/a	n/a	n/a	n/a	176 42	165 27	176	
Land Use	n/a	n/a	n/a	n/a	n/a	n/a	n/a	0	1	1	n/a	n/a	n/a	n/a	n/a	n/a	n/a	72	.0	39	
Money Judgments	. 67	29	24	28	39	64	56	98	85	96	65	- 19	18	26	32	39	44	61	41	2 47	
Small Claims	729	999	1,372	827	1,335	1,528	1,827	1,526	1.887	1,670	658	823	1,202	836	1,111	1,480	1.863	1,327	1,542	1,445	
Protection From Abuse	0	26	29	44	43	74	75	68	91	97	0	20	24	38	41	74	72	54	81	72	
Divorce	154	132	113	144	152	157	163	145	158	151	144	129	134	137	141	155	158	160	148	135	
Protection From Harassment		n/a	n/a	n/a	n/a	n/a	n/a	82	83	37	n/a	n/a	n/a	n/a	n/a	n/a	n/a	64	48	23	
Other Family Matters	n/a	n/a	n/a	n/a	n/a	n/a	n/a	: 9	24	12	n/a	n/a	n/a	n/a	n/a	n/a	n/a	13	13	7	
Protective Custody	n/a	n/a	n/a	n/a	n/a	n/a	n/a	. 5	2	9	n/a	n/a	n/a	n/a	n/a	n/a	n/a	4	2	5	
Mental Health	. 0	. 0	. 0	. 0	. 0	0	0	0	0	0	- 0.	0	0	. 0	O	0	Ō	Ö	0	0	
Sub Total	1,088	1,301	1,635	1,196	1,716	2,033	2,364	2,146	2,524	2,318	1,020	1,081	1,522	1,155	1,442	1,955	2,116	1,901	2,067	1,951	
Juvenile	46	78	83	56	92	76	27	92	55	174	90	82	99	47	86	73	14	51	40	165	
	70	69	82	58	78	56	49	32	45	85	73	59	51	62	71	73 59	39	32	42 35	165 71	
Criminal A,B,C				007	368	404	368	439	496	480	307	338	265	194	313	387	340	323	432	438	
Criminal A.B.C Criminal D.E	312	409	246	227	000										013	JU/				#.3K	
	312 818	409 613	246 620	571	556	533	685	623	682	660	766	523	552	535	535	503	626	473	635	623	
Criminal D.E							685 1,129	623 1,186	682	660 1,399	1,236	1,002	552 967	535 838	535 1,005	503 1,022			635	623	
Criminal D,E Traffic Criminal	818	613	620	571	556	533									1,005	1,022	1,019	473 879	635 1,144	623 1,297	
Criminal D,E Traffic Criminal Sub Total	818 1,246	613 1,167	620 1,011	571 912	556 1,094	533 1,069	1,129	1,186	1,278	1,399	1,236	1,002	967	838			626	473	635	623	

											1 -								TADI	C 00 i	
DISTRICT XII				ILINGS										POSITION						E DC-4 (con't.)	
FARMINGTON	1981	1982	1983	1984	1985	<u>1986</u>	1987	1988	FY'89	FY'90	1981	1982	1983	1984	1985	1986	1987	1988	FY'89	FY'90	
General Civil	266	242	186	195	238	226	227	197	215	292	271	202	199	188	206	230	196	214	208	264	
Forcible Entry	n/a	n/a	n/a	n/a	n/a	n/a	n/a	39	38	31	n/a	n/a	n/a	n/a	n/a	n/a	n/a	32	32	33	
Land Use	n/a	n/a	n/a	n/a	n/a	n/a	n/a	0	0	. 0	n/a	n/a	n/a	n/a	n/a	n/a	n/a	. 0	. 0	_ 0	
Money Judgments	162	143	87	- 83	87	72	64	76	93	123	170	152	103	81	85	72	71	61	74	112	
Small Claims	659	730	826	893	924	773	682	672	. 771	742	596	678	904	795	921	846	675	691	817	715	
Protection From Abuse	0	25	26	40	42	48	58	81	89	96	0	16	24	36	37	50	53	66	83	93	
Divorce	137	137	142	169	154	153	146	163	165	163	147	141	119	154	124	154	146	149	142	146	
Protection From Harassment	n/a	n/a	n/a	n/a	n/a	n/a	n/a	21	32	41	n/a	n/a	n/a	n/a	n/a	n/a	n/a	21	33	33	
Other Family Matters	n/a	n/a	n/a	n/a	n/a	n/a	n/a	35	16	21	n/a	n/a	n/a	n/a	n/a	n/a	n/a	18	20	16 g	
Protective Custody	n/a	n/a 0	n/a O	n/a. O	n/a O	n/a O	n/ai 0	6	7	- 8 0	n/a O	n/a O	n/a 0	n/a .0	n/a O	n/a O	n/a o	1.0	1 0	. 9	
Mental Health	0	U		U	U						"	U	U	. 0	U	U		·		U	
Sub Total	1,224	1,277	1,267	1,380	1,445	1,272	1,177	1,290	1,426	1,517	1,184	1,189	1,349	1,254	1,373	1,352	1,141	1,253	1,410	1,421	
Juvenile	52	137	. 39	55	60	86	52	70	86	48	50	120	61	44	60	71	72	39	81	48	
Criminal A,B,C	73	76	82	131	85	80	85	101	104	103	78	71	76	90	115	84	86	78	95	101	
Criminal D,E	449	545	403	461	538	576	668	718	863	702	457	544	406	443	560	544	628	819	800	695	
Traffic Criminal	1,221	1,042	1,003	892	919	914	1,034	1,076	1,125	1,067	1,184	1,033	956	888	903	889	1,025	984	1,112	1,035	
Sub Total	1,795	1,800	1,527	1,539	1,602	1,636	1,839	1,965	2,178	1,920	1,769	1,768	1,499	1,465	1,638	1,588	1,811	1,720	2,088	1,879	
Civil Violations/Traffic Inf.	2,088	1,814	1,646	1,713	1,697	1,382	1,512	2,018	2,158	1,892	2,051	1,809	1,572	1,761	1,666	1,382	1,552	1,958	2,087	1,924	
TOTAL	5,107	4,891	4,440	4,632	4,744	4,290	4,528	5,273	5,762	5,329	5,004	4,766	4,420	4, 480	4,677	4,322	4,504	4,931	5,585	5,224	
				r:: 11100									540	B00E101	10						
DISTRICT XII SKOWHEGAN	1981	1982	1983	FILINGS 1984	1985	1986	1987	1988	FY'89	FY'90	1981	1982	1983	POSITIOI 1984	1985	1986	1987	1988	FY'89	FY'90	
Consum Civil																					
	402	277	250	460	404	424	452	220	220	271	405	470	402	4.4.1	412	202	271	270			
General Civil	482	377	359	469	404	424	453	338	330	371	405	479	403	444	413	393	371	378	294	344	
Forcible Entry	n/a	n/a	n/a	n/a	n/a	n/a	n/a	71	87	81	n/a	n/a	n/a	n/a	n/a	n/a	n/a	65	85	79	
Forcible Entry Land Use	n/a n/a	n/a n/a	n/a n/a	n/a n/a	n/a n/a	n/a n/a	n/a n/a	71 8	87 8	81 3	n/a n/a	n/a n/a	n/a n/a	n/a n/a	n/a n/a	n/a n/a	n/a n/a	65 3	85 9	79 3	
Forcible Entry Land Use Money Judgments	n/a n/a 214	n/a n/a 193	n/a n/a 193	n/a n/a 202	n/a n/a 183	n/a n/a 174	n/a n/a 133	71 8 177	87 8 168	81 3 195	n/a n/a 196	n/a n/a 173	n/a n/a 195	n/a n/a 154	n/a n/a 321	n/a n/a 177	n/a n/a 126	65 3 187	85 9 132	79 3 184	
Forcible Entry Land Use Money Judgments Small Claims	n/a n/a	n/a n/a 193 1,135	n/a n/a 193 1,330	n/a n/a 202 1,396	n/a n/a 183 1,266	n/a n/a 174 1,593	n/a n/a 133 1,435	71 8 177 1,313	87 8 168 1,221	81 3 195 1,386	n/a n/a	n/a n/a	n/a n/a	n/a n/a 154 1,429	n/a n/a 321 1,181	n/a n/a 177 1,719	n/a n/a 126 1,349	65 3 187 1,214	85 9 132 1,231	79 3 184 1,423	
Forcible Entry Land Use Money Judgments	n/a n/a 214 1,005	n/a n/a 193	n/a n/a 193	n/a n/a 202	n/a n/a 183	n/a n/a 174	n/a n/a 133	71 8 177	87 8 168	81 3 195	n/a n/a 196 740	n/a n/a 173 1,031	n/a n/a 195 1,260	n/a n/a 154	n/a n/a 321	n/a n/a 177	n/a n/a 126	65 3 187	85 9 132	79 3 184	
Forcible Entry Land Use Money Judgments Small Claims Protection From Abuse	n/a n/a 214 1,005	n/a n/a 193 1,135 87	n/a n/a 193 1,330	n/a n/a 202 1,396 125	n/a n/a 183 1,266 141	n/a n/a 174 1,593 160	n/a n/a 133 1,435 170	71 8 177 1,313 185	87 8 168 1,221 214	81 3 195 1,386 266	n/a n/a 196 740 0	n/a n/a 173 1,031 69	n/a n/a 195 1,260 105	n/a n/a 154 1,429 108	n/a n/a 321 1,181 144	n/a n/a 177 1,719 151	n/a n/a 126 1,349 161	65 3 187 1,214 158	85 9 132 1,231 193	79 3 184 1,423 246	
Forcible Entry Land Use Money Judgments Small Claims Protection From Abuse Divorce	n/a n/a 214 1,005 0 237	n/a n/a 193 1,135 87 196	n/a n/a 193 1,330 115 238	n/a n/a 202 1,396 125 263	n/a n/a 183 1,266 141 251	n/a n/a 174 1,593 160 235	n/a n/a 133 1,435 170 265	71 8 177 1,313 185 305	87 8 168 1,221 214 287	81 3 195 1,386 266 290	n/a n/a 196 740 0 204	n/a n/a 173 1,031 69 253	n/a n/a 195 1,260 105 236	n/a n/a 154 1,429 108 272	n/a n/a 321 1,181 144 247	n/a n/a 177 1,719 151 204	n/a n/a 126 1,349 161 244	65 3 187 1,214 158 290	85 9 132 1,231 193 257	79 3 184 1,423 246 267	
Forcible Entry Land Use Money Judgments Small Claims Protection From Abuse Divorce Protection From Harassment	n/a n/a 214 1,005 0 237 n/a	n/a n/a 193 1,135 87 196 n/a	n/a n/a 193 1,330 115 238 n/a	n/a n/a 202 1,396 125 263 n/a	n/a n/a 183 1,266 141 251 n/a	n/a n/a 174 1,593 180 235 n/a	n/a n/a 133 1,435 170 265 n/a	71 8 177 1,313 185 305 145	87 8 168 1,221 214 287 177	81 3 195 1,386 266 290 119	n/a n/a 196 740 0 204 n/a n/a	n/a n/a 173 1,031 69 253 n/a	n/a n/a 195 1,260 105 236 n/a	n/a n/a 154 1,429 108 272 n/a	n/a n/a 321 1,181 144 247 n/a	n/a n/a 177 1,719 151 204 n/a	n/a n/a 126 1,349 181 244 n/a	65 3 187 1,214 158 290 120	85 9 132 1,231 193 257 144	79 3 184 1,423 246 267 116	
Forcible Entry Land Use Money Judgments Small Claims Protection From Abuse Divorce Protection From Harassment Other Family Matters	n/a n/a 214 1,005 0 237 n/a n/a	n/a n/a 193 1,135 87 196 n/a n/a	n/a n/a 193 1,330 115 238 n/a n/a	n/a n/a 202 1,396 125 263 n/a n/a	n/a n/a 183 1,266 141 251 n/a n/a	n/a n/a 174 1,593 160 235 n/a n/a	n/a n/a 133 1,435 170 285 n/a n/a	71 8 177 1,313 185 305 145 58	87 8 168 1,221 214 287 177 62	81 3 195 1,386 266 290 119 73	n/a n/a 196 740 0 204 n/a n/a	n/a n/a 173 1,031 69 253 n/a n/a	n/a n/a 195 1,260 105 236 n/a n/a	n/a n/a 154 1,429 108 272 n/a n/a	n/a n/a 321 1,181 144 247 n/a n/a	n/a 177 1,719 151 204 n/a n/a	n/a n/a 126 1,349 181 244 n/a n/a	65 3 187 1,214 158 290 120 47	85 9 132 1,231 193 257 144 53	79 3 184 1,423 246 267 116 64	
Forcible Entry Land Use Money Judgments Small Claims Protection From Abuse Divorce Protection From Harassment Other Family Matters Protective Custody	n/a n/a 214 1,005 0 237 n/a n/a	n/a n/a 193 1,135 87 196 n/a n/a	n/a n/a 193 1,330 115 238 n/a n/a	n/a n/a 202 1,396 125 263 n/a n/a	n/a n/a 183 1,266 141 251 n/a n/a	n/a n/a 174 1,593 160 235 n/a n/a	n/a n/a 133 1,435 170 285 n/a n/a	71 8 177 1,313 185 305 145 58	87 8 168 1,221 214 287 177 62 24	81 3 195 1,386 266 290 119 73	n/a n/a 196 740 0 204 n/a n/a	n/a n/a 173 1,031 69 253 n/a n/a	n/a n/a 195 1,260 105 236 n/a n/a	n/a n/a 154 1,429 108 272 n/a n/a	n/a n/a 321 1,181 144 247 n/a n/a	n/a n/a 177 1,719 151 204 n/a n/a	n/a n/a 126 1,349 181 244 n/a n/a	65 3 187 1,214 158 290 120 47	85 9 132 1,231 193 257 144 53 29	79 3 184 1,423 246 267 116 64	
Forcible Entry Land Use Money Judgments Small Claims Protection From Abuse Divorce Protection From Harassment Other Family Matters Protective Custody Mental Health	n/a n/a 214 1,005 0 237 n/a n/a n/a	n/a n/a 193 1,135 87 196 n/a n/a 0	n/a n/a 193 1,330 115 238 n/a n/a n/a	n/a n/a 202 1,396 125 263 n/a n/a 0	n/a n/a 183 1,266 141 251 n/a n/a 0	n/a n/a 174 1,593 160 235 n/a n/a n/a	n/a n/a 133 1,435 170 265 n/a n/a n/a	71 8 177 1,313 185 305 145 58 31	87 8 168 1,221 214 287 177 62 24	81 3 195 1,386 266 290 119 73 22 0	n/a n/a 196 740 0 204 n/a n/a 0	n/a n/a 173 1,031 69 253 n/a n/a 1	n/a n/a 195 1,280 105 236 n/a n/a n/a	n/a n/a 154 1,429 108 272 n/a n/a n/a	n/a n/a 321 1,181 144 247 n/a n/a n/a	n/a n/a 177 1,719 151 204 n/a n/a n/a	n/a n/a 126 1,349 161 244 n/a n/a 0	65 3 187 1,214 158 290 120 47 20	85 9 132 1,231 193 257 144 53 29	79 3 184 1,423 246 267 116 64 17	
Forcible Entry Land Use Money Judgments Small Claims Protection From Abuse Divorce Protection From Harassment Other Family Matters Protective Custody Mental Health Sub Total	n/a n/a 214 1,005 0 237 n/a n/a n/a 0	n/a n/a 193 1,135 87 196 n/a n/a 0	n/a n/a 193 1,330 115 238 n/a n/a 0 2,235	n/a n/a 202 1,396 125 263 n/a n/a 0	n/a n/a 183 1,266 141 251 n/a n/a 0	n/a n/a 174 1,593 160 235 n/a n/a 0	n/a n/a 133 1,435 170 265 n/a n/a n/a 0	71 8 177 1,313 185 305 145 58 31 0	87 8 168 1,221 214 287 177 62 24 0	81 3 195 1,386 266 290 119 73 22 0	n/a n/a 196 740 0 204 n/a n/a 0	n/a n/a 173 1,031 69 253 n/a n/a 1 2,006	n/a n/a 195 1,260 105 236 n/a n/a n/a 0	n/a n/a 154 1,429 108 272 n/a n/a n/a 0	n/a n/a 321 1,181 144 247 n/a n/a 0	n/a n/a 177 1,719 151 204 n/a n/a 0	n/a n/a 126 1,349 181 244 n/a n/a 0	65 3 187 1,214 158 290 120 47 20 0	85 9 132 1,231 193 257 144 53 29 0	79 3 184 1,423 246 267 116 64 17 0	
Forcible Entry Land Use Money Judgments Small Claims Protection From Abuse Divorce Protection From Harassment Other Family Matters Protective Custody Mental Health Sub Total Juvenile	n/a n/a 214 1,005 0 237 n/a n/a 0 1,938	n/a n/a 193 1,135 87 196 n/a n/a 0 1,988	n/a n/a 193 1,330 115 238 n/a n/a 0 2,235	n/a n/a 202 1,396 125 263 n/a n/a 0 2,455	n/a n/a 183 1,266 141 251 n/a n/a 0 2,245	n/a n/a 174 1,593 160 235 n/a n/a 0 2,586	n/a n/a 133 1,435 170 265 n/a n/a 0 2,456	71 8 177 1,313 185 305 145 58 31 0	87 8 168 1,221 214 287 177 62 24 0 2,578	81 3 195 1,386 266 290 119 73 22 0	n/a n/a 196 740 0 204 n/a n/a n/a 0	n/a n/a 173 1,031 69 253 n/a n/a 1 2,006	n/a n/a 195 1,260 105 236 n/a n/a 0 2,199	n/a n/a 154 1,429 108 272 n/a n/a 0 2,404	n/a n/a 321 1,181 144 247 n/a n/a 0 2,306	n/a n/a 177 1,719 151 204 n/a n/a 0 2,644	n/a n/a 126 1,349 161 244 n/a n/a 0 2,251	65 3 187 1,214 158 290 120 47 20 0	85 9 132 1,231 193 257 144 53 29 0	79 3 184 1,423 246 267 116 64 17 0 2,743	
Forcible Entry Land Use Money Judgments Small Claims Protection From Abuse Divorce Protection From Harassment Other Family Matters Protective Custody Mental Health Sub Total Juvenile Criminal A,B,C	n/a n/a 214 1,005 0 237 n/a n/a 0 1,938	n/a n/a 193 1,135 87 196 n/a n/a 0 1,988	n/a n/a 193 1,330 115 238 n/a n/a 0 2,235	n/a n/a 202 1,398 125 263 n/a n/a 0 2,455	n/a n/a 183 1,266 141 251 n/a n/a 0 2,245	n/a n/a 174 1,593 160 235 n/a n/a n/a 0 2,586	n/a n/a 133 1,435 170 265 n/a n/a 0 2,456 379 207	71 8 177 1,313 185 305 145 58 31 0 2,631	87 8 168 1,221 214 287 177 62 24 0 2,578 396 229	81 3 195 1,386 266 290 119 73 22 0 2,806 389 305	n/a n/a 196 740 0 204 n/a n/a n/a 0 1,545	n/a n/a 173 1,031 69 253 n/a n/a 1 2,006	n/a n/a 195 1,260 105 236 n/a n/a 0 2,199	n/a n/a 154 1,429 108 272 n/a n/a 0 2,404	n/a n/a 321 1,181 144 247 n/a n/a 0 2,306	n/a n/a 177 1,719 151 204 n/a n/a 0 2,644	n/a n/a 126 1,349 181 244 n/a n/a 0 2,251 290 169	65 3 187 1,214 158 290 120 47 20 0 2,482 341 189	85 9 132 1,231 193 257 144 53 29 0 2,427 322 218	79 3 184 1,423 246 267 116 64 17 0 2,743 415 220	
Forcible Entry Land Use Money Judgments Small Claims Protection From Abuse Divorce Protection From Harassment Other Family Matters Protective Custody Mental Health Sub Total Juvenile Criminal A,B,C Criminal D,E	n/a n/a 214 1,005 0 237 n/a n/a 0 1,938 166 132 1,243	n/a n/a 193 1,135 87 196 n/a n/a 0 1,988 110 136 950	n/a n/a 193 1,330 115 238 n/a n/a 0 2,235 134 188 1,053	n/a n/a 202 1,398 125 263 n/a n/a 0 2,455 176 146 1,054	n/a n/a 183 1,266 141 251 n/a n/a 0 2,245 156 167 1,035	n/a n/a 174 1,593 180 235 n/a n/a n/a 0 2,586 159 168 1,235	n/a n/a 133 1,435 170 285 n/a n/a 0 2,456 379 207 1,432	71 8 177 1,313 185 305 145 58 31 0 2,631 336 217 1,532	87 8 168 1,221 214 287 177 62 24 0 2,578 396 229 1,770	81 3 195 1,386 266 290 119 73 22 0 2,806 389 305 1,728	n/a n/a 196 740 0 204 n/a n/a n/a 0 1,545 202 136	n/a n/a 173 1,031 69 253 n/a n/a 1 2,006 120 119 1,012	n/a n/a 195 1,260 105 236 n/a n/a 0 2,199 110 195 932	n/a n/a 154 1,429 108 272 n/a n/a 0 2,404 165 125 1,003	n/a n/a 321 1,181 144 247 n/a n/a 0 2,306 143 146 1,026	n/a n/a 177 1,719 151 204 n/a n/a 0 2,644 124 118 1,194	n/a n/a 126 1,349 181 244 n/a n/a 0 2,251 290 169 1,151	65 3 187 1,214 158 290 120 47 20 0 2,482 341 189 1,269	85 9 132 1,231 193 257 144 53 29 0 2,427 322 218 1,568	79 3 184 1,423 246 267 116 64 17 0 2,743 415 220 1,575	
Forcible Entry Land Use Money Judgments Small Claims Protection From Abuse Divorce Protection From Harassment Other Family Matters Protective Custody Mental Health Sub Total Juvenile Criminal A,B,C Criminal D,E Traffic Criminal	n/a n/a 214 1,005 0 237 n/a n/a n/a 0 1,938 166 132 1,243 2,239	n/a n/a 193 1,135 87 196 n/a n/a 0 1,988 110 138 950 1,953	n/a n/a 193 1,330 115 238 n/a n/a 0 2,235 134 189 1,053 1,978	n/a n/a 202 1,398 125 263 n/a n/a 0 2,455 176 146 1,054 1,817	n/a n/a 183 1,266 141 251 n/a n/a 0 2,245 156 167 1,035 2,035	n/a n/a 174 1,593 180 235 n/a n/a n/a 0 2,586 159 168 1,235 2,044	n/a n/a 133 1,435 170 265 n/a n/a 0 2,456 379 207 1,432 1,955	71 8 177 1,313 185 305 145 58 31 0 2,631 336 217 1,532 2,384	87 8 168 1,221 214 287 177 62 24 0 2,578 396 229 1,770 2,519	81 3 195 1,386 266 290 119 73 22 0 2,806 389 305 1,728 2,562	n/a n/a 196 740 0 204 n/a n/a n/a 0 1,545 202 136 1,210 2,210	n/a n/a 173 1,031 69 253 n/a n/a 1 2,006 120 119 1,012	n/a n/a 195 1,260 105 236 n/a n/a n/a 0 2,199 110 195 1,918	n/a n/a 154 1,429 108 272 n/a n/a 0 2,404 165 1,003 1,477	n/a n/a 321 1.181 144 247 n/a n/a n/a 0 2,306 143 148 1,026 1,888	n/a n/a 177 1,719 151 204 n/a n/a 0 2,644 124 1,194 1,911	n/a n/a 126 1,349 161 244 n/a n/a 0 2,251 290 169 1,151 1,738	65 3 187 1,214 158 290 120 47 20 0 2,482 341 1,89 1,269 2,008	85 9 132 1,231 193 257 144 53 29 0 2,427 322 218 1,568 2,108	79 3 184 1,423 246 267 116 64 17 0 2,743 415 220 1,575 2,200 4,410	
Forcible Entry Land Use Money Judgments Small Claims Protection From Abuse Divorce Protection From Harassment Other Family Matters Protective Custody Mental Health Sub Total Juvenile Criminal A,B,C Criminal D,E Traffic Criminal Sub Total Civil Violations/Traffic Inf.	n/a n/a 214 1,005 0 237 n/a n/a 0 1,938 166 132 1,243 2,239 3,780	n/a n/a 193 1,135 87 196 n/a n/a 0 1,988 110 138 950 1,953 3,149	n/a n/a 193 1,330 115 238 n/a n/a 0 2,235 134 1,053 1,978 3,353	n/a n/a 202 1.396 125 263 n/a n/a 0 2,455 176 146 1,054 1,617 2,993 3,221	n/a n/a 183 1,266 141 251 n/a n/a 0 2,245 156 167 1,035 2,035 3,393 3,038	n/a n/a 174 1,593 180 235 n/a n/a 0 2,586 159 168 1,235 2,044 3,606	n/a n/a 133 1,435 170 285 n/a n/a 0 2,456 379 207 1,432 1,955 3,973 2,995	71 8 177 1,313 185 305 145 58 31 0 2,631 336 217 1,532 2,384 4,469 3,615	87 8 168 1,221 214 287 177 62 24 0 2,578 396 229 1,770 2,519 4,914	81 3 195 1,386 266 290 119 73 22 0 2,806 389 305 1,728 2,562 4,984	n/a n/a 196 740 0 204 n/a n/a n/a n/a 1,545 202 136 1,210 2,210 3,758 3,383	n/a n/a 173 1,031 69 253 n/a n/a 1 2,006 120 119 1,012 1,931 3,182 2,666	n/a n/a 195 1,260 105 238 n/a n/a 0 2,199 110 195 932 1,918 3,155 2,578	n/a n/a 154 1,429 108 272 n/a n/a 0 2,404 165 1,003 1,477 2,770 3,071	n/a n/a 321 1.181 144 247 n/a n/a 0 2,306 143 1,026 1,888 3,203 2,925	n/a n/a 177 1,719 151 204 n/a n/a 0 2,644 124 1,194 1,911 3,347 2,883	n/a n/a 126 1.349 161 244 n/a n/a 0 2.251 290 1.151 1.736 3.346 2,750	65 3 187 1,214 158 290 120 47 20 0 2,482 341 1,269 2,008 3,807 3,445	85 9 132 1,231 193 257 144 53 29 0 2,427 322 218 1,568 2,108 4,216 3,641	79 3 184 1,423 246 267 116 64 17 0 2,743 415 220 1,575 2,200 4,410 2,984	
Forcible Entry Land Use Money Judgments Small Claims Protection From Abuse Divorce Protection From Harassment Other Family Matters Protective Custody Mental Health Sub Total Juvenile Criminal A,B,C Criminal D,E Traffic Criminal	n/a n/a 214 1,005 0 237 n/a n/a n/a 1,938 166 132 1,243 2,239 3,780	n/a n/a 193 1,135 87 196 n/a n/a 0 1,988 110 136 950 1,953 3,149	n/a n/a 193 1,330 115 238 n/a n/a 0 2,235 134 188 1,053 1,978 3,353	n/a n/a 202 1,398 125 263 n/a n/a 0 2,455 176 146 1,054 1,617 2,993	n/a n/a 183 1,266 141 251 n/a n/a 0 2,245 156 167 1,035 2,035 3,393	n/a n/a 174 1,593 180 235 n/a n/a n/a 0 2,586 159 168 1,235 2,044 3,606	n/a n/a 133 1,435 170 285 n/a n/a 0 2,456 379 207 1,432 1,955 3,973 2,995	71 8 177 1,313 185 58 31 0 2,631 336 217 1,532 2,384	87 8 168 1,221 214 287 177 62 24 0 2,578 396 229 1,770 2,519 4,914	81 3 195 1,386 266 290 119 73 22 0 2,806 389 305 1,728 2,562 4,984	n/a n/a 196 740 0 204 n/a n/a n/a 0 1,545 202 136 1,210 2,210	n/a n/a 173 1,031 69 253 n/a n/a n/a 1 2,006 120 119 1,012 1,931 3,182	n/a n/a 195 1,280 105 236 n/a n/a n/a 0 2,199 110 195 932 1,918 3,155	n/a n/a 154 1,429 108 272 n/a n/a 0 2,404 165 125 1,003 1,477 2,770	n/a n/a 321 1.181 144 247 n/a n/a n/a 0 2.306 143 1,026 1,888 3,203	n/a n/a 177 1,719 151 204 n/a n/a n/a 0 2,644 124 118 1,194 1,911	n/a n/a 126 1,349 181 244 n/a n/a 0 2,251 290 169 1,151 1,738	65 3 187 1,214 158 290 120 47 20 0 2,482 341 1,269 2,008 3,807 3,445	85 9 132 1,231 193 257 144 53 29 0 2,427 322 218 1,568 2,108 4,216	79 3 184 1,423 246 267 116 64 17 0 2,743 415 220 1,575 2,200 4,410 2,984	

DISTRICT XIII				FILINGS							1								TAB	LE DC-4	
DOVER-FOXCROFT	1981	1000			4005	4004	400=							POSITION						(con't.)	
DO TENEDA ON OF I	1507	1982	1983	1984	1985	1986	1987	1988	FY'89	EA.80	1981	1982	1983	1984	<u> 1985</u>	<u> 1986</u>	1987	1988	FY'89	FY'90	
General Civil	124	127	103	84	96	96	100	91	83	130		450									
Forcible Entry	n/a	n/a	n/a	n/a	n/a	n/a	n/a .	19	22	19	137	153	134	87	105	115	102	88	89	1.09	
Land Use	n/a	n/a	n/a	n/a	n/a	n/a	n/a .	- 0	1	2	n/a n/a	n/a n/a	n/a	-п/а	n/a	n/a	n/a	19	21	24	
Money Judgments	62	36	42	33	37	40	39	48	40	77	71	37	n/a	n/a	n/a	n/a	n/a	0	. 0	3	
Small Claims	506	478	325	349	392	438	396	430	422	537	498	515	41 339	41 303	34	36	34	44	45	91	
Protection From Abuse	0	24	26	60	46	66	77	96	90	84	430	17	28	44	442	434	364	433	391	559	
Divorce	149	135	134	130	125	112	149	145	120	130	153	126	147	132	39	63	67	91	88	89	
Protection From Harassment	n/a	n/a	n/a	n/a	n/a	n/a	n/a	55	60	25	n/a	n/a	n/a		128	103	174	137	119	111	
Other Family Matters	n/a	n/a	n/a	n/a	n/a	n/a	n/a	21	25	16	n/a	n/a	n/a	n/a n/a	n/a	n/a	n/a	49	54	29	
Protective Custody	n/a	n/a	n/a	n/a	n/a	n/a	n/a	14	17	21	n/a	n/a	n/a		n/a	n/a	n/a	12	16	13	
Mental Health	0		1	. 1	2	4	3	2	11	2	11/2	11/ E	п/а	n/a	n/a	n/a	n/a	9	12	19	
			•					-	•	-	١	v		. 1	. 2	4	3	2	1	2	
Sub Total	841	800	631	857	698	756	764	921	881	1,043	859	840	690	608	750	700	744				
			,				, , , ,	٠	50,	1,040	039	040	090	000	750	755	744	884	836	1,049	
Juvenile	7.0	36	65	42	57	20	57	124	117	69	59	43	58	37	43	44	AB	70	400		
Criminal A,B,C	67	104	69	83	98	84	87	60-	66	84	76	94	81	79	103	91	46 69	79 [*] 61	132 69	65	
Criminal D,E	667	787	707	664	693	721	771	680	635	697	683	804	711	829	721	732	760	695	595	73 656	
Traffic Criminal	670	538	640	567	585	595	812	853	832	869	690	551	668	566	543	638	792	826	880	784	
													000	000	343	636		020	860	784	
Sub Total	1,474	1,465	1,481	1,356	1,433	1,420	1,727	1,717	1.650	1,719	1,508	1,492	1,516	1,311	1,410	1,505	1,667	1,661	1,678	1,578	
									.,		","	.,	1,01,0	.,,	1,410	1,505	1,007	1,001	1,076	1,576	
Civil Violations/Traffic Inf.	541	754	949	1,035	1,187	1,287	1,733	1,849	1,756	1,622	532	790	973	1,060	1,222	1,332	1,771	1,858	1,852	1,558	
															.,	,,,,,,,,,	.,	,,500	1,002	1,000	
TOTAL	2,856	3,019	3,061	3,048	3,318	3,463	4,224	4,487	4,287	4,384	2,899	9,130	3,179	2,979	3,382	3,592	4,182	4,403	4,364	4,185	
															•	• -			.,	.,	
											3										
DISTRICT VIII			_								Ì										
DISTRICT XIII		1000		FILINGS									DIS	POSITION	15						
DISTRICT XIII LINCOLN	1981	1982	1983	FILINGS 1984	1985	1986	1987	1988	FY'89	FY'90	1981	1982	DIS 1983	POSITION	NS 1985	1986	1987	1988	FY'89	FY'90	
LINCOLN	-		1983	1984								_	1983	1984	1985					FY'90	
LINCOLN General Civil	109	118	1983 92	1954 82	82	82	114	120	147	105	132	133	1983 64	1984 74	1985 75	59	84	113	125	102	
LINCOLN General Civil Forcible Entry	109 n/a	118 n/a	1983 92 n/a	1984 82 n/a	82 n/a	82 n/a	114 n/a	120	147	105 15	132 n/a	133 n/a	1983 64 n/a	1984 74 n/a	1985 75 n/a	.59 n/a	84 n/a	113 10			
LINCOLN General Civil Forcible Entry Land Use	109 n/a n/a	118 n/a n/a	1983 92 n/a n/a	1984 82 n/a n/a	82 n/a n/a	82 n/a n/a	114 n/a n/a	120 11 1	147 14 1	105 15 0	132 n/a n/a	133 n/a n/a	1983 64 n/a n/a	1984 74 n/a n/a	1985 75 n/a n/a	.59 n/a n/a	84 n/a n/a	113 10 0	125 15 0	102 16 1	
LINCOLN General Civil Forcible Entry Land Use Money Judgments	109 n/a n/a 71	118 n/a n/a 46	1983 92 n/a n/a 59	82 n/a n/a 44	82 n/a n/a 27	82 n/a n/a 22	114 n/a n/a 26	120 11 1 46	147 14 1 59	105 15 0 56	132 n/a n/a 69	133 n/a n/a 57	1983 64 n/a n/a 30	1984 74 n/a n/a 18	75 n/a n/a 13	59 n/a n/a 7	84 n/a n/a 22	113 10 0 27	125 15 0 39	102 16 1 32	
LINCOLN General Civil Forcible Entry Land Use Money Judgments Small Claims	109 n/a n/a 71 351	118 n/a n/a 46 245	92 n/a n/a 59 348	82 n/a n/a 44 204	82 n/a n/a 27 196	82 n/a n/a 22 233	114 n/a n/a 26 303	120 11 1 46 401	147 14 1 59 427	105 15 0 56 329	132 n/a n/a 69 336	133 n/a n/a 57 247	1983 64 n/a n/a 30 339	74 n/a n/a 18 174	75 n/a n/a 13 223	59 n/a n/a 7 206	84 n/a n/a 22 278	113 10 0 27 332	125 15 0 39 393	102 16 1 32 298	
LINCOLN General Civil Forcible Entry Land Use Money Judgments Small Claims Protection From Abuse	109 n/a n/a 71 351	118 n/a n/a 46 245	92 n/a n/a 59 348	82 n/a n/a 44 204	82 n/a n/a 27 196	82 n/a n/a 22 233 23	114 n/a n/a 26 303 19	120 11 1 46 401 36	147 14 1 59 427 34	105 15 0 56 329 32	132 n/a n/a 69 336	133 n/a n/a 57 247 6	1983 64 n/a n/a 30 339	74 n/a n/a 48 174	75 n/a n/a 13 223	59 n/a n/a 7 206 15	84 n/a n/a 22 278 13	113 10 0 27 332 33	125 15 0 39 393 32	102 18 1 32 298 31	
LINCOLN General Civil Forcible Entry Land Use Money Judgments Small Claims Protection From Abuse Divorce	109 n/a n/a 71 351 0	118 n/a n/a 46 245 5	92 n/a n/a 59 348 4	82 n/a n/a 44 204 3 66	82 n/a n/a 27 196 0	82 n/a n/a 22 233 23 71	114 n/a n/a 26 303 19 59	120 11 1 46 401 36 62	147 14 1 59 427 34 66	105 15 0 56 329 32 88	132 n/a n/a 69 336 0	133 n/a n/a 57 247 6 79	1983 64 n/a n/a 30 339 1	74 n/a n/a 18 174 2 56	75 n/a n/a 13 223 0 68	59 n/a n/a 7 206 15 67	84 n/a n/a 22 278 13 67	113 10 0 27 332 33 67	125 15 0 39 393 32 70	102 18 1 32 298 31 85	
Ceneral Civil Forcible Entry Land Use Money Judgments Small Claims Protection From Abuse Divorce Protection From Harassment	109 n/a n/a 71 351 0 91	118 n/a n/a 48 245 5 74 n/a	92 n/a n/a 59 348 4 62 n/a	82 n/a n/a 44 204 3 66 n/a	82 n/a n/a 27 196 0 81	82 n/a n/a 22 233 23 71 n/a	114 n/a n/a 26 303 19 59 n/a	120 11 1 46 401 36 62 5	147 14 1 59 427 34 66	105 15 0 56 329 32 88 15	132 n/a n/a 69 336 0 105 n/a	133 n/a n/a 57 247 6 79 n/a	1983 64 n/a n/a 30 339 1 60 n/a	74 n/a n/a 18 174 2 56 n/a	75 n/a n/a 13 223 0 68 n/a	59 n/a n/a 7 206 15 67 n/a	84 n/a n/a 22 278 13 67 n/a	113 10 0 27 332 33 67 4	125 15 0 39 393 32 70	102 18 1 32 298 31 85	
LINCOLN General Civil Forcible Entry Land Use Money Judgments Small Claims Protection From Abuse Divorce Protection From Harassment Other Family Matters	109 n/a n/a 71 351 0 91 n/a n/a	118 n/a n/a 46 245 5 74 n/a	92 n/a n/a 59 348 4 62 n/a n/a	82 n/a n/a 44 204 3 66 n/a n/a	82 n/a n/a 27 196 0 81 n/a n/a	82 n/a n/a 22 233 23 71 n/a n/a	114 n/a n/a 26 303 19 59 n/a n/a	120 11 1 46 401 36 62 5	147 14 1 59 427 34 66 14	105 15 0 56 329 32 88 15	132 n/a n/a 69 336 0 105 n/a n/a	133 n/a n/a 57 247 6 79 n/a n/a	1983 64 n/a n/a 30 339 1 60 n/a n/a	74 n/a n/a 18 174 2 56 n/a n/a	75 n/a n/a 13 223 0 68 n/a n/a	59 n/a n/a 7 206 15 67 n/a n/a	84 n/a n/a 22 278 13 67 n/a	113 10 0 27 332 33 67 4	125 15 0 39 393 32 70 14	102 18 1 32 298 31 85 13	
General Civil Forcible Entry Land Use Money Judgments Small Claims Protection From Abuse Divorce Protection From Harassment Other Family Matters Protective Custody	109 n/a n/a 71 351 0 91 n/a n/a	118 n/a n/a 48 245 5 74 n/a n/a	92 n/a n/a 59 348 4 62 n/a n/a	1984 82 n/a n/a 44 204 3 66 n/a n/a	82 n/a n/a 27 196 0 81 n/a n/a	82 n/a n/a 22 233 23 71 n/a n/a	114 n/a n/a 26 303 19 59 n/a n/a	120 11 1 46 401 36 62 5 27 6	147 14 1 59 427 34 66 14 21	105 15 0 56 329 32 88 15 21	132 n/a n/a 69 336 0 105 n/a n/a	133 n/a n/a 57 247 6 79 n/a n/a	1983 64 n/a n/a 30 339 1 60 n/a n/a	74 n/a n/a 18 174 2 56 n/a n/a n/a	1985 75 n/a n/a 13 223 0 68 n/a n/a n/a	59 n/a n/a 7 206 15 67 n/a n/a	84 n/a n/a 22 278 13 67 n/a n/a	113 10 0 27 332 33 67 4 5	125 15 0 39 393 32 70 14 14	102 18 1 32 298 31 85 13 9	
LINCOLN General Civil Forcible Entry Land Use Money Judgments Small Claims Protection From Abuse Divorce Protection From Harassment Other Family Matters	109 n/a n/a 71 351 0 91 n/a n/a	118 n/a n/a 46 245 5 74 n/a	92 n/a n/a 59 348 4 62 n/a n/a	82 n/a n/a 44 204 3 66 n/a n/a	82 n/a n/a 27 196 0 81 n/a n/a	82 n/a n/a 22 233 23 71 n/a n/a	114 n/a n/a 26 303 19 59 n/a n/a	120 11 1 46 401 36 62 5	147 14 1 59 427 34 66 14	105 15 0 56 329 32 88 15	132 n/a n/a 69 336 0 105 n/a n/a	133 n/a n/a 57 247 6 79 n/a n/a	1983 64 n/a n/a 30 339 1 60 n/a n/a	74 n/a n/a 18 174 2 56 n/a n/a	75 n/a n/a 13 223 0 68 n/a n/a	59 n/a n/a 7 206 15 67 n/a n/a	84 n/a n/a 22 278 13 67 n/a	113 10 0 27 332 33 67 4	125 15 0 39 393 32 70 14	102 18 1 32 298 31 85 13	
General Civil Forcible Entry Land Use Money Judgments Small Claims Protection From Abuse Divorce Protection From Harassment Other Family Matters Protective Custody	109 n/a n/a 71 351 0 91 n/a n/a	118 n/a n/a 48 245 5 74 n/a n/a	92 n/a n/a 59 348 4 62 n/a n/a 0	82 n/a n/a 44 204 3 66 n/a n/a n/a	82 n/a n/a 27 196 0 81 n/a n/a	82 n/a n/a 22 233 23 71 n/a n/a n/a	114 n/a n/a 26 303 19 59 n/a n/a 0	120 11 1 46 401 36 62 5 27 6	147 14 1 59 427 34 66 14 21 13	105 15 0 56 329 32 88 15 21 17 0	132 n/a n/a 69 336 0 105 n/a n/a	133 n/a n/a 57 247 6 79 n/a n/a n/a	1983 64 n/a n/a 30 339 1 60 n/a n/a 0	74 n/a n/a 18 174 2 56 n/a n/a 0	75 n/a n/a 13 223 0 68 n/a n/a n/a 0	59 n/a n/a 7 206 15 67 n/a n/a n/a	84 n/a n/a 22 278 13 67 n/a n/a n/a	113 10 0 27 332 33 67 4 5	125 15 0 39 393 32 70 14 14 9	102 18 1 32 298 31 85 13 9	
LINCOLN General Civil Forcible Entry Land Use Money Judgments Small Claims Protection From Abuse Divorce Protection From Harassment Other Family Matters Protective Custody Mental Health	109 n/a n/a 71 351 0 91 n/a n/a 0	118 n/a n/a 48 245 5 74 n/a n/a	92 n/a n/a 59 348 4 62 n/a n/a	1984 82 n/a n/a 44 204 3 66 n/a n/a	82 n/a n/a 27 196 0 81 n/a n/a	82 n/a n/a 22 233 23 71 n/a n/a	114 n/a n/a 26 303 19 59 n/a n/a	120 11 1 46 401 36 62 5 27 6	147 14 1 59 427 34 66 14 21	105 15 0 56 329 32 88 15 21	132 n/a n/a 69 336 0 105 n/a n/a	133 n/a n/a 57 247 6 79 n/a n/a	1983 64 n/a n/a 30 339 1 60 n/a n/a	74 n/a n/a 18 174 2 56 n/a n/a n/a	1985 75 n/a n/a 13 223 0 68 n/a n/a n/a	59 n/a n/a 7 206 15 67 n/a n/a	84 n/a n/a 22 278 13 67 n/a n/a	113 10 0 27 332 33 67 4 5	125 15 0 39 393 32 70 14 14	102 18 1 32 298 31 85 13 9	
LINCOLN General Civil Forcible Entry Land Use Money Judgments Small Claims Protection From Abuse Divorce Protection From Harassment Other Family Matters Protective Custody Mental Health	109 n/a n/a 71 351 0 91 n/a n/a 0	118 n/a n/a 48 245 5 74 n/a n/a	92 n/a n/a 59 348 4 62 n/a n/a 0	82 n/a n/a 44 204 3 66 n/a n/a n/a	82 n/a n/a 27 196 0 81 n/a n/a	82 n/a n/a 22 233 23 71 n/a n/a n/a	114 n/a n/a 26 303 19 59 n/a n/a 0	120 11 1 46 401 36 62 5 27 6 0	147 14 1 59 427 34 66 14 21 13 0	105 15 0 56 329 32 88 15 21 17 0	132 n/a n/a 69 336 0 105 n/a n/a 0	133 n/a n/a 57 247 6 79 n/a n/a 0	1983 64 n/a n/a 30 339 1 60 n/a n/a 0	74 n/a n/a 18 174 2 56 n/a n/a 0	75 n/a n/a 13 223 0 68 n/a n/a n/a 0 379	59 n/a n/a 7 206 15 67 n/a n/a n/a 0	84 n/a n/a 22 278 13 67 n/a n/a 0	113 10 0 27 332 33 67 4 5 4 0	125 15 0 39 393 32 70 14 14 9 0	102 16 1 32 298 31 85 13 9 13	
General Civil Forcible Entry Land Use Money Judgments Small Claims Protection From Abuse Divorce Protection From Harassment Other Family Matters Protective Custody Mental Health	109 n/a n/a 71 351 0 91 n/a n/a 0	118 n/a n/a 46 245 5 74 n/a n/a 0	92 n/a n/a 59 348 4 62 n/a n/a 0 565	82 n/a n/a 44 204 3 66 n/a n/a n/a 0 399	82 n/a n/a 27 196 0 81 n/a n/a 0	82 n/a n/a 22 233 71 n/a n/a n/a 0	114 n/a n/a 26 303 19 59 n/a n/a 0	120 11 1 46 401 36 62 5 27 6 0	147 14 1 59 427 34 66 14 21 13 0	105 15 0 56 329 32 88 15 21 17 0	132 n/a n/a 69 336 0 105 n/a n/a n/a 0 642	133 n/a n/a 57 247 6 79 n/a n/a 0	1983 64 n/a 30 339 1 60 n/a n/a 0 494	74 n/a n/a 18 174 2 56 n/a n/a n/a n/a 174 2 16 174 16	75 n/a n/a 13 223 0 68 n/a n/a 0 379 12	59 n/a n/a 7 206 15 67 n/a n/a n/a 0 354	84 n/a n/a 22 278 13 67 n/a n/a 0	113 10 0 27 332 33 67 4 5 4 0	125 15 0 39 393 32 70 14 14 9 0	102 16 1 32 298 31 85 13 9 13 0	
General Civil Forcible Entry Land Use Money Judgments Small Claims Protection From Abuse Divorce Protection From Harassment Other Family Matters Protective Custody Mental Health Sub Total Juvenile	109 n/a n/a 71 351 0 91 n/a n/a 0 822	118 n/a n/a 46 245 5 74 n/a n/a 0	92 n/a n/a 59 348 4 62 n/a n/a 0	82 n/a n/a 44 204 3 66 n/a n/a 0	82 n/a n/a 27 196 0 81 n/a n/a 0	82 n/a n/a 22 233 71 n/a n/a 0	114 n/a n/a 26 303 19 59 n/a n/a 0 521	120 11 1 46 401 36 62 5 27 6 0 715	147 14 1 59 427 34 66 14 21 13 0 796	105 15 0 56 329 32 88 15 21 17 0	132 n/a n/a 69 336 0 105 n/a n/a 0 642	133 n/a n/a 57 247 6 79 n/a n/a 0 522 31	1983 64 n/a n/a 30 339 1 60 n/a n/a 0 494	74 n/a n/a 18 174 2 56 n/a n/a n/a 18 174 2 56 n/a n/a 18 174 16 34	75 n/a n/a 13 223 0 68 n/a n/a n/a 0 379 12 22	59 n/a n/a 7 206 15 67 n/a n/a 0 354	84 n/a n/a 22 278 13 67 n/a n/a 0 464	113 10 0 27 332 33 67 4 5 4 0	125 15 0 39 393 32 70 14 14 9 0	102 16 1 32 298 31 85 13 9 13 0	
General Civil Forcible Entry Land Use Money Judgments Small Claims Protection From Abuse Divorce Divorce Protection From Harassment Other Family Matters Protective Custody Mental Health Sub Total Juvenile Criminal A,B,C	109 n/a n/a 71 351 0 91 n/a n/a 0 622	118 n/a n/a 46 245 5 74 n/a n/a n/a 0 488 28 36	92 n/a n/a 59 348 4 62 n/a n/a 0 565	82 n/a 144 204 3 86 n/a n/a n/a 0 399	82 n/a n/a 27 196 0 81 n/a n/a 0 386	82 n/a n/a 22 233 71 n/a n/a 0 431	114 n/a n/a 26 303 19 59 n/a n/a 0 521 4 34	120 11 1 46 401 36 62 5 27 6 0 715	147 14 1 59 427 34 66 14 21 13 0 796 35 35 285	105 15 0 56 329 32 88 15 21 17 0 678	132 n/a n/a 69 336 0 105 n/a n/a 0 642 23 20 390	133 n/a n/a 57 247 6 79 n/a n/a 0 522 31 38 484	1983 64 n/a 30 339 1 60 n/a n/a 0 494	74 n/a n/a 18 174 2 56 n/a n/a n/a n/a 18 174 2 56 n/a n/a 18 17 16 34 317	75 n/a n/a 13 223 0 68 n/a n/a n/a 0 379 12 22 258	59 n/a n/a 7 206 15 67 n/a n/a n/a 2 0 354 9 28 310	84 n/a n/a 22 278 13 67 n/a n/a 0 464	113 10 0 27 332 33 67 4 5 4 0 595	125 15 0 39 393 32 70 14 14 14 17 39 272	102 16 1 32 298 31 85 13 9 13 0	
General Civil Forcible Entry Land Use Money Judgments Small Claims Protection From Abuse Divorce Protection From Harassment Other Family Matters Protective Custody Mental Health Sub Total Juvenile Criminal A,B,C Criminal D,E	109 n/a n/a 71 351 0 91 n/a n/a n/a 14 394	118 n/a n/a 46 245 5 74 n/a n/a 0 488 28 36 493	92 n/a n/a 59 348 4 62 n/a n/a n/a 123 277	82 n/a n/a 44 204 3 66 n/a n/a n/a 0 399 14 33 350	82 n/a n/a 27 196 0 81 n/a n/a 0 386	82 n/a n/a 22 233 71 n/a n/a 0 431	114 n/a n/a 26 303 19 59 n/a n/a 0 521	120 11 1 46 401 36 62 5 27 6 0 715	147 14 1 59 427 34 66 14 21 13 0 796	105 15 0 56 329 32 88 15 21 17 0	132 n/a n/a 69 336 0 105 n/a n/a 0 642	133 n/a n/a 57 247 6 79 n/a n/a 0 522 31	1983 64 n/a n/a 30 339 1 60 n/a n/a 0 494	74 n/a n/a 18 174 2 56 n/a n/a n/a 18 174 2 56 n/a n/a 18 174 16 34	75 n/a n/a 13 223 0 68 n/a n/a n/a 0 379 12 22	59 n/a n/a 7 206 15 67 n/a n/a 0 354	84 n/a n/a 22 278 13 67 n/a n/a 0 464	113 10 0 27 332 33 67 4 5 4 0	125 15 0 39 393 32 70 14 14 9 0	102 16 1 32 298 31 85 13 9 13 0	
General Civil Forcible Entry Land Use Money Judgments Small Claims Protection From Abuse Divorce Protection From Harassment Other Family Matters Protective Custody Mental Health Sub Total Juvenile Criminal A,B,C Criminal D,E	109 n/a n/a 71 351 0 91 n/a n/a n/a 14 394	118 n/a n/a 46 245 5 74 n/a n/a 0 488 28 36 493	92 n/a n/a 59 348 4 62 n/a n/a n/a 123 277	82 n/a n/a 44 204 3 66 n/a n/a n/a 0 399 14 33 350	82 n/a n/a 27 196 0 81 n/a n/a 0 386	82 n/a n/a 22 233 71 n/a n/a 0 431	114 n/a n/a 26 303 19 59 n/a n/a 0 521 4 34	120 11 1 46 401 36 62 5 27 6 0 715	147 14 1 59 427 34 66 14 21 13 0 796 35 35 285 681	105 15 0 56 329 32 88 15 21 17 0 678	132 n/a n/a 69 336 0 105 n/a n/a n/a 0 642 23 20 390 271	133 n/a n/a 57 247 6 79 n/a n/a 0 522 31 38 484 402	1983 64 n/a n/a 30 339 1 60 n/a n/a n/a 0 494 11 21 293 400	74 n/a n/a 18 174 2 56 n/a n/a n/a 0 324 16 34 317 461	75 n/a n/a 13 223 0 68 n/a n/a 0 379 12 22 258 390	59 n/a n/a n/a 206 15 67 n/a n/a n/a 0 354 9 28 310 486	84 n/a n/a 22 278 13 67 n/a n/a n/a 26 464 4 26 331 619	113 10 27 332 33 67 4 5 4 0 595 28 263 610	125 15 0 39 393 32 70 14 14 9 0 711 17 39 272 615	102 16 1 32 298 31 85 13 9 13 0	
General Civil Forcible Entry Land Use Money Judgments Small Claims Protection From Abuse Divorce Protection From Harassment Other Family Matters Protective Custody Mental Health Sub Total Juvenile Criminal A,B,C Criminal D,E Traffic Criminal	109 n/a n/a n/a 711 351 0 91 n/a n/a n/a 0 622 30 14 394 292	118 n/a n/a 48 245 5 74 n/a n/a 0 488 28 36 493 425	92 n/a n/a 59 348 4 62 n/a n/a 0 565 11 23 277 407	1984 82 n/a 1/4 204 3 66 n/a n/a 0 399 14 33 350 495	82 n/a n/a 27 196 0 81 n/a n/a 0 386 18 21 307 483	82 n/a n/a 22 233 71 n/a n/a 0 431 8 33 349	114 n/a n/a 26 303 19 59 n/a n/a 0 521 4 34 377 701	120 11 1 46 401 36 62 5 27 6 0 715	147 14 1 59 427 34 66 14 21 13 0 796 35 35 285	105 15 0 56 329 32 88 15 21 17 0 678	132 n/a n/a 69 336 0 105 n/a n/a 0 642 23 20 390	133 n/a n/a 57 247 6 79 n/a n/a 0 522 31 38 484	1983 64 n/a 30 339 1 60 n/a n/a 0 494	74 n/a n/a 18 174 2 56 n/a n/a n/a n/a 18 174 2 56 n/a n/a 18 17 16 34 317	75 n/a n/a 13 223 0 68 n/a n/a n/a 0 379 12 22 258	59 n/a n/a 7 206 15 67 n/a n/a n/a 2 0 354 9 28 310	84 n/a n/a 22 278 13 67 n/a n/a 0 464	113 10 0 27 332 33 67 4 5 4 0 595	125 15 0 39 393 32 70 14 14 14 17 39 272	102 16 1 32 298 31 85 13 9 13 0	
General Civil Forcible Entry Land Use Money Judgments Small Claims Protection From Abuse Divorce Protection From Harassment Other Family Matters Protective Custody Mental Health Sub Total Juvenile Criminal A,B,C Criminal D,E Traffic Criminal	109 n/a n/a n/a 711 351 0 91 n/a n/a n/a 0 622 30 14 394 292	118 n/a n/a 48 245 5 74 n/a n/a 0 488 28 36 493 425	92 n/a n/a 59 348 4 62 n/a n/a 0 565 11 23 277 407	1984 82 n/a 1/4 204 3 66 n/a n/a 0 399 14 33 350 495	82 n/a n/a 27 196 0 81 n/a n/a 0 386 18 21 307 483	82 n/a n/a 22 233 71 n/a n/a 0 431 8 33 349	114 n/a n/a 26 303 19 59 n/a n/a 0 521 4 34 377 701	120 11 146 401 36 62 5 27 6 0 715 29 263 698	147 14 1 59 427 34 66 14 21 13 0 796 35 35 285 681	105 15 0 56 329 32 88 15 21 17 0 678 17 46 369 665	132 n/a 69 336 0 105 n/a n/a 0 642 23 20 390 271	133 n/a n/a 57 247 6 79 n/a n/a 0 522 31 38 484 402	1983 64 n/a 30 339 1 60 n/a n/a 0 494 11 21 293 400	74 n/a n/a 18 174 2 56 n/a n/a n/a 0 324 16 34 317 461 828	1985 75 n/a 13 223 0 68 n/a n/a 0 379 12 22 258 390 882	59 n/a n/a 7 206 15 67 n/a n/a 0 354 9 28 310 466 813	84 n/a n/a 22 278 13 67 n/a n/a 0 464 4 26 331 619	113 10 0 27 332 33 67 4 5 4 0 595 28 263 610	125 15 0 39 393 32 70 14 14 9 0 711 17 39 272 615	102 18 1 32 298 31 85 13 9 13 0 600 17 34 314 666	
General Civil Forcible Entry Land Use Money Judgments Small Claims Protection From Abuse Divorce Divorce Protection From Harassment Other Family Matters Protective Custody Mental Health Sub Total Juvenile Criminal A,B,C Criminal D,E Traffic Criminal	109 n/a n/a 71 351 0 91 n/a n/a n/a n/a 14 394 292 730	118 n/a n/a 48 245 5 74 n/a n/a n/a 0 488 28 36 493 425 982	92 n/a n/a 59 348 4 62 n/a n/a 0 565 11 23 277 407 718	1984 82 n/a 44 204 3 66 n/a n/a 0 399 14 33 350 495	82 n/a 27 196 0 81 n/a n/a 0 386 18 21 307 483	82 n/a n/a 22 233 71 n/a n/a 0 431 8 33 349 495	114 n/a n/a 26 303 19 59 n/a n/a n/a 0 521 4 377 701 1,116	120 11 1 46 401 36 62 5 27 6 0 715	147 14 1 59 427 34 66 14 21 13 0 796 35 35 285 681	105 15 0 56 329 32 88 15 21 17 0 678	132 n/a n/a 69 336 0 105 n/a n/a n/a 0 642 23 20 390 271	133 n/a n/a 57 247 6 79 n/a n/a 0 522 31 38 484 402	1983 64 n/a n/a 30 339 1 60 n/a n/a n/a 0 494 11 21 293 400	74 n/a n/a 18 174 2 56 n/a n/a n/a 0 324 16 34 317 461	75 n/a n/a 13 223 0 68 n/a n/a 0 379 12 22 258 390	59 n/a n/a n/a 206 15 67 n/a n/a n/a 0 354 9 28 310 486	84 n/a n/a 22 278 13 67 n/a n/a n/a 26 464 4 26 331 619	113 10 27 332 33 67 4 5 4 0 595 28 263 610	125 15 0 39 393 32 70 14 14 9 0 711 17 39 272 615	102 16 1 32 298 31 85 13 9 13 0	
General Civil Forcible Entry Land Use Money Judgments Small Claims Protection From Abuse Divorce Divorce Protection From Harassment Other Family Matters Protective Custody Mental Health Sub Total Juvenile Criminal A,B,C Criminal D,E Traffic Criminal	109 n/a n/a 71 351 0 91 n/a n/a n/a n/a 14 394 292 730	118 n/a n/a 48 245 5 74 n/a n/a n/a 0 488 28 36 493 425 982	92 n/a n/a 59 348 4 62 n/a n/a 0 565 11 23 277 407 718	1984 82 n/a 44 204 3 66 n/a n/a 0 399 14 33 350 495	82 n/a 27 196 0 81 n/a n/a 0 386 18 21 307 483	82 n/a n/a 22 233 71 n/a n/a 0 431 8 33 349 495	114 n/a n/a 26 303 19 59 n/a n/a n/a 0 521 4 377 701 1,116	120 11 146 401 36 62 5 27 6 0 715 29 263 698	147 14 1 59 427 34 66 14 21 13 0 796 35 35 285 681	105 15 0 56 329 32 88 15 21 17 0 678 17 46 369 665	132 n/a n/a 69 336 0 105 n/a n/a 0 642 23 20 390 271 704 2,038	133 n/a n/a 57 247 6 79 n/a n/a 0 522 31 38 484 402 955	1983 64 n/a 30 339 1 60 n/a n/a n/a 21 293 400 725	74 n/a n/a 18 174 2 56 n/a n/a n/a n/a 16 34 317 461 828 1,854	1985 75 n/a n/a 13 223 0 68 n/a n/a n/a 0 379 12 22 258 390 682 1,807	59 n/a n/a 7 206 15 67 n/a n/a 0 354 9 28 310 466 813 1,710	84 n/a n/a 22 278 13 67 n/a n/a 0 464 4 26 331 619 980 2,142	113 10 0 27 332 33 67 4 5 4 0 595 28 263 610 929 2,650	125 15 0 39 393 32 70 14 14 19 0 711 17 39 272 615 943 2,558	102 18 1 32 298 31 85 13 9 13 0 600 17 34 314 666	
General Civil Forcible Entry Land Use Money Judgments Small Claims Protection From Abuse Divorce Protection From Harassment Other Family Matters Protective Custody Mental Health Sub Total Juvenile Criminal A,B,C Criminal D,E Traffic Criminal Sub Total Civil Violations/Traffic Inf.	109 n/a n/a 71 1351 0 91 n/a n/a n/a 0 622 30 14 394 292 730 2,009	118 n/a n/a 48 245 5 74 n/a n/a n/a n/a 28 36 493 425 982 1,804	92 n/a n/a 59 348 4 62 n/a n/a n/a 0 565 11 23 277 407 718 1,885	1984 82 n/a 1/4 204 3 66 n/a n/a 0 399 14 33 350 495 892	82 n/a n/a 27 196 0 81 n/a n/a 0 386 18 21 307 483 629	82 n/a n/a 22 233 71 n/a n/a 0 431 8 33 349 495 885	114 n/a n/a 26 303 19 59 n/a n/a 0 521 4 34 377 701 1,116 2,073	120 11 1 46 401 36 62 5 27 6 0 715 29 263 698 1,019 2,639	147 14 1 59 427 34 66 14 21 13 0 796 35 285 661 1,016 2,514	105 15 0 56 329 32 88 15 21 17 0 678 17 46 369 665	132 n/a 69 336 0 105 n/a n/a 0 642 23 20 390 271	133 n/a n/a 57 247 6 79 n/a n/a 0 522 31 38 484 402	1983 64 n/a 30 339 1 60 n/a n/a 0 494 11 21 293 400	74 n/a n/a 18 174 2 56 n/a n/a n/a 0 324 16 34 317 461 828	1985 75 n/a 13 223 0 68 n/a n/a 0 379 12 22 258 390 882	59 n/a n/a 7 206 15 67 n/a n/a 0 354 9 28 310 466 813	84 n/a n/a 22 278 13 67 n/a n/a 0 464 4 26 331 619	113 10 0 27 332 33 67 4 5 4 0 595 28 263 610	125 15 0 39 393 32 70 14 14 9 0 711 17 39 272 615	102 18 1 32 298 31 85 13 9 13 0 600 17 34 314 666	

DICTORT VIII											1							•	TAB	LE DC-4
DISTRICT XIII				FILINGS							J		DIS	POSITIOI	45					(con't.)
MILLINOCKET	1981	1982	1983	1984	1985	1968	1987	1988	FY'89	FY'90	1981	1952	1983	1984	1985	1986	1987	1988	EY'89	FY'90
General Civil	114	118	118	107	76	.69	149	90	124	122	123	156	138	121	108	89	128	74	- 97	105
Forcible Entry	n/a	n/a	n/a	n/a	n/a	" n/a-	n/a	12	14	8	n/a	n/a	n/a	n/a	n/a	n/a	n/a	9	7	.03
Land Use	n/a	n/a	n/a	n/a	n/a	n/a	n/a	0	0	Ö	n/a	n/a	n/a	n/a	n/a	n/a	n/a	0	ń	0
Money Judgments	81	73	55	44	47	22	39	43	60	81	203	93	69	45	62	26	49	49	53	77
Small Claims	255	232	162	161	195	157	215	139	155	450	296	247	186	153	185	159	238	128	145	401
Protection From Abuse	0	4	18	20	19	25	17	38	41	21	1 0	3	16	18	12	18	13	35	39	
Divorce	75	58	80	83	68	71	65	63	67	68	121	107	88	75	60	65	71			22
Protection From Harassment	n/a	n/a	n/a	n/a	n/a	n/a	n/a	27	32	23	n/a	n/a	n/a	n/a	n/a	n/a	n/a	81 25	63	84
Other Family Matters	n/a	n/a	n/a	n/a	n/a	n/a	n/a	29	22	22	n/a	n/a	n/a	n/a	n/a	n/ac			30	24
Protective Custody	n/a	n/a	n/a	n/a	n/a	n/a	n/a	13	16	- 6	n/a	n/a	n/a	n/a	n/a		n/a	9	18	18
Mental Health	0	0	2	1	1	3		.0	.0	9	110	11/.00	2	11/44	11/44	n/a	n/a	1.1.	10	10
		_	_	•	•	•	•		•	2	1 "	·	~	. 1		. 3	U	U	0	2
Sub Total	525	485	435	416	408	347	485	454	531	803	743	606	499	413	428	360	499	421	462	732
Juvenile	71	55	35	1.3	13	39	21	35	37	51	61	68	20	26	13	57	20	41	51	49
Criminal A,B,C	43	22	19	30	31	33	- 36	. 22	24	35	35	25	23	25	22	17	33	21	19	31
Criminal D,E	572	471	837	775	738	485	477	447	449	395	585	593	616	834	820	520	461	428	452	413
Traffic Criminal	690	338	435	325	345	441	581	498	492	507	683	427	410	318	305	336	540	459	471	478
											1			0.0	000		540	403	7/1	7/0
Sub Total	1,376	886	1,126	1,143	1,127	998	1,115	1,002	1,002	988	1,364	1,113	1,069	1,203	1,160	930	1,054	949	993	971
Civil Violations/Traffic Inf.	964	637	863	806	941	1,339	1,516	1,617	1,459	976	1,007	875	784	906	1,009	1,497	1,614	1,645	1,498	1,088
											1								•	-
TOTAL	2,865	2,008	2,424	2,365	2,474	2,684	3,116	3,073	2,992	2,767	3,114	2,594	2,352	2,522	2,597	2,787	3,167	3,015	2,953	2,791
											1									-

	1986	1987	1988	FY'89	FY'90			1986	1987	1988	FY'89	FY'90
DISTRICT 1:												
 Caribou 	19	22	13	15	13		DISTRICT 9:					
 Fort Kent 	(b)	(b)	(b)	(b)	(b)		 Bridgton 	13	11	7	6	5
 Madawaska 	29	13	10	10	17		 Portland 	99	98	92	72	63
 Van Buren 	(b)	(b)	(b)	(b)	(b)		Sub Total	112	109	99	78	68
Sub Total	48	35	23	25	30		DISTRICT 10:					
DISTRICT 2:					*		 Biddeford 	60	45	40	42	25
 Houlton 	18	12	.17	32	21		 Springvale 	34	29	20	18	22
 Presque Isle 	2,5	20	13	14	16		 York 	9	5	4	2	2
Sub Total	43	32	30	46	37			103	79	64	62	49
DISTRICT 3:							DISTRICT 11:					
 Bangor 	80	63	65	83	70	•	 Livermore Falls 	10	3	3	2	1
 Newport 	14	15	10	9	16		 Rumford 	6	12		4.	. 3
Sub Total	94	78	75	92	86		 South Paris 	2	4	5	2	9
DISTRICT 4:							Sub Total	18	19	11	8	13
 Calais 	10	7	10	7	12		DISTRICT 12:					
 Machias 	14	8	13	11	8		 Farmington 	11	7	6	7	8
Sub Total	24	15	23	.18	20		 Skowhegan 	39	25	31	24	22
DISTRICT 5:							Sub Total	50	32	37	31	30
 Bar Harbor 	4	2	3	4	7		DISTRICT 13:					
 Belfast 	15	21	15	18	. 9		 Dover-Foxcroft 	13	2	14	17	21
 Ellsworth 	18	20	19	28	34		 Lincoln 	4	0	6	13	17
Sub Total	. 37	43	37	50	50		 Millinocket 	4	4	13	16	6
DISTRICT 6:							Sub Total	21	6	33	4 6	44
 Bath 	6	9	13	1.8	3							
 Brunswick 	7	3	10	6	1		STATE TOTAL	727	594	554	580	50 õ
 Rockland 	17	8	15	6	13							
 Wiscasset 	11	4	1	2	8		These cases are also				*.	
Sub Total	41	24	39	32	25		"General Civil" in 19			•		
DISTRICT 7:							"protective custody"	category	in 198	8 and F	Y'89-FY	<i>"</i> '90).
 Augusta 	49		21	23			(a) Reflects the num		•			
 Waterville 	27		12	. 15	10		District Court by					
Sub Total	76	69	33	38	32		Services alleging					
DISTRICT 8;							not reflect total i					
 Lewiston 	60		50				protection (excep				complain	ts
Sub Total	60	53	50	54	22		include more than	one ch	nild per i	family.		

(b) These courts handle only criminal caseload.

												% CHG.
		1981	1982	1983	<u> 1984</u>	<u>1985</u>	1986	1987	1988	FY'89	FY'90	<u>'89-'90</u>
DISTRICT 1:	Caribou	867	1,037	770	659	656	843	766	907	1,109	962	-13.3
	Fort Kent	652	490	598	486	653	543	556	569	513	368	-28.3
	Madawaska (g)	293	302	227	235	414	466	408	368	382	295	-22.8
	Van Buren (g)	207	128	58	51	116	152	96	73	116	160	37.9
	Sub Total	2,019	1,957	1,653	1,431	1,839	2,004	1,826	1,917	2,120	1,785	-15.8
DISTRICT 2:	Houlton (c)	2,274	1,866	1,689	1,200	1,321	1,596	1,955	2,024	1,912	1,349	-29.4
	Presque Isle	1,185	1,200	1,197	1,231	1,055	1,264	1,497	1,244	1,354	1,292	-4.6
	Sub Total	3,459	3,066	2,886	2,431	2,376	2,860	3,452	3,268	3,266	2,641	-19.1
DISTRICT 3:	Bangor	3,230	4,255	3,704	4,717	6,693	8,363	9,036	7,576	7,377	7,398	0.3
	Newport	1,198	1,238	87.3	1,350	1,409	1,704	2,854	3,252	3,242	2,911	-10.2
	Sub Total	4,428	5,493	4,577	6,067	8,102	10,067	11,890	10,828	10,619	10,309	-2.9
DISTRICT 4:	Calais	633	674	1,002	863	897	832	858	1,366	1,596	1,788	12.0
	Machias	423	975	1,052	735	629	951	1,334	1,121	1,299	1,160	-10.7
	Sub Total	1,056	1,649	2,054	1,598	1,526	1,783	2,192	2,487	2,895	2,948	1.8
DISTRICT 5:	Bar Harbor	374	406	345	346	625	560	626	754	983	808	-17.8
	Belfast	1,523	1,613	1,218	914	1,289	1,171	2,218	1,841	2,100	1,542	-26.6
	Ellsworth	2,082	3,257	2,735	2,364	2,117	2,476	2,768	2,868	3,111	3,232	3.9
	Sub Total	3,979	5,276	4,298	3,624	4,031	4,207	5,612	5,463	6,194	5,582	-9.9
DISTRICT 6:	Bath	2,403	1,970	2,920	1,917	1,818	1,614	2,194	2,180	2,244	2,190	-2.4
	Brunswick	3,741	4,245	3,783	3,586	3,052	3,406	4,157	5,664	5,069	4,064	-19.8
	Rockland	1,500	1,522	1,089	1,419	1,557	1,335	1,876	1,617	1,671	1,752	4.8
	Wiscasset	1,572	1,363	1,390	1,162	1,234	1,285	1,679	1,575	1,493	1,363	-8.7
	Sub Total	9,216	9,100	9,182	8,084	7,661	7,640	9,906	11,036	10,477	9,369	-10.6

Waivers are disposed cases in which the defendant waives a court appearance in favor of paying a fine. The bulk of these waivers are for civil violations and traffic infraction cases, but some sea and shore, and fish and game waivers are also included.

Footnotes appear at the end of this section.

DISTRICT COURT-WAIVERS

DISTRICT CO	URT-WAIVERS										TA	BLE DC-6 (con't.) % CHG.
		1981	1982	1983	1984	1985	1986	1987	1988	FY'89	FY'90	<u>'89-'90</u>
DISTRICT 7:	Augusta (g)	6,081	5,405	2,429	2,922	8,027	8,818	9,377	7,885	6,944	6,009	-13.5
	Waterville Sub Total	518 6,599	1,860 7,265	2,205 4,634	2,642 5,564	4,451 12,478	4,769 13,587	4,313 13,690	3,982 11,867	4,243 11,187	3,318 9,327	-21.8 -16.6
DISTRICT 8:	Lewiston Sub Total	4,758 4,758	4,939 4,939	5,373 5,373	6,043 6,043	8,171 8,171	7,167 7,167	8,147 8,147	7,437 7,437	6,521 6,521	6,058 6,058	-7.1 -7.1
DISTRICT 9:	Bridgton	987	1,223	1,401	1,332	872	1,039	1,985	2,532	2,460	2,818	14.6
	Portland (g) Sub Total	18,375 19,362	19,237 20,460	7,021 8,422	16,977 18,309	20,174 21,046	27,568 28,607	27,295 29,280	31,622 34,154	30,983 33,443	28,374 31,192	-8.4 -6.7
DISTRICT 10:		6,795 2,421	5,813 2,302	6,003 2,641	6,569 2,560	8,663 2,725	9,679 3,608	11,347 3,897	13,041 3,829	13,438 3,475	10,198 3,568	-24.1 2.7
	Springvale York Sub Total	4,004	3,930 8,115	5,422 8,644	6,326 9,129	7,699 11,388	7,212 13,287	9,456 15,244	10,024 26,894	10,035 26,948	10,071 23,837	0.4 -11.5
		9,216		· .					7 .	·		
DISTRICT 11:	Livermore Falls Rumford	381 779	544 989	500 936	552 751	606 781	545 881	627	806 1,064	840 1,255	707 1,287	-15.8 2.5
	South Paris	488	422	455	494	452	552	550	763	846	654	-22.7
	Sub Total	1,648	1,955	1,891	1,797	1,839	1,978	2,361	2,633	2,941	2,648	-10.0
DISTRICT 12:	•	1,802	1,730	1,696	1,770	1,572	1,472	1,557	1,594	1,675	1,347	-19.6
	Skowhegan Sub Total	2,971 4,773	3,014 4,744	3,037 4,733	2,856 4,626	3,120 4,692	3,196 4,668	2,660 4,217	3,011 4,605	3,056 4,731	2,477 3,824	-18.9 -19.2
DISTRICT 13:	Dover-Foxcroft	415	898	1,057	1,088	1,264	1,367	1,820	1,742	1,741	1,372	-21.2
	Lincoln Millinocket (g)	1,577 711	1,721 544	1,779 930	2,044 1,074	1,997 1,187	1,777 1,313	2,253 1,438	2,352 1,420	2,188 1,218	2,135 792	-2.4 -35.0
	Sub Total	2,703	3,163	3,766	4,206	4,448	4,457	5,511	5,514	5,147	4,300	-16.5
	TOTAL (g)	73,216	77,182	62,113	72,909	89,597	102,312	113,328	128,103	126,489	113,820	-10.0

Footnotes appear at the end of this section.

DISTRICT COURT ELECTRONIC RECORDING DIVISION NUMBER OF TRANSCRIPTIONS:

		1984	1985	1986	1987	1988	FY'89	FY'90
TRANSCRIPTS PREPARED								
Appeal to Superior Court		189	201	188	206	181	203	252
Appeal to Law Court		5	17	16	18	28	27	19
Boundover Cases		30	26	12	28	17	29	32
Reference		135	148	172	175	230	264	303
	TOTAL***	359	392	(a) 388	(a) 427	(a) 456	523	606
Civil		39	39	39	41	68	87	105
Civil Motion		10	12	12	2	1	2	1
Custody - Dept. of Human Services		40	45	44	56	48	51	54
Mental Health		9	4	3	0	4	5	1
Mental Retardation		3	0	0	Ö	0	0	0
Divorce		16	26	30	45	59	65	88
Divorce Motion		24	26	26	41	30	29	28
Small Claim		7	9	12	12	11	14	30
Money Judgment		1	2	5	4	1	5	.4
Civil Sub Total		149	163	171	201	222	258	311
Civil Violation		18	9	5	. 2 ,	11	0	4
Traffic Infraction		23	15	12	13	6	14	15
Civil Viol./Traff. Infr. Sub Total		41	24	17	15	17	14	19
Criminal A-B-C		37	34	21	32	16	35	37
Criminal D-E		114	159	166	161	180	194	210
Juvenile A-B-C		8	12	10	7	-11	15	22
Juvenile D-E		10	· 7 .	. 4	4	10	7	7
Criminal Sub Total**		169	212	201	204	217	251	276
	TOTAL***	359	399	389	420	456	(b) 523	(b) 606

^{** 1984:} Of the 169 criminal transcriptions, 28 were for motions to suppress, 8 were for arraignments and 1 was for bail.

^{** 1985:} Of the 212 criminal transcriptions, 17 were for motions to suppress, 7 were for sentencing, 25 were for arraignments and 4 were for bail.

^{** 1986:} Data not available.

^{** 1987:} Of the 204 criminal transcriptions, 25 were for motions to suppress, 1 was for sentencing, 12 were for arraignments and 1 was for bail.

^{** 1988:} Of 217 criminal transcriptions, 24 were for motions to suppress, 3 were for sentencing, 13 were for arraignments and 1 was for bail.

^{***} Discrepancies in totals result from combining docket numbers, either in request for hearing or when transcription is made.

⁽a) 1986: Of these 388 orders, 54 were of priority nature, and 73 were prepared at state expense.

^{1987:} Of these 427 orders, 97 were of priority nature, and 87 were prepared at state expense.

^{1988:} Of these 456 orders, 97 were of priority nature, and 105 were prepared at state expense.

⁽b) FY'89: 43,228 pages of transcript typed.

FY'90: 51,269 pages of transcript typed.

	1984		1985	i	1986	1	1987		1988		E\(()00		=1//	
	NO. OF	TOTAL	NO. OF	TOTAL	NO. OF	TOTAL	NO. OF	TOTAL	NO. OF	TOTAL	FY'89 NO.OF	TOTAL	FY'90	TOTAL
	TAPES	HOURS	TAPES	HOURS	TAPES	HOURS	TAPES	HOURS	TAPES	HOURS	TAPES	TOTAL	NO. OF	TOTAL
	174 20	1,000,00	174 20	1000	IAFLO	TOUR	IAFES	псопо	IAPES	посно	IAPES	HOURS	TAPES	HOURS
Augusta	197	591	228	684	251	753	319	957	249	747	265	795	303	909
Bangor	226	678	267	801	278	834	304	912	372	1,116	401	1,203	407	1,221
Bar Harbor	26	78	28	84	31	93	31	93	53	159	68	204	55	165
Bath	75	225	89	267	80	240	97	291	125	375	116	348	140	420
Belfast	58	174	77	231	70	210	105	315	129	387	127	381	113	339
Biddeford	105	315	113	339	134	402	155	465	192	576	218	654	223	669
Bridgton	30	90	26	78	21	63	4.0	120	41	123	48	144	71	213
Brunswick	60	180	80	240	57	171	71	213	85	255	93	279	114	342
Calais	40	120	4.4	132	56	168	70	210	68	204	72	216	70	210
Caribou	49	147	48	144	65	195	64	192	64	192	62	186	80	240
Dover-Foxcroft	43	129	73	219	6.8	204	76	228	81	243	80	240	86	258
Ellsworth	62	186	101	303	140	420	158	474	135	405	171	513	173	519
Farmington	100	300	105	315	118	354	123	369	157	471	141	423	133	399
Fort Kent	17	51	17	51	22	66	16	48	9	27	9	27	22	66
Houlton	34	102	40	120	44	132	41	123	61	183	79	237	75	225
Lewiston	238	714	301	903	291	873	299	897	314	942	373	1,119	454	1,362
Lincoln	25	75	30	90	42	126	35	105	37	- 111	53	159	68	204
Livermore Falls	- 11	33	17	51	26	78	25	75	45	135	34	102	38	114
Machias	39	117	35	105	61	183	68	204	70	210	83	249	93	279
Madawaska	28	84	19	57	21	63	34	102	21	63	28	84	34	102
Millinocket	.33	99	42	126	36	108	-33	99	58	174	70	210	57	171
Newport	33	99	39	117	38	114	45	135	65	195	75	225	69	207
Portland	340	1,020	417	1,251	443	1,329	441	1,323	375	1,125	426	1,278	512	1,536
Presque Isle	46	138	47	141	58	174	56	168	58	174	78	234	83	249
Rockland	100	300	99	297	128	384	107	321	124	372	122	366	141	423
Rumford	38	114	40	120	48	144	65	195	81	243	65	195	74	222
Skowhegan	164	492	188	564	220	660	207	621	226	678	254	762	233	699
South Paris	20	60	33	99	34	102	38	114	69	207	55	165	82	246
Springvale	63	189	70	210	71	213	70	210	98	294	109	327	135	405
Van Buren	11	33	3	9	5	15	3	9	2	6	2	6	- 5	15
Waterville	102	306	123	369	132	396	130	390	156	468	166	498	181	543
Wiscasset York	85	255	120	360	110	330	122	366	103	309	88	264	101	303
	67	201	76	228	72	216	88	264	96	288	85	255	1.04	312
Augusta Men.Hith.Inst. Bangor Men.Hith.Inst.	86	258	21	63	94	282	23	69	77	231	75	225	70	210
Pineland Center	25 27	75	100	300	19	57	83	249	17	51	18	54	16	48
i illelatiu Cettlet	21	81	26	78	25	75	24	72	27	81	24	72	34	102
STATE TOTAL	2,703	8,109	3,182	9,546	3,409	10,227	3,666	10,998	3,940	11,820	4,233	12,699	4,649	13,947

DISTRICT COURT CASE TYPE DEFINITIONS

GENERAL CIVIL: Includes all civil cases not separated out below, including reciprocal cases. Does not include civil violations which were formerly considered criminal cases.

FORCIBLE ENTRY: Includes all forcible entry and detainer cases.

LAND USE: Includes all land use cases under M.R.Civ.P.80K; applications for administrative inspection warrants under M.R.Civ.P.80E; and applications for survey and test warrants under M.R.Civ.P.80J.

MONEY JUDGMENTS: Includes disclosure cases involving the collection of civil judgments, but does not include small claims disclosures.

SMALL CLAIMS: Includes only small claims cases, does not include small claims disclosures.

<u>PROTECTION FROM ABUSE</u>: Includes protection from abuse cases under 19 M.R.S.A., Chapter 14.

<u>DIVORCE</u>: Includes all divorce cases, including foreign divorce judgments filed under the Uniform Child Custody Jurisdiction Act (19 M.R.S.A. §816) and under the Uniform Enforcement of Foreign Judgments Act (14 M.R.S.A. §8003, §8004).

<u>PROTECTION FROM HARASSMENT</u>: Includes all protection from harassment cases under 5 M.R.S.A., Chapter 337-A.

OTHER FAMILY MATTERS: Includes child support (19 M.R.S.A. §214), judicial separation (19 M.R.S.A. §581), annulment (19 M.R.S.A. §632), settlement of claims of infant plaintiffs (M.R.Civ.P.17A), paternity, marriage waivers, emancipation and URESA cases.

PROTECTIVE CUSTODY: Includes all protective custody cases and medical treatment proceedings under Title 22.

MENTAL HEALTH: Includes all mental health cases under Title 34-B such as petitions for commitment to a mental hospital, commitment to a mental retardation facility: and sterilization applications.

JUVENILE: Includes all offenses committed by juveniles.

CRIMINAL A.B.C: Includes all crimes classified as murder, A, B, or C. (Such offenses committed by juveniles are included in the "juvenile" category).

<u>CRIMINAL D.E</u>: Includes all Title 17A crimes classified as D or E, plus all other non-traffic criminal offenses such as Fish and Game, and Marine Resources. Does not include Title 29 violations. Does not include civil drug violations. (Such offenses committed by juveniles are included in the "juvenile" category).

TRAFFIC CRIMINAL: Includes all Title 28 and 29 Class D or E non-infraction traffic offenses such as Criminal OUI, Driving After Suspension, and Reckless Driving. Also includes PUC cases. (Such offenses committed by juveniles are included in the "juvenile" category).

<u>CIVIL VIOLATIONS AND TRAFFIC INFRACTIONS</u>: Includes all traffic infractions and those civil violations which have received a criminal docket number and which are punishable by fine, such as municipal ordinances, possession of a usable amount of marijuana, possession or transportation of liquor by minors, and dogs running at large. (Such offenses committed by juveniles are included in the "juvenile" category).

DISTRICT COURT FOOTNOTES

- (a) In **Van Buren** District Court, estimates were provided for 1981 filings and 1981-1982 dispositions.
- (b) Not used.
- (c) In **Houlton** District Court, estimates have been provided for 1982 traffic criminal and criminal D-E dispositions, and all waivers.
- (d) In **Belfast** District Court, estimates have been provided for 1982 criminal A-B-C and criminal D-E filings.
- (e) In **Bridgton** District Court during 1982, some cases were erroneously recorded as "criminal D-E" cases when they should have been "traffic criminal" cases.
- (f) In **Portland** District Court, the criminal A-B-C dispositions for 1982 included 345 cases which remained pending because they were not dismissed by the District Attorney when they resulted in indictments in the Superior Court.
- (g) Waivers data were incomplete during 1983 as follows:

Madawaska: No waivers reported in October.

Van Buren: No waivers reported from May thru December.

Augusta: No waivers reported from March thru July.

Portland: No waivers reported from March thru October.

Biddeford: No waivers reported in June and August.

Millinocket: No waivers reported in March.

Waivers data were incomplete during 1984 as follows:

Augusta: No waivers reported in July, August, September and December.

APPENDIX IV

CASELOAD STATISTICS

ADMINISTRATIVE COURT

ADMINISTRATIVE COURT CASELOAD STATISTICS

Table AC-1 portrays Administrative Court caseload since 1981. While filings have fluctuated markedly over these years from a low of 285 to a high of 422, FY'90's filings of 357 are 11% higher than the 1981 level. The vast majority of this court's caseload originates from the Bureau of Liquor Enforcement.

Table AC-2 indicates the considerable amount of time contributed by Administrative Court judges and staff to the hearing of cases for the Superior Court and the District Court.

				F	ILINGS									DISP	OSITIC	NS.			TABLE	AC-1
	1981	1982	1983	1984	1985	1986	1987	1988	FY'89	FY'90	1981	1982	1983	1984	1985	1986	1987	1988	FY'89 F	Y'90
Appeal from Decisions of Bur. of Alcoholic Beverages	-	-	1	-	1	•	1	. 1			-	· <u>-</u>	-	-	1		1	1	-	. .
Appeal from Board of Registration in Medicine	-	•	-	· •	-	-	1	-	-	-	-	-	٠-	- ,	. •		-	-	-	-
Appeal from Decision of D.O.T.	-	1	-	-	-	-	-	-	•		-	-	1	-	-	-	-	-		* .
Appeal from Decision of Liquor Comm.	-	1	-	. 1	, <u>-</u>	-	1	-	1	•	-	1	٠-		.1	. -	1	-	1	-
Appeal from Board of Dental Examiners	-	-	-	-	-	-	-	-	-	1	-	-	-	-	-	-	_		. 🕳	: 1
Appeal from Decision of Real Estate Commission	-	-	-	,	- · ·	-	-	-	-	2	1 -	-	· -		-	-	-	-	-	-
Board of Accountancy	. 1	-	-			-	-	-	7	-	1	**	-	-	-	-	-		-	
Board of Chiropractic Examiners	-	-	· ·	. 1		-	-	-	-	•	-	-	-	.=	.	-	-	-	-	-
Board of Dental Examiners	_ 1	-	1	-	-	-	-	-	₹.	-	-	1	2	-	-	-		*	-	
Board of Examiners of Psychologists	-	1	-	· •		-	-		-	1) -	-	-	-	-	-	-	-	-	-
Board of Registration in Medicine	-	-	1	2	-	4	1	1	· •.	-	-	-	1	1	1	3	-	1	* .	2
Brd.of Regis. of Substance Abuse Counselors	-	-		-		. 1	-	-	•	-	-	-				-	1	-	-	•
Brd. of Trustees of Me.Crim.Justice Academy		-	1	-	-	-	-		•	-	-	-	1	-	-	-	-	-	· .	-
Brd. of Underground Storage Tank Installers	-	-			-		-	-	1	•	-	•			-	-		-	-	1
Bureau of Consumer Credit Protection	-		-	1		<u>-</u>	· -	-			1	<u>-</u>		1				·		-
Bureau of Liquor Enforcement	285	255	318	395	273	348	327	279	350	348			290	403	279	364	299	281	344	369
Bureau of Maine State Police	2	-4	-	-	-	8	2	-	*		3	3	-	-	-	10	2	-		
Citizen Complaint Against a Notary Public	-	· -	-1		-	-	-	-	-	-	-	-	- 1		÷ -			-	-	-
Commissioner of Educational & Cultural Serv.	-	-	-	-	-	-	1	-	-	-	-	-	-	-	-	-	1	-	. •	
Dept. of Environmental Protection	-	-	-	-	-	-	-	-	_	-	1 1	-	-	-		·	-	-	•	-
Department of Human Services	8	7	1	4	2	2	5	2	2	3	2	6	4	3	3	-	3	3	3	. 3
Dept. of Agricultural, Food & Rural Resources	-	-	-	3_		-	-	-	·~	-		-		. •			-	-	•	-
Dept. of Inland Fisheries and Wildlife	-	-	3		-	-	-	-			1 1	5	1	-	-	-	-	-	•	
Dept. of Marine Resources	-	6	-	-	-		-	-	-	~	-	5	1	•		-	-	-	•	-
Dept. of Mental Health & Retardation	-	3	-	- :	-	-	-	-		-	1	-	1	-	-	-	-		-	
Electricians Examining Board	4.0	-	_	. 1 12	-		-	-	2	-	7	- 8	13	11	2		-	-	_	•
Harness Racing Commission	13	8	17	12	-	1	-	-	. 2	-	1 '	8	13	11	2	'	-		. 1	. •
Oil and Solid Fuel Licensing Board	-	-	-	. 1	. •	-	-	-	•	-	1 -	•	•		ı	-	_	-		-
Petition for Review of Board of Veterinary Medicine		_	-	-	-	-	-	-	-		-		-	-	-	-	-	-		·
Petition for Review of Board of Osteopathic Examiner	-		-	-		-	-	-	-	,	1 -	-				•	-		-	•
Real Estate Commission	-	. 1	1	•	1	-	-	•	-	•	-	-		1		•	-	-	. •	
Secretary of State	-	-	-	-		-		-	•	•	1 :		- 4	2	-	-		-	-	-
State Board of Nursing	. 1	-	2	1	-	-	1			•	1 '	-	. 2	2	-	-	-		.1	
Superintendent of Insurance	•	-	- 2	1	1		•	•	•	-	1 -	-	. 2	. 3	. !	-	-	•	-	1
TOTAL	311	285	349	422	278	364	341	283	357	357	298	307	320	424	290	378	309	286	350	377

	1986 Hearings Held	1986 Cases Disposed	1987 Hearings Held	1987 Cases Disposed	1988 Hearings Held	1988 Cases Disposed	F Y'89 Hearings Held	FY'89 Cases Disposed	F Y'90 Hearings Held	FY'90 Cases Disposed
Divorce	102	91	102	85	77	67	69	69	15	13
Civil	83	52	38	25	51	46	29	30	52	50
Small Claims	15	15	_		, •	-	-	-		<u>-</u>
Disclosures	15	15	-	-	-	-	• .	-[-
Family Abuse	1	1		-	•	-	•	-	•	. •
TOTAL	216	174	140	110	128	113	98	99	67	63

The Administrative Court devoted at least 1-1/2 weeks each month to the hearing of District Court cases.

CUMBERLAND COUNTY SUPERIOR COURT CASES HEARD BY ADMINISTRATIVE COURT JUDGES

	1986 Hearings Held	1986 Cases Disposed	1987 Hearings Held	1987 Cases Disposed	1988 Hearings Held	1988 Cases Disposed	FY'89 Hearings Held	FY'89 Cases Disposed	FY'90 Hearings Held	FY'90 Cases Disposed
Divorce	207	220	301	243	340	312	369	335	355	339
Civil	28	26	16	10	11	7	5	3	• •	5
TOTAL	235	246	317	253	351	319	374	338	355	344

The Administrative Court devoted at least 2 weeks each month to the hearing of Superior Court cases.

NOTE: • The number of hearings reflects the number of times an Administrative Court judge spends one day (or any part of a day) conducting a District Court or Superior Court proceeding.

Example: a single case requiring 3 separate hearings would count as 3; a case in which a hearing consumed 3 consecutive days would count as 3.

• The number of dispositions noted above are included in the number of civil dispositions in Portland District Court and Cumberland County Superior Court.

APPENDIX V

CASELOAD STATISTICS

COURT INEDIATION SERVICE

COURT MEDIATION

During fiscal year 1990 the Court Mediation Service continued its service to the courts and people of Maine and continued a pattern of growth. Small claims, domestic relations and civil litigation matters received mediation as an alternative dispute resolution method.

The Court Mediation Service can mediate only cases pending in the courts. Mediation is mandatory in all contested domestic relations cases in which there are minor children, pursuant to 19 M.R.S.A. § 214, 581, 665, 722, 722A and 752 which includes legal separation, divorce and unmarried parents. The Court may also order parties to mediation in small claims cases pursuant to Small Claims Rules, Rule 5. The Court Mediation Service is overseen by the Court Mediation Committee, pursuant to 4 M.R.S.A. § 18.

The Court Mediation Service is divided into seven regions, each headed by a regional coordinator. There are currently 59 mediators serving the Maine courts. The District Court provides clerical assistance for the Court Mediation Service office and arranges for appropriate facilities in which to hold mediations. Court mediators are independent contractors, receiving per diem fees and travel expenses.

Between FY'86 and FY'90, there have been significant increases in the numbers of cases mediated. Statewide, including both District and Superior Courts, the total number of cases sent to mediation rose from 3,178 in FY'86 to 5,596 in FY'90, an increase of 76.1%.

The 5,596 cases mediated in FY'90 required 6,230 mediation sessions. Of these, 3,607 were domestic relations cases that required 4,183 sessions or 1.16 sessions per case. Non-domestic cases totaled 1,989 and requires 2,047 sessions or 1.03 sessions per case. Of all cases mediated 2,861 (51.1%) were resolved; 29.0% of the total cases were referred to trial at the conclusion of mediation.

COURT MEDIATION

Caseload Summary by Type

	1986	1987	1988	FY'89	FY'90
DOMESTIC					
Divorce	1,098	1,469	1,595	1,618	1,805
Amendment	698	851	813	794	1,011
Temporary Motion	214	294	357	342	328
Other	178	195	226	369	463
Sub Total	2,188	2,809	2,991	3,123	3,607
NON-DOMESTIC					
Small Claims	980	1,297	1,270	1,279	1,800
Prot.from Harassmen	it -	<u>.</u>	-	58	85
Prot.from Abuse	. <u>-</u>	·	-	13.	66
Sub Total	980	1,297	1,270	1,350	1,951
CIVIL	10	13	59	35	38
TOTAL	2 470	A 4 A A	A 200		. E EOC
TOTAL	3,170	4,144	4,320	4,50	8 5,596

COURT MEDIATION SERVICE

STATE-WIDE SUMMARY: Case Type and Disposition District and Superior Courts: 1986 - FY'90

istrict and :-		-	-			MESTK	<u> </u>			·	· <u></u>		NON-	DOMES	ЭТІС					CIV	<u> </u>		
	Div	orce	Amend		Tempo	rary	Oth	. r	. Sub- '	Total	Sm Cla		Prot. 1		Prot.	from se(a)	Sub-	Total				то	TAL
	#	%	#	%	#	%	#	%	#	%	#	%	. #	%	#	%	#	%		#	%	#	%
986			-							•													
SOLVED	524	47.7	281	40.3	.93	13.3	69	38.8	967	44.2	513	52.3	0	0.0	0	0.0	513	52.3		5	50.0	1485	46.
FERRED	225	20.5	192	27.5	39	5.6	43	24.2	499	22.8	385	39.3	0	0.0	0	0.0	385	39.3		2	20.0	886	27.
CANTINUED		12.4	77	11.0	41	5.9		14.0	279	12.8	58	5.9	0	0.0	0	0.0	58	5.9	-	1	10.0	338	10.
HER		19.4		21.2	41	5.9		23.0	443	20.2	24	2.4	0	0.0	Ö	0.0	24	2.4		2	20.0	469	
OTAL NO.	1098		698		214		178		2188		9,80		0		0		980			10		3178	
87																							
SOLVED	732	49.8	359	42.1	1/3	48.6	76	39.0	1309	46.6	705	54.4	0	0.0	0	0.0	705	54.4		8	61.5	2022	ΛQ
FERRED		21.9	246			21.1		23.6	676	24.1	508	39.2	. 0	0.0	0	0.0	508				15.4	1186	
NTINUED		12.7		11.9		16.3		16.9	368	13.1	65	5.0	0	0.0	0	0.0	65	5.0		1	7.7	434	
HER		15.6		17.2		13.9		20.5	456	16.2	19	1.5	0	0.0	. 0	0.0	19	1.5			15.4	477	
											-												
TAL NO.	1469		851		294		195		2809		1297		0		0		1297			13		4119	
8 8						-	=																
SOLVED	858	53.8	342	42.1	196	54.9	112	49.6	1508	50.4	688	54.2	0	0.0	0	0.0	688	54.2		34	57.6	2230	5
FERRED		19.6		31.7	91			21.7	710	23.7	503		Ō	0.0	ō	0.0	503				18.6	1224	
NTINUED		16.2		14.4		14.8		17.3	467	15.6	62		ō	0.0	0	0.0	62				18.6	540	
HER		10.5		11.8	17			11.5	306	10.2	17	1.3	. 0	0.0	Ö	0.0	17	1.3		3	5.1	326	
						•••																	
TAL NO.	1595		813		357		226		2991		1270		0		0		1270			59		4320	
89												-											
SOLVED.	808	49.9	374	47.1	195	57.0	199	53.9	1576	50.5	717	56.1	57	98.3	- 11	84.6	785	58.1		17	48.6	2378	5
THRED		21.8				23.1	104	28.2		24.9	499		1	1.7	1	7.7	501	37.1			25.7	1287	
NTINUED		16.7					31			14.8	50		0	0.0	1	7.7	51			6		520	
ER		11.5					35			9.8	13		0	0.0	0	0.0	13	1.0		3	8.6	323	
TAL NO.	1618		794	•	342		369		3123		1279		58		13		1350			35		4508	
'90 ∞\VED	0.45	40.0		40.0	477	E 4 0	050	E4 ^	1700	47.0	4000	-E6-4	en		e~		4404	E0 4		0.4	EE ^	0004	_
SOLVED		46.8				54.0		54.0		47.3		56.1	68	0.0	57	0.0				21		2861	
FERRED		22.5						22.5		25.3		37.7	17	0.0	6	0.0	701			11		1625	
NTINUED		18.4		16.2		15.2		14.0		16.9	97		0	0.0	. 3	0.0				3		714	
HER	221	12.2	92	9.1	20	6.1	44	9.5	377	10.5	16	0.9	0	0.0	0	0.0	16	8.0		. 3	7.9	396	5
OTAL NO.	1805		1011		328		463		3607		1800		85		66		1951			38		5596	;

⁽a) Protection from Harassment and Protection from Abuse cases were not specifically tracked until January, 1989. The number of protective cases heard previously to this date (if any) was very low.

COURT MEDIATION SERVICE CASES MEDIATED BY TYPE OF CASE 1986,1987, 1938, FY'89, FY'90

		1986			1987		**		1988		ı	1	FY'89		"		FY'90			
		Non-			Non-				Non-				Non-				Non-			
	Do-	Do-		Do-	Do-			Do-	Do-			Do-	Do-			Do-	Do-			
DISTRICT COURT	mestic	mestic	Total	mestic	mestic	Civil	Total	mestic	mestic	Civil	Total	mestic	mestic	Civil	Total	mestic	mestic	Civil	Total	
	(a)	(b*)		(a)	(b)	(c)		(a)	(b)	(c)	, 0.0	(a)	(b)	(c)	10(2)	(a)	(b)		iolai	
		* **	-			` '		\ <i>i</i>	ν-,	(-,		(4)	(2)	(0)		(α)	(D)	(c)		
AUGUSTA	168	50	218	181	72	0	253	173	61	2	236	205	90	0	295	216	73	2	291	
BANGOR	177	50	227	244	56	0	300	241	68	1	310	218	57	5	280	278	124	1	403	
BARHARBOR	17	7	24	14	11	0	25	33	. 20	0	53	29	19	0	48	33	23	Ö	56	
BATH	93	26	119	106	31	0	137	91	34	1	126	108	30	1	139	127	50	1	178	
BELFAST	35	8	43	48	25	0	73	66	21	3	90	77	28	1	106	88	6.9	ò	157	
BIDDEFORD	197	96	293	212	154	1	367	197	155	6	358	209	142	5	356	275	172	6	453	
BRIDGTON	24	27	51	21	35	1	57	33	25	0	58	26	40	0	66	64	38	o ·	102	
BRUNSWICK	55	30	85	73	44	0	117	80	30	3	113	-71	15	2	88	64	42	0	106	
CALAIS	15	0	15	20	0	0	20	13	0	0	13	17	0	Ö	17	1.7	0	ō	17	
CARIBOU	60	0	60	. 59	. 0	0	59	45	0	1	46	36	. 0	0	36	39	Ō	1	40	
DOVER-FOXCROFT	36	26	62		27	. 0	77	67	34	1	102	40	43	2	85	53	26	1	80	
ELSWORTH	54	28	82		29	0	89	76	20	. 0	96	80	29	0	109	-99	51	0	150	
FARMINGTON	59	55	114	66	50	1	117	67	27	2	96	61	37	0	98	90	48	0	138	
FORT KENT	1	. 0	1	. 1	0	0	1	0	0	0	. 0	.0	. 0	0	0	2	0	0	2	
HOULTON	29	0	29	28	0	-0	28	. 14	0	Q	14	13	0	0	13	34	. 0	0	34	
LEWISTON	168	92	260		133	1	327	232	150	5	387	272	206	0	478	289	300	0	589	
LINCOLN	30	14	44	39	25	. 0	64	. 19	22	1	42	35	25	2	62	45	29	2	76	
LIVERMORE FALLS	12	0	12	13	0	0	13	14	0	. 0	14	16	0	0	16	15	0	. 0	15	
MACHIAS	33	0	33	45	2	. 0	47	. 29	0	0	29	51	0	0	51	45	. 0	1	46	
MADAWASKA	23	- 0	23	17	0	0	17	25	0.	0	25	28	0	0	28	13	0	0	13	
MILLINOCKET	24	21	45	32	12	0	44	30	14	1	45	23	10	1 1	34	3.3	36	0	69	
NEWPORT	31	15	46	43	13	0	56	48	17	0	65	69	22	0	91	65	22	0	87	
PORTLAND PRESQUE ISLE	321	183	504	379	251	3	633	453	239	15	707	411	239	5	655	481	405	3	889	
ROCKLAND	50	0	50	52	0	0	52	64	0	0	64	. 41	. 0	0	41	61	0	0	61	
RUMFORD	91 26	46 0	137 26	100 47	58	0	158	118	83	4	205	120	62	. 0	182	113	76	2	191	
SKOWHEGAN	77	51	128	3	0	- 1	48	34	0	0	34	43	. 0	. 0	43	43	0	0, .	43	
SOUTH PARIS	34	0	34	76	62 0	1	139	95	55	1	151	124	67	0	191	124	70	0	194	
SPRINGVALE	66	44	110	39 84	- 57 -	0	39	42	0	0	42	46	1	0	47	52	0	0	52	
WATERVILLE	87	45	132		57 ·	2	143	115	55	. 0	170	124	56	-1	181	167	106	9	282	
WISCASSET	60	30	90	75	34	U	160	96	34	2	132	108	42	1	151	105	70	. 0	175	
YORK	-50	51	101	62	59		110	70	37	1	108	85	39	0	124	94	47	0	141	
IOIN .	- 50	. 51	101	02	59	0	121	64	69	0 .	133	104	51	0	155	109	47	- 6	162	
District Court Total	2203	995	3198	2582	1297	12	3891	2744	1270	50	4064	2890	1350	26	4266	3333	1924	. 25	E000	
% of Total	68.9	31.1	100.0		33.3	0.3	100.0		32.6	1.3	100.0		34.7	0.7	100.0		1924 49.4	35 0.9	5292 100.0	
		-		•							,00.0	, , ,,,	04.7	0.7	100.0	65.7	43.4	O'A	100.0	

See footnotes on following page.

ANDROSCOGGIN 8 0 8 14 - 0 14 12 ARCOSTOCK 7 0 7 5 - 0 5 7 CUMBERLAND 68 1 69 83 - 1 84 121 FRANKLIN 13 0 13 11 - 0 11 10 HANCOCK 6 0 6 7 - 1 8 10 KENNEBEC 15 0 15 10 - 0 10 6 KNCK 5 0 5 3 - 0 3 8 LINCOLN 4 0 4 7 - 0 7 1	- 0 12 - 0 7	(a) (b) (c) 2 11 - 1 12	(a) (b) (c)
ARCOSTOCK 7 0 7 5 - 0 5 7 CUMBERLAND 68 1 69 83 - 1 84 121 FRANKLIN 13 0 13 11 - 0 11 10 HANCOCK 6 0 6 7 - 1 8 10 KENNEBEC 15 0 15 10 - 0 10 6 KNCX 5 0 5 3 - 0 3 8	- 0 7	21 11 - 1 12	1
CUMBERLAND 68 1 69 83 - 1 84 121 FRANKLIN 13 0 13 11 - 0 11 10 HANCOCK 6 0 6 7 - 1 8 10 KENNEBEC 15 0 15 10 - 0 10 6 KNCX 5 0 5 3 - 0 3 8			1
FRANKLIN 13 0 13 11 - 0 11 10 HANCOCK 6 0 6 7 - 1 8 10 KENNEBC 15 0 15 10 - 0 10 6 KNCK 5 0 5 3 - 0 3 8	- 2 12		8 0 0 8
HANCOCK 6 0 6 7 - 1 8 10 KENNEBBC 15 0 15 10 - 0 10 6 KNCK 5 0 5 3 - 0 3 8	- 0 10	· · · · · · · · · · · · · · · · · · ·	
KENNEBBC 15 0 15 10 - 0 10 6 KNOX 5 0 5 3 - 0 3 8	- 0 10	· -	
KNOX 5 0 5 3 - 0 3 8	- 1		5 0 0 5
	_ 1		1 0 0 1
CXFORD 10 0 10 8 - 0 8 5			
PENOBSCOT 15 0 15 17 - 0 17 9	- 0		
PISCATAQUIS 1 0 1 1 - 0 1 0	- 0		
SAGADAHOC 4 0 4 7 - 0 7 6	- 0	6 4 - 0 4	
SOMERSET 37 0 37 31 - 0 31 24	- 1 2	-, -	1
WALDO 1 0 1 1 - 0 1 -		- 1 - 0 1	22 0 0 22 2 0 0 2
WASHINGTON 1 0 1 5 - 0 5 1	- 0	1 13 - 0 13	
YORK 18 0 18 17 - 0 17 27	- 3 30	1	
		9	73 27 2 78
Superior Court Total 213 1 214 227 - 2 229 247	- 9 250	6 233 - 9 242	274 - 3 304
% of total 99.5 0.5 100.0 99.1 - 0.9 100.0 96.5	- 3.5 100.0		
			1.3 100.5
			-
TOTAL ALL COURTS 2416 996 3412 2809 1297 14 4120 2991 % of total 70.8 29.2 100.0 68.2 31.5 0.3 100.0 69.2			

Cases requiring more than one mediation session are counted as one case.

⁽a) DOMESTIC includes divorce, temporary motions and motions to amend divorce, and actions to determine parental rights and responsibilities between unmarried parents.

(b) NON-DOMESTIC includes civil litigation in Superior Court; in District Court it includes civil litigation plus small claims.

⁽b*) The "Non-Domestic" category in 1986 includes small claims and a total of 10 civil cases.

⁽c) Includes civil litigation cases.

APPENDIX VI

COURT APPOINTED SPECIAL ADVOCATE (CASA)

CASELOAD STATISTICS

COURT APPOINTED SPECIAL ADVOCATE PROGRAM (CASA)

Child abuse and neglect - the physical, sexual and emotional assault of children - is an insidious disease. The strains of this societal ill are boundless. Child abuse reaches across social, economic and cultural divisions and infects our public and private lives equally. The present and future ramifications of abuse have mandated both federal and state government action. Countless institutions, with both public and private funding, are engaged in the efforts to prevent, diagnose, treat, and, with ambitious vision, to cure the sickness of abuse.

In 1989, the Maine Department of Human Services received 16,170 referrals of suspected child abuse. Working within legislative mandates and statutory definition, DHS screened these referrals and accepted 4,341 cases. The 6,500 children involved in these cases were being, by legal definition, abused and neglected by their caretakers. Through DHS, these children and families were provided with services and support to alleviate the circumstances of abuse. In approximately 500 cases, an estimated 750 children continued to be abused and neglected, and were in circumstance of jeopardy and/or immediate risk of serious harm. DHS determined, with the aid of the Attorney General's office, that judicial intervention was required. Because of the enormity of the problems which children face when they become involved in the child protection system, an independent advocate is appointed by the court to represent the child when a child protection case enters the judicial areas. Since 1986, the Maine District Court has had the option to appoint a trained lay volunteer, a Court Appointed Special Advocate (CASA), to serve as the child's guardian ad litem. Prior to 1986, all of these children were represented by court appointed attorneys, paid by the judicial department's indigent defense fund.

Following a year of pilot program operation funded through federal grants, the Maine State Legislature enacted legislation to permanently establish the CASA program within the Judicial

Department in 1986. The CASA program has expanded to serve the following District Court locations: Lewiston, Brunswick, Bridgton, Bath, Belfast, Ellsworth, Waterville, Wiscasset, Biddeford, Springvale and York. In the period from January 1986 through June 1990, a total of 313 volunteers have been screened and selected to receive training. CASA's have been assigned to a total number of 981 cases. Overall 1,447 children have been served by the volunteers.

The role of the CASA is broad and ambitious. The volunteer is party to the case and, as such, is entitled to examine witnesses, submit evidence, receive copies of all relevant materials from the court, DHS, schools, medical personnel, etc. The CASA acts as an investigator, advocate, facilitator, and monitor of the proceeding relevant to the child's case. The knowledge, skills and information necessary to be a good CASA require specialized training, ongoing legal assistance, supervision, and information on new issues and questions relevant to child abuse and child advocacy. To that end, the CASA's are provided with approximately 15 hours of training. provided by DHS, the Attorney General's office, the Judicial Department, the private bar, child development specialists, CASA volunteers and the CASA director. A range of subjects are covered including: child protective procedures, social services, child development, legislative policy, the governing statutes, and child advocacy. Additionally, they receive a multitude of printed resources, including a 200-page manual.

The purpose of the CASA program is to serve the best interests of the child. Although this is a rather encompassing purpose statement, a number of concrete goals are met. These goals include improved representation, improved decision-making, improved child protection laws, reduced costs, and increased community involvement and awareness. The CASA program provides an opportunity for civic-minded and concerned citizens to learn about the social as well as the legal issues affecting families and to speak out on behalf of a child. The volunteers, from diverse backgrounds, include teachers, paralegals, counselors, professors,

homemakers, and law students. Despite their differences, the volunteers all have one thing in common - their dedication to children.

During Fiscal Year 1990, CASA volunteers represented 1,112 children in 748 active cases. While the exact number of volunteer hours is not available, a conservative estimate would be that well over 24,000 hours were spent throughout the year. If these volunteers were compensated at the current maximum indigent defense attorney fee of \$40 per hour, the volunteer time donation would be valued at over \$960,000 during FY'90. Over the course of CASA's history, volunteers have donated over four million dollars worth of representation for Maine's children.

CASA: FY'90 ACTIVITY SUMMARY

Number of New Cases Assigned	171
Total Active Cases During Year	748
Number of Children Involved in Active Cases	1,112
Number of Individual Volunteers Assigned to Active Cases	187

CASA: FY'86 THROUGH FY'90

	Number of Volunteers <u>Trained</u>	Number of New Cases Assigned	Number of Children Involved
FY'86	102	80	165
FY'87	78	214	350
FY'88	69	300	417
FY'89	46	216	217
FY'90	18	171	298
TOTAL	313	981	1,447

DISPOSITION SUMMARY OF CASA CASES

(as of June 30, 1990)

Of the 981 cases assigned since FY'86, 233 have been disposed as follows:

Dismissed	177
Terminated Parental Rights	44
Child Reached Age of Maturity (18 yrs.)	12