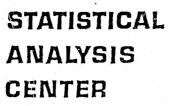
If you have issues viewing or accessing this file contact us at NCJRS.gov.

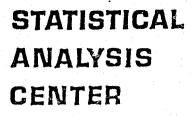




133510

1939 DBUG NCJRS DBUG NCJRS DEC 13 1991 GBUME ACQUISITIONS DM ALABAMA

STATE OF ALABAMA CRIMINAL JUSTICE INFORMATION CENTER LARRY WRIGHT Director





1939 DBDC CCODE OD ALABAMA

STATE OF ALABAMA CRIMINAL JUSTICE INFORMATION CENTER LARRY WRIGHT Director

ALABAMA CRIMINAL JUSTICE INFORMATION CENTER



A MESBAGE FROM THE DIRECTOR:

This report summarizes drug crime arrest figures for the state of Alabama for the calendar year 1989. The information contained in this report was obtained from ACJIC's Uniform Crime Reporting Division.

If you need information not included in this report, please contact ACJIC's UCR Division at 1-800-392-8025.

Larry Wright

133510

U.S. Department of Justice National Institute of Justice

This document has been reproduced exactly as received from the person or organization originating it. Points of view or opinions stated in this document are those of the authors and do not necessarily represent the official position or policies of the National Institute of Justice.

Permission to reproduce this copyrighted material has been

Alabama Criminal Justice Information Center

to the National Criminal Justice Reference Service (NCJRS).

Further reproduction outside of the NCJRS system requires permission of the copyright owner.

> SSS SOUTH COURT STREET Monteomert, Alasama Jeijo S78-4844

1989 DRUG ARRESTS

Drug abuse violations involve the illegal sale, possession, manufacture, use, cultivation, etc. of narcotic and non-narcotic drugs.

Illegal drugs are divided into four categories:

- 1. Opium or cocaine and their derivatives such as morphine, heroine, codeine.
- 2. Marijuana.
- 3. Synthetic narcotics which are manufactured narcotics which cause true drug addiction such as demerol, and methadones.
- 4. Dangerous non-narcotic drugs which include barbiturates, benzedrine, etc.



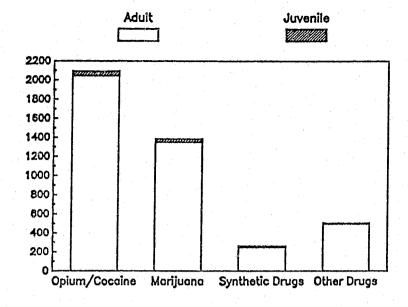
SALE JUVENILE AND ADULT ARRESTS 1989

| SEX/RACE OF PERSONS | | pium/ caine | Marij | uana | Synthe | | Othe | r |
|--|------------------------------------|------------------------------|------------------------------------|-------------------------|----------------------------|----------------------------|----------------------------------|-----------------------|
| ARRESTED | Adult | Juvenile | Adult | Juvenile | Adult d | uvenile | Adult | Juvenile |
| White Male White Female Black Male Black Female Other Male Other Female | 362 94 1349 232 4 2 | 15 3 30 2 0 0 | 480 123 623 120 1 0 | 17 7 11 3 0 | 74 19 126 26 0 | 6 1 8 1 1 0 | 119 33 292 50 0 0 | 5 2 7 0 0 |
| TOTAL | 2043 | 50 | 1347 | 38 | 245 | 17 | 494 | 14 |
| GRAND TOTAL | 20 | 93 | 1 | .385 | | 262 | 5 | 508 |

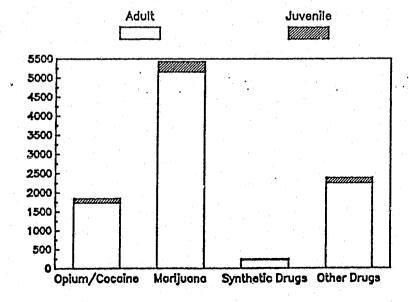
POSSESSION JUVENILE AND ADULT ARRESTS 1989

| SEX/RACE OF PERSONS | | pium/ caine | Mari | juana | | hetic ugs | Othe | r |
|--|------------------------------------|-------------------------------|--------------------------------------|--------------------------------|--------------------------------|-----------------------------|-------------------------------------|-------------------------------|
| ARRESTED | Adult | Juvenile | Adult | Juvenile | Adult | Juvenile | Adult | Juvenile |
| White Male White Female Black Male Black Female Other Male Other Female | 278 84 1166 204 0 0 | 15 3 90 11 0 0 | 2984 468 1512 186 6 0 | 153 21 96 4 0 0 | 57 26 124 9 0 0 | 2 3 23 2 0 0 | 550 194 1290 206 2 1 | 12 0 122 8 0 0 |
| TOTAL | 1732 | 119 | 5156 | 274 | 216 | 30 | 2243 | 142 |
| GRAND TOTAL | 18 | 351 | | 5430 | | 246 | | 2385 |

Arrests for Sale



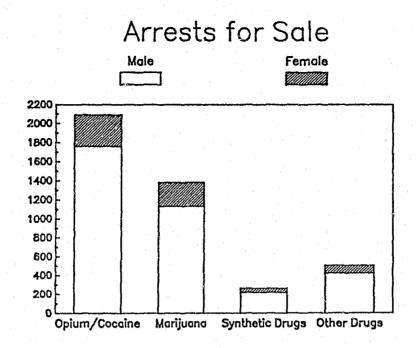
Arrests for Possession



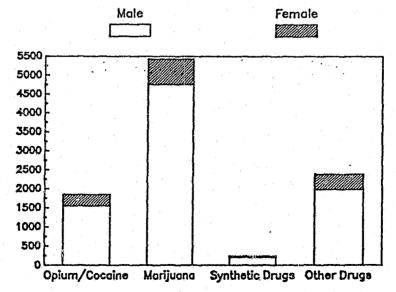


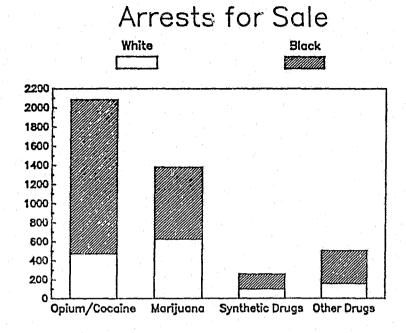






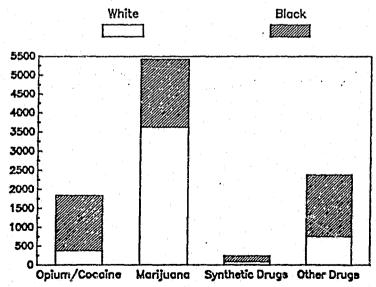
Arrests for Possession





Arrests for Possession

Ľ



1989 Drug Arrests Percent Change Over 1988

| rests for Sale | 1988 | 1989 | % Change |
|-----------------|---------------------------------------|-----------|----------|
| Opium/Cocaine | 681 | 2093 | +207% |
| Marijuana | 639 | 1385 | +1178 |
| Synthetic Drugs | 24 | 262 | +9928 |
| Other Drugs | 427 | 508 | + 19% |
| TOTAL | 1771 | 4248 | +140% |
| • | · · · · · · · · · · · · · · · · · · · | · · · · · | |

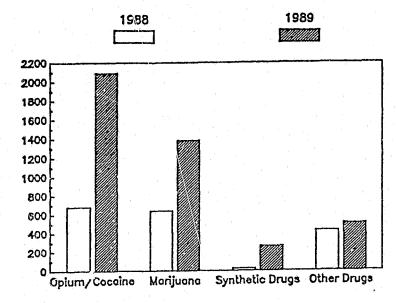
| TOTAL | 7659 | 9904 | + 298 |
|------------------------|------|------|----------|
| Other Drugs | 952 | 2386 | +151% |
| Synthetic Drugs | 169 | 246 | + 46% |
| Marijuana | 5309 | 5424 | + 2% |
| Opium/Cocaine | 1229 | 1849 | + 50% |
| Arrests for Possession | 1988 | 1989 | % Change |
| | | | |

| rrests by Juvenile or Adult Status | 1988 | 1989 | % Change |
|---------------------------------------|------|-------|----------|
| Sale-Juvenile | 42 | 119 | +183% |
| Sale - Adult | 1729 | 4129 | +139% |
| Possession-Juvenile | 364 | 565 | + 55% |
| Possession-Adult | 7295 | 9339 | + 28% |
| TOTAL | 9430 | 14152 | + 50% |

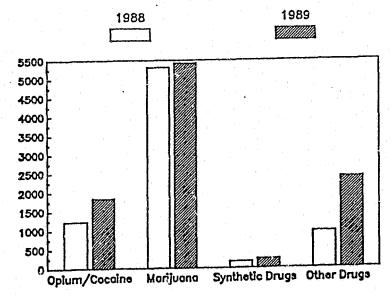
The substantial increase in drug arrests in 1989 over 1988 may not necessarily indicate a dramatic increase in drug crime itself. A possible contributing factor to this increase may be the more aggressive drug-control strategies now being incorporated by many police and sheriff's departments.

A greater awareness of drug-related crime by law enforcement agencies may, in part, be responsible for an increase in drug arrests.

Arrests for Sale



Arrests for Possession



ŧ

Alcohol/Drug-Related Homicides

| Year | Alcohol Related | % of Total | Drug Related | % of Total | |
|------|--------------------|---------------|-----------------|---------------|--|
| | | | | | |
| 1976 | 10 | 3.38 | 1 | .38 | |
| 1977 | 19 | 3.6% | 7 | .28 | |
| 1978 | 22 | 4.5% | 2 | .48 | |
| 1979 | 21 | 4.48 | 2 | .48 | |
| 1980 | 44 | 8.4% | 3 | .68 | |
| 1981 | 25 | 5.5% | 6 | 1.3% | |
| 1982 | 23 | 5.08 | 3 | .78 | |
| 1983 | 17 | 4.88 | ĩ | .38 | |
| 1984 | 10 | 2.78 | 3 | .88 | |
| 1985 | 28 | 9.7% | 6 | 1.5% | |
| | | | - | | |
| 1986 | 21 | 5.38 | 9 | 2.38 | |
| 1987 | 12 | 3.2% | 15 | 4.0% | |
| 1988 | 15 | 3.9% | 30 | 7.98 | |
| 1989 | 12 | 2.98 | 36 | 8.88 | |
| | | | | | |

The numbers above include only homicides where drug or alcohol use was clearly indicated. In some cases, drugs or alcohol may have been a contributing factor to a homicide, but were not indicated on the homicide report. Therefore, the incidents of drug or alcohol-related homicide may be somewhat greater than is indicated.

Alcohol/Drug-Related Homicides 1984-1989

