

COUNTY OF LOS ANGELES Sheriff's Department Sherman Block, Sheriff

# Y E A R IN REVIEW

# 1 9 9 2

#### 145432

#### U.S. Department of Justice National Institute of Justice

This document has been reproduced exactly as received from the person or organization originating it. Points of view or opinions stated in this document are those of the authors and do not necessarily represent the official position or policies of the National Institute of Justice.

Permission to reproduce this copyrighted material has been

County of Los Angeles Sheriff's Department

Sulling States

10.00

to the National Criminal Justice Reference Service (NCJRS).

Further reproduction outside of the NCJRS system requires permission of the copyright owner.



Published By County of Los Angeles Sheriff's Department Hall of Justice 211 West Temple Street Los Angeles, California 90012 (213) 974-7240

Copyright 1993 by Los Angeles County Sheriff's Department

Printed in the United States of America. First Edition published 1992.

All rights reserved. No part of this book may be reproduced or transmitted in any form or by any means, electronic or mechanical, including photocopying, recording, or by any information storage and retrieval system, without prior written permission from the Publisher.

#### ACKNOWLEDGEMENTS

Writing a Departmental publication is both rewarding and arduous. Management Information Services is grateful to all those who provided input, data and photos for publication. We would like to publicly thank those who helped to produce the YEAR IN REVIEW 1992.

Management Information Services



Front Row: Erlinda Castro and Dolores Aguirre. Middle Row: Julie Flores, Jonathan Kim, and Emerald Taylor. Back Row: Danny Patel, Deputy George Ripsom, Sergeant Jon Olesen, and Wendy Harn. Not Pictured: Gloria Cohan

Sheriff's Information Bureau Staff Buddy Fowler Melanie Noenick Contract Law Enforcement Bureau Deputy Ed Anderson

Divisional Liaisons represented each respective Division and were the contact person for gathering and submitting all information.

Administrative Division Sergeant John Hill

Court Services Division/Headquarters Lieutenant Herb James

Custody Division/Headquarters Sergeant Dave Stunson Deputy Debbie Fosket Deputy Debbi Snedden

Custody/Medical Services Ron Dowell Daisy Gillette

Detective Division/Headquarters Sergeant Rick Adams

Executive Offices Sergeant Richard Shaw Field Operations Region I Sergeant Dave Lubeley

Field Operations Region II Deputy Ronene Anda

Field Operations Region III Lieutenant Ernie Maldonado

Fiscal Services Elinor Snow

Office of Professional and Ethical Standards/Headquarters Sergeant Karyn Minnis Sergeant Mike Grimaldi

Technical Services Division/Headquarters Lieurenant Jerry Walker

Special thanks to Commander Gerald W. Minnis for his continued support.

# TABLE OF CONTENTS

Message from the Sheriff	
	ory2
Patrol Area Boundaries	5
Department Budget	6

#### **EXECUTIVE OFFICES**

Executive Offices Organization	8
Contract Law Enforcement Bureau	9
Facilities Planning Services	
Fiscal Services	
LASO Foundation	
Legal Advisory Unit	
Psychological Services	
Sheriff's Information Bureau	
Peace Officers' Memorial Ceremony	
Office of Professional and Ethical Standards	
Civil Litigation Unit	. 12
Inspectional Services Bureau	
Internal Affairs Bureau	. 12
Internal Criminal Investigations Bureau	

#### DETECTIVE DIVISION

14
15
15
16
17
17
18
18

#### FIELD OPERATIONS REGION I

Field Operations Region I Organization	20
Antelope Valley Station	
Crescenta Valley Regional Station	
East Los Angeles Station	
Lost Hills Regional Station	
Santa Clarita Valley Station	
Temple Station	
Emergency Operations Bureau	24
North Regional Surveillance and Apprehension Team (NORSAT)	

#### FIELD OPERATIONS REGION 11

Field Operations Region II Organization	
Carson Station	
Lennox/Marina del Rey Stations	
Lomita Station	

Lynwood Regional Justice Center Patrol Station	30
Lynwood/Firestone Stations	
West Hollywood Station	
Multijurisdictional Criminal Apprehension Detail	
Safe Streets Bureau	32
SANE Bureau	33
Transit Services Bureau	33
Field Operations Regions Training Unit	33

#### FIELD OPERATIONS REGION III

Field Operations Region III Organization	
Avalon Station	
Industry Station	37
Lakewood Station	38
Norwalk/Pico Rivera Stations	
Walnut Regional Station	
Aero/Special Enforcement Bureaus	
Crisis Negotiations Unit	
Mental Evaluation Team	

#### ADMINISTRATIVE DIVISION

Administrative Division Organization	
Central Property and Evidence	
Employee Relations	
Health and Safety Unit	
Personnel Services	
Training Bureau	

#### COURT SERVICES DIVISION

Court Services Division Organization	50
Court Services West Bureau	
Court Services East Bureau	
Transportation Bureau	
Headquarters Unit	

#### CUSTODY DIVISION

Custody Division Organization	54
Jail Overcrowding Measures	
Jail Construction Projects	
Biscailuz Center's Mental Health Program	
Medical Services	

#### TECHNICAL SERVICES DIVISION

Technical Services Division Organization	58
Communications and Fleet Management Bureau	59
Data Systems Bureau	
Management Information Services	

Records and Identification Bureau	 	62
Scientific Services Bureau	 	62

#### HIGHLIGHTED UNITS

Commercial Crimes Bureau	64
Emergency Operations Bureau	
Multijurisdictional Criminal Apprehension Detail	
Transit Services Bureau	
Norwalk/Pico Rivera Stations	72
Personnel Services	75
Biscailuz Center Intermediate Care Mental Health Program	
Data Systems Bureau	80
Scientific Services Bureau	

#### SERVICE AWARDS & IN MEMORIAM

Departmental Valor Awards	85
Fallen Heroes	88
In Memoriam	

#### 

#### DEPARTMENT SUMMARY

Departmental Personnel Strength	
Budgeted Positions for the Department	
1992 Part I Crimes/Crime Clock	100
Synopsis - Criminal Activity	101
Synopsis - Demographic and Geographic Data	102
Comparative Crime Rates by Station and Cities	
Ten Most Frequent Cases	
Cases Handled by Location	104
Ten Most Frequent Arrests	104
Crime Rate Per 10,000 Population	
Cases and Arrests	
Part I Offenses Cleared	
Stolen and Recovered Property	107
Arrest Summary	108
Adults Arrested by Charge and Disposition	110
Juveniles Arrested by Charge, Sex, and Disposition	112
Persons Arrested for Part I Offenses by Age	114
Adult and Juvenile Arrests by Year	114
Adults Arrested by Charge, Sex, and Age	116
Juveniles Arrested by Charge, Sex, and Age	120
Domestic Violence	
Field Operations Services Summary	123
Traffic Statistics	124
Scientific Services Bureau	126
Aero Bureau	
Juvenile Investigations Bureau	130

### FIELD OPERATIONS REGION I

Synopsis	132
Cases Handled by Location	
Ten Most Frequent Cases	
Ten Most Frequent Arrests	
Crime Rate Per 10,000 Population	133
Cases and Arrests	134
Stolen and Recovered Property	135
Antelope Valley Station	137
Crescenta Valley Regional Station	145
East Los Angeles Station	151
Lost Hills Regional Station	159
Santa Clarita Valley Station	169
Temple Station	175

#### FIELD OPERATIONS REGION II

Synopsis	,186
Cases Handled by Location	187
Ten Most Frequent Cases	187
Ten Most Frequent Arrests	
Crime Rate Per 10,000 Population	187
Cases and Arrests	
Stolen and Recovered Property	189
Carson Station	
Firestone Station	
Lennox Station	203
Lomita Station	209
Lynwood Station	
Marina del Rey Station	
Transit Services Bureau	
West Hollywood Station	


#### FIELD OPERATIONS REGION III

<b>.</b> .	
Synopsis	
Cases Handled by Location	245
Ten Most Frequent Cases	
Ten Most Frequent Arrests	
Crime Rate Per 10,000 Population	245
Cases and Arrests	246
Stolen and Recovered Property	
Avalon Station	
Industry Station	255
Lakewood Station	263
Norwalk Station	
Pico Rivera Station	
Walnut Regional Station	

#### INDEX

297

ij.



### MESSAGE FROM THE SHERIFF

992 has been an extremely demanding year for all.

In April, tensions rose and exploded in Los Angeles and members of our Department

came together to quell the largest civil disturbance in our nation's history. Our Department also came under close scrutiny by the Kolts Committee, who participated in ride-alongs, interviewed personnel, and inspected documents and facilities. In the face of a staggering level of violence in our community, we faced a major budgetary crisis which resulted in curtailments of some of our programs and the dislocation of many of our personnel.

In spite of all the adversity and criticism, our most precious resource—the members of our Department—displayed the highest level of professionalism and dedication to successfully see us through 1992. We can all take pride in our accomplishments that have been recognized and appreciated by the communities we serve.

I am confident that the members of our Department will meet the challenges of 1993 with the same professionalism, pride, and "tradition of service."

Sheriff

### SHERIFF'S DEPARTMENT HISTORY

1992 will be remembered as a year of paradox for the Los Angeles County Sheriff's Department. Heroic acts shared the spotlight with internal investigations and news of growth accompanied predictions of cutbacks. However, if recorded history is a representation of major events occurring within an entity, then 1992 will stand out as a year of triumph, as a year of tragedy.

#### Civil Unrest

On April 29th, the "Rodney King" verdicts were announced and the socalled L.A. Riots began. The Department's emergency operations plans were immediately implemented. Assistance was provided to the cities of Los Angeles, Culver City, South Gate, Pasadena, Long Beach, and Compton, and personnel strength was promptly enhanced at Sheriff's stations within the affected and peripheral areas. Within 36 hours, the most costly riot in U.S. history, in terms of lives and property, was quelled.





#### Kolts Committee

In December of 1991, retired Judge James G. Kolts was appointed as Special Counsel for the purpose of reviewing policies, practices, and procedures of the Sheriff's Department. The results of the Kolts staff's review were pub-

lished in July, 1992, in a 359-page report. The Sheriff's Department analyzed each of the 180 Kolts recommendations and released a 300-page response in October, 1992. The Department agreed with all but 24 of the recommendations and actually had implemented or was in the process of implementing 111 of the recommendations prior to the release of the Kolts report. Although the Kolts staff made many appropriate recommendations, it was deeply disappointing that their inquiry took place during a major flood, the murders of two deputies, and the worst urban riot in U.S. history, with absolutely no mention of the extraordinary work and sacrifice of the members of our Department.

#### Service-Oriented Policing (SOP)



SOP, the Sheriff's approach to "Community-Oriented Policing," continued to bloom in 1992. In partnership with the community, the Department initiated the following:

- 9-1-1 Translation Service
- Police Services Center in Santa Fe Springs
- Temporary Sheriff's Station in Palmdale
- Community Youth Center in Lennox
- Community Services Office in Lake Los Angeles
- Sheriff's Office in Universal Studios
- Sheriff's Youth Athletic League in Rowland Heights
- East Los Angeles Community Center
- 800 Telephone Number on Bumper Stickers

#### Television

In 1992, filmmakers and television producers throughout the world continued to seek the permission of the Sheriff's Department to film deputies in the performance of their duty. Among nationally broadcast television shows, deputies were featured on Cops, Rescue 9-1-1, On Scene - Emergency Response, Code 3, America's Most Wanted, Prime Suspect, and Unsolved Mysteries. Even when the good work of deputies was only secondary to the story, members of this Department made many contributions to national television news magazine shows.

#### Budget Challenge

As 1992 came to a close, the Department's total number of personnel was lower than it was when the year began. Fortunately, it was due to attrition and not layoffs. The major changes included re-routing command and control of several stations, thinning out elite investigative and operational units, halting recruitment, delaying promotions, and closing down older custody facilities.

#### Fallen Heroes

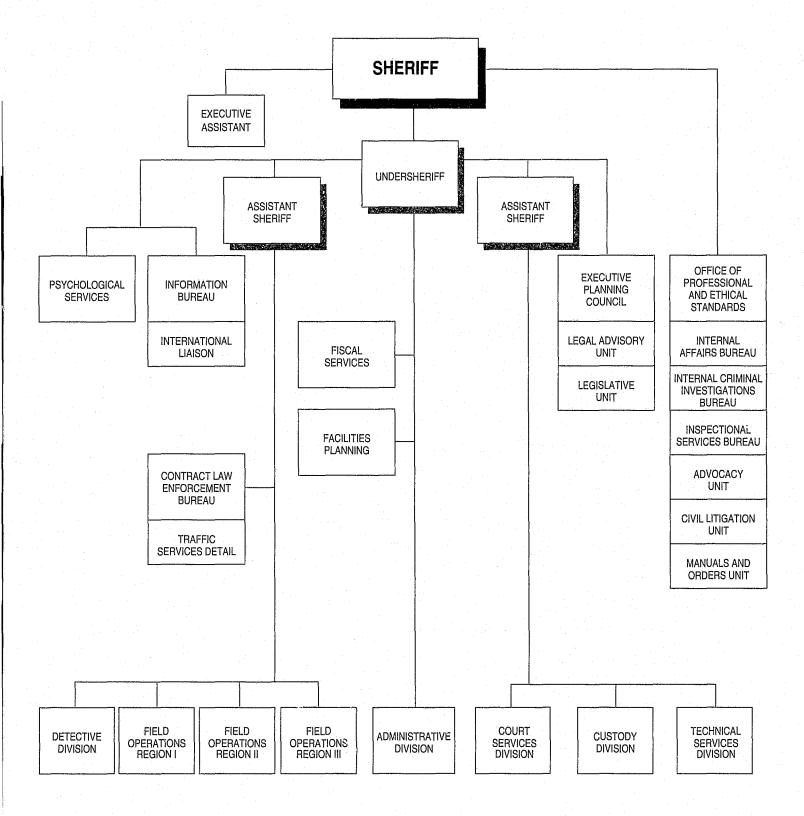
Twice this year deputies were killed in the line of duty. In March, Deputy Nelson Yamamoto exchanged gunfire with a multiple murder suspect. Nelson was critically wounded and died at the



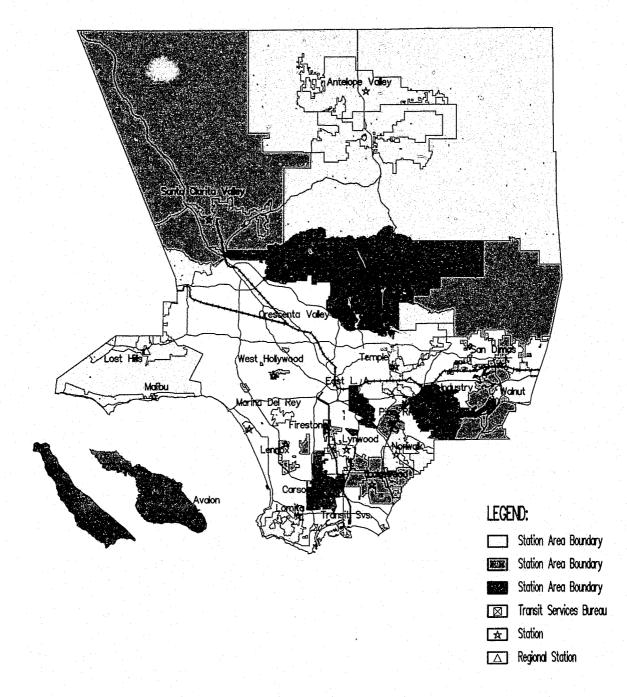
Nelson was critically wounded and died at the hospital two days later. The suspect eluded capture but was later shot and killed by New York State Troopers. In mid-May, Deputy Richard Hammack, working undercover, was mortally wounded during a gun battle with a parolee/drug dealer. The suspect died at the scene after being shot by assisting deputies.



DEPARTMENT ORGANIZATION



## PATROL AREA BOUNDARIES



# DEPARTMENT BUDGET

0.6

	ADOPTED FISCAL YEAR 1992-1993	ADUNSKED ALLOWANGE IAISOAL VIEAR ACCENTED	PERCENT CHANGE
SALARIES AND EMPLOYEE DEMERING			
LAWIEntrorgement Services	\$469,807,000	\$445,830,000	5,10%
Oustouly and Qount Savylass	\$304,556,000	SS1121025.000	-4.77%
( <u>150</u>	\$774,363,000	5784,546,000	1.22%
	000 000 100	1990000130000 S	7.36%
Law Enforcement Services?	\$327,108,000 \$65,159,000	\$806j065,000	-24.82%
-Onstocy, and Count'S antices	\$392,267,000	\$811,880,000 \$684,385,000	-24.02%
Total	\$392,207,000 °	0.900.090.0000	2.01%
aman viqqaaa afiilla viaviir			
RIXED ASSENS LEOUIPMENIT LevuEnforcentani Sawtess	\$203,000	63167730200	-825.12%
Gustody and Qoutt Saviless	\$938,000	Sil.028.000	-9.59%
निव्य	\$1,141,000	82.206.000	-154.69%
- CAPITAL PROJECTS			
Law Educement Services	\$2,000,000	820,169,000	-908.45%
Cristody and Court Services	\$0	· · · · · · · · · · · · · · · · · · ·	0.00%
Total	\$2,000,000	SEO. KERODO	-908.45%
		e e e e e e e e e e e e e e e e e e e	
TOTALIFINANCINGIUSES	\$1,169,771,000	\$1,172,355,000	-0.22%
		$(z_{i},z_{i})\in \mathcal{O}(\mathcal{O}(z_{i})) \cap \mathcal{O}(z_{i})$	and the second sec
LIESS UNITRATUMD TITRANSFERS:			
Lav/Entorement Sawlees	\$1,869,000	.51g240,000	33.65%
Oustociy and Court Sawiges	\$4,946,000	54,946,000	0.00%
Total	\$6,815,000	\$6,186,000	9.23%
INET FINANCING USES	\$1,162,956,000	CN 1975,97/0000	-0.28%
	1. A. A.		
REVENUES			10 700
Law Enforcement Services	\$359,023,000	9520791.000	10.73%
Oustody-and Court-Services	\$28,527,000	\$29,9573,000	-4.93%
Totel	\$387,550,000	5650,425,000	9.58%
NET COUNTY COST	\$775,406,000	\$815,745,000	-5.20%

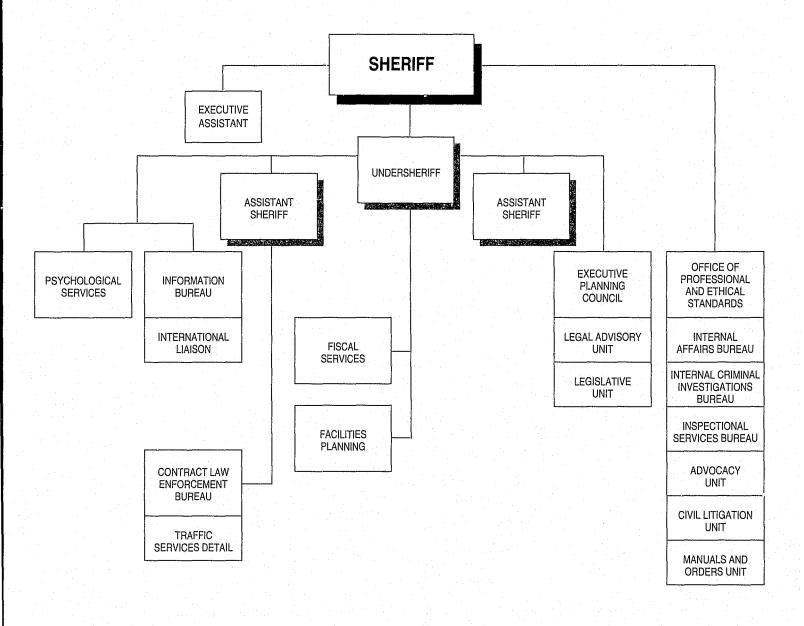
\* Includes \$180 million of appropriation (revenue offset) to finance construction costs of the Lynwood Regional Justice Center and the Central Jail expansion.

# EXECUTIVE OFFICES



4.9

EXECUTIVE OFFICES ORGANIZATION



### **EXECUTIVE OFFICES**

Executive Offices is comprised of the Office of the Sheriff, Office of the Undersheriff, and Office of the Assistant Sheriffs. Responsibilities for the Office of the Sheriff include the Office of Professional and Ethical Standards which includes Internal Affairs Bureau, Internal Criminal Investigations Bureau, and Inspectional Services Bureau. Responsibilities for the Office of the Undersheriff include Psychological Services, the Executive Planning Council, Fiscal Services, Facilities Planning, and Sheriff's Information Bureau. Responsibilities for the Office of the Assistant Sheriffs include the functions assigned to the Executive Offices Commander - Contract Law Enforcement Bureau.

#### Contract Law Enforcement Bureau



Captain Dennis Gillard Contract Law Enforcement Bureau Contract Law Enforcement Bureau administers the Department's contractual Law Enforcement Program. The Contract Law Enforcement Program is a coordinated, well-managed, and cost efficient program designed to equally benefit those municipalities that choose to contract for Sheriff's law enforcement services. Forty-two incorporated cities with a population of over 1.5 million people are served through the contract program. Contractual law enforcement services are also being provided for the Metro Blue Line, the first operational light rail system in Los Angeles County. In October, the newest phase of commuter rail system, Metrolink, entered into a contract for law enforcement security service for passengers on this latest rail system. The Bureau's duties include monitoring all contracts to ensure proper levels of service are provided, performing cost analysis studies, and providing reports for government agencies that request information concerning contract services.

**Roadside Sobriety Checkpoint Project:** During the 12 months ending in September, this grant provided resources to conduct a total of 54 roadside sobriety checkpoints, utilizing fully mobile/self-contained checkpoint trailers and hand-held preliminary alcohol screening (PAS) devices. For economic reasons, 68 reserve deputy Sheriffs were trained to conduct checkpoints. Without their participation, this program would not have been as successful. Although the project has expired, the Department still retains the equipment trailers for use by all contract cities.

#### Facilities Planning Services

Facilities Planning Services is responsible for processing Department Capital Project requests; initiating authorizations for work performed by Internal Services Department (ISD) including Information Technology Services (ITS), Project Management, Inspection Services, and Facilities Operations Services (FOS); authorizing and monitoring/verifying of Capital Project expenditures; procurement activities; preparing documents for program/design efforts to define the scope of the work, and acting as liaison between the Department, contracted consultants, State Board of Corrections, and ISD.

There are two units in Facilities Planning Services: Project Management and Administration/ Finance/Material Management.

Facilities Planning manages 28 Capital Projects and 20 Superior and Municipal Court projects. The budgets for the Sheriff's controlled projects total more than \$680.2 million including the Lynwood Regional Justice Center, with a budget of \$194 million, and the Central Jail Expansion Project (Twin Towers), with a projected cost of \$373.4 million.

#### **Fiscal Services**

Fiscal Services is responsible for a wide variety of fiscal operations including preparation of the yearly budget, conducting cost studies, monitoring unit expenditures, preparing recommendations based on fiscal analysis, reviewing fiscal legislation, and providing a liaison with other County departments and outside agencies. Among the sections in Fiscal Services are:









Top to Bottom: Sheriff Sherman Block; Undersheriff Robert Edmonds; Assistant Sheriff Jerry Harper; and Assistant Sheriff Raymon Morris



Fred Ramirez Fiscal Services

Accounting - General Accounting Operations (Expenditure Management): This Section maintains all budgetary accounting records and certain specialized accounting records for the Department. Responsibilities include: processing Departmental invoice billings for services provided by other County departments; reconciliation of Departmental expenditures with Countywide Accounting and Purchasing System (CAPS); and for remitting payment for evidence collection charges.

**Accounts Payable Unit:** This Unit maintains all budgetary accounting records and certain specialized accounting records for the Department. They are the payment processing unit, and are responsible for on-line payment processing of expenditure data resulting in the automatic issuance of warrants.

**Travel and Training Unit:** The Travel and Training Unit is responsible for processing expenditure claims for all Departmentally approved travel and training.

**Special Fund Accounting Unit:** This Unit maintains and controls the financial records related to the following funds: Inmate Welfare, Jail Stores, Automated Fingerprint Informational System, Financial Administration of Grants, Narcotic Forfeiture Fund, and Automated Countywide Warrant System.

**Special and Cost Accounting (Revenue Management):** This Section maintains accounting records for all billings, revenues, collections, special appropriations, other cash funds, and bank accounts. Responsibilities include: reconciling Departmental revenue collections; processing and accounting for all cash collections; maintaining detailed trust account ledgers; and processing billings for services provided to other agencies.

**Central Supply:** This Section issues supplies to all Department units. Responsibilities include: control of warehouse inventory, maintenance of stock at predetermined levels, conducting yearly inventory of all stock items, and advising the Uniform and Safety Equipment Committee on matters of uniforms and safety equipment.

**Facilities Management:** This Section coordinates the Department's building maintenance program. It has five separate regions which are; Headquarters, Central, North County (Pitchess Honor Rancho), Stations and Special Services (located at the Sheriff's Training Academy and Regional Services Center), and Power Plants. Responsibilities include: capital project development in conjunction with Facilities Planning Services as well as coordinating facility modification and new construction; and performing space utilization studies.

**Facilities Upkeep:** This Section interfaces and coordinates the use of inmates to perform custodial services and landscape maintenance at the Hall of Justice and Sheriff's Training Academy and Regional Services (STARS) Center. Additionally, painting and carpet laying at Sheriff's facilities are coordinated by this unit.

**Budget and Staff Section:** The Budget Section, in cooperation with divisional budget staff, prepares the Sheriff's Department's general and special fund budget requests which are submitted annually to the County's Chief Administrative Officer.

**Internal Audit Unit:** This Unit was established in July 1990, for the purpose of assuring management Departmental financial activities are being made in compliance with Government Codes, County Fiscal Manual, Departmental Manual of Policies and Procedures, and generally accepted accounting principles. The Audit Unit's main objective is to identify weaknesses and recommend practical corrective actions.

**Fiscal Automation:** This section analyzes, designs, develops, tests, and maintains central database application/equipment and trains the end-users in the use of the applications.

#### **LASO** Foundation

The LASO (Los Angeles Sheriff's Office) Foundation is a non-profit, public benefit corporation created in 1988. The Foundation is a vehicle through which worthy Sheriff's Department projects and programs, for which there is insufficient public funding, can be supported. This support takes the form of management expertise, capital goods, and professional services delivered to the Sheriff through a totally private sector board of directors who are business and community leaders.

Two of the Foundation's most critical projects for 1992 were the creation of the Automated Commercial Crimes Information System (ACCIS) and the Core Values Project. Core Values is both a philosophy and a strategic plan which will result in the internalization of core beliefs and attitudes, ultimately resulting in improved practices making the Department a more effective and responsive policing agency. Information on the ACCIS system can be found in the highlighted units under Commercial Crimes Bureau (see page 64).

Training programs and Cadet Training courses.

#### Legal Advisory Unit



Gordon Trask Legal Advisory Unit

Audrey Honia

Psychological Services

#### **Psychological Services**

Psychological Services provides confidential counseling and emergency assistance to all Department employees, their spouses, and significant others. These services totaled over 1,000 new clients during 1992. Services were offered at the Downtown office as well as the La Mirada and Palmdale satellites.

Assigned to the Executive Planning Council, Office of the Undersheriff, this Unit is responsible for providing legal services to the Department. The Unit is staffed by Departmental personnel and Deputy County Counsels assigned to the Department. Functions of this Unit include: serving as Department liaison and providing coordination with County Counsel, interpreting and defining the impact of newly passed legislation on Department operations, responding to Department telephonic requests for legal assistance pertaining to law enforcement problems encountered in day-to-day operations, conducting research projects which address Department questions on a variety of law enforcement operations, maintaining a legal library for use by Department per-

sonnel, and assisting in the instruction of sworn personnel at Advanced Officer

The Unit continued its commitment to training by presenting over 30 different lectures as part of Advanced Officer Training, Recruit Training, and Unit level in-service programs. In response to recent events, the Unit produced and distributed a variety of training materials including: booklets on "Wellness in Law Enforcement," "Avoiding Unnecessary or Unreasonable Force," and "Grief Survival."

Psychological Services also participated in the Department's response to the Christopher and Kolts Commissions' reports, including development of a pilot project of on-site consultation to supervisors.

#### Sheriff's Information Bureau

Sheriff's Information Bureau is primarily responsible for maintaining the Department's operations log and disseminating information and news to the general public, members of the Department, and the news media. The Bureau is also responsible for evaluating proposed Department public relations programs. Bureau response is performed through the operation of a 24-hour command information center, by program evaluation and development, by continuing liaison with the press and community, and by responding to telephonic and written inquiries.

#### Peace Officers' Memorial Ceremony

On May 12, 1992, the Twenty-Third Annual Los Angeles County Peace Officers' Memorial Ceremony took place at the Sheriff's Training Academy and Regional Services (STARS) Center. Plaques displaying the names of the three Los Angeles County peace officers killed since May of 1991 were







Top to Bottom: Captains Rachel Burgess and Robert Fernandez -Office of the Assistant Sheriff and Captain Doug McClure - Sheriff's Information Bureau









Top to Bottom: Commander James Callas - Office of Professional and Ethical Standards; Captain Richard Walls -Inspectional Services Bureau; Captain Bert Cueva - Internal Affairs Bureau; and Captain Gary Vance - Internal Criminal Investigations Bureau added to the memorial. They joined the other 370 men and women who have lost their lives in the line of duty while serving the citizens of Los Angeles County.

- Deputy Nelson Henry Yamamoto, Los Angeles County Sheriff's Department, March 31, 1992.
- Officer Charles "Randy" Champ, Los Angeles Police Department, June 13, 1991.
- Officer Gary A. Howe, Los Angeles Police Department, June 13, 1991.

#### **Office of Professional and Ethical Standards**

The Office of Professional and Ethical Standards (OPES) is comprised of the Internal Affairs Bureau, the Internal Criminal Investigations Bureau, the Inspectional Services Bureau, the Advocacy Unit, and the Civil Litigation Unit. The services of OPES are coordinated through the OPES Headquarters Unit which is comprised of an Operations Staff, Technical Crew, and Manuals and Orders Unit.

There were two organizational changes in OPES during 1992: the Advocacy Unit, which represents the Department at Civil Service Commission and Employee Relations Commission hearings, moved to OPES from Administrative Division, and the Civil Litigation Unit (CLU) was separated from the Internal Affairs Bureau.

#### Civil Litigation Unit

The Civil Litigation Unit was established as a separate entity for several reasons, among which are Department's emphasis on the Unit's risk management function and an expansion of its responsibilities. The Civil Litigation Unit assumed a more proactive role in claims and lawsuit management, and its personnel are prepared to respond on a 24-hour-a-day basis to incidents having the potential for high cost litigation. The Unit works closely with County Counsel to process discovery motions, civil claims, and lawsuits.

#### Inspectional Services Bureau

The Inspectional Services Bureau conducts inspections, audits, and analysis to assess quality control and adherence to standards and policy. The Bureau also coordinates the Department's Random Drug Testing Program.

During 1992, Inspectional Services conducted 75 inspections of Department units in the areas of manuals and orders, timekeeping, property and evidence procedures, Injury and Illness Prevention Program, Internal Control Certification Program, and bonus selection procedures.

#### Internal Affairs Bureau

The Internal Affairs Bureau is responsible for investigating allegations of administrative misconduct involving both civilian and sworn Department employees. The IAB Officer-Involved Shooting (OIS) Team is responsible for evaluating shootings in terms of tactics procedures and policy. The IAB Force Investigation Team (FIT) is responsible for reviewing any use of force that results in the hospitalization of a suspect beyond emergency room care. These reviews also address potential civil litigation issues through immediate fact-finding and witness identification.

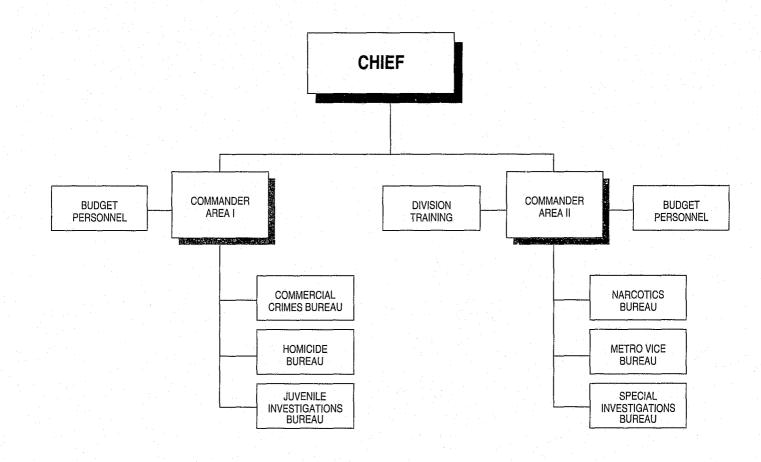
#### Internal Criminal Investigations Bureau

The Internal Criminal Investigations Bureau (ICIB) investigates allegations of criminal misconduct involving members of this Department when the alleged offense occurred during the course of their employment, or within the policing jurisdiction of the Sheriff's Department. The Bureau is also responsible for investigating allegations of theft or misappropriation of County funds, or equipment, involving employees of other County agencies.

# DETECTIVE DIVISION



# DETECTIVE DIVISION ORGANIZATION



### DETECTIVE DIVISION

This Division is responsible for the investigation of crimes, identification and apprehension of criminals, recovery of property, identification and preservation of evidence, and for assisting in the preparation of cases for court. Detective Division consists of Commercial Crimes, Homicide, Juvenile Investigations, Metro Vice, Narcotics, and Special Investigations Bureaus.

#### **Commercial Crimes Bureau**



Captain Lee Davenport Commercial Crimes Bureau

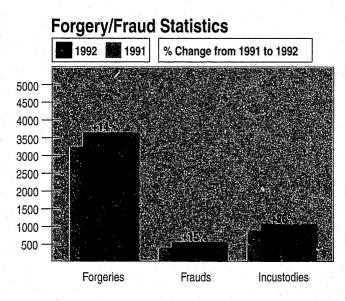
Homicide Bureau

Captain Donn Brooks

Homicide Bureau

Commercial Crimes Bureau is the highlighted unit for Detective Division (see page 64).

Between 1988 and 1992, the total caseload increased from 1958 cases to 4,202 cases, a rise of 115%. Incustodies for that same period rose from 538 to 1,028, a 91% increase.







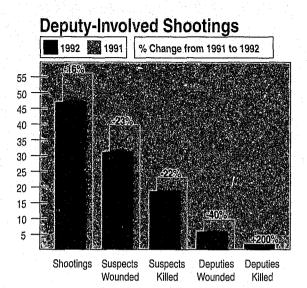


**Top to Bottom:** Chief Paul Myron; Commander Lawrence Dykhouse; and Commander Robert Ripley

The Homicide Bureau conducts investigations into all homicides and questionable deaths which occur within the Sheriff's jurisdiction. The questionable deaths include suicides, accidental deaths, drug overdoses and infant deaths.

The Bureau is comprised of a Missing Persons Unit, an Unsolved Unit, and a Foreign Prosecution Unit. The Foreign Prosecution Unit coordinates the prosecution of foreign nationals who have committed violent crimes within our jurisdiction and fled to their homelands.

In sharp contrast to the two previous years, the number of homicide investigations rose only slightly in 1992. Of those investigations, approximately 20% were conducted at the request of independent police agencies throughout the County who ask the Bureau to investigate homicides and officer involved shootings that occur within their jurisdictions.



The Bureau also conducts criminal investigations of all deputy involved shootings in which someone is injured or killed. Unfortunately, two of these investigations during 1992 centered around the murder of Deputy Sheriffs.

The first of these incidents occurred on March 29, when Firestone Station Patrol Deputy Nelson Yamamoto was shot while investigating a disturbance call. The shooter and a companion escaped. A massive manhunt ensued and one suspect was arrested. The primary suspect was finally located in New York State and killed in a shoot out with New York State Police.

The second incident occurred on May 11, when Deputy Richard Hammack was killed during the service of a narcotic search warrant. The suspect was also shot and killed during the incident and a companion taken into custody.

These were just two of the hundreds of tragic cases handled and investigated by the Homicide Bureau in 1992.

#### Juvenile Investigations Bureau

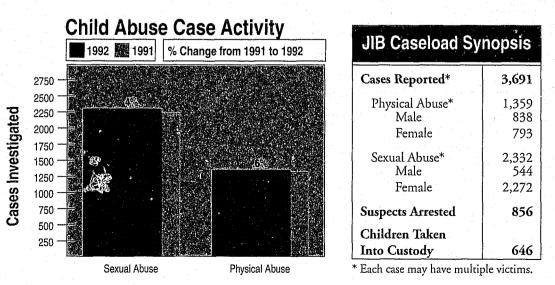


The year 1992 saw a significant reorganization within the Juvenile Investigations Bureau (JIB) which resulted in a prioritization of functions and resources. The investigation of child sexual and physical abuse is the main focus of JIB. The Bureau continues to collate statistical information on diversions, provides extensive legislative analysis to the Department, and monitors a major Office of Criminal Justice and Planning (OCJP) grant regarding community-based diversion organizations.

As a Detective Division unit, JIB serves all station areas and has the exclusive responsibility for these investigations. In the attempt to be as responsive as possible five geographic investigative teams were established.

Captain Margaret Snelson - Juvenile Investigations Bureau The investigation of child abuse cases is highly specialized. Investigators assigned to JIB are recognized experts in interviewing child victims, as well as juvenile and adult suspects. Additionally, JIB personnel participate in a number of multi-disciplinary child abuse centers, located throughout Los Angeles County.

Bureau personnel are available to conduct in-service training to assist patrol personnel carry out their responsibility as first reporters in cases of suspected child abuse.



Year in Review 1992

#### Metro Vice Bureau



Captain Nick Popovich -Metro Vice Bureau

Metro Vice Bureau experienced another significant reorganization in July, due to the 1992/93 budget curtailments. The Bureau absorbed close to a \$4,000,000 budget reduction through attrition, i.e., retirements and normal transfers, as well as the participation of 40 Bureau personnel in the Temporary Overtime Reduction Assignments (TORA) program. The reorganization impact forced a critical evaluation process and re-prioritization which resulted in the following:

Vice Detail: The Detail's primary enforcement effort focuses on street prostitution, the most visible vice activity impacting the communities of Los Angeles County. Due to the 1992/93 curtailments, the following were either disbanded or eliminated:

• The individual Morals and Bookmaking Details were eliminated. The remaining personnel were combined to form a Vice Section.

- The Redlight Abatement Team, which employed the civil process to abate chronic vice operations, i.e., massage parlors, adult video arcades, etc., was disbanded.
- The Special Projects and Enforcement Team, which addresses special problems, i.e, major outcall operations, etc., was also disbanded.

**Metro Detail:** The Metro Detail has been reorganized into two teams of one sergeant each and twelve to ten deputies respectively (24 personnel). The Detail continues to place emphasis on the apprehension of fugitives while at the same time handling investigations of kidnapping/extortions for ransom, solicitations to commit murder, pattern and series robberies, specific assault weapon possession violations, and threats to Department employees and government officials.

During 1992, Metro Detail executed 234 extraditions, processed 754 rendition requests, and received 14,307 new Countywide Warrant System (CWS) warrants, bringing the total to 40,524 warrants assigned to Metro Detail.

**Pawns and License Detail:** This year, the Detail experienced a decrease in licensing activity while pawn transactions experienced a significant increase, reflecting the economic atmosphere of Los Angeles County. In addition, a major fraud investigation involving Detail personnel and the State Attorney General's Office revealed a suspect had fraudulently solicited in excess of \$260,000 from unsuspecting citizens through a purported charitable organization he managed.

#### Narcotics Bureau



Captain Larry Waldie Narcotics Bureau

Narcotics Bureau is responsible for the investigation of cases involving the use, possession, sale, manufacture, and transportation of controlled substances. Other responsibilities include disposal of controlled substances, providing specialized training in controlled substances, directing all financial and asset seizures/forfeitures relative to narcotic activities, public appearances, liaison with Narcotics and Dangerous Drugs Commission, and participating in "narcotics task forces." The following are highlights of Bureau activities for this year.

The California National Guard assigned a military liaison officer to the Narcotics Bureau for the loan and utilization of military resources in drug interdiction operations. Another noteworthy program was Bureau participation in Operation Alliance, a Federal and State drug task force, which coordinated drug interdiction operations along the Southwest Border.

Some of the more notable narcotics crew seizures involved the East Los Angeles Station Narcotics Crew which made significant seizures during the year including 150 pounds of cocaine, 10 pounds of tar heroin, and 145 pounds of marijuana. The Lakewood Station Crew seized approximately 660 pounds of cocaine from one residence, which was a major distribution point between Mexico and Southern California.

In June, members of the Headquarters Narcotics Teams, assisted by ten law enforcement agencies, served 75 search warrants throughout Southern California. This was the largest search warrant oper-

# 1992 Narcotics Statistics

*Narcotics	Seizures
Heroin (Pounds)	20
Cocaine (Pounds)	4,328
Marijuana (Pounds)	2,521
Methampheta- mine (Powder/ Pounds)	85
Methampheta- mine (Liquid/ Gallons)	17
*Arre	ests
Adults	16,362
Juveniles	933
T-+-1	
Total	17,295
	eized in
Assets S	eized in
Assets S Drug-Relate	eized in ed Arrests
Assets S Drug-Relate Cash	eized in ed Arrests \$30,480,768
Assets S Drug-Relate Cash Houses Vehicles Boats	eized in ed Arrests \$30,480,768 15 45 0
Assets S Drug-Relate Cash Houses Vehicles	eized in ed Arrests \$30,480,768 15 45 0



Captain Ronald Black Special Investigations Bureau

ation and one of the most complex cases ever filed with the District Attorney's Office in recent history. The success of this operation led to the dismantling of one of the major cocaine distribution and money laundering organizations in Southern California.

#### Special Investigations Bureau

Special Investigations Bureau is responsible for investigations relating to criminal activities of organized crime, prison gangs, terrorists groups, and gaming and white collar crime.

Gaming and White Collar Crime Unit: This Unit investigate and monitor businesses, organizations, and crimes related to card cheating, skimming, loansharking, money laundering, extortions, follow-home robberies, bookmaking, gambling, narcotics, cheating (bingo operations), race fixing, and slot machine operations. Additionally, the Unit is called upon to teach and give expert testimony in all aspects of gambling.

**Operations Section:** Operations is the Department's representative to INTERPOL and maintains a close working relationship with the California Department of Justice. They also have direct access to many public data resources.

**Organized Crime Section:** The Section is composed of Traditional and Asian Organized Crime Units. Examples of organizations and businesses monitored include: adult video industry; motion picture, recording, and entertainment industries; migration of East Coast and Sicilian organized crime figures to Southern California; and prolific emergence of Asian and Russian organized crime in Southern California. Members of this section also provide in-service training on Asian organized crime and gangs.

**Prison Gang Section:** This Section dedicates its resources to the suppression of criminal activities committed by prison and outlaw motorcycle gang members and their associates. Prison gang investigators provide the following services: furnish pertinent intelligence information on prison gang and outlaw biker-related crime; provide training in recognizing and identifying prison gang members and their associates; and conduct a full range of enforcement activities to include mobile surveillances, parole searches, search warrants, arrests, etc.

**Special Investigations Section:** Investigators assigned to this Section are responsible for monitoring groups ranging from international and domestic terrorism to special interest groups that become involved in criminal activity. Section investigators also provide in-service training on hate crimes, terrorism, and white supremacy groups. This Section is currently participating in the Riot-Related Task Force which includes personnel from the Alcohol, Tobacco and Firearms Bureau, the Federal Bureau of Investigations, Long Beach, Los Angeles and Compton Police Departments, California Department of Justice, and an Assistant United States Attorney from Chicago.

#### Detective Division Headquarters - Big Spender Task Force

The "Big Spender" task force was created in 1989, to investigate allegations of corruption within the Sheriff's Department's Narcotics Bureau. The task force operates under the auspices of the Federal Grand Jury and includes the United States Attorney and investigators from the Sheriff's Department, the FBI, and the IRS. In the spirit of "cleaning our own house," the Sheriff's Department has assumed the bulk of the workload.

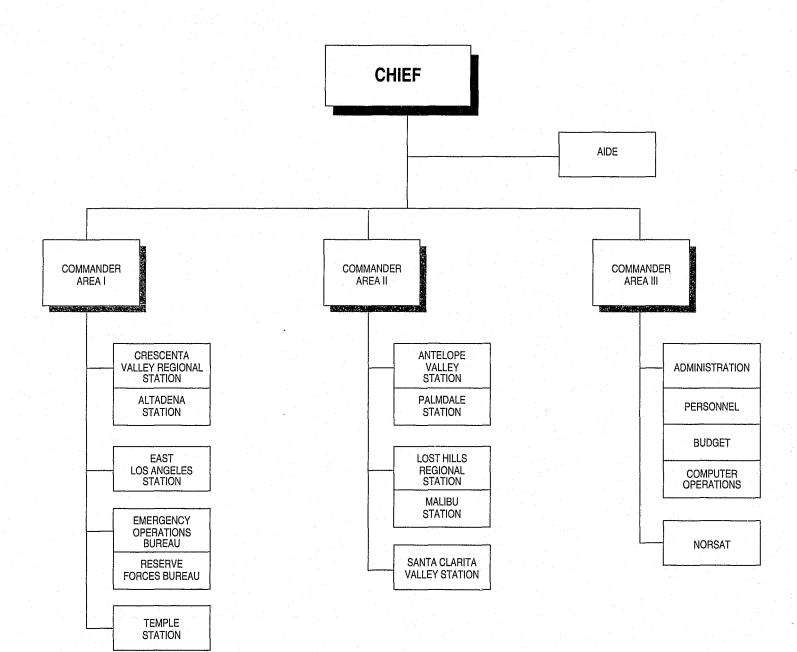
Currently, the investigation resulted in Federal Grand Jury indictments of 21 sworn personnel for various charges including theft, conspiracy, money laundering, structuring, tax evasion, obstruction of justice, perjury, and conspiracy to sell illegal drugs. Federal juries convicted 14 deputies and seven others await trial. Two additional deputies await trial in State Court for one count each of grand theft money. The investigation is continuing.

It should be noted the above statistics represent a very small percentage of our Narcotics Bureau personnel and should not reflect on the honest, hard working majority of Narcotics deputies who day in and day out do an excellent job.

# FIELD Operations Region I



FIELD OPERATIONS REGION I ORGANIZATION



## FIELD OPERATIONS REGION I

Field Operations Region I is responsible for the performance of the basic police tasks of protecting life and property, preserving the peace, preventing and suppressing crime, and the apprehension of violators of the law. These functions are carried out at the following Sheriff's stations and specialized units: Antelope Valley, East Los Angeles, Crescenta Valley, Temple, Santa Clarita Valley, and Lost Hills Regional Stations; Emergency Operations Bureau; North Surveillance and Apprehension Team (NORSAT); Reserve Forces Bureau; and the Office of Special Programs.

#### Antelope Valley Station



Captain Tony Welch Antelope Valley and Palmdale Stations

Antelope Valley Station, located in north Los Angeles County, provides police services for the unincorporated County area and the contract cities of Lancaster and Palmdale. The Antelope Valley jurisdiction is primarily rural, however, it is one of the fastest growing areas in Los Angeles County.

**Palmdale Station Dedication:** On February 24, 1992, the Palmdale Satellite Station was dedicated. This 5,500 square foot facility, located at 1020 East Palmdale Boulevard, Palmdale, will enhance the Department's ability to provide services to the Palmdale community. The new facility includes a staff of 70 which serves the community around the clock.

Lake Los Angeles Community Center: The Lake Los Angeles Community Center office opened April 11, 1992. This office, located at 40235 North 170th Street East, is staffed Monday through Friday, between the hours of 9 am and 5

pm. The facility allows residents of Lake Los Angeles and the communities of Llano, Pearblossom, and Little Rock the convenience of reporting crimes and receiving information about other Sheriff's Department services at a local site.

**A.V.'s Most Wanted:** A joint effort between the Crime Prevention Unit and the Detective Bureau led to the forming of a television project called "A.V.'s Most Wanted." With the help of Jones Intercable, who donated advertising space to our efforts, the Station was able to run pictures and information of suspects the Detective Bureau wanted for felony warrants as many as 18 times a day. So far, out of 33 wanted suspects shown on the program, 27 have been arrested, the majority of them from being seen on television.

**Partners Against Crime and Operation High Desert Storm:** The Antelope Valley Sheriff's Station also co-organized two programs that will help residents in the crime-ridden areas re-claim their neighborhoods. The "Partners Against Crime" program in the City of Palmdale, and the "Operation High Desert Storm" program in the City of Lancaster combines the efforts of residents, property owners, code enforcement officers, and the Sheriff's Department to use all available resources to change the environment of crime-impacted neighborhoods, making them safe for all residents.

Volunteers Organized to Improve Community Environment: The Antelope Valley Station's Crime Prevention Unit organized a volunteer citizen patrol program for the cities of Lancaster and Palmdale. The VOICE (Volunteers Organized to Improve Community Environment) program is a joint effort between the community and law enforcement to serve the special needs of the community. The program consists of civilian volunteers working together in the Sheriff's Department wearing approved volunteer uniforms and using specially marked vehicles. They conduct patrol checks in identified problem areas to reduce and prevent criminal activity, acting as professional observers and reporting their observations to the Sheriff's Department.









Top to Bottom: Chief Roy Brown; Commander Carol Painter; Commander Lynn Poos; and Commander Buford Smith

#### Crescenta Valley Regional Station

Crescenta Valley Regional Station, located in northeast Los Angeles County, provides police services for the contract city of La Canada Flintridge, portions of the Angeles National Forest, the unincorporated County areas of La Crescenta, Montrose, and through the Altadena Local Station, the Altadena area.

School Resources Officer: This vital program, which has received praise from students, teachers and parents alike, has established itself in one high school campus and one junior high campus. Thanks to Supervisor Antonovich, who located the funding to extend this program for the 1992/93 school year, a deputy continues to present an authority figure on school grounds and be available for counseling sessions. The fight to keep area children away from criminal behavior is a constant battle and this program is having a very positive impact.

#### East Los Angeles Station

East Los Angeles Station, located just east of downtown Los Angeles, provides police services for the unincorporated County area and the contract cities of Commerce and Cudahy.

East Los Angeles Station continued several successful special programs in 1992, including: Neighborhood Watch, Volunteer Program, Eddie Heredia Boxing Club, and the School Resource Deputy. Project Target is still used to track and computerize on-going community problems that do not require a file number.

The East Los Angeles Youth Activities League opened a new Community Center expanding its commitment and programs to the community. Boxing, swimming, racquetball, weight training, indoor basketball, martial arts, and adult and senior programs and activities are also being implemented.

East Los Angeles Station also continued its directed patrol and team policing efforts. These programs include special problem teams for Cudahy, Commerce, and East Los Angeles unincorporated area. In addition, a community based policing program has been implemented in the City of Commerce.

#### Lost Hills Regional Station

The Lost Hills Regional Station, located in west Los Angeles County, provides police services for the unincorporated County area and the contract cities of Agoura Hills, Calabasas, Hidden Hills, West-lake Village, and Malibu.

This year Lost Hills Regional Station enhanced its community involvement by initiating the following programs and committees.

Victims Assistance Program: Beginning in April, civilian volunteers were trained to contact victims of crimes via telephone. In addition to lending a concerned ear, they provide crime prevention literature and act as a referral service to other forms of professional assistance.

You, Your Kids and The Law: This program was designed to be presented to middle school students, their parents, and teachers. Numerous issues, including drugs and gangs, are discussed in a two-hour evening program held at a local school facility.

**Rotary Outreach Programs Encourage Symmetry (ROPES):** Local rotary clubs pooled their community involvement resources to sponsor the ROPES program in conjunction with the Los Angeles County Sheriff's Department and the local school districts. Through a series of events from February to June, a group of 24 seventh grade students from three schools participated in outdoor activities to help young people develop leadership, decision-making skills, and enhance self-esteem. In addition, the program increases awareness of law enforcement, the community, and peer relationships.

Sheriff's personnel, school counselors, paid consultants from ROPES Institute, and rotary volunteers assist with the management and administration of the program.







Top to Bottom: Captain Michael Quinn -Crescenta Valley Regional Station; Captain Ramon Sanchez - East Los Angeles Station; and Captain Donald Mauro -Lost Hills Regional Station Student Attendance Review Board (SARB): The Las Virgenes Unified School District conducts periodic SARB meetings. The board includes two deputies from the Station's Juvenile Intervention Team and school district employees.

Items of concern are identification of "at-risk" students whose lack of attendance at school may be indicative of family problems, criminal activity, or drug abuse. The board discusses each identified student, schedules conferences with the board, and the parents of the concerned student.

The Juvenile Intervention Team, as members of the board, provide the ability to interact with the students in settings beyond the school campus. They also provide appropriate information to the board about other conduct of an identified student that is relevant to returning the student to productive scholastic activity.

#### Santa Clarita Valley Station

Santa Clarita Valley Station, located in north Los Angeles County, provides police services for the unincorporated County area and the contract city of Santa Clarita. The Santa Clarita Valley Station's jurisdiction also includes Magic Mountain Amusement Park. Along with its regular Station functions and existing programs, Santa Clarita Valley Station was involved in the following program:

**Teen Survival Guide:** The Crime Prevention Unit at Santa Clarita Valley Station developed a "Teen Survival Guide" for distribution to the youth of the Santa Clarita Station area.

As a result of a suggestion from a civilian employee, the Crime Prevention Unit developed a 42page pamphlet that is distributed to the youth of Santa Clarita Valley through high school health classes and youth organizations.

The guide covers such subjects as juvenile law, gang activity, drug and alcohol abuse, and provides teen-help phone numbers. Printed through the Vocational Print Shop at the North County Correctional Facility, this guide is a success with the youth, their parents, and school counselors, who use it regularly as a reference guide.

#### Temple Station

Temple Station, located in northeast Los Angeles County, provides police services for a large unincorporated County area and the five contract cities of Bradbury, Duarte, Rosemead, South El Monte, and Temple City. In January, 1993, Temple Station will hold their dedication and grand opening ceremonies for the brand new facilities under construction for the past year and a half. This year special activities within the Station include:

**Chaplain Advisory Panel:** Temple Station created the Chaplain Advisory Panel to augment the services of Temple Station in dealing with various human crisis situations. Ten clergy members were selected from eight geographic areas served by Temple Station. They provide the community with the specialized clergy skills often needed in certain situations. The members serve on a voluntary basis and each must have a strong conviction regarding their service to the community and Temple Station. The members reduce communication gaps by acting as an informational link between the community and Temple Station.

**Community Oriented Policing:** As the trends of the Department and law enforcement move toward Community Oriented Policing, so has Temple Station. Community Oriented Policing programs have been initiated in each of the four major contract cities. In the initial phase, each city has designated Special Assignment and Crime Prevention/Community Relations Deputies. The Special Assignment personnel are responsible for resolving community and business related problems by coordinating the appropriate area resources to abate the identified problems. They identify and assess potential threats to the community and implement corrective measures. The Crime Prevention/ Community Relations Deputy is responsible for mobilizing the community's resources in the areas of crime prevention, public education, and citizen involvement regarding community safety.





Top to Bottom: Captain Jeremy Conklin - Santa Clarita Valley Station and Captain Robert Mirabella - Temple Station

#### **Emergency Operations Bureau**



Captain Thomas Hehir Emergency Operations Bureau

During the year Reserve Forces Bureau was merged with EOB, increasing the Bureau's overall responsibilities. Emergency Operations Bureau is the high-lighted unit for Field Operations Region I (see page 66).

**Reserve Forces Bureau:** Reserve Forces Bureau is the administrative headquarters for the Department's Reserve Program which consists of four major components: Uniform Reserves, Mountain Search and Rescue, Mounted Posse, and the Reserve Academy. The Bureau's diversified responsibilities also include being administrative headquarters for the Explorer Program, Office of Special Programs, and the Industrial Relations Detail.

Uniform reserves are assigned to each of the Sheriff's stations in the County. They perform general law enforcement patrol duties as well as assisting in station level detective functions. Also within the uniform reserve structure are the Specialist Companies: Administrative Support, Aero Bureau, Custody, Medical, Media, Chaplains, Motorcycle Unit, Marine, Technical Services, EOB, Detec-

tive, NORSAT, Weapons Training, Transit Services, Juvenile Investigations Bureau, Narco, and Headquarters. There are currently 690 Uniform Reserve personnel.

The search and rescue teams provide services to those citizens who become stranded, lost, or injured in the mountainous areas of Los Angeles County. They assist the Department and other law enforcement agencies with specialized operations. The 120 reserves who make up the seven search and rescue teams undergo extensive mountaineering training. In addition, each member is required to be an emergency medical technician.

The Sheriff's mounted posse consists of 153 personnel assigned to 12 companies, 11 at patrol stations and the Mounted Enforcement Detail (MED) Company assigned to Special Enforcement Bureau. The posse functions as an integrated support unit to the Department in emergent situations requiring the expertise of trained horse riders in searches and rescues in terrain not accessible by motor vehicles or helicopters. The posses also routinely patrol riverbeds and hazardous mountain areas and assist as needed in certain crowd control situations. They are now being frequently used to patrol large shopping mall parking lots. Both MED personnel and regular posse members participate in numerous parades and special events throughout the year.

Collectively, the 963 reserve deputies worked approximately 290,000 hours this year which represents an approximate savings to the County of \$9 million.

The reserve academy trains non-designated Level I and Level II reserves for the Sheriff's Department and participating agencies. Academy classes are held twice a year on a semester basis.

There are currently 528 law enforcement explorer scouts assigned throughout 20 Sheriff's stations. They worked 67,500 hours in the positions that augment County employee duties. These positions are fingerprinting, bicycle licensing, and traific control at various Sheriff's events. The explorers also participated in 58,208 hours of training/recreational activities. These activities include, but are not limited to: role players for patrol school, "Kid Prints," parades, health fairs, career days, and numerous assignments requested by contract cities in which they are assigned. Both of the above categories represent a total of 125,708 hours of explorer activity.

Explorer recruits attend an academy at either STARS Center, College of the Canyons, or South Bay for 18 consecutive Saturdays. Upon graduation they are assigned to the Sheriff's station where they originally applied.

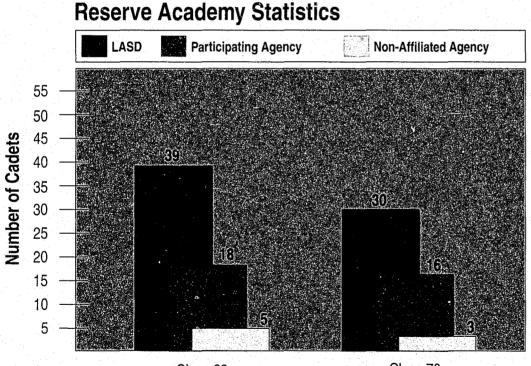
**Office of Special Programs:** The Office of Special Programs supervises and coordinates the Sheriff's Department civilian volunteers who have contributed a total of 275,755 volunteer hours this year. The civilian volunteer interpreters assisted the FBI, DEA, Marshals, Courts, and other law enforcement agencies in translating various languages. Special Programs expanded the Family Abuse Intervention Resource Program to all Sheriff's Department stations. This program offers resources to the victims of domestic violence. Special Programs also implemented a new program, "Special Needs Identification Program," for persons who are physically or mentally disabled.

Headquarters Crime Prevention Unit: Due to the budget curtailments, the functions of the Headquarters Crime Prevention Unit was eliminated. Questions regarding crime prevention are now directed to the Sheriff's Information Bureau.

**Industrial Relations Detail:** The Industrial Relations Detail maintains liaison between the business and labor communities. This information is used to train patrol personnel in the handling of labor disputes and picket lines. This year the Detail was actively involved in five month work action by the drywall workers. In November, more than 30 drywall companies signed a contract with the striking drywall workers.

#### North Regional Surveillance and Apprehension Team (NORSAT)

NORSAT's primary objective is the abatement of major criminal activity cross-jurisdictionally within a broad geographic area. To accomplish this objective, NORSAT conducts investigations of career criminals and major pattern or serial offenders, utilizes mobile surveillance techniques, and communicates with other law enforcement agencies, probation/parole officers, and private industry to develop rapport and resources related to activity in the NORSAT area.



Class 69

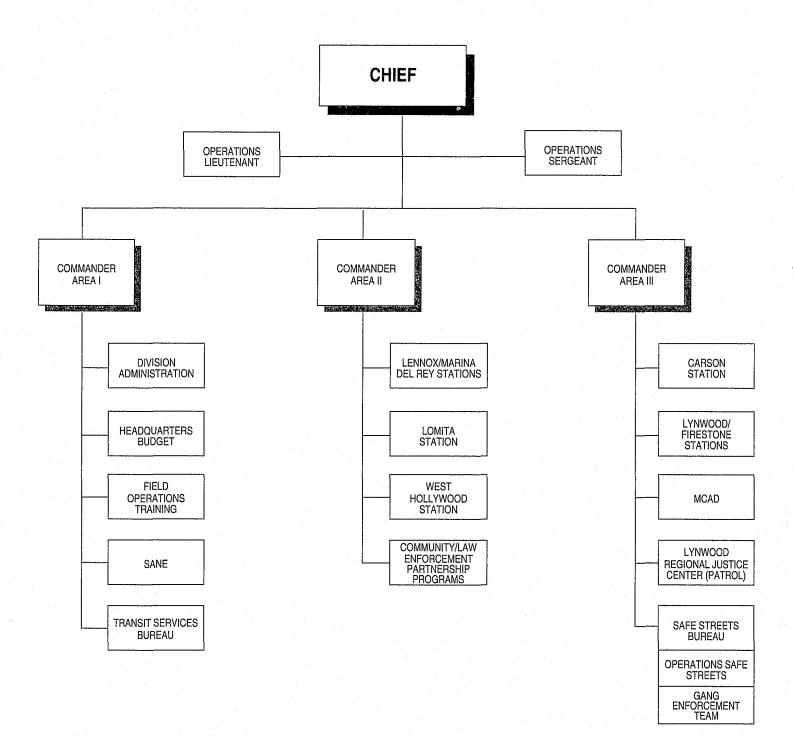
Class 70



# FIELD Operations Region II



FIELD OPERATIONS REGION II ORGANIZATION



### FIELD OPERATIONS REGION II

Field Operations Region II is responsible for the performance of the basic police tasks of protecting life and property, preserving the peace, preventing and suppressing crime, and apprehending law violators. These functions are carried out at the following Sheriff's Stations and specialized units: Carson, Firestone, Lomita, Lennox, Lynwood, Marina del Rey, and West Hollywood Stations; Lynwood Regional Justice Center; Multijurisdictional Criminal Apprehension Detail (MCAD); Safe Streets Bureau; Substance Abuse and Narcotics Education (SANE) Bureau; and Transit Services Bureau.

#### **Carson Station**



Captain Joseph James Carson Station

The Carson City Council approved a measure appropriating approximately \$11,000 of narcotic forfeiture funds to finance the purchase of baseball cards featuring photos of Carson Station deputies. Five hundred copies of 144 different cards will be produced for patrol personnel at Carson Station. These cards will be used to foster communication and positive interaction between community youth and law enforcement personnel.

**Neighborhood Team Policing:** The Centerview area of the City of Carson was chosen as the test neighborhood for a pilot project involving team policing. A team of six deputies were assigned to patrol the neighborhood consistently for a six-month period. During this time, the deputies actively participated in community watch meetings. Also, several team policing meetings were held with area residents to foster involvement and "team" spirit. The pilot project was extremely successful and it will be expanded to all of the station's policing areas.

**Clergy Program:** This year Carson Station personnel began recruiting area pastors and religious leaders for the Station's Clergy Program. They become civilian volunteers and participate in frequent patrol ride-alongs. During the ride-alongs, the clergy not only become more familiar with the station's patrol deputies, but are also available to assist patrol deputies deal with the public in stressful situations, (i.e., death notifications, domestic violence, etc.) thereby freeing deputies to devote attention to other critical tasks.

**Community Crisis Hotline:** In conjunction with the Clergy Program, a local religious group has privately funded a "Community Crisis Hotline" staffed by trained volunteers to assist in the communities' matters of personal crisis, i.e., contemplated suicide, domestic violence, etc. Bumper stickers were printed (via private funding) with the "Hotline" number (310-527-HELP) and placed on the Station's radio cars. The hotline is answered by these trained volunteers and clergy at the South Bay Calvary Chapel. The program has been an overwhelming success, receiving calls from cities well outside Carson Station's policing area.

**Cultural Awareness Training:** Carson Station is involved in the formation of the Department's Cultural Awareness Training Program. In addition to hosting the Department's first pilot Cultural Awareness Workshop, several employees at Carson Station are training to be Cultural Awareness Training Facilitators.









Top to Bottom: Chief Duane Preimsberger; Commander Gladys Ashby; Commander Barry King; and Commander Mark Squiers

#### Lennox/Marina del Rey Stations



Lennox Station, located in southwest Los Angeles County, provides police services for the unincorporated County area and the contract city of Lawndale. Marina Del Rey Station, which merged with Lennox Station in July of this year, is located in west Los Angeles County and provides police services for the unincorporated County area and has no contract city. The Marina Del Rey Station operates six patrol boats in the harbor and marina waters.

In November Captain Walter Lanier retired and Captain Jack Scully assumed command of the Station. There were a number of programs and events that occurred this year in the Lennox-Marina Del Rey area. Highlights for 1992 include:

Captain Jack Scully Lennox/Marina del Rey Stations

Lennox Station Community Youth Center: Located at 11911 Vermont Avenue, opened in January as an additional component of the Youth Athletic League. The overall goal of the program is to reduce juvenile delinquency by providing

youths viable alternatives.

The Community Youth Center currently has 25 operational programs. The programs are well diversified and include academic, cultural, recreational, social, and athletic activities. Approximately 2,300 youths were served in 1992, an increase of 80% from the 1,300 served in 1991.

**Recycling Program:** All governmental agencies are mandated by AB 939 to reduce their volume of trash 25% by 1995. Lennox Station was asked to develop a model Departmental recycling program which could be used at other facilities. In working with the Station's present trash hauler, Lennox was able to significantly reduce its trash (otherwise headed for the landfill) within a three month period. By established contemporary standards, paper and cardboard recycling at Lennox has saved 75-100 trees annually.

**City of Hope Bike-a-Thon:** This year Marina del Rey hosted the City of Hope Bike-a-Thon. Due to the overwhelming generosity of Departmental personnel, over \$19,000 was raised, plus an additional \$15,000 was generated by a fund-raiser.

#### Lomita Station



Lomita Station, located in the southwest Los Angeles County, provides services for the unincorporated County area and the contract cities of Lomita, Rancho Palos Verdes, Rolling Hills, and Rolling Hills Estates. Activities for the Station this year include:

**Rancho Palos Verdes:** A comprehensive review was undertaken to regularly update emergency coordination among the various agencies which respond to coastal emergencies. As result, notification procedures have been implemented reducing the time required to activate emergency rescue deployment from strategic points along the coastal region.

Captain William Mangan Lomita Station The City's Neighborhood Watch Committee was recently granted City Council authority to raise voluntary contributions for Neighborhood Watch Programs in conjunction with the Sheriff's Department. Area crime occur-

rences have been affected and crime trends are decreasing in the categories of auto theft and auto burglary due to more citizen crime watch involvement. Deputies attend at least two neighborhood watch gatherings per week in the City, and more meetings are planned.

**Lomita:** During the year, the Station intensified its network with agencies and groups in the City who have a common interest in dealing with youths who are "at risk" of getting involved with gangs and the "tagger" culture. The City of Lomita's Citizen's Committee on Gangs and Graffiti has been actively involved with crime control in cooperation with Lomita Station.

#### Lynwood Regional Justice Center Patrol Station

The Lynwood Regional Justice Center Project began its second year of construction during 1992. Project patrol staff continued their review of the project plans and specifications, overseeing the construction of the station. Transition issues and planning continued with the addition of joint issue meetings between the patrol staff and the newly assigned 30 member custody team. To assist the patrol team, personnel occupying key station positions were integrated into several project liaison teams.

As of December, the total project was 86% complete and about 34 days ahead of schedule. Total costs incurred to date are within the project budget. It is anticipated the project will be substantially completed during the summer of 1993 with operational occupancy occurring in the latter part of 1993 or early 1994.

#### Lynwood/Firestone Stations



Captain Carole Freeman Lynwood/Firestone Stations

In January, the Lynwood Station Traffic office was the beneficiary of a State grant from the Office of Traffic Safety. This grant provided a mobile DUI check point trailer and all required equipment for conducting random checks.

On June 8, 1992, Lynwood and Firestone Stations merged as a result of budgetary curtailments and the on-going planning for the opening of the Lynwood Regional Justice Center. As of November 1, 1992, the operations function and other related administrative duties were moved to the Lynwood facility. By January 1, 1993, all patrol, detective, scheduling, training, and administrative functions will be merged into a centralized operation.

On October 15, 1992, the Willowbrook Project Area Committee received the 1992 Governor's Crime Prevention Award in the community organization category. The award exemplified the efforts, contributions, and exemplary performance in the area of Crime Prevention by the community members associated with the Willowbrook Project Area.

	11 01-	·		
1911	JI Ch	I SI M	( I DY DI	
		<b>U</b> .	10.0	
	01		• • • • • • • • •	
	Stat	101	ics.	
	<b>U</b> UU		199	

Checkpoints	11
Vehicles Through	5,346
Vehicles Stopped	3,292
Drivers Screened	70
Drivers Arrested for DUI	39

#### West Hollywood Station



Captain Clarence Chapman - West Hollywood Station

West Hollywood Station, located in west Los Angeles County, provides police services for the unincorporated County area and the contract city of West Hollywood. West Hollywood's jurisdiction includes Universal Studios. This year, West Hollywood was involved in the following activities:

**Gay Bashings Informational Log:** Gay bashings are a valid concern among members of the gay community. In a continuing effort to minimize the occurrence of these cruel acts and apprehend offenders, the Station developed an informational log for use by the Complaint Desk staff when citizens contact the Station to relay information and other facts relevant to gay bashings. As a result of the "Gay Bashings Informational Log," information of this type can be logged and provided to Detective Bureau staff as an aid in any current or future investigations.

**Special Problems Unit:** The Station re-implemented the Special Problems Unit (SPU), which was temporarily disbanded for most of 1991 because of staffing shortages. This Unit consists of six deputies and one sergeant who address special crime problems within the City. As a result of several joint operations with members of the Department's Vice Unit, SPU was instrumental in arresting several hundred prostitutes earlier this year. Prior to year's end, the SPU staff succeeded in persuading the local court to apply strict conditions of probation on those arrested for prostitution, an approach certain to have a continuing, positive impact on the incidence of this crime in West Hollywood.

Panhandler Abatement Program: The Panhandler Abatement Program was developed by members of the West Hollywood Chamber of Commerce in concert with the Station's crime prevention staff.

Deputies, working with the Chamber and other similar organizations, educate merchants on the various methods they can employ to discourage panhandling. The result has been the virtual alleviation of panhandling from the main boulevard of West Hollywood.

**Meet-A-Deputy Program:** West Hollywood is home to a large percentage of Russian immigrants, a group long associated with traditional distrust of authority. The "Meet-A-Deputy Program" was initiated to insure ongoing positive contacts between deputy personnel and members of the Russian community. Patrol deputies are assigned to meet with Russian groups. Through the assistance of a translator, the deputies discuss what it means to them to be a deputy and provide a little personal history. The deputy then discusses safety concerns and answers any questions from the audience. As a result, the residents quickly perceive the differences between local law enforcement and that of their country of origin, enhancing the level of trust in their deputies.

#### Multijurisdictional Criminal Apprehension Detail

MCAD is one of the highlighted units for Field Operations Region II (see page 68).

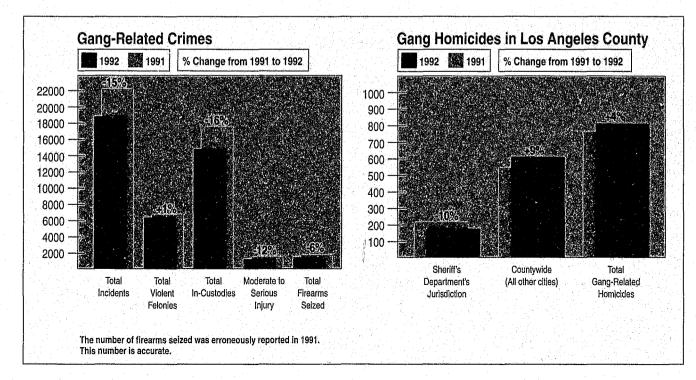
#### Safe Streets Bureau



Captain Arthur Herrera Safe Streets Bureau

The Safe Streets Bureau is comprised of two details, Operation Safe Streets (OSS) and the Gang Enforcement Teams (GET). The OSS teams are charged with the investigation of cases involving targeted gangs within specific station areas. The GET teams provide directed uniform in most active or violent gang areas. Due to the extraordinary budget crisis suffered by the Department, the GET teams were temporarily reassigned for a four-month period. In November they were re-established within the Bureau.

**Gang Activity:** In 1991 gang members were responsible for 771 gang-related homicides throughout the County. This figure increased to 801 Countywide in 1992, a 4% increase over the previous year's total.



#### SANE Bureau



Captain Judith Lewis SANE Bureau

The Substance Abuse Narcotics Education (SANE) Program completed its seventh year of teaching elementary students (4th, 5th, and 6th graders) throughout Los Angeles County. The SANE Bureau has 47 sworn personnel teaching in 406 schools in 51 school districts. In addition, two school districts are currently including the program in the 7th and 8th grades for the 1992/93 school year.

**CIDAP**: The CIDAP (Curriculum Integrated Drug Abuse Prevention) Program, which reinforces and augments the SANE Program, is currently used in each district. The Sheriff's Youth Foundation purchased the software and donated sets of the software disks and related manuals to each school district interested in the program. The curriculum is available to other interested school districts.

SANE Fun Run: The first SANE 3k/5k/10k Fun Run and Open House was held in June at STARS Center. The SANE Fun Run Committee presented a

check to the Sheriff's Youth Foundation in the amount of \$10,602.92 to help support the SANE Program.

Also in June, the Bureau captain presented a special recognition certificate from the Sheriff to Sixto Perez, an 11 year old fifth grader from Los Robles Elementary School in the Hacienda La Puente Unified School District. Sixto, who comes from an impoverished home and has learning disabilities, refused the overtures of a man trying to get him to sell drugs. The event gained national recognition through the media and a story was published in October's *Reader's Digest*.

#### **Transit Services Bureau**



The Transit Services Bureau is responsible for policing the 22 miles of rail corridor comprising the Metro Blue Line and over 140 miles of rail lines used by the Metrolink System. Transit Services Bureau is one of the highlighted units for Field Operations Region II (see page 70).

#### Field Operations Regions Training Unit

The Field Operations Regions Training Unit celebrated its 11th anniversary this year. "Excellence in Training" is our motto as well as the reason for our existence.

Captain Frank Vadurro Transit Services Bureau During the year, the Field Operations Regions Training Unit developed more than 18 newsletters, five training video tapes, seven new Field Operations Directives and the revision and updating of the 112 existing Field Operations


Directives. Additionally, the Unit coordinates Advanced Tactical Communications Workshops, the inspection of all station training programs, recordation of this training, coordinating and hosting station "STC" Jail Training, and the inspection of all station jails and station scheduling procedures.

The Field Operations Regions Training Unit serves as the training coordinator for the three Field Operations Regions and is further responsible for the curriculum of all Field Operations Schools, such as Lieutenant, Sergeant, FTO, and Patrol School.

The Mentor Sergeant Program was also developed and coordinated by the Unit. Begun this year, this program was designed to assure newly assigned sergeants are given direction and provided with the necessary background to effectively handle their responsibilities.

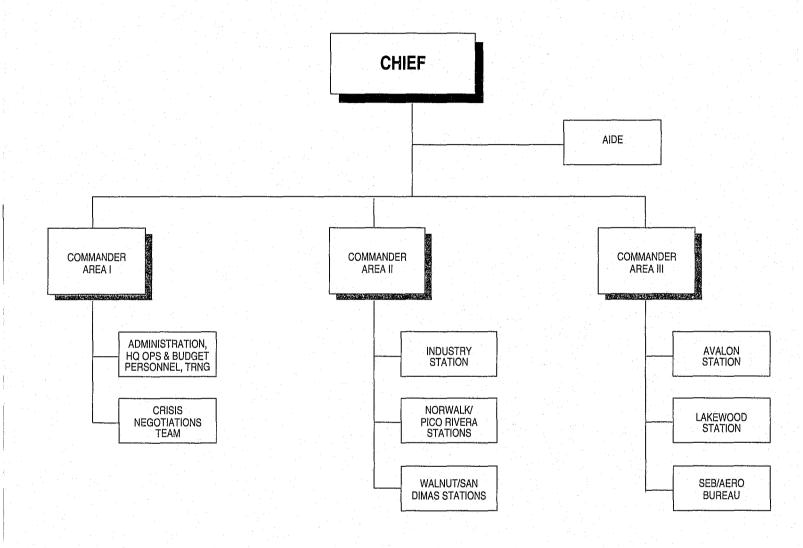
In an effort to provide an additional margin of safety and enhance the Field Training Program, the Field Operations Regions Training Unit initiated the DocuCam Pilot Project involving the use of video recorders in patrol cars. Also implemented during the year was the "Pepper Mace" Pilot Project. Its primary goal is to test the feasibility of utilizing a new generation of incapacitating less-lethal aerosol sprays. This product, a pepper mace spray (oleoresin-capsicum extracted from the cayenne pepper), provides an additional alternative tool in the escalation of force.





# FIELD Operations Region III

### FIELD OPERATIONS REGION III ORGANIZATION



### FIELD OPERATIONS REGION III

Field Operations Region III is responsible for the performance of the basic police tasks of protecting life and property, preserving the peace, preventing and suppressing crime, and the apprehension of violators of the law. These functions are carried out at the following Sheriff's Stations and specialized units: Avalon, Industry, Lakewood, Norwalk Regional/Pico Rivera Local Stations, and Walnut Regional/San Dimas Local Stations; Special Enforcement and Aero Bureaus; and the Crisis Negotiations Team.

#### Avalon Station

Avalon Station, located on Santa Catalina Island, off the coast of Los Angeles County, provides police services for the unincorporated County area and the contract City of Avalon as well as the island of San Clemente. The following represents significant events that took place at Avalon Station during the year:

- The Station began a program with the local cable television channel wherein a list of warrant suspects and property crimes is broadcast periodically each day with the list being changed monthly. This program resulted in a number of warrant suspects either surrendering themselves or being arrested. Additionally, a number of crimes were solved by persons coming forward and supplying information concerning the property crimes.
- Avalon Station received in excess of \$72,000 as a result of a boat and US currency seizure, following the arrest of a narcotic and illegal weapons suspect. The money is being used to enhance the Station's SANE Program and other local law enforcement efforts.
- Avalon Station participated in the local Chamber of Commerce's "Adopt-A-Class" program at the local school. The Station "adopted" the Junior and Senior Social Studies Class. It involves providing educational support to the class in the way of Station personnel teaching monthly classes having to do with law enforcement topics.

#### Industry Station



Captain Michael Nagaoka - Industry Station

Industry Station, located in east Los Angeles County, provides police services for the unincorporated County area and the contract cities of Industry, La Habra Heights, and La Puente. This year, the Station was involved with the following:

"\*999" For Kids 5k/10k Run and Festival: The "\*999" For Kids 5K/10K Run and Festival enjoyed tremendous success this year. Over \$26,000 was raised through this event sponsored by Challenge Cup Relay through funds generated by "\*999" for Kids teams from the Hall of Justice, Mira Loma, and Industry Station. Industry Station's 5K/10K event raised \$9,100 which will be used to purchase medical equipment, toys, and other necessities for the 400 severely handicapped and abused children assigned to the Department of Children's Services, Medical Placement Unit.

**Sobriety Checkpoints:** As a part of the Office of Traffic Safety Grant, Industry Station acquired a Sobriety Checkpoint Equipment Trailer. The checkpoint program began mid-year 1992, and is still going strong. It is designed to educate motorists as well as to arrest drivers under the influence. The five Sobriety Checkpoints conducted this year resulted in over 8,000 contacts, 3,500 drivers being screened, and 16 driving under the influence arrests. A total of 18 checkpoints are scheduled for the upcoming calendar year.









Top to Bottom: Chief Larry Anderson; Commander Kenneth Bayless; A/Commander David Gomez; and Commander John Hammargren

37

Station Level Incremental Computerization Program (SLIC): The first year of the Station Level Incremental Computerization Program (SLIC) ended in October. The SLIC pilot program computerized the collision reporting process for 10 of the 16 field traffic units. When the one-year test period expired in October, statistics indicated the time spent on collision reporting was reduced by 30% for those utilizing the computer program. Not only does the program reduce the time spent on the initial report, it produces a neat document that can be stored, retrieved, or corrected easily.

Youth Employment: Through the established training and placement programs in place in the school districts, we are actively identifying and seeking employment opportunities for at-risk youth. These employment programs are available in nearly all school districts and are known as Workability, Job Link, and the Summer Youth Employment Training Program. High school students have been working at the Station performing clerical tasks since the third month of Operation COURAGE (Community Opposition and United Resistance Against Gang Evils). One of these students has become a regular County-paid student worker.

**Gang-Tip Hotline:** One of the major difficulties in successfully combating gang crime is gathering information. Individuals generally feel intimidated by gangs and fear retaliation if they are identified as the source of information which leads to the arrest of a gang member. Looking at the success We-TIP has enjoyed for many years in acting as a clearing house for crime information of all types, a hot-line was established specifically for reporting information about gang crime and activity.

#### Lakewood Station



Captain John Anderson Lakewood Station

Lakewood Station, located in southeast Los Angeles County, provides general and specialized community oriented law enforcement services for approximately 370,000 people in the contract cities of Artesia, Bellflower, Cerritos, Hawaiian Gardens, Lakewood, Paramount, and Long Beach (Districts 5, 8 and 9). Lakewood Station's jurisdiction includes the largest number of contract cities at one station. While this was a most difficult budgetary year for all of the cities, the Station realized additional contract items and growth in community based efforts through its relationship with its cities.

**Artesia:** In an extended effort to continue its control of gang activity in some of its neighborhoods, and also in adjacent cities, the City of Artesia contracted for an additional two special assignment deputies bringing their total to four. The four deputies made a positive impact on gang related crime and also created positive interaction with the community with foot patrols in the parks and

#### business centers.

**Bellflower**: Although it was faced with severe budgetary constraints, the City of Bellflower continued to contract for three special assignment deputies, demonstrating its commitment to addressing specific problem areas. Directed patrol missions (utilizing bicycles) were recently initiated through a joint venture involving law enforcement, the City of Bellflower, and a community based group known as "BAG" (Bellflower Against Gangs), which provided funding for these and other special operations. The highly acclaimed "Project Success" program was expanded into the Bellflower School District as a cooperative effort between the district, the City, the "BAG" group and the Sheriff's Department. The City is also part of a four-city regional contract program providing 24-hour service to the community.

**Cerritos:** Among the new programs within the City of Cerritos is the Parolee Tracking Program, instituted with the cooperation of the State Parole Board. Parolees living in the City are identified, which allows the City's special assignment deputies to make periodic contact with the individuals. The Park Patrol Program, assigning a deputy to work local parks exclusively, has proven very successful in reducing incidents of loitering, vandalism, and alcohol related crimes within City parks. School truancies were reduced significantly since the Truancy Patrol Program was instituted. As the number of truants returned to campus increased, incidents of daytime residential burglaries decreased.

Hawaiian Gardens: In an effort to better address the issue of gangs and crime, and bring the Department and the community closer together, the City of Hawaiian Gardens added two special assignment deputies to their contract for a total of four. They maintain a flexible schedule working in cars, on foot, and on bicycles. This allows them to address directed patrol assignments, surveillances, service of search warrants, and narcotics and gang enforcement. They also participate in school crime prevention programs, attend council meetings, and make presentations at community meetings.

**Lakewood:** The City of Lakewood recently contracted for two special assignment deputies whose function is to address "hot spots" within the City. Arrests and investigations made by these deputies resulted in a significant reduction of criminal activity within the City. In addition, they provided residents with seminars on various topics related to public safety.

The Community Involved Policing (CIP) program was initiated and designed to concentrate patrol personnel to meet specific neighborhood problems and concerns. Resident audits are conducted to insure the needs of the community are being met.

Long Beach: While deputies working in Long Beach maintained a number of community partnerships to address specific neighborhood concerns, a very special one blossomed on the Jordan High School campus. Under the umbrella of Jordan High School's Law Magnet Program, a deputy was assigned to the high school for six hours a day. The deputy teaches a criminal law class touching on the technical aspects of a field deputy's responsibilities. Additionally, the deputy is available to any member of the school faculty as a guest speaker on law enforcement topics that may come up in the classroom, particularly if the topic is a local issue. Guest speakers from specialized units and bureaus of the Department interact with the students on these issues, broadening the potential for an understanding of law enforcement processes. This was very successful in dispelling myths about established law enforcement procedures.

**Paramount:** As the trend toward crime prevention and intervention with the City's youth continues, the City of Paramount established programs that promote these concepts. Working with school officials in the "Out of District Student Project," deputies target groups of students who bring their gang associated problems to the City and school campuses. Students not meeting residency requirements are released from school and sent back to their proper school. In an effort to proactively address the security issues at two schools, the school district and the City contracted for a "Paramount School Safety Officer." This item will allow better communication and a closer working relationship between students, the Sheriff's Department, the school district, and the City.

In an effort to improve the utilization of patrol time of the City's dedicated contract deputies, Paramount instituted Special Safeguard Saturation Patrols. These special patrols are used in response to real and perceived gang problem areas within the City. Deputies provide a very high concentration of patrol and enforcement in a specific troubled area. This program has been effective in reducing gang violence in the targeted areas.

#### Norwalk/Pico Rivera Stations

This year, Norwalk/Pico Rivera Stations is the highlighted unit for Field Operations Region III (see page 72).

#### Walnut Regional Station

Walnut Regional Station, located in east Los Angeles County, provides police services to the unincorporated County area and the contract cities of Diamond Bar, San Dimas, and Walnut. San Dimas Station is part of Walnut Regional Station.

**Project Safe Communities:** The East San Gabriel Valley Anti-Gang Advisory Task Force, also known as Project Safe Communities, is a consortium of approximately 35 individuals representing various governmental levels, school districts, law enforcement, service organizations, and other community groups. The task force serves as a forum where information is exchanged and assistance and guidance





Top to Bottom: Captain Norman Smith -Norwalk/Pico Rivera Stations and Captain Lee McCown - Walnut Regional Station

39

is available to local entities in presenting community based programs, to address problems caused by increasing gang activity. A large proportion of the group's efforts culminate in an annual week-long Springtime event known as "Rainbow Ribbon Week". Rainbow Ribbon Week '92, witnessed the involvement of almost 30,000 school children involved in anti-gang and community safety programs and large community events within the City of San Dimas and unincorporated Rowland Heights.

**Partners Against Crime:** Recognizing the critical importance of the relationship that exists between law enforcement and the community's youth, Walnut/San Dimas Stations implemented a school involvement project referred to as "Partners Against Crime" in unincorporated Rowland Heights. In cooperation with the Rowland Unified School District, patrol deputies are assigned to specific elementary schools in that area. Each deputy spends time at his/her assigned school interacting with both the children and the staff. This project has proven very successful, not only enhancing the image of the deputies and Sheriff's Department among the young people of that community, but also allows better communication between school officials and Walnut/San Dimas Stations.

**Patrol Deputy Tape Recorder Program:** During the year approximately 80% of patrol personnel assigned to Walnut/San Dimas Stations began carrying small tape recorders while on duty. This practice has proven extremely successful in recording information which deputies find useful in their investigations and in addressing many false or maliciously based citizen complaints.

Youth Athletic League: In order to provide "at-risk" children in unincorporated Rowland Heights with a positive alternative to gang and drug involvement, a Youth Athletic League program was implemented in May. This project is co-sponsored by the Department of Parks and Recreation and has the full support of the Rowland Heights Unified School District. Within its first eights months of existence, the results of the program can be seen throughout the entire community with a substantial decrease in juvenile related offenses including graffiti, thefts and gang activity. Funding for this project was obtained through the Los Angeles County Community Development Commission with the assistance of the County Supervisor's Office and community donations.

#### Aero/Special Enforcement Bureaus



In May, as a result of budget curtailments, Aero Bureau was reduced by 40% of its personnel. This reduction of personnel also resulted in the transfer of the unit commander, combining Aero Bureau and Special Enforcement Bureau's command. Although two distinct and separate bureaus, they now fall under the direction of one unit commander.

Aero Bureau is currently located in Long Beach, adjacent to the Long Beach Airport. The Bureau is responsible for aerial support services using various types of aircraft. Responsibilities include: investigating the violations of regulations governing flight of aircraft and prosecution of offenders; investigating all fatal or serious aircraft accidents; providing airplanes and/or helicopters and flight crews for:

Captain Daniel Burt Aero/Special Enforcement Bureaus

• Aerial patrol for unincorporated County areas

Aerial patrol under contract for incorporated cities

- Search and rescue operations
- Medical evacuation flights
- Transportation of prisoners
- Aerial surveillance
- · Aerial photography
- An aerial command post for a field commander during an emergency
- Missions requiring use of aircraft for the Sheriff and other County departments as directed by the Sheriff

The reduction of service resulted in the termination of fixed wing aircraft flights including prisoner transportation. Also included were the curtailment of photo flights, Catalina transportation, surveillance, and other normally scheduled flights. Patrol operations were also diminished resulting in reduced operations, however, aerial patrols assisted in nearly 1,900 felony arrests and over 550 arrests for misdemeanor crimes.

Special Events: This year's significant event for Aero Bureau was hosting the 22nd Annual National Airborne Law Enforcement Conference and Exposition at the Long Beach Convention Center. A year's worth of planning and preparation paid off in what was considered by many to be the most informative, educational, and entertaining conference in the Association's history. Occurring during the last week in August, the aviation community presented topics of vital interest to law enforcement officers assigned to aviation units throughout the Country.

Special Enforcement Bureau: The Special Enforcement Bureau (SEB) is composed of five details. This Bureau provides a variety of specialized services throughout the County with a current assigned personnel strength of 80 sworn and five civilians.

Special Enforcement Detail (SED): This Detail maintains a Special Weapons Team (SWT) availability on a 24-hour basis for handling barricaded suspect and hostage situations, and for serving arrest and search warrants in high risk or hazardous situations. The Tactical Narcotics Team (TNT) program continued to be highly successful. This program combines four to five SEB personnel (entry team) with members of the handling Narcotics Unit (perimeter security) for the service of some search/arrest warrants. It also augments station level

enforcement for specific needs. A "Mission Specific" program was established by

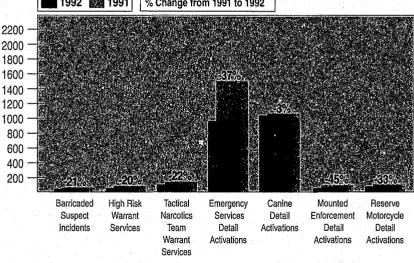
the Detail. Its purpose is to allow for a highly concentrated patrol effort by SEB personnel against a specific problem which is identified by the requesting patrol station. The Detail will mobilize to provide a law enforcement response at the scene of civil disorders and other man-made or natural disasters and also provide dignitary/site protection and jury or suspect security as dictated by special circumstances.

Emergency Services Detail (ESD): This Detail conducts searches and rescues, including mountainous and underwater operations, provides 24-hour paramedic capabilities/services, maintains law enforcement and rescue patrol in the Angeles National Forest, conducts investigations of all SCUBArelated deaths/accidents in Los Angeles County jurisdiction, and provides paramedic support for SWT Operations. On June 28th, ESD was reduced Special Enforcement Bureau Activity 1992 1991 % Change from 1991 to 1992

### **Support Recap** Forward

**Aerial Patrol** 

Looking InfraRed (FLIR) Searches	1,800
Assistance with Canine Searches	398
Assistance with Vehicle Pursuits	454
Assistance with Foot Pursuits	375
Calls	8,298
Observations	7,731
Details	1,924



by one sergeant and ten deputies due to budgetary curtailments. Air-5 rescue operations were reduced to four days per week.

Canine Services Detail: This Detail provides 24-hour police-dog services to assist field and SWT personnel with building and area searches for armed/violent suspects, searches for missing persons, bodies or evidence, and augments station patrol efforts through high visibility patrol.

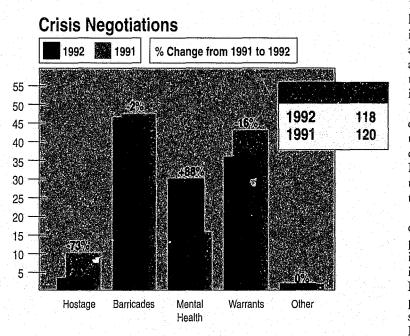
Mounted Enforcement Detail: This Detail provides mounted horseback teams to assist station personnel in crowd control, high visibility patrol of high crime/crowd areas, and with searches in difficult-to-access areas.

**Reserve Motorcycle Detail:** This Detail assists stations with traffic control and enforcement at major events or selected trouble spots. This year the Detail has been extremely effective combating traffic problems for patrol stations throughout the County. They also provide motorcycle escort and traffic control during specified funeral processions.

#### Crisis Negotiations Unit

Resolution through communication is the primary mission of the Crisis Negotiations Unit. The Unit is responsible for establishing and maintaining vital communication with hostage takers, barricaded suspects, suicidal individuals, and others who pose an immediate threat to the community. It is staffed with two on-call teams, whose members are ethnically diverse representing the predominant minorities comprising the citizen population of Los Angeles County.

The composite of critical incidents handled by the Crisis Negotiations Unit changed significantly in 1992. The overall number of activations decreased slightly over 1991 (118 for 1992; 120 for



1991), but the type of incidents possibly having the highest level of lethality increased sharply. These situations, involving armed or suspected armed mentally ill individuals, accounted for 36% (42 total) of all call-outs in 1992. This is a dramatic increase from 1991 where only 17% (16 total) of the activations were for this reason. This is an annual increase of 163%. Hostage taking situations decreased from 11 in 1991 to 3 in 1992, a reduction of 73%. The added dimension of negotiating violent or potentially violent mentally ill citizens adds a new challenge to negotiators in predicting human behavior. Psychiatrists from the Mental Health Alert Team assisted with these incidents, and additional training to meet this demand is ongoing with cooperation from the psychiatric/mental health experts.

A pilot program involving the deployment of volunteer on-call chaplains was conducted in 1992. The program's purpose was to assist family members and other individuals involved with the emotional trauma that accompanies a critical incident. The chaplains were assigned to the Crisis Negotiations Team and were available 24-hours a day. The program proved beneficial in lessening the fear and confusion sometimes experienced by families and loved ones. Response from the community was very positive.

#### Mental Evaluation Team

In the past few years there has been a rapidly expanding population of mentally ill citizens in our communities. These individuals have been distanced from ongoing outpatient mental health services such as medication administration, case management, and patient follow-up. With State, County and private mental health systems laboring under severe budget curtailments, it has also become increasingly difficult to access mental health services in seeking placement of the chronically mentally ill. For this reason, the Mental Evaluation Team (MET) concept was developed. The MET team is expected to be fully operational in early 1993. It will be staffed by deputies and County mental health clinicians working in the field responding to assist uniformed deputies with calls for service involving the mentally ill in crisis.

A pilot project of the MET team was conducted in late 1991, in  $\frac{1}{3}$  of the Sheriff's jurisdiction. The estimated savings to County taxpayers, projected out for an entire year in all three Sheriff's jurisdictions, was over \$4 million. Upon presentation of the program's benefits, the County Board of Supervisors allocated funding for the MET to operate in fiscal year 1992-1993.



Los Angeles County Sheriff's Department Cadet Class 274



# ADMINISTRATIVE DIVISION







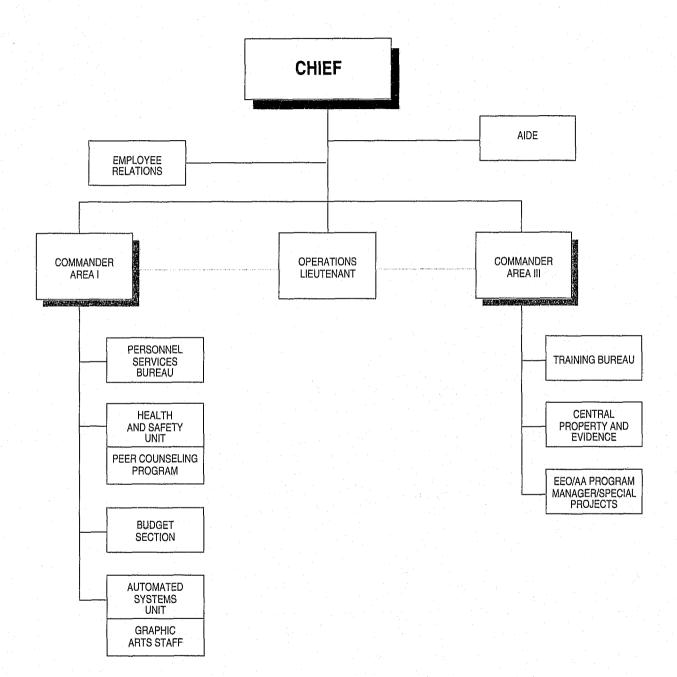






43

ADMINISTRATIVE DIVISION ORGANIZATION



### ADMINISTRATIVE DIVISION

The Administrative Division is comprised of Central Property and Evidence, Employee Relations, Graphic Arts, Health and Safety, Personnel Services, and the Training Bureau. The Division is responsible for providing administrative staff services to the entire Department. Functions of this Division include recruitment, personnel, training, education, and employee relations. Administrative Division is headquartered at the Hall of Justice.

#### **Central Property and Evidence**

Central Property and Evidence maintains storage and accountability for records of property and evidence received from stations and bureaus, pending final disposition as prescribed by law.

The Central Property and Evidence Section hosted the San Gabriel Valley Chapter, California Association for Property and Evidence (CAPE) meeting in January. A total of 20 law enforcement agencies participated in the meeting which included a tour of our Central Property Warehouse Operation.

Central Property assisted Special Investigations Bureau with a multijurisdictional, 40 location, warrant search, (RAID). One hundred and twelve illegal video poker machines and over \$12,000 were confiscated.

A total of 8,873 firearms, weighing 10.3 tons, were destroyed at Clean Steel Incorporated in Wilmington, California, during the Department's annual gun destruction.

This year, Central Property also received 72,655 line items of evidence which is virtually the same from 1991; however, the Unit processed 65,918 line items for disposal, an increase of 13% over 1991.

#### **Employee Relations**



Jeffrey Hauptman Employee Relations

This Unit is responsible for representing the Department in all matters pertaining to employee relations. Some functions include: conferring with representatives of employee organizations regarding new and proposed policies affecting hours, wages, and working conditions; coordinating the resolution of grievances and reducing grievances wherever possible; representing the Department at hearings regarding Unfair Labor Charges and non-disciplinary arbitrations filed by the unions; maintaining a close liaison with employees, employee organizations, County Management and Sheriff's Department management to coordinate the application of employee programs; pro-actively representing Department management in negotiations with certified employee organizations in order to safeguard the Department's ability to render adequate law enforcement services to the community; interpreting the 30 Memoranda of Understanding that cover employees in the Department and assuring uniform application of policies; and interpreting provisions of the County Salary Ordinance and the Manual of Policy and Procedures.

In 1992, Employee Relations processed approximately 400 grievances. The Unit receives approximately 75 to 100 phone calls daily requesting information on a variety of subjects. They continued to monitor negotiations at several tables still negotiating contracts into 1992.

During 1992, Employee Relations won two very important arbitration cases. In one case, the arbitrator found the release of probationary employees is not arbitrable; this decision had Countywide implications. The second case dealt with an involuntary administrative transfer of a deputy. The arbitrator denied the grievance, which reaffirmed management's right to effect transfers when in the best interest of the Department. In addition, Employee Relations successfully negotiated smooth, efficient processes for mass transfers of employees as a result of budget curtailments.







Top to Bottom: Chief William Waller; Commander William Stonich; and Commander Thomas Vetter

45

#### Health and Safety Unit

The Health and Safety Unit provides a myriad of important services to members of our Department. This year has seen a number of dramatic changes in our responsibilities as a result of recent legislative changes. The Americans with Disabilities Act necessitated the development of a uniform mechanism to assess employees' medical restrictions for return to work evaluation and State law mandated implementation of work evaluation and of an Injury and Prevention Program at each unit.

**Administrative Section:** The Administrative Section processed 4,229 Industrial Injury/ Illness forms for 1992. They also processed 304 medical restriction notices and handled over 12,000 telephone inquiries.

**Return to Work Section:** The Return to Work Section has evolved into a viable employee service and management support system. It established itself through a positive, uniform approach of preventing losses and returning ill/injured employees to work as soon as medically possible. The members of the Return to Work Section made 554 hospital and home visits and assisted employees and surviving family members with 25 funerals.

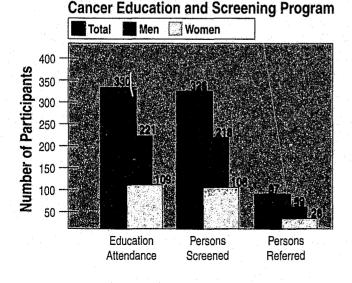
During the past year the Senior Employee Services Representatives (SESR) successfully returned to work 24 employees.

Health and Safety Section: To address wellness and safety issues, personnel in this section work with Cal-OSHA, the City of Hope, the Health Department, and others.

• Wellness Program: A Wellness Program proposal was made outlining a two-pronged, voluntary wellness program. Once the formal proposal has been approved, the program will be implemented Department-wide.

Currently Health and Safety is providing wellness information via *Star News* articles and wellness workshops. The wellness workshops are co-hosted by Health and Safety and Field Operations Region III Headquarters.

- Injury and Illness Prevention Program: The Sheriff's Department's Injury and Illness Prevention Program follows State laws which require employers to provide and maintain safe and healthful work places for their employees. Training was given to Sheriff's Department personnel designated by their unit as their injury and illness prevention program coordinator.
- · Bloodborne Pathogens Program: Federal law requires employers to offer hepatitis B vaccina-



tions, free of charge, on an on-going basis to employees who are "at risk" of contracting hepatitis B through their work duties. The Health and Safety Unit coordinated the Department's program, and over 2,500 employees received the vaccination series.

 Cancer Education and Screening Program: The Los Angeles County Sheriff's Department, together with the City of Hope, presented the Cancer Education and Screening Program, for the second time. A summary of Department personnel who participated appears in the graph.

Discussions are currently being held with City of Hope personnel to offer this program yearly.

Alcohol Awareness Program: The purpose of the Alcohol Awareness Program is to provide confidential counseling for employees with alcohol related problems, and their families, co-workers, and supervisors. The counseling services are for anyone in the Department whose life or job is affected by excessive drinking no matter who the substance abuser is.

During the last year, the Alcohol Awareness Sergeant saw 44 Department members for alcohol abuse; held 131 counseling sessions; visited hospitals on 16 occasions; made 18 presentations; and had over 1,200 contacts with clients.

• Peer Counseling Program: The Department's Peer Counseling Program is an employee assistance program which offers confidential support and guidance by trained peer volunteers to all Department members experiencing a personal or professional problem. Whenever possible, the trained volunteers have personally experienced the same (or very similar) problem currently affecting a co-worker.

Currently there are 57 volunteers active in the Peer Counseling Program. These volunteers made more than 300 contacts, volunteering several hundred hours throughout the year, with co-workers who were "hurting."

#### **Personnel Services**

This year, Personnel Services has been selected as the highlighted unit for the Administrative Division (see page 75).

#### **Training Bureau**

In 1992, the Recruit Training Bureau and the Advanced Training Bureau were consolidated into one unit under one Captain. The Training Bureau remains headquartered at the STARS Center in Whittier, and has again presented thousands of hours of Recruit and In-Service training to our Department and outside agencies.

The Training Bureau responded to the Los Angeles Riots in April by supplying 2 full platoons of sworn personnel to the affected areas. Included in those personnel were 61 newly sworn Deputy Sheriffs who had, only hours earlier, graduated from the Academy as members of class #279.

Training Bureau personnel, in conjunction with other Department personnel, developed a training course in Cultural Diversity. The course was presented to recruit classes in a 32 hour block of instruction, and serves as the basis for a facilitator instruction workshop to train facilitators, who will in turn present training to all Department personnel during the coming year.

**Recruit Training Unit:** This year, the Recruitment/Pre-Employment Unit tested 824 applicants for the position of Deputy Sheriff Trainee. Of those, 407 went through the background investigation and only 24 were hired. Since the Department ceased hiring Deputy Sheriff Trainees in mid-1992, a total of 220 applicants who were approved for hire could not be offered positions.

For the first time in the Department's history, the Recruit Training Unit conducted a basic Academy class exclusively for participating agency recruits. On October 20, 1992, class #281 began with 26 recruits from 12 different city police agencies within Los Angeles County.

In 1992, the Recruit Training Unit conducted four Academy classes. A total of 272 graduates successfully completed Academy training, including five graduates who were not affiliated with any department during their training.

Advanced Training Unit: The Advanced Training Unit has six specific training sections along with a centralized Operations Unit. The Weapons Training units include Biscailuz Center Range and Laser Village, in addition to the All-Purpose Ranges at the Pitchess Honor Rancho. The Emergency Vehicle Operations Center is located in Pomona on the Fairplex facility. The remaining units; Advanced Officer Training, Civilian Training, Computer Training Center, Media Resources and Operations are at STARS Center.

Over 300 Advanced Officer Training courses were conducted during 1992, lasting in length from 8 to 16-hour refresher courses to 40 or 80-hour courses. A total of 7,606 LASD personnel and 1,169 outside agency personnel participated in these training courses. A total of \$499,433 in POST (Peace Officers' Standards and Training) revenue was generated to support these training programs.

The standard Advanced Officer courses such as Patrol School, PR-24, Defensive Tactics, Instructor Update, Sergeant Supervisory School, Traffic Instruction, Drug Abuse Recognition Training, and



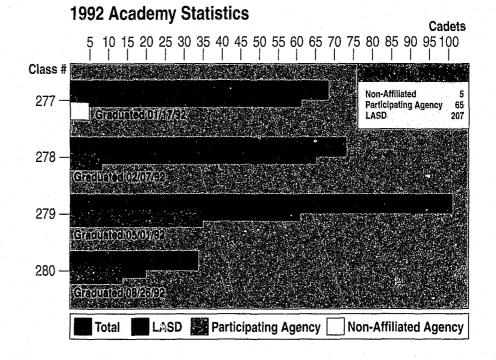


**Top to Bottom:** Victor Rampulla - Personnel Services and Captain William Sams - Training Bureau

Four-Wheel Drive Training had participation of 2,520 students from LASD and 509 students from outside agencies. Seven mobile shooting ranges were in full operation during the year accommodating 43,063 qualification courses. In addition, 41,101 qualification courses were shot at the Biscailuz and Pitchess Honor Rancho ranges. Several specialized weapons training courses were developed, including three courses at Laser Village. Two of the Laser Village courses utilize the ICAT Apogee System, an interactive video for "shoot/don't shoot" training. A total of 2,180 LASD students and 133 outside agency students participated in Laser Village Training.

With the continuing automation of Department procedures, the Advanced Training Unit offered Wordperfect and other computer training which had participation of 1,120 LASD personnel and 104 outside agency personnel.

The Emergency Vehicle Operations Center (EVOC) in Pomona, conducted basic and advanced driving courses in addition to extensive vehicle and tire testing for the Department. A total of 1,036 LASD students and 403 outside agency students were trained at the EVOC course. The EVOC staff has the distinction of training instructors from other agencies in the State and the country. During September, 1992, as in previous years, the EVOC staff moved to Fox Field in Lancaster where they trained LASD personnel from North County facilities in addition to personnel from Kern County agencies.

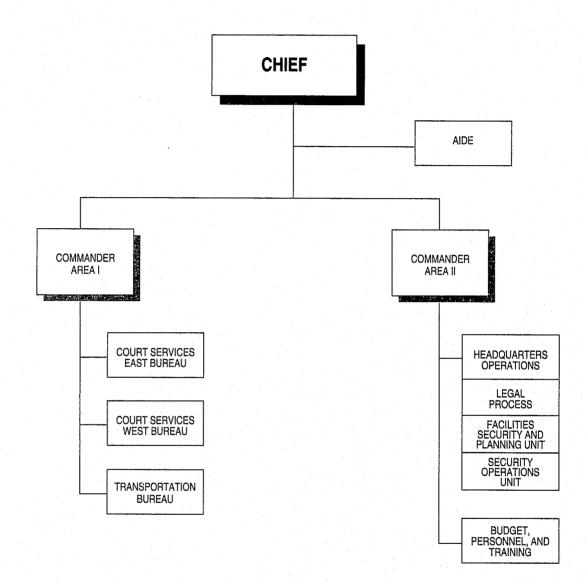


#### 48 \star Year in Review 1992



# COURT Services Division

### COURT SERVICES DIVISION ORGANIZATION



### COURT SERVICES DIVISION

This Division is responsible for carrying out the duties of the Sheriff as the Chief Ministerial Officer of the Superior Court of the County of Los Angeles by serving and enforcing civil and criminal processes submitted to them by the courts, attorneys and litigants, and by providing bailiffs to the Superior and justice courts. The Division is comprised of East, West, and Transportation Bureaus and the Headquarters Unit.

#### **Court Services East Bureau**



East Bureau provides services to the following courts: Criminal Courts Building, Avalon, Compton, Eastlake, Juvenile Justice Court, Long Beach, Los Padrinos, Mental Health, Norwalk, Pomona, Central Jail Arraignment Court and the new Edmund D. Edelman Children's Court. The Bureau is also responsible for the custody of prisoners at these facilities and 12 Municipal Court lockups.

Beginning in July, all Los Angeles County child dependency hearings are heard at the new Children's Court in Monterey Park. This 25-courtroom facility is the nation's first child oriented courthouse.

During the April Civil Disturbance, East Bureau provided a platoon to assist the city of South Gate in protecting the city's retail and commercial areas.

Captain Hugh McDonald, Jr. - Court Services East Bureau

East Bureau experienced, or anticipates, expansion at several courthouses:

 Pomona Courts: The Pomona Superior Courthouse Phase III renovation is complete. Three courtrooms, a lockup addition, and a women's locker

room are operational. The Municipal Courthouse addition is nearing completion. Two courtrooms and two new lockups with amenities for deputies will be completed in early 1993.

• Criminal Courts Building: Ten high security courtrooms are under construction and will be finished in early 1993.

#### **Court Services West Bureau**



Captain Burville Wenke Court Services West Bureau

West Bureau provides services to the following courts: Antelope Valley, Burbank, Central Civil West, Glendale, Inglewood, North Valley, Pasadena, Santa Monica, Sylmar, Torrance, Van Nuys, and the County Courthouse. The Bureau is also responsible for the custody of prisoners at these facilities and nine Municipal Court lockups.

During the April riot, West Bureau provided a platoon to assist Firestone Station in protecting retail and commercial areas. Personnel were also provided to assist Carson Station in protecting the Carson Mall from looters.

West Bureau experienced, or anticipates, expansions at several courthouses:

- Burbank Courthouse: Plans for a new wing containing two courtrooms and a main lockup are complete. Construction will start soon and will be completed in 1993.
- Los Angeles Municipal Court District: Two new Municipal Courthouses and a major renovation is being planned on the west side of the district. A total of 46 courtrooms and three main lockups will be built at three locations in Chatsworth, West Los Angeles, and near Los Angeles International Airports. The courts will be open between 1994 and 1996.







**Top to Bottom:** Chief Leroy Baca; Commander Patrick Devaney; and Commander Gary Osborn



Captain Ray Gott Transportation Bureau

- Van Nuys Superior Courthouse: The first phase of renovation is finished. The final phase, including a major lockup renovation, will be completed by mid-1993.
- North Hollywood Superior Courthouse: Plans to construct a new 15 Courtroom Superior Courthouse have begun. The completion date is scheduled for mid-1996.

#### Transportation Bureau

The Department's fleet of buses stands at 76, of which 56 are MCI's. The Bureau fleet also includes 17 vans and 9 radio cars.

The daily average volume of inmates transported to court in 1992 was 2,560. Of this total, the North County operation, located at Pitchess Honor Rancho, transports an average of 593 inmates to court each day. In addition, Transportation Bureau's Statewide Detail transported a total of 46,094 inmates to and from State facilities throughout California.

During 1992, Transportation Bureau transported a total of 2,001,973 prisoners and logged 2,718,565 miles.

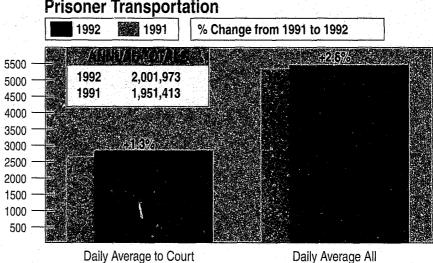
#### Headquarters Unit

The Headquarters Unit is composed of the Process Detail, Security Operations Unit, and the Facilities Security and Planning Detail.

The Division is responsible for serving a variety of subpoenas and civil processes throughout the County. Along with the Headquarters Unit, the ten branch offices handled over 128,000 processes. As a result, over \$19.8 million in court-ordered collections were made and over \$700,000 in service fees were received.

The Security Operations Unit, instituted in September 1990, was significantly reduced because of Department-wide budget curtailments. This Unit deals with special security operations for the Division, as well as providing security for the Board of Supervisors. Their duties include: threat assessments, intelligence gathering, responding to disturbances involving the Board of Supervisors, providing dignitary protection, investigating threats against Superior Court Judges, and assisting in high profile/security trials.

Budgetary curtailments also affected the Facilities Planning Detail. This detail was curtailed completely. Prior to curtailment this Detail coordinated 20 new courthouse construction or renovation projects throughout the County. Fiscal Services Bureau assumed responsibility for coordinating the Department's interest in courthouse construction projects. Also prior to these curtailments, the Headquarters Unit provided a platoon to assist Huntington Park Police Department in policing their City during the April Riot.



Transportation










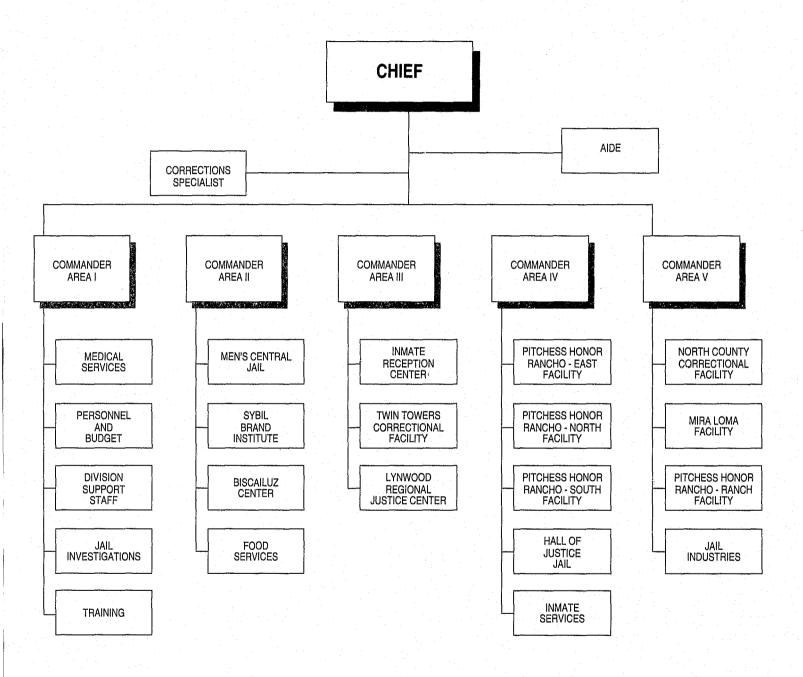








### CUSTODY DIVISION ORGANIZATION



### CUSTODY DIVISION

Custody Division is responsible for the operation of the County's jail system and for the custody, security, rehabilitation, and care of all sentenced and pretrial inmates held in Sheriff's custody facilities. The 11 custody facilities include: Inmate Reception Center (IRC); Men's Central Jail (MCJ); Sybil Brand Institute for Women (SBI); Pitchess Honor Rancho Facilities (PHR); East, Ranch, North, South, and North County Correctional Facility (NCCF); Mira Loma Facility, Biscailuz Center (BC); and the Hall of Justice Jail.

Inmate Population	1992	1991
Average Daily Count	21,901	21,357
Total Inmate Remands	252,051	255,520
Average Daily Remands	691	700
Total Inter-Facility Transfers	246,602	250,663
Average Daily Transfers	676	687

#### Jail Overcrowding Measures

The United States District Court Order regulating jail overcrowding, issued on May 24, 1988, is still in effect. This order requires the Sheriff to manage the inmate population so no facility exceeds the maximum permanent inmate capacity previously approved by the Court.

**Jail Population Reduction Programs** The following programs are currently utilized by the Criminal Justice System to relieve jail overcrowding.

- Accelerated Preliminary Hearing: A program was initiated in which inmates have a preliminary hearing within five days of arraignment, rather than 15 days.
- Emergency Citation Release: By authority of a Federal Court Order, this program provides for the citation release of misdemeanor bookings and/or remands with an aggregate bail amount of \$7,500 or less, or an aggregate warrant bail of \$500 or less. Under this program, citation releases were issued to 199,938 inmates from May 27, 1988 through December 31, 1992.
- Early/Percentage Release Programs: This program was implemented to ensure all inmates serve proportionate sentences. Through October 27, 1992, approximately 357,057 inmates have been released under this program. Up to this date, inmates have been released after serving 65% of their sentence. As of October 28, 1992, inmates are released after serving 60% of their sentence. Under this 60% program 14,522 inmates have been released through December 31st. This percentage is calculated after subtraction of all State mandated credits.

#### Jail Construction Projects

There are currently two jail construction projects which will add over 3,500 beds to the jail system at a cost of approximately \$490 million.

**Lynwood Regional Justice Center:** This facility will be the first regional jail. Scheduled to open in early 1994, this jail will provide 1,014 beds in a primarily direct supervision facility. The facility will include preliminary and arraignment courtrooms, as well as a Sheriff's substation. The total cost for the project is \$194 million, with the jail accounting for \$118 million.



Top to Bottom, Left to Right: Chief Robert Ciulik; Commander Alan Chancellor; Commander Michael Graham; Commander Michael Nelson; Commander Robert Pash; A/Commander Robert Spierer; and Captain Stephen Batchelor - Mira Loma Facility



















Twin Towers Project Correctional Facility: This facility includes a new intake and reception center, a 200-bed Correctional Treatment Center, 2,216 maximum security beds, and 96 disciplinary cells, for a total capacity of 2,512. Scheduled for completion in October 1994, the total cost of this facility is projected at \$373 million.

#### Biscailuz Center's Mental Health Program

This innovative new program opened at Biscailuz Center in March. The basis for, and intricacies of this program appears in the highlighted section (see page 78).

#### Medical Services

Medical Services is responsible for providing and coordinating health care services to the more than 20,000 inmates remanded to the care of the Los Angeles County Sheriff's Department. Public health, outpatient, inpatient, and emergency care services are provided at 11 facilities in six locations throughout the County. Medical Service provided a total of 232 hospital beds for males, 28 hospital beds for females, 38 infirmary beds, three 24-hour clinics and four 16-hour clinics. This is all accomplished by a staff of 492 full-time employees.

**Nursing Services:** Nursing Services is comprised of: emergency care, medication administration, communicable disease control, suicide prevention, and health education. This year Nursing Services conducted studies in early detection of health problems and inpatient acuity. The Nursing Quality Assurance program was expanded to provide monitoring and improvement of care issues unique to each inpatient unit.

**Professional Staff Association:** The Professional Staff Association (PSA) is comprised of physicians, dentists, and support personnel who provide health care for the inmate population. PSA's significant accomplishments for 1992, include the initiation of *PSA Today* (association newsletter), publication of three journal articles, presentation of a research paper in Chicago, and sponsorship of the Second Annual PSA Medical Education Conference in San Diego.

**Medical Support Services:** Providing health care requires diverse specialty services and technical support. For example, Medical Records opens from 200 to 300 new records every day. Every month Dietetic Services checks 15,300 modified diets and 18,000 regular diets for the inpatient area alone. Over 60,000 diagnostic tests were done monthly in our laboratory. Pharmacy Services provided 2,448 unit dosages per day to patients in the hospital area. Radiology Services performed 177,417 routine examinations and special procedures last year.

The Administrative Financial Services developed, implemented, and monitored the various private contracts utilized by Medical Services. This unit is also responsible for establishing fiscal controls and developing the unit's budget allocation. Materials Management supports the entire unit through the procurement of needed equipment and supplies. They are responsible for monitoring the preventive maintenance activities throughout our facilities. Staff training and inservice are coordinated through Staff Development. Responsible for the maintenance of the 500 employee files is Medical Services' own Personnel/Payroll unit. Overseeing the environmental cleanliness of the hospital areas in both Central Jail and Sybil Brand Institute are the General Services personnel assigned to Medical Services.

As we move closer to the 21st Century, Medical Services and Custody personnel will continue to meet the challenges and demands of those in need of medical care.

**Top to Bottom, Left to Right:** Captain John Bryan - L, , wood Regional Criminal Justice Center; Captain Dennis Dahlman - Central Jail; Captain Allan Etzel - Pitchess Honor Rancho, Ranch Facility; Captain Stuart Hansell - Biscailuz Center; Captain Patrick Mallon - Twin Tower Correctional Facility; Captain William Martin - Sybil Brand Institute; Captain Allen Mathews - Hall of Justice Jail; Captain Herbert Pettus - North County Correctional Facility; Captain John Phillips -Pitchess Honor Rancho, North Facility; Captain Albert Scaduto - Pitchess Honor Rancho, East Facility; Captain Jerry Skaggs - Inmate Reception Center; and Captain Robert Wilber - Pitchess Honor Rancho, South Facility





91



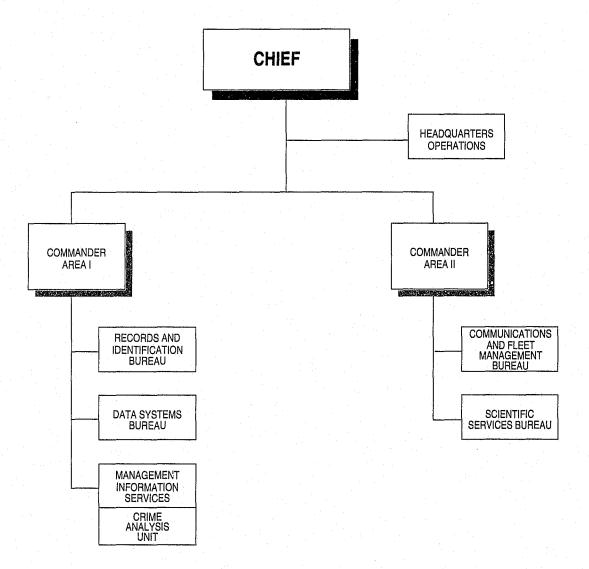






# TECHNICAL Services Division

## TECHNICAL SERVICES DIVISION ORGANIZATION



### **TECHNICAL SERVICES DIVISION**

Technical Services Division is comprised of Communications and Fleet Management, Data Systems, Records and Identification, and Scientific Services Bureaus as well as Management Information Services. The Division maintains the automated system for timekeeping and personnel information, provides communications and fleet services, Countywide criminal justice data systems applications, statistical information, record keeping, warrant and identification services, and scientific/criminalistic services.

#### **Communications and Fleet Management Bureau**



The Communications and Fleet Management Bureau provides quality communications and appropriate vehicles in a cost-effective manner to support operations of the Department.

**Fleet Management:** During the months of July, November, and December, the Fleet Operations Unit conducted tests of 1993 model vehicles to evaluate their performance and durability. Testing procedures are nationally recognized as the standard for accepting law enforcement vehicles.

#### **Radio Room**

Captain Gary Snelson Communications and Fleet Management Bureau

 Participated in the Peace Officer Standards and Training (POST) Dispatcher Course Curriculum Update Committee and the Dispatcher Test Committee. These committees standardized performance tests which

help identify candidates who possess the abilities required in the specialized field of dispatching.

- Provided off-site training of the Mutual Aid Communications System to participating Los Angeles County law enforcement agencies.
- Administered entry level classroom instruction to novice communication operators and provided in-service training for experienced operators.

#### Systems Maintenance

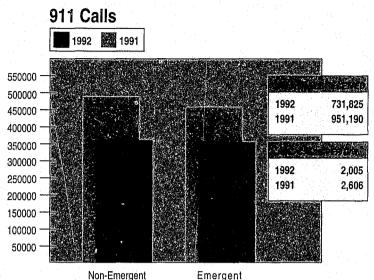
- Maintained the equipment and software that processed approximately 1,050,000 data transactions per day without any major failures. This was a 24% increase over the 810,000 per day average in 1991.
- Maintained the Department's 3,300 portable radios; 1,300 mobile radios; 1,100 mobile digital terminals; 38 radio receiver/transmitter sites; radio and computer-aided dispatch equipment at all stations and bureaus; and all communications equipment at the Sheriff's Communications Center.
- Coordinated all movement, replacement and expansion of the Department's 7,600 line telephone system. Ongoing or new projects included the following: Lynwood Regional Justice Center, Twin Towers Correctional Facility, County Emergency Operations Center, Sheriff's Administrative Headquarters, and the remodeling of Industry and Temple Stations.
- The Stolen Vehicle Recovery Systems (LoJack and Teletrac) have assisted the Department in recovering 55 stolen vehicles since the systems were activated two years ago. LoJack has approximately 32,000 units installed in customers vehicles, while Teletrac has approximately 4,000.







Top to Bottom: Chief William Baker; Commander William Hinkle; and Commander Gerald Minnis



Calls

Non-Emergent Calls



Captain Claude Farris Data Systems Bureau

• The total number of 9-1-1 calls received this year was less than last year. The graph shows the projections made based upon two three-day surveys conducted in February and October.

#### Data Systems Bureau

This year necessary funding issues called for the suspension of three major development projects and a complete reorganization of the Bureau to provide a sufficient number of personnel to concentrate on the remaining prioritized projects. Projects suspended included the following:

The reorganization of Data Systems Bureau staff enabled maintenance of existing systems to continue and also to provide the opportunity to develop priority projects:

Office of Professional and Ethical Standards (OPES) and the Sheriff's Early Warning System (EWS): The OPESII/EWS Project is a database and decision support computer application development effort. The OPES component will capture and manage data for all administrative investigations, civil lit-

igations, discovery, service comments, use of force, and deputy involved shootings. When completed, the system will use an integrated, relational database environment. It will provide data entry to be decentralized at patrol stations and custody facilities. The management of data will be centralized at OPES Headquarters. Unit commanders and authorized personnel at these decentralized locations will have information access and query capabilities. The EWS component of the OPESII/EWS project will allow LASD executives, management, and authorized staff to perform a wide range of database and decision support operations in an easy to use, graphic, icon-driven information processing environment. OPES I is featured by Data Systems Bureau in highlighted units (see page 80).

Sheriff's Information Network and Infrastructure (SINAI): The SINAI Project will define user requirements and implement a basic suite of office automation solutions for Department executives and their support units. The staffing of this unit is comprised of a Work Group Rollout Team, an Office Automation Group, and a Quality Assurance component. The Work Group Rollout Team is responsible for analyzing, assembling, and installing a standardized suite of office automation tools for the Office of the Sheriff, Undersheriff, Assistant Sheriffs, Division Chiefs, and Commanders. The Office Automation Team is responsible for analyzing, designing, and maintaining office automation tools that will evolve over time to include electronic mail, document processing and management, spreadsheet, calendaring, and scheduling for Department executives, their staff, and support units. The Quality Assurance Team is responsible for ensuring the software solutions implemented in the area of Office Automation and the Work Group Rollout meet the quality standards and measurements for all work to be performed in the SINAI Project.

Automated Timekeeping and Personnel System (ATPS)/Countywide Timekeeping and Personnel Payroll System (CWTAPPS): The scope of the ATPS/CWTAPPS interface is four-fold: one, to clarify and validate the functional impact of changes brought about by the implementation of CWTAPPS Phase II upon ATPS and upon the Sheriff's Department; two, to identify alternatives, manual, automated, or otherwise, to address these changes; three, to evaluate these alternatives and to identify the most suitable course of action, and, four, to design, code, test, and implement any required ATPS modifications in order to provide a viable timekeeping interface.

New/Regional Allocation of Police Services (New/RAPS): The scope of this project is to develop a RAPS database using the Oracle Relational Database Management software to produce a production-ready system. The system will migrate from the existing non-relational platform to a relational,

open systems environment. The timeliness and accessibility of RAPS information will be improved by providing the ability for ad hoc reports and localized processing of downloaded data. The quality of RAPS information will be improved by enhancing the presentation and analytical value of the information.

Mainframe Systems Support Unit (MSS): Staffing of the Mainframe Systems Support Unit enables computer maintenance for five major Sheriff's systems. The systems include the Automated Justice Information System, Event Index, Countywide Warrant System, Personal History Index, and Civil Process Accounting System.

Network Administration and Technical Support (NATS): This section was organized to support newly developed systems within the Department, such as the OPESII/EWS, SINAI, and various local and wide area networks being set in place throughout the Department. This support includes networking coordination and development, systems and database administration, systems security, user assistance (Help Desk), and training in both computer familiarization and software applications. Hardware and software installation of NeXT workstations and network configuration was completed throughout the Technical Services Division, Civil Litigation Unit, Internal Affairs Bureau, and Offices of the Sheriff, Undersheriff, and Assistant Sheriffs. A Help Desk was established to assist users with the new NeXT workstations.

#### Management Information Services

Management Information Services (MIS) is assigned to Technical Services Division Headquarters. Established in the Fall of 1990, MIS includes the Statistics Unit, the Headquarters Crime Analysis Program, a Technical Unit, and Operations Unit. Hit heavily by this year's budget curtailments, MIS lost almost 30% of its funded items.

**Statistics Unit:** The Statistics Unit is responsible for gathering, verifying, and maintaining all criminal, noncriminal, and arrest statistics for the Department. The Unit is tasked with the timely analysis and distribution of this data in the Sheriff's *Monthly Statistical Report* and the annual *Year In Review* publication. The Statistics Unit liaisons with the State's Bureau of Criminal Statistics to provide all required statistics. Additionally, the staff processes all requests for statistics which includes media, public, subpoena and Departmental requests. This year, the Unit processed 405 requests for information.

**Crime Analysis:** The Crime Analysis Program was established in 1985, to support patrol and detective personnel by identifying crime trends, patterns, series, and possible suspects. Currently, the headquarters office coordinates and functionally supervises 19 crime analysis units located throughout the County staffed with a total of 20 crime analysts. Recent budget curtailments resulted in the loss of five budgeted items, reassignment of three analysts, and the elimination of four crime analysis units: Lennox Station, Marina del Rey Station, Metro Vice Bureau, and Pico Rivera Station. In spite of these curtailments, Unit performance was outstanding in 1992, as evidenced by the table listing assistance provided to patrol stations and select Detective Division bureaus.

Additionally, the Crime Analysis Headquarters Unit implemented a monthly newsletter for all crime analysts and unit supervisors; introduced a unit staffing model; implemented an automated Crime Analysis Unit Monthly Report system; and prepared a five year status report outlining the Program's accomplishments and challenges.

**Technical Unit:** The Technical Unit is responsible for providing mainframe and microcomputer support to the MIS staff. A desktop publishing function was added to create professional statistical reports, newsletters, and training manuals.

**Operations:** The Operations Unit is responsible for the Event Index System, reporting districts, ORI's (Originating Agency Identifier), and statistical codes. The Unit's primary task is to manage end-user requests for system enhancements and corrections. This Unit is also tasked with monitoring stations' and bureaus' compliance with the Policy and Procedures Manual requirements for processing crime report data.

### 1992 Crime Analysis Statistics

Requests for Information	11,071
Self-Initi- ated Activity	2,888
Products Produced	4,579
Series/ Patterns Identified	591
Suspects Identified	265
*Suspects Arrested	544
*Cases Cleared	1,040
*Property Identified	295
Property Recovered	\$210,075,688

\*Assisted Patrol Detectives



Captain Susan Burgoon - Records and Identification Bureau and Barry Fisher -Scientific Services Bureau

#### **Records and Identification Bureau**

Records and Identification Bureau is responsible for the collection, input, and storage of most documentary and electronic records; retrieval of records; and the production of information based upon these records. Records and Identification Bureau is also the proprietor of the Los Angeles County Regional Identification System, a component of the Statewide CAL-ID system, the Countywide Warrant System (CWS), and the Personal History Index (PHI) component of the Automated Index.

**CAL-ID System:** The County's CAL-ID System database of fingerprint records exceeds 2.17 million, with approximately 10,000 new fingerprint records added monthly. A total of 6,581 latent fingerprint cold-search hits were made since the system became operational in December, 1987. The system software was upgraded to allow direct access to the fingerprint databases of the various Full Use Access Agencies within California as well as those states belonging to the Western Identification Network (Oregon, Washington, Idaho, Utah, Wyoming, and Nevada). System users now have direct access to those agencies' databases when conducting ten-print or latent searches.

**CAL-ID Live-Scan:** Records and Identification Bureau staff, with the assistance of Internal Services Department, is in the final stages of a local procurement for an integrated network of live-scan booking terminals.

**Countywide Warrant System:** The Countywide Warrant System (CWS) currently contains 1,990,882 Los Angeles County Municipal and Superior Court warrants. Approximately 504,848 (25%) of these warrants are the result of criminal filings by the Sheriff's Department.

#### Scientific Services Bureau

The Scientific Services Bureau is a modern, highly sophisticated crime laboratory which applies new technological advancements to support investigations for the Sheriff's Department, independent police agencies and other elements of the criminal justice system throughout Los Angeles County. The Bureau provides a full range of forensic science services including: the identification, collection, preservation, and analysis of physical evidence; photographic services; firearm and toolmark identification; polygraph examinations; collection and identification of fingerprint evidence; and questioned document examinations.

The value of properly collected and preserved evidence examined by a trained analyst is crucial in criminal investigation. Forensic science work has become an essential tool used by the criminal justice system in both routine and noteworthy cases. This year Scientific Services Bureau was involved in the following:

**Intoximeter 3000:** The new Intoximeter 3000 breath testing instrument is deployed at 65 locations within Los Angeles County. Each instrument is connected via a telephone modem to a centralized computer at the Crime Lab. The computer permits remote monitoring of test results, data collection, and diagnosis of instrument malfunctions. An extensive training program is ongoing to ensure deputies and police officers are trained in the proper operation of this instrument.


**DNA Program Development:** In January, Scientific Services Bureau received approval to purchase equipment, lease laboratory space, and receive training from the staff at the USC Medical Center towards the goal of initiating a DNA genetic testing program. This powerful new technique is capable of identifying individuals from their body fluids and tissues by the analysis of the genetic materials present. A rigorous validation of procedures and population studies are currently in progress before casework can begin.

Scientific Services Bureau's Toxicology Section is one of the highlighted units for Technical Services Division (see page 81).





91









# HIGHLIGHTED Units

### COMMERCIAL CRIMES BUREAU

by Lieutenants Joe Lista, Ken Chausse, and Steve Curry, Commercial Crimes Bureau

Commercial Crimes Bureau consists of three details responsible for the investigation of cases involving arson/explosives, forgery/fraud, and vehicle/metal theft.

#### Arson/Explosives Detail

The Arson/Explosives Detail is responsible for investigating the cause and origin of all fires with a value loss over \$1,500 as well as those fires which are deliberately set. It also investigates and renders safe explosive devices.

**Major Investigations:** The Detail was busy this year investigating 145 riot related arson fires which totaled a monetary loss of nearly \$30 million. In addition, the Detail is the lead investigative agency in a task force conducting a reevaluation of approximately 2,000 arson investigations in the Southern California area, over the past eight years, to determine if they were set by Glendale Fire Captain John Orr.



Commercial Crimes Bureau's new Explosives Bomb/Robot Truck.

**Arrests:** The Detail was involved in many notable arrests during the year including: the arrest of a major fireworks distributor with over 40,000 pounds of illegal fireworks; a member of a Cuban paramilitary group with five pounds of C-4 military explosives; three teenagers, in two separate incidents, who set fire to Valinda Elementary School and Agoura High School, with a total loss of \$900,000; and a teenager who set 16 arson fires over a 13-month period in a La Mirada neighborhood.

**Training:** During the year, the Detail was instrumental in improving training for our personnel and those of outside agencies. The Detail was recognized nationally for being the first California agency to host an FBI Bomb Technician Recertification Class.

**Equipment:** The Detail obtained and refurbished a Special Enforcement Bureau roll-out truck that had been turned over to Fleet Management for salvage. The truck is now used as a combination bomb/robot response vehicle. This new combination vehicle eliminates responding two bomb trucks to explosives related incidents in Los Angeles County, thereby improving response time.

**Render Safe:** This year, bomb technicians from the Arson/Explosives Detail responded throughout Los Angeles County to over 400 explosive related incidents. Over half of these responses were to investigate and render safe suspected explosive devices or actual bombs. To accomplish their mission, the technicians used a variety of equipment, including disrupters, robots, X-rays, bomb suits, and, on occasion, high explosives. The bottom photograph depicts an incident in Santa Monica where a disrupter was used to render safe a suspicious package. The photo was taken at the time the disrupter device detonated and the package contained only video cassettes.

#### Forgery/Fraud Detail

The Forgery/Fraud Detail is responsible for investigating frauds reported to the Department as well as the forgery of credit cards, checks, prescriptions, and other documents. The number of forgeries and frauds exploded in recent years with a 116 percent increase since 1988.

Automated Commercial Crimes Information System: In March, the LASO (Los Angeles Sheriff's Office) Foundation provided funds to develop the second phase of the Automated Commercial Crimes Information System (ACCIS) project. This system, which provides a central database for all



A 'suspicious package' is remotely opened by a bomb technician using a disrupter.



File Server of ACCIS.

forgeries and frauds reported to the Department, is currently on-line and operational. Once the system is completed, ACCIS staff members will begin the process of expanding it to include other law enforcement agencies throughout the County. The system gives detectives a valuable investigative tool, provides case status and tracking for supervisors, and supplies management information for the Bureau's administration.

Investigative Information Center: In July, a new building was placed in service vt the STARS Center designed to house the Computer Crimes Unit and the Division's Investigative Information Center. Currently, this modular structure houses a vast array of specialized computer equipment used by the two computer crimes investigators assigned to that unit. The ACCIS system is also located in this building, with future plans for the addition of many other systems. When complete, the Investigative Information Center will provide a central location wherein investigators will be able to quickly access a wide variety of investigative information.

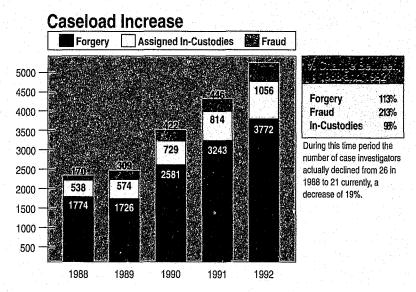
#### Vehicle/Metal Theft Detail

This Detail is responsible for the identification of vehicles with altered or missing identification numbers (VIN's). In addition, the Detail investigates thefts of heavy duty commercial and construction vehicles/equipment and inspects tow yards, repair shops, dismantlers, and metal and wrecking yards. The Detail also investigates major vehicle theft networks and rings.

**Major Investigation:** Vehicle/Metal Theft Detail detectives completed a six-month investigation concerning the theft and possession of high value Porsche automobiles and related vehicle parts. The investigation centered on East Los Angeles repair shops involved with auto theft networks. Twenty vehicles were identified and seized. Felony charges were filed on all suspects. In addition to a myriad of stolen vehicle parts, seven complete vehicles were recovered and six additional vehicles were ordered forfeited in civil proceedings.

**Vehicle Theft Program:** The Detail developed a Countywide multijurisdiction vehicle theft curtailment program. The program provides a regional multi-agency infrastructure that enhances law enforcement's capacity to deter, investigate, and prosecute vehicle theft crimes. The program is funded through a one dollar annual vehicle registration fee authorized by SB 2139, which will begin enforcement in May 1993.

**Border Interdiction:** It is estimated over 20,000 stolen vehicles are transported across our southern border into Mexico each year. Vehicle theft detectives joined with the California Highway Patrol, the Federal Bureau of Investigation, U.S. Customs, the Arizona Department of Public Safety, Texas authorities, and others, in a multi-agency interdiction effort along the Mexican border. A total of 59 stolen vehicles were recovered in a two-day effort that also resulted in the arrest of 30 suspects. An additional 60 suspects were arrested for drug and other offenses. Contraband seized included 260 pounds of marijuana, 23 pounds of cocaine, six drug seizure vehicles, six illegal weapons, and \$13,000 in cash. Ninety-six illegal aliens were returned to Mexico.

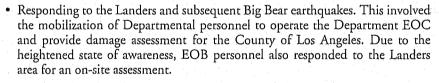


· . .


### EMERGENCY OPERATIONS BUREAU

The Emergency Operations Bureau's (EOB's) responsibilities include strategic planning for emergencies; tactical planning for major Departmental events and governmental agencies; maintenance of the Department and County Emergency Operations Center (EOC); coordination of disaster preparedness plans and disaster preparedness training. The significant accomplishments for 1992 included:

- Mutual Aid coordination and training.
- Coordinating pre-riot conferences. For a period of six weeks prior to the rioting, EOB hosted meetings attended by Department executives in preparation for civil disturbance.
- Activating the EOC and coordinating the platoon assignments of over 7,000 Department personnel during the LA Riot.
- Providing a team liaison to Beverly Hills Police Department and coordinating the response to the Gay Rights demonstrations in West Hollywood and Beverly Hills.
- Activating the Department EOC and coordinating the Department's response to flooding as a result of the heavy rains and mud slides throughout the year.
- Writing the operations plan, staffing, and managing over 700 Department personnel in troubleshooting, security, and transportation of the ballots for the June Primary and November General Elections.
- Writing the operations plan, staffing, and managing personnel assigned to the Gay Pride Parade in June.



- Writing an operations plan, staffing, and managing over 800 Departmental personnel during the Annual Tournament of Roses Parade. Additionally, due to intelligence information, EOB staff was instrumental in making seven arrests of animal rights activists who attempted to disrupt the parade.
- A generic form of EOP 1-7 (Incident Command System) was written to accommodate law enforcement agencies in the Southern California area and provide a more unified, cohesive operational format in the event of mutual aid operations. However, this concept is now being utilized by law enforcement agencies throughout the United Sates. Assistant Sheriff Harper and Lieutenants Odenthal and Beene, as representatives of the Department, have made numerous presentations on this topic throughout the United States.
- Other responses by EOB include equipment response to a plane crash in Altadena and a plane crash in Rosemead. The logistics staff responded on numerous occasions throughout the year assisting the jails due to a power outage, assisting Homicide by providing lighting for crime scene investigations and assisting GET (Gang Enforcement Team) and OSS (Operation Safe Street) on a variety of warrant services.
- The County's new EOC building is a unique project that has already received local, State, and national attention from emergency planners. The County



Artist's rendition of the proposed Emergency Operation Center.

Emergency Operations Center will be located immediately south of the Sheriff's Communication Center. Principal features include a base isolated seismic design to ensure protection against an 8.3 magnitude earthquake and an Emergency Management Information System that will have state-of-the-art audio/visual distribution throughout the facility. This system will ensure swift, accurate data communications between the County Emergency Operations Center, stations and other County department emergency operations centers, and the State Office of the Emergency Services in Sacramento.

The County Emergency Operations Center is designed to support over 150 staff members with food and water for up to seven days, and will include redundant mechanical, electrical, and plumbing systems. The building will also have daily office space for the staff of the Emergency Operations Bureau and the disaster planners from the seven other major County departments. When completed, the County Emergency Operations Center will provide the environment and technology required by the County to respond effectively to the needs of the residents in the event of an emergency or disaster.

There is no other bureau in the Department which deals with such a wide range of law enforcement issues related to emergency response and tactical planning. Inter-agency communication has become paramount, as a result of the riots of 1992.

Next year will see new emergency procedures, law enforcement mutual aid training, and exercises which will include the mobilization of hundreds of officers throughout the County. The Emergency Operations Bureau is an integral part of the Department's proactive response to providing a *Tradition of Service* to the community.

## MULTIJURISDICTIONAL CRIMINAL Apprehension Detail

The Multijurisdictional Criminal Apprehension Detail (MCAD) was created in 1983. The overwhelming success of the early 1970's South Bay Burglary Team validated the multi-agency concept and demonstrated the need for additional teams to address the transient career criminal. As a result, the West Regional Burglary Team (WRBT) was formed in 1982 and the South Central Burglary Team (SCBT) was created in 1983. MCAD was formed at the same time as the SCBT to lend direction to the multijurisdictional teams by coordinating and managing their activities.

Over the next eight and a half years MCAD grew to include a total of six surveillance teams and a Crime Analysis Unit. The new teams added include the Burglary Apprehension Team (BAT), the West Criminal Apprehension Team (WCAT), and the Cargo Criminal Apprehension Team (Cargo CATs). To support these teams the South Bay Regional Crime Analysis Unit was reassigned to MCAD.



Cargo CATs is staffed by highly skilled investigators representing the Los Angeles County Sheriff's Department, Federal Bureau of Investigation, California Highway Patrol, Los Angeles Port Police, Vernon Police Department, and the Los Angeles Police Department.

As a longtime proponent of the multi-agency concept, MCAD's first unit commander was instrumental in the establishment of other multi-agency teams within the Sheriff's Department, including the North Surveillance and Apprehension Team (NORSAT).

The objective of MCAD's surveillance teams is to impact the activities of the transient career criminal. Traditional law enforcement operations, such as patrol and detectives, primarily react once a crime has been committed. Local investigators often obtain information on criminals, but are unable to pursue the investigation because of time and resource constraints. MCAD teams investigate any crime (except for major narcotics cases) and use a pro-active approach to impact these transient career criminals and receivers of stolen property.

The surveillance and investigative abilities of a multijurisdictional team exceed that of any single agency. Once a criminal is identified by a team member, station, or police department investigator, a surveillance is initiated. Most of the time the criminal is apprehended "in-progress" if the crime is non-violent or prior to the commission of a violent crime, if at all possible. The "in-progress" arrests strengthen prosecutions, and the majority of the suspects plead guilty at the arraignment or the preliminary hearing.

From 1984 through 1991, MCAD surveillance teams were involved in a number of significant and noteworthy cases. These included, among others, the Night Stalker case and the Joseph Wells Noble child molester case. The teams were also responsible for the arrest of a number of bank robbery suspects. During this period MCAD teams made a total of 4,437 arrests, cleared 6,726 cases, recovered more than \$42 million in stolen property, and seized more than \$19 million in illegal narcotics.

Because of the recent Sheriff's Department budget reductions, as well as the independent police department budget cuts, MCAD is comprised now of only two surveillance teams, BAT and Cargo CATs.

Although MCAD is assigned to Field Operations Region II, the teams are available as a resource for any Department unit. MCAD investigators operate under the philosophy their job is to be "problem solvers" and to assist station and bureau investigators with their caseloads.

The BAT team is housed at Lomita Station and is comprised of one sergeant and five deputies. The team conducts a variety of surveillances and undercover investigations of career criminals who are known to target these areas. This year, BAT made nearly 100 felony arrests. Of these arrests, 28 were for burglary, 15 for vehicle theft, and 11 for armed robbery. A significant number of arrests were also made for grand theft and receiving stolen property. BAT also assisted other Department units in another 22 arrests.

PROPERTY REC	OVERED
Burglary Apprehension Team	\$1,615,900
Cargo Criminal Apprehension Team	\$28,825,600
South Central Apprehension Team and West Criminal Apprehension Team (January - June only)	\$841,100

The Cargo Criminal Apprehension Team (Cargo CATs) was formed in January, 1990, to address the rapid increase in cargo thefts occurring in Southern California. Cargo CATs was formed on the basis of a "partnership" between law enforcement and the transportation industry working toward a common goal.

To this end, Cargo CATs is available to conduct in-depth cargo theft investigations of a highly specialized nature. Electronic surveillances and sting operations are frequently used to apprehend the cargo thief and his receiver, recover the stolen cargo, and successfully prosecute those responsible. Cargo CATs does not assume caseload assign-

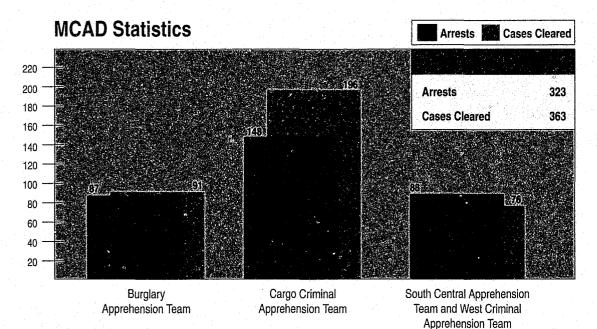
ments, but merely augments cargo theft investigators from the local, State, and Federal law

enforcement agencies. This multijurisdictional group concentrates primarily on cargo thefts occurring in Los Angeles County; however, investigations have led the team to locations throughout Southern California and as far as the state of New Jersey. Cargo CATs is now staffed by a total of 15 dedicated and highly skilled investigators representing the following agencies: Los Angeles County Sheriff's Department, Federal Bureau of Investigation, California Highway Patrol, Los Angeles Port Police, Vernon Police Department, and the Los Angeles Police Department.

As a result of an ongoing close working relationship with Commercial Crimes Bureau, a sergeant from that unit is the Cargo CAT supervisor. This unique relationship has proven to be exceedingly beneficial for both Field Operations Region II and Detective Division. To our knowledge Cargo CATs is currently the only unit of its kind in the United States exclusively conducting cargo theft investigations.

Since the team's inception in 1990, Cargo CATs recovered more than \$47 million in stolen property. This year alone, the team recovered property valued at more than \$28 million.

MCAD's surveillance teams are supported by the MCAD crime analyst and a staff of 12 dedicated Sheriff's civilian volunteers. The volunteers each work at least one day per week and their efforts are greatly appreciated by all of the MCAD personnel.



(January - June only)

## TRANSIT SERVICES BUREAU

In the Fall of 1989, Sheriff Block made the decision to pursue the policing contract for the Metro Blue Line. In 1990, a multi-year contract was awarded to the Department, thus creating the Transit Services Bureau (TSB). What occurred over the next two years will go down in Sheriff's Department history as a bold move into the transit policing arena.

During the first two years of its existence, the Transit Services Bureau experienced many of the problems associated with the formation of a new unit. The size and physical layout of the facility was not what is required of a Sheriff's station. A training program geared specifically to train operations had to be developed and certified by POST. Deputies not knowing what to expect were reluctant to transfer into TSB. As the Bureau moves into its third year and looks forward to the fourth, many of these problems have finally been resolved. Although, there were other problems to contend with, the Bureau continued to enjoy success in the policing area of the contract. Rider-



The Metro Blue Line continues to be patrolled by the Los Angeles County Sheriff's Department.

ship continued to increase with over one million riders currently per month. Crime is virtually nonexistent and the fare enforcement activities have continued to identify passengers with improper fare media.

In Spring, TSB signed a second two year contract. In June, after several fatal traffic collisions, the Transportation Commission instituted a 90 day traffic enforcement program calling for ten traffic cars daily. The program was so successful the Commission contracted for eight traffic cars daily for the remainder of the 1992/93 fiscal year.

Additionally, in October, TSB moved into another area of transit policing when Metrolink became operational. Unlike the trains used by the Blue Line, Metrolink uses trains similar to the Amtrak system. The Metrolink system has three lines that cover approximately 140 miles of track. The central point is Union Station in the downtown Los Angeles area. From there the lines go to Pomona on the east, Santa Clarita on the north, and Moorpark on the west.

TSB's initial contract with the operator of Metrolink, Southern California Regional Rail Authority, called for a "core unit" of a lieutenant, sergeant, operations deputy, two detectives and two patrol deputies. This core unit was to be the lead agency for all law enforcement activities along the lines. Their function would be to assist police agencies from cities and counties, through which the trains

> pass, in investigating and prosecuting crimes committed along the train's rightof-way. The unit was also charged with investigating all crimes committed on the trains regardless of where the train was located at the time of the incident.

> As this contract was being finalized in September with a start-up date scheduled for October 26, TSB again began a search for personnel to fill vacancies at the Blue Line being created with the formation of this unit. The Los Angeles Transportation Commission felt additional police coverage was needed for the portion of the Metrolink system in Los Angeles County. The Commission provided funding to the Southern California Regional Rail Authority to increase the size of the contract by providing an enforcement unit for Los Angeles County. This 13 deputy increase was approved by the Board of Supervisors on October 28, retroactive to October 26. TSB was again required to borrow personnel to fill this contract need, this time with help from Custody and Court Services Divisions.

## Metro Blue Line Statistics

Average Daily Ridership	31,463
Approximate Total Ridership	11,515,630
Percentage of Riders Inspected Evasion Rate Evaders Cited Citations Issued	30.68% .35% 6,615 19,810
Total Gate Violations	2,873
Total Arrests	1,578

While the Department experienced many cutbacks during the latter part of the year, TSB has been fortunate to be able to increase its total personnel by 40 during the month of October.

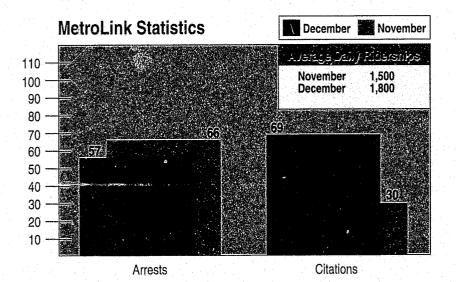
Another area of expansion in the near future will be the Metro Green Line. TSB is currently policing the Green Line construction sites on an overtime basis and is working to formulate an interim contract for policing the Green Line during the final phases of construction.

Transit Services Bureau also made a proposal to the Transportation Commission to take over policing of all buses in the eastern portion of Los Angeles County. The proposal encompasses the area east of the Long Beach Freeway (710) including Pasadena and all the foothill communities east to the County line. If accepted, this contract could provide a maximum of 60 deputy positions along with all the support personnel.

The expansion of transit policing by the Sheriff's Department will be determined in Spring 1993. The Los Angeles County Transportation Commission and the Southern California Rapid Transit District will form a combined board known as the Metropolitan Transportation Authority. This board will be required to decide what agency will be policing all modes of transportation in Los Angeles County.



Mounted posse deputies patrol during the opening of the Metro Blue Line.



## NORWALK/PICO RIVERA STATIONS

by Lieutenant John Radeleff, Norwalk Regional Station.

Norwalk Regional Station, located in southeast Los Angeles County, provides police services to the cities of La Mirada, Norwalk, Pico Rivera, and Santa Fe Springs, as well as the unincorporated communities of Whittier and West Whittier. Norwalk Regional Station, through Norwalk Station and Pico Rivera Local Station, serves a resident population of 300,000 within a 47 square mile geographical area. This consolidated operation began mid-year, as the result of budget constraints.

Community Based Policing has become an integral part of Norwalk Regional Station and the communities it serves. In response to evolving public needs, our resources were decentralized to provide residents and the business community with greater access to the variety of Sheriff's services, as well as to increase our ability to respond to local concerns and issues.

## Patrol Team Policing

Three years ago, Norwalk Regional Station organized all patrol services under the team policing/ directed patrol concept to provide its communities with a more efficient and responsive means of law enforcement. All patrol functions are divided among seven patrol teams led by dedicated team leaders and supervisors. The patrol teams are: La Mirada, Norwalk-north, Norwalk-south, Pico Rivera, Santa Fe Springs, Whittier, and West Whittier. Team policing serves to provide deputies with a greater understanding and awareness of neighborhood problems while establishing them as partners with their community. The partnership between citizen and deputy is the key to the success of community based policing.

## Detective Team Policing

On July 1, 1992, the Norwalk Regional Station Detective Bureau was reorganized into "city specific" investigative teams in an effort to further enhance the effectiveness of team policing. Station detective units were traditionally organized in a "crime specific" model with no geographical proprietary interest to individual communities. This model conflicted with the emerging emphasis on community based policing. With the expansion of the team policing concept to the Detective Bureau, Norwalk Regional Station now has complete law enforcement service teams for each individual community that addresses all issues affecting that community. A detective team is assigned to a specific city and is responsible for investigating all crimes within that city. Investigators gain an increased awareness of overall crime trends and activity within that particular city. Today, detective teams are being decentralized into their assigned community. The Pico Rivera and West Whittier detective teams maintain their offices at the Pico Rivera Local Station. The City of Santa Fe Springs detective team is assigned to that City's Police Services Center where they maintain their offices and conduct routine business. The La Mirada detective team works from the Sheriff's Service Center located in the La Mirada Mall. Efforts are underway to decentralize the Whittier detective team to the City/County Multi-Service Center in unincorporated Whittier. This increased availability to the community has proven to be a very positive step to enhancing our interaction with those we serve. This concept also facilitates the patrol team member who can now go to one team to seek assistance or learn crime trends within a particular city. City officials and citizens alike have enthusiastically endorsed this concept.

## Santa Fe Springs Police Services Center

The Santa Fe Springs Police Services Center is a bold new approach to providing the finest in local contract law enforcement services. The Center is the local community's home for participation in community based and problem oriented policing efforts and combines the best of the Sheriff's Department's contract services with the strength of City staff, facility and equipment, while focusing on solving local community-defined law enforcement problems and service needs. This 8,000 square



Santa Fe Springs Bike Team Deputies Keith Southworth and Dan Dohner patrolling the Santa Fe Springs Mall. foot, two-story facility contains a service/complaint desk, offices for dedicated Sheriff's supervisors, dedicated detectives, and specialized support units, in addition to the City's public safety officers, City management staff, crime prevention information, fingerprinting and bicycle licensing services, emergency communications center and a community meeting/training room. This facility was dedicated and opened for full service in February.

## City/County Multi-Service Center, Unincorporated Whittier

The City of Santa Fe Springs has entered into an agreement with the County of Los Angeles to bring together a full range of resources for the residents of South Whittier by providing portable structures on dedicated land within the South Whittier community. One building houses Santa Fe Springs staff and serves as a redevelopment office. In that structure, the City assists residents with low interest redevelopment loans and assistance programs designed to improve the quality of the community. A second structure serves as a storefront Sheriff's office and is staffed by community relations personnel as well as headquarters personnel whose duties benefit the local community, such as SANE deputies and background investigators. A third structure contains representatives from the CORE Family Resource Center, Helpline Youth Counseling, Project INFO, and the Los Angeles County Department of Health Services.

Officially dedicated on September 24, 1992, this Center enhances Norwalk Station's problem oriented approach to countering community problems by organizing County and City services. The Center also provides a "one stop" service center for area residents, thereby improving the delivery of government services. The City/County Multi-Service Center is mutually funded by the County of Los Angeles and the City of Santa Fe Springs.

## La Mirada Sheriff's Services Center

This 1,100 square foot facility is "home" to the La Mirada detective team, the Juvenile for the Na Gang Suppression Team, special assignment deputies, community liaison activities, and the dedicated Community Service Officer. These local law enforcement services, dedicated solely to the City of La Mirada, were brought into the heart of the community to enhance our rela-

tionship with residents and the business community as well as enhance our delivery of services.

## **Problem Oriented Policing**

Problem Oriented Policing efforts have become a significant method in combatting specific criminal activity which has been relatively unaffected by normal law enforcement resources. Norwalk Regional Station and Pico Rivera Local Station employed several unique and effective programs designed to impact specific problem areas within our local communities.

Norwalk Neighborhood Law Enforcement Centers and Gang Task Force: These unique law enforcement vehicles are customized Silver Star trailers fully equipped as field operations centers for concentrated law enforcement efforts, community involvement, and gang intervention activities in the City of Norwalk. The two Law Enforcement Centers are an integral component to the City's Gang Task Force which focuses a variety of resources on identified gang problems and individuals. The Task Force consists of dedicated representatives from Norwalk Regional Station, OSS (Operation Safe Street), Probation Department, District Attorney's Office, Norwalk Social Services, Norwalk Public Safety Department, and School District staff in a team concept. "At risk" individuals are identified through a collaborative effort. Should intervention efforts by youth workers or probation officers fail to discourage "at risk" individuals from gang related activity, they become targets of enforcement efforts by the Law Enforcement Centers. Six deputies are assigned to the Task Force with two assigned to each Law Enforcement Center and two others working in a directed patrol vehicle. Deputies park the trailers in gang problem areas on a nightly basis with probation officers working in the Centers alongside deputies. Detained gang members and curfew violators are counseled and processed in the Law Enforcement Centers by probation officers assigned to the Gang Task Force.





Top Photo: Deputies Leonard Rivas, Mark Bathen, and Ken Perry with Sergeant Ernie Gjendem at the Norwalk Neighborhood Law Enforcement Center, Bottom Photo: Santa Fe Springs Police Services Center, home for the Norwalk Regional Station's community based policing services in the City of Santa Fe Springs.


Through enactment of City ordinances, the parents of detained juveniles are billed for Sheriff's services resulting from Gang Task Force activities. The deputies also perform foot or bicycle patrols from the Law Enforcement Centers and regularly interact with area residents in an effort to identify community concerns.

**Santa Fe Springs Bike Team:** As part of its directed patrol efforts, Norwalk Station utilizes bicycle patrols throughout the community. The Santa Fe Springs bicycle team is regularly deployed in and around local shopping malls, parks, and residential areas to supplement routine patrols. The City has also purchased a GMC van for the sole use of the bicycle team, modified to transport six bicycles and their riders to any deployment site.

**Pico Rivera Operation Park Sweep:** Since its beginning in July, this five-day-a-week, two-man problem oriented policing unit, augmented with two nights of bike patrol, was designed to impact target gangs in the City of Pico Rivera and has resulted in large numbers of gang members being arrested or cited. Public and City response to this problem specific program was very positive and viewed as a positive step toward returning the parks to the citizens for recreation and enjoyment.

**Pico Rivera Citrus Trailer Park:** This problem oriented policing effort is designed to impact ongoing problems at the Citrus trailer park in the City of Pico Rivera. The park was grossly overpopulated, the trailers all below standard with rampant crime in and around the area. A task force was formed to focus resources on combatting criminal activity within the trailer park, resulting in numerous arrests ranging from narcotics offenses to parole violations. Consisting of representatives from the District Attorney's Office, Fire Department, Health Department, Building Services, Housing and Community Development and other City departments, this task force investigates a wide array of criminal and civil violations, empowering the City to take steps to revoke the trailer park's conditional use permit.





Top Photo: City/County Multi Service Center in unincorporated Whittier where deputies work in conjunction with other government agencies. Bottom Photo: The Sheriff's Department "Golden Stars" parachute team made its inaugural jump at the 1992 Norwalk Regional Station Red Ribbon Rally in front of 7,500 students.

## La Mirada Team Against Special Crimes (TASC) Unit

Established in 1986, this special patrol unit targets specific crimes within the City of La Mirada that normal patrols are unable to resolve. Deployed primarily on Friday and Saturday evenings and wearing identifiable "soft" clothes, a select core of deputies representing various functions within the Station target crimes occurring around area bars, parks, and sites of frequent neighborhood parties. Since its inception, aggravated assaults declined 68%, incidents involving drunk drivers declined 21%, and La Mirada realized a significant reduction in alcohol related incidents in and around local parks. In October, 1991, the La Mirada Park/Party/TASC unit was awarded a Certificate of Commendation by the California Attorney General. In addition, the members of this team were awarded "Exemplary Service" commendations.

## Norwalk Regional Station Red Ribbon Rally

For the past two years, Norwalk Regional Station has sponsored an area wide Red Ribbon Rally for children from schools throughout Norwalk, La Mirada and Whittier to encourage them to say no to drugs and gangs. The Second Annual Red Ribbon Rally, held on October 28, 1992, featured the inaugural jump of the Sheriff's Department's "Golden Stars" parachute team which opened the Rally by skydiving into Cerritos College Stadium to the enjoyment of 7,500 cheering students. Featuring special presentations, these Rallies are quickly becoming the premier anti-drug event throughout Los Angeles County.

## PERSONNEL SERVICES

by Martha Y. Zavala, Personnel Services

Personnel Services is responsible for all transactions affecting an employee during the hiring process, while in-service, the separation process, and the appropriate creation and retention of records pertaining to these matters.

## Administrative Unit

The Administrative Unit is responsible for the care, maintenance, storage, and microfilming of personnel files for active, inactive, reserve, and purged files. It also is responsible for and has control of the ordering, issuance and maintenance of Departmental badges.

The Unit is comprised of three sections, the Public Information Counter, the Retirement Desk and the Vault Operations.

## Alpha Processing Team

The primary function of the Alpha Processing Team is to maintain and update all personnel transactions for approximately 12,000 Sheriff's Department employees. During the year, the Team had several major projects which included the following:

**Budget Curtailment Project:** In August, the Team established a task force to calculate key dates used for employees in an effort to prepare for possible layoffs.

**Early Separation Project:** In October, the Department decided to participate in the Early Separation Program. The Alpha Processing Team approved several seminars and workshops in relation to the project. There were 70 positions made available to eligible personnel. Sixty-two elected to separate from County service on or before November 23, 1992.

### Ancillary Services

Accomplishments for this year included: automation of bilingual pay records to ease the tracking of all Departmental employees receiving bilingual pay; creation of a Policy Manual for all Personnel Services employees; automation of the Personnel Services, Services and Supplies (S&S), Salary and Employee Benefits (S&EB), and Fixed Asset budgets were automated for ease of tracking; and development of a program to track out-of-service employee files which were being microfilmed by an outside vendor.

## **Background Investigations Unit**

The Background Investigators' sole responsibility is to ensure civilian personnel hired by the Sheriff's Department are qualified. This objective is accomplished by conducting a comprehensive investigation into the record history of individuals who have applied at all civilian levels. The investigations must adhere to all Federal, State, and local statutes governing the hiring of employees.

During the year, the Background Investigations Unit processed a total of 397 applicants. Of the 397 applications, 328 were routine, 19 were high level, and 50 were security clearances.

## Benefits Unit

Effective March 1, 1992, the County of Los Angeles and Los Angeles County Employees Association (LACEA), Local 660, introduced a new flexible benefit plan titled "OPTIONS." This new flexible benefit plan provided the same medical, dental, life and accidental death and dismemberment insurance benefits plus the enrollment into a Health Care and/or Dependent Care Spending Account.

## Administrative Unit Statistics

Retired sworn and civilian personnel processed. Unemployment insurance cases con- tested.	280 12
Written employ- ment verifications.	4,979
Badges ordered and repaired. Microfilmed and	1,996
shredded files from 1978 to 1986.	8,251

## ATPS Daily Audit Report Statistics

Name Changes	697
Performance Evaluations	9,147
Warrant Designa- tions Changes	543
Change of Status Reports	4,337
Transfers	1,968
Step Advance Report	6,334
Service Awards	1,216

In addition, the Coalition of County Unions and Los Angeles County Employees Association (LACEA), Local 660, contracted with Employee Benefit Services, a private vendor, to conduct oneon-one annual benefit election meetings. Employee Benefit Services processed each employee's benefit selection for 1993, and presented each employee with a confirmation of their selected benefits at the conclusion of each meeting.

## **Central Payroll Operations**

This year, the Payroll Unit processed 758 outgoing lump sum payoffs for retirees and employees leaving County service and assisted retirees in setting their retirement dates. In addition, 8,500 uniform allowance checks, 2,400 mileage claims, 864 employee tax forms, approximately 7,000 employment verification forms providing information to loan companies, and 865 direct deposits were processed. Approximately 208,000 payroll warrants were sorted and released, while our special assignment desk processed 100 subpoenas.

Additionally, 9,800 cash sick reimbursements, 5,496 timerolls, monthly absence reports, current period timerolls, current period industrial injury reports, prior period industrial injury reports, and vacation pay-advances were processed. The Unit sorted and released approximately 9,000 retirement statements. Working with the Auditor-Controller, the Special Assignment Unit processed 3,370 overtime slips for special events such as the Gay Pride Parade, Rose Parade, and the June and November elections.

## **Classification Unit**

The Classification/Compensation Unit is primarily responsible for the origination, development, classification, and reclassification of all positions within the Los Angeles County Sheriff's Department.

In November, Personnel Services and the Classification/Compensation Unit were charged with the overall responsibility for implementing a comprehensive, Department-wide strategy to ensure compliance with all of the provisions of the Americans with Disabilities Act.

## Consolidated Timekeeping

During 1992, the Consolidated Timekeeping Office/Central Jail started managing the time records for Inmate Services with approximately 53 employees, Lynwood Regional Justice Center with approximately 45 employees, and Jail Construction with an additional 20 employees.

The largest project the Consolidated Timekeeping Offices had to absorb in 1992, was and continues to be the conversion into the County Wide Timekeeping and Personnel/Payroll System. More commonly known as CWTAPPS, this system is an overhaul of Los Angeles County's existing pay system. In October, an enormous training schedule for the Consolidated Timekeepers, as well as anyone involved in the Personnel/Payroll system, was undertaken.

## Help Desk Function

The primary purpose of the Help Desk Unit is to provide a single point of contact for employees who have pay problems or have questions concerning their pay which cannot be resolved by the unit timekeeper.

The Help Desk implemented a new automated multi-user system to track and manage employee requests for assistance related to personnel/payroll problems. It allows multiple users simultaneous access to input and update screens, do on-line tracking and "hardcopy" reporting. The system is completely user configurable.

Since January, the Help Desk has received 38,400 calls. This averages to approximately 3,200 calls per month, 160 calls per day. Each call to the Help Desk is entered into the Task Master System.

The Help Desk personnel also have access to numerous data files either from their computer terminals or from microfiche readers. Most inquiries can be resolved by accessing these files. Other reports are provided by the Data Systems Bureau, other Personnel Services' units and the Auditor-Controller's office.

## Item Control Unit

Item Control is the information source by which Personnel Services identifies, monitors and tracks employees, positions, items, and provides the Department with a status of Departmental staffing. Additionally, the Item Control Unit: assisted the Division Chief's Aides with budget and position audits; generated reports due to Phase I and II curtailments; identified and tracked sworn and civilian curtailed positions in PIMS; provided Departmental vacancy and filled counts for the Executive Planning Council as required; assisted sworn and civilian employees being reassigned due to budget curtailments; and processed 300 Civilian Certification Referral Requests and 15 referral requests from other County departments.

## **Recruitment and Selection Unit**

The Recruitment and Selection Unit is responsible for recruiting, announcing, preparing, and administering civilian and sworn examinations for positions in the Department, certifying hire lists, and reporting statistical information about the testing process.

This year, the Recruitment Unit attended approximately 15 job fairs at various locations including high schools, colleges, and skill centers. Approximately 3,000 people are on mailing list for various positions to be notified of future examinations. The Recruitment Unit received about 15,000 applications in 1992.

A total of 776 applicants were interviewed for the Sergeant's examination in a two-week period with 15 interview boards, and the list promulgated in late February. On the Lieutenant's examination, 214 applicants were interviewed in one week, with nine interview boards, and the list promulgated in late May. For non-sworn examinations, approximately 80 examinations were requested and certification lists were promulgated.

## Sworn Staffing Unit

The Sworn Staffing Unit provides personnel support services to sworn members of the Department. The unit is responsible for providing orientation to newly appointed Deputy Sheriff Trainees and newly hired Deputies. The unit is also responsible for conducting deployment of graduating classes, transfers, and promotions of all sworn ranks. The unit ensures consistency in sworn movement while adhering to Department policies. This year the unit: participated in the job fair and reassigned sworn personnel resulting from Departmental budget curtailments; coordinated the promotions and transfers of sworn personnel, including the rank of Sergeant, after a lengthy delay in certification of a new list; and deployed sworn personnel as a result of four academy class graduations.

## Systems Unit

This year, the Systems Unit designed, developed, implemented, wrote manuals and trained staff for the following applications:

- Personnel Services Parking Tracking System This system tracks all Sheriff's Department's employees assigned to the Civic Center, the parking lot and the parking decal they are assigned to, and the amount they pay each month. It also generates the required reports for the Parking Office, CAO.
- Benefit Services Tracking System This system tracks all Benefit Enrollment Forms, Change Forms, and the Beneficiary Change Forms. It also provides all the required statistical information and generates various reports.

The Unit also started the strategy and part of the analysis study of the Administrative Division's functions in an attempt to design a Human Resources Management Information System (HRMIS).

## Item Control Unit Statistics

Incomings	298
Outgoings	531
Promotions	325
Demotions	34
Administrative Reassignments Employee	254
Transfer/Job Change	2,964
Bonus Authorization	1,282
Sixth-Step Placement	259

77

## BISCAILUZ CENTER INTERMEDIATE Care mental health program

## The Inception

A Mental Health Study Implementation Task Force was instituted in February of 1990, to evaluate the existing mental health program within the Los Angeles County Jail system. Mental health experts from the Maricopa County Sheriff's Department (Phoenix, Arizona), under the auspices of the National Institute of Corrections, provided some recommendations.



Among their recommendations was the adoption of a mental health program for male and female inmate/patients in a dor-

mitory style setting within a medium-minimum security facility. This recommendation became the basis for the Intermediate Care Mental Health Facility within the Los Angeles County Sheriff's Department.

The consultants' report recommended utilizing Biscailuz Center due to the closeness of other sites to which the inmate/patient would have to be transported, such as court, acute medical care facilities, the Inmate Reception Center, or Sybil Brand Institute.

## The Effort Begins: Physical Plant Changes

Six dormitories were designated for conversion. Two dormitories were upgraded and converted into the female inmate/patient housing areas and minor modifications were added to ensure privacy. Two more dormitories were converted and upgraded to house the males. Of the remaining two dormitories, one was gutted and remodeled to accommodate the dayrooms and counseling areas for male and

female inmates; the other was remodeled into offices, a locker room, and restrooms for the Department of Mental Health Staff.

Each housing area can accommodate 55 inmate/patients and five trusties. The male trusties are selected by the placement personnel at Biscailuz Center, while female trusties are assigned by placement personnel at Sybil Brand Institute.

This Program is the first of its kind in any county jail system in the nation. This new level of care offers a habilitative program to mentally ill inmate/patients in a medium security and less confining environment. It extends the current level of care for acutely mentally ill inmate/ patients to encompass those who are mentally ill and now stabilizing. The Program is also staffed by a full complement of mental health personnel.

## Goals and Inmate Criteria

The goal of the Intermediate Care Program is to enhance the rehabilitative process by treating the psychosocial problems which contributed to the inmates'/patients' criminal behavior. The Program offers a combination of group and individual psychotherapy, case management, closely monitored chemotherapy, and individualized activity therapy on a daily basis. The amalgamation of these treatment modalities with protective housing in an intermediate care setting, allows the Program to work by modifying dysfunctional behavior, and structuring reintegration back to the community. By identifying and treating these inmates/patients in this manner, the likelihood of recidivism is minimized. Also the length of stay may be reduced by lessening court continuances.

The inmates/patients selected for this Program must meet the following six criteria: a history of mental illness; has been acutely mentally ill while in jail or is in danger of decompensating into an acute episode; currently stabilized under psychiatric intervention; willing to





Top Photo: Nursing Staff dispenses medication to an inmate. Bottom Photo: Group therapy. accept further psychiatric intervention; likely to decompensate if housed with the general inmate population; and must pass the Sheriff's classification and placement security criteria.

Once these criteria are identified, the inmate/patient is referred to the Program by the mental health staff of the respective facility. Custody Division classification personnel further screen these individuals as to the appropriate security level, and medical services personnel screen them to ensure no medical problems.

In addition, the Program was recently expanded to include inmates whose symptoms may or may not be caused by mental illness (e.g., substance abuse; developmental disability). A diagnostic work-up may be performed in order to determine cause and the most appropriate treatment plan.

## Training

A two week training course was initiated which integrated all personnel involved in the inception of this Program. This included deputies, one sergeant, mental health, and medical services staff. This training included alerting all health and mental health care staff to security procedures, and conversely, all security personnel to the responsibilities and limitations of the health and mental health care providers.

The successful operation of this Program can be attributed to the attitudes of mutual, professional respect and trust on the part of both health care and custody staff. It is clear this team approach and spirit of cooperation works for the smooth operation of the facility.

## Plan for the Future

It is the intent and design of both Sheriff's personnel and mental health workers that these inmates continue with the treatment they received while in custody. Moreover, the mental health staff establishes with the inmate, a linkage to outside community agencies and other support systems, prior to their release. Since this Program is essentially in its infancy, and the overall treatment process is lengthy, there is no significant data on those patients who have been successful. However, it is hoped the design of this Program will result in taking this segment of the population out of the criminal justice system and produce functional citizens that may ultimately better integrate with society.





Top Photo: Individual psychiatric treatment. Bottom Photo: Nursing Staff preparing medications.

## DATA SYSTEMS BUREAU

Since 1990, the Department has taken a series of actions to emphasize its position on the use of excessive force. As new reporting requirements were put in place to hold personnel accountable, it became more apparent that an automated method of tracking incidents would be required. The Data Systems Bureau recognized its role in this Department endeavor and initiated a development effort with Internal Affairs Bureau that evolved into a project to automate functions within the Office of Professional Ethics and Standards (OPES). With limited resources available, the Data Systems Bureau diverted development staff from the Sheriff's Executive Support System to the new automation project dubbed OPES I. The title of OPES I not only acknowledged the Office of Professional Ethics and Standards, but it also took note, just as in symphonic endeavors, ultimately an OPES II would be required.

OPES I is a complete office automation environment designed to provide support to related activities in the following units: Office of Professional Ethics and Standards - Headquarters, Internal Affairs Bureau, Civil Litigation Unit, and the Discovery Unit. This project is comprised of three modules that automate all administrative investigations within the Internal Affairs Bureau, as well as Civil Litigations, and Discovery Motions coordinated by the Office of Professional Ethics and Standards. This major automation effort began in February, 1991, and was fully operational on August 10, 1992. OPES I also includes enhanced user security that restricts information access to designated users on a case-by-case basis. The system has the ability to electronically attach notes to cases or people associated with a case to facilitate communication among investigators.

The application for administrative investigations in OPES I records all information associated with investigations of this nature. The system allows users to extract information from the OPES I database rapidly and accurately. Authorized users may easily specify criteria about a case and receive immediate information about all cases that meet the specified query criteria. Information recorded about incidents electronically links all of the particulars about the incident and all involved parties as well as any lawsuits or claims filed against the incident.

The application for Civil Litigations records all information about the incident and all lawsuits filed against the incident. Information about involved parties such as plaintiffs, judges, attorneys, law firms, named defendants, claimants, and deputies can be recorded. Other information about lawsuits recorded in the OPES I database include pertinent dates, primary causes of action, unit of assignment, and judgement amounts. Custom reports can also be generated that include civil claim letters, claim summaries, and proposed settlement reports.

The Discovery Unit application tracks Pitchess Motions, general discoveries, and Subpoena Duces Tecum by providing a facility to record all important information about the particular discovery such as dates and specific parties such as defendants, plaintiffs, attorneys, judges, and County Counsel. The custom reporting feature is capable of generating Compliance Reports and Declarations.

## SCIENTIFIC SERVICES BUREAU

## Forensic Toxicology

In spite of the tremendous efforts law enforcement personnel exerted to limit the distribution and sale of illicit drugs, thousands of people die every year from drug overdose, and many more innocent lives are lost as a result of the erratic and uncontrollable behavior of individuals who are under the influence of drugs. Drug abuse affects all segments of society and significantly increased the role of the toxicologist within the criminal justice system. Forensic toxicologists are responsible for detecting and identifying the presence of drugs and poisons in blood and urine samples. They must be well versed in analytical chemistry, biochemistry, physiology, pharmacology, pathology, and have familiarity with legal practices and the judicial setting.

In addition to the routine work of identifying and quantifying drugs of abuse in body fluids for criminal cases, the Toxicology Section of the Scientific Services Bureau is involved in a number of innovative and important programs for the Department.

### Laboratory Robotics

The Toxicology Section analyzes approximately 20,000 blood and urine samples annually for drugs of abuse. This large number of case submissions place a huge demand upon the manpower available. Since the hiring of additional staff is unlikely in today's fiscal climate, one avenue to increase productivity is to automate processes through laboratory robotics. The Zymark Robotic System, implemented in the Toxicology Section, is a computer driven multifunctional manipulator designed to do all of the timeconsuming chemical procedures necessary to extract drugs from their blood or urine matrices.

With the robotics system, hundreds of man-hours are saved each year and higher productivity can be achieved through unattended operation of the system for up to 24 hours per day. All of the repetitive tasks are delegated to the robot, thus releasing the

skilled scientist to do the more challenging technical jobs. Also, the precision and reliability of the robotics system in performing repetitive tasks is superior to that of a human who is subject to boredom, loss of attention, and fatigue.

The Toxicology Section's robotics system was recognized by the Los Angeles County Productivity Commission with two awards. One award was for the efficiency and productivity of the system, and the other for best use of emerging technology.

## Pre-Employment/Random Drug Testing Programs

Accuracy, efficiency and confidentiality are critical requirements for these drug testing programs because of their potential impact on an individual's career. The Toxicology Section administered these programs in an exemplary fashion. Over 5,500 urine samples from these two programs were processed during the last fiscal year.

Each of these programs utilize advanced automated instrumentation for both the screening phase and the confirmation phase of the testing protocols. The instrumentation for the screening phase utilizes an immunoassay technique (EMIT) while the confirmation testing phase employs gas chromatography/mass spectrometry (GC/MS). Also, the criminalists in the Toxicology Section serve as a valuable resource for the interpretation of drug results for Departmental personnel.

## Food Tampering Cases

These high visibility, food tampering cases are referred to the Toxicology Section for immediate identification before a general panic in the community is created. Food tampering cases are very difficult



Senior Criminalist James Lovas demonstrates analysis by gas chromatography/mass spectrometry.





Top Photo: Criminalistics Laboratory Technician Susan Perez tracks evidence through computerized barcode technology. Bottom Photo: Senior Criminalist Robert Taylor utilizes the Robotics System.

because the contaminant could be almost anything; poison, solvent, insecticide, household cleaning product, or nothing at all.

These types of cases test the skill and experience of the criminalists in the Toxicology Section as they extract the food product and test for any extraneous compounds. The Toxicology Section maintains a library that allows it to identify over 30,000 different compounds. The criminalists also work closely with the local laboratory of the Food and Drug Administration in identifying food contaminants.

### Automation

With the continued pressure for demands for testing, personnel resources are at a premium. Automation has played a key role in allowing the staff of the Toxicology Section to keep abreast of the case input.

Several of the Toxicology Section's instrument packages are interfaced with computer systems with barcode reading capabilities to track evidence, collate data, and automatically print reports of analyses. This information processing is a great timesaver by itself. Other automation innovations include the instrumentation available for drugs of abuse by an immunoassay technique. This system can analyze a urine sample for up to six drugs in an unattended mode and tabulate all results. Another automation timesaver are the auto sampler systems used with our newer gas chromatograph/mass spectrometers (GC/MS). These attachments will introduce samples for GC/MS analysis in a programmed fashion that does not need human interaction. All these automation features help personnel in the Toxicology Section be more productive and use their time in the most efficient manner possible.



SERVICE Awards & In Memoriam

# CODE OF ETHICS

As a Law Enforcement Officer, my fundamental duty is to serve mankind; to safeguard lives and property; to protect the innocent against deception, the weak against oppression or intimidation, and the peaceful against violence or disorder; and to respect the Constitutional rights of all mental theory, equality, and justice.

I will keep my private life firstillied as an example to all; maintain courageous calm in the foce of danger, scorn or ridicule; develop selfrestraint and beconstantly mindful of the welface of others. Honest in thought and deed in both my personal and official life. I will be exemplary in opening the laws of the land and the regulations of my department. There is a confidential nature or that is confided to me in my official capacity will be kept ever secret unless revelation is necessary in the performance of my duty.

I will never acc officiously or permit personal feelings prejudices, animosities, or friendships to influence my decisions. With no comproprise for some and with relentless prosecution of criminals, I will enforce the low corrective and appropriately without fear or favor, malice or ill will never employing unnecessary force or violence and never accepting grouting.

I recognize the badge of my office as symbol of public faith, and I accept it as a public trust to be held so long as I am true to the ethics of the police service. I will constantly strive to achieve these objectives and ideals, dedicating myself before God to my chosen profession - Law Enforcement.

## DEPARTMENTAL VALOR AWARDS

## Presented on February 7, 1992

## **Deputy Esteban M. Ramos**

For his heroic actions on September 18, 1991 when he placed himself in immediate peril while saving the life of a mentally ill woman who tried to take his life, he was awarded the Meritorious Conduct Medal - Gold.

### Reserve Deputy William H. Calicchia

For his courage and leadership on June 25, 1991, when he saved the life of an explorer scout from nearcertain drowning, he was awarded the Meritorious Conduct Medal -Silver.

### **Deputy Elias R. Cuevas**

For his willingness on August 25, 1991 to place himself in danger to save the life of a prisoner, he was awarded the Meritorious Conduct Medal - Silver.

## Deputy Christopher M. Germann Deputy Steven J. Miller

For their selfless courage on August 24, 1991, when they saved the life of a man who attempted to end his own life, they were awarded the Meritorious Conduct Medal - Silver.

## Presented on August 26, 1992

### Deputy Thomas M. Davoren

For his selfless courage on June 24, 1992, when he saved the life of a

man who was attempting to end his own life, and endanger his, he was awarded the Meritorious Conduct Medal - Gold.

### Deputy Crystal M. Reyes

For her selfless courage on June 24, 1992, when she saved the life of a man who was attempting to end his own life, she was awarded the Meritorious Conduct Medal - Silver.

### Deputy Timothy D. Broad Deputy Timothy Leon Deputy Robert L. Westphal

For their selfless and unrelenting efforts on December 7, 1991, when they saved the life of a motorist trapped in his burning and smoke-filled vehicle, they were awarded the Meritorious Conduct Medal - Silver.

## Presented on February 8, 1992

### Explorer Kyle Hayden Explorer Ernest Vest

For their courageous actions on June 25, 1991, that resulted in saving the life of a fellow explorer from near-certain drowning, they were awarded the Department's first Explorer Meritorious Conduct Awards.







Top Photo: (Left to Right) Sheriff Sherman Block, Reserve Deputy William Calicchia, Deputy Christopher Germann, Deputy Elias Cuevas, Deputy Esteban Ramos, and Deputy Steven Miller.

Middle Photo: (Left to Right) Sheriff Sherman Block, Deputy Crystal Reyes, Deputy Thomas Davoren, Deputy Timothy Leon, Deputy Timothy Broad, and Deputy Robert L. Westphal.

Bottom Photo: (Left to Right) Explorer Ernest Vest, Sheriff Sherman Block, and Explorer Kyle Hayden.

## DISTINGUISHED AND Exemplary service awards

## Presented on July 28, 1992

#### **DISTINGUISHED SERVICE AWARD**

#### Sergeant William S. Stoner

For his distinguished effort and intense dedicaticn to duty in the solving of the intricate and time consuming "Cotton Club Case."

### Captain Burville Wenke Lieutenant Robert D. Elson Communications Project Manager Elizabeth R. Feathers

For their distinguished achievements and performance in the development and implementation of the Mobile Digital Communications System.

## EXEMPLARY SERVICE AWARD

### Deputy James E. Kozak

For his exemplary efforts which have resulted in the saving of four lives within the past twelve years through the use of CPR which has enhanced the Department's image.

### Sergeant Edmund Propersi

For his exemplary devotion to duty while assigned as the Assistant Construction Project Coordinator for the Lost Hills Sheriff's Station. Captain Frank Vadurro Lieutenant Jim Holts Sergeant Ronald D. Spear Sergeant Robert T. McLin Deputy Daniel G. Finn Deputy James M. Rifilato Deputy John P. Sullivan

For their exemplary effort and individual initiative members of the Metro Blue Line Security Force and Planning Team.

#### Sergeant Danny R. Jones

For his exemplary effort in developing a program of videotaping implied consent refusals at Carson Station, which is saving the Department thousands of dollars.

### Lieutenant Michael G. Savidan

For his exemplary service to the Department in the development of a highly acclaimed briefing process.

### **Deputy Roy Nunez**

For his exemplary dedication to duty and to the citizens of Los Angeles County through the thorough investigation of gang-related crimes.

### Sergeant Robert L. Westphal

For his exemplary dedication to duty while serving as the Departmental Rangemaster and directing several significant advances in the Weapons Training Section.

### Sergeant Charles Blomer Sergeant Diane Raber Sergeant Denise Roe

For their exemplary efforts and devotion to duty in the development and implementation of the Mobile Digital Communications System.

#### **Deputy Gary A. Stephens**

For his exemplary performance as Legal Assistant to three attorneys assigned to the Sheriff's Department's Legal Advisory Unit.

## Dr. Nancy Baker

For her exemplary response to the shooting death of Deputy Nelson Yamamoto and the professionalism, dedication, and sympathetic assistance provided to his family and Department members.

### Dr. John Chamberlin

For his exemplary response to the shooting death of Deputy Nelson Yamamoto and the dedicated, professional assistance offered to the personnel of Firestone Station. The distinguished service award officially recognizes exceptional performance by employees of this Department. The Medal is presented to employees who have distinguished themselves by actions which are far beyond those required for their position and which result in a significant contribution toward the betterment of our Department and its members through:

- Improved Efficiency;
- Increased Effectiveness;
- Substantial Cost Savings;
- Improved Personal Safety;
- Enhanced Public Image; or
- Consistent Career Excellence.

The exemplary service award is presented to employees who merit Department recognition for work efforts which show an unusual degree of individual initiative resulting in notable achievement through:

- Technical Innovation;
- Devotion to an Organizational Mission or Duty;
- Improved Personal Safety; or
- Enhancement of the Departmental Image.

## Deputy Nelson Henry Yamamoto

Born: July 8, 1965 Entered Department: January 26, 1989 Died: March 31, 1992

the suspents on from include in

Deputy Nelson Henry Yamamoto, a threeyear-veteran of the Los Angeles County Sheriff's Department, died on March 31, 1992 as a result of gunshot wounds suffered after responding to a call of a man threatening his neighbor with a gun. Deputy Yamamoto and two fellow deputies arrived at the location, a rear garage, and deputies four males inside. Guns suspects were ordered



## IN MEMORIAM

Kay Stichal-Westfall, Deputy

Service: 06-25-79 to 02-04-82 Death: 01-01-92 Retired

Robert E. Hughes, Service: 09-21-4 Death: 01-06-92 Retired

**Charles D** 

Service: Death: Retire

Er

De

James Mercer, Sergeant Service: 11-01-65 to 03-25-92 Death: 03-25-92

t ative Asst. III

Manuel Medrano, Warehouse Worker I Service: 04-16-70 to 03-17-92 Death: 06-05-92 Retired

Johan Ris, Locksmith Service: 04-22-91 to 06-13-92 Death: 06-13-92

Felix H. DeMond, Sergeant Service: 03-12-39 to 03-28-72 Death: 06-18-92



Service: 01-03-55 Death: 06-23-92 03-28-8: 06-23-92

> Sec. Section Sec. liams, Deputy 04-18-66; to 03-01-92 07-06-92

11-249 to 3>8 in\_ . . Cl · ]:--Ľ

Sheldon Schae er, Deputy ervice: 02- 6-69 to 3= 4-03= 492 Death

VI II MORTOW Deput Sen ice 18 24 1. 03 8 Dea is 1 - 2

ervice: "06" 8" 4 to 06-21-86 6. 242 eath: Retired

**NAICE** · eaths seure.

π

Te ne

1. A. S.

William J. O'Neal, Sergeant Service: 10-26-59 to 03-18-80 Death: 07-15-92 Retired

Wade Osby, Services Assistant Service: 04-01-76 to 07-19-92 Death: 07-19-92

Thomas F. Regan, Serge

Con Till Tanino, ing th

1911 14

Derek Lamble, Deputy Service: 02-28-72 to 06-30-92 Death: 07-23-92 Retired . S

31-46 to 03-17-75

Death: 08-17-92 Retired

Raymond D. Garwicki, Deputy

Service: 10-03-55 to 03-07-73

Lawrence Duckman, Deputy Service: 12-01-71 to 08-27-92 08-27-92 Death:

umes Walker

Death: 0 - . .

Edward J. Latham, Deputy Service: 12-0549 to 03-30-76 Death: 08 Retired

46 to 11-23-66

George Kobold, Deputy Service: 10-16-77 to 10-22-92 Death: 10-22-92

Milton Van Dyke, Reserve Captain Service: 12-12-60 to 02-07-76 Death: 10-23-92 Retired

Tracy A. Bio

1

Gerald Smitr

*.*,

Service:

eath

Death: 07-31-92 Retired. - 12

o.

Andrea Peele, Secretary

Service: 02-01-75 to 02 envices 03-05=60 to 09 08-04-92 Death: Death: Retired 10-

Esperanza Valdez, Staff Assistant Service: 0 -21-74 to 08- 0-92-

eath. 08 104

0 2. 5 101 Service: 08-179 \* ath

chr's Ser 6.0 Υ. -78 C . d

Dervice Death: 09-27-92 Retired

Marilyn C. Castagna Deputy

Retired

Isaac Phillips, Serge ut Service, 102/201555/ro 03-101-5 Death: 10-021-92 Deaths Radired -

James WASprague, and Supe. Isor ent.en 01218-68 10 11-5 56

Retire

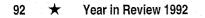
Loren M. Crimion, Ser Service: 03-14-62 to Déath: : 11-16-92 **A**. 1 Refifed Section Section

۱dm

Robert L. Carpenter, Sergeant Service: 12-01-50 to 08-16-Death 3. MED/2920 Retired on the second

Rober R Weddle Chief Service: +09-01-40 to 06-Death: 1 19942 Retire

. ch tyredr. L puty Jai ie C. U4 06 67 to 01 3 8 envice 1-28-67





## STATISTICAL INFORMATION

94 🖈 Year in Review 1992

## INTRODUCTION

The Year in Review 1992 Statistical Summary is issued by the Los Angeles County Sheriff's Department as a means of evaluating the effectiveness of current procedures and as a reference for future development of the Department. The following is a clarification of the terms used in the summary.

Totals may vary from previously published figures. This is due to the continual updating of Event Index System records and the efforts to present the most current data.

## Crime Rates

Crime rates in this summary are based on a population of 10,000 rather than 100,000 as in the State of California and Federal Bureau of Investigation reports. This makes the rates more significant in view of the population distribution in the various Station and Contract City areas. The crime rate is calculated as follows:

Num	ber of	Crime	s in Ar	ea				신영상 관계
and the second s	2			<u></u>	X	10,0	000 = C	rime Rate
P	opulat	ion in	Area					
- 화소 (김 소리 영향) ()	- 이번 영상 문	연기 이 문					비행 요구하는	방법 영국 영국 영국 영국

## Comparisons

Factors contributing to crime are numerous and vary from place to place. Readers are cautioned against drawing conclusions from direct comparisons of crime figures between individual communities of similar populations and size. In Los Angeles County, a jurisdiction in excess of eight million population, several factors affect the rate of crime. The factors include:

- · Crime reporting practices of citizens
- Solid economic factors
- Demographics of the population, including age, sex, race, and ethnicity
- Population density and community characteristics: commercial, educational, recreational, and economic
- Public attitude toward crime and law enforcement
- Number of police employees per unit of population
- · Policies of prosecuting officials and courts

In evaluating percentage changes, consideration must be given to the dates during which changes took place as well as the actual number of crimes upon which the percentage is based.

## Population

Population figures were obtained from the Los Angeles County Department of Regional Planning April 1992, publication.

## Area

The area adjustments are made from the data provided by the Los Angeles County Local Agency Formation Commission.

## Part I Offenses

The Part I Offenses are used by law enforcement agencies in the United States to reveal the extent and trend of criminal activity. Any significant change from the anticipated pattern of the figures alerts law enforcement administrators to possible problem areas. The Part I Offenses are Criminal Homicide, Forcible Rape, Robbery, Aggravated Assault, Burglary, Larceny Theft, Grand Theft Auto, and Arson.

The Sheriff's Department tabulates Part I Offenses by Uniform Crime Report standards and maintains statistical files with regard to violations, locations of occurrences, arrests by age and sex of the offenders, and by disposition of cases. Only the most serious classification is tabulated from reports with multiple classifications. For example, if a suspect is charged with Burglary and Vandalism, only the Burglary (the most serious crime) is included in the statistics. However, if several persons together commit one crime, each person is counted in "Adults Arrested" but only one crime is counted in "Cases Handled." Thus, statistics maintained by each of the stations or bureaus may differ from those recorded in this summary.

Similarly, a single case handled may have multiple assignments with the result that cases assigned will total more than cases handled. Additionally, for the crimes of Homicide, Forcible Rape, and Aggravated Assault, the "Cases Handled" column actually includes the number of victims as opposed to the number of incidents. This procedure is in compliance with the Bureau of Criminal Statistics' Uniform Crime Reporting (UCR) guidelines. Finally, the statistics listed in the "Aggravated Assault" category include not only those assaults with a Felony Assault statistical code (050 series), but also those with the following Misdemeanor Assault statistical codes: 141 (Gun), 142 (Knife), 143 (Dangerous Weapon Other than Gun, Knife, Hands/Feet/Fist/etc.), 146 (Spousal Assault), and 149 (Child Assault).

## Percentage Comparisons

Whenever the availability of data permits, percentage changes are indicated. These percentages reflect increases or decreases in the total number of cases. It must be noted that these changes do not adequately reflect changes in manpower expended. It is, in fact, possible for a decrease in cases to represent an increase in man-hours expended.


### Lakewood Station

Long Beach figures are included in the contract city's area data.

### Traffic Statistics

The figures obtained from Traffic Services Detail were based on data submitted by each station.

## DEPARTMENT SUMMARY



## **Departmental Personnel Strength**


(As of December 31, 1992)

	a' N		6				e.
BANK	TOTAL	MALE	FEMALÉ	WHITE	BLACK	HISPANIC	OTHER
SHERIFF	1	1	0	1	0	0	0
UNDERSHERIFF	1	1	0	1	0	.0	0
ASSISTANT CHERIFF	2	2	0	1	1	0	0 1 1 1 1 1 1 1 1 1 1 1 1 1 1 1 1 1 1 1
	9"	9	0	7	1	1	0
COMMANDER	19	17	2	17	2	0	0
CAPTAIN	55	50	5	48	2	4	1
	302	280	22	256	20	23	3
SERGEANT	918	830	88	779	51	77	11
DEPUTY	6,504	5,649	855	4,541	612	1,167	184
DEPUTY SHERIFF	0	0	0	0	0	0	0
TOTAL	7,811	6,839	972	5,651	689	1,272	199
PERCENTAGE		87.6%	12.4%	72.3%	8.8%	16.3%	2.6%
CIVILIAN BY SEX: PERCENTAGE		1,305 34.4%	2,494 65.6%		ан 1. р	ц <sup>а</sup>	N Anna 2
CIVILIAN BY RACE: PERCENTAGE		A	¢. S	1,320 34,7%	1,121 29,5%	851 22.4%	<sup>⇒</sup> 507 13.4%

## **Budgeted Positions for the Department**

	TOTAL AUTHORIZED	EXECUTIVE OFFICE OF THE SHERIFF	ADMINIŠTRATIVE DIVISION	COURT SERVICES DIVISION	CUSTODY DIVISION		FIELD OPERATIONS REGION I	FIELD OPERATIONS REGION II	FIELD OPERATIONS REGION, III.	TECHNICAL SERVICES DIVISION
SHERIFF (UNCLASSIFIED)	1	1			<u></u>				a dinana intina dia dia dia 1999	<u>A haran ta Angala da an</u>
UNDERSHERIFF (UNCLASSIFIED)		. 1								
ASSISTANT SHERIFF	2	2	-							
DIVISION CHIEF	8		1	1	1	1	1	1	1	1
EXECUTIVE ASSISTANT (UNCLASSIFIED)	0	0								5
AREA COMMANDER	22	1	2	1	5	2	3	3	3	2
CAPTAIN	53	7	1	3	13	6	<b>7</b> ,	8	5	3
	287	14	12	8	79	25	48	48	40	13
SERGEANT	928	63	23	34	187	114	156	168	165	18
DEPUTY SHERIFF GENERALIST	6,522.5	53	83	720	2,368.5	322	898.5	1,042.5	998	37
DEPUTY SHERIFF	205	· · ·	205			an at a				
TOTAL SWORN	8,029.5	142	327	767	2,653.5	470	1,113.5	1,270.5	1,212	74
TOTAL CIVILIAN	3,001.8	222	246	52	1,221	114	246	229.6	238.9	522.3
	11,121.3	364	573	819	3,874.5	584	1,359.5	1,500.1	1,450.9	596.3

# **1992 Part I Crimes**



# Department Total

Synopsis	; -	<b>Criminal Activity</b>
----------	-----	--------------------------

	CALENDAR	CALENDAR		CRIME RA 10,000 POP	이 가지 않는 것 같아. 이 집에 집에 있는 것 같아. 이 것 같아. 이 것 같아.
	YEAR 1991	YEAR 1992	PERCENT CHANGE	1991	1992
TOTAL CASES HANDLED	382,335	392,925	3		
PARTIOFFENSES	139,874	144,216	3	568.21	576.52
CRIMINAL HOMICIDE	416	443	6	1.69	1.77
FORCIBLE RAPE	971	915	-6	3.94	3.66
ROBBERY	10,648	12,242	15	43.26	48.94
AGGRAVATED ASSAULT	25,536	26,866	5	103.74	107.40
BURGLARY	28,761	29,238	2	116.84	116.88
LARCENY THEFT	47,295	46,597	-1	192.13	186.28
GRAND THEFT AUTO	24,957	26,422	6	101.38	105.62
ARSON	1,290	1,493	16	5.24	5.97
PART II OFFENSES	164,381	161,907	-2	667.77	647.24
NON-CRIMINAL CASES	78,080	86,802	11		
TOTAL ARRESTS*	108,254	101,369	-6		
ADULT ARRESTS	92,638	86,524	-7		
JUVENILE ARRESTS	15,616	14,845	-5		
TOTAL CASE ASSIGNMENTS	346,192	346,446	0		
STOLEN AND RECOVERED PROPERTY					
AMOUNT STOLEN	388,740,681	259,658,681	-33		
AMOUNT RECOVERED	72,962,779	77,275,255	6		
PERCENT RECOVERED	18.8	29.8	0		· · · · ·
	AREA IN	POPULATION	CRIME RATE   POPULA <u>PART I OF</u> F	ATION	an a
	SQUARE MILES	1992	1991	1992	PERCENT CHANGE
TOTAL AREA	3,182.17	2,501,506	568.21	576.52	1
UNINCORPORATED AREA	2,677.65	943,609	546.19	535.70	-2
CONTRACT CITIES	504.52	1,557,897	584.12	601.25	3
6					
4 					

\* Department total exceeds the sum of station totals by the number of arrests made outside of Sheriff's jurisdiction.

.

## **Synopsis - Demographic and Geographic Data**

1.		PULATION . 92	TOTAL SQ. MILES IN	POPULATION DENSITY	PART I CRIME RATE PER 10,000	STATION COMPLEMENT		
	INCORP.	UNINCORP.	STATION AREA	PER SQ. MILE	POPULATION	SWORN	NON-SWORN	
DEPARTMENT TOTAL	1,557,897	943,609	3,182.17	786.10	576.52	3,178	611	
REGION I	543,180	375,155	2,546.04	360.69	447.00	1,073	222	
ANTELOPE VALLEY	184,208	73,995	1,283.59	201.16	520.17	230	49	
CRESCENTA VALLEY REGIONAL	19,496	63,080	272.67	302.84	314.98	137	27	
<sup>°</sup> EAST LOS ANGELES	35,074	127,024	15.54	10,431.02	577.86	203	38	
LOST HILLS REGIONAL	57,722	19,411	186.26	414.11	358.60	145	38	
SANTA CLARITA VALLEY	119,818	39,230	725.67	219.17	302.11	155	25	
TEMPLE	126,862	52,415	62.31	2,877.18	450.70	203	45	
	281,154	263,028	81.86	6,647.72	755.78	1,009	178	
CARSON	84,403	42,834	28.32	4,492.83	776.35	214	28	
FIRESTONE		72,092	4.17	17,288.25	647.23	119	22	
LENNOX	27,745	83,776	8.04	13,870.77	737.35	200	33	
LOMITA	70,588	4,095	22.75	3,282.77	326.58	94	24	
LYNWOOD	62,666	32,991	7.61	12,569.91	958.84	179	30	
MARINA DEL REY	ана на селото на село Селото на селото на с Селото на селото на с	26,114	7.80	3,347.95	753.24	79	8	
WEST HOLLYWOOD	35,752	1,126	3.17	11,633.44	1,251.69	124	33	
REGION III	733,563	305,426	554.27	1,874.52	563.85	1,096	211	
AVALON	2,965	527	131.23	26.61	821.88	10	7	
INDUSTRY	44,061	121,005	64.96	2,541.04	595.10	214	32	
LAKEWOOD	356,515	1,830	44.00	8,144.20	719.98	317	65	
NORWALK	153,607	59,052	40.75	5,218.63	531.23	237	44	
PICO RIVERA	59,446	26,027	13.04	6,554.68	456.64	82	19	
WALNUT REGIONAL	116,969	96,985	260,29	821.98	349.28	236	44	

102

## **Comparative Crime Rates by Station and Cities**

	<b>E</b>	· · · · · · · · · · · · · · · · · · ·		
FOR I	CASES	PART I RATE		
ANTELOPE VALLEY	36,239	520.17		
Lancaster	17,931	597,72		
Palmdale	12,755	594.41		
Unincorporated Area	5,553	330.70		
CRESCENTA REGIONAL	9,432	314.98		
La Canada / Flintridge	1,809	188.24		
Unincorporated Area	7,623	354.15		
EAST LOS ANGELES	21,383	577,53		
Commerce	4,955	1,927.37		
Cudahy	2,668	437.68		
Unincorporated Area	13,760	474.79		
LOST HILLS REGIONAL	10,767	358.60		
Agoura Hills	2,150	347.22		
Calabasas	2,071	350.52		
Hidden Hills	98	164.20		
Malibu	3,976	673.17		
West Lake Village	671	223.09		
Unincorporated Area	1,801	261.71		
SANTA CLARITA	15,937	302.11		
Santa Clarita	13,110	320.07		
Unincorporated Area	2,827	247.26		
TEMPLE	24,804	450.70		
Bradbury	41	142.69		
Duarte	3,331	442.70		
Rosemead	7,901	541.49		
South El Monte	5,055	661.30		
Temple City	3,508	367.81		
Unincorporated Area	4,968	331.97		

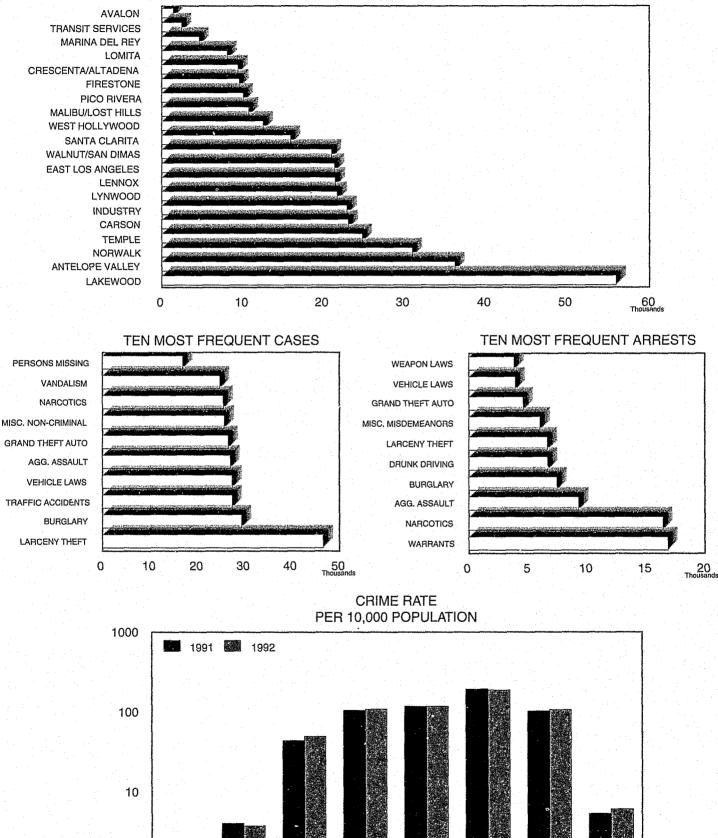
FOR II	CÂSÊS	PART I RATE
CARSON	ູ 23,054	776:35
Carson	14,342	654.01
Unincorporated Area	8,712	1,017.42
FIRESTONE	9,576	647.23
LENNOX	21,492	737.35
Lawndale	6,410	658.50
Unincorporated Area	15,082	763.46
LOMITA	8,078	326.58
Lomita	3,406	472.31
Rancho Palos Verdes	2,793	218.30
Rolling Hills	80	102.48
Rolling Hills Estates	1,081	363.15
Unincorporated Area	718	757.02
LYNWOOD	21,714	958.84
Lynwood	14,216	907.99
Unincorporated Area	7,498	1,055.44
MARINA DEL REY	4,584	753.24
WEST HOLLYWOOD	12,566	° 1,251.69
West Hollywood	11,977	1,197.14
Unincorporated Area	589	2,984.01
TRANSIT SERVICES	2,402	ç Q
Metro Blue Line	2,322	
Metrolink	80	

	- <u>(</u>	
MISCELLANEOUS	00 505	
TOTAL DEPARTMENT	28,525 392,925	576.52

FOR III	CASES	PART I RATE
AVALON	1,375	821.88
Avalon	1,222	900.51
Unincorporated Area	153	379.51
INDUSTRY	22,917	595:10
Industry	6,626	42,503.70
La Habra Heights	395	150.38
La Puente	5,982	570.89
Unincorporated Area	9,914	391.72
LAKEWOOD	55,957	719.98
Artesia	2,335	634.17
Bellflower	10,243	716.20
Cerritos	8,121	793.43
Hawaiian Gardens	2,548	861.58
Lakewood	9,554	601.06
Long Beach	13,739	724.64
Paramount	8,748	821.73
Unincorporated Area	669	196.72
NORWALK	<u>а</u> 30,971 §	531.23
La Mirada	5,396	395.75
Norwalk	13,821	527.75
Santa Fe Springs	6,224	1,564.51
Unincorporated Area	5,530	365.78
PICO RIVERA	10,108	456.64
Pico Rivera	7,515	456.55
Unincorporated Area	2,593	456.83
WALNUT REGIONAL	21,044	349.28
Diamond Bar	4,959	346.76
San Dimas	4,117	404.13
Walnut	3,232	308.34
Unincorporated Area	8,736	344.38

## **Department Total**

CASES HANDLED BY LOCATION



104 ★ Department Total

1

HOMICIDE

FORCIBLE ROBBERY RAPE AGG. ASSAULT

BURGLARY T LARCENY GRAND THEFT THEFT AUTO

Year in Review 1992

ARSON

#### **Department Total**

		CASES AND	ARRESTS	
	CASES HANDLED	ADULTS ARRESTED	JUVENILES + ARRESTED	CASE ASSIGNMENTS
CALENDAR YEAR 1992	392,925	86,524	14,845	346,446
CALENDAR YEAR 1991	382,335	92,638	15,615	346,192
"CALENDAR YEAR 1990	349,383	96,680	16,802	309,810
% CHANGE 1991 TO 1992	3	-7	-5	0
PART I OFFENSES		· · · · · · · · · · · · · · · · · · ·		
CRIMINAL HOMICIDE*	443	228	63	442
FORCIBLE RAPE*	915	225	36	912
ROBBERY	12,242	2,309	867	11,025
AGGRAVATED ASSAULT*	26,866	8,249	1,054	24,913
BURGLARY	29,238	5,417	2,036	29,146
LARCENY THEFT	46,597	5,284	1,360	46,173
GRAND THEFT AUTO	26,422	2,835	1,748	26,288
ARSON SUB-TOTAL	1,493 <b>144,216</b>	<sup>74</sup> 24,621	61 <b>7,225</b>	1,487 <b>140,386</b>
	144,210	24,021	1,225	140,000
ALL OTHER OFFENSES	5.070	101	07	
FORGERY FRAUD AND NSF CHECKS	5,673 6,292	404 695	27 65	5,505 5,679
SEX OFFENSES, FELONIES	6,292 4,240	686	05 117	4,021
SEX OFFENSES, MISDEMEANORS	3,471	968	21	2,753
NON-AGGRAVATED ASSAULTS	12,058	1,612	471	7,984
WEAPON LAWS	7,604	3,009	810	6,915
OFFENSES AGAINST FAMILY	178	57	1	169
NARCOTICS	25,360	15,415	988	23,767
LIQUOR LAWS	1,770	179	176	1,633
DRUNK/ALCOHOL/DRUGS	2,660	2,355	58	2,540
DISORDERLY CONDUCT	10,155	545	202	9,699
VAGRANCY	57	61	7	54
GAMBLING	104	78	5	29
DRUNK DRIVING VEHICLE/BOAT	8,561	6,618	49	8,215
VEHICLE/BOATING LAWS VANDALISM	27,259	3,691 590	214 1,280	24,584
WARRANTS	24,626 1,119	16,766	73	22,955 478
RECEIVING STOLEN PROPERTY	1,664	2,144	599	1,549
FEDERAL OFFENSES W/O MONEY	142	42	6	137
FEDERAL OFFENSES WITH MONEY	810	0	0	729
FELONIES, MISCELLANEOUS	6,996	683	175	5,653
MISDEMEANOR, MISCELLANEOUS	11,108	5,305	713	8,378
SUB-TOTAL	161,907	61,903	6,057	143,426
NON-CRIMINAL				
PERSONS MISSING	16,793	0	92	16,312
JUVENILE, NON-CRIMINAL	738	0	1,388	622
COMMITMENTS	35	0	0	29
MISCELLANEOUS, NON-CRIMINAL	25,588	0	83	18,209
SUICIDE AND ATTEMPT	2,069	0	0	1,611
	1,770	0	0	1,673
ACCIDENTS, TRAFFIC/VEH./BOAT	28,524	0	0	21,369
ACCIDENTS, MISCELLANEOUS	8,950 2,335	0	0	653 2 156
PERSONS DEAD SUB-TOTAL		0 <b>0</b>	1 569	2,156 62 634
SUD-IUIAL	86,802	υ	1,563	62,634

NOTE: Figures include Detective Division and Jail Investigations Unit.

\* Homicide, Forcible Rapes, and Aggravated Assaults are counted by number of victims.

### **Department Total**

		PART I OFFEN	ISES CLEA	RED	
	DEPARTMENT TOTAL	MISCELLANEOUS LOCATIONS	REGION I	REGION II	REGION III
TOTAL DADT LOFFFNORO			44 050		
TOTAL PART I OFFENSES	144,216	3,455	41,050	41,128	58,583
	792	6	333	135	318
	36,823	1,269	11,611	9,574	14,369
PERCENT CLEARED	25.7	36.8	28.5	23.4	24.7
CRIMINAL HOMICIDE	443	0	126	181	136
NUMBER UNFOUNDED	19	o	5	6	8
NUMBER CLEARED	142	0	44	59	39
PERCENT CLEARED	33.5	0.0	36.4	33.7	30.5
	915		215	258	240
	91 <b>5</b> 16	<b>O</b>	315		342
NUMBER CLEARED	581	-	5 200	3	8
PERCENT CLEARED	70 J	0		149	232
PERCENT CLEARED	64.6	0.0	64.5	58.4	69.5
ROBBERY	12,242	1,118	2,571	4,449	4,104
NUMBER UNFOUNDED	26	2	6	7	11
NUMBER CLEARED	2,965	251	713	978	1,023
PERCENT CLEARED	24.3	22.5	27.8	22.0	25.0
AGGRAVATED ASSAULT	26,866	1,958	7,398	8,367	9,143
NUMBER UNFOUNDED	20,000	4	86	38	96
NUMBER CLEARED	17,145	948	5,445	4,588	6,164
PERCENT CLEARED	64.4	48.5	74.5	55.1	68.1
		-10.0	74.0	00.1	00.1
BURGLARY	29,238	49	8,849	8,276	12,064
NUMBER UNFOUNDED	108	0	48	18	42
NUMBER CLEARED	4,102	9	1,388	1 <u>,</u> 275	1,430
PERCENT CLEARED	14.1	18.4	15.8	15.4	11.9
LARCENY THEFT	46,597	309	14,932	10,954	20,402
NUMBER UNFOUNDED	269	000	113	45	111
NUMBER CLEARED	9,315	58	3,176	1,805	4,276
PERCENT CLEARED	20.1	18.8	21.4	16.5	21.1
GRAND THEFT AUTO	26,422	11	6,466	8,073	11,872
	119	0	69	16	34
NUMBER CLEARED	2,414	1	610	682	1,121
PERCENT CLEARED	9.2	9.1	9.5	8.5	9.5
ARSON	1,493	10	393	570	520
NUMBER UNFOUNDED	11	0	1	2	8
NUMBER CLEARED	159	2	35	38	84
PERCENT CLEARED	10.7	20.0	8.9	6.7	16.4

### **Department Total**

	PARTIC	<b>OFFENSES CLEARED</b>	
	ACTUAL KNOWN OFFENSES*	NUMBER CLEARED	PERCENT CLEARED
TOTAL PART I OFFENSES	143,424	36,823	25.7
CRIMINAL HOMICIDE	424	142	33.5
FORCIBLE RAPE	899	581	64.6
ROBBERY	12,216	2,965	24.3
AGGRAVATED ASSAULT	26,642	17,145	64.4
BURGLARY	29,130	4,102	14.
LARCENY THEFT	46,328	9,315	20.
GRAND THEFT AUTO	26,303	2,414	9.2
ARSON N	1,482	159	10.7
etter and a second s			
۲۵ ۲			

								E										

	AMOUNT STOLEN	AMOUNT RECOVERED	PERCENT
TOTAL	\$259,658,681	\$77,275,255	29.8
CRIMINAL HOMICIDE	20,935	14,341	68.5
FORCIBLE RAPE	61,841	27,395	44.3
ROBBERY	27,679,287	8,030,079	29.0
BURGLARY •	62,646,675	4,206,122	6.7
LARCENY THEFT	56,088,790	5,620,952	10.0
GRAND THEFT AUTO	113,161,153	59,376,366	52.5
СЭ			
a a			
-e			
Ċ			

S

\* Unfounded not included.

#### **Arrest Summary**

			ADU	LTS			
	à	FELONY		<u>MI</u>	SDEMEAN	<u>DR</u>	TOTAL*
а. 	MALE	FEMALE	TOTAL	MALE	FEMALE	TOTAL	
DEPARTMENT TOTAL**	34,645	5,609	40,254	39,699	6,571	46,270	86,524
FIELD OPERATIONS REGION I	9,908	1,642	11,550	12,160	2,158	14,318	25,868
ANTELOPE VALLEY	2,799	635	3,434	2,612	690	3,302	6,736
CRESCENTA VALLEY REGIONAL	807	164	971	1,336	196	1,532	2,503
EAST LOS ANGELES	2,942	302	3,244	2,722	440	3,162	6,406
LOST HILLS REGIONAL	547	84	631	1,287	133	1,420	2,051
SANTA CLARITA VALLEY	999	153	1,152	1,950	285	2,235	3,387
TEMPLE	1,814	304	2,118	2,253	414	2,667	4,785
FIELD OPERATIONS REGION II	13,412	1,891	15,303	14,644	2,137	16,781	32,084
CARSON _	2,587	467	3,054	2,613	441	3,054	6,108
<sup>,</sup> FIRESTONE	2,526	262	2,788	1,576	138	1,714	4,502
LENNOX	3,209	430	3,639	2,774	454	3,228	6,867
LOMITA	544	111	655	900	179	1,079	1,734
LYNWOOD	2,723	396	3,119	2,092	344	2,436	5,555
TRANSIT SERVICES BUREAU	351	57	408	937	233	1,170	1,578
MARINA DEL REY	470	69	539	802	92	894	1,433
WESTHOLLYWOOD	1,002	99	1,101	2,950	256	3,206	4,307
FIELD OPERATIONS REGION III	10,928	1,991	12,919	12,808	2,254	15,062	27,981
AVALON	49	5	54	137	22	159	213
INDUSTRY	2,104	280	2,384	2,511	331	2,842	5,226
LAKEWOOD	3,892	938	4,830	3,604	1,015	4,619	9,449
NORWALK	2,257	388	2,645	3,008	499	3,507	6,152
PICO RIVERA	1,171	135	1,306	1,784	143	1,927	3,233
WALNUT REGIONAL	1,455	245	1,700	1,764	244	2,008	3,708

\* Total exceeds sum of felony and misdemeanor arrests by the number of non-criminal arrests.

\*\* Department total exceeds the sum of station totals by the number of arrests made outside of Sheriff's jurisdiction.

## **Arrest Summary**

(continued)

	JUVENILES EELONY MISDEMEANOR								
		FELONY		<u>MIS</u>		IOR	TOTAL*	GRAND <sup>®</sup>	
	MALE	FEMALE	TOTAL	MALE	FEMALE	TOTAL		<u>TOTAL</u> ***	
DEPARTMENT TOTAL**	7,221	899	8,120	5,006	1,719	6,725	14,845	101,369	
FIELD OPERATIONS REGION I	2,288	303	2,591	1,804	722	2,526	5,117	30,985	
	864	118	982	676	337	1,013	1,995	8,731	
CRESCENTA VALLEY REGIONAL	125	14	139	91	32	123	262	2,765	
EAST LOS ANGELES	563	65	628	438	144	582	1,210	7,616	
LOST HILLS' REGIONAL	123	16	139	70	19	89	228	2,279	
SANTA CLARITA VALLEY	251	52	303	305	113	418	721	4,108	
TEMPLE	362	38	400	224	77	301	701	5,486	
FIELD OPERATIONS REGION II	2,401	223	2,624	1,308	396	1,704	4,328	36,412	
CARSON	458	37	495	218	54	272	767	6,875	
FIRESTONE	545	36	581	291	91	382	963	5,465	
«» LENNOX	531	66	597	316	111	427	1,024	7,891	
LOMITA	79	10	89	104	34	138	227	1,961	
	607	52	659	214	63	277	936	6,491	
TRANSIT SERVICES BUREAU	60	14	74	85	15	100	174	1,752	
MARINA DEL REY 🔊 🧑	52	2	54	20	9	29	83	1,516	
WEST HOLLYWOOD	69	6	75	60	19	79	154	4,461	
				. <u></u> .					
FIELD OPERATIONS REGION III	2,530	373	2,903	1,894	600	2,494	5,397	33,378	
AVALÓN	9	2	11	11	2	13	24	237	
INDUSTRY	493	67	560	343	102	445	1,005	6,231	
LAKEWOOD	896	152	1,048	504	225	729	1,777	11,226	
NORWALK	507	75	582	624	165	789	1,371	7,523	
PICO RIVERA	246	32	278	226	47	273	551	3,784	
WALNUT REGIONAL	379	45	424	186	59	245	669	4,377	

\* Total exceeds sum of felony and misdemeanor arrests by the number of non-criminal arrests.
\*\* Department total exceeds the sum of station totals by the number of arrests made outside of Sheriff's jurisdiction.
\*\*\* Grand total includes adults and juveniles.

#### **Adults Arrested by Charge and Disposition**

		FE	LONY ARREST	rs	
OFFENSES	FELONIES FILED	D.A. DENIED FELONY: FILING REDUCED TO MISDEMEANOR	REDUCED TO MISDEMEANOR BY DEPARTMENT	COMPLAINT NOT SOUGHT BY DEPARTMENT	D.A. DENIED COMPLAINT
TOTALS	30,301	5,927	1,550	2,168	3,847
PARTIOFFENSES					
CRIMINAL HOMICIDE	267	1	0	8	7
FORCIBLE RAPE	154	5	1	22	59
ROBBERY	1,889	181	16	203	232
AGGRAVATED ASSAULT	4,254	1,766	294	499	1,449
BURGLARY	4,020	1,038	175	283	306
LARCENY THEFT	1,007	299	34	69	86
GRAND THEFT AUTO	1,825	352	76	417	324
ARSON	65	4	2	5	6
ALL OTHER OFFENSES					
FORGERY	115	1 · · · · · · · · · · · · · · · · · · ·	8	14	11
FRAUD AND NSF CHECKS	446	115	58	37	39
SEX OFFENSES, FELONIES	454	8	3	4	15
SEX OFFENSES, MISDEMEANORS	0	0	0	0	0
NON-AGGRAVATED ASSAULTS	23	8	2	0	0
WEAPON LAWS	924	420	69	29	104
	2	2	0	0	0
NARCOTICS	9,265	994	657	50	859
LIQUOR LAWS	0	0	0	0	0
DRUNK/ALCOHOL/DRUGS	0	0	0	0	0
DISORDERLY CONDUCT	0	0	0	0	0
VAGRANCY	0	0	0	0	
GAMBLING	23	75	0	0	1
DRUNK DRIVING VEHICLE/BOAT	205	60	22	2.	4
VEHICLE/BOATING LAWS	121	82	14	8	3
VANDALISM	38	8	2	8	C
WARRANTS	2,808	10	2	125	4
RECEIVING STOLEN PROPERTY	1,472	318	93	261	237
FEDERAL OFFENSES	41	2	0		1
FELONIES, MISCELLANEOUS	518	84	18	59	88
MISDEMEANORS, MISCELLANEOUS	365	16	4	65	12

# Adults Arrested by Charge and Disposition (continued)

s 	MISD	ESTS	FELONY AND MISDEMEANOR	
OFFENSES	MISDEMEANOR FILED	COMPLAINT NOT SOUGHT BY DEPARTMENT	D.A. DENIED COMPAINT	ARRESTS TOTAL DISPOSITION
TOTALS	46,633	1,826	1,049	93,301
PART I OFFENSES				
CRIMINAL HOMICIDE	0	0	0	283
FORCIBLE RAPE	0	0	0	241
ROBBERY	0	0	0	2,521
AGGRAVATED ASSAULT	306	1	16	8,585
BURGLARY	66	1	0	5,889
LARCENY THEFT	3,905	15	54	5,469
GRAND THEFT AUTO	58	0	9	3,061
ARSON	0	0	0	82
ALL OTHER OFFENSES			an shekarar An shekarar An shekarar	
FORGERY	223	1	7	458
FRAUD AND NSF CHECKS	32	0	1	728
SEX OFFENSES, FELONIES	124	1	7	616
SEX OFFENSES, MISDEMEANORS	1,155	4	20	1,179
NON-AGGRAVATED ASSAULTS	1,333	48	264	1,678
WEAPON LAWS	1,611	19	89	3,265
OFFENSES AGAINST FAMILY	48	2	6	60
NARCOTICS	4,853	23	111	16,812
LIQUOR LAWS	205	2	3	210
DRUNK/ALCOHOL/DRUGS	1,028	1,453	38	2,519
DISORDERLY CONDUCT	505	6	68	579
VAGRANCY	56	7	6	69
GAMBLING	33	0	1	133
DRUNK DRIVING VEHICLE/BOAT	6,849	26	81	7,249
VEHICLE/BOATING LAWS	3,885	22	20	4,155
VANDALIŠM	527	.10	21	614
WARRANTS	14,781	4	2	17,736
RECEIVING STOLEN PROPERTY	26	0	1	2,408
FEDERAL OFFENSES	0	0	0	45
FELONIES, MISCELLANEOUS	34	1	4	806
MISDEMEANORS, MISCELLANEOUS	4,990	180	220	5,851

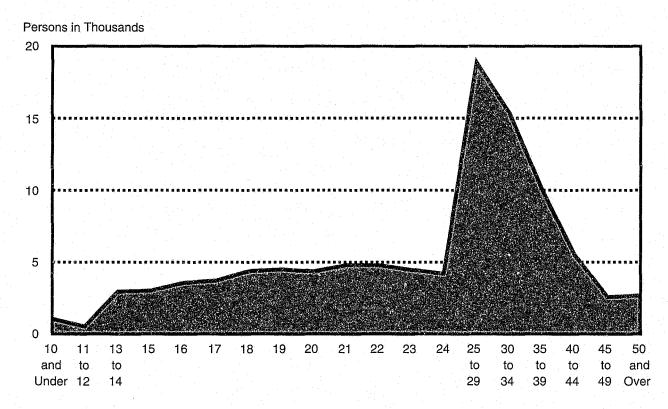
#### Juveniles Arrested by Charge, Sex, and Disposition

	A	RRESTE	<b>D</b>	·	SPOSITION	IS
	TÓTAL	MALE	FEMALE	HANDLED WITHIN DEPARTMENT	DIVERSION	PROBATION
TOTALS	15,917	13,137	2,780	1,371	974	144
			на). По 12			
PART I OFFENSES						
CRIMINAL HOMICIDE	81	79	2	0	0	0
FORCIBLE RAPE	35	35	0	0	0	o
ROBBERY	949	865	84	23	7	4
AGGRAVATED ASSAULT	1,125	987	138	54	10	2
BURGLARY	2,141	1,851	290	123	154	3
LARCENY THEFT	1,374	945	429	135	307	1
GRAND THEFT AUTO	1,818	1,635	183	83	33	3
ARSON	62	58	4	3	4	0
ALL OTHER OFFENSES						
FORGERY	30	20	10	8	3	0
FRAUD AND NSF CHECKS	70	51	19	4	4	0
SEX OFFENSES, FELONIES	103	101	2	6	2	C
SEX OFFENSES, MISDEMEANORS	24	21	3	4	0	C
NON-AGGRAVATED ASSAULTS	484	367	117	48	26	2
WEAPON LAWS	858	804	54	86	52	1
OFFENSES AGAINST FAMILY	1	0	1	0		C
NARCOTICS	1,079	943	136	46	141	1
LIQUOR LAWS	241	217	24	52	7	2
DRUNK/ALCOHOL/DRUGS	96	79	17	21	3	C
	212	191	21	30	11	1
VAGRANCY	12	11	1	0	0	C
GAMBLING	13	13	0	0	0	C
DRUNK DRIVING VEHICLE/BOAT	74	66	8	4	3	C
VEHICLE/BOATING LAWS	335	309	26	59	18	8
VANDALISM	1,178	1,110	68	143	89	4
WARRANTS	51	43	8	1	2	3
RECEIVING STOLEN PROPERTY	639	596	43	54	13	1
FÉDERAL OFFENSES	7	7	0	0	0	la ja C
FELONIES, MISCELLANEOUS	241	217	24	30	8	2
MISDEMEANORS, MISCELLANEOUS	755	669	86	93	50	6
MISSING PERSONS	161	62	99	101	2	11
JUVENILE, NON-CRIMNAL	1,668	785	883	160	25	89

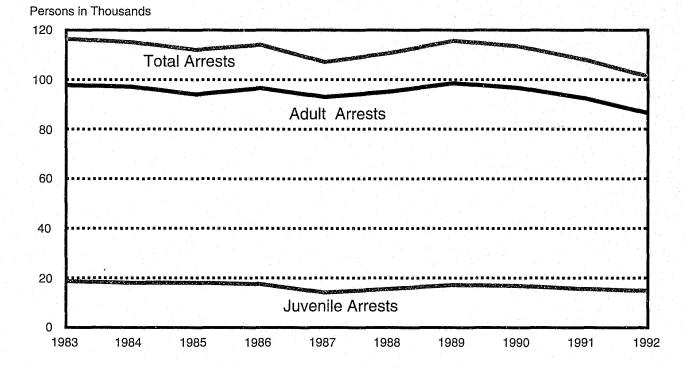
# Juveniles Arrested by Charge, Sex, and Disposition (continued)

	اللي. الإلى		DISPOSITIO	NS	
OFFENSES	NON DETAINED. PETITION FILED	DETAINED PETITION FILED <sup>2</sup>	EXONERATED AND RELEASED	INSUFFICIENT EVIDENCE RELEASED	RELEASED TO ANOTHER LAW ENF. AGENCY
TOTALS	9,088	3,670	75	211	123
PART I OFFENSES					
CRIMINAL HOMICIDE	15	63	0	4	2
FORCIBLE RAPE	10	24	0	. 1	0
ROBBERŶ	459	411	9	28	8
AGGRAVATED ASSAULT	552	452	14	38	3
BURGLARY	1,515	308	10	23	5
LARCENY THEFT	839	80	3	7	2
GRAND THEFT AUTO	1,244	382	16	41	16
ARSON	40	8	0	3	4
ALL OTHER OFFENSES					
<b>FORGERY</b>	15	2	2	0	0
FRAUD AND NSF CHECKS	53	. 9	0	0	0
SEX OFFENSES, FELONIES	36	59	0	0	0
SEX OFFENSES, MISDEMEANORS	11	5	0	1	3
NON-AGGRAVATED ASSAULTS	334	68	· · · · · · · · · · · · · · · · · · ·	5	0
WEAPON LAWS	591	124	1	3	0
OFFENSES AGAINST FAMILY	1	0	0	0	0
NARCOTICS	719	165	1	6	0
LIQUOR LAWS	147	11	1	1	1
DRUNK/(ILCOHOL/DRUGS	34	7	0	0	2
DISORDERLY CONDUCT	161	17	0	5	0
VAGRANCY	13	1	0	0	0
GAMBLING	5	0	0	0	0
DRUNK DRIVING VEHICLE/BOAT	42	4	0	1	0
VEHICLE/BOATING LAWS	174	19	1	0	6
VANDALISM	966	56	3	25	8
WARRANTS	6	68	0	0	0
RECEIVING STOLEN PROPERTY	422	135	9	12	2
FEDERAL OFFENSES	0	6	0	0	0
FELONIES, MISCELLANEOUS	88	53	1	3	0
, MISDEMEANORS, MISCELLANEOUS	340	271	3	2	5
MISSING PERSONS	9	14	0	0	7
JUVENILE, NON-CRIMNAL	247	848	0	5	49

#### **Persons Arrested for Part I Offenses by Age**



#### **Adult and Juvenile Arrests by Year**



This page left intentionally blank.

#### Adults Arrested by Charge, Sex, and Age

0	SEX	TOTAL	18	19	20	21	22	23
TOTAL		86,524	4,374	4,491	4,363	4,799	4,787	4,468
MALE		74,344	3899	4,037	3,901	4,255	4,238	3,891
FÉMALE * v		12,180	475	454	462	544	549	577
PARTIÖFFENSES								
CRIMINAL HOMICIDE	M F	204 24	27 0	24 1	17 4	20 2	20 0	10
S FORCIBLE RAPE	M F	224 1	7 0	17 0	10 0	11 0	13 0	8 0
ROBBERY	M F	2,132 177	309 9	209 9	164 14	158 7	131 11	117
AGGRAVATED ASSAULT	MF	7,416 833	341 29	329 38	310 24	357 31	312 31	306 32
BURGLARY	M	4,314 1,103	399 74	315 59	282 61	268 59	254 50	199 61
LARCENY THEFT	M	3,412 1,872	250 127	200 92	189 85	169 88	171 80	155 93
GRAND THEFT AUTO	M F	2,596 239	354 33	274 18	211 16	185 16	165 16	137 10
ARSON	M F	61 13	8 0	3 0	4	0 0	3 0	3 (
ALL OTHER OFFENSES								
FORGERY	M	297 107	11	23 4	14 4	23	16 4	10
FRAUD AND NSF CHECKS	M	446 249	30 16	28 9	15 18	31 12	27 17	22 16
SEX OFFENSES, FÉLONIÉS	M	673 13	42 0	27 0	26 1	27 0	21 0	26
SEX OFFENSES, MISDEMEANORS	M	642 326	13 7	21 6	19 6	32 6	34	32 10
NON-AGGRAVATED ASSAULTS	M	1,336 276	71 10	74 13	64 10	86 15	82 13	67 15
WEAPON LAWS	M	2,862 147	261 12	242 10	198	202	218 13	183
OFFENSES AGAINST FAMILY	M F	40 17	0	0	0 0	0 0	1 0	1

# Adults Arrested by Charge, Sex, and Age (continued)

с	SEX	24	25-29	30-34	35-39	ی 40-44	45-49	50 & OVER
TOTAL		4,199	18,844	15,377	10,074	5,490	2,579	2,679
to Page								
MALE		3,679	16,075	12,783	8,319	4,695	2,226	2,346
FEMALE		520	2,769	2,594	1,755	795	353	333
PART I OFFENSES				· .				
CRIMINAL HOMICIDE	M	11	22	24	13	7	3	6
	F	0	6	2	1	4	0	2
FORCIBLE RAPE	M	6	54	41	33	13	4	7
	F	0	1	0	0	0	0	0
ROBBERY	M	114	413	280	121	75	29	12
	F	9	45	39	17	7	2	3
AGGRAVATED ASSAULT	M	· 338	1,595	1,427	989	542	271	299
	F	33	192	187	118	65	27	26
BURGLARY	M	150 46	839 224	689 208	468 142	271 62	112 30	68 27
LARCENY THEFT	M	144 81	653 363	572 333	384 236	250 123	117 63	158 108
GRAND THEFT AUTO	M	122	510	330	168	84	27	29
	F	13	52	30	28	1	3	3
ARSON	M	3	9	9	8	6	4	1
	F	0	3	4	2	2	1	0
ALL OTHER OFFENSES				. :				
⁺FORGERY	M	15	59	43	42	15	14	12
	F	5	28	15	17	9	7	1
FRAUD AND NSF CHECKS	M	21	101	65	42	34	18	12
	F	15	45	44	35	13	5	4
SEX OFFENSES, FELONIES	M	25	111	99	97	60	53	59
	F	1	2	4	3	1	0	1
SEX OFFENSES, MISDEMEANORS	M	28	152	110	70	38	31	62
	F	11	77	97	60	27	9	2
NON-AGGRAVATED ASSAULTS	M	38	264	200	174	95	49	72
	F	13	58	52	43	15	7	12
WEAPON LAWS	M	172	614	367	199	99	56	51
	F	3	29	36	14	7	2	5
OFFENSES AGAINST FAMILY	M F	3 1	3 7	11 5	11 2	7	1 0	2

#### Adults Arrested by Charge, Sex, and Age

1 <u>1</u> 1	SEX		18	19	20	21	22	23
1 1 								
LL OTHER OFFENSES								a stationa
NARCOTICS	М	12,630	450	526	542	606	638	59
G U	F	2,785	62	75	87	106	118	11
	М	162	51	53	32	3	2	
и. И	F	17	5	6	2	. 1	0	• • •
DRUNK ALCOHOL/DRUGS	M	2,147	54	53	57	71	81	5
	F	208	3	5	4	7	5	
DISORDERLY CONDUCT	М	489	49	43	26	36	31	2
	F	56	2	3	2	4	5	
VAGRANCY	М	59	5	2	3	1	4	
	F	2	. 0	0	0	0	0	
GAMBLING	M	63	1	4	3	4	3	
	F	15	0	0	0	0	0	
DRUNK DRIVING VEHICLE/BOAT	M	6,076	98	153	206	260	316	30
	F	542	. 1	6	7	21	22	1
VEHICLE/BOATING LAWS	м	3,421	159	236	250	275	275	23
	F	270	14	6	12	22	25	-
VANDALISM	M	531	108	57	45	33	19	2
	F	59	5	4	3	1	3	
WARRANTS	м	14,745	266	622	761	942	949	97
	F	2,021	19	49	65	100	89	12
RECEIVING STOLEN PROPERTY	м	1,961	198	185	149	121	121	8
THE CEIVING STOLENT HOLENT	F	183	13	13	9	11	11	
FEDERAL OFFENSES	M	37	1	5	3	3	0	
ର	F	5	0	3	0	0	0	
FELONIES, MISCELLANEOUS	М	570	56	39	32	32	37	
	F	113	4	3	. 5	4	5	
MISDEMEANORS, MISCELLANEOUS	М	4,798	280	273	269	299	294	2:
WIGDEWEANONS, WIGDELLANEOUS	F	4,798	280 28	273	209 16	299	294	

#### Adults Arrested by Charge, Sex, and Age (continued)

÷	SEX	24	25-29	30-34	35-39	40-44	45-49	50 & OVEF
ALL OTHER OFFENSES								
NARCOTICS	м	606	2,975	2,600	1,640	847	331	270
۵	F	107	701	721	430	180	64	20
LIQUOR LAWS	М	0	5	6	2	2	2	1. Sec. 1. Sec. 1.
8	F	0	1	1	1	0	0	(
DRUNK ALCOHOL/DRUGS	М	91	423	410	336	236	107	146
	F	11	46	46	42	20	9	6
DISORDERLY CONDUCT	М	24	100	69	43	21	12	
	F	3	11	5	9	4	1	Ę
VAGRANCY	M	3	7	14	4	5	2	1
	F	0	0	1	0	1	0	
GAMBLING	M	1	5	3	6	4	6	1
			3	1	2	3	2	
DRUNK DRIVING VEHICLE/BOAT	M F	294 17	1,354 111	1,133 102	760 108	489 52	316 36	
\$						al an an an		
VEHICLE/BOATING LAWS	M	210 16	805 72	481 42	261 22	138 15	54 7	
VANDALISM	M F	26 3	93 15	48 10	32 6	17 4	13 3	
WARRANTS	M F	870 92	3,516 523	2,621 459	1,662 308	879 111	369 40	
RECEIVING STOLEN PROPERTY	м	106	373	280	160	102	44	34
RECEIVING STULEN PROPERT I	F	106 11	373 21	200	29	16	- 5	1.1
FEDERAL OFFENSES	м	2	5	7	3	3	1	
	F	0	0	0	1	1	0	
FELONIES, MISCELLANEOUS	M	27	112	92	45	34	14	1
	F	3	31	14	21	14	4	1
MISDEMEANORS, MISCELLANEOUS	М	229	903	752	546	322	166	230
a	F	25	102	103	58	37	26	

### Juveniles Arrested by Charge, Sex, and Age

	SEX	TOTAL	10 <sup>¢'</sup>	11-12	13-14	15	16	17
TOTAL		14,845	1,059	529	2,954	3,020	<u>e alla de la sintera de la seconda de la s</u>	3,719
MALE		12,227	579	392	2,369	2,546	3,081	3,260
FEMALE		2,618	480	137	585	474	483	459
PARTIOFFENSES								······
CRIMINAL HOMICIDE	M	61 2	0	0	5 0	10 1	20 0	26 1
FORCIBLE RAPE	M F	36 0	0	0	9	5 0	10 0	12 0
ROBBERY	M	788 79	5	25 1	125 16	170 22	210 23	253 17
AGGRAVATED ASSAULT	M	922 132	0	11	154 27	187 31	246 29	324 38
BURGLARY	M F	1,747 289	35 2	104 8	402 68	366 81	427 62	413 68
LARCENY THEFT	M F	929 431	12	46 16	233 128	182 93	226 97	230 96
φ GRAND THEFT AUTO	M F	1,559 189	3	25 4	308 54	398 42	426 51	399 38
ARSON	, M F	54 7	3 0	5 1	10 4	42 13 2	9	14 0
ALL OTHER OFFENSES							*	<u> </u>
FORGERY	MF	17 10	0	0	0 2	3	6	8 4
FRAUD AND NSF CHECKS	M	49 16	0	0	4	11 3	18	16 8
SEX OFFENSES, FELONIES	M	115 2	2	9	31	24 0	25 1	24 0
SEX OFFENSES, MISDEMEANORS	M	18 3	0	0	0	5	8	5
NON-AGGRAVATED ASSAULTS	M	3 352 119	1	9	0 95	72 27	86	89
WEAPON LAWS	м	759	0	3 10	44 121	172	23 223	22 233
OFFENSES AGAINST FAMILY	F M F	51 0 1	0 0 0	2 0 0	10 0 0	17 0 0	13 0 0	9 0 1

#### Juveniles Arrested by Charge, Sex, and Age (continued)

n an	SEX	, TOTAL	10	11-12	13-14	15	16	17
ALL OTHER OFFENSES	M	858 130	0	10 1	97 25	191 19	258 39	302 46
LIQUOR LAWS	M F	158 18	0	0 0	12 1	28 3	49 3	69 11
DRUNK ALCOHOL/DRUGS	M F	51 7	1 0	0	3 2	12 0	15 2	20 3
DISORDERLY CONDUCT	M F	182 20	0	3 0	38 5	29 2	55 7	57 6
VAGRANCY	M F	7 0	0 0	0 Q	0 0	2	1 0	4 0
GAMBLING	M F	5 0	0 0	0	0	0	2	3 0
DRUNK DRIVING VEHICLE/BOAT	M F	44 5	2 0	0	1	1	13 3	27 1
VEHICLE/BOATING LAWS	M F	200 14	1	6 0	25 1	32 4	56 3	80 6
VANDALISM	M F	1,208 72	8 1	48 4	396 27	297 15	261 18	198 7
WARRANTS	M F	56 17	0	1 0	12 5	12 3	7	24 5
RECEIVING STOLEN PROPERTY	M F	569 30	4 0	12 0	87 7	110 10	168 7	188 6
	M F	6 0	0	0 0	1	1	1 0	3 0
FELONIES, MISCELLANEOUS	M F	156 19	0 0	2	34 6	41 3	42 4	37 5
MISDEMEANORS, MISCELLANEOUS	M F	616 97	4 0	8 4	102 18	144 21	180 26	178 28
PERSONS MISSING	M F	32 60	0	0 1	10 18	7 17	9 16	6
JUVENILE, NON-CRIMINAL o	M F	673 798	498 474	58 84	54 116	21 55	24 45	

#### **Domestic Violence**

Calendar Year 1992

		<i>6</i> 5	ا		
а Х	4	TOTAL		WEAPON	NO WEAPON
	1991	1992	%	INVOLVED	INVOLVED
DEPARTMENT TOTAL	ຣ,859	8,893	30	7,341	1,552
REGION I	2,434	3,098	27	2,367	731
ANTELOPE VALLEY	710	957	35	848	109
CRESCENTA VALLEY REGIONAL	161	210	30	168	42
EAST LOS ANGELES,	709	729	3	659	70
LOST HILLS REGIONAL	88	123	40	91	32
SANTA CLARITA VALLEY	483	473	-2	335	138
TEMPLE	283	606	114	266	340
REGION II	1,889	2,338	24	1,983	355
CARSON	296	387	31	286	101
FIRESTONE	230	205	-11	197	8
LENNOX	671	784	17	673	111
LOMITA	57	214	275	169	45
LYNWOOD	431	565	31	520	45
MARINA DEL REY	97	99	2	72	27
WEST HOLLYWOOD	107	84	-21	66	18
REGION III	2,536	3,457	36	2,991	466
AVALON *	20	22	10	17	5
INDUSTRY	273	691	153	543	148
LAKEWOOD	1,349	1,355	0.1	1,237	118
NORWALK 7	321	584	82	505	79
PICO RIVERA	193	289	50	279	10
WALNUT REGIONAL	380	516	36	410	106

NOTE: Domestic Violence data for 1992 includes cases of Non-Criminal Violence. The dramatic increase from previous years can be attributed in part to this new reporting requirement.

#### Field Operations Services Summary Calendar Year 1992

	<u>س</u> C	ALLS		OBSE	RVATION	S	AR	RESTS	
<i></i>	1991	1992	%	1991	1992	%	1991	1992	%
DEPARTMENT TOTAL	990,993	1,068,955	8	1,593,184	1,368,029	-14	94,727	89,336	-6
REGION I	325,416	356,286	9	571,087	520,077	-9	28,275	26,470	-6
	88,927	105,599	19	155,751	117,223	-25	8,508	7,625	-10
CRESCENTA REGIONAL	31,075	30,541	-2	59,066	58,433	-1	2,622	2,659	1
EAST LOS ANGELES	70,820	73,401	4	72,526	76,546	6	5,386	5,755	7
LOST HILLS REGIONAL	27,278	30,060	10	65,937	68,338	4	2,336	2,035	-13
SANTA CLARIŤA VALLEY	43,898	45,668	4	84,216	68,492	-19	3,686	3,516	-5
TEMPLE	63,418	71,017	12	133,591	131,045	-2	5,737	4,880	-15
REGION II	235,596	253,868	8	442,281	360,206	-19	31,778	30,035	-5
CARSON	54,621	60,606	11	112,507	93,212	-17	6,539	5,831	-11
FIRESTONE	21,822	23,289	7	23,716	19,351	-18	4,367	4,534	4
LENNOX	50,240	54,139	8	59,032	52,141	-12	6,816	6,929	2
Lomità	22,675	24,118	6	56,993	48,586	-15	2,470	2,433	-1
LYNWOOD	41,647	48,134	16	58,723	46,520	-21	6,398	5,037	-21
MARINA DEL REY	14,014	13,690	-2	40,245	31,164	-23	1,344	1,481	10
WEST HOLLYWOOD	30,577	29,892	-2	91,065	69,232	-24	3,844	3,790	-1
REGION III	429,981	458,801	7	579,816	487,746	-16	34,674	32,831	-5
AVALON	2,633	4,448	69	11,756	6,814	-42	260	182	-30
INDUSTRY	75,589	79,062	5	97,109	89,639	-8	5,918	5,932	0
LAKEWOOD	173,227	181,526	- 5	146,891	144,971	-1	11,429	10,049	-12
NORWALK	82,087	87,452	7	150,403	95,487	-37	7,766	8,179	5
PICO RIVERA	34,404	39,427	15	57,207	47,984	-16	3,944	3,241	-18
WALNUT REGIONAL	62,041	66,886	8	116,450	102,851	-12	5,357	5,248	-2

### **Traffic Statistics\***

	DULA	RREST	[S	COL	DUI LISION	S		N-DUI LISION	s .	FAT	ESTRIA ALITIES JURIES	3/
	91	92	%	<sub>,</sub> 91	92	%	91	92	%	91	92	%
DEPARTMENT TOTAL	8,787	6,052	-31	1,498	1,179	-21	21,187	21,167	∽0	615	531	-14
REGION I	3,680	2,323	-37	532	403	-24	7,482	7,657	2	184	190	3
ANTELOPE VALLEY	1,169	595	-49	202	120	-41	2,372	2,557	8	49	49	0
CRESCENTA REGIONAL	105	168	60	3	10	-233	151	149	-1	2	5	150
EAST LOS ANGELES	353	220	-38	68	51	-25	846	780	-8	18	21	17
LOST HILLS REGIONAL	421	275	-35	30	47	57	516	771	49	3	12	300
SANTA CLARITA VALLEY	846	614	-27	96	67	-30	1,696	1,482	-13	31	34	10
TEMPLE	786	451	-43	133	108	-19	1,901	1,918	1	81	69	-15
REGION II	2,118	1,657	-21	320	231	-28	3,872	4,560	18	170	157	-8
CARSON	474	474	0	111	55	-50	1,124	1,058	-6	34	33	-3
FIRESTONE	272	92	-66		N/A			N/A			N/A	
LENNOX	267	262	-2	39	37	-5	607	552	-9	11	17	55
LOMITA	283	169	-40	38	20	-47	603	688	14	14	15	7
LYNWOOD	369	262	-29	82	68	-17	891	994	12	43	27	-37
MARINA DEL REY	144	147	-2		N/A			N/A			N/A	. 
TRANSIT SERVICES					N/A			N/A			N/A	
WEST HOLLYWOOD	309	251	-19	50	51	2	647	1,268	96	68	65	-4
						·		· · · · · · · · · · · · · · · · · · ·				
REGION III	2,989	2,072	-31	646	545	-16	9,833	8,950	-9	261	184	-30
AVALON	26	15	-42	5	5	0	73	55	-25	1	2	100 
INDUSTRY	798	545	-32	108	112	4	1,226	1,280	4	35	20	-43
LAKEWOOD	594	589	-1	284	231	-19	4,403	3,711	-16	152	122	-20
NÖRWÄLK	659	355	-46	146	118	-19	2,380	2,355	-1	15	27	80
PICO RIVERA -	419	239	-43	55	49	-11	555	624	12	48	9	-81
WALNUT REGIONAL	493	329	-33	48	30	-38	1,196	925	-23	10	4	-60

\* These figures indicate only those statistics reported by each individual unit to Traffic Services Bureau and may not be complete.

#### **Traffic Statistics\***

(continued)

			<u> </u>	OIILIII						 	
		ARDOU ATIONS	- 12 and 12 Ar	HAZ	NON- ARDOU ATIONS	1.1.1.1.1.1.1	CHII	T BELTS LD SEA ATIONS	Γ		
	91	92	%	91	92	%	91	92	%		
DEPARTMENT TOTAL	225,464	199,826	-11	62,428	60,533	-3	39,107	42,823	10		
REGION I	81,246	73,096	-10	22,427	24,132	8	13,077	13,434	3		
	23,232	20,536	-12	6,656	6,933	4	1,354	2,755	103		
CRESCENTA/ALTADENA	4,521	4,904	8	2,827	2,339	-17	1,024	541	-47		
EAST LOS ANGELES	9,530	8,170	-14	3,397	4,427	30	2,713	3,204	18		
MALIBU/LOST HILLS	14,082	12,138	-14	2,927	4,526	55	658	1,233	87		
SANTA CLARITA VALLEY	14,177	14,279	1	3,232	2,792	-14	5,200	3,390	-35		
TEMPLE	15,704	13,069	-17	3,388	3,115	-8	2,128	2,311	9	 	
REGION II	58,310	48,163	-17	15,656	16,047	2	13,060	16,120	23		
CARSON	18,923	17,877	-6	1,892	3,126	65	2,570	4,825	88		
FIRESTONE	1,120	268	-76	724	427		283	279	-1		
LENNOX	6,962	5,752	-17	3,764	3,742	-1	1,980	1,383	-30		
Lomita	9,291	7,145	-23	2,121	1,284	-39	989	630	-36		
LYNWOOD	9,732	10,212	5	3,708	4,421	19	6,687	8,806	32		
MARINA DEL REY	1,344	570	-58	1,568	610	-61	140	22	-84		
TRANSIT SERVICES											
WEST HOLLYWOOD	10,938	6,339	-42	1,879	2,437	30	411	175	-57		
	85,908	78,567	-9	24,345	20,354	-16	12,970	13,269	2		
AVALON	66	66	0	500	218	-56	1	6	500		
INDUSTRY	8,643	12,428	44	2,340	3,073	31	1,611	2,889	79		
LAKEWOOD	26,187	22,566	-14	6,578	4,849	-26	2,903	3,273	13		ľ
NORWALK	20,960	15,582	-26	6,698	5,397	-19	3,462	2,454	-29		
PICO RIVERA	6,422	5,036	-22	4,832	2,551	-47	2,065	975	-53		
WALNUT/SAN DIMAS	23,630	22,889	-3	3,397	4,266	26	2,928	3,672	25		i

\* These figures indicate only those statistics reported by each individual unit to Traffic Services Bureau and may not be complete.

Year in Review 1992

#### **Scientific Services Bureau**

s . 6	Д	FISCAL YEAR 1992-1993
BUREAU SUMMARY-COURT		
TOTAL COURT APPEARANCES		1,415
TOTAL MAN-HOURS IN COURT		3,961
	i y u	
BLOOD ALCOHOL	e	
TOTAL CASES RECEIVED		;3,008
TOTAL CASES COMPLETED	e b	13,007
BREATH CÁSES	Pi - 4	36,262
TOTAL DUI COURT APPEARANCES		311
MAN-HOURS IN COURT		1,549
TRAINING MAN-HOURS RECEIVED		6,746
		219
DOCUMENTS	p p	
TOTAL CASES RECEIVED		774
TOTAL CASES COMPLETED		755
TOTAL COURT APPEARANCES		41
MAN-HOURS IN COURT		177
TRAINING MAN-HOURS RECEIVED		345
TRAINING MAN-HOURS PROVIDED	0 N	137
FIREARMS		
		1,774
TOTAL CASES COMPLETED.	S. 199	1,804
FIELD INVESTIGATIONS		112
FIELD INVESTIGATION HOURS		624
OFFICER INVOLVED SHOOTINGS		123
TOTAL COURT APPEARANCES	ар 1997 - Сар	138
MAN-HOURS IN COURT	стана <b>О</b> С- 19	659
TRAINING MAN-HOURS RECEIVED	en e	2,886
TRAINING MAN-HOURS PROVIDED	ю. 	2,567
CRIME SCENE INVESTIGATION SECTION		
FIELD INVESTIGATIONS REQUESTED		17,828
FIELD INVESTIGATIONS HANDLED	S	13,929
CSI TEAM RESPONSES		1,160
AFTER HOURS CALL-OUTS		841
LATENT PRINTS DEVELOPED (CASES)		3,589
HOMICIDES		905
TOTAL PERSONS IDENTIFIED	•	1,072
S PHOTOGRAPHIC ASSIGNMENTS		1,564
TOTAL COURT APPEARANCES		200
MAN-HOURS IN COURT		*473
TRAINING MAN-HOURS RECEIVED		*731
TRAINING MAN-HOURS PROVIDED		*218

\* Includes Crime Scene and Identification Sections

#### **Scientific Services Bureau**

	FISCAL YEAR 1992-1993
IDENTIFICATION SECTION	nen en her skriver i den en her
TOTAL CASES RECEIVED	A 194 7,415
TOTAL CASES COMPLETED	7,510
LATENTS PROCESSED	15,990
PERSON IDENTIFIED	704
CAL-ID CASE EVALUATION	8,144
CAL-ID NEW CASES	3,066
CAL-ID PERSONS IDENTIFIED	594
LABORATORIES	
TOTAL CASES RECEIVED	26,508
TOTAL CASES COMPLETED	26,375
EARLY DISPOSITION CASES	16,994
TOTAL COURT APPEARANCES	289
MAN-HOURS IN COURT	1,690
TRAINING MAN-HOURS RECEIVED	1,174
TRAINING MAN-HOURS PROVIDED	679
PHOTOGRAPHIC LABORATORY	
BLACK AND WHITE NEGATIVES	15,467
BLACK AND WHITE PRINTS	9,586
COLOR NEGATIVES	552,702
COLOR PRINTS	333,200
COLOR SLIDES	18,903
SHOOTING ASSIGNMENTS	1,082
STUDIO MAN-HOURS	3,020
FIELD MAN-HOURS	1,018
OUTSIDE AGENCIES	2,519
MAINTENANCE AND REPAIR (MAN-HOURS)	2,446
PHYSICAL EVIDENCES	
TOTAL CASES RECEIVED	1,323
TOTAL CASES COMPLETED	739
FIELD INVESTIGATIONS	132
FIELD INVESTIGATION HOURS	678
TOTAL COURT APPEARANCES	109
MAN-HOURS IN COURT	501
TRAINING MAN-HOURS RECEIVED	2,160
TRAINING MAN-HOURS PROVIDED	349
POLYGRAPH	
TOTAL CASES RECEIVED (POLYGRAPH EXAMS)	1,943
CASES UNABLE TO HANDLE	363
PRE-EMPLOYMENT EXAMS	1,730
CONFERENCES (MAN-HOURS)	873
TRAINING MAN-HOURS RECEIVED	213
TRAINING MAN-HOURS PROVIDED	0

\* Includes Crime Scene and Identification Sections

#### **Scientific Services Bureau**

	9	FISCAL YEAR 1992-1993	
SEROLOGY			<u>5995.539</u>
TOTAL CASES RECEIVED		1,062	
TOTAL CASES COMPLETED		295	
RETURNED UNANALYZED		160	
TOTAL CASES IN HOUSE		3,088	
FIELD INVESTIGATIONS		133	
FJELD INVESTIGATION HOURS		726	
TOTAL COURT APPEARANCES		49	
MAN-HOURS IN COURT		213	
TRAINING MAN-HOURS RECEIVED		2,828	
TRAINING MAN-HOURS PROVIDED		670	
TOXICOLOGY			
TOTAL CASES RECEIVED		17,467	
TOTAL CASES COMPLETED	<b>4</b>	17,508	
TOTAL COURT APPEARANCES	0	73	
, MAN-HOURS IN COURT		248	
TRAINING MAN-HOURS RECEIVED		476	
TRAINING MAN-HOURS PROVIDED		196	
TRAINING AND APPLICATIONS			
PROJECT MAN-HOURS		3,738	
TRAINING MAN-HOURS RECEIVED		143	
TRAINING MAN-HOURS PROVIDED	O 12	1,729	
TOTAL COURT APPEARANCES		5	
MAN-HOURS IN COURT	· · · · · · · · · · · · · · · · · · ·	26	
THER SUMMARY			
DUI - Total cases examined under Section 1463.14 of the Pe	nal Code.		
BLOOD/URINE ALCOHOL		11,270	
BLOOD/URINE DRUGS		1,441	
BREATH TESTS		36,262	
	TOTAL	48,973	
CONTROLLED SUBSTANCES - Total cases examined und 11372.5 of the Health and Safety Codes	법과 방법 것은 요구는 것과 같은 것을 만들는 것		
NARCOTICS SECTION		26,375	
TOXICOLOGY SECTION		10,457	
	TOTAL	36,832	

\* Includes Crime Scene and Identification Sections

#### **Aero Bureau**

ACTIVITY		MISSIONS	FLIGHT TIME
INVESTIGATIONS		10	18.7
<sup>°</sup> FLIGHT TRAINING	с. Д.	101	202.9
TRANSPORTATION FLIGHTS:			
EXECUTIVE		29	57,9
PRISONER		72	398.9
GENERAL		187	277.7
PHOTO		119	152.3
SURVEILLANCE FLIGHTS:			
NARCOTICS		216	637.0
• OTHER		27	75.0
SEARCH		46	88.0
RESCUE		231	611.6
STATIC DISPLAYS		26	17.9
HAZARDOUS MATERIAL		0	0.0
ADMINISTRATIVE		92	112.8
MAINTENANCE FLIGHTS	8	180	217.4
Ø	SUBTOTAL	1,336	2,868.1
PATROLS:			
ANTELOPE VALLEY PATROL		226	990.2
MALIBU STATION PATROL	Ø	33	156.6
SANTA CLARITA PATROL		228	846.7
L.A. BASIN PATROLS	9	1,273	5,490.8
MISC. PATROLS		25	35.3
	SUBTOTAL	1,785	7,519.6
g po s	TOTALS	3,121	10,387.7

#### **Juvenile Investigations Bureau**

#### Caseload by Station Area\*


	1989	%	1990	%	1991	% -	1992	%
DEPARTMENT	2,268	100	3,289	100	3,543	100	3,673	100
REGION I								
	289	12.74	545	16.57	509	14.37	604	16.44
CRESCENTA VALLEY REGIONAL	77	3.40	96	2.92	111	3.13	83	2.26
EAST LOS ANGELES 👦	135	5.95	264	8.03	259	7.31	238	6.48
LOST HILLS REGIONAL	43	1.90	59	1.79	65	1.83	64	1.74
SANTA CLARITA VALLEY	114	5.03	173	5.26	185	5.22	204	5.55
TEMPLE	116	5.11	217	6.60	197	5.56	206	5.61
CARSON	134	5.91	180	5.47	186	5.25	191	5.20
FIRESTONE	100	4.41	129	3.92	144	4.06	113	3.08
LENNOX	160	7.05	185	5.62	195	5.50	218	5.94
LOMITA	48	2.12	53	1.61	46	1.30	61	1.66
LYNWOOD	137	6.04	177	5.38	177	5.00	186	5.06
MARINA DEL REY	13	0.57	11	0.33	18	0.51	17	0.46
WEST HOLLYWOOD	12	0.53	16	0.49	14	0.40	34	0.93
REGION III								
AVALON*	3	0.13	3	0.09	6	0.17	3	0.08
INDUSTRY	177	7.80	221	6.72	246	6.94	249	6.78
LAKEWOOD	262	11.55	389	11.83	** 536	15.13	* * 530	14.43
NORWALK	201	8.86	275	8.36	295	8.33	350	9.53
PICO RIVERA	88	3.88	94	2.86	112	3.16	112	3.05
	159	7.01	202	6.14	242	6.83	210	5.72

\* Excludes Detective Division Headquarters cases.

\*\* Long Beach, which cover two patrol areas, was added to Lakewood Station, which handles a total of five patrol areas.

NOTE: The City of Long Beach had 154 cases in 1991 and 149 cases in 1992.

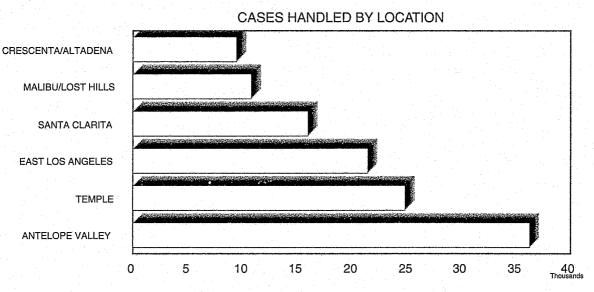
## FIELD Operations Region I



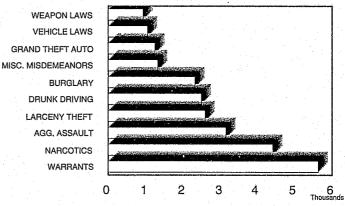
# Field Operations Region I Synopsis

	CALENDAR YEAR	CALENDAR <sup>®</sup> YEAR	PERCENT	CRIME R. <u>10,000 POI</u>	
	1991	1992	CHANGE	1991	1992
TOTAL CASES HANDLED	116,440	118,562	2		
PART I OFFENSES	40,191	41,050	2	452.17	447.00
	115	126	10	1.29	1.37
FORCIBLE RAPE	310	315	2	3.49	3.43
ROBBERY	2,236	2,571	15	25.16	28.00
AGGRAVATED ASSAULT	7,307	7,398	1 ( <b>1</b>	82.21	80.56
BURGLARY	8,840	8,849	0	99.45	96.36
LARCENY THEFT	14,828	14,932	1	166.82	162.60
GRAND THEFT AUTO	6,219	6,466	4	69.97	70.41
ARSON	336	393	17	3.78	4.28
PART II OFFENSES	52,909	52,547	-1	595.25	572.20
NON-CRIMINAL CASES	23,340	24,965	7		· · ·
TOTAL ARRESTS	35,083	30,985	-12		
	29,958	25,868	-14		
JUVENILE ARRESTS	5,125	5,117	0		
TOTAL CASE ASSIGNMENTS	108,594	113,849	5		
STOLEN AND RECOVERED PROPERTY	a sta sta sta sta sta sta sta sta sta st				
AMOUNT STOLEN	214,660,562	64,587,320	-70		
AMOUNT RECOVERED	20,481,508	18,179,925	-11		
PERCENT RECOVERED	9.5	28.1			
			<sup>U</sup> CRIME RATE		
	AREA IN	POPULATION	POPUL <u>PART I OF</u>	그는 것 같은 것 같	
9. 1	SQUARE MILES	1992	1991		PERCENT CHANGE
TOTAL AREA	2,546.04	918,335	452.17	447.00	-1
UNINCORPORATED AREA	2,229.85	375,155	410.44	371.31	-10
CONTRACT CITIES	316.19	543,180	482.80	499.28	3
ø					

#### **Field Operations Region I**



TEN MOST FREQUENT ARRESTS



#### TEN MOST FREQUENT CASES D

MISSING PERSONS GRAND THEFT AUTO MISC. NON-CRIMINAL NARCOTICS AGG. ASSAULT VANDALISM BURGLARY TRAFFIC ACCIDENTS VEHICLE LAWS LARCENY THEFT

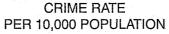
0

2

4

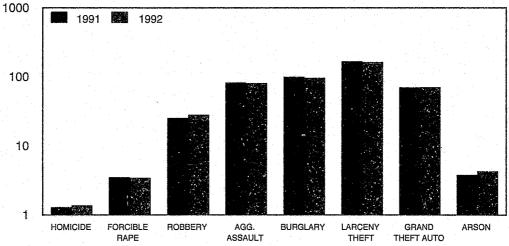
6

8



12 Thousands

10



### **Field Operations Region I**

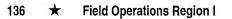
	CASES AND ARRESTS				
	CASES HANDLED	ADULTS ARRESTED	JUVENILES ARRESTED	CASE ASSIGNMENTS	
CALENDAR YEAR 1992	118,562	25,868	5,117	113,849	
CALENDAR YEAR 1991	116,440	29,958	5,125	108,594	
CALENDAR YEAR 1990	116,718	30,651	5,382	102,127	
% CHANGE 1991 TO 1992	2	-14	0	5	
PARTIOFFENSES					
CRIMINAL HOMICIDE*	126	78	20	124	
	315	70	16	314	
ROBBERY	2,571	631	249	2,558	
AGGRAVATED ASSAULT*	7,398	2,838	320	7,383	
BURGLARY	8,849	1,508	812	8,831	
LARCENY THEFT	14,932	1,853	744	14,887	
GRAND THEFT AUTO	6,466	753	492	6,448	
ARSON SUB-TOTAL	<sup>393</sup> 41,050	18 <b>7,749</b>	31 <b>2,684</b>	<sup>393</sup> 40,938	
ALL OTHER OFFENSES					
FORGERY	1,769	116	7	1,715	
FRAUD AND NSF CHECKS	3,818	178	27	3,398	
SEX OFFENSES, FELONIES	1,452	261	33	1,417	
SEX OFFENSES, MISDEMEANORS	1,023	261	4	787	
NON-AGGRAVATED ASSAULTS	2,579	528	177	2,577	
WEAPON LAWS	1,762	663	266	1,718	
OFFENSES AGAINST FAMILY	54	19	0	51	
NARCOTICS	7,225	4,128	287	6,869	
LIQUOR LAWS	473	52	36	391	
DRUNK/ALCOHOL/DRUGS	732	592	24	715	
DISORDERLY CONDUCT VAGRANCY	3,702	181	86	3,587	
GAMBLING	14 31	18 33	1	13 12	
DRUNK DRIVING VEHICLE/BOAT	3,083	2,472	20	2,993	
VEHICLE/BOATING LAWS	11,139	980	69	10,435	
VANDALISM	8,449	183	493	8,110	
WARRANTS	117	5,606	24		
RECEIVING STOLEN PROPERTY	325	437	127	317	
FEDERAL OFFENSES W/O MONEY	76	18	3	75	
FEDERAL OFFENSES WITH MONEY	256	0	0	251	
FELONIES, MISCELLANEOUS	1,678	216	51	1,619	
MISDEMEANOR, MISCELLANEOUS SUB-TOTAL	2,790 <b>52,547</b>	1,177 <b>18,119</b>	144 <b>1,881</b>	2,681 <b>49,821</b>	
NON-CRIMINAL			.,		
PERSONS MISSING	6,249	0	23	6,122	
JUVENILE, NON-CRIMINAL	343	0	487	327	
COMMITMENTS	12	Ö	407	12	
MISCELLANEOUS, NON-CRIMINAL	7,067	Ő	42	6,730	
SUICIDE AND ATTEMPT	591	0	0	580	
MENTALLY ILL	516	0	Ō	504	
ACCIDENTS, TRAFFIC/VEH./BOAT	9,105	0	0	7,826	
ACCIDENTS, MISCELLANEOUS	249	0	0	196	
PERSONS DEAD	833	0	0	793	
SUB-TOTAL	24,965	0	552	23,090	

\* Homicide, Forcible Rapes, and Aggravated Assaults are counted by number of victims.

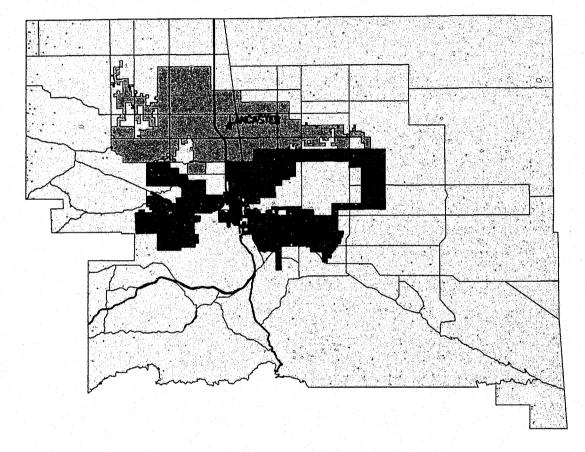
### **Field Operations Region I**

	ACTUAL KNÓWN	OFFENSES CLEARED	PERCENT
	OFFENSES*	NUMBER CLEARED	CLEARED
TOTAL PART I OFFENSES	40,717	11,611	28.5
	121	44	36.4
FORCIBLE RAPE	310	200	64.5
ROBBERY	2,565	713	27.8
AGGRAVATED ASSAULT	7,312	5,445	74.5
BURGLARY	8,801	1,388	15.8
LARCENY THEFT	14,819	3,176	21.4
GRAND THEFT AUTO	6,397	610	9.5
ARSON	392	35	8.9
¢			
가슴 동안을 물을 들었는 것을 잘 못 들었다. 것을 물고 있었는 동안이다.			
		e and the second state of the s	
	STOLEN AND	RECOVERED PROPI	ERTY PERCENT
	AMOUNT STOLEN	AMOUNT RECOVERED	PERCENT
한 것 같아요. 정말 것 같아요. 이야가 가지 않는 것 같아요. 나는 것 같아요. 말 같아요. 말 같아요. 말 같아요.	AMOUNT STOLEN \$64,587,320	AMOUNT RECOVERED \$18,179,925	PERCENT
CRIMINAL HOMICIDE	AMOUNT STOLEN \$64,587,320 2,850	AMOUNT RECOVERED \$18,179,925 1,001	PERCENT 28.1 35.1
CRIMINAL HOMICIDE FORCIBLE RAPE	AMOUNT STOLEN \$64,587,320 2,850 30,081	AMOUNT RECOVERED \$18,179,925 1,001 16,250	PERCENT 28.1 35.1 54.0
CRIMINAL HOMICIDE FORCIBLE RAPE ROBBERY	AMOUNT STOLEN \$64,587,320 2,850 30,081 5,648,906	AMOUNT RECOVERED \$18,179,925 1,001 16,250 1,210,023	PERCENT 28.1 35.1 54.0 21.4
FORCIBLE RAPE ROBBERY BURGLARY	AMOUNT STOLEN \$64,587,320 2,850 30,081 5,648,906 15,332,630	AMOUNT RECOVERED \$18,179,925 1,001 16,250 1,210,023 1,008,470	PERCENT 28.1 35.1 54.0 21.4 6.6
CRIMINAL HOMICIDE FORCIBLE RAPE ROBBERY BURGLARY LARCENY THEFT	AMOUNT STOLEN \$64,587,320 2,850 30,081 5,648,906 15,332,630 16,525,371	AMOUNT RECOVERED \$18,179,925 1,001 16,250 1,210,023 1,008,470 1,796,999	PERCENT 28.1 35.1 54.0 21.4 6.6 10.9
CRIMINAL HOMICIDE FORCIBLE RAPE ROBBERY BURGLARY	AMOUNT STOLEN \$64,587,320 2,850 30,081 5,648,906 15,332,630	AMOUNT RECOVERED \$18,179,925 1,001 16,250 1,210,023 1,008,470	PERCENT 28.1 35.1 54.0 21.4 6.6 10.9
CRIMINAL HOMICIDE FORCIBLE RAPE ROBBERY BURGLARY LARCENY THEFT	AMOUNT STOLEN \$64,587,320 2,850 30,081 5,648,906 15,332,630 16,525,371	AMOUNT RECOVERED \$18,179,925 1,001 16,250 1,210,023 1,008,470 1,796,999	PERCENT 28.1 35.1 54.0 21.4 6.6 10.9
CRIMINAL HOMICIDE FORCIBLE RAPE ROBBERY BURGLARY LARCENY THEFT	AMOUNT STOLEN \$64,587,320 2,850 30,081 5,648,906 15,332,630 16,525,371	AMOUNT RECOVERED \$18,179,925 1,001 16,250 1,210,023 1,008,470 1,796,999	PERCENT 28.1 35.1 54.0
CRIMINAL HOMICIDE FORCIBLE RAPE ROBBERY BURGLARY LARCENY THEFT	AMOUNT STOLEN \$64,587,320 2,850 30,081 5,648,906 15,332,630 16,525,371	AMOUNT RECOVERED \$18,179,925 1,001 16,250 1,210,023 1,008,470 1,796,999	PERCENT 28.1 35.1 54.0 21.4 6.6 10.9
CRIMINAL HOMICIDE FORCIBLE RAPE ROBBERY BURGLARY LARCENY THEFT	AMOUNT STOLEN \$64,587,320 2,850 30,081 5,648,906 15,332,630 16,525,371	AMOUNT RECOVERED \$18,179,925 1,001 16,250 1,210,023 1,008,470 1,796,999	PERCENT 28.1 35.1 54.0 21.4 6.6 10.9
CRIMINAL HOMICIDE FORCIBLE RAPE ROBBERY BURGLARY LARCENY THEFT	AMOUNT STOLEN \$64,587,320 2,850 30,081 5,648,906 15,332,630 16,525,371	AMOUNT RECOVERED \$18,179,925 1,001 16,250 1,210,023 1,008,470 1,796,999	PERCENT 28.1 35.1 54.0 21.4 6.6 10.9
CRIMINAL HOMICIDE FORCIBLE RAPE ROBBERY BURGLARY LARCENY THEFT	AMOUNT STOLEN \$64,587,320 2,850 30,081 5,648,906 15,332,630 16,525,371	AMOUNT RECOVERED \$18,179,925 1,001 16,250 1,210,023 1,008,470 1,796,999	PERCENT 28.1 35.1 54.0 21.4 6.6 10.9


\* Unfounded not included.



## ANTELOPE Valley Station



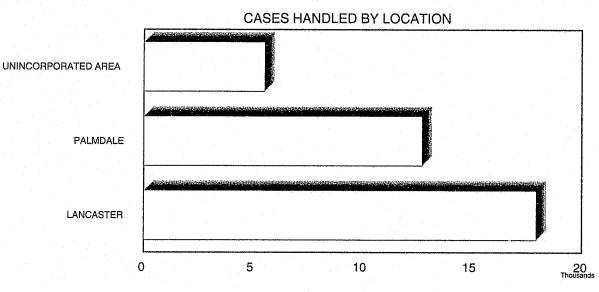


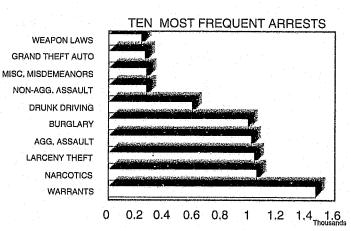


#### Antelope Valley Station Synopsis

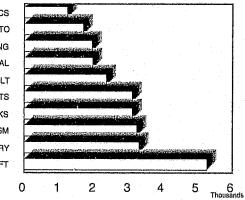
8	CALENDAR YEAR	CALENDAR YEAR	PERCENT	CRIME RA 10,000 POP	ULATION
	1991	1992	CHANGE	1991	1992
TOTAL CASES HANDLED	32,674	36,239	11		
PART I OFFENSES	11,527	13,431	17	482.91	520.17
CRIMINAL HOMICIDE	31 126	38 127	23 1	1.30 5.28	1.47 4.92
ROBBERY AGGRAVATED ASSAULT	410 1,954	566 2,355	38 21	17.18 81.86	21.92 91.21
BURGLARY LARCENY THEFT	2,853 4,707	3,296 5,267	16 12	119.52 197.20	127.65 203.99
GRAND THEFT AUTO ARSON	1,358 88	1,685 97	24 10	56.89 3.69	65.26 3.76
PART II OFFENSES	13,878	14,813	7	581.41	573.70
NON-CRIMINAL CASES	7,269	7,995	10		
TOTAL ARRESTS	9,536	8,731	-8		
ADULT ARRESTS	7,857 1,679	6,736 1,995	-14 19		
TOTAL CASE ASSIGNMENTS	31,714	34,579	9		
STOLEN AND RECOVERED					
AMOUNT STOLEN AMOUNT RECOVERED PERCENT RECOVERED	17,253,133 7,594,370 44.0	16,295,157 5,232,751 32.1	-6 -31		
	AREA IN SQUARE MILES	POPULATION 1992	CRIME RATE I POPULA <u>PART I OFF</u> 1991	πιον	PERCENT
TOTAL AREA	1,283.59	258,203	482.91	520.17	8
UNINCORPORATED AREA CITY OF LANCASTER CITY OF PALMDALE	1,093.76 94.20 95.63	73,995 104,263 79,945	285.40 533.14 620.12	330.70 597.72 594.41	16 12 -4

#### **Antelope Valley Station**

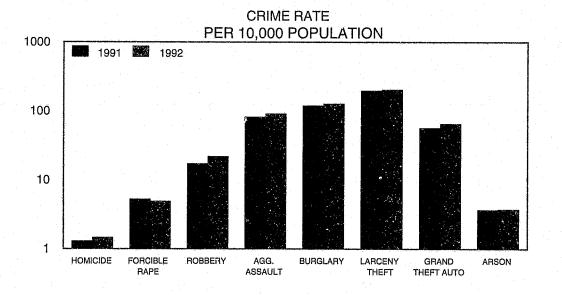




#### TEN MOST FREQUENT CASES HANDLED



NARCOTICS GRAND THEFT AUTO PERSONS MISSING MISC. NON-CRIMINAL AGG. ASSAULT TRAFFIC ACCIDENTS FRAUD AND NSF CHECKS VANDALISM BURGLARY LARCENY THEFT



139

#### **Antelope Valley Station**

	CASES AND ARRESTS				
	CASES HANDLED	ADULTS ARRESTED	JUVENILES ARRESTED	CASE ASSIGNMENTS	
CALENDAR YEAR 1992 CALENDAR YEAR 1991 CALENDAR YEAR 1990 % CHANGE 1991 TO 1992	<b>36,239</b> 32,674 30,407 11	<b>6,736</b> 7,857 7,265 -14	<b>1,995</b> 1,679 1,486 19	<b>34,579</b> 31,714 28,084 9	
PART I OFFENSES CRIMINAL HOMICIDE* FORCIBLE RAPE* ROBBERY AGGRAVATED ASSAULT* BURGLARY LARCENY THEFT GRAND THEFT AUTO ARSON	38 127 566 2,355 3,296 5,267 1,685 97 <b>13,431</b>	35 25 152 904 551 581 135 9 <b>2,392</b>	5 9 55 106 436 451 121 7 <b>1,190</b>	36 126 564 2,350 3,295 5,261 1,682 97 <b>13,411</b>	
ALL OTHER OFFENSES FORGERY FRAUD AND NSF CHECKS SEX OFFENSES, FELONIES SEX OFFENSES, FELONIES SEX OFFENSES, MISDEMEANORS NON-AGGRAVATED ASSAULTS WEAPON LAWS OFFENSES AGAINST FAMILY NARCOTICS LIQUOR LAWS DRUNK/ALCOHOL/DRUGS DISORDERLY CONDUCT VAGRANCY GAMBLING DRUNK DRIVING VEHICLE/BOAT VEHICLE/BOATING LAWS VANDALISM WARRANTS RECEIVING STOLEN PROPERTY FEDERAL OFFENSES W/O MONEY FEDERAL OFFENSES W/O MONEY	802 3,102 566 145 1,023 322 15 1,231 61 66 923 5 1 663 1,048 3,233 24 66 24 70 500 923 14,813	52 50 96 27 175 152 8 943 7 50 45 15 0 580 181 46 1,456 133 7 0 83 238 <b>4,344</b>	4 6 9 1 78 0 105 1 3 26 1 3 26 1 0 10 8 167 8 51 0 0 27 28 <b>624</b>	780 2,795 553 131 1,022 309 14 1,065 51 61 881 4 0 635 934 3,043 11 65 23 69 481 888 <b>13,815</b>	
NON-CRIMINAL PERSONS MISSING JUVENILE, NON-CRIMINAL COMMITMENTS MISCELLANEOUS, NON-CRIMINAL SUICIDE AND ATTEMPT MENTALLY ILL ACCIDENTS, TRAFFIC/VEH./BOAT ACCIDENTS, MISCELLANEOUS PERSONS DEAD SUB-TOTAL	1,940 266 1 1,957 223 139 3,097 79 293 <b>7,995</b>	0 0 0 0 0 0 0 0 0 0 0	1 175 0 5 0 0 0 0 0 0 <b>181</b>	1,893 256 1 1,798 216 134 2,713 61 281 <b>7,353</b>	

\* Homicide, Forcible Rapes, and Aggravated Assaults are counted by number of victims.

This page left intentionally blank.

1.11

### **Antelope Valley Station**

g. 5 5 5 5 5 5 5 5 5 5 5 5 5 5 5 5 5 5 5	UNINCORPORATED			СІТҮ	CITY OF LANCASTER		
6° 6	CASES HANDLED	ADULTS	JUVENILES ARRESTED	CASES	ADULTS ARRESTED	JUVENILES	
CALENDAR YEAR 1992	5,553	1,130	371	17,931	3,461	864	
CALENDAR YEAR 1991	4,766	1,203			4,051	731	
CALENDAR YEAR 1990	5,004	1,273	250			820	
		• • •			1		
% CHANGE 1991 TO 1992	17	-6	43	14	-15	18	
PART I OFFENSES		· · _					
CRIMINAL HOMICIDE*	14		1	11	17	1	
FORCIBLE RAPE*	28	7	2	55	8	6	
ROBBERY	50	12	10		72	31	
AGGRAVATED ASSAULT*	518	206	21	1,025	419	45	
BURGLARY	740	55	79		300	236	
LARCENY THEFT	793	45	21	2,529	286	162	
GRAND THEFT AUTO	270	23	8	777	56	51	
ARSON	34	2	6		5	1	
SUB-TOTAL	2,447	357	148	6,232	1,163	533	
ALL OTHER OFFENSES							
FORGERY	89	6	1	422	30	3	
FRAUD AND NSF CHECKS	20	3	5	1,775	28	0	
SEX OFFENSES, FELONIES	147	23	2	255	44	4	
SEX OFFENSES, MISDEMEANORS	23	5	1	86	21	0	
NON-AGGRAVATED ASSAULTS	193	23	37	478	83	35	
WEAPON LAWS	.93	36	33	133	72	18	
OFFENSES AGAINST FAMILY	2	0	o 1	8	6	0	
NARCOTICS	236	165	39	596	480	43	
LIQUOR LAWS	32	3	0	23	3	1	
DRUNK/ALCOHOL/DRUGS	. 11	9	0	43	34	3	
DISORDERLY CONDUCT	211		5		25	16	
VAGRANCY	0	1	0	5	1	1	
GAMBLING	0	0	l o	1	0	0	
DRUNK DRIVING VEHICLE/BOAT	42	52	1 1	453	384	4	
VEHICLE/BOATING LAWS	57	38	4	540	99	5	
VANDALISM	511	9	41	1,517			
WARRANTS	8	309	0	•	777	6	
RECEIVING STOLEN PROPERTY	12	26	12		55	25	
FEDERAL OFFENSES W/O MONEY	10	_0	0		5	0	
FEDERAL OFFENSES WITH MONEY	11	0	l o	1	) Ö		
FELONIES, MISCELLANEOUS	74	11	6		-		
MISIDEMEANOR, MISCELLANEOUS	183	53					
SUB-TOTAL	1,965	773		1			
NON-CRIMINAL							
NG 등 것은 것 같은 것 같은 것은 것은 것 같은 것 같은 것 같은 것 같	504			740			
PERSONS MISSING	534	0	0			0	
JUVENILE, NON-CRIMINAL	. 19	0	27			•	
COMMITMENTS		0	0	0	-		
MISCELLANEOUS, NON-CRIMINAL	397	0	3		0		
SUICIDE AND ATTEMPT	66	0	0		0	0	
MENTALLY ILL	34	0	5			-	
ACCIDENTS, TRAFFIC/VEH./BOAT	9	0	[	1			
ACCIDENTS, MISCELLANEOUS	19	0	0	1			
PERSONS DEAD	62	0	0			1 .	
SUB-TOTAL	1,141	0	30	4,180	. 0	83	

\* Homicide, Forcible Rapes, and Aggravated Assaults are counted by number of victims.

## **Antelope Valley Station**

#### (continued)

	CITY	Y OF PALM	DALE		a ?
	CASES HANDLED	ADULTS ARRESTED	JUVENILES ARRESTED		
CALENDAR YEAR 1992 CALENDAR YEAR 1991 CALENDAR YEAR 1990 % CHANGE 1991 TO 1992	<b>12,755</b> 12,117 10,388 5	<b>2,145</b> 2,603 2,324 -18	<b>760</b> 688 416 10		
PART I OFFENSES CRIMINAL HOMICIDE* FORCIBLE RAPE* ROBBERY AGGRAVATED ASSAULT* BURGLARY LARCENY THEFT GRAND THEFT AUTO ARSON SUB-TOTAL	13 44 212 812 1,059 1,945 638 29 <b>4,752</b>	11 10 68 279 196 250 56 2 <b>872</b>	3 1 14 40 121 268 62 0 <b>509</b>		
ALL OTHER OFFENSES					
FORGERY FRAUD AND NSF CHECKS SEX OFFEMSES, FELONIES SEX OFFEMSES, FELONIES SEX OFFEMSES, MISDEMEANORS NON-AGGRAVATED ASSAULTS WEAPON LAWS OFFEMSES AGAINST FAMILY NARCOTICS LIQUOR LAWS DRUNK/ALCOHOL/DRUGS DISORDERLY CONDUCT VAGRANCY GAMBLING DRUNK DRIVING VEHICLE/BOAT VEHICLE/BOATING LAWS VANDALISM WARRANTS RECEIVING STOLEN PROPERTY FEDERAL OFFEMSES W/O MONEY FEDERAL OFFEMSES W/O MONEY	291 1,307 164 36 352 96 5 399 6 12 256 0 0 168 451 1,205 5 24 8 26 152 366 <b>5,329</b>	16 19 29 1 69 44 2 298 1 7 19 13 0 144 21 370 52 2 0 40 82 <b>1,273</b>	0 1 3 0 19 27 0 23 0 23 0 0 5 2 71 2 71 2 14 0 0 4 7 1 <b>83</b>		
NON-CRIMINAL PERSONS MISSING JUVENILE, NON-CRIMINAL COMMITMENTS MISCELLANEOUS, NON-CRIMINAL SUICIDE AND ATTEMPT MENTALLY ILL ACCIDENTS, TRAFFIC/VEH./BOAT ACCIDENTS, MISCELLANEOUS PERSONS DEAD	658 55 0 579 67 29 1,186 8 92 <b>2,674</b>	0 0 0 0 0 0 0 0	1 67 0 0 0 0 0 0 0 <b>68</b>		

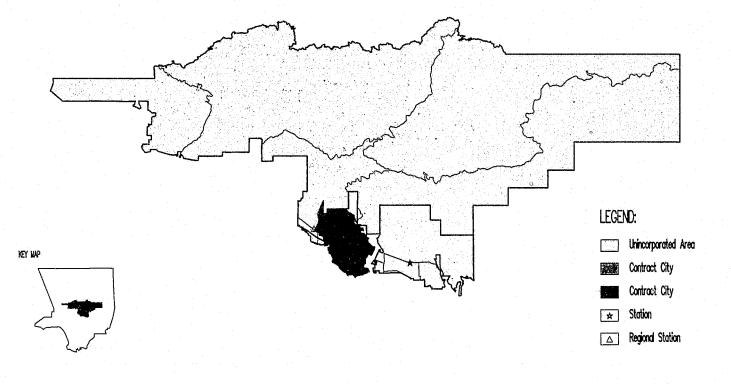
\* Homicide, Forcible Rapes, and Aggravated Assaults are counted by number of victims.

## **Antelope Valley Station**

0		and see the			
ACTUAL KNOWN OFFENSES	STATION TOTAL	UNINCORPORATED	CITY OF LANCASTER	CITY OF PALMDALE	<u>.</u>
TOTAL PART I OFFENSES	13,292	2,424	6,164	4,704	
NUMBER CLEARED	4,408	761	2,029	1,618	
PERCENT CLEARED	33.2	31.4	32.9	34.4	
CRIMINAL HOMICIDE	34	14	10	10	
NUMBER CLEARED	18	9	3	6	
PERCENT CLEARED	52.9	64.3	30.0	60.0	
FORCIBLE RAPE	127	28	55	44	
NUMBER CLEARED	79	18	33	28	
PERCENT CLEARED	62.2	64.3	60.0	63.6	
ROBBERY	566	50	304	212	
NUMBER CLEARED	200	23	93	84	
PERCENT GLEARED	35.3	46.0	30.6	39.6	
AGGRAVATED ASSAULT	2,334	515	1,013	806	
NUMBER CLEARED	1,846	434	802	610	
PERCENT CLEARED	79.1	84.3	79.2	75.7	
BURGLARY	3,270	737	1,482	1,051	
NUMBER CLEARED	742	133	406	203	
PERCENT CLEARED	22.7	18.0	27.4	19.3	
LARCENY THEFT	5,224	784	2,508	1,932	
NUMBER CLEARED	1,283	105	576	602	н. — — — — — — — — — — — — — — — — — — —
PERCENT CLEARED	24.6	13.4	23.0	31.2	
GRAND THEFT AUTO	1,640	262	758	620	
NUMBER CLEARED	224	34	111	79	
PERCÊNT CLEARED	13.7	13.0	14.6	12.7	
ARSON	97	34	34	29	
NUMBER CLEARED	16	5	5	6	
PERCENT CLÉARED	16.5	14.7	14.7	20.7	
	****				DEDOENT
	a AMC	OUNT STOLEN		ECOVERED	PERCENT
		<b>\$16,295,157</b>		<b>\$5,232,751</b>	<b>32.1</b>

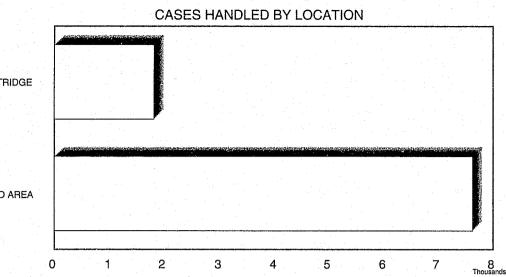
TOTAL	\$16,295,157	\$5,232,751	32.1
CRIMINAL HOMICIDE	1,850	1,001	54.1
FORCIBLE RAPE	1,170	50	4.3
ROBBERY	842,250	189,742	22.5
BURGLARY	4,882,280	440,005	9.0
LARCENY THEFT	3,588,676	351,823	9.8
GRAND THEFT AUTO	6,978,931	4,250,130	60.9

CRESCENTA Valley Regional Station



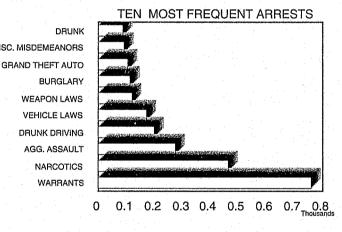
Synopsis

	CALENDAR		PERCENT	CRIME R/ 10,000 POF	김 동물이 가지 않는 것이 있는 것이 많이 많이 많이 했다.	
	ЎЕА <b>R</b> 1991	YEAR 1992	PERCENT # CHANGE	1991	1992	
TOTAL CASES HANDLED	8,914	9,432	6	an a		
PART I OFFENSES	2,705	2,601	-4	327.43	314.98	
CRIMINAL HOMICIDE	6	9	50	0.73	1.09	
FORCIBLE RAPE	17	23	35	2.06	2.79	
ROBBERY	130	138	6	15.74	16.71	
AGGRAVATED ASSAULT	571	601	5	69.12	72.78	
BURGLARY	778	621	-20	94.17	75.20	
LARCENY THEFT	854	815	-5	103.37	98.70	
GRAND THEFT AUTO	304	339	12	36.80	41.05	
ARSON	45	55	22	5.45	6.66	
PÅRT II OFFENSES	4,625	5,158	12	559.83	624.64	
NON-CRIMINAL CASES	1,584	1,673	6			
TOTAL ARRESTS	2,599	2,765	6			
ADULT ARRESTS	2,267	2,503	10			
JUVENILE ARRESTS	332	262	-21			
<b>)</b>						
TOTAL CASE ASSIGNMENTS	8,744	9,237	6			
STOLEN AND RECOVERED						
AMOUNT STOLEN	3,247,953 696,541	3,820,004 849,440	18 22			
PERCENT RECOVERED	21.4	22.2		· · · · · ·		
			CRIME RATE			
	AREA (N	POPULATION	POPUL/ PART   OF			
0	SQUARE MILES	1992	1991	1992	PERCENT CHANGE	
TOTAL AREA	272.67	82,576	327.43	314.98	-4	
UNINCORPORATED AREA	264.06	63,080	346.80	354.15	2	
° CITY OF LA CANADA/FLINTRIDGE	8.61	19,496	264.22	188.24	-29	
а, т. — 6						
0 0 9						

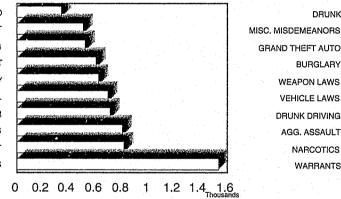


LA CANADA-FLINTRIDGE

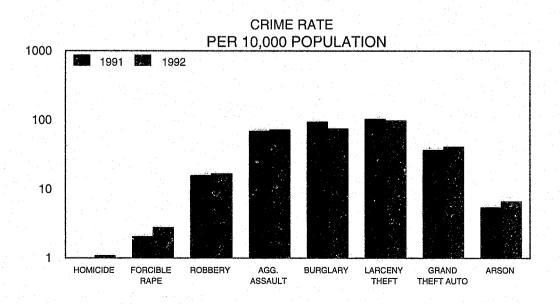
UNINCORPORATED AREA



TEN MOST FREQUENT CASES HANDLED



GRAND THEFT AUTO DISORDERLY CONDUCT PERSONS MISSING AGG. ASSAULT BURGLARY MISC. NON-CRIMINAL VANDALISM NARCOTICS LARCENY THEFT VEHICLE LAWS



147

and the second	CASES AND ARRESTS							
a.	CASES HANDLED	ADULTS ARRESTED	JUVENILES . ARRESTED	CASE ASSIGNMENTS				
CALENDAR YEAR 1992 CALENDAR YEAR 1991 CALENDAR YEAR 1990 % CHANGE 1991 TO 1992	<b>9,432</b> 8,914 8,645 6	<b>2,503</b> 2,267 2,053 10	<b>262</b> 332 373 -21	<b>9,237</b> 8,744 7,573 6				
PART I OFFENSES CRIMINAL HOMICIDE* FÖRCIBLE RAPE* ROBBERY AGGRAVATED ASSAULT* BURGLARY LARCENY THEFT GRAND THEFT AUTO ARSON SUB-TOTAL	9 23 138 601 621 815 339 55 <b>2,601</b>	9 10 26 253 86 60 64 3 <b>511</b>	5 4 11 21 26 12 40 1 <b>120</b>	9 23 136 601 621 815 339 55 <b>2,599</b>				
ALL OTHER OFFENSES FORGERY FRAUD AND NSF CHECKS SEX OFFENSES, FELONIES SEX OFFENSES, FELONIES SEX OFFENSES, MISDEMEANORS NON-AGGRAVATED ASSAULTS WEAPON LAWS OFFENSES AGAINST FAMILY NARCOTICS LIQUOR LAWS DRUNK/ALCOHOL/DRUGS DISORDERLY CONDUCT VAGRANCY GAMBLING DRUNK DRIVING VEHICLE/BOAT VEHICLE/BOATING LAWS VANDALISM WARRANTS RECEIVING STOLEN PROPERTY FEDERAL OFFENSES W/O MONEY FEDERAL OFFENSES WITH MONEY FEDERAL OFFENSES WITH MONEY FELONIES, MISCELLANEOUS MISDEMEANOR, MISCELLANEOUS SUB-TOTAL	118 29 82 73 213 220 6 804 31 122 503 2 6 287 1,535 708 13 37 6 28 128 207 <b>5,158</b>	3 7 11 1 55 105 0 439 2 84 22 0 10 195 164 8 754 32 0 0 17 83 <b>1,992</b>	1 0 2 0 6 14 0 24 4 3 6 0 2 3 7 13 5 11 0 0 0 8 <b>109</b>	109 27 80 73 213 218 6 788 31 120 494 2 6 284 1,493 696 11 35 6 6 284 1,493 696 11 35 69 6 11 35 6 99 5,045				
NON-CRIMINAL PERSONS MISSING JUVENILE, NON-CRIMINAL COMMITMENTS MISCELLANEOUS, NON-CRIMINAL SUICIDE AND ATTEMPT MENTALLY ILL ACCIDENTS, TRAFFIC/VEH./BOAT ACCIDENTS, MISCELLANEOUS PERSONS DEAD SUB-TOTAL	518 5 0 692 59 81 226 22 70 <b>1,673</b>	0 0 0 0 0 0 0 0 0 0 0	3 25 0 5 0 0 0 0 0 3 3 3	505 5 0 677 59 81 184 17 65				

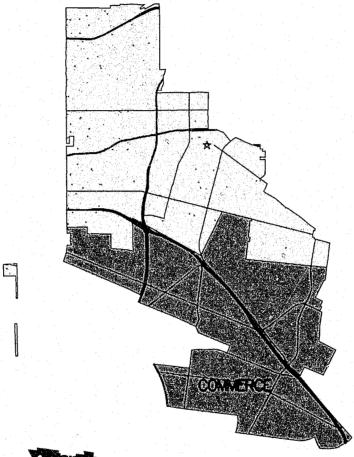
\* Homicide, Forcible Rapes, and Aggravated Assaults are counted by number of victims

ä	UNINCORPORATED			CITY OF LA CANADA/ FLINTRIDGE		
	CASES HANDLED	ADULTS ARRESTED	JUVENILES ARRESTED	CASES HANDLED	ADULTS ARRESTED	JUVENILES ARRESTED
CALENDAR YEAR 1992 CALENDAR YEAR 1991 CALENDAR YEAR 1990 % CHANGE 1991 TO 1992	<b>7,623</b> 6,893 6,581 11	<b>2,182</b> 1,844 1,740 18	<b>228</b> 278 324 -18	2,021 2,064	<b>321</b> 423 313 -24	<b>34</b> 54 49 -37
PART I OFFENSES CRIMINAL HOMICIDE* FORCIBLE RAPE* ROBBERY AGGRAVATED ASSAULT* BURGLARY LARCENY THEFT GRAND THEFT AUTO ARSON SUB-TOTAL	9 22 126 566 506 650 308 47 <b>2,234</b>	9 9 26 237 74 47 62 3 <b>467</b>	5 4 11 19 21 11 31 31 <b>103</b>	0 1 35 115 165 31 8	0 1 16 12 13 2 0 <b>44</b>	0 0 2 5 1 9 0 <b>17</b>
ALL OTHER OFFENSES FORGERY FRAUD AND NSF CHECKS SEX OFFENSES, FELONIES SEX OFFENSES, MISDEMEANORS NON-AGGRAVATED ASSAULTS WEAPON LAWS OFFENSES AGAINST FAMILY NARCOTICS LIQUOR LAWS DRUNK/ALCOHOL/DRUGS DISORDERLY CONDUCT VAGRANCY GAMBLING DRUNK DRIVING VEHICLE/BOAT VEHICLE/BOATING LAWS VANDALISM WARRANTS RECEIVING STOLEN PROPERTY FEDERAL OFFENSES W/O MONEY FEDERAL OFFENSES W/O MONEY	59 26 72 57 193 189 6 742 24 112 432 2 6 220 1,093 539 9 33 • 4 19 114 181 <b>4,132</b>	3 3 11 53 85 0 413 2 79 21 0 10 144 126 8 638 27 0 0 0 14 77 0 1, <b>715</b>	1 0 2 0 5 11 0 24 4 2 6 0 2 2 2 4 11 3 9 0 0 0 0 8 <b>94</b>	71 0 67 442 169 4 2 9 14 26	0 4 0 2 20 0 26 0 5 1 0 5 1 38 0 116 5 0 0 3 8 0 116 5 7 7	0 0 0 1 3 0 0 0 0 1 0 0 0 1 3 2 2 2 0 0 0 0 0 0 0 1 5
NON-CRIMINAL PERSONS MISSING JUVENILE, NON-CRIMINAL COMMITMENTS MISCELLANEOUS, NON-CRIMINAL SUICIDE AND ATTEMPT MENTALLY ILL ACCIDENTS, TRAFFIC/VEH./BOAT ACCIDENTS, MISCELLANEOUS PERSONS DEAD SUB-TOTAL	493 5 0 560 50 69 13 12 55 <b>1,257</b>	0 0 0 0 0 0 0 0 0 0	2 24 0 5 0 0 0 0 <b>31</b>	0 132 9 12 213 10 15	0 0 0 0 0 0 0 0	1 1 0 0 0 0 0 0 0 0 0 0 2

\* Homicide, Forcible Rapes, and Aggravated Assaults are counted by number of victims.

y	PART I OFFENSES CLEARED							
ACTUAL KNOWN OFFENSES	STATION TOTAL	UNINCORPORATED	CITY OF LA CANADA/ FLINTRIDGE		<b>4</b> 			
TOTAL PART I OFFENSES	2,577	2,214	363					
NUMBER CLEARED	839	763	76					
PERCENT CLEARED	32.6	34.5	20.9					
CRIMINAL HOMICIDE	9	9	0					
NUMBER CLEARED	3	3	<b>0</b>					
PERCENT CLEARED	33.3	33.3	0.0					
		20	4					
FORCIBLE RAPE NUMBER CLEARED	23 17	<b>22</b> 16	1					
	73.9	72.7	100.0					
	70.0	12.1	100.0					
ROBBERY	137	125	12					
NUMBER CLEARED	49	48	1					
PERCENT CLEARED	35.8	38.4	8.3					
AGGRAVATED ASSAULT	591	556	35					
NUMBER CLEARED	510	476	34					
PERCENT CLEARED	86.3	85.6	97.1					
BURGLARY	619	504	115					
NUMBER CLEARED	98	80	18					
PERCENT CLEARED	15.8	15.9	15.7					
LARCENY THEFT	806	645	161					
NUMBER CLEARED	104	88	16					
PERCENT CLEARED	12.9	13.6	9.9					
GRAND THEFT AUTO	337	306	31					
NUMBER CLEARED	53	48	5					
PERCENT CLEARED	15.7	15.7	16.1	-				
ADSON		17	0					
ARSON NUMBER CLEARED	55 5	<b>47</b>	8					
PERCENT CLEARED	9.1	8.5	12.5					
	4	STOLEN AND I	RECOVERED	PROPERTY				
	AMO	DUNT STOLEN	and the second		PERCENT			
TOTAL CRIMINAL HOMICIDE		\$3,820,004		\$849,440	<b>22.2</b> 0.0			
FORCIBLE RAPE		1,000		1,000	100.0			
ROBBERY		924,440		78,129	8.5			
BURGLARY		893,542		42,847	4.8			
LARCENY THEFT		826,965		19,509	2.4			
GRAND THEFT AUTO		1,174,057		707,955	60.3			

## EAST LOS Angeles Station





#### LECEND:

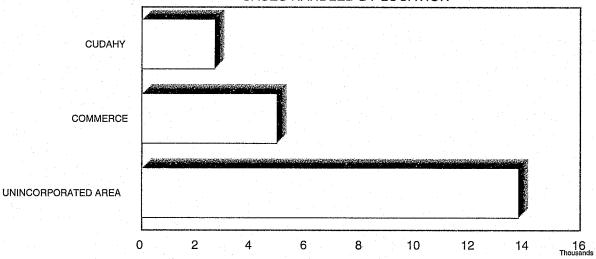
Unincorporated Area
 Contract City
 Contract City
 Station
 Regional Station

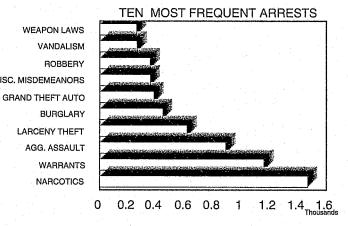
#### East Los Angeles Station Synopsis

	CALENDAR	CALENDAR	<b>8</b>	CRIME RATE PER 10,000 POPULATION	
	YEAR 1991	YEAR 1992	PERCENT CHANGE	1991	1992
TOTAL CASES HANDLED	21,658	21,383	-1	A Contractant of Scheroscher Contraction of Contractant	
PARTIOFFENSES	9,664	9,367	-3	598.40	577.86
	51	45	-12	3.16	2.78
FORCIBLE RAPE	60	57	-5	3.72	3.52
ROBBERY	892	984	10	55.23	60.70
AGGRAVATED ASSAULT	2,128	1,973	-7	131.77	121.72
BURGLARY	1,356	1,334	-2	83.96	82.30
LARCENY THEFT	2,897	2,612	-10	179.38	161.14
GRAND THEFT AUTO	2,190	2,254	3	135.61	139.05
ARSON	90	108	20	5.57	6.66
PART II OFFENSES	8,109	8,230	1	502.11	507.72
NON-CRIMINAL CASES	3,885	3,786	-3		
TOTAL ARRESTS	7,975	7,616	-5		
ADULT ARRESTS	6,725	6,406	-5		
JUVENILE ARRESTS	1,250	1,210	-3		
TOTAL CASE ASSIGNMENTS	21,300	20,925	-2		
	,000	20,020			
STOLEN AND RECOVERED					
AMOUNT STOLEN	15,618,767	15,858,657	2		
AMOUNT RECOVERED	5,582,259	5,678,867	2		
PERCENT RECOVERED	35.7	35.8			

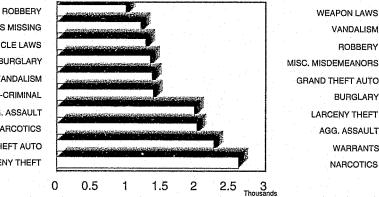
	AREA IN SQUARE	POPULATION	POPULA <u>PART I OFF</u>	가지 같은 것이지 않는 것 같은 것 같은 것 같아? 아파 가지	PERCENT
	MILES	1992	1991	1992	CHANGE
TOTAL AREA	15.54	162,098	598.40	577.86	-3
UNINCORPORATED AREA	7.90	127,024	503.30	474.79	-6
CITY OF COMMERCE	6.55	12,089	1,958.80	1,927.37	-2
CITY OF CUDẢHY	1.09	22,985	402.33	437.68	9

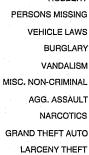
CASES HANDLED BY LOCATION

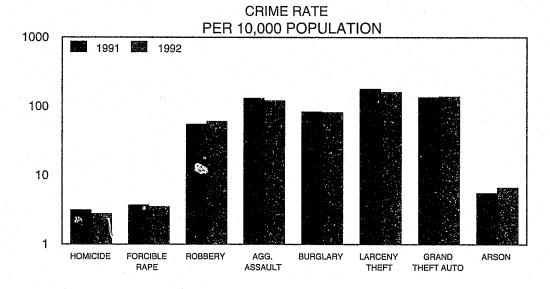




#### TEN MOST FREQUENT CASES HANDLED







153

4	CASES AND ARRESTS					
0	CASES HANDLED	ADULTS ARRESTED	JUVENILES ARRESTED	CASE ASSIGNMENTS		
CALENDAR YEAR 1992 CALENDAR YEAR 1991 CALENDAR YEAR 1990 % CHANGE 1991 TO 1992	<b>21,383</b> 21,658 23,596 -1	<b>6,406</b> 6,725 7,563 -5	<b>1,210</b> 1,250 1,589 -3	<b>20,925</b> 21,300 21,821 -2		
PART I OFFENSES CRIMINAL HOMICIDE* FORCIBLE RAPE* ROBBERY AGGRAVATED ASSAULT* BURGLARY LARCENY THEFT GRAND THEFT AUTO ARSON SUB-TOTAL	45 57 984 1,973 1,334 2,612 2,254 108 <b>9,367</b>	21 13 261 785 334 556 241 3 <b>2,214</b>	10 0 93 106 109 60 140 4 <b>522</b>	45 57 981 1,971 1,334 2,611 2,252 108 <b>9,359</b>		
ALL OTHER OFFENSES FORGERY FRAUD AND NSF CHECKS SEX OFFENSES, FELONIES SEX OFFENSES, MISDEMEANORS NON-AGGRAVATED ASSAULTS WEAPON LAWS OFFENSES AGAINST FAMILY NARCOTICS LIQUOR LAWS DRUNK/ALCOHOL/DRUGS DISORDERLY CONDUCT VAGRANCY GAMBLING DRUNK DRIVING VEHICLE/BOAT VEHICLE/BOATING LAWS VANDALISM WARRANTS RECEIVING STOLEN PROPERTY FEDERAL OFFENSES W/O MONEY FEDERAL OFFENSES W/O MONEY	195 71 244 189 341 580 16 2,009 68 148 499 0 12 253 1,269 1,361 36 126 6 6 60 340 407 <b>8,230</b>	17 39 50 40 107 166 3 1,400 22 158 42 0 17 248 187 67 1,157 133 2 0 31 306 <b>4,192</b>	0 0 5 0 20 93 0 67 22 5 9 0 0 0 23 195 1 32 0 0 8 49 529	191 70 241 149 341 570 15 1,947 66 145 494 0 4 4 494 0 4 4 248 1,227 1,318 34 126 6 6 60 331 392 <b>7,975</b>		
NON-CRIMINAL PERSONS MISSING JUVENILE, NON-CRIMINAL COMMITMENTS MISCELLANEOUS, NON-CRIMINAL SUICIDE AND ATTEMPT MENTALLY-ILL ACCIDENTS, TRAFFIC/VEH./BÔAT ACCIDENTS, MISCELLANEOUS PERSONS DEAD SUB-TOTAL	1,200 24 4 1,378 52 61 856 36 175 <b>3,786</b>	0 0 0 0 0 0 0 0 0 0 0 0	3 140 0 16 0 0 0 0 <b>159</b>	1,182 21 4 1,321 49 60 755 33 166 <b>3,591</b>		

\* Homicide, Forcible Rapes, and Aggravated Assaults are counted by number of victims

This page left intentionally blank.

α <sup>ο</sup> , δ	UNINCORPORATED			CITY OF COMMERCE		
	CASES HANDLED	ADULTS ARRESTED	JUVENILES ARRESTED	CASES HANDLED	ADULTS ARRESTED	JUVENILES ARRESTED
CALENDAR YEAR 1992	13,760	4,358	896	4,955	1,160	191
CALENDAR YEAR 1991	14,179	4,761	922	5,014	1,112	162
CALENDAR YEAR 1990	15,602	5,241	1,195	5,388	1,378	197
% CHANGE 1991 TO 1992	-3	-8	-3	-1	4	18
PARTIOFFENSES						
CRIMINAL HOMICIDE*	39	18	3	4	3	5
FORCIBLE RAPE*	43	8	Ō	6	3	Ō
ROBBERY	750	221	81	139	17	5
AGGRAVATED ASSAULT*	1,520	598	87	191	75	7
BURGLARY	832	196	66	361	103	32
LARCENY THEFT	1,308	102	16	976	271	31
GRAND THEFT AUTO	1,456	189	105	638	29	21
ARSON	83	1	3	15	1	1
SUB-TOTAL	6,031	1,333	361	2,330	502	102
ALL OTHER OFFENSES			-			· · · · · · · · · · · · · · · · · · ·
FORGERY	101	10	. 0	83	5	0
FRAUD AND NSF CHECKS	28	14	. 0	26	22	0
SEX OFFENSES, FELONIES	202	39	5	16	5	0
SEX OFFENSES, MISDEMEANORS	145	37	0	17	0	· · · 0
NON-AGGRAVATED ASSAULTS	234	68	17	65	23	0
WEAPON LAWS	447	121	79	65	20	. 8
OFFENSES AGAINST FAMILY	12	2	0	. 1	1	0
NARCOTICS	1,675	1,162	57	181	102	7
LIQUOR LAWS	62	21	21	. 2	0	0
DRUNK/ALCOHOL/DRUGS	109	120	4	23	20	1
DISORDERLY CONDUCT	292	30	8	105	7	: 1
VAGRANCY	0	0	0	0	0	0
GAMBLING	11	17	0	1	0	0
DRUNK DRIVING VEHICLE/BOAT	52	76	0	142	116	0
VEHICLE/BOATING LAWS	533	104	13	291	44	6
VANDALISM	844	52	143	383	5	35
WARRANTS	27	777	1	6	223	0
RECEIVING STOLEN PROPERTY	93	102	21	19	16	5
FEDERAL OFFENSES W/O MONEY	2	2	0	1	0	0
FEDERAL OFFENSES WITH MONEY	34	ol	0	19	. 0	0
FELONIES, MISCELLANEOUS	211	21	3	99	5	4
MISDEMEANOR, MISCELLANEOUS	316	250	39	70	44	6
SUB-TOTAL	5,430	3,025	411	1,615	658	73
NON-CRIMINAL			1. 10. 11. 11. 11. 11. 11. 11. 11. 11. 1			
PERSONS MISSING	963	0	0	96	0	2
JUVENILE, NON-CRIMINAL	17	Ŏ	114	2	0	8
COMMITMENTS <sup>a</sup>	4	Ō	0	0	0	0
MISCELLANEOUS, NON-CRIMINAL	1,061	Õ	10	192	Ū.	6
SUICIDE AND ATTEMPT	39	o o	0	5	Ő	0
ノマン 時間になっ シアス ちえい むかけん しょうごう いちゅうち 御知 ほうごうけい 大男子 かえた 読み付き ごうしょうかく 知識	38	Ő	Ŭ,	17	0	0
MENTALLY ILL			Ŷ			, Q
MENTALLY ILL ACCIDENTS, TRAFFIC/VEH /BOAT			n	647	0	0
ACCIDENTS, TRAFFIC/VEH./BOAT	39	0	0	647 25	0	0
			0 0 0	647 25 26	0 0 0	0 0 0

\* Homicide, Forcible Rapes, and Aggravated Assaults are counted by number of victims.

(continued)

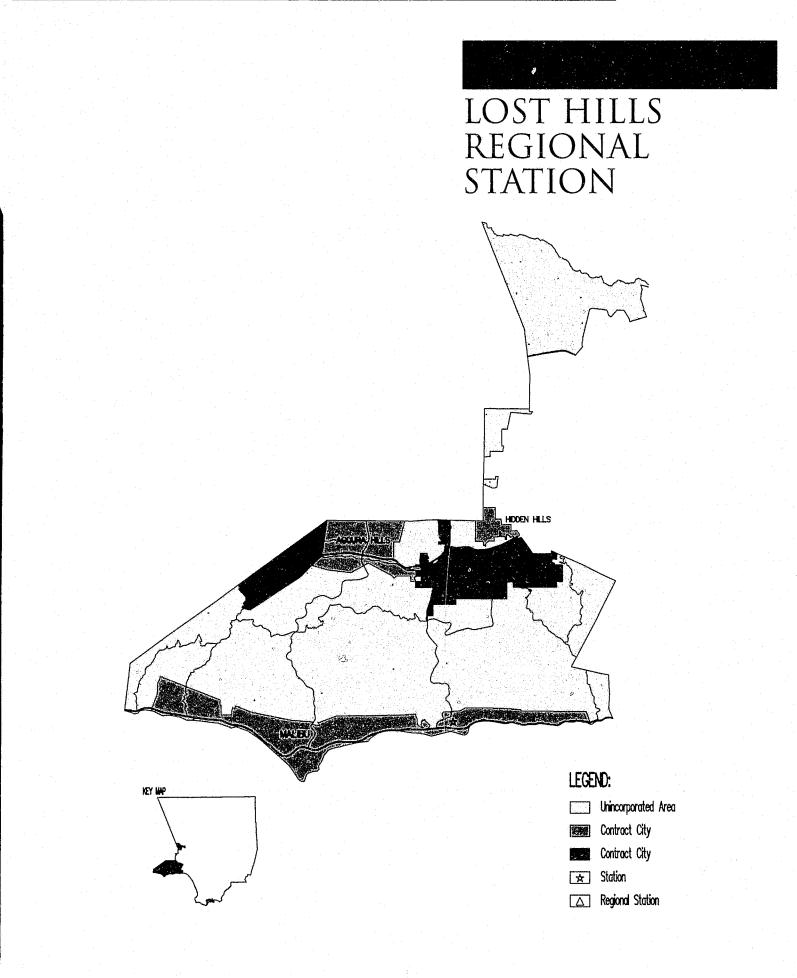
)* -	Cľ	ry of cud	AHY	ę.	a, 1	
	CASES HANDLED	ADULTS ARRESTED	JUVENILES ARRESTED			e L
CALENDAR YEAR 1992	2,668					
CALENDAR YEAR 1991	2,465	852	166			
CALENDAR YEAR 1990	2,606	944	197			
% CHANGE 1991 TO 1992	8	4	-26			
PART I OFFENSES						
CRIMINAL HOMICIDE*	2	0	2			
FORCIBLE RAPE*	8	2	0			
ROBBERY	95	23	7			
AGGRAVATED ASSAULT*	262	112	12			
BURGLARY	141	35	11			
LARCENY THEFT	328	183	13			
GRAND THEFT AUTO	160	23	14			
ARSON	10	1	0			
SUB-TOTAL	1,006	379	59		· · · · · · · · · · · · · · · · · · ·	
ALL OTHER OFFENSES						
FORGERY	11	2	0			
FRAUD AND NSF CHECKS	17	3	0			
SEX OFFENSES, FELONIES	26	6	. 0			
SEX OFFENSES, MISDEMEANORS	27	3	0			
NON-AGGRAVATED ASSAULTS	42	16 25	6			
OFFENSES AGAINST FAMILY	3	25	0			
NARCOTICS	153	136	3	. · · ·		
LIQUOR LAWS	4	1	1			
DRUNK/ALCOHOL/DRUGS	16	18	0			
DISORDERLY CONDUCT	102	5	0			
VAGRANCY	0	0	0			
GAMBLING	0	0	Q			and a second
ERUNK DRIVING VEHICLE/BOAT	59	56	0			
VEHICLE/BOATING LAWS	445	39	4			
VANDALISM WARRANTS	134	10 157	17 0			1. A. (
RECEIVING STOLEN PROPERTY	14	157	6			1
FEDERAL OFFENSES W/O MONEY	3	0	0			
FEDERAL OFFENSES WITH MONEY	7	0	0	ł	· · · ·	
FELONIES, MISCELLANEOUS	30	5	1			
MISDEMEANOR, MISCELLANEOUS	21	12	4			
SUB-TOTAL	1,185	509	45			
NON-CRIMINAL						
PERSONS MISSING	141	0	1		1. Sec. 1. Sec	
JUVENILE, NON-CRIMINAL	5	Ő	18			
COMMITMENTS	0	0	0			
MISCELLANEOUS, NON-CRIMINAL	125	0	0			
SUICIDE AND ATTEMPT	8	0	0			
MENTALLY ILL	6	0	0			· · .
ACCIDENTS, TRAFFIC/VEH./BOAT	170	0	0			
ACCIDENTS, MISCELLANEOUS	3	0	0		-	
PERSONS DEAD	19	0	0	1		
SUB-TOTAL	477	0	19			

\* Homicide, Forcible Rapes, and Aggravated Assaults are counted by number of victims.

157

	c	PART	I OFFENSE	S CLEARED	a c
ACTUAL KNOWN OFFENSES	STATION TOTAL	UNINCORPORATED	°CITY OF COMMERCE	CITY OF CUDAHY	
TOTAL PART I OFFENSES	9,322	6,002	2,323	997	
	2,425	1,500	509	416	
PERCENT CLEARED	26.0	25.0	21.9	41.7	
CRIMINAL HOMICIDE	44	38	4	2	
NUMBER CLEARED	13	11	2	0	
PERCENT CLEARED	29.5	28.9	50.0	0.0	
FORCIBLE RAPE	57	43	6	8	
NUMBER CLEARED	33	23	3	7	
PERCENT CLEARED	57.9	53.5	50.0	87.5	
ROBBERY	982	748	139	95	
NUMBER CLEARED	222	189	15	18	
PERCENT CLEARED	22.6	25.3	10.8	18.9	
AGGRAVATED ASSAULT	1,953	1,509	187	257	
NUMBER CLEARED	1,190	906	1	164	
PERCENT CLEARED	60.9	60.0	64.2	63.8	
BURGLARY	1,332	831	361	140	
NUMBER CLEARED	158	83	48	27	
PERCENT CLEARED	11.9	10.0	13.3	19.3	
LARCENY THEFT	2,608	1,306	975	327	
NUMBER CLEARED	651	169	293	189	
PERCENT CLEARED	25.0	12.9	30.1	57.8	
GRAND THEFT AUTO	2,239	1,445	636	158	
NUMBER CLEARED	155	116	28	11	
PERCENT CLEARED	6.9	8.0	4.4	7.0	
ARSON	107	82	15	10	
	3	3	0	0	
PERCENT CLEARED	2.8	3.7	0.0	0.0	
		STOLEN AND			
Y	AMC	UNT STOLEN	AMOUNT R	ECOVERED	PERCENT

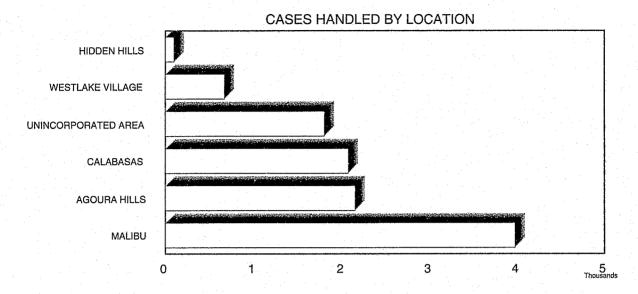
TOTAL	\$15,858,657	\$5,678,867	35.8
CRIMINAL HOMICIDE	<b><i>4</i>13,000,007</b>	<b>40,070,007</b>	0.0
FORCIBLE RAPE	45	0	0.0
ROBBERY	1,315,278	521,147	39.6
BURGLARY	2,039,028	112,052	5.5
LARCENY THEFT	5,047,967	741,355	14.7
GRAND THEFT AUTO	7,456,339	4,304,313	57.7

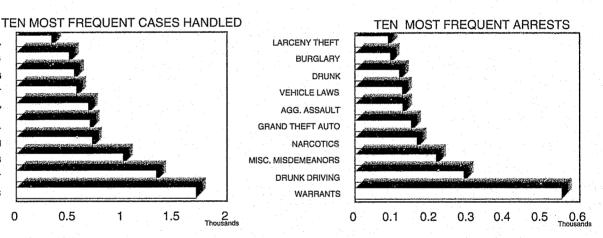


Synopsis

0 10	CALENDAR CALENDAR			CRIME RA	
<b>5</b>	YEAR 1991	YEAR 1992	PERCENT CHANGE	<u>. 19</u> 91	1992
TOTAL CASES HANDLED	12,361	10,767	-13		
PARTIOFFENSES	3,106	2,766	-11	409.94	358.60
CRIMINAL HOMICIDE	6	5	-17	0.79	0.65
	24	25	4	3.17	3.24
ROBBERY	68	73	7	8.97	9,46
AGGRAVATED ASSAULT	401	327	-18	52.93	42.39
BURGLARY	947	685	-28	124.99	88.81
LARCENY THEFT	1,297	1,332	3	171.18	172.69
GRAND THEFT AUTO	347	300	-14	45.80	38.89
ARSON	16	19	19	2.11	2.46
PART II OFFENSES	7,374	5,867	-20	973.25	760.63
NON-CRIMINAL CASES	1,881	2,134	13		
TOTAL ARRESTS	4,076	2,279	-44		
ADULT ARRESTS	3,870	2,051	-47		
JUVENILE ARRESTS	206	228	11		
TOTAL CASE ASSIGNMENTS	7,681	10,237	33		
4					
STOLEN AND RECOVERED					
AMOUNT STOLEN	156,892,491	6,577,290	-96		
AMOUNT RECOVERED	987,802	1,032,773	5		
PERCENT RECOVERED	0.6	15.7			
ан на та на та - = =	AREA IN SQUARE	POPULATION .	CRIME RATE POPUL <u>PART I OF</u>	ATION _	PERCENT
19 1	MILES	1992	1991	1992	CHANGE
TOTAL AREA	186.26	77,133	409.94	358.60	-13
UNINCORPORATED AREA	138.60	19,411	920.02	261.71	*

\* Percent change not computed due to 1991 partial data.



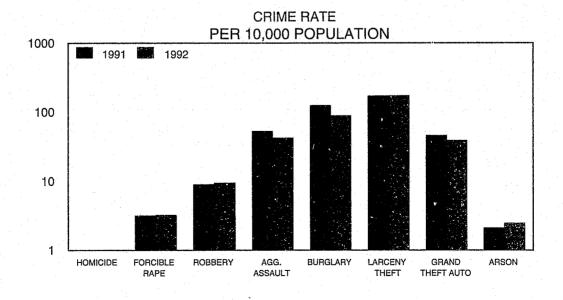


MISD. MISC. NARCOTICS DRUNK DRIVING DISORDERLY CONDUCT BURGLARY MISC. NON-CRIMINAL VANDALISM TRAFFIC ACCIDENTS LARCENY THEFT VEHICLE LAWS

0

0.5

1



άφ. Ο.	CASES AND ARRESTS				
	CASES HANDLED	ADULTS ARRESTED	JUVENILES ARRESTED	CASE ASSIGNMENTS	
CALENDAR YEAR 1992	10,767	2,051	228	10,237	
CALENDAR YEAR 1991	12,361	3,870	206	7,681	
CALENDAR YEAR 1990	10,909	4,102	271	5,993	
% CHANGE 1991 TO 1992	-13	-47	11	33	
PART I OFFENSES					
CRIMINAL HOMICIDE*	5	2	o	5	
FORCIBLE RAPE*	25	4	Ō	25	
ROBBERY	73	19	8	71	
AGGRAVATED ASSAULT*	327	118	9	327	
BURGLARY	685	67	27	684	
LARCENY THEFT	1,332	70	18	1,331	
GRAND THEFT AUTO	300	79	71	300	
ARSON SUB-TOTAL	<sup>19</sup> 2,766	2 <b>361</b>	9 142	19 <b>2,762</b>	
ALL OTHER OFFENSES					
FORGERY	129	15		123	
FRAUD AND NSF CHECKS	180	13	Ó	162	
SEX OFFENSES, FELONIES	46	10	1	45	
SEX OFFENSES, MISDEMEANORS	76	10	o	76	
NON-AGGRAVATED ASSAULTS	196	47	4	196	
WEAPON LAWS	185	56	5	183	
OFFENSES AGAINST FAMILY	5	3	0	5	
NARCOTICS	503	154	. 11	457	
	242	4	7	180	
DRUNK/ALCOHOL/DRUGS DISORDERLY CONDUCT	144 572	116	2 2	141 552	
VAGRANCY	572	14	2	552 0	
GAMBLING	4	2	0	2	
DRUNK DRIVING VEHICLE/BOAT	551	289	2	541	
VEHICLE/BOATING LAWS	1,711	119	7	1,615	
VANDALISM	724	9	10	702	
WARRANTS o	22	552	1	16	
RÉCEIVING STOLEN PROPERTY	33	33	2	33	
FEDERAL OFFENSES W/O MONEY	18	6	3	18	
FEDERAL OFFENSES WITH MONEY FELONIES, MISCELLANEOUS	39 149	0 26	0	37 146	
MISDEMEANOR, MISCELLANEOUS	338	20	6	324	
SUB-TOTAL	5,867	1,690	67	5,554	
NON-CRIMINAL					
PERSONS MISSING	237	0	7	232	
JUVENILE, NON-CRIMINAL	10	0	10	10	
COMMITMENTS	1	0	0		
MISCELLANEOUS, NON-CRIMINAL	700	0	2	672	
SUICIDE AND ATTEMPT	62	0	0	62	
MENTALLY ILL	32	0	0	31	
ACCIDENTS, TRAFFIC/VEH,/BOAT	1,018	0	0	843	
ACCIDENTS, MISCELLANEOUS	21	0	0	19	
PERSONS DEAD	53	0	10	51	
SUB-TOTAL	2,134	0	19	1,921	

\* Homicide, Forcible Rapes, and Aggravated Assaults are counted by number of victims

This page left intentionally blank.

	UNIN	CORPORA	ATED**	CITY C	A HILLS	
р. 	CASES HANDLED	ADULTS ARRESTED	JUVENILES	CASES HANDLED	ADULTS ARRESTED	JUVENILES ARRESTED
CALENDAR YEAR 1992 CALENDAR YEAR 1991 CALENDAR YEAR 1990 % CHANGE 1991 TO 1992	<b>1,801</b> 7,992 8,176 	<b>321</b> 3,102 3,777	<b>65</b> 147 187	<b>2,150</b> 2,117 1,909 2	<b>262</b> 321 245 -18	<b>41</b> 34 71 21
PART I OFFENSES CRIMINAL HOMICIDE* FORCIBLE RAPE* ROBBERY AGGRAVATED ASSAULT* BURGLARY LARCENY THEFT GRAND THEFT AUTO ARSON	0 8 12 72 172 199 38 7 <b>508</b>	0 2 3 29 9 7 18 0 <b>68</b>	0 0 2 3 1 35 5 <b>46</b>	1 5 15 82 178 353 86 6 <b>726</b>	0 1 21 8 9 6 0 <b>46</b>	0 6 1 15 3 0 2 <b>27</b>
ALL OTHER OFFENSES FORGERY FRAUD AND NSF CHECKS SEX OFFENSES, FELONIES SEX OFFENSES, MISDEMEANORS NON-AGGRAVATED ASSAULTS WEAPON LAWS OFFENSES AGAINST FAMILY NARCOTICS LIQUOR LAWS DRUNK/ALCOHOL/DRUGS DISORDERLY CONDUCT VAGRANCY GAMBLING DRUNK DRIVING VEHICLE/BOAT VEHICLE/BOATING LAWS VANDALISM WARRANTS RECEIVING STOLEN PROPERTY FEDERAL OFFENSES W/O MONEY FEDERAL OFFENSES W/O MONEY FEDERAL OFFENSES WITH MONEY FELONIES, MISCELLANEOUS MISDEMEANOR, MISCELLANEOUS	14 20 9 8 45 46 0 163 32 25 144 0 0 93 171 90 4 14 7 9 43 70 <b>1,007</b>	0 2 2 1 5 13 2 39 0 16 3 0 0 16 3 2 18 3 79 3 1 0 3 1 2 <b>53</b>	0 0 0 2 2 0 3 2 0 0 0 0 0 0 0 0 0 0 0 0	43 79 3 33 20 0 32 9 16 96 0 2 75 199 258 4 1 3 3 11 33 37 <b>987</b>	1 3 3 7 10 0 9 3 14 3 0 0 4 3 11 0 83 4 4 0 2 13 2 <b>16</b>	0 0 0 1 0 1 3 0 1 3 0 0 0 0 0 0 0 1 0 0 0 0
NON-CRIMINAL PERSONS MISSING JUVENILE, NON-CRIMINAL COMMITMENTS MISCELLANEOUS, NON-CRIMINAL SUICIDE AND ATTEMPT MENTALLY ILL ACCIDENTS, TRAFFIC/VEH./BOAT ACCIDENTS, MISCELLANEOUS PERSONS DEAD SUB-TOTAL	85 0 143 20 9 18 1 10 <b>286</b>	0 0 0 0 0 0 0 0 0 0 0	0 2 0 0 0 0 0 0 0 2	44 5 0 117 15 8 235 5 8 <b>437</b>	0 0 0 0 0 0 0 0 0 0 0	1 2 0 0 0 0 0 0 0 0 0 0 3 3

\* Homicide, Forcible Rapes, and Aggravated Assaults are counted by number of victims.
 \*\* Area boundary reduced July 1, 1991, due to incorporation of Malibu and Calabasas. Percent change not computed.

# Lost Hills Regional Station (continued)

6	CITY	OF CALAB	ASAS**	CITY	OF HIDDEN	I HILLS
<b>A</b> .	CASES HANDLED	ADULTS ARRESTED	JUVENILES ARRESTED	CASES HANDLED	ADULTS ARRESTED	JUVENILES ARRESTED
CALENDAR YEAR 1992 CALENDAR YEAR 1991 CALENDAR YEAR 1990 % CHANGE 1991 TO 1992	<b>2,071</b> 449 	<b>407</b> 82 	<b>45</b> 7 	<b>98</b> 88 67 11	<b>4</b> 4 7 0	<b>0</b> 3 2 -100
PART I OFFENSES CRIMINAL HOMIGIDE* FORCIBLE RAPE* ROBBERY AGGRAVATED ASSAULT* BURGLARY LARCENY THEFT GRAND THEFT AUTO ARSON SUB-TOTAL	0 1 28 71 123 262 77 1 <b>563</b>	0 0 5 29 21 11 14 0 <b>80</b>	0 2 5 4 6 4 0 <b>21</b>	0 0 5 13 12 0	0 0 1 1 0 0 0 <b>2</b>	0 0 0 0 0 0 0 0 0 0 0 0
ALL OTHER OFFENSES FORGERY FRAUD AND NSE CHECKS SEX OFFENSES, FELONIES SEX OFFENSES, MISDEMEANORS NON-AGGRAVATED ASSAULTS WEAPON LAWS OFFENSES AGAINST FAMILY NARCOTICS LIQUOR L'AWS DRUNK/ALCOHOL/DRUGS DISORDERLY CONDUCT VAGRANGY GAMBLING DRUNK DRIVING VEHICLE/BOAT VEHICLE/BOATING LAWS VANDALISM WARRANTS RECEIVING STOLEN PROPERTY FEDERAL OFFENSES W/O MONEY FEDERAL OFFENSES WITH MONEY FEDERAL OFFENSES WITH MONEY FELONIES, MISCELLANEOUS MISDEMEANOR, MISCELLANEOUS	20 33 10 13 36 24 2 72 3 11 166 0 1 107 398 159 7 4 5 7 4 5 7 19 36 <b>1,133</b>	3 2 2 1 8 9 0 36 0 9 2 0 2 63 31 1 137 10 0 0 3 3 1 37 10 0 0 3 8 <b>327</b>	0 0 1 0 0 0 2 2 2 2 1 0 0 1 4 4 4 0 0 0 0 0 0 0 0 0 0 0 0 0	3 0 0 0 0 0 0 1 14 0 0 13 0 0 13 0 0 3 2 9	0 0 0 0 0 0 0 0 0 0 0 0 0 0 0 0 0 0 0	
NON-CRIMINAL PERSONS MISSING JUVENILE, NON-CRIMINAL COMMITMENTS MISCELLANEOUS, NON-CRIMINAL SUICIDE AND ATTEMPT MENTALLY ILL ACCIDENTS, TRAFFIC/VEH./BOAT ACCIDENTS, MISCELLANEOUS PERSONS DEAD SUB-TOTAL * Horpicide, Eorcible Bases, and Appravated Assaults a	46 2 0 122 9 3 173 8 12 <b>375</b>	0 0 0 0 0 0 0 0 0 0 0	3 3 0 1 0 0 0 0 7	0 0 9 0 0	0 0 0 0 0 0 0 0 0 0 0 0 0	0 0 0 0 0 0 0 0 0 0 0

\* Hornicide, Forcible Rapes, and Aggravated Assaults are counted by number of victims. \*\* Incorporated July 1, 1991. Percent change not computed.

# Lost Hills Regional Station (continued)

	СП	Y OF MAL	IBU**	CITY OF	WESTLAK	E VILLAGE
	CASES HANDLED	ADULTS ARRESTED	JUVENILES ARRESTED	CASES HANDLED	ADULTS ARRESTED	JUVENILES . ARRESTED
CALENDAR YEAR 1992 CALENDAR YEAR 1991 CALENDAR YEAR 1990 % CHANGE 1991 TO 1992	<b>3,976</b> 935 	<b>977</b> 282 	<b>67</b> 5 	<b>671</b> 780 757 -14	73	<b>10</b> 10 11 0
PART I OFFENSES CRIMINAL HOMICIDE* FORCIBLE RAPE* ROBBERY AGGRAVATED ASSAULT* BURGLARY LARCENY THEFT GRAND THEFT AUTO ARSON SUB-TOTAL	4 10 13 81 172 402 87 4 <b>773</b>	2 1 7 34 24 41 35 2 <b>146</b>	0 0 1 4 5 32 2 <b>44</b>	0 1 5 16 27 104 12 1 <b>166</b>	4 2 6 0	0 0 0 1 3 0 0 4
ALL OTHER OFFENSES FORGERY FRAUD AND NSF CHECKS SEX OFFENSES, FELONIES SEX OFFENSES, FELONIES SEX OFFENSES, MISDEMEANORS NON-AGGRAVATED ASSAULTS WEAPON LAWS OFFENSES AGAINST FAMILY NARCOTICS LIQUOR LAWS DRUNK/ALCOHOL/DRUGS DISORDERLY CONDUCT VAGRANCY GAMBLING DRUNK DRIVING VEHICLE/BOAT VEHICLE/BOATING LAWS VANDALISM WARRANTS RECEIVING STOLEN PROPERTY FEDERAL OFFENSES W/O MONEY FEDERAL OFFENSES W/O MONEY FEDERAL OFFENSES WITH MONEY FELONIES, MISCELLANEOUS MISDEMEANOR, MISCELLANEOUS	37 35 16 18 72 90 0 218 198 82 102 0 1 253 842 145 7 14 253 842 145 7 14 28 8 41 165 <b>2,346</b>	10 5 3 4 24 23 1 61 1 70 5 0 0 141 51 5 234 15 0 0 17 161 <b>831</b>	1 0 0 1 2 0 5 0 0 0 0 0 0 0 0 0 0 0 0 0 0 0 0 0	12 10 8 4 10 5 3 18 0 9 50 0 9 50 0 0 22 101 59 0 0 11 11 21 3 <b>45</b>	1 0 1 3 1 0 8 0 7 1 0 0 9 8 0 19 1 1 1 0 19 1 1 0 5 <b>1</b>	0 0 0 1 0 0 0 0 0 0 0 0 0 0 0 0 0 0 0 0
NON-CRIMINAL PERSONS MISSING JUVENILE, NON-CRIMINAL COMMITMENTS MISCELLANEOUS, NON-CRIMINAL SUICIDE AND ATTEMPT MENTALLY ILL ACCIDENTS, TRAFFIC/VEH./BOAT ACCIDENTS, MISCELLANEOUS PERSONS DEAD SUB-TOTAL	44 3 1 266 13 11 500 6 13 <b>857</b>	0 0 0 0 0 0 0 0 0	3 1 0 1 0 0 0 0 0 5	15 0 43 5 1 86 1 9 <b>160</b>	0 0	0 2 0 0 0 0 0 0 0 0 2

\* Homicide, Forcible Rapes, and Aggravated Assaults are counted by number of victims. \*\* Incorporated July 1, 1991. Percent change not computed.

	PARTI OFFENSES CLEARED						
ACTUAL KNOWN OFFENSES	STATION TOTAL	UNINCORPORATED	CITY OF AGOURA HILLS	CITY OF CALABASAS	CITY OF HIDDEN HILLS		
TOTAL PART I OFFENSES	2,729	493	724	560	30		
NUMBER CLEARED	483	81	1	98			
PERCENT CLEARED	17.7	16.4	14.8	17.5	36.7		
CRIMINAL HOMICIDE	5	0	1	0	C C		
NUMBER CLEARED	1	0	0	0	(		
PERCENT CLEARED	20.0	0.0	0.0	0.0	0.0		
FORCIBLE RAPE	22	6	5	1	C		
NUMBER CLEARED	16	6	2	1	C		
PERCENT CLEARED	72.7	100.0	40.0	100.0	0.0		
ROBBERY	72	11	15	28	0		
NUMBER CLEARED	21	3		9			
PERCENT CLEARED	29.2	27.3	26.7	32.1	0.0		
AGGRAVATED ASSAULT	314	62	82	71	5		
NUMBER CLEARED	229	40		53			
PERCENT CLEARED	72.9	64.5	70.7	74.6	100.0		
BURGLARY	678	172	178	123	13		
NUMBER CLEARED	64	a 11	15	13	4		
PERCENT CLEARED	9.4	6.4	8.4	10.6	30.8		
LARCENY THEFT	1,321	197	351	259	12		
NUMBER CLEARED	112	13	17	17	2		
PERCENT CLEARED	8.5	6.6	4.8	6.6	16.7		
GRAND THEFT AUTO	298	38	86	77	0		
NUMBER CLEARED	37	6		5			
	12.4	15.8	11.6	6.5	0.0		
ARSON	19	7	6	1	0		
NUMBER CLEARED	3	2	1	. 0	C		
	15.8	28.6	16.7	0.0	0.0		
₿,	ŠAŇO	STOLEN AND		PROPERTY	PÉRCENT		
TOTAL		<u>en harden bister a de besende besen.</u>		an a ganta na <u>ang</u> alas a <u>s</u>			
		\$6,577,290		\$1,032,773	15.7		
		U		0	0.0		
ROBBERY		171,467		6,948	1 · · · · ·		
BURGLARY		2,386,946		144,015	1		
		1,646,504	ł	52,112	i		
	34 - C	0,070,070		· · · · · · · · · · · · · · · · · · ·	05.0		

2,372,373

829,698

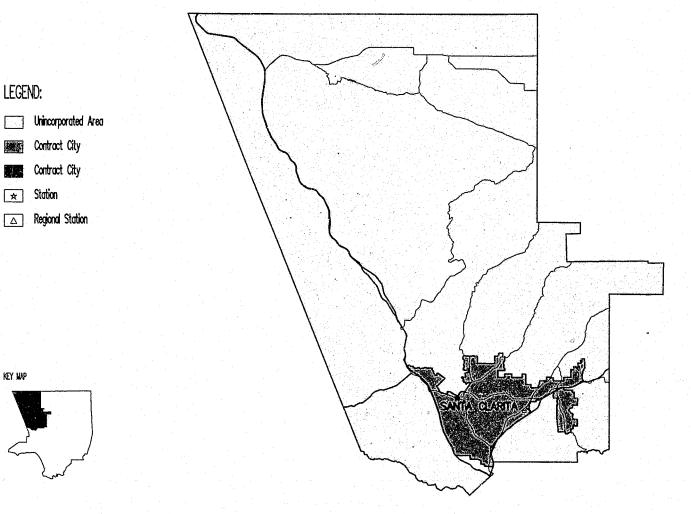
35.0

Year in Review 1992

GRAND THEFT AUTO

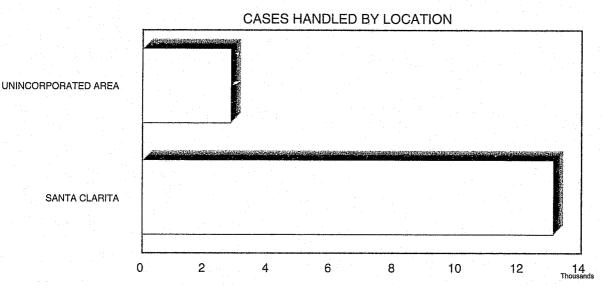
ACTUAL KNOWN OFFENSES	CITY OF MALIBU	CITY OF WESTLAKE VILLAGE		
TOTAL PART I OFFENSES	756	166		
NUMBER CLEARED	155	31		
PERCENT CLEARED	20.5	18.7		
	4	0		
NUMBER CLEARED	1	0		1. A.
PERCENT CLEARED	25.0	0.0		
	9	1		
NUMBER CLEARED	6	1		
PERCENT CLEARED	66.7	100.0		
ROBBERY	13	5		
NUMBER CLEARED	3	2		
	23.1	40.0		
AGGRAVATED ASSAULT	78	16		
NUMBER CLEARED	62	11		
PERCENT CLEARED	79.5	68.8		
BURGLARY	165	27		
NUMBER CLEARED	20	1		
PERCENT CLEARED	12.1	3.7		
LARCENY THEFT	398	104		
NUMBER CLEARED	47	16		
PERCENT CLEARED	11.8	15.4		
GRAND THEFT AUTO	85	12		
NUMBER CLEARED	16	0		
PERCENT CLEARED	18.8	0.0		
ARSON	4	1		
NUMBER CLEARED	0	0		
PERCENT CLEARED	0.0	0.0	ant vala tatis Vice y	
1. 1. j j.				
	6			<u> </u>
4 <b>6</b>				





# Santa Clarita Valley Station Synopsis

	CALËNDAR YËAR 1991	CALENDAR YEAR 1992	PERCENT CHANGE	CRIME RA <u>10,000 P©F</u> 1991	
TOTAL CASES HANDLED	16,792	15,937	-5		
PART I OFFENSES	5,127	4,805	-6	335.26	302.11
CRIMINAL HOMICIDE	3	5	67	0.20	0.31
FORCIBLE RAPE	37	29	-22	2.42	1.82
ROBBERY	129	145	12	8.44	9.12
AGGRAVATED ASSAULT	950	825	-13	62.12	51.87
BURGLARY	975	1,029	6	63.76	64.70
LARCENY THEFT	2,361	2,126	-10	154.39	133.67
GRAND THEFT AUTO	625	583	-7	40.87	36.66
ARSON	47	63	34	3.07	3.96
PART II OFFENSES	7,662	6,928	-10	501.03	435.59
NON-CRIMINAL CASES	4,003	4,204	5		
TOTAL ARRESTS	4,218	4,108	-3		
ADULT ARRESTS	3,505	3,387	-3		
JUVENILE ARRESTS	713	721	1		
TOTAL CASE ASSIGNMENTS	16,390	15,468	-6		
STOLEN AND RECOVERED					
AMOUNT STOLEN	8,627,836	7,930,413	-8		ан сайтаан ал
AMOUNT RECOVERED	2,252,416	1,892,451	-16		
PERCENT RECOVERED	26.1	23.9			
e e e e e e e e e e e e e e e e e e e	AREA IN SQUARE MILES	POPULATION 1992	CRIME RATE I POPULA <u>PART I ÖFF</u> 1991	TION,	PERCENT CHANGE
TOTAL AREA	725.67	159,048	335.26	302.11	-10
이 것은 것 같은 것 같은 것 같은 것 같은 것을 수 있는 것을 것 같이 것 같이 없다.					
UNINCORPORATED AREA CITY OF SANTA CLARITA	683.43 42.24	39,230 119,818	270.09 360.17	247.26 320.07	-8 -11
9 v 9					
- <b>c</b> d					



NON-AGG, ASSAULTS

MISC. MISDEMEANORS

VEHICLE LAWS

AGG, ASSAULT

LARCENY THEFT

DRUNK DRIVING

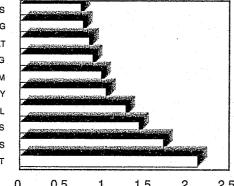
NARCOTICS

WARRANTS

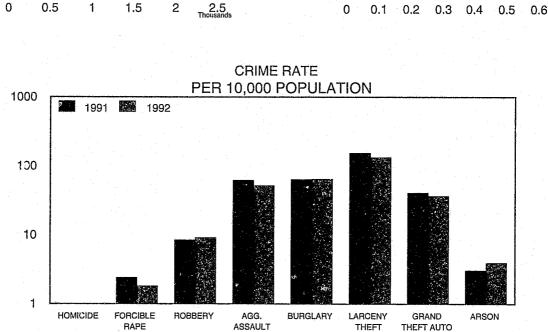
BURGLARY

DRUNK

#### TEN MOST FREQUENT CASES HANDLED



NARCOTICS DRUNK DRIVING AGG. ASSAULT PERSONS MISSING VANDALISM BURGLARY MISC. NON-CRIMINAL VEHICLE LAWS TRAFFIC ACCIDENTS LARCENY THEFT



0 0.1 0.2 0.3 0.4 0.5 0.6 0.7 Thousands

TEN MOST FREQUENT ARRESTS

171

★

CALENDAR YEAR 1992 CALENDAR YEAR 1991 CALENDAR YEAR 1990 % CHANGE 1991 TO 1992 PART I OFFENSES CRIMINAL HOMICIDE* FORCIBLE RAPE* ROBBERY ÁGGRAVATED ASSAULT* BURGLARY LARCENY THEFT GRAND THEFT AUTO ARSON SUB-TOTAL	CASES HANDLED 15,937 16,792 20,124 -5 5 29 145 825 1,029 2,126 583 63 4,805	ADULTS ARRESTED 3,387 3,505 3,611 -3 1 7 51 301 189 295 59 0 <b>903</b>	JUVENILES ARRESTED 721 713 694 1 1 0 0 0 28 52 98 124 39 7 <b>348</b>	CASE ASSIGNMENTS 15,468 16,390 17,767 -6 5 29 144 824 1,028 2,124 582 63
CALENDAR YEAR 1991 CALENDAR YEAR 1990 % CHANGE 1991 TO 1992 PART I OFFENSES CRIMINAL HOMICIDE* FORCIBLE RAPE* ROBBERY ÁGGRAVATED ASSAULT* BURGLARY LARCENY THEFT GRAND THEFT AUTO ARSON	16,792 20,124 -5 5 29 145 825 1,029 2,126 583 63	3,505 3,611 -3 1 7 51 301 189 295 59 0	713 694 1 0 0 28 52 98 124 39 7	16,390 17,767 -6 5 29 144 824 1,028 2,124 582
CALENDAR YEAR 1990 % CHANGE 1991 TO 1992 PART I OFFENSES CRIMINAL HOMICIDE* FORCIBLE RAPE* ROBBERY ÁGGRAVATED ASSAULT* BURGLARY LARCENY THEFT GRAND THEFT AUTO ARSON	20,124 -5 5 29 145 825 1,029 2,126 583 63	3,611 -3 1 7 51 301 189 295 59 0	694 1 0 0 28 52 98 124 39 7	17,767 -6 5 29 144 824 1,028 2,124 582
% CHANGE 1991 TO 1992 PART I OFFENSES CRIMINAL HOMICIDE* FORCIBLE RAPE* ROBBERY ÁGGRAVATED ASSAULT* BURGLARY LARCENY THEFT GRAND THEFT AUTO ARSON	-5 29 145 825 1,029 2,126 583 63	-3 1 7 51 301 189 295 59 0	1 0 28 52 98 124 39 7	-6 5 29 144 824 1,028 2,124 582
% CHANGE 1991 TO 1992 PART I OFFENSES CRIMINAL HOMICIDE* FORCIBLE RAPE* ROBBERY ÁGGRAVATED ASSAULT* BURGLARY LARCENY THEFT GRAND THEFT AUTO ARSON	-5 29 145 825 1,029 2,126 583 63	-3 1 7 51 301 189 295 59 0	1 0 28 52 98 124 39 7	-6 5 29 144 824 1,028 2,124 582
CRIMINAL HOMICIDE* FORCIBLE RAPE* ROBBERY ÁGGRAVATED ASSAULT* BURGLARY LARCENY THEFT GRAND THEFT AUTO ARSON	29 145 825 1,029 2,126 583 63	301 189 295 59 0	0 28 52 98 124 39 7	29 144 824 1,028 2,124 582
CRIMINAL HOMICIDE* FORCIBLE RAPE* ROBBERY ÁGGRAVATED ASSAULT* BURGLARY LARCENY THEFT GRAND THEFT AUTO ARSON	29 145 825 1,029 2,126 583 63	301 189 295 59 0	0 28 52 98 124 39 7	29 144 824 1,028 2,124 582
FORCIBLE RAPE* ROBBERY ÅGGRAVATED ASSAULT* BURGLARY LARCENY THEFT GRAND THEFT AUTO ARSON	29 145 825 1,029 2,126 583 63	301 189 295 59 0	0 28 52 98 124 39 7	29 144 824 1,028 2,124 582
ROBBERY AGGRAVATED ASSAULT* BURGLARY LARCENY THEFT GRAND THEFT AUTO ARSON	145 825 1,029 2,126 583 63	301 189 295 59 0	52 98 124 39 7	824 1,028 2,124 582
BURGLARY LARCENY THEFT GRAND THEFT AUTO ARSON	1,029 2,126 583 63	189 295 59 0	98 124 39 7	1,028 2,124 582
LARCENY THEFT GRAND THEFT AUTO ARSON	2,126 583 63	295 59 0	124 39 7	2,124 582
GRAND THEFT AUTO	583 63	59 0	39 7	582
ARSON	63	0	7	
		<b>903</b>	348	63)
そうしゃ かかかく かくしん かいかい かいかい たいかい かいしん かいしん かいかく たたい 国際部長の原語 (原始) 第二語 (原始) 第三語(原語) 第三語(原語) 第三語(語語) 第三語(語語) 第三語 (原語)		000		4,799
ALL OTHER OFFENSES				
FORGERY	192	15	1	189
FRAUD AND NSF CHECKS	98	15	7	92
SEX OFFENSES, FELONIES	246	38	12	238
SEX OFFENSES, MISDEMEANORS	162	3	1	159
NON-AGGRAVATED ASSAULTS	438	76	46	438
WEAPON LAWS	218	85	29	211
OFFENSES <sup>A</sup> GAINST FAMILY	8	3	0	8
NARCOTICS	725	341	41	698
	13 181	8	2	12 178
DRUNK/ALCOHOL/DRUGS DISORDERLY CONDUCT	672	141	38	654
	7		0	7
GAMBLING	5	3	ő	0
DRUNK DRIVING VEHICLE/BOAT	752	613	5	730
VEHICLE/BOATING LAWS	1,428	208	13	1,387
VANDALISM	971	15	31	952
WARRANTS	12	671	4	11
RECEIVING STOLEN PROPERTY	17	43	15	15
FEDERAL OFFENSES W/O MONEY	13	2	0	13
FEDERAL OFFENSES WITH MONEY	28 276	0 29	0	28 257
MISDEMEANOR, MISCELLANEOUS	466	138	44	452
SUB-TOTAL	6,928	2,484	303	6,729
NON-CRIMINAL				
PERSONS MISSING	868	0	6	860
JUVENILE, NON-CRIMINAL	12	0	51	11
COMMITMENTS	1	ō	0	<b>1</b>
MISCELLANEOUS, NON-CRIMINAL	1,267	0	13	1,227
SUICIDE AND ATTEMPT	109	0	0	109
MENTALLY ILL	88	0	0	87
ACCIDENTS, TRAFFIC/VEH./BOAT	1,717	0	0	1,520
ACCIDENTS, MISCELLANEOUS	56 86	0	0	42 83
SUB-TOTAL	4,204	Ő	70	3,940

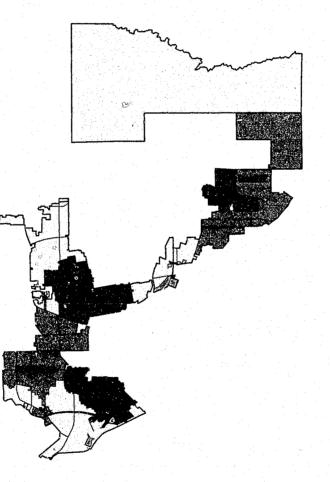
\* Homicide, Forcible Rapes, and Aggravated Assaults are counted by number of victims

M. - S	UNINCORPORATED CITY OF SANT						
	CASES HANDLED	ADULTS ARRESTED	JUVENILES ARRESTED	CASES HANDLED	ADULTS ARRESTED	JUVENILES ARRESTED	
CALENDAR YEAR 1992	2,827	710	128	13,110	2,677	593	
CALENDAR YEAR 1991	3,174	898	137	13,618	2,607	576	
CALENDAR YEAR 1990	3,468	860	163	16,656	2,751	531	
% CHANGE 1991 TO 1992	-11	-21	-7	-4	2,751	331	
PART I OFFENSES							
CRIMINAL HOMICIDE*	1	o	0	4	·	0	
FORCIBLE RAPE*	4	0	0	25	7	0	
ROBBERY	29	6	9	116	45	19	
AGGRAVATED ASSAULT*	198	72	11	627	229	41	
BURGLARY	194	30	10	835	159	88	
LARCENY THEFT	398	55	14	1,728	240	110	
GRAND THEFT AUTO	133	19	18	450	240 40	21	
ARSON	13	0	0	450 50	40	7	
SUB-TOTAL	970	182	62	3,835	721	286	
ALL OTHER OFFENSES							
FORGERY	15	4	0	177	11	1	
FRAUD AND NSF CHECKS	23	3	1	75	12	6	
SEX OFFENSES, FELONIES	51	13	0	195	25	12	
SEX OFFENSES, MISDEMEANORS	29	1	0	133	20	1	
NON-AGGRAVATED ASSAULTS	98	27	10	340	49	36	
WEAPON LAWS	61	24	3	157	49 61		
OFFENSES AGAINST FAMILY		24	0	}	51	26 0	
	294	131	9	7 431	3 210	32	
LIQUOR LAWS	294		9				
	49	2 35		10	6	1	
DRUNK/ALCOHOL/DRUGS DISORDERLY CONDUCT	117	1	2	132	106	5	
	i I	6		555	30	36	
VAGRANCY	3	0	0	4	1	C	
GAMBLING	2	0	0	3	3	C	
	50	42	0	702	571	5	
VEHICLE/BOATING LAWS	131	29	3	1,297	179	10	
VANDALISM	148	3	2	823	12	29	
WARRANTS	5	126	0	7	545	4	
RECEIVING STOLEN PROPERTY	4	11	3	13	32	12	
FEDERAL OFFENSES W/O MONEY	0	· · · · 0	0	13	2	C	
FEDERAL OFFENSES WITH MONEY	8	0	0	20	0	C	
FELONIES, MISCELLANEOUS	62	5	3	214	24	4	
MISDEMEANOR, MISCELLANEOUS	115	66	15	351	72	29	
SUB-TOTAL	1,269	528	54	5,659	1,956	249	
NON-CRIMINAL						and a second	
PERSONS MISSING	142	0	0	726	0	6	
JUVENILE, NON-CRIMINAL	1	0	12	11	0	39	
COMMITMENTS	0	0	0	1	0	C	
MISCELLANEOUS, NON-CRIMINAL	315	Ō	0	952	0	13	
SUICIDE AND ATTEMPT	14	o	0	95	0	C C	
MENTALLY ILL	19	o	0	69	Ő		
ACCIDENTS, TRAFFIC/VEH./BOAT	43	õ	0	1,674	Ŭ,	Ċ	
	39	ő	ŏ	17	0		
ACCIDENTS, MISCELLANEOUS	i						
ACCIDENTS, MISCELLANEOUS PERSONS DEAD	15	0	0	71	0		

\* Homicide, Forcible Rapes, and Aggravated Assaults are counted by number of victims.


	, PART I OFFENSES CLEARED					
ACTUAL KNOWN OFFENSES	STATION TOTAL-	UNINCORPORATED	CITY OF SANTA		83. 1	
TOTAL PART I OFFENSES	4,732	958	3,774			
NUMBER CLEARED	1,289	242	1,047			
PERCENT CLEARED	27.2	25.3	27.7	· · · ·		
CRIMINAL HOMICIDE	5	1	4			
NUMBER CLEARED	1	0	1			
PERCENT CLEARED	20.0	0.0	25.0			
FORCIBLE RAPE	29	4	25			
NUMBER CLEARED	16	0	16			
PERCENT CLEARED	55.2	0.0	64.0			
ROBBERY	143	29	114			
NUMBER CLEARED	41	8	33			
	28.7	27.6	28.9			
AGGRAVATED ASSAULT	810	198	612			
NUMBER CLEARED	579	131	448	the second second		
PERCENT CLEARED	71.5	66.2	73.2			
BURGLARY	1,019	192	827			
NUMBER GLEARED	144	26	118	-		
PERCENT CLEARED	14.1	13.5	14.3			
	2,082	388	1,694			
NUMBER CLEARED	471	71	400			
PERCENT CLEARED	22.6	18.3	23.6			
GRAND THEFT AUTO	581	133	448			
NUMBER CLEARED	34	6	28			
	5.9	4.5	6.3			
ARSON	63	13	50			
NUMBER CLEARED	3	0	3			
PERCENT CLEARED	4.8	0.0	6.0			
		STOLEN AND F	RECOVERED	PROPERTY	2 2 2	
2 G 3	ં્તભા	DÜNT STOLEN	<sup>®</sup> AMOUNT F	ECOVERED	PERCENT	
TOTAL		\$7,930,413		\$1,892,451	23.9	
CRIMINAL HOMICIDE		0		0	0.0	
FORCIBLE RAPE		6,061		0	0.0	
■ROBBERY		352,989		99,650	28.2	
՝ BURGLARY		1,987,279		145,033	7.3	
LARCENY THEFT		2,279,844		139,708	1	
GRAND THEFT AUTO		3,304,240		1,508,060	45.6	

## TEMPLE Station



KEY MAP

2



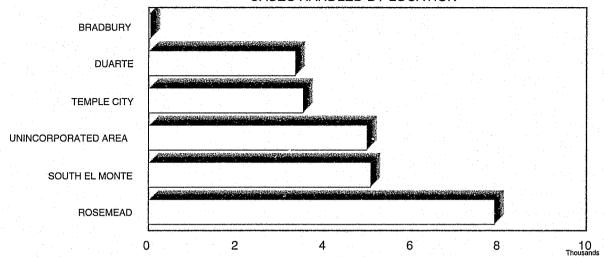


#### Temple Station Synopsis

	CALENDAR	CALENDAR		いるが おおおお しんしか なんじゅうかい アンパン 化	CRIME RATE PER 10,000 POPULATION	
р стана с Стана стана стан	YEAR 8	,YEAR 1992 -	PERCENT © CHANGE	1991	1992	
	24,041	24,804	3			
PART I OFFENSES	8,062	8,080	0	454.56	450.70	
CRIMINAL HOMIGIDE	18	24	33	1.01	1.34	
FORCIBLE RAPE	46	54	17	2.59	3.01	
ROBBERY	607	665	10	34.22	37.09	
AGGRAVATED ASSAULT	1,303	1,317	1	73.47	73.46	
BURGLARY	1,931	1,884	-2	108.88	105.09	
	2,712	2,780	3	152.91	155.07	
	1,395	1,305	-6	78.65	72.79	
° ARSON	50	51	2	2.82	2.84	
PART II OFFENSES	11,261	11,551	3	634.93	644.31	
NON-CRIMINAL CASES	4,718	5,173	10			
<u>8</u>						
TOTAL ARRESTS	6,679	5,486	-18			
ADULT ARRESTS	5,734	4,785	-17			
	945	701	-26			
TOTAL CASE ASSIGNMENTS	22,765	23,403	3			
STOLEN AND RECOVERED						
AMOUNTSTOLEN	13,020,382	14,105,799	8			
	3,368,120	3,493,643	4			
PERCENT RECOVERED	25.9	24.8				
		a				
	AREA IN SOUARE MILES	POPULATION 1992	<u>PART I OI</u> 1991	FENSES 1992	PERCENT	
TOTAL AREA	62.31	179,277	454.56	450.70	-1	
UNINCORPORATED AREA	42.10		360.75	331.97		
CITY OF BRADBURY	42.10	52,415 841	156.82	142.69	-8 -9	
	2.00 6.58	21,256	436.00	442.70	-9 2	
CITY OF ROSEMEAD	4.97	52,374	430.00 545.72	541.49	_1	
CITY OF SOUTH EL MONTE	2.81	21,261	646.52	661.30	2	
	3.85	31,130	352.41	367.81	4	
5 5	<u> </u>				· · · · · · · · · · · · · · · · · · ·	

#### **Temple Station**



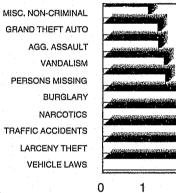



#### TEN MOST FREQUENT CASES HANDLED

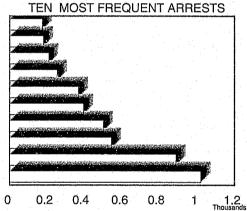
2

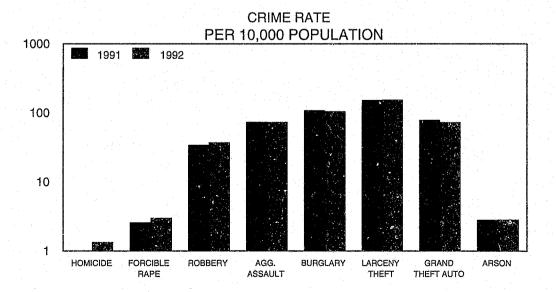
З

4









### **Temple Station**

Ø						
	CASES HANDLED	ADULTS ARRESTED	JUVENILES ARRESTED	CASE ASSIGNMENTS		
CALENDAR YEAR 1992	24,804	4,785	701	23,403		
CALENDAR YEAR 1991	24,041	5,734	945	22,765		
CALENDAR YEAR 1990	23,037	6,057	969	20,889		
% CHANGE 1991 TO 1992	3	-17	-26	3		
PARTIOFFENSES						
CRIMINAL HOMICIDE*	24	10	0	24		
FORCIBLE RAPE*	54	11	3	54		
ROBBERY	665	122	54	662		
AGGRAVATED ASSAULT*	1,317	477	26	1,310		
BURGLARY	1,884	281	116	1,869		
LARCENY THEFT	2,780	291	79	2,745		
GRAND THEFT AUTO	1,305	175	81	1,293		
ARSON SUB-TOTAL	51 <b>8,080</b>	1,368	3 362	51 <b>8,008</b>		
	0,000	2,500	502	0,000		
ALL OTHER OFFENSES						
FORGERY	333	14	0	323		
FRAUD AND NSF CHECKS	338	55	14	252		
SEX OFFENSES, FELONIES	268	56	4	260		
SEX OFFENSES, MISDEMEANORS NON-AGGRAVATED ASSAULTS	378 368	180 68	2 10	199 367		
WEAPON LAWS	237	99	47	227		
OFFENSES AGAINST FAMILY	207	2		227		
NARCOTICS	1,953	851	39	1,914		
LIQUOR LAWS	58	9	0	51		
DRUNK/ALCOHOL/DRUGS	71	43	4	70		
DISORDERLY CONDUCT	533	22	5	512		
VAGRANCY	0	2	0	0		
GAMBLING	3	1	0	0		
DRUNK DRIVING VEHICLE/BOAT	577	547	0	555		
VEHICLE/BOATING LAWS	4,148	121	11	3,779		
VANDALISM	1,452	38	77	1,399		
WARRANTS	10	1,016	5	7		
RECEIVING STOLEN PROPERTY	46	63	16	43		
FEDERAL OFFENSES W/O MONEY	9  31	1	0	9		
FEDERAL OFFENSES WITH MONEY FELONIES, MISCELLANEOUS	285	0 30	03	29 278		
MISDEMEANOR, MISCELLANEOUS	449	199	12	426		
SUB-TOTAL	11,551	3,417	249	10,703		
NON-CRIMINAL						
PERSONS MISSING	1,486	0	3	1,450		
JUVENILE, NON-CRIMINAL	26	0	86	24		
COMMITMENTS	5	Ő	0	5		
MISCELLANEOUS, NON-CRIMINAL	1,073	Õ	1	1,035		
SUICIDE AND ATTEMPT	86	0	0	85		
MENTALLY ILL	115	0	Ō	111		
ACCIDENTS, TRAFFIC/VEH./BOAT	2,191	0	0	1,811		
ACCIDENTS, MISCELLANEOUS	35	0	0	24		
PERSONS DEAD	156	0	0	147		
SVB-TOTAL	5,173	0	90	4,692		

This page left intentionally blank.

### **Temple Station**

6 7	UNINCORPORATED			CITY OF BRADBURY		
	CASES HANDLED	ADULTS ARRESTED	JUVENILES ARRESTED	CASES HANDLED	ADULTS ARRESTED	JUVENILES ARRESTED
CALENDAR YEAR 1992	4,968	1,258	112	41	3	3
CALENDAR YEAR 1991	4,467	1,293	182	43	14	0
CALENDAR YEAR 1990	4,750	1,366	187	44	8	. 1
° % CHANGE 1991 TO 1992	11	-3	-38	-5	-79	
PARTIOFFENSES						· · · · · · · · · ·
CRIMINAL HOMICIDE*	5	2	0		0	0
FORCIBLE RAPE*	18	6	1	o	0	0
ROBBERY	140	27	9	o	0	0
AGGRAVATED ASSAULT*	332	135	4	1	0	0
BURGLARY	420	36	16	4	0	o contra
LARCENY THEFT	551	27	11	5		
GRAND THEFT AUTO	261	31	8	1	0	3
ARSON	13	0	2	, o	0	Õ
SUB-TOTAL		264	51	12	Ŏ	3
ALL OTHER OFFENSES		- relation				
FQ/RGERY	49	5	0	0	0	0
FFIAUD AND NSF CHECKS	42	7	0	1	0	Ő
SEX OFFENSES, FELONIES	92	21	0	0	0	Ŏ
SEX OFFENSES, MISDEMEANORS	192	147	2	0	0	0
NON-AGGRAVATED ASSAULTS	102	30	3	0	0	Ö
WEAPON LAWS	59	31	3	2		0
*OFFENSES AGAINST FAMILY	0			0	0	0
NARCOTICS	763	374	11	1	0	0
LIQUOR LAWS	11	574	0	0	0	0
DRUNK/ALCOHOL/DRUGS	19	5 15	U 1	0	0	0
	1 1		-	-	0	i
	144	8		5	•	0
VAGRANCY	0	1	0	0	0	0
GAMBLING	1	0	0	0	0	0
DRUNK DRIVING VEHICLE/BOAT	46	49	0	0	1	C
VEHICLE/BOATING LAWS	367	25	3	5	0	C
VANDALISM 🧳 🙆 🍳	336	6	5	2	0	0
WARRANTS	1	205	0	0	1	C
RECEIVING STOLEN PROPERTY	15	20	5	0	0	C
FEDERAL OFFENSES W/O MONEY	1	0	0		0	0
FEDERAL OFFENSES WITH MONEY	5	0	0	0	0	O
FELONIES, MISCELLANEOUS	61	7	1	1	0	C C
MISDEMEANOR, MISCELLANEOUS	82	37	1	.3	0	C
SUB-TOTAL	2,388	994	36	20	3	0
NON-CRIMINAL						
PERSONS MISSING	438	0	1	3	0	C
JÜVENILE, NON-CRIMINAL	10	0	24		0	C
COMMITMENTS	.0	0	0	0 0	O O	Ċ
MISCELLANEOUS, NON-CRIMINAL	265	0	0	2	0	, C
	19	0	0	Ō	Ő	
MENTALLY ILL	33	ŏ	0	0		
ACCIDENTS, TRAFFIC/VEH./BOAT	17	Ö	0	2		
ACCIDENTS, MISCELLANEOUS	7	0	0	0		
PERSONS DEAD	49	0		2	0	
	1		1			
SUB-TOTAL	840	0	25	9	0	0

#### Temple Station (continued)

	CITY OF DUARTE					
o o	CASES HANDLED	ÅDULTS ARRESTED	JUVENILES ARRESTED	CASES HANDLED	ADULTS ARRESTED	✓ JUVENILES ARRESTED
CALENDAR YEAR 1992 CALENDAR YEAR 1991 CALENDAR YEAR 1990 % CHANGE 1991 TO 1992	<b>3,331</b> 3,234 2,804 3	<b>617</b> 722 782 -15	<b>79</b> 136 116 -42	7,804 7,472	<b>1,332</b> 1,716 1,804 -22	<b>290</b> 349 374 -17
PART I OFFENSES CRIMINAL HOMICIDE* FORCIBLE BAPE* ROBBERY AGGRAVATED ASSAULT* BURGLARY LARCENY THEFT GRAND THEFT AUTO ARSON SUB-TOTAL	4 6 56 138 226 358 145 8 <b>941</b>	4 0 7 66 25 26 25 1 <b>154</b>	0 0 1 2 13 11 6 0 <b>33</b>	291 450 642 934 477 19	2 58 130 123 128 59 0 <b>502</b>	0 1 27 11 47 37 22 0 <b>145</b>
	4-7			100	0	
FÖRGERY FRAUD AND NSF CHECKS SEX OFFENSES, FELONIES SEX OFFENSES, MISDEMEANORS NON-AGGRAVATED ASSAULTS WEAPON LAWS OFFENSES AGAINST FAMILY NARCOTICS LIQUOR LAWS DRUNK/ALCOHOL/DRUGS DISORDERLY CONDUCT VAGRANCY GAMBLING DRUNK DRIVING VEHICLE/BOAT VEHICLE/BOATING LAWS VANDALISM WARRANTS RECEIVING STOLEN PROPERTY FEDERAL OFFENSES W/O MONEY FEDERAL OFFENSES WITH MONEY FEDERAL OFFENSES WITH MONEY FEDERAL OFFENSES WITH MONEY FEDERAL OFFENSES WITH MONEY	47 34 46 26 51 26 0 214 22 11 76 0 0 100 819 225 6 4 0 7 51 108 <b>1,873</b>	1 3 6 9 9 1 108 1 4 5 0 0 92 15 2 135 6 0 0 5 61 463	0 2 1 0 1 6 0 1 0 4 0 0 0 2 0 0 2 0 0 4 4 0 0 4 4 0 0 0 0	97 52 106 120 67 1 408 19 16 137 0 2 180 1,029 428 2 6 0 10 79 148	2 39 13 22 14 23 0 156 0 6 2 0 1 169 42 19 236 14 0 0 11 61 <b>830</b>	0 10 2 0 3 20 0 11 0 0 0 0 0 0 0 7 37 4 2 0 0 2 3 <b>101</b>
NON-CRIMINAL PERSONS MISSING JUVENILE, NON-CRIMINAL COMMITMENTS MISCELLANEOUS, NON-CRIMINAL SUICIDE AND ATTEMPT MENTALLY ILL ACCIDENTS, TRAFFIC/VEH./BOAT ACCIDENTS, MISCELLANEOUS	146 4 0 106 5 12 222 6	0 0 0 0 0 0 0 0	1 5 0 0 0 0 0 0	1 274 29 47 950 8	0 0 0 0 0 0 0 0	1 42 0 1 0 0 0 0
PERSONS DEAD SUB-TOTAL	16 <b>517</b>	0 0	<b>6</b>	37 <b>1,989</b>	0 0	0 44

# Temple Station (continued)

	CITY OF	SOUTH E	L MONTE	CITY	OF TEMPL	
۶ م	CASES HANDLED	ADULTS ARRESTED	JUVENILES ARRESTED	CASES HANDEED	ADULTS ARRESTED	JUVENILES ARRESTED
CALENDAR YEAR 1992 CALENDAR YEAR 1991 CALENDAR YEAR 1990 % CHANGE 1991 TO 1992	<b>5,055</b> 5,184 4,757 -2	<b>1,005</b> 1,383 1,386 -27	183	3,309 3,210	606 711	<b>93</b> 95 116 -2
PART I OFFENSES CRIMINAL HOMICIDE* FORCIBLE RAPE* ROBBERY AGGRAVATED ASSAULT* BURGLARY LARCENY THEFT GRAND THEFT AUTO ARSON	4 11 123 291 298 399 275 5 <b>1,406</b>	2 3 20 101 36 19 48 0 <b>229</b>	0 1 12 7 9 4 34 0 <b>67</b>	1 55 105 294 533 146 6 <b>1,145</b>	45 61 91 12 0	0 0 5 2 31 16 8 1 <b>63</b>
ALL OTHER OFFENSES						
FORGERY FRAUD AND NSF CHECKS SEX, OFFENSES, FELONIES SEX OFFENSES, MISDEMEANORS NON-AGGRAVATED ASSAULTS WEAPON LAWS OFFENSES AGAINST, FAMILY NARCOTICS LIQUOR LAWS DRUNK/ALCOHOL/DRUGS DISORDERLY CONDUCT VAGRANCY GAMBLING DRUNK DRIVING VEHICLE/BOAT VEHICLE/BOATING LAWS VANDALISM WARRANTS RECEIVING STOLEN PROPERTY FEDERAL OFFENSES W/O MONEY FEDERAL OFFENSES W/O MONEY FEDERAL OFFENSES WITH MONEY FEDERAL OFFENSES WITH MONEY FEDERAL OFFENSES WITH MONEY FEDERAL OFFENSES WITH MONEY	29 60 46 34 68 60 0 432 2 15 42 0 0 173 1,523 206 0 173 1,523 206 0 173 1,523 206 0 173 1,523 206 0 57 59 57 <b>2,830</b>	0 4 8 9 13 25 0 173 1 13 4 0 0 162 22 5 292 17 1 0 5 292 17 1 0 5 22 7 <b>76</b>	0 0 0 3 12 0 9 0 9 0 0 0 0 0 0 0 0 0 0 0 0 0 0 0	104 32 20 27 23 3 135 4 10 129 0 0 0 78 405 255 1 3 7 4 34 51	2 8 2 10 0 40 2 5 3 3 1 0 74 17 6 147 6 0 0 2 18	C 7 0 0 0 0 0 0 0 0 0 6 1 2 0 0 0 0 0
NON-CRIMINAL PERSONS MISSING JUVENILE, NON-CRIMINAL COMMITMENTS MISCELLANEOUS, NON-CRIMINAL SUICIDE AND ATTEMPT MENTALLY ILL ACCIDENTS, TRAFFIC/VEH./BOAT ACCIDENTS, MISCELLANEOUS PERSONS DEAD SUB-TOTAL	103 6 0 181 13 16 470 7 23 <b>819</b>	0 0 0 0 0 0 0 0 0 0 0 0 0	0 13 0 0 0 0 0 0 1 <b>3</b>	2 245 20 7 530 7 29	0 0 0 0 0	0 2 0 0 0 0 0 0 0 2

# **Temple Station**

	PART I OFFENSES CLEARED							
ACTUAL KNOWN OFFENSES	STATION TOTAL	UNINCORPORATED	CITY OF BRADBURY	CITY OF DUARTE	CITY OF ROSEMEAD			
TOTAL PART I OFFENSES	8,065	1,739	12	940	2,827			
NUMBER CLEARED PERCENT CLEARED	2,167 26.9	554 31.9	3 25.0	234 24.9	779 27.6			
CRIMINAL HOMICIDE	24	5	1	4	9			
NUMBER CLEARED	8 33.3	3 60.0	0 0.0	0 0.0	3 33.3			
FORCIBLE RAPE	52	18	0	6	12			
NUMBER CLEARED	39	13	0	8	8			
	75.0	72.2	0.0	133.3	66.7			
ROBBERY	665	140	0	56	291			
NUMBER CLEARED	180	43	0	15	79			
PERCENT CLEARED	. 27.1	30.7	0.0	26.8	27.1			
AGGRAVATED ASSAULT	1,310	331	- 1	138	446			
NUMBER CLEARED	1,091	368	2	112	332			
PERCENT CLEARED	83.3	111.2	200.0	81.2	74.4			
BURGLARY	1,883	420	4	226	641			
NUMBER CLEARED	182	34	0	20	76			
PERCENT CLEARED	9.7	8.1	0.0	8.8	11.9			
LARCENY THEFT	2,778	551	5	358	933			
NUMBER CLEARED	555	65	0	62	252			
PERCENT CLEARED	20.0	11.8	0.0	17.3	27.0			
GRAND THEFT AUTO	1,302	261	1	144	476			
NUMBER CLEARED	107	27	1	16	27			
PERCENT CLEARED	8.2	10.3	100.0	11.1	5.7			
ARSON	51	13	0	8	19			
NUMBER CLEARED	5	1	0	. 1	2			
PERCENT CLEARED	9.8	7.7	0.0	12.5	10.5			
	AMC	STOLEN AND I	RECOVERED I AMOUNT RI		» PERCENT			
TOTAL		\$14,105,799		\$3,493,643	24.8			
CRIMINAL HOMICIDE		1,000		15 000	0.0			
ROBBERY		21,805 2,042,482		15,200 314,407	69.7 15.4			
BURGLARY		3,143,555		124,518	4.0			
LARCENY THEFT		3,135,415		492,492	15.7			
GRAND THEFT AUTO		5,761,542	· · ·	2,547,026	44.2			

Year in Review 1992

# **Temple Station**

	PART I OFFENSES CLEARED (continued)						
	CITY OF				o M		
ACTUAL KNOWN OFFENSES	SOUTH EL MONTE	CITY OF TEMPLE CITY					
ACTUAL KNOWN OFFENSES				1			
TOTAL PART I OFFENSES	1,404	1,143					
NUMBER CLEARED	318	279					
PERCENT CLEARED	22.6	24.4					
CRIMINAL HOMICIDE	4	1					
NUMBER CLEARED	월 - Sala 1 1 <b>1</b>	. 1					
PERCENT CLEARED	25.0	100.0					
				1 25 S.			
FORCIBLE RAPE	11	5					
NUMBER CLEARED	8	2					
PERCENT CLEARED	72.7	40.0					
ROBBERY	123	55					
NUMBER CLEARED	22	21					
PERCENT CLEARED	17.9	38.2					
( <b>2</b>							
AGGRAVATED ASSAULT	290	104					
NUMBER CLEARED	197	80					
PERCENT CLEARED	67.9	76.9					
BURGLARY	298	294					
NUMBER CLEARED	20	32					
PERCENT CLEARED	6.7	10.9					
ADOENW THEFT	200	500					
	398	533					
	45	131					
PERCENT CLEARED	11.3	24.6	n an the second second				
GRAND THEFT AUTO	275	145					
사람들은 이번 모님은 방법을 보면할 것 같아. 같아 가지 않는 것 같아.	에 나는 것을 같을 것을 수 있는 것 같이 않았다. 것 않았다. 것 않았다. 것 같이 않았다. 것 않았다. 것 않았다. 것 않았다. 것 같이 않았다. 것 않았다. 것 않았다. 것 같이 않았다. 것 않았다. 않았다. 것 않았다. 않았다. 않았다. 않았다. 않았다. 않았다. 않았다. 않았다.						
NUMBER CLEARED PERCENT CLEARED	25 9.1	11 7.6					
	9.1	7.0					
ARSON	5	6					
NUMBER CLEARED	<b>.</b>	1					
PERCENT CLEARED	0.0	16.7		1			
	 	10.7					



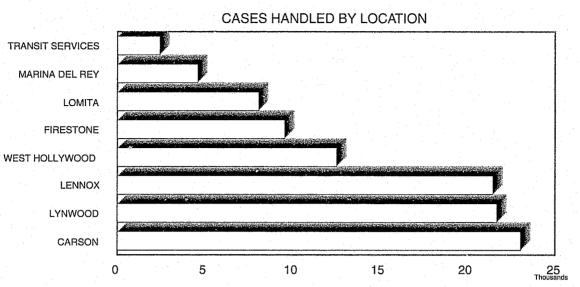
16

# FIELD Operations Region II



Synopsis

۵ منابع میرونی در این		CALENDAR		CRIME RA 10,000 POP			
S.	YEAR 1991	YEAR 1992	PERCENT CHANGE °	° 1991	1992		
TOTAL CASES HANDLED	100,065	103,466	3	<u>tanin in an an</u>			
PART I OFFENSES	38,700	41,128	6	712.04	755.78		
CRIMINAL HOMICIDE	167	181	8	3.07	3.33		
FORCIBLE RAPE	312	258	-17	5.74	4.74		
ROBBERY	4,008	4,449	11	73.74	81.76		
AGGRAVATED ASSAULT	7,704	8,367	9	141.75	153.75		
BURGLARY	7,532	8,276	10	138.55	152.08		
LARCENY THEFT	11,037	10,954	-1	203.07	201.29		
GRAND THEFT AUTO	7,441	8,073	8	136.91	148.35		
ARSON	499	570	14	9,18	10.47		
PART II OFFENSES	47,186	45,582	-3	868.17	837.62		
NON-CRIMINAL CASES	14,179	16,756	18				
TOTAL ARRESTS	37,449	36,412	-3				
ADULT ARRESTS	32,694	32,084	-2				
JUVENILE ARRESTS	4,755	4,328	-9				
TOTAL CASE ASSIGNMENTS	93,510	96,085	3				
ь. <u>р</u>		,					
STOLEN AND RECOVERED							
AMOUNT STOLEN	66,735,043	79,607,113	19				
AMOUNT RECOVERED	17,569,474	21,365,869	22				
PERCENT RECOVERED	26.3	26.8					
				CRIME RATE PER 10,000 POPULATION			
	AREA IN	POPULATION	POPUL	요즘 이 것은 사람이 있는 것이 아무렇게 있는 것이 아무너 있는 것이 같아요? 이 나라	¢		
<b>*</b>	SQUARE				PERCENT		
2 <sup>2</sup>	MILES 81.86	1992 544,182	1991 712.04	1992 755.78	CHANGE 6		
TOTAL AREA	01.00	044,102	112.04	/55./8	O		
UNINCORPORATED AREA	32.09 49.77	263,028 281,154	773.75 654.00	817.97 697.59	6 7		
<b>a</b> a 							



D

#### TEN MOST FREQUENT CASES

ROBBERY MISC. NON-CRIMINAL VANDALISM TRAFFIC ACCIDENTS VEHICLE LAWS GRAND THEFT AUTO BURGLARY AGG. ASSAULT NARCOTICS LARCENY THEFT

0


2


4

6

8

10







0

1

2

3

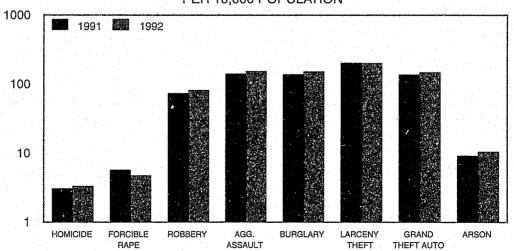
4

5

7 Thousands

6





**TEN MOST FREQUENT ARRESTS** 

	CASES AND ARRESTS				
	CASES HANDLED	ADULTS ARRESTED	JUVENILES	CASE ASSIGNMENTS	
CALENDAR YEAR 1992 CALENDAR YEAR 1991 CALENDAR YEAR 1990 % CHANGE 1991 TO 1992	<b>103,466</b> 100,065 91,524 3	<b>32,084</b> 32,694 33,085 -2	<b>4,328</b> 4,755 4,666 -9	<b>96,085</b> 93,510 83,435 3	
PART I OFFENSES CRIMINAL HOMICIDE* FORCIBLE RAPE* ROBBERY AGGRAVATED ASSAULT* BURGLARY LARCENY THEFT GRAND THEFT AUTO ARSON SUB-TOTAL	181 258 4,449 8,367 8,276 10,954 8,073 570 <b>41,128</b>	80 73 922 2,530 1,967 1,186 1,295 26 <b>8,079</b>	20 5 317 325 468 207 650 10 <b>2,002</b>	182 256 4,409 8,271 8,253 10,872 7,995 569 <b>40,807</b>	
ALL OTHER OFFENSES FORGERY FRAUD AND NSF CHECKS SEX OFFENSES, FELONIES SEX OFFENSES, FELONIES SEX OFFENSES, MISDEMEANORS' NON-AGGRAVATED ASSAULTS WEAPON LAWS OFFENSES AGAINST FAMILY NARCOTICS LIQUOR LAWS DRUNK/ALCOHOL/DRUGS DISORDERLY CONDUCT VAGRANCY GAMBLING DRUNK DRIVING VEHICLE/BOAT VEHICLE/BOATING LAWS VANDALISM WARRANTS RECEIVING STOLEN PROPERTY FEDERAL OFFENSES W/O MONEY FEDERAL OFFENSES W/O MONEY FEDERAL OFFENSES WITH MONEY FEDERAL OFFENSES WITH MONEY FEDERAL OFFENSES WITH MONEY FELONIES, MISCELLANEOUS MISDEMEANOR, MISCELLANEOUS	1,314 563 1,033 922 2,059 3,515 53 9,616 580 1,024 2,306 33 50 2,675 7,447 5,596 144 893 46 222 1,926 3,565 <b>45,582</b>	201 229 156 483 530 1,517 12 6,001 29 913 213 32 36 1,935 1,852 204 5,351 1,167 13 0 214 2,917 <b>24,005</b>	12 13 30 12 116 239 0 314 29 10 67 5 3 10 100 277 19 299 3 0 49 313 <b>1,920</b>	1,264 487 983 707 1,995 3,269 49 9,046 563 948 2,161 32 13 2,512 6,656 4,912 94 831 43 208 1,724 2,467 <b>40,964</b>	
NON-CRIMINAL PERSONS MISSING JUVENILE, NON-CRIMINAL COMMITMENTS MISCELLANEOUS, NON-CRIMINAL SUICIDE AND ATTEMPT MENTALLY ILL ACCIDENTS, TRAFFIC/VEH /BOAT ACCIDENTS, MISCELLANEOUS PERSONS DEAD SUB-TOTAL	4,022 116 7 4,571 381 743 6,080 146 690 <b>16,756</b>		64 324 0 18 0 0 0 0 <b>406</b>	3,828 104 4,236 366 689 4,361 88 638 <b>14,314</b>	

	PARTIC	DFFENSES CLEARED	
	ACTUAL KNOWN OFFENSES*	NUMBER CLEARED	PERCENT
TOTAL PART I OFFENSES	40,993	9,574	23.4
CRIMINAL HOMICIDE	175	59	33.7
FORCIBLE RAPE	255	149	58.4
ROBBERY	4,442	978	22.0
AGGRAVATED ASSAULT	8,329	4,588	55.1
BURGLARY °	8,258	1,275	15.4
LARCENY THEFT	10,909	1,805	16.5
GRAND THEFT AUTO	8,057	682	8.5
ÁRSON //	568	38	6.7
¢			
			DTV
	STOLEN AND		
	AMOUNT STOLEN	AMOUNT RECOVERED	PERCENT
TOTAL	\$79,607,113	\$21,365,869	26.8
CRIMINAL HOMICIDE	5,935	4,340	73.1
FORCIBLE RAPE	26,704	11,145	41.7
ROBBERY	10,103,644	3,991,124	39.5

22,718,163

15,211,556

31,541,111

49

BURGLARY

LARCENY THEFT

GRAND THEFT AUTO

Ф

Field Operations Region II 🛛 ★ 189

1,980,968

14,435,676

942,616

8.7

6.2

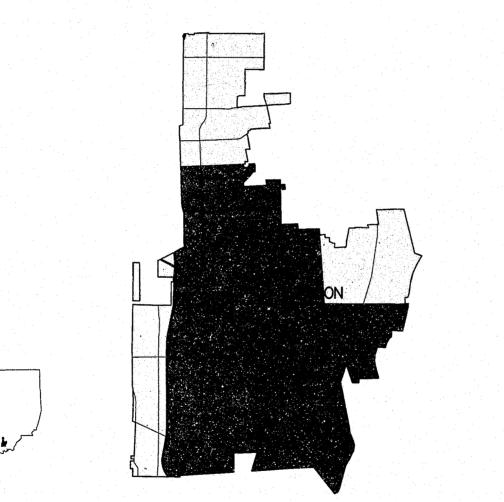
45.8

\* Unfounded not included.


14

190 \star Field Operations Region II





KEY WAP

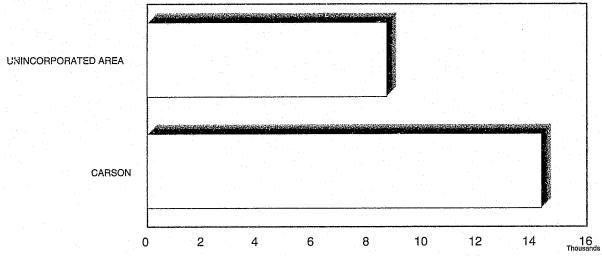


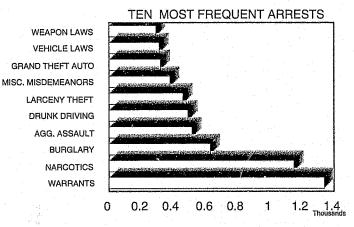
#### Carson Station Synopsis

р. 	CALENDAR YEAR 1991	CALENDAR YEAR 1992	PERCENT CHANGE	CRIME RAT <u>10,000 POPL</u> 1991	
TOTAL CASES HANDLED	22,678	23,054	2		
୍ଦ PART I OFFENSES	9,381	9,878	5	741.62	776.35
	28	23	-18	2.21	1.81
FORCIBLE RAPE	57	47	-18	4.51	3.69
ROBBERY	707	842	19	55.89	66.18
AGGRAVATED ASSAULT	1,424	1,513	6	112.58	118.91
BURGLARY	1,856	2,072	12	146.73	162.85
	3,187	3,041	-5	251.95	239.00
GRAND THEFT AUTO	2,016	2,190	9	159.38	172.12
ARSON	106	150	42	8.38	11.79
PART II OFFENSES	9,714	9,290	-4	767.95	730.13
NON-CRIMINAL CASES	3,583	3,886	8		
TOTAL ARRESTS	7,556	6,875	-9		
ADULT ARRESTS	6,596	6,108	-7		
JUVENILE ARRESTS	960	767	-20		
TOTAL CASE ASSIGNMENTS	21,377	21,144	- <b>1</b>		
STOLEN AND RECOVERED					
AMOUNT STOLEN AMOUNT RECOVERED PERCENT RECOVERED	23,447,589 4,701,549 20.1	29,367,475 6,933,951 23.6	25 47		

5	AREA IN SQUÂRE	POPULATION	CRIME RATE POPUL/ <u>PART I OF</u> I	ATION	PERCENT
	MILES	1992	د 1991	1992	CHANGE
	28.32	127,237	741.62	776.35	5
UNINCORPORATED AREA	9.08	42,834	940.04	1,017.42	8
CITY OF CARSON	19.24	84,403	641.23	654.01	2
Q	W 4				

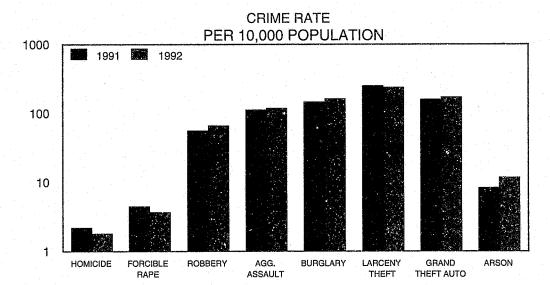
CASES HANDLED BY LOCATION





#### TEN MOST FREQUENT CASES HANDLED

PERSONS MISSING MISC. NON-CRIMINAL VANDALISM AGG. ASSAULT VEHICLE LAWS TRAFFIC ACCIDENTS NARCOTICS BURGLARY GRAND THEFT AUTO LARCENY THEFT 0 0.5 1 1.5 2 2.5 3 3.5 Thousands



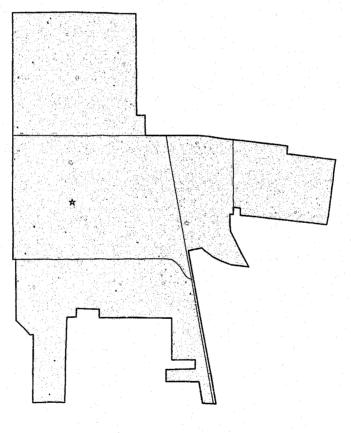
GRAND THEFT AUTO


а Т	CASES AND ARRESTS				
	CASES HANDLED	ADULTS ARRESTED	JUVENILES	CASE ASSIGNMENTS	
CALENDAR YEAR 1992	23,054	6,108	767	21,144	
CALENDAR YEAR 1991	22,678	6,596	960	21,377	
CALENDAR YEAR 1990	19,914	6,774	829	18,155	
% CHANGE 1991 TO 1992	2	-7	-20	-1	
PARTIOFFENSES		and the second	-		
CRIMINAL HOMICIDE*	23	8	4	24	
FORCIBLE RAPE*	47	15	1	47	
ROBBERY	842	157	52	833	
	1,513	441	73	1,509	
BÚRGLARY LARCENY THEFT	2,072	521 412	107 46	2,063 3,018	
	3,041 2,190	188	130	2,150	
ARSON	150	3	1	150	
SUB-TOTAL	9,878	1,745	414	9,794	
ALL OTHER OFFENSES					
FORGERY	359	19	0	337	
FRAUD AND NSF CHECKS	221	54	0	168	
SEX OFFENSES, FELONIES	220	25	. 3	202	
SEX OFFENSES, MISDEMEANORS	61	5	1	54	
NON-AGGRAVATED ASSAULTS WEAPON LAWS	370	93 253	17 36	370 616	
OFFENSES AGAINST FAMILY	656 8	253	0	7	
NARCOTICS	2,061	1,105	43	1,937	
LIQUOR LAWS	68	9	7	65	
DRUNK/ALCOHOL/DRUGS	50	25	2	47	
DISORDERLY CONDUCT	504	30	4	440	
VAGRANCY	9	3	0	8	
	3 805	3 488	1	3 741	
VEHICLE/BOATING LAWS	1,557	286	24	1,312	
VANDALISM	1,287	37	67	1,110	
WARRANTS	30	1,339	1	20	
RECEIVING STOLEN PROPERTY	146	198	42	129	
FEDERAL OFFENSES W/O MONEY	2	2	0	2	
FEDERAL OFFENSES WITH MONEY	34	0	0	30	
FELONIES, MISCELLANEOUS MISDEMEANOR, MISCELLANEOUS	412 427	42 344	10 33	362 380	
SUB-TOTAL	9,290	4,363	292	8,340	
NON-CRIMINAL					
PERSONS MISSING	862	0	4	751	
JUVENILE, NON-CRIMINAL	18	o	52	15	
COMMITMENTS	1	0	0	1	
MISCELLANEOUS, NON-CRIMINAL	919	0	5	822	
SUICIDE AND ATTEMPT	96	0	0	88	
	163	0	0	143	
ACCIDENTS, TRAFFIC/VEH./BOAT ACCIDENTS, MISCELLANEOUS	1,633 28	0	0	1,030 22	
PERSONS DEAD	166	0	0	138	
SUB-TOTAL	3,886	0	61	3,010	

c ···· q	UNINCORPORATED CITY OF CARSON					SON
	CASES	ADULTS ARRESTED	JUVENILES ARRESTED	CASES HANDLED	ADULTS ARRESTED	JUVENILES ARRESTED
CALENDAR YEAR 1992	8,712	2,966	339	14,342	3,142	428
CALENDAR YEAR 1991	8,889	2,995	361	13,789	3,601	599
CALENDAR YEAR 1990	8,186	3,095	320	11,728	3,679	509
% CHANGE 1991 TO 1992	-2	-1	-6	4	-13	-29
PARTIOFFENSES		· · · · · · · · · · · · · · · · · · ·				
그는 그가 가장 가장 집에 가장 감독 감독 성격 것이다. 이 지원 것은 것을 다 있는 것이다.		-	~			
CRIMINAL HOMICIDE*	10	5	2	13	3	2
FORCIBLE RAPE*	17	3	0	30	12	1
ROBBERY	452	84	30	390	73	22
AGGRAVATED ASSAULT*	652	190	23	861	251	50
BURGLARY	954	301	58	1,118	220	49
LARCENY THEFT	1,249	159	14	1,792	253	32
GRAND THEFT AUTO	937	106	56	1,253	82	74
ARSON	87	2	. 0	63	1	1
SUB-TOTAL	4,358	850	183	5,520	895	231
ALL OTHER OFFENSES						
FORGERY	176	7	0	183	12	0
FRAUD AND NSF CHECKS	66	29	0	155	25	0
SEX OFFENSES, FELONIES	62	5	1	158	20	2
SEX OFFENSES, MISDEMEANORS	23	3	. 1	38	2	ō
NON-AGGRAVATED ASSAULTS	140	40	6	230	53	11
WEAPON LAWS	363	150	25	293	103	11
OFFENSES AGAINST FAMILY	6	150	25	293	103	0
		701	Ŭ	770	404	25
NARCOTICS	1,291		18			
	28	4	1	40	5	6
DRUNK/ALCOHOL/DRUGS	18	10	0	32	15	2
DISORDERLY CONDUCT	177	13	0	327	17	4
VAGRANCY	7	3	· · · O	2	0	0
GAMBLING	2	0	0.	1	3	1
DRUNK DRIVING VEHICLE/BOAT	101	78	0	704	410	1
VEHICLE/BOATING LAWS	232	128	16	1,325	158	8
VANDALISM	412	16	26	875	21	41
WARRANTS	14	618	0	16	721	1
RECEIVING STOLEN PROPERTY	81	127	29	65	71	13
FEDERAL OFFENSES W/O MONEY	0	1	0	2	-	0
FEDERAL OFFENSES WITH MONEY	16	0	Ő	18	0	0
FELONIES, MIS©ELLANEOUS	190	19	· · · · · · · · · · · · · · · · · · ·	222	23	6
MISDEMEANOR, MISCELLANEOUS	190	162	13	237	182	20
SUB-TOTAL	3,595	2,116	140	5,695	2,247	152
NON-CRIMINAL	-,					
방법 그 방법에서는 것이 같아요. 것은 동안에서 한 것에서 가지 않는 그는 방법에서 물건 것 같아요. 것을 같이					<b>_</b>	
PERSONS MISSING	287	0	0	575	0	4
JUVENILE, NON-CRIMINAL	3	0	14	15	0	38
COMMITMENTS	0	0	0	1	0	0
MISCELLANEOUS, NON-CRIMINAL	254	0	2	665	0	3
SUICIDE AND ATTEMPT	28	0	0	68	0	0
MENTALLY ILL	62	0	0	101	0	0
ACCIDENTS, TRAFFIC/VEH./BOAT	29	0	0	1,604	0	1 O
ACCIDENTS, MISCELLANEOUS	12	0	0	16	0	0
PERSONS DEAD	84	0	n Ö	82	0	0
SUB-TOTAL		Ő	16	3,127		45
JUDTIVIAL	159	U	10	J, 121	U	40

\$	PART I OFFENSES CLEARED						
ACTUAL KNOWN OFFENSES	STATION TOTAL	UNINCORPORATED	CITY OF CARSON		n		
TOTAL PART I OFFENSES	9,851	4,344	5,507				
NUMBER CLEARED	1,878	830	1,048				
PERCENT CLEARED	19.1	19.1	19.0	1			
CRIMINAL HOMICIDE	23	10	13				
NUMBER CLEARED	7	1	6				
PERCENT CLEARED	30.4	10.0	46.2				
FORCIBLE RAPE	47	17	30				
NUMBER CLEARED	24	10	14				
PERCENT CLEARED	51.1	58.8	46.7				
ROBBERY	841	452	389				
NUMBER CLEARED	172	89	83				
PERCENT CLEARED	20.5	19.7	21.3				
AGGRAVATED ASSAULT	1,505	648	857				
NUMBER CLEARED	711	299	412				
PERCENT CLEARED	47.2	46.1	48.1				
BURGLARY	2,068	952	1,116				
NUMBER CLEARED	299	153	146				
PERCENT CLEARED	14.5	16.1	13.1				
LARCENY THEFT	3,032	1,243	1,789				
NUMBER CLEARED	513	200	313				
PERCENT CLEARED	16.9	16.1	17.5				
GRAND THEFT AUTO	2,186	936	1,250				
NUMBER CLEARED	144	72	72				
PERCENT CLEARED	6.6	7.7	5.8				
ARSON	149	86	63				
NUMBER CLEARED	8	6	2				
PERCENT CLEARED	5.4	7.0	3.2				
	9	STOLEN AND F	RECOVERED	PROPERTY			
	AMO	DUNT STOLEN	AMOUNTR	ECOVERED	PERCENT		
TOTAL		\$29,367,475		\$6,933,951	23.6		
CRIMINAL HOMICIDE		1,400		1,340	95.7		
FORCIBLE RAPE		6,040		5,000	82.8		
ROBBERY		4,377,169		2,592,640	59.2		
BURGLARY		7,388,484		1,106,603	15.0		
LARCENY THEFT		7,224,474		394,344	5.		
GRAND THEFT AUTO		10,369,908		2,834,024	27.3		

# FIRESTONE Station



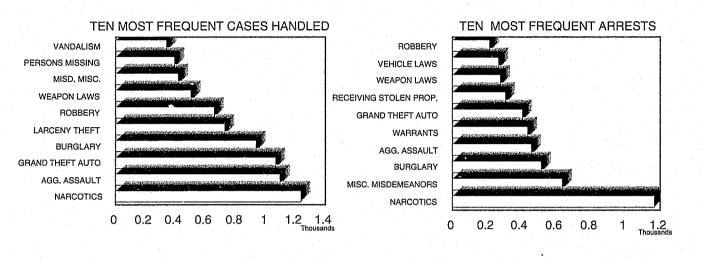


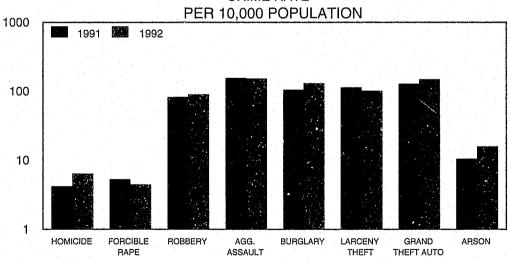




Synopsis

	CALENDAR YEAR 1991	CALENDAR YEAR 7 1992		CRIME RA 10,000 POP 1991	요즘 문화가 가지 않는 것 같아. 것 같아. 가지 않는 것 같아. 말 하는 것 같아.
TOTAL CASES HANDLED	9,245	9,576	4		
PARTIOFFENSES	4,326	4,666	8	601.93	647.23
CRIMINAL HOMICIDE	30	46	53	4.17	6.36
FORCIBLE RAPE	38	32	-16	5.29	4.44
ROBBERY	591	646	9	82.23	89.61
AGGRAVATED ASSAULT	1,113	1,097	-1	154.87	152.17
BURGLARY	752	936	24	104.63	129.83
LARCENY THEFT GRAND THEFT AUTO	811 916	727	-10	112.84	100.84
ARSON	75	1,068 114	17 52	127.45 10.44	148.14 15.81
PART II OFFENSES	3,974	4,002	1	<b>552.95</b>	555.12
р				· · · · ·	
NON-CRIMINAL CASES	945	908	-4		
TOTAL ARRESTS	5,346	5,465	2		
ADULT ARRESTS	4,257	4,502	6		
JUVENILE ARRESTS	1,089	963	-12		
TOTAL CASE ASSIGNMENTS	9,098	9,337	3		
STOLEN AND RECOVERED					
AMOUNT STOLEN	3,623,735	7,540,822	108		
AMOUNT RECOVERED	945,279	1,381,069	46		
PERCENT RECOVERED	26.1	18.3		-	and the state of the state
с.	AREA ÎN SQUARE	POPULATION	CRIME RATE POPUL <u>PART I OF</u>	ATION	PERCENT
	MILES	1992 -	• 1991	1992	CHANGE
TOTAL AREA	4.17	72,092	601.93	647.23	8
۰ م					
α, α, α,					
ου			, 		



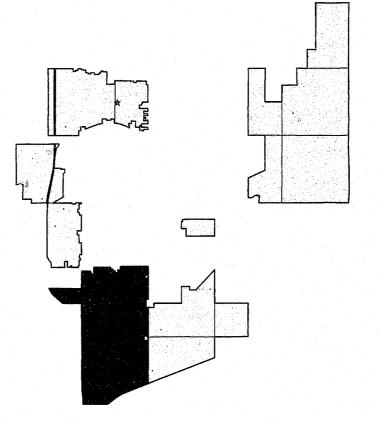



CRIME RATE

	CASES AND ARRESTS				
	CASES HANDLED	ADULTS ARRESTED	JUVENILES ARRESTED	CASE ASSIGNMENTS	
CALENDAR YEAR 1992	9,576	4,502	963	9,337	
CALENDAR YEAR 1991	9,245	4,257	1,089	9,098	
CALENDAR YEAR 1990 "	9,832	5,100	1,055	9,182	
% CHANGE_1991 TO 1992	4	6	-12	3	
PARTIOFFENSES					
CRIMINAL HOMICIDE*	46	14	2	46	
FORCIBLE RAPE*	32	11	1	32	
ROBBERY	646	147	67	646	
AGGRAVATĘD ASSAULT*	1,097	389	67	1,090	
BURGLARY	936	396	118	936 725	
LARCENY THEFT GRAND THEFT AUTO	727 1,068	87 273	23 131	1,068	
ARSON	114	273	101	114	
SUB-TOTAL	4,666	1,323	410	4,657	
ALL OTHER OFFENSES	· · · ·			an and a second and a second	
FORGERY	99	4	2	99	
FRAUD AND NSF CHECKS	14	34	0	14	
SEX OFFENSES, FELONIES	151	25	15	134	
SEX OFFENSES, MISDEMEANORS	42	2	. 1	42	
NON-AGGRAVATED ASSAULTS	165	47	14	165	
WEAPON LAWS OFFENSES AGAINST FAMILY	500 4	239	37 0	488 4	
NARCOTICS	1,237	1,087	80	1,205	
LIQUOR LAWS	64	5	7	63	
DRUNK/ALCOHOL/DRUGS	48	47	1	47	
DISORDERLY CONDUCT	115	22	17	105	
VAGRANCY	4	1	0	4	
GAMBLING	2	0	0	2 122	
DRUNK DRIVING VEHICLE/ROAT	128 338	150 244	1 22	334	
VANDALISM	338	244	72	322	
WARRANTS	14	429	6	12	
RECEIVING STOLEN PROPERTY	153	240	66	149	
FEDERAL OFFENSES W/O MONEY	5	2	0	5	
FEDERAL OFFENSES WITH MONEY	22	0	0	20	
FELONIES, MISCELLANEOUS	144	41	20	139	
MISDEMEANOR, MISCELLANEOUS SUB-TOTAL	415 <b>4.002</b>	533 <b>3,179</b>	104 <b>465</b>	367 <b>3,842</b>	
NON-CRIMINAL					
PERSONS MISSING	390	0	37	382	
JUVENILE, NON-CRIMINAL	32	ol	49	26	
COMMITMENTS	0	õ	ů O	0	
MISCELLANEOUS, NON-CRIMINAL	280	0	2	262	
SUICIDE AND ATTEMPT	34	0	0	33	
MENTALLY ILL	36	0	0	36	
ACCIDENTS, TRAFFIC/VEH./BOAT	42	0	0	8	
ACCIDENTS, MISCELLANEOUS PERSONS DEAD	8	0	0	7 84	
SUB-TOTAL	908	0	88	838	

		PART	I OFFENSES CLEARED	1
ACTUAL KNOWN OFFENSES	STATION TOTAL		5 	
TOTAL PART I OFFENSES NUMBER CLEARED PERCENT CLEARED	<b>4,659</b> 1,399 30.0	<b>4</b> " <b>659</b> 1,399 30.0		
CRIMINAL HOMICIDE NUMBER CLEARED PERCENT CLEARED	<b>43</b> 15 34.9	<b>43</b> 15 34.9		
FORCIBLE RAPE NUMBER CLEARED PERCENT CLEARED	<b>32</b> 21 65.6	<b>32</b> 21 65.6		
ROBBERY NUMBER CLEARED	<b>646</b> 160 24.8	<b>646</b> 160 24.8		
AGGRAVATED ASSAULT NUMBER CLEARED PERCENT CLEARED	<b>1,095</b> 711 64.9	<b>1,095</b> 711 64.9		
BURGLARY NUMBER CLEARED PERCENT <sup>®</sup> CLEARED	<b>936</b> 235 25.1	<b>936</b> 235 25.1		
LARCENY THEFT NUMBER-CLEARED PERCENT CLEARED	<b>725</b> 158 21.8	<b>725</b> 158 21.8		
GRAND THEFT AUTO NUMBER CLEARED PERCENT CLEARED	<b>1,068</b> 90 8.4	<b>1,068</b> 90 8.4		
	<b>114</b> 9 7.9	<b>114</b> 9 7.9		
а А. С.	AMC	STOLEN AND F		PERCENT
G3 TOTAL CRIMINAL HOMICIDE FORCIBLE RAPE ROBBERY		<b>\$7,540,822</b> 0 81 777,752	<b>\$1,381,069</b> 0 0 187,128	<b>18.3</b> 0.0 0.0 24.1
BURGLARY C A LARCENY THEFT GRAND THEFT AUTO		4,070,734 493,737 2,198,518	96,353 88,270 1,009,318	2.4 17.9 45.9









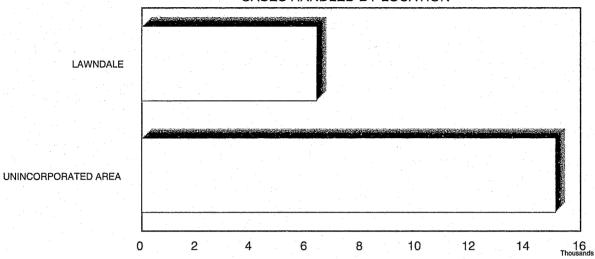


#### Lennox Station Synopsis

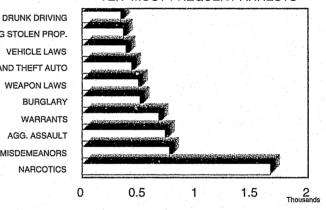
	GALENDAR YEAR 1991	CALENDAR YEAR 1992	PERCENT	CRIME RAT <u>10.000 POPU</u> 1991	
TOTAL CASES HANDLED	22,314	21,492	-4	<u></u>	
PART I OFFENSES	8,190	8,223	0	728.84	737.35
CRIMINAL HOMICIDE	48	56	17	4.27	5.02
FORCIBLE RAPE	70	56	-20	6.23	5.02
ROBBERY	1,027	1,046	2	91.39	93.79
AGGRAVATED ASSAULT	2,124	2,158	2	189.02	193.51
BURGLARY	1,508	1,579	5	134.20	141.59
LARCENY THEFT	1,810	1,690	-7	161.07	151.54
GRAND THEFT AUTO:	1,485	1,519	2	132.15	136.21
ARSON	118	119	1	10.50	10.67
PART II OFFENSES	11,628	10,232	-12	1,034.79	917.50
NON-CRIMINAL CASES	2,496	3,037	22		
TOTAL ARRESTS	8,009	7,891	-1		
ADULT ARRESTS	6,955	6,867	-1		
JUVENILE ARRESTS	1,054	1,024	-3		
TOTAL CASE ASSIGNMENTS	21,730	20,568	-5		
STOLEN AND RECOVERED					
AMOUNT STOLEN	8,548,677	10,996,494	29		
AMOUNT RECOVERED	3,097,960	3,055,143	-1		
PERCENT RECOVERED	36.2	27.8			

	AREA IN SQUARE	POPULATION	- CRIME RALE PE POPULAT <u>PART LOFE</u>	ON	PERCENT
and the second	MILES	1992	1991	1992	CHANGE
TOTAL AREA	8.04	111,521	728.84	737.35	1
UNINCORPORATED AREA	6.11	83,776	749.06	763.46	2
CITY OF LAWNDALE	1.93	27,745	665.91	658.50	-1

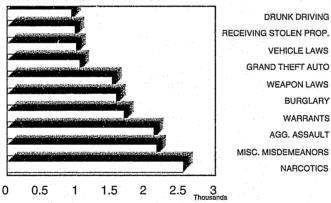
CASES HANDLED BY LOCATION



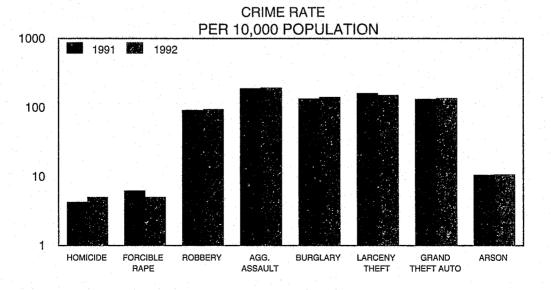
TEN MOST FREQUENT ARRESTS



TEN MOST FREQUENT CASES HANDLED



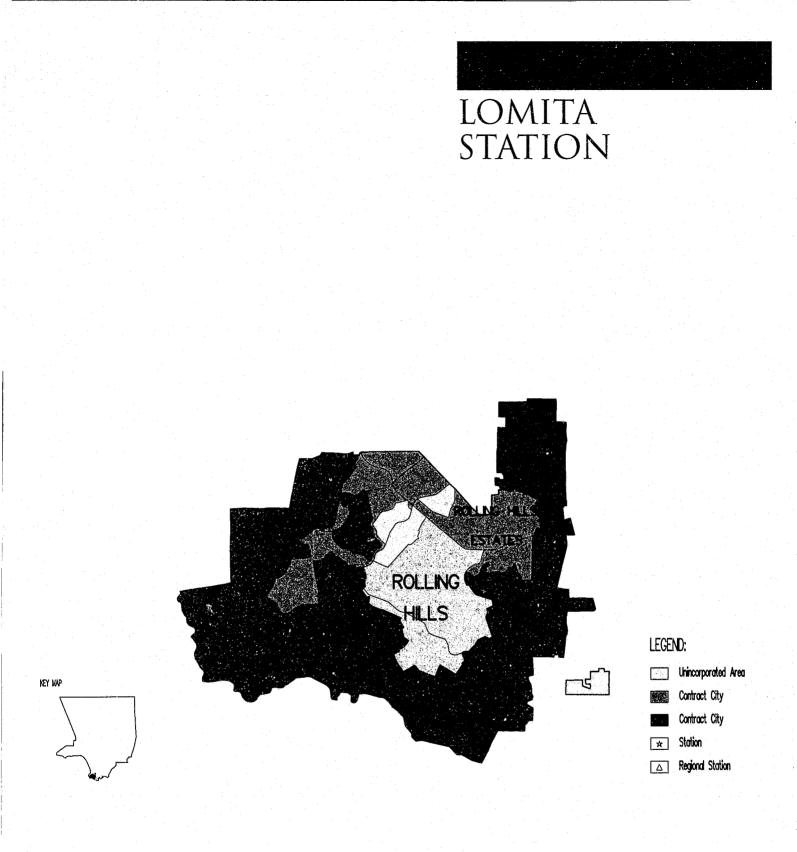
VANDALISM WEAPON LAWS TRAFFIC ACCIDENTS ROBBERY GRAND THEFT AUTO BURGLARY LARCENY THEFT VEHICLE LAWS AGG. ASSAULT NARCOTICS



	CASES AND ARRESTS				
	CASES HANDLED	ADULTS ARRESTED	JUVENILES ARRESTED	CASE ASSIGNMENTS	
CALENDAR YEAR 1992 CALENDAR YEAR 1991 CALENDAR YEAR 1990 % CHANGE 1991 TO 1992	<b>21,492</b> 22,314 21,688 -4	<b>6,867</b> 6,955 6,620 -1	<b>1,024</b> 1,054 1,059 -3	<b>20,568</b> 21,730 20,233 -5	
PART I OFFENSES CRIMINAL HOMICIDE* FORCIBLE RAPE* ROBBERY AGGRAVATED ASSAULT* BURGLARY LARCENY THEFT GRAND THEFT AUTO ARSON	56 56 1,046 2,158 1,579 1,690 1,519 119 <b>8,223</b>	35 18 240 647 410 190 300 6 <b>1,846</b>	4 1 81 84 100 64 136 3 <b>473</b>	56 56 1,045 2,157 1,578 1,688 1,501 118 <b>8,199</b>	
ALL OTHER OFFENSES FORGERY FRAUD AND NSF CHECKS SEX OFFENSES, FELONIES SEX OFFENSES, MISDEMEANORS NON-AGGRAVATED ASSAULTS WEAPON LAWS OFFENSES AGAINST FAMILY NARCOTICS LIQUOR LAWS DRUNK/ALCOHOL/DRUGS DISORDERLY CONDUCT VAGRANCY GAMBLING DRUNK DRIVING VEHICLE/BOAT VEHICLE/BOATING LAWS VANDALISM WARRANTS RECEIVING STOLEN PROPERTY FEDERAL OFFENSES W/O MONEY FEDERAL OFFENSES W/O MONEY FEDERAL OFFENSES WITH MONEY FEDERAL OFFENSES WITH MONEY FELONIES, MISCELLANEOUS MISDEMEANOR, MISCELLANEOUS SUB-TOTAL	258 98 305 179 434 977 6 2,539 337 185 312 3 24 399 2,119 926 37 156 3 29 347 559 <b>10,232</b>	14 51 50 71 107 422 2 1,589 4 142 58 10 19 339 358 60 672 300 6 0 46 701 <b>5,021</b>	0 6 4 1 28 73 0 76 7 3 13 5 0 7 3 13 5 0 1 29 47 3 63 0 0 6 8 4 <b>3</b> 3	255 91 298 90 434 959 6 2,467 330 181 298 3 3 5 385 1,936 887 34 152 3 28 337 535 <b>9,714</b>	
NON-CRIMINAL PERSONS MISSING JUVENILE, NON-CRIMINAL COMMITMENTS MISCELLANEOUS, NON-CRIMINAL SUICIDE AND ATTEMPT MENTALLY ILL ACCIDENTS, TRAFFIC/VEH./BOAT ACCIDENTS, MISCELLANEOUS PERSONS DEAD SUB-TOTAL	870 27 1 748 68 151 998 24 150 <b>3,037</b>	0 0 0 0 0 0 0 0 0 0 0 0 0 0	7 107 0 4 0 0 0 0 0 <b>118</b>	857 27 1 713 67 147 682 14 147 <b>2,655</b>	

	UNINCORPORATED			CITY OF LAWNDALE		
	CASES HANDLED	ADULTS ARRESTED	JUVENILES ARRESTED	CASES HANDLED	ADULTS ARRESTED	JUVENILES
CALENDAR YEAR 1992	15,082	5,619	857	6,410	1,248	167
CALENDAR YEAR 1991	16,367	5,781	886	5,947	1,174	168
CALENDAR YEAR 1990	15,718	5,234	885	5,970	1,386	174
% CHANGE 1991 TO 1992	-8	-3	-3	3,870	1,500	-1
PART I OFFENSES		· · · · ·				
CRIMINAL HOMICIDE*	50	30	4	6	5	0
FORCIBLE RAPE*	49	16	1	7	2	0
ROBBERY	841	202	71	205	38	10
AGGRAVATED ASSAULT*	1,801	533	70	357	114	14
BURGLARY	1,186	353	80	393	57	20
LARCENY THEFT	1,206	149	57	484	41	7
GRAND THEFT AUTO	1,160	260	116	359	40	20
ARSON	103	200	3	16	40	0
SUB-TOTAL	6,396	1,549	402	1,827	297	71
ALL OTHER OFFENSES						
FORGERY	110	10	0	148	4	0
FRAUD AND NSF CHECKS	64	28	0	34	23	6
SEX OFFENSES, FELONIES	235	37	4	70	13	.0
SEX OFFENSES, MISDEMEANORS	172	70		70	1	0
NON-AGGRAVATED ASSAULTS	343	81	20	91	26	8
WEAPON LAWS	834	367	55	143	20 55	18
OFFENSES AGAINST FAMILY	5	2	0	140	0	0
[사람님 같은 그 것 같은 것 같은 것 같이 나라는 것 같아. 아름이 있는 것 같아. 아름다. 것 같아.	2,197	1,394	69	342	195	7
INARCOTICS	323	1,394	7	14	195	0
DRUNK/ALCOHOL/DRUGS	134	106	3	51	36	0
DISORDERLY CONDUCT	211	48	8	101	10	-
는 가슴 가슴 가슴 가슴 가슴 가슴 가슴 가슴을 다른 것이라. 가슴가 있는 것이라 가슴	[ ]	40				5
VAGRANCY	3	-	4	0	4	
	24	19	0	0	0	0
DRUNK DRIVING VEHICLE/BOAT	134	166	1	265	173	0
VEHICLE/BOATING LAWS	746	234	24	1,373	124	5
VANDALISM	633	51	31	293	9	16
WARRANTS	28	498	3	9	174	0
RECEIVING STOLEN PROPERTY	134	270	62	22	30	1
FEDERAL OFFENSES W/O MONEY	3	2	0		4	0
FEDERAL OFFENSES WITH MONEY	20	0	0	9	0	0
FELONIES, MISCELLANEOUS	256	36	3	91	10	3
MISDEMEANOR, MISCELLANEOUS SUB-TOTAL	472 <b>7,081</b>	642 <b>4,070</b>	62 <b>357</b>	87 <b>3,151</b>	59 <b>951</b>	6 76
	7,001	-7,070		0,101		70
NON-CRIMINAL						
PERSONS MISSING	641	0	6	229	0	1
JUVENILE, NON-CRIMINAL	22	0	88	5	. 0	19
	1	0	0	0	0	0
MISCELLANEOUS, NON-CRIMINAL	579	0	4	169	0	0
SUICIDE AND ATTEMPT	55	Ð	0	13	0	0
MENTALLY ILL	119	0	0	32	0	. 0
AÇCIDENTS, TRAFFIC/VEH./BOAT	58	0	0	940	0	0
AČCIDENTS, MISCELLANEOUS	6	0	0	18	0	0
PERSONS DEAD	124	0	0	26	0	0
SUB-TOTAL	1,605	0	98	1,432	0	20

	PART I OFFENSES CLEARED					
ACTUAL KNOWN OFFENSES	STATION TOTAL	UNINCORPORATED	CITY OF LAWNDALE			
TOTAL PART I OFFENSES	8,190	6,371	1,819			
NUMBER CLEARED	2,237	1,823	414			
PERCENT CLEARED	27.3	28.6	22.8			
CRIMINAL HOMICIDE	53	47	6			
NUMBER CLEARED	19	15	4			
PERCENT CLEARED	35.8	31.9	66.7			
FORCIBLE RAPE	56	49	7			
NUMBER CLEARED	36	34	2			
PERCENT CLEARED	64.3	69.4	28.6			
ROBBERY	1,045	840	205		ana Ang ang ang ang ang ang ang ang ang ang a	
NUMBER CLEARED	233	188	45			
PERCENT CLEARED	22.3	22.4	22.0			
AGGRAVATED ASSAULT	2,149	1,795	354			
NUMBER CLEARED	1,245	1,015	230			
PERCENT CLEARED	57.9	56.5	65.0			
BURGLARY	1,574	1,181	393			
NUMBER CLEARED	264	212	52			
PERCENT CLEARED	16.8	18.0	13.2			
LARCENY THEFT	1,681	1,201	480			
• NUMBER OLEARED	320	263	57			
PERCENT CLEARED	19.0	21.9	11.9			
GRAND THEFT AUTO	1,513	1,155	358			
NUMBER CLEARED	112	89	23			
PERCENT CLEARED	7.4	7.7	6.4			
ARSON	119	103	16			
NUMBER CLEARED	8	7	1			
PERCENT CLEARED	6.7	6.8	6.3		Statute and the state of the state of the	
		STOLEN AND F	RECOVERED	PROPERTY	( <b>2</b>	
	.AMC	UNT STOLEN	AMOUNT R	ECOVERED	PERCENT	
TOTAL		\$10,996,494		\$3,055,143	27.8	
CRIMINAL HOMICIDE		0		0	0.0	
FORCIBLE RAPE		12,176		145	1.2	
ROBBERY		1,243,999		487,037	39.2	
		4,660,248		58,709	1.3	
LARCENY THEFT GRAND TREFT AUTO		1,011,598 4,068,473		32,242 2,477,010	3.2	
	0.j	4,008,473	······	2,477,010	60.9	

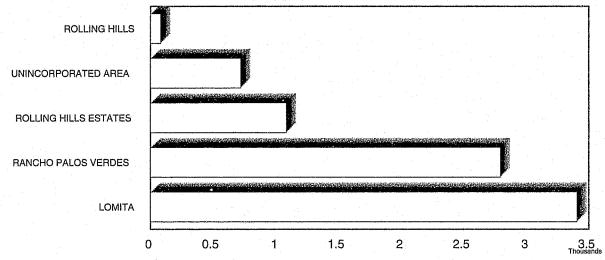


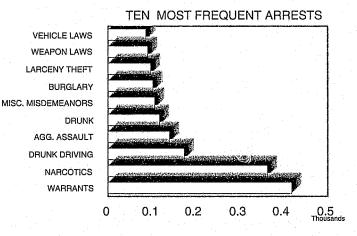
#### Lomita Station Synopsis

а а	CALENDAR	(CALENDĂR <sup>°</sup>		CRIME RATE PER 10,000 POPULATION		
	YEAR 1991	YEAR 1992⊧	PERCENT CHANGE	1991	1992	
TOTAL CASES HANDLED	7,916	8,078	2			
ő G						
PART I OFFENSES	2,227	2,439	10	297.82	326.58	
CRIMINAL HOMICIDE	1	2	100	0.13	0.27	
FORCIBLE RAPE	14	9	-36	1.87	1.21	
ROBBERY	117	88	-25	15.65	11.78	
AGGRAVATED ASSAULT	315	405	29	42.13	54.23	
BURGLARY	546	607	11	73.02	81.28	
LARCENY THEFT	949	991	4	126.91	132.69	
GRAND THEFT AUTO	270	324	20	36.11	43.38	
ARSON	15	13	-13	2.01	1.74	
PART II OFFENSES	4,118	3,833	-7	550.71	513.24	
NON-CRIMINAL CASES	1,571	1,806	15			
TOTAL ARRESTS	1,843	1,961	6			
ADULT ARRESTS	1,624	1,734	7			
JUVENILE ARRESTS	219	227	4			
TOTAL CASE ASSIGNMENTS	7,728	7,689	-1			
STOLEN AND RECOVERED PROPERTY						
AMOUNT STOLEN	3,784,552	3,581,169	-5			
AMOUNT RECOVERED	754,734	1,263,287	67			
PERCENT RECOVERED	19.9	35.3			·	
			CRIME RATE			
		POPULATION	POPUL <u>PART I OF</u>		PEDÁENT	
	SQUARE MILES	1,992	1991	1992	PERCENT CHANGE	
TOTAL AREA	22.75	74,683	297.82	326.58	10	
	0.98	4,095	542.33	757.02	40	
CITY OF LOMITA	1.89	19,521	406.56	472.31	16	
CITY OF RANCHO PALOS VERDES	13.44	41,365	224.68	218.30	-3	
CITY OF ROLLING HILLS	2.99	1,854	85.52	102.48	20	
CITY OF ROLLING HILLS ESTATES	3.45	7,848	341.51	363.15	6	

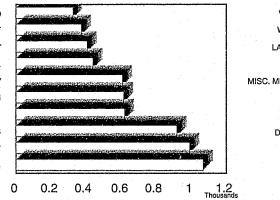
#### **Lomita Station**

CASES HANDLED BY LOCATION

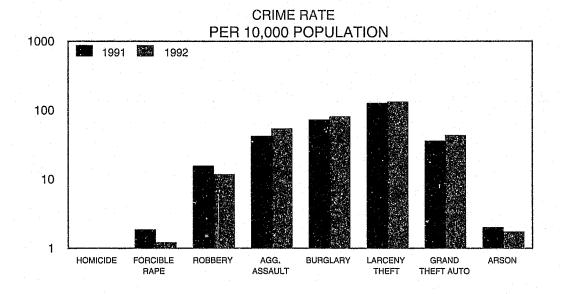




#### TEN MOST FREQUENT CASES HANDLED



GRAND THEFT AUTO DISORDERLY CONDUCT AGG. ASSAULT MISC. NON-CRIMINAL BURGLARY VANDALISM NARCOTICS TRAFFIC ACCIDENTS LARCENY THEFT VEHICLE LAWS



### **Lomita Station**

	CASES AND ARRESTS					
5 	CASES HANDLED	ADULTS ARRESTED	JUVENILES	CASE ASSIGNMENTS		
CALENDAR YEAR 1992	8,078	1,734	227	7,689		
CALENDAR YEAR 1991	7,916	1,624	219	7,728		
CALENDAR YEAR 1990	6,859	1,720	229	6,227		
% CHANGE 1991 TO 1992 8' 0	2	7	4	-1		
PART I OFFENSES	·	10 <sup></sup>				
CRIMINAL HOMICIDE*	2	3	o	2		
FORCIBLE RAPE*	9	1	Ö	9		
ROBBERY	88	15	5	88		
AGGRAVATED ASSAULT*	405	133	7	403		
BURGLARY	607	74	28	603		
LARCENY THEFT	991	72	25	988		
GRAND THEFT AUTO	324	52	17	323		
ARSON	13	2	1	13		
SUB-TOTAL	2,439	352	83	2,429		
ALL OTHER OFFENSES	100					
FORGERY	100	8	0	96		
FRAUD AND NSF CHECKS	39	12	1	38		
SEX OFFENSES, FELONIES	48 51	14		46 51		
SEX OFFENSES, MISDEMEANORS	145	24	15	143		
WEAPON LAWS	128	81	9	143		
OFEENSES AGAINST FAMILY	9	1	0	8		
NARCOTICS	619	342	21	605		
LIQUOR LAWS	6	2	4	6		
DRUNK/ALCOHOL/DRUGS	101	116	1	98		
DISORDERLY CONDUCT	372	15	8	361		
VAGRANCY	0	0	0	0		
GAMBLING	1	1	0	0		
RUNK DRIVING VEHICLE/BÓAT	172	171	. 3	168		
VEHICLE/BOATING LAWS	1,068	81	5	1,019		
VANDALISM	614	13	6	603		
WARRANTS	11	416	2	8		
RECEIVING STOLEN PROPERTY	9	16	1	7		
FEDERAL OFFENSES W/O MONEY	8	1	0	8		
EEDERAL OFFENSES WITH MONEY	18	0	0	18		
FELONIES, MISCELLANEOUS	138	3	2	134		
MISDEMEANOR, MISCELLANEOUS SUB-TOTAL	176 <b>3,833</b>	64 <b>1,382</b>	42 <b>121</b>	174 <b>3,713</b>		
		.,002				
			-	~ / ~		
	248	0	5	247		
JUVENILE, NON-CRIMINAL	4	0	18 0	4		
COMMITMENTS MISCELLANEOUS, NON-CRIMINAL	438	0	0	426		
	438		0	420		
MENTALLY ILL	48 58		0	40 57		
ACCIDENTS, TRAFFIC/VEH./BOAT	918		o	684		
ACCIDENTS, MISCELLANEOUS	20		0	12		
PERSONS DEAD	72	ol	ol	69		
SUB-TOTAL	1,806	ŏ	23	1,547		

This page left intentionally blank.

9 				CITY OF LOMITA		
	CASES HANDLED	ADULTS ARRESTED	JUVENILES ARRESTED	CASES HANDLED	ADULTS ARRESTED	JUVENILES ARRESTED
CALENDAR YEAR 1992	718	200	26	3,406	986	86
CALENDAR YEAR 1991	569	167	11	3,332	949	124
CALENDAR YEAR 1990	564	163	43	2,917	983	105
% CHANGE 1991 TO 1992	26	20	136	2	4	-31
PART   OFFENSES						
CRIMINAL HOMICIDE*	0	0	0	1	2	0
FORCIBLE RAPE*	1	0	0	6	- 1	0
ROBBERY	10	3	1	50	5	3
AGGRAVATED ASSAULT*	69	18	2	231	86	5
BURGLARY	65	16	1	215	30	16
LARCENY, THEFT	116	7	0	285	25	4
GRAND THEFT AUTO ARSON	49	13	2	131	24	7
SUB-TOTAL		57	6	922	174	35
ALL OTHER OFFENSES						
FORGERY	4	0	0	46	5	0
FRAUD AND NSF CHECKS	3	1	0	40	7	0
SEX OFFENSES, FELONIES	8	1	Ŭ,	13	8	0
SEX OFFENSES, MISDEMEANORS	2	0	0	13	0	0
NON-AGGRAVATED ASSAULTS	20	4	1	67	15	7
WEAPON LAWS	9	6	1	76	48	5
OFFENSES AGAINST FAMILY	0	0	0	6	0	0
NARCOTICS LIQUOR LAWS	58 0	35 0	1	383 3	229 1	2
DRUNK/ALCOHOL/DRUGS	10	8	0	69	84	1
DISORDERLY CONDUCT	27	2	1	143	9	6
VAGRANCY	0	0	0	0	0	0
GAMBLING	0	0	0	0	0	0
DRUNK DRIVING VEHICLE/BOAT	7	9	0	101	96	1
VEHICLE/BOATING LAWS	78 52	9	1	542 193	37 5	1
WARRANTS	52	52	2	193	232	0
RECEIVING STOLEN PROPERTY		4	Ō	5	10	1
FEDERAL OFFENSES W/O MONEY	Ó	0	0	0	1	0
FEDERAL OFFENSES WITH MONEY	0	0	0	6	0	0
FELONIES, MISCELLANEOUS	10	1	0	70	2	2
MISDEMEANOR, MISCELLANEOUS SUB-TOTAL	19 <b>309</b>	10 <b>143</b>	9 18	77 1,829	23 <b>812</b>	12 <b>40</b>
	505			1,029	012	
NON-CRIMINAL						
PERSONS MISSING	20	0	0	87	0	3
JUVENILE, NON-CRIMINAL	0	0	2	0	0	8
MISCELLANEOUS, NON-CRIMINAL	39	0	0	179	o	0
SUICIDE AND ATTEMPT	5	0	0	11	0	0
MENTALLY ILL	9	0	0	29	Ō	Ō
ACCIDENTS, TRAFFIC/VEH./BOAT	11	0	0	327	0	0
ACCIDENTS, MISCELLANEOUS	2	0	0	6	0	0
PERSONS DEAD	13	0	0	16	0	0
SUB-TOTAL	99	0	2	655	0	11

(continued)

а	CITY OF			CITY OF		
С.	RANCHO PALOS VERDES			ROLLING HILLS		
	CASES	ADULTS	JUVENILES	CASES	ADULTS	JUVENILES
	HANDLED	ARRESTED	ARRESTED	HANDLED	ARRESTED.	ARRESTED
CALENDAR YEAR 1992	<b>2,793</b>	<b>415</b>	<b>70</b>	<b>80</b>	<b>4</b>	<b>1</b>
CALENDAR YEAR 1991	2,983	401	67	90	4	0
CALENDAR YEAR 1990	2,369	409	54	72	11	3
% CHANGE 1991 TO 1992	-6	3	4	-11	0	
PART I OFFENSES CRIMINAL HOMICIDE* FORCIBLE RAPE* ROBBERY AGGRAVATED ASSAULT* BURGLARY LARCENY THEFT GRAND THEFT AUTO ARSON SUB-TOTAL	1 20 76 251 430 115 8 <b>903</b>	1 0 5 21 20 15 12 1 <b>75</b>	0 0 1 0 5 12 6 0 <b>24</b>	0 0 4 8 6 1 0 <b>19</b>	0 0 1 0 0 0 0 <b>1</b>	0 0 0 0 0 0 0 0 0
ALL OTHER OFFENSES FORGERY FRAUD AND NSF CHECKS SEX OFFENSES, FELONIES SEX OFFENSES, MISDEMEANORS NON-AGGRAVATED ASSAULTS WEAPON LAWS OFFENSES AGAINST FAMILY NARCOTICS LIQUOR LAWS DRUNK/ALCOHOL/DRUGS DISORDERLY CONDUCT VAGRANCY GAMBLING DRUNK DRIVING VEHICLE/BOAT VEHICLE/BOATING LAWS VANDALISM WARRANTS RECEIVING STOLEN PROPERTY FEDERAL OFFENSES W/O MONEY FEDERAL OFFENSES W/O MONEY FEDERAL OFFENSES WITH MONEY FELONIES, MISCELLANEOUS MISDEMEANOR, MISCELLANEOUS	20 16 25 20 39 32 1 148 3 18 158 0 0 0 44 283 295 4 2 283 295 4 2 31 58 7 31 58 <b>1,212</b>	3 1 4 1 3 20 1 7 70 1 20 2 0 0 0 0 0 49 23 7 104 23 7 104 23 7 104 23 7 104 23 7 8 40 0 0 0 29 3 <b>40</b>	0 1 1 0 7 1 0 11 3 0 0 0 0 0 0 0 0 0 0 0 0 0 0 0	1 1 2 1 2 1 2 0 0 0 0 0 1 1 0 0 0 1 1 0 0 0 0	0 0 0 0 0 1 0 0 0 0 0 0 0 0 0 0 0 0 0 0	0 0 0 0 0 0 0 0 0 0 0 0 0 0 0 0 0 0 0
NON-CRIMINAL PERSONS MISSING JUVENILE, NON-CRIMINAL COMMITMENTS MISCELLANEOUS, NON-CRIMINAL SUICIDE AND ATTEMPT MENTALLY ILL ACCIDENTS, TRAFFIC/VEH./BOAT ACCIDENTS, MISCELLANEOUS PERSONS DEAD SUB-TOTAL	109 4 0 146 24 15 336 9 35 <b>678</b>	0 0 0 0 0 0 0 0 0 0	2 7 0 0 0 0 0 0 0 9	2 0 6 1 0 5 0 0 <b>14</b>	0 0 0 0 0 0 0 0 0 0 0 0	0 0 0 0 0 0 0 0 0 0

(continued)


		CITY OF NG HILLS E		9	<b>b</b> .	1
9 	CASES	ADULTS	JUVENILES ARRESTED			
CALENDAR YEAR 1992	1,081	129	44	personali i i Selecciane di		
CALENDAR YEAR 1991	942	103	17			
CALENDAR YEAR 1990	937	154	24			
% CHANGE 1991 TO 1992	15	25	159	·		
PARTIOFFENSES						
CRIMINAL HOMICIDE*	0	0	0			
FORCIBLE RAPE*	0	0	0			
ROBBERY	8	2	0		а. Т	
AGGRAVATED ASSAULT*	25	7	0			
BURGLARY LARCENY THEFT	68 154	8 25	6 9			
GRAND THEFT AUTO	154 28	∠⊃ 3	9			
ARSON	20	0				
SUB-TOTAL	285	45	18			
ALL OTHER OFFENSES	]	· · · · · · · · · · · · · · · · · · ·			······································	
FORGERY	29	0	0			
FRAUD AND NSF CHECKS	9	3	0		-	
SEX OFFENSES, FELONIES	0	1	- O			
SEX OFFENSES, MISDEMEANORS	15	0	0			
NON-AGGRAVATED ASSAULTS	17	2	· 0			
WEAPON LAWS	10	6	2			
	2	0	0		· · · · ·	
NARCOTICS <sup>4</sup> LIQUOR LAWS	28	8	0			
DRUNK/ALCOHOL/DRUGS	4	4	0			
DISORDERLY CONDUCT	33	2	1	а. С		
VAGRANCY	0	0	0			
GAMBLING	1	1	0			
DRUNK DRIVING VEHICLE/BOAT	19	16	2			
VEHICLE/BOATING LAWS	157	11	1			
VANDALISM WARRANTS	62 0	0 28				
RECEIVING STOLEN PROPERTY	1	20	0			· ·
FEDERAL OFFENSES W/O MONEY	Ó	0				
FEDERAL OFFENSES WITH MONEY	5	0	0		· · ·	· · ·
FELONIES, MISCELLANEOUS	24	0	0			
MISDEMEANOR, MISCELLANEOUS	20	2	12			
SUB-TOTAL	436	84	25			
NON-CRIMINAL						
PERSONS MISSING	30	0	0			
	0	0	1			
COMMITMENTS MISCELLANEOUS, NON-CRIMINAL	0 68	0	0			
SUICIDE AND ATTEMPT	7 08	0	0			
MENTALLY ILL	5	0	0			
ACCIDENTS, TRAFFIC/VEH./BOAT	239	0	0			
ACCIDENTS, MISCELLANEOUS	3	0	0			1997 - 1997 - 1997 - 1997 - 1997 - 1997 - 1997 - 1997 - 1997 - 1997 - 1997 - 1997 - 1997 - 1997 - 1997 - 1997 -
PERSONS DEAD	8	0	. 0	J.		
SUB-TOTAL	360	0	<b>1</b>	(		

	PART I OFFENSES CLEARED							
ACTUAL KNOWN OFFENSES	STATION TOTAL	UNINCORPORATED	CITY OF LOMITA	<sup>20</sup> CITY OF RANCHO PALOS VERDES	CITY OF ROLLING HILLS			
TOTAL PART I OFFENSES	2,430	308	919	900	19			
NUMBER CLEARED	544	84	264		· · · · · · · · · · · · · · · · · · ·			
PERCENT CLEARED	22.4	27.3	28.7	13.9	15.8			
CRIMINAL HOMICIDE	2	0	1	1	0			
NUMBER CLEARED	2	0	1	1	· • 0			
PERCENT CLEARED	100.0	0.0	0.0	0.0	0.0			
FORCIBLE RAPE	9	1	6	2	0			
NUMBER CLEARED	7	. 1	5		· · · · 0			
PERCENT CLEARED	77.8	100.0	83.3	50.0	0.0			
ROBBERY	88	10	50	20	0			
NUMBER CLEARED	24	5	12	5	0			
PERCENT CLEARED	27.3	50.0	24.0	25.0	0.0			
AGGRAVATED ASSAULT	403	69	229	76	4			
NUMBER CLEARED	281	43	156	57	3			
PERCENT CLEARED	69.7	62.3	68.1	75.0	75.0			
BURGLARY	606	65	215	250	8			
NUMBER CLEARED	67	9	32	15	0			
PERCENT CLEARED	11.1	13.8	14.9	6.0	0.0			
LARCENY THEFT	986	114	284	428	6			
NUMBER CLEARED	128	23	41	35	0			
PERCENT CLEARED	13.0	20.2	14.4	8.2	0.0			
GRAND THEFT AUTO	323	49	131	115	1			
NUMBER CLEARED	32	3	16	6 10	0 N			
PERCENT CLEARED	9.9	6.1	12.2	8.7	0.0			
ARSON	13	0	3	8	· · · · · · · · · · · · · · · · · · ·			
NUMBER CLEARED	3	0	1	1	0			
PERCENT CLEARED	23.1	0.0	33.3	12.5	0.0			
		STOLEN AND F	RECOVERED	PROPERTY				
	AMO	DUNT STOLEN	AMOUNT	RECOVERED	PERCENT			
TOTAL		\$3,581,169		\$1,263,287	35.3			
CRIMINAL HOMICIDE FORCIBLE RAPE		1 000		0 1,000	0.⊚ 100.0			
ROBBERY		1,000 153,364		35,526	23.2			
BURGLARY		1,267,278		537,023	42.4			
LARCENY THEFT		839,580		24,930	3.0			
GRAND THEFT AUTO		1,319,947		664,808	50.4			

Year in Review 1992

	PART I OFFENSES CLEARED (continued)						
ACTUAL KNOWN OFFENSES	CITY OF ROLLING HILLS ESTATES						
TOTAL PART I OFFENSES	284						
NUMBER CLEARED PERCENT CLEARED	68						
PERCENT CLEARED	23.9						
CRIMINAL HOMICIDE	0						
NUMBER CLEARED	0						
PERCENT CLEARED • 9	0.0						
FORCIBLE RAPE	O		-				
NUMBER CLEARED	0						
PERCENT CLEARED	0.0						
ROBBERY .	8						
NUMBER CLEARED	2						
PERCENT CLEARED	25.0						
AGGRAVATED ASSAULT	25						
NUMBER CLEARED	22						
PERCENT CLEARED	88.0						
BURGLARY	68						
NUMBER CLEARED	11						
PERCENT CLEARED	16.2						
LARCENY THEFT	454						
NUMBER CLEARED	<b>154</b> 29						
PERCENT CLEARED	18.8						
	27						
NUMBER CLEARED PERCENT CLEARED	3 11.1						
ARSON	2						
NUMBER CLEARED PERCENT CLEARED	0.0	1997 - 1997 - 1997 - 1997 - 1997 - 1997 - 1997 - 1997 - 1997 - 1997 - 1997 - 1997 - 1997 - 1997 - 1997 - 1997 -					
				C.			
ũ			· · ·				
	같아 생			ļ			

## LYNWOOD Station





KEY MAP



#### Lynwood Station Synopsis

	CALENDAR YEAR 1991	CALENDAR YEAR 1992	PERCENT CHANGE	CRIME RAT 10,000 POPU 1991	- 「「「「「「「」」」、「「」」、「」、「」、「」、「」、「」、「」、「」、「」、
TOTAL CASES HANDLED	18,294	21,714	19		
PART I OFFENSES	7,288	9,172	26	769.40	958.84
CRIMINAL HOMICIDE	49	42	-14	5.17	4.39
FORCIBLE RAPE	100	84	-16	10.56	8.78
ROBBERY	881	1,194	36	93.01	124.82
AGGRAVATED ASSAULT	1,977	2,536	28	208.71	265.11
BURGLARY	1,424	1,863	31	150.33	194.76
LARCENY THEFT	1,412	1,671	18	149.07	174.69
GRAND THEFT AUTO	1,307	1,638	25	137.98	171.24
ARSON	138	144	4	14.57	15.05
PART II OFFENSES	8,003	8,632	8	844.88	902.39
NON-CRIMINAL CASES	3,003	3,910	30		
TOTAL ARRESTS	7,804	6,491	-17		
ADULT ARRESTS	6,825	5,555	-19		
JUVENILE ARRESTS	979	936	-4		
TOTAL CASE ASSIGNMENTS	16,955	20,780	23		
STOLEN AND RECOVERED					
AMOUNT STOLEN	5,838,466	9,150,923	57-		
AMOUNT RECOVERED	1,795,256	2,496,504	39		
PERCENT RECOVERED	30.7	2,430,304			
	e e	6	CRIME RATE	・ 「シンテニア」としていた「日本国家」というないである。 たいでんしょう ひとう	Suran, Fr

	AREA IN SQUARE MILES	POPULATION 1992	POPULATION PART LOFFENSES 1991 1992	PERCENT CHANGE
TOTAL AREA	7.61	95,657	769.40 958.84	25
UNINCORPORATED AREA CITY OF LYNWOOD	2.76 4.85		890.84 1,055.44 705.14 907.99	18 29
00 				

# Lynwood Station CASES HANDLED BY LOCATION UNINCORPORATED AREA

6

8

10

WARRANTS

AGG. ASSAULT

NARCOTICS

0

LYNWOOD

0

ROBBERY WEAPON LAWS DRUNK DRIVING RECEIVING STOLEN PROP. BURGLARY GRAND THEFT AUTO

0.2

0.4

0.6

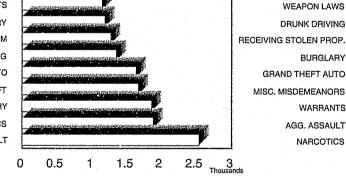
0.8

12

14

TEN MOST FREQUENT ARRESTS

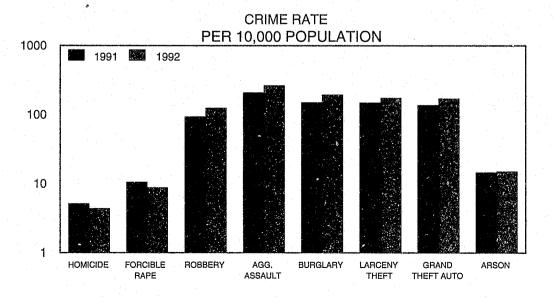
16 Thousands



2

#### TEN MOST FREQUENT CASES HANDLED

4



MISC. NON-CRIMINAL TRAFFIC ACCIDENTS ROBBERY VANDALISM PERSONS MISSING GRAND THEFT AUTO LARCENY THEFT BURGLARY NARCOTICS AGG. ASSAULT

1.2 Thousands

1

### Lynwood Station

	CASES AND ARRESTS					
<b>a</b> 1	CASES HANDLED	ADULTS ARRESTED	JUVENILES	CASE ASSIGNMENTS		
CALENDAR YEAR 1992 CALENDAR YEAR 1991 CALENDAR YEAR 1990 % CHANGE 1991 TO 1992	<b>21,714</b> 18,294 17,757 19	<b>5,555</b> 6,825 7,620 -19	<b>936</b> 979 1,170 -4	<b>20,780</b> 16,955 16,262 23		
PART I OFFENSES CRIMINAL HOMICIDE* FORCIBLE RAPE* AGGRAVATED ASSAULT* BURGLARY LARCENY THEFT GRAND THEFT AUTO ARSON SUB-TOTAL	42 84 1,194 2,536 1,863 1,671 1,638 144 <b>9,172</b>	13 22 225 649 376 166 299 3 <b>1,753</b>	9 2 71 79 84 19 176 4 <b>444</b>	42 83 1,194 2,534 1,860 1,666 1,631 144 <b>9,154</b>		
ALL OTHER OFFENSES FORGERY FRAUD AND NSF CHECKS SEX OFFENSES, FELONIES SEX OFFENSES, FELONIES SEX OFFENSES, MISDEMEANORS NON-AGGRAVATED ASSAULTS WEAPON LAWS OFFENSES AGAINST FAMILY NARCOTICS LIQUOR LAWS DRUNK/ALCOHOL/DRUGS DISORDERLY CONDUCT VAGRANCY GAMBLING DRUNK DRIVING VEHICLE/BOAT VEHICLE/BOATING LAWS VANDALISM WARRANTS RECEIVING STOLEN PROPERTY FEDERAL OFFENSES W/O MONEY FEDERAL OFFENSES W/O MONEY FEDERAL OFFENSES WITH MONEY FELONIES, MISCELLANEOUS MISDEMEANOR, MISCELLANEOUS	170 67 255 172 419 768 22 1,884 84 203 370 6 111 626 876 1,277 12 320 12 61 487 530 <b>8,632</b>	9 20 25 63 82 260 2 1,054 5 166 39 3 8 360 170 27 661 268 1 0 47 532 <b>3,802</b>	0 1 6 1 29 52 0 77 4 2 18 0 2 3 8 49 3 119 2 0 8 23 407	162 54 249 104 418 739 20 1,792 81 188 346 6 0 595 784 1,217 6 309 11 58 462 493 <b>8,094</b>		
NON-CRIMINAL PERSONS MISSING JUVENILE, NON-CRIMINAL COMMITMENTS MISCELLANEOUS, NON-CRIMINAL SUICIDE AND ATTEMPT MENTALLY ILL ACCIDENTS, TRAFFIC/VEH./BOAT ACCIDENTS, MISCELLANEOUS PERSONS DEAD SUB-TOTAL	1,357 25 2 917 69 213 1,155 19 153 <b>3,910</b>	0 0 0 0 0 0 0 0 0 0 0 0 0	1 82 0 2 0 0 0 0 8 <b>5</b>	1,314 23 2 869 66 200 901 16 141 <b>3,532</b>		

### Lynwood Station

	UNINCORPORATED					WOOD	
	CASES HANDLED	ADULTS ARRESTED	JUVENILEŜ ARRESTED	©ASES HANDLED	ADULTS ARRESTED	JUVENILES ARRESTED	
CALENDAR YÉAR 1992	7,498	2,461	378	14,216	3,094	558	
CALENDAR YEAR 1991	6,875	3,263	441		3,562	538	
CALENDAR YEAR 1990	7,281	4,020	583		3,600	587	
% CHANGE 1991 TO 1992	9	-25	-14	· ·	-13	.4	
PARTIOFFENSES	1		<u></u>				
CRIMINAL HOMICIDE*	.22	o	0	20	E		
FORCIBLE RAPE*	34	8	3		5	6 2	
ROBBERY	433	80	37		145	34	
AGGRAVATED ASSAULT*	1,194	294	33	1	355	46	
BURGLARY	659	294 171	25		205	59	
	522	102	20		205 64	10	
GRAND THEFT AUTO	544	156	96		143	80	
ARSON	74	100	50	70	2		
SUB-TOTAL		820	204		933	3 240	
ALL OTHER OFFENSES	1			-,			
FORGERY	50	6	0	120	0		
	50 21	6 7	0		3	0	
FRAUD AND NSF CHECKS	· •		0	46	13	1	
SEX OFFENSES, FELONIES	88	7	1	167	18	5	
SEX OFFENSES, MISDEMEANORS	32	5	0	140	58	1	
NON-AGGRAVATED ASSAULTS	168	32	3	251	50	26	
WEAPON LAWS	417	133	28	1	127	24	
OFFENSES AGAINST FAMILY	2	0	0	20	2	0	
NARCOTICS	897	502	32		552	45	
LIQUOR LAWS	27	1	2	57	4	2	
DRUNK/ALCOHOL/DRUGS	62	52	1	141	114	1	
DISORDERLY CONDUCT	137	16	1	233	23	17	
VAGRANCY	3	0	0	3	3	0	
GAMBLING	11	8	0	0	0	2	
DRUNK DRIVING VEHICLE/BOAT	102	62	0		298	<b>3</b>	
VEHICLE/BOATING LAWS	162	69	2		101	6	
VANDALISM	347	9	9	930	18	40	
WARRANTS	6	291	0	6	370	3	
RECEIVING STOLEN PROPERTY	164	137	63	156	131	56	
FEDERAL OFFENSES W/O MONEY	0	0	0	1	1	2	
FEDERAL OFFENSES WITH MONEY	22	0	0		0	0	
FELONIES, MISCELLANEOUS	175	18	2	312	29	6	
<ul> <li>MISDEMEANOR, MISCELLANEOUS</li> </ul>	189	286	7	341	246	16	
SUB-TOTAL	3,082	1,641	151	5,550	2,161	256	
NON-CRIMINAL							
PERSONS MISSING	446	0	0	911	0	. 1	
JUVENILE, NON-CRIMINAL	4	0	22	21	0	60	
COMMITMENTS	1 o	ō	0	2	0	0	
MISCELLANEOUS, NON-CRIMINAL	307	Ō	1	610	Ō	1	
SUICIDE AND ATTEMPT	20	ŏ	0	49	Ő	Ó	
	72	ő	0 0	141	0	· · · 0	
ACCIDENTS, TRAFFIC/VEH./BOAT	10	ő	Õ	1,145	Ő	0	
	3	Ő	- O	16	0	0	
ACCIDEN IS, MISCELLANEOUS							
ACCIDENTS, MISCELLANEOUS PERSONS DEAD	72	ő	0 0	81	Ō	0	

## Lynwood Station

	PART I OFFENSES CLEARED						
ACTUAL KNOWN OFFENSES	STATION TOTAL	UNINCORPORATED	GITY OF LYNWOOD				
TOTAL PART I OFFENSES	9,155	3,471	5,684				
NUMBER CLEARED	2,306	1,036	1,270				
PERCENT CLEARED	25.2	29.8	22.3				
CRIMINAL HOMICIDE	42	22	20				
NUMBER CLEARED	12	8	4				
PERCENT CLEARED	28.6	36.4	20.0				
FORCIBLE RAPE	83	33	50				
NUMBER CLEARED	48	18	30		· .		
PERCENT CLEARED	57.8	54.5	60.0				
ROBBERY	1,194	433	761		· .		
NUMBER CLEARED	264	109	155				
PERCENT CLEARED	22.1	25.2	20.4				
AGGRAVATED ASSAULT	2,527	1,185	1,342				
NUMBER CLEARED	1,213	564	649				
PERCENT CLEARED	48.0	47.6	48.4		•		
BURGLARY	1,860	659	1,201		art.		
NUMBER CLEARED	269	115	154				
PERCENT CLEARED	14.5	17.5	12.8				
LARCENY THEFT	1,670	522	1,148				
NUMBER CLEARED	308	145	163				
PERCENT CLEARED	18.4	27.8	14.2				
GRAND THEFT AUTO	1,636	544	1,092				
NUMBER CLEARED	186	77	109				
PERCENT CLEARED	11.4	14.2	10.0				
ARSON	143	73	70	a A			
NUMBER CLEARED	6	0	6				
PERCENT CLEARED	4.2	0.0	8.6				
		STOLEN AND F	RECOVERED	PROPERTY			
	AMC	UNT STÖLEN	AMOUNT R	ECOVERED	PERCENT		
TOTAL		\$9,150,923		\$2,496,504	27.3		
CRIMINAL HOMICIDE		4,302		3,000	69.7		
FORCIBLE RAPE	an l	6,507		5,000	76.8		
ROBBERY		2,148,195		413,132	19.2		
		2,435,257		76,453	3.1		

1,397,803

3,158,859

LARCENY THEFT

GRAND THEFT AUTO

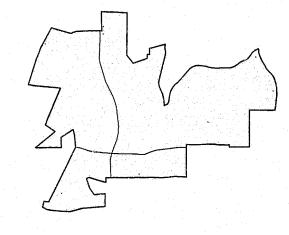
4.1

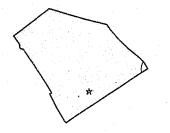
61.5


57,332

1,941,587

## MARINA DEL Rey Station







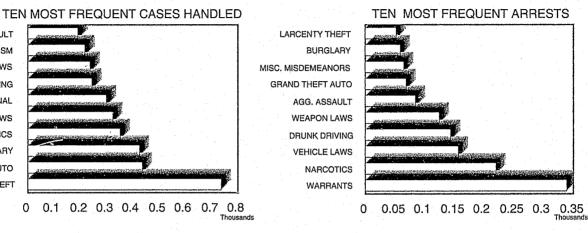


# Marina del Rey Station Synopsis

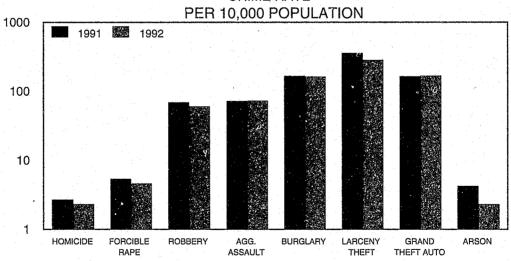
	CALENDAR	CALENDAR		CRIME RA <u>10,000 POP</u>	
0	YEAR 1991	YEAR 1992	PERCENT CHANGE	1991	1992
TOTAL CASES HANDLED	4,735	4,584	-3		
PARTIOFFENSES	2,185	1,967	-10	839.48	753.24
CRIMINAL HOMICIDE	7	6	o	2.69	2.30
FORCIBLE RAPE	14	12	-14	5.38	4.60
ROBBERY -	179	157	-12	68.77	60.12
AGGRAVATED ASSAULT	187	190	2	71.85	72.76
<sup>#</sup> BURGLARY	432	424	-2	165.98	162.37
LARCENY THEFT	929	737	-21	356.92	282.22
GRAND THEFT AUTO	426	435	2	163.67	166.58
ARSON	11	6	-45	4.23	2.30
PART II OFFENSES	1,975	2,091	6	758.80	800.72
NON-CRIMINAL CASES	575	526	-9		
TOTĂL ARRESTS	1,483	1,516	2		
ADULT ARRESTS	1,393	1,433	3		
JUVENILE ARRESTS	90	83	-8		
TOTAL CASE ASSIGNMENTS	4,695	4,490	-4		
STOLEN AND RECOVERED					
AMOUNT STOLEN	6,306,655	5,122,322	-19	· .	
AMOUNT RECOVERED	1,937,366	1,511,753	-22		
PERCENT RECOVERED	30.7	29.5			
	AREA IN SQUARE	<u>POPULATION</u>	CRIME RATE F POPULA <u>PART I OFF</u>	TION ENSES	PERCENT
	MILES	1992	1991	1992	CHANGE
TOTAL AREA	7.80	26,114	839.48	753.24	-10
<b>4</b> <b>1</b> <b>1</b>					

1

#### **Marina del Rey Station**







CRIME RATE

#### Marina del Rey Station

	CASES AND ARRESTS						
م د	CASES HANDLED	ADULTS ARRESTED	JUVENILES ARRESTED	CASE ASSIGNMENTS			
CALENDAR YEAR 1992 CALENDAR YEAR 1991 CALENDAR YEAR 1990 % CHANGE 1991 TO 1992	<b>4,584</b> 4,735 4,489 -3	<b>1,433</b> 1,393 1,134 3	<b>83</b> 90 112 -8	<b>4,490</b> 4,695 4,292 -4			
PART I OFFENSES CRIMINAL HOMICIDE* FORCIBLE RAPE* ROBBERY AGGRAVATED ASSAULT* BURGLARY LARCENY THEFT GRAND THEFT AUTO - ARSON SUB-TOTAL	6 12 157 190 424 737 435 6 <b>1,967</b>	4 1 23 80 52 47 44 1 <b>252</b>	1 0 7 5 7 5 25 0 <b>50</b>	6 12 157 190 424 737 430 6 <b>1,962</b>			
ALL OTHER OFFENSES FORGERY FRAUD AND NSF CHECKS SEX OFFENSES, FELONIES SEX OFFENSES, FELONIES SEX OFFENSES, MISDEMEANORS NON-AGGRAVATED ASSAULTS WEAPON LAWS OFFENSES AGAINST FAMILY NARCOTICS LIQUOR LAWS DRUNK/ALCOHOL/DRUGS DISORDERLY CONDUCT VAGRANCY GAMBLING DRUNK DRIVING VEHICLE/BOAT VEHICLE/BOATING LAWS VANDALISM WARRANTS RECEIVING STOLEN PROPERTY FEDERAL OFFENSES W/O MONEY FEDERAL OFFENSES W/O MONEY FEDERAL OFFENSES WITH MONEY FEDERAL OFFENSES WITH MONEY FEDERAL OFFENSES WITH MONEY	88 47 19 22 110 236 3 350 6 31 178 0 9 243 322 216 11 43 1 7 68 81 2,091	8 17 4 3 20 119 1 217 2 20 8 1 20 8 1 5 143 152 4 339 42 0 0 12 64 <b>1,181</b>	2 0 0 1 6 0 4 0 0 0 0 0 0 0 0 1 5 2 0 4 0 0 0 1 5 2 0 4 0 0 0 1 5 2 0 1 5 2 0 0 0 0 0 1 8 6 0 0 0 1 8 6 0 0 0 1 8 6 0 0 0 0 1 8 6 0 0 0 0 0 0 0 0 0 0 0 0 0 0 0 0 0 0	85 46 19 21 110 233 3 337 6 31 174 0 3 237 315 204 8 43 1 7 65 79 2,027			
NON-CRIMINAL PERSONS MISSING JUVENILE, NON-CRIMINAL COMMITMENTS MISCELLANEOUS, NON-CRIMINAL SUICIDE AND ATTEMPT MENTALLY ILL ACCIDENTS, TRAFFIC/VEH./BOAT ACCIDENTS, MISCELLANEOUS PERSONS DEAD	119 3 0 297 19 30 27 3 28 <b>526</b>	0 0 0 0 0 0 0 0 0 0 0 0 0 0	1 6 0 0 0 0 0 0 0 0 0 7	116 3 0 282 19 30 24 3 24 <b>501</b>			

## Marina del Rey Station

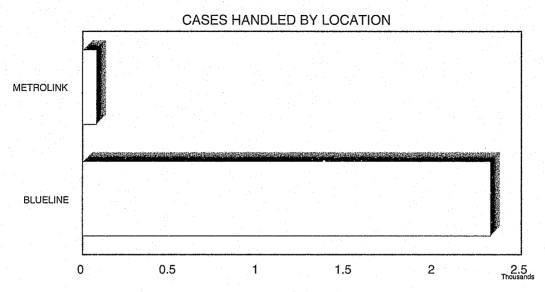
		PART	IOFFENSE	S CLEARED	)
ACTUAL KNOWN OFFENSES	STATION TOTAL	UNINCORPORATED	an a		
TOTAL PART I OFFENSES	1,952	1,952			
NUMBER CLEARED	281	281			
PERCENT CLEARED	14.4	14.4			
CRIMINAL HOMICIDE	6	6			
NUMBER CLEARED	2	2		·	
PERCENT CLEARED	33.3	33.3			
FORCIBLE RAPE	11	11			
NUMBER CLEARED	3	3			
PERCENT CLEARED	27.3	27.3			
ROBBERY	156	156			
NUMBER CLEARED	21	21			
PERCENT CLEARED	13.5	13.5			
AGGRAVATED ASSAULT	185	185			
NUMBER CLEARED	117	117			
PERCENT CLEARED	63.2	63.2	н. А.		
BURGLARY	423	423	· .		
NUMBER CLEARED	39	39			
PERCENT CLEARED	9.2	9.2			
LARCENY THEFT	731	731			
NUMBER CLEARED	70	70			
PERCENT CLEARED	9.6	9.6			
GRAND THEFT AUTO	434	434			
NUMBER CLEARED	28	28			
PERCENT CLEARED *	. 6.5	6.5			
ARSON	6	6			
NUMBER CLEARED	1	1			
PERCENT CLEARED	16.7	16.7			
		STOLEN AND F	RECOVERED	PROPERTY	
	AMC	UNT STOLEN		ECOVERED	PERCENT
TOTAL		\$5,122,322		\$1,511,753	29.5
CRIMINAL HOMICIDE		233		0	0.0
FORCIBLE RAPE		0		0	0.0
* ROBBERY		405,093		28,593	7.1
BURGLARY		912,389		24,761	2.7
		1,321,811		52,175	3.9
GRAND THEFT AUTO	<u>a</u>	2,482,796		1,406,224	56.6





Synopsis

	CALENDAR	CALENDAR		CRIME RA 10,000 POF	말에서 성장은 사람들은 것을 들어가 걸었다.
	YÉAR 1991	YEAR 、1992	PERCENT CHANGE	1991	1992 "
TOTAL CASES HANDLED	2,561	2,402	-6		
PART I OFFENSES	132	167	27	0.12	0.14
CRIMINAL HOMICIDE	0	0	0	0.00	0.00
FORCIBLE RAPE	0	1	0	0.00	0.00
ROBBERY	20	26	30	0.02	0.02
AGGRAVATED ASSAULT	62	80	29	0.06	0.07
BURGLARY	3	6	100	0.00	0.01
LARCENY THEFT	37	47	27	0.03	0.04
GRAND THEFT AUTO	10	7	-30	0.01	0.01
ARSON	0	0	0	0.00	0.00
PART II OFFENSES	2,283	2,062	-10	2.06	1.77
NON-CRIMINAL CASES	146	173	18		
TOTAL ARRESTS	1,237	1,752	42		
ADULT ARRESTS	1,080	1,578	46		
JUVENILE ARRESTS	157	174			
TOTAL CASE ASSIGNMENTS	16	4	-75		
₿					
STOLEN AND RECOVERED					
AMOUNT STOLEN	116,524	71,314	-39		
AMOUNT RECOVERED	31,514	15,904	-50		
PERCENT RECOVERED	27.0	22.3			an a
an ta fan de fan de F			CRIME RATE	PER 10,000	
	AREA IN	POPULATION	POPUL/ PART I OF		
а. А	SQUARE MILES	1992	<u>1991</u>	1992 °	CHANGE
TOTAL AREA	137	11,682,713	0.12	0.14	17
METRO BLUE LINE	22	11,516,480	0.12	0.14	17
METROLINK	115	166,233	N/A	0.36	N/A
j					

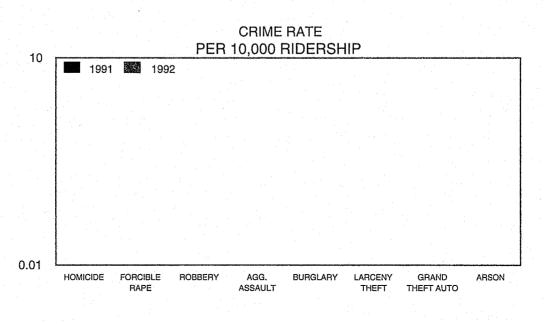


TEN MOST FREQUENT CASES HANDLED TEN MOST FREQUENT ARRESTS RECEIVING STOLEN PROP. AGG, ASSAULT DRUNK DRIVING NON-AGG. ASSAULT VEHICLE LAWS WEAPON LAWS FORGERY NARCOTICS MISC. MISDEMEANORS WARRANTS 0.4 0.6 0.8 1 Thousands 0 0.1 0.5 0.2 0.3 0.4 

LARCENY THEFT NON-AGG. ASSAULT AGG, ASSAULT VEHICLE LAWS MISC. NON-CRIMINAL FELONIES, MISC. WEAPON LAWS NARCOTICS VANDALISM MISD. MISC.

0

0.2



	CASES AND ARRESTS					
of So	CASES HANDLED	ADULTS ARRESTED	JUVENILES ARRESTED	CASE ASSIGNMENTS		
CALENDAR YEAR 1992 CALENDAR YEAR 1991 CALENDAR YEAR 1990 % CHANGE 1991 TO 1992	<b>2,402</b> 2,561 1,115 -6	<b>1,578</b> 1,080 592 46	<b>174</b> 157 84 11	<b>4</b> 16 14 -75		
PART I OFFENSES CRIMINAL HOMICIDE* FORCIBLE RAPE* ROBBERY AGGRAVATED ASSAULT* BURGLARY LARCENY THEFT GRAND THEFT AUTO ARSON SUB-TOTAL	0 1 26 80 6 47 7 0 <b>167</b>	2 0 16 32 12 26 22 1 <b>111</b>	0 0 16 6 7 3 12 0 <b>44</b>	0 0 0 0 0 0 0 0 0 0 0 0		
ALL OTHER OFFENSES FORGERY FRAUD AND NSF CHECKS SEX OFFENSES, FELONIES SEX OFFENSES, MISDEMEANORS NON-AGGRAVATED ASSAULTS WEAPON LAWS OFFENSES AGAINST FAMILY NARCOTICS LIQUOR LAWS DRUNK/ALCOHOL/DRUGS DISORDERLY CONDUCT VAGRANCY GAMBLING DRUNK DRIVING VEHICLE/BOAT VEHICLE/BOATING LAWS VANDALISM WARRANTS RECEIVING STOLEN PROPERTY FEDERAL OFFENSES W/O MONEY FEDERAL OFFENSES W/O MONEY FEDERAL OFFENSES WITH MONEY FELONIES, MISCELLANEOUS MISDEMEANOR, MISCELLANEOUS	8 1 0 12 61 136 0 217 3 46 15 0 0 32 88 365 19 21 2 3 104 929 <b>2,062</b>	111 8 3 8 39 70 1 143 0 19 6 0 0 47 78 6 546 33 0 0 5 344 <b>1,467</b>	8 4 1 0 11 20 0 6 0 1 4 0 0 0 1 28 3 4 0 0 1 28 3 4 0 0 1 1 28 3 5 <b>127</b>	0 0 0 0 0 0 0 0 0 0 0 0 0 0 0 0 0 0 0		
NON-CRIMINAL PERSONS MISSING JUVENILE, NON-CRIMINAL COMMITMENTS MISCELLANEOUS, NON-CRIMINAL SUICIDE AND ATTEMPT MENTALLY ILL ACCIDENTS, TRAFFIC/VEH./BOAT ACCIDENTS, MISCELLANEOUS PERSONS DEAD SUB-TOTAL	15 1 3 89 2 16 19 28 0 <b>173</b>	0 0 0 0 0 0 0 0 0 0 0 0 0 0 0 0 0	0 0 3 0 0 0 0 0 0 0 3	1 0 0 0 0 0 0 0 0 0 1		

	METRO BLUE LINE			METROLINK**		
a. 	CASES HANDLED	ADULTS ARRESTED	JUVENILES ARRESTED	CASES HANDLED	ADULTS ARRESTED	JUVENILES ARRESTED
CALENDAR YEAR 1992	2,322	1,544	170	80	34	4
CALENDAR YEAR 1991	2,561	1,080	157			
CALENDAR YEAR 1990	1,115	592	84			
% CHANGE 1991 TO 1992	-9	43	8			
PART I OFFENSES		<u></u>				
CRIMINAL HOMICIDE*	0	2	0	0	0	0
FORCIBLE RAPE*		0	Ő	-	0	0
ROBBERY	26	16	16	0	0	· · O
AGGRAVATED ASSAULT*	75	32	6		0	Ō
BURGLARY	6	12	7	0	0	0
LARCENY THEFT	46	26	1	1	0	2
GRAND THEFT AUTO	7	22	12	0	0	0
ARSON	0	1	0	0	0	. · . O
SUB-TOTAL	161	111	42	6	0	2
ALL OTHER OFFENSES						
FORGERY	8	111	8	0	0	0
FRAUD AND NSF CHECKS	1	8	4	0	0	0
SEX OFFENSES, FELONIES.	0	3	. 1	0	0	0
SEX OFFENSES, MISDEMEANORS	12	8	0	0	0	- 0
NON-AGGRAVATED ASSAULTS	61	39	11	0		0
WEAPON LAWS	134	70	20	2	0	0
OFFENSES AGAINST FAMILY	0	1	0	0	0	0
NARCOTICS	210	139	6	7	4	0
LIQUOR LAWS	3	0	0	0	0	0
DRUNK/ALCOHOL/DRUGS	46	19	1	0	0	0
DISORDERLY CONDUCT	15	6	4	0	0	0
VAGRANCY	0	0	0	0	0	· · · · 0
GAMBLING	0	0	0	0	0	0
DRUNK DRIVING VEHICLE/BOAT	32	46	0	0	1	0
VEHICLE/BOATING LAWS	84	77	1	4	1	0
	357	6	28	1	0	0
	19	543	3	0	3	0
RECEIVING STOLEN PROPERTY FEDERAL OFFENSES W/O MONEY	21	32	4	0		0
FEDERAL OFFENSES W/O MONET	2	0	0	0	0	0
FELONIES, MISCELLANEOUS	102	5	1	2	0	0
MISDEMEANOR, MISCELLANEOUS	882	320			24	2
SUB-TOTAL	1,992	1,433	125	70	34	2
NON-CRIMINAL						
PERSONS MISSING	15	0	0	0	0	0
JUVENILE, NON-CRIMINAL	.10	0	0	0	0	0 0
COMMITMENTS	3	0	0	0	0	0
MISCELLANEOUS, NON-CRIMINAL	86	0	3	3	0	0
	2	0	0	0	0	0
MENTALLY ILL	16	0	0	0	0	0
ACCIDENTS, TRAFFIC/VEH./BOAT	18	0	0	1	0	0
ACCIDENTS, MISCELLANEOUS	28	o	Ú Ú	Ó	0	0
		0	v	, vi	01	0
PERSONS DEAD	0	0	0	0	0	0

\* Homicide, Forcible Rapes, and Aggravated Assaults are counted by number of victims. \*\* Incorporated on October 26, 1992.

	PART I OFFENSES CLEARED						
ACTUAL KNOWN OFFENSES	STATION TOTAL	METRO BLUE LINE	METROLINK	ан с С			
10TAL PART I OFFENSES	167	161	6				
NUMBER CLEARED PERCENT CLEARED	63 37.7	63 39.1	0 0.0				
CRIMINAL <sup>®</sup> HOMICIDE	0	0	0				
NUMBER CLEARED PERCENT CLEARED	0 0.0	0 0.0	0 0.0				
FORCIBLE RAPE	1	1	0				
NUMBER CLEARED	0 0.0	0 0.0	0 0.0				
ROBBERY	26	26	0				
NUMBER CLEARED PERCENT CLEARED	11 42.3	11 42.3	0 0.0				
AGGRAVATED ASSAULT	80	75	5				
NUMBER CLEARED	42 52.5	42 56.0	0 0.0				
BÜRGLARY	6	6	0				
NUMBER CLEARED	2 33.3	2 33.3	0.0				
LARCENY THEFT	47	46	1				
NUMBER CLEARED     PERCENT CLEARED	7 14.9	7 15.2	0 0.0				
GRAND THEFT AUTO	7	7	0				
NUMBER CLEARED PERCENT CLEARED	1 14.3	1 14.3	0 0.0				
ARSON	0	0	0				
NUMBER CLEARED PERCENT CLEARED	0 0.0	0 0.0	0 0.0				
		STOLEN AND R	ECOVERED PROPERTY	0			
<u>م</u>	AMC	OUNT STOLEN	AMOUNT RECOVERED	PERCENT			
TOTAL CRIMINAL HOMICIDE		<b>\$71,314</b>	\$15,904 o	<b>22.3</b>			
FORCIBLE RAPE		0	0	0.0			
ROBBERY BURGLARY		28,343 2,138	267 73	0.9 3.4			
LARCENY THEFT		15,533	564	3.4			
GRAND THEFT AUTO		25,300	15,000	59.3			

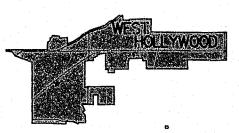
WEST Hollywood Station



#### LEGEND:

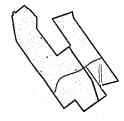
	Unincorporated Area					
	Contract City					
	Contract City					
*	Station					
	Regional Station					





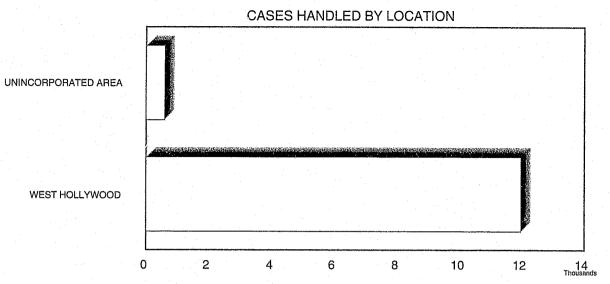
key wap

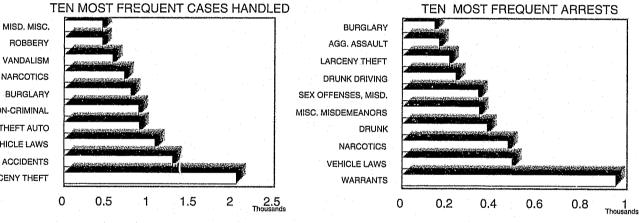


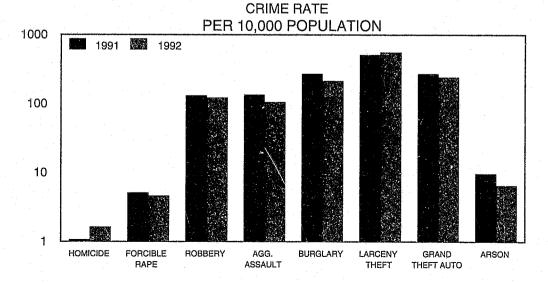


#### West Hollywood Station Synopsis

	CALENDAR	CALENDAR		CRIME RA 10,000 POP	
	YEAR 1991	YEAR 1992	PERCENT CHANGE	1991	1992 -
TOTAL CASES HANDLED	12,322	12,566	2		
PARTIOFFENSES	4,971	4,616	-7	1,334.57	1,251.69
CRIMINAL HOMICIDE	4 19	6 17	50 -11	1.07 5.10	1.63 4.61
ROBBERY AGGRAVATED ASSAULT	486 502	450 388	-7 -23	130.48 134.77	122.02 105.21
BURGLARY LARCENY THEFT	1,011 1,902	789 2,050	-22 8	271.42 510.63	213.95 555.89
GRAND THEFT AUTO	1,011 36	892 24	-12 -33	271.42 9.66	241.88 6.51
PART II OFFENSES	5,491	5,440	-1	1,474.17	1,475.13
NON-CRIMINAL CASES	1,860	2,510	35		
	4,171	4,461	7		
ADULT ARRESTS JUVENILE ARRESTS	3,964 207	4,307 154	9 -26		
TOTAL CASE ASSIGNMENTS	11,911	12,073	1		
STOLEN AND RECOVERED					
AMOUNT STOLEN AMOUNT RECOVERED PERCENT RECOVERED	15,068,845 4,305,816 28.6	13,776,594 4,708,258 34.2	-9 9		
	ÂREA IN SQUARE	POPULATION	CRIME RATE I POPULA PART LOFF	TION <u>ENSES</u>	PERCENT
TOTAL AREA	MILES 3.17	1992 <b>36,878</b>	1991 1,334.57	1992 1,251.69	CHANGE -6
UNINCORPORATED AREA CITY OF WEST HOLLYWOOD	1.19 1.98	1,126 35,752	2,061.95 1,311.81	2,984.01 1,197.14	-0 45 -9







ROBBERY VANDALISM NARCOTICS BURGLARY MISC. NON-CRIMINAL GRAND THEFT AUTO VEHICLE LAWS TRAFFIC ACCIDENTS LARCENY THEFT

239

	CASES HANDLED	ADULTS ARRESTED	JUVENILES 🖉	CASE ASSIGNMENTS			
CALENDAR YEAR 1992	12,566	4,307	154	12,073			
CALENDAR YEAR 1991	12,322	3,964	207	11,911			
CALENDAR YEAR 1990	9,870	3,525	128	9,070			
* % CHANGE 1991 TO 1992	2	9	-26	1			
PARTIOFFENSES		· · · · · · · · · · · · · · · · · · ·					
CRIMINAL HOMICIDE*	6	1	0	6			
FORCIBLE RAPE*	17	5	0	17			
7 ROBBERY	450	99	18	446			
AGGRAVATED ASSAULT*	388	159	4	388			
BURGLARY	789	126	17	789			
LARCENY THEFT	2,050	186	22	2,050			
GRAND THEFT AUTO	892 24	117	23 0	892 24			
SUB-TOTAL	4,616	697	84	4,612			
ALL OTHER OFFENSES			······································	· · · · ·			
FORGERY	232	28	0	230			
FRAUD AND NSF CHECKS	76	33	1	76			
SEX OFFENSES, FELONIES	35	10	o	35			
SEX OFFENSES, MISDEMEANORS	383	330	8	345			
NON-AGGRAVATED ASSAULTS	355	118	. 1	355			
WEAPON LAWŞ	114	73	6	112			
OFFENSES AGAINST FAMILY	1	1	0	1			
NARCOTICS LIQUOR LAWS	709 12	464 2	7	701 12			
DRUNK/ALCOHOL/DRUGS	360	378	0	356			
DISORDERLY CONDUCT	440	35	3	437			
VAGRANCY	11	14	0	11			
GAMBLING	0	0	0	0			
DRUNK DRIVING VEHICLE/BOAT	270	237	. 0	264			
VEHICLE/BOATING LAWS	1,079	483	6	955			
VANDALISM	573	31	6	569			
	10	949	1	6			
RECEIVING STOLEN PROPERTY FEDERAL OFFENSES W/O MONEY	45 13	70 1	0	42 13			
FEDERAL OFFENSES WITH MONEY	48	0	Ö	47			
FELONIES, MISCELLANEOUS	226	18	2	225			
MISDEMEANOR, MISCELLANEOUS	448	335	7	439			
SUB-TOTAL	5,440	3,610	49	5,231			
NON-CRIMINAL							
PERSONS MISSING	161	0	9	160			
JUVENILE, NON-CRIMINAL	6	0	10	6			
COMMITMENTS	0	0	0	0			
MISCELLANEOUS, NON-CRIMINAL	883	0	2	862			
	45	0	0	45			
	76	0	0	76			
ACCIDENTS, TRAFFIC/VEH./BOAT ACCIDENTS, MISCELLANEOUS	1,288	0	0	1,032 14			
PERSONS DEAD	35	ol	0	35			
SUB-TOTAL	2,510	ŏ	21	2,230			

	UNINCORPORATED		CITY OF	CITY OF WEST HOLLYW		
	CASES HANDLED	ADULTS	JUVENILES ARRESTED	CASES HANDLED	ADULTS ARRESTED	JUVENILES
CALENDAR YEAR 1992	589	126	21	11,977	4,181	133
🖏 CALENDAR YEAR 1991	474	114	12	11,848	3,850	195
CALENDAR YEAR 1990	447	102	10	9,423	3,423	118
% CHANGE 1991 TO 1992	24	11	75		9	-32
PARTIOFFENSES		<u></u>	· · · · ·	· · ·		
CRIMINAL HOMICIDE*	0	0	0	6	1	0
FORCIBLE RAPE*	0	Ő	0	17	5	Ű
ROBBERY	3	0	Ō	447	99	18
AGGRAVATED ASSAULT*	14	8	0	374	151	4
BURGLARY	70	4	5	719	122	12
LARCENY THEFT	208	27	8	1,842	159	14
GRAND THEFT AUTO	40	3	3	852	114	20
ARSON	1	0	Ő	23	4	0
SUB-TOTAL	336	42	16	4,280	655	68
ALL OTHER OFFENSES						
FORGERY	11	1	0	221	27	0
FRAUD AND NSF CHECKS	1	1	. 0	75	32	1
SEX OFFENSES, FELONIES	1	0	0	34	10	0
SEX OFFENSES, MISDEMEANORS	5	2	0		328	8
NON-AGGRAVATED ASSAULTS	18	13	0	337	105	1
WEAPON LAWS	- 3	4	0	111	69	6
OFFENSES AGAINST FAMILY	0	0	0	1	1	0
NARCOTICS	19	11	0	690	453	7
LIQUOR LAWS	· . 0	0	0	12	2	0
DRUNK/ALCOHOL/DRUGS	11	13	<u> </u>		365	0
DISORDERLY CONDUCT	5	0	· 0	435	35	3
VAGRANCY	0 0	0	0	11	14	C C
GAMBLING	0	0	0	0	0	0
DRUNK DRIVING VEHICLE/BOAT	0	0	0	270	237	0
VEHICLE/BOATING LAWS	9	4	0	1,070	479	6
VANDALISM	37	3	0	++	28	6
WARRANTS	1	13	* a _ * <b>0</b>	- 9	936	1
RECEIVING STOLEN PROPERTY	4	4	0	41	66	c C
FEDERAL OFFENSES W/O MONEY	1	0	0		1	1
FEDERAL OFFENSES WITH MONEY	. 2	0	0	46	0	C
FELONIES, MISCELLANEOUS	10	6	1	216	12	- 1
MISDEMEANOR, MISCELLANEOUS	15	9	4	433	326	3
SUB-TOTAL	153	84	5	5,287	3,526	44
NON-CRIMINAL				·		
PERSONS MISSING	- 6	0	0	155	0	9
JUVENILE, NON-CRIMINAL	0	0	0	6	0	10
COMMITMENTS	0	0	0	0	0	O
MISCELLANEOUS, NON-CRIMINAL	90	0	0	793	0	2
SUICIDE AND ATTEMPT	0	0	0	45	0	C
MENTALLY ILL	1	0	0	75	0	C
ACCIDENTS, TRAFFIC/VEH./BOAT	. 2	0	0	1,286	0	Ċ
ACCIDENTS, MISCELLANEOUS	1	0	· 0		0	1. 1 A L C
PERSONS DEAD	0 <sup>1</sup>	0	0	35	0	0
SUB-TOTAL	100	0	0	2,410	0	21

	PART I OFFENSES CLEARED							
			CITY OF		<b>f</b>			
ACTUAL KNOWN OFFENSES	STATION TOTAL	UNINCORPORATED	WEST HOLLYWOOD					
	<u></u>	<u>alla della del</u> Nota						
TOTAL PART I OFFENSES	4,590	336						
NUMBER CLEARED	866	43						
PERCENT CLEARED	18.9	12.8	19.3					
CRIMINAL HOMICIDE	6	0	6					
NUMBER CLEARED	2	0	2					
PERCENT CLEARED	33.3	0.0	33.3					
FORCIBLE RAPE	16	0	16					
	10	0	10					
PERCENT CLEARED	62.5	0.0	1					
FERGENT GLEARED	02.3	0.0	02.5					
ROBBERY	446	3	443					
NUMBER CLEARED	93	4	89					
PERCENT CLEARED	20.9	133.3	20.1					
AGGRAVATED ASSAULT	386	14	372					
NUMBER CLEARED	268	6						
PERCENT CLEARED	69.4	42.9						
BURGLARY	785	70	715					
이들에서 여행하는 것이 아이는 것이 것을 가지 않는 것을 가지 않는 것을 가지 않는 것을 하는 것을 수 있다. 것을 가지 않는 것을 하는 것을 가지 않는 것을 가지 않는 것을 가지 않는 것을 가지 않는 것을 하는 것을 가지 않는 것을 하는 것을 하는 것을 하는 것을 수 있다. 이렇게 하는 것을 하는 것을 수 있는 것을 하는 것을 수 있는 것을 하는 것을 수 있는 것을 수 있다. 이렇게 하는 것을 수 있는 것을 수 있다. 이렇게 하는 것을 수 있는 것을 것을 수 있는 것을 것을 수 있는 것을 것을 수 있는 것을 수 있는 것을 것을 것을 수 있는 것을 수 있는 것을 수 있는 것을 것을 것을 것 같이 않는 것을 것을 것을 것을 것을 것 같이 않는 것을 것 같이 없다. 것 같이 것 같이 없는 것 같이 없는 것 같이 없는 것 같이 없다. 것 같이 없는 것 같이 없다. 것 같이 없는 것 같이 없다. 것 같이 없는 것 같이 않는 것 같이 없는 것 같이 없는 것 같이 없다. 않은 것 같이 않는 것 않는 것 같이 없는 것 같이 없는 것 같이 않는 것 같이 없다. 것 같이 않는 것 같이 없는 것 같이 없는 것 같이 없다. 않은 것 같이 않는 것 않는 것 않는 것 않는 것 같이 않는 것 같이 않는 것 않는	94) - C C C C C C C C	10	96					
	100	4 	L 7.7					
PERCENT CLEARED	12.7	5.7	13.4					
LARCENY THEFT	2,037	208	1,829					
NUMBER CLEARED	301	26	275					
PERCENT CLEARED	14.8	12.5	15.0					
GRAND THEFT AUTO	. 890	40	850					
NUMBER CLEARED	89							
PERCENT CLEARED	10.0	7.5	and the second					
ADCON			00					
ARSON	24	1	23					
NUMBER CLEARED	*) 3 	0	3					
PERCENT CLEARED	12.5	0.0	13.0		ang nganggina salah karang pangan karanga			
, 🕸		STOLEN AND	RECOVERED	PROPERTY				
	AMO	DUNT STOLEN	° AMOUNT F	RECOVERED	PERCENT			
TOTAL		\$13,776,594		\$4,708,258	34.2			
CRIMINAL HOMICIDE		φ10,770,034 ^		φτ,100,200	0.0			
FORCIBLE RAPE		900			0.0			
ROBBERY	1997 	900 969,729	and the second					
		909,729	1	246,801	25.5			

1,981,635

2,907,020

7,917,310

242 \star West Hollywood Station

Ø

BURGLARY

LARCENY THEFT

**GRAND THEFT AUTO** 

Year in Review 1992

4.1

10.1


51.6

80,993

292,759

4,087,705

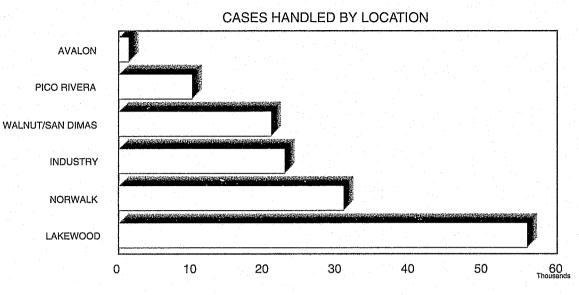
## FIELD Operations Region III



# Field Operations Region III Synopsis

<del>и.</del>	CALENDAR	CALENDAR		CRIME RATE PER 10,000 POPULATION		
	YEAR 1991	YEAR 1992	PERCENT CHANGE	1991	1992	
TOTAL CASES HANDLED	144,061	142,372	-1			
PARTIOFFENSES	59,033	58,583	-1	573.53	563.85	
CRIMINAL HOMICIDE	133	136	2	1.29	1.31	
FORCIBLE RAPE	347	342	-1	3.37	3.29	
ROBBERY	3,914	4,104	5	38.03	39.50	
AGGRAVATED ASSAULT	9,359	9,143	-2	90.93	88.00	
BURGLARY	12,371	12,064	-2	120.19	116.11	
LARCENY THEFT	21,170	20,402	-4	205.68	196.36	
GRAND THEFT AUTO	11,295	11,872	5	109.74	114.26	
ARSON	444	520	17	4.31	5.00	
PART II OFFENSES	56,134	53,829	-4	545.37	518.09	
NON-CRIMINAL CASES	28,894	29,960	4			
			· .			
TOTAL ARRESTS	35,067	33,378	-5			
ADULT ARRESTS	29,333	27,981	-5			
JUVENILE ARRESTS	5,734	5,397	-6			
TOTAL CASE ASSIGNMENTS	136,110	134,111	-1			
STOLEN AND RECOVERED PROPERTY						
AMOUNT STOLEN	106,778,753	112,711,852	6			
AMOUNT RECOVERED	34,749,360	37,210,668	7			
PERCENT RECOVERED	32.5	33.0				
5			CRIME RATE			
	AREA IN SQUARE	POPULATION	POPUL PART I OI	ATION FENSES	PERCENT	
ø	MILES	1992	1991	1992	CHANGE	
TOTAL AREA	554.27	1,038,989	573.53	563.85	-2	
UNINCORPORATED AREA	415.71	305,426	473.87	376.03	-21	
CONTRACT CITIES	138.56	733,563	634.98	642.04	1	

### **Field Operations Region III**

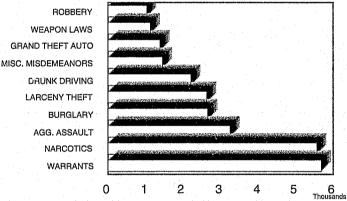


D

25 Thousands

20

TEN MOST FREQUENT ARRESTS



#### TEN MOST FREQUENT CASES

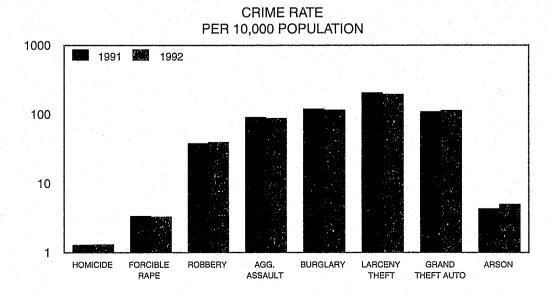
PERSONS MISSING NARCOTICS MISC. NON-CRIMINAL VEHICLE LAWS AGG. ASSAULT VANDALISM GRAND THEFT AUTO BURGLARY TRAFFIC ACCIDENTS LARCENY THEFT

0

5

10

15



## **Field Operations Region III**

	CASES HANDLED		JUVENILES	CASE ASSIGNMENTS		
CALENDAR YEAR 1992	<b>142,372</b>	<b>27,981</b>	<b>5,397</b>	<b>134,111</b>		
CALENDAR YEAR 1991	144,061	29,333	5,734	136,110		
CALENDAR YEAR 1990	128,338	32,411	6,732	118,311		
% CHANGE 1991 TO 1992	-1	-5	-6	-1		
PARTIOFFENSES						
CRIMINAL HOMICIDE*	136	65	21	136		
FORCIBLE RAPE*	342	78	15	342		
ROBBERY	4,104	727	301	4,037		
AGGRAVATED ASSAULT*	9,143	2,839	409	9,140		
BURGLARY	12,064	1,899	756	12,057		
LARCENY THEFT	20,402	2,218	409	20,375		
GRAND THEFT AUTO	11,872	770	606	11,839		
ARSON	520	25	20	517		
SUB-TOTAL	58,583	8,621	2,537	58,443		
ALL OTHER OFFENSES FORGERY FRAUD AND NSF CHECKS	2,524 1,885	84 279	8 25	2,485 1,776		
SEX OFFENSES, FELONIES	1,642	258	54	1,594		
SEX OFFENSES, MISDEMEANORS	1,451	222	5	1,250		
NON-AGGRAVATED ASSAULTS	3,033	551	178	3,026		
WEAPON LAWS	1,968	814	305	1,923		
OFFENSES AGAINST FAMILY	71	26	1	69		
NARCOTICS	7,275	5,177	387	6,943		
LIQUOR LAWS	701	98	111	679		
DRUNK/ALCOHOL/DRUGS	900	849	24	875		
DISORDERLY CONDUCT	4,079	149	49	3,949		
	10	11	1	9		
	12	8	0	4		
DRUNK DRIVING VEHICLE/BOAT	2,796	2,187	19	2,710		
VEHICLE/BOATING LAWS	8,660	838	45	7,485		
VANDALISM	10,300	203	510	9,912		
WARRANTS	104	5,650	30	76		
RECEIVING STOLEN PROPERTY	409	521	173	399		
FEDERAL OFFENSES W/O MONEY	16	11	0	16		
FEDERAL OFFENSES WITH MONEX	253	0	0	248		
FELONIES, MISCELLANEOUS	2,363	238	75	2,273		
MISDEMEANOR, MISCELLANEOUS	3,377	1,186	256	3,221		
SUB-TOTAL	<b>53,829</b>	<b>19,360</b>	<b>2,256</b>	<b>50,922</b>		
NON-CRIMINAL	33,029	19,000	2,230	50,922		
PERSONS MISSING	6,467	0	5	6,322		
JUVENILE, NON-CRIMINAL	278	0	576	191		
COMMITMENTS	13	0	0	13		
MISCELLANEOUS, NON-CRIMINAL C	7,631	0	23	6,901		
SUICIDE AND ATTEMPT	642	0	0	629		
MENTALLY ILL	493	0	0	480		
ACCIDENTS, TRAFFIC/VEH./BOAT ACCIDENTS, MISCELLANEOUS PERSONS DEAD SUB-TOTAL	13,237 453 746 <b>29,960</b>	0 0 0 0	0 0 6 <b>04</b>	9,181 345 684 <b>24,746</b>		

## **Field Operations Region III**

사람들은 2010년 2011년 2012년 2012	PARTIC	OFFENSES CLEARED	)
	ACTUAL KNOWN OFFENSES*	NUMBER CLEARED	PERCENT CLEARED
TOTAL PART I OFFENSES	58,265	14,369	24.7
CRIMINAL HOMICIDE	128	39	30.5
FORCIBLE RAPE	334	232	69.5
ROBBERY	4,093	1,023	25.0
AGGRAVATED ASSAULT	9,047	6,164	68.1
BURGLARY	12,022	1,430	11.9
	20,291	4,276	21.1
GRAND THEFT AUTO	11,838	1,121	9.5
ARSON	512	84	16.4
4			
			a Ali ang taong ta
어느님의 영영에서 왜 그 없어야 한 것이 없는지? 것 것 같아요. 물건에 많은 것이다.			
¢			
		RECOVERED PROP	
۰	STOLEN AND	D RECOVERED PROP	ERTY PERCENT
ہ در (ک	AMOUNT STOLEN	AMOUNT RECOVERED	PERCENT
TOTAL	AMOUNT STOLEN 112,711,852	AMOUNT RECOVERED 37,210,668	PERCENT 33.0
TOTAL CRIMINAL HOMICIDE	AMOUNT STOLEN 112,711,852 12,150	AMOUNT RECOVERED 37,210,668 9,000	PERCENT 33.0 74.1
TOTAL CRIMINAL HOMICIDE FORCIBLE RAPE	AMOUNT STOLEN <b>112,711,852</b> 12,150 5,056	AMOUNT RECOVERED 37,210,668 9,000 0	PERCENT <b>33.0</b> 74.1 0.0
TOTAL CRIMINAL HOMICIDE FORCIBLE RAPE ROBBERY	AMOUNT STOLEN <b>112,711,852</b> 12,150 5,056 10,795,211	AMOUNT RECOVERED 37,210,668 9,000 0 2,565,246	PERCENT 33.0 74.1 0.0 23.8
TÖTAL CRIMINAL HOMICIDE FORCIBLE RAPE ROBBERY BURGLARY	AMOUNT STOLEN <b>112,711,852</b> 12,150 5,056 10,795,211 24,364,129	AMOUNT RECOVERED 37,210,668 9,000 0 2,565,246 1,184,478	PERCENT 33.0 74.1 0.0 23.8 4.9
TOTAL CRIMINAL HOMICIDE FORCIBLE RAPE ROBBERY BURGLARY LARCENY THEFT	AMOUNT STOLEN <b>112,711,852</b> 12,150 5,056 10,795,211 24,364,129 22,986,549	AMOUNT RECOVERED 37,210,668 9,000 0 2,565,246 1,184,478 2,673,236	PERCENT 33.0 74.1 0.0 23.8 4.9 11.6
TÖTAL CRIMINAL HOMICIDE FORCIBLE RAPE ROBBERY BURGLARY	AMOUNT STOLEN <b>112,711,852</b> 12,150 5,056 10,795,211 24,364,129	AMOUNT RECOVERED 37,210,668 9,000 0 2,565,246 1,184,478	PERCENT 33.0 74.1 0.0 23.8 4.9 11.6
TOTAL CRIMINAL HOMICIDE FORCIBLE RAPE ROBBERY BURGLARY LARCENY THEFT	AMOUNT STOLEN <b>112,711,852</b> 12,150 5,056 10,795,211 24,364,129 22,986,549	AMOUNT RECOVERED 37,210,668 9,000 0 2,565,246 1,184,478 2,673,236	PERCENT 33.0 74.1 0.0 23.8 4.9 11.6
TOTAL CRIMINAL HOMICIDE FORCIBLE RAPE ROBBERY BURGLARY LARCENY THEFT	AMOUNT STOLEN <b>112,711,852</b> 12,150 5,056 10,795,211 24,364,129 22,986,549	AMOUNT RECOVERED 37,210,668 9,000 0 2,565,246 1,184,478 2,673,236	PERCENT 33.0 74.1 0.0 23.8 4.9 11.6
TOTAL CRIMINAL HOMICIDE FORCIBLE RAPE ROBBERY BURGLARY LARCENY THEFT	AMOUNT STOLEN <b>112,711,852</b> 12,150 5,056 10,795,211 24,364,129 22,986,549	AMOUNT RECOVERED 37,210,668 9,000 0 2,565,246 1,184,478 2,673,236	PERCENT 33.0 74.1 0.0 23.8 4.9 11.6
TOTAL CRIMINAL HOMICIDE FORCIBLE RAPE ROBBERY BURGLARY LARCENY THEFT	AMOUNT STOLEN <b>112,711,852</b> 12,150 5,056 10,795,211 24,364,129 22,986,549	AMOUNT RECOVERED 37,210,668 9,000 0 2,565,246 1,184,478 2,673,236	PERCENT 33.0 74.1 0.0 23.8 4.9 11.6
TOTAL CRIMINAL HOMICIDE FORCIBLE RAPE ROBBERY BURGLARY LARCENY THEFT	AMOUNT STOLEN <b>112,711,852</b> 12,150 5,056 10,795,211 24,364,129 22,986,549	AMOUNT RECOVERED 37,210,668 9,000 0 2,565,246 1,184,478 2,673,236	PERCENT 33.0 74.1 0.0 23.8 4.9 11.6
TOTAL CRIMINAL HOMICIDE FORCIBLE RAPE ROBBERY BURGLARY LARCENY THEFT	AMOUNT STOLEN <b>112,711,852</b> 12,150 5,056 10,795,211 24,364,129 22,986,549	AMOUNT RECOVERED 37,210,668 9,000 0 2,565,246 1,184,478 2,673,236	

\* Unfounded not included.

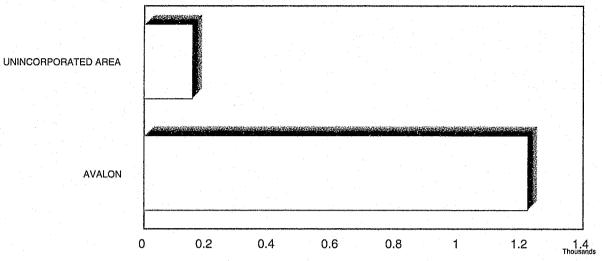




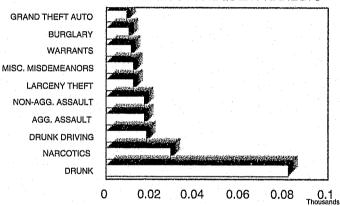
#### Avalon Station Synopsis

		CALENDAR YEAR	PERCENT	CRIME RA 10,000 POP	이 집에 가지 않는 것 같아요. 같이 많은 것 같아요. 가지 않는 것 같아요. 가지 않는 것이 같아요. 가지 않는 것이 없는 것이 없는 것이 없는 것이 없는 것이 없다. 가지 않는 것이 없는 것이 않는 것이 없는 것이 없는 것이 않는 것이 않는 것이 않는 것이 않는 것이 않는 것이 없는 것이 없 않 않이 않
	1991	1992	CHANGE	1991	1992
TOTAL CASES HANDLED	1,523	1,375	-10		
PARTIOFFENSES	303	287	-5	879.54	821.88
CRIMINAL HOMICIDE FORCIBLE RAPE	0 3	0 3	0 0	0.00 8.71	0.00 8.59
ROBBERY AGGRAVATED ASSAULT	1 28	0 34	0 21	2.90 81.28	0.00 97.37
BURGLARY LARCENY THEFT	49 198	30 205	-39 4	142.24 574.75	85.91 587.06
GRAND THEFT AUTO	21 3	12 3	-43 0	60.96 8.71	34.36 8.59
PART II OFFENSES	528	395	-25	1,523.66	1,131.16
NON-CRIMINAL CASES	692	693	0		
TOTAL ARRESTS	382	237	-38		
ADULT ARRESTS JUVENILE ARRESTS	344 38	213 24	-38 -37		
TOTAL CASE ASSIGNMENTS	1,395	1,308	-6		
STOLEN AND RECOVERED					
AMOUNT STOLEN AMOUNT RECOVERED	281,097 60,364	152,562 38,527	-46 -36		
PERCENT RECOVERED	21.5	25.3			
	AREA IN SQUARE	POPULATION.	CRIME RATE POPUL <u>PART I OF</u>	ATION	PERCENT
	MILES	1992	1991	1992	CHANGE
	131.23	3,492	879.54	821.88	-7
	129.98 1.25	527 2,965	379.51 969.84	379.51 900.51	-7

CASES HANDLED BY LOCATION



#### TEN MOST FREQUENT ARRESTS



#### TEN MOST FREQUENT CASES HANDLED

MISD. MISC. AGG. ASSAULT DRUNK DRIVING NON-AGG, ASSAULT VANDALISM NARCOTICS DRUNK TRAFFIC ACCIDENTS LARCENY THEFT MISC. NON-CRIMINAL

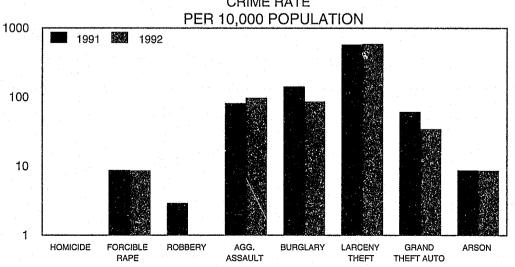
0

0.1

0.2

0.3

0,4



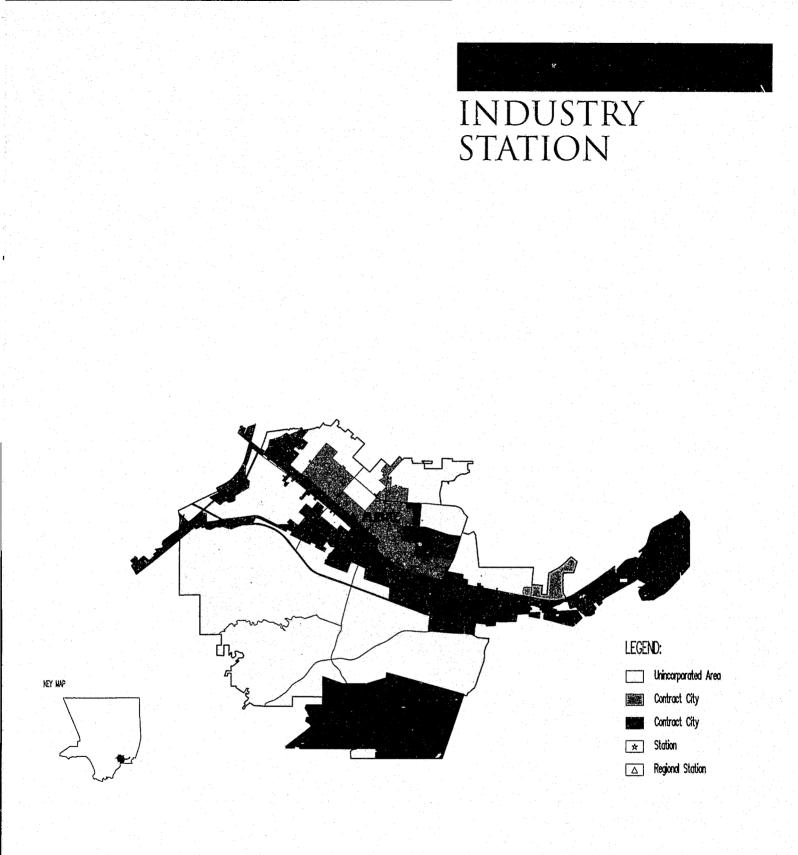
**CRIME RATE** 

0.5 0.6

	CASES AND ARRESTS							
	CASES HANDLED	ADULTS ARRESTED	JUVENILES ARRESTED	CASE ASSIGNMENTS				
CALENDAR YEAR 1992 CALENDAR YEAR 1991 CALENDAR YEAR 1990 % CHANGE/1991 TO 1992	<b>1,375</b> 1,523 1,174 -10	<b>213</b> 344 254 -38	<b>24</b> 38 19 -37	<b>1,308</b> 1,395 1,153 -6				
PART I OFFENSES CRIMINAL/HOMICIDE* FORCIBLE RAPE* ROBBERY AGGRAVATED ASSAULT* BURGLARY LARCENY THEFT GRAND THEFT AUTO ARSON SUB-TOTAL	0 3 0 34 30 205 12 3 <b>287</b>	0 1 0 17 6 11 5 1 <b>41</b>	0 0 0 4 1 4 0 <b>9</b>	0 3 0 34 30 205 12 3 <b>287</b>				
ALL OTHER OFFENSES FORGERY FRAUD AND NSF CHECKS SEX OFFENSES, FELONIES SEX OFFENSES, FELONIES SEX OFFENSES, MISDEMEANORS NON-AGGRAVATED ASSAULTS WEAPON LAWS OFFENSES AGAINST FAMILY NARCOTICS LIQUOR LAWS DRUNK/ALCOHOL/DRUGS DISORDERLY CONDUCT VAGRANCY GAMBLING DRUNK DRIVING VEHICLE/BOAT VEHICLE/BOATING LAWS VANDALISM WARRANTS RECEIVING STOLEN PROPERTY FEDERAL OFFENSES W/O MONEY FEDERAL OFFENSES WITH MONEY FEDERAL OFFENSES WITH MONEY FEDERAL OFFENSES WITH MONEY FELONIES, MISCELLANEOUS MISDEMEANOR, MISCELLANEOUS	3 25 5 0 37 3 4 71 3 98 8 0 0 0 36 9 48 0 0 0 36 9 48 0 0 2 10 33 <b>395</b>	2 0 0 15 1 0 27 0 81 2 0 0 81 2 0 0 16 1 1 1 1 1 1 1 1 2 0 0 0 3 12 172	0 0 0 2 1 0 2 2 1 0 0 0 0 0 0 0 0 0 0 0	3 23 5 0 37 3 3 64 3 97 8 0 0 0 32 8 44 0 0 0 0 2 8 44 32 37 3 73				
NON-CRIMINAL PERSONS MISSING JUVENILE, NON-CRIMINAL COMMITMENTS MISCELLANEOUS, NON-CRIMINAL SUICIDE AND ATTEMPT MENTALLY ILL ACCIDENTS, TRAFFIC/VEH./BOAT ACCIDENTS, MISCELLANEOUS PERSONS DEAD SUB-TOTAL	8 0 517 5 1 112 33 17 <b>693</b>	0 0 0 0 0 0 0 0 0 0 0 0	0 4 0 1 0 0 0 0 5	7 0 494 4 1 104 24 14 <b>648</b>				

	UNINCORPORATED CITY OF AVALON					
	CASES HANDLED	ADULTS ARRESTED	JUVENILES	CASES HANDLED	ADULTS ARRESTED	JUVENILES ARRESTED
CALENDAR YEAR 1992	153	14	1	1,222	199	23
CALENDAR YEAR 1991	169	21	0	1,354	323	38
CALENDAR YEAR 1990	141	19	4		235	15
% CHANGE 1991 TO 1992	-9	-33	•	-10	-38	-39
PARTIOFFENSES		<u></u>		-		• ,
CRIMINAL HOMICIDE*	0	Ö	0	0	0	Ó
FORCIBLE RAPE*	1. 0	. 1		-	0	0
ROBBERY		0			0	0
AGGRAVATED ASSAULT*	0	0			-	0
BURGLARY	 	U 4	0		17	0
			0		5	4
	16		0	100	10	1
GRAND THEFT AUTO	0	2	0		3	4
ARSON		0	0		1	0
SUB-TOTAL	20	5	0	267	36	9
ALL OTHER OFFENSES						
FORGERY	0	1	0	· · · · ·	. 1	0
FRAUD AND NSF CHECKS	3	0	0	22	0	С. C
SEX OFFENSES, FELONIES	5	0	0	0	0	0
SEX OFFENSES, MISDEMEANORS	0	0	0	0	0	0
NON-AGGRAVATED ASSAULTS	1	2	0	36	13	2
WEAPON LAWS	Ó	0	0	3	1	
OFFENSES AGAINST FAMILY	0	Ŭ,	0		0	0
NARCOTICS	3	1	0	1 .	26	<b>9</b>
LIQUOR LAWS	0	0	0	3	0	2
DRUNK/ALCOHOL/DRUGS	2	1	0		80	
DISORDERLY CONDUCT	0	0	0		. 00	
VAGRANCY	0	0	0	1 · · · ·	20	0
	1	. –		1		. 0
GAMBLING	0	0	0	•	0	0
DRUNK DRIVING VEHICLE/BOAT	4	1	1	32	15	1
VEHICLE/BOATING LAWS	0	0	0	9	1	0
VANDALISM	3	0	0	45	1	0
WARRANTS	0	Ó	0	0	11	0
RECEIVING STOLEN PROPERTY	0	0	0	0	0	0
FEDERAL OFFENSES W/O MONEY	0	0	. 0	. 0	0	0
FEDERAL OFFENSES WITH MONEY	0	0	0	2	0	0
FELONIES, MISCELLANEOUS	0	2	0	10	1	0
MISDEMEANOR, MISCELLANEOUS	6	1	· · · 0	27	. 11	0
SUB-TOTAL	27	9	1	368	163	9
NON-CRIMINAL		· · ·				· · ·
PERSONS MISSING	3	Ö	0	5	0	0
JUVENILE, NON-CRIMINAL	0	0	0	_	0	0
COMMITMENTS	0	0	0		0	· 4
MISCELLANEOUS, NON-CRIMINAL	37	0	0	, i	0	. 0
SUICIDE AND ATTEMPT	}			1	0	1
	2	0	0	l l	0	0
MENTALLY ILL	0	0	0		0	0
ACCIDENTS, TRAFFIC/VEH./BOAT	28	0	0	84	0	0
ACCIDENTS, MISCELLANEOUS	24	0	0	9	0	0
PERSONS DEAD	12	0	0	5	0	0
SUB-TOTAL	106	0	. 0	587	0	5

1	PART I OFFENSES CLEARED							
ACTUAL KNOWN OFFENSES	STATION TOTAL	UNINCORPORATED	CITY OF "AVALON					
TOTAL PART I OFFENSES	271	20	251					
NUMBER CLEARED	61	4	57	· · · · ·				
PERCENT CLEARED	22.5	20.0	22.7					
CRIMINAL HOMICIDE	0	0	0					
	0	0	0					
	0.0	0.0	0.0					
FORCIBLE RAPE	3	1	2					
NUMBER CLEARED	1	1	· ol					
	33.3	0.0	0.0					
ROBBERY	0	0	о					
NUMBER CLEARED	0	0	0					
PERCENT CLEARED	0.0	0.0	0.0					
AGGRAVATED ASSAULT	34	4	33		-			
NUMBER CLEARED	23	1	22					
PERCENT CLEARED	67.6	100.0	66.7					
BURGLARY	28	1	27					
NUMBER CLEARED	7	1	6					
PERCENT CLEARED	25.0	100.0	22.2	ĺ				
LARCENY THEFT	192	16	176					
	25	1	24					
PERCENT CLEARED	13.0	6.3	13.6					
GRÅND THEFT AUTO	11	0	11					
NUMBER CLEARED	4	0	4					
PERCENT CLEARED	36.4	0.0	36.4					
ARSON	3	1	2					
NUMBER CLEARED	1	0	1					
PERCENT CLEARED	33.3	0.0	50.0	un anticipation de la companya de la				
1) 1)	¢	STOLEN AND F	RECOVERED F	PROPERTY				
6	AMC		AMOUNT RI	ECOVERED	, PERCENT			
TOTAL		\$152,562		\$38,527	25.3			
CRIMINAL HOMICIDE		0		0	0.0			
FORCIBLE RAPE		0		0	0.0			
"₃ROBBERY "		o		о	0.0			
BURGLARY		10,900		101	0.9			
		125,159		27,125	21.7			
GRAND THEFT AUTO	1	16,503		11,301	68.5			

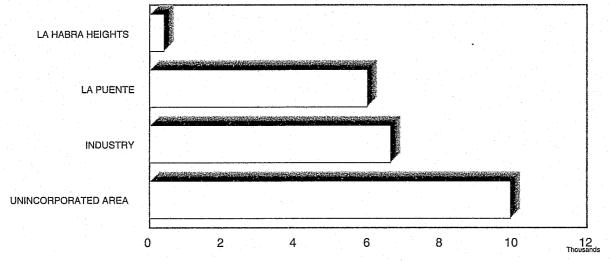


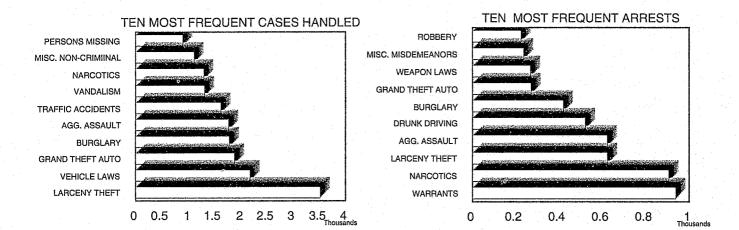
#### Industry Station Synopsis

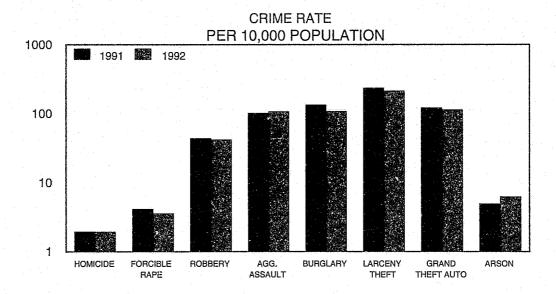
s. 🔪	CALENDAR	CALENDAR	a	CRIME RA 10,000 POP	이렇게 잘 잘 들었어요. 이 집 가지 않았어요. 그 같아요.
	YEAR 1991	YEAR 1992	PERCENT CHANGE	1991	1992
TOTAL CASES HANDLED	23,329	22,917	-2		<u></u>
PART I OFFENSES	10,629	9,823	-8	647.91	595.10
CRIMINAL HOMICIDE	32	32	0	1.95	1.94
FORCIBLÉ RAPE	68	59	-13	4.15	3.57
ROBBERY	718	691	-4	43.77	41.86
AGGRAVATED ASSAULT	1,669	1,765	6	101,74	106.93
BURGLARY	2,200	1,779	-19	134.10	107.78
LARCENY THEFT	3,865	3,517	-9	235.60	213.07
© GRAND THEFT AUTO	1,996	1,877	-6	121.67	113.71
ARSON	81	103	27	4.94	6.24
PART II OFFENSES	9,184	9,167	0	559.83	555.35
NON-CRIMINAL CASES	3,516	3,927	12		
TOTAL ARRESTS	6,816	6,231	-9		
ADULT ARRESTS	5,710	5,226	-8		
JUVENILE ARRESTS	1,106	1,005	-9		
TOTAL CASE ASSIGNMENTS	22,657	22,030	-3		
STOLEN AND RECOVERED PROPERTY					
AMOUNT STOLEN	25,713,083	23,769,547	-8		
AMOUNT RECOVERED	8,848,515	7,942,331	-10		
PERCENT RECOVERED	34.4	33.4			
ана такимана стана с О	AREA IN SQUARE	الام» <u>POPULATION</u>	CRIME RATE F POPULA PART LOFF	TION	° PERCENT
<u> </u>	MILES	1992	1991 <i>"</i>	1992	CHANGE
TOTAL AREA	64.96	165,066	647.91	595.10	-8
	43.18	121,005	429.39	391.72	-9
CITY OF INDUSTRY	11.94	675	49,746.43	42,503.70	-15
CITY OF LA HABRA HEIGHTS	6.39	6,251	173.47	150.38	-13
CITY OF LA PUENTE	3.45	37,135	600.46	570.89	-5

#### **Industry Station**

CASES HANDLED BY LOCATION







## **Industry Station**

	CASES AND ARRESTS						
а. А	CASES HANDLED	ADULTS ARRESTED	JUVENILES ARRESTED	CASE ASSIGNMENTS			
CALENDAR YEAR 1992 CALENDAR YEAR 1991 CALENDAR YEAR 1990 % CHANGE 1991 TO 1992	<b>22,917</b> 23,329 24,645 -2	<b>5,226</b> 5,710 7,083 -8	<b>1,005</b> 1,106 1,148 -9	<b>22,030</b> 22,657 22,904 -3			
PART I OFFENSES CRIMINAL HOMICIDE* FORCIBLE RAPE* ROBBERY AGGRAVATED ASSAULT* BURGLARY LARCENY THEFT GRAND THEFT AUTO ARSON	32 59 691 1,765 1,779 3,517 1,877 103 <b>9,823</b>	17 17 170 539 272 533 151 7 <b>1,706</b>	3 55 84 149 91 121 5 <b>513</b>	32 59 678 1,765 1,777 3,513 1,875 101 <b>9,800</b>			
ALL OTHER OFFENSES FORGERY FRAUD AND NSF CHECKS SEX OFFENSES, FELONIES SEX OFFENSES, FELONIES SEX OFFENSES, MISDEMEANORS NON-AGGRAVATED ASSAULTS WEAPON LAWS OFFENSES AGAINST FAMILY NARCOTICS LIQUOR LAWS DRUNK/ALCOHOL/DRUGS DISORDERLY CONDUCT VAGRANCY GAMBLING DRUNK DRIVING VEHICLE/BOAT VEHICLE/BOATING LAWS VANDALISM WARRANTS RECEIVING STOLEN PROPERTY FEDERAL OFFENSES W/O MONEY FEDERAL OFFENSES W/O MONEY FEDERAL OFFENSES WITH MONEY FEDERAL OFFENSES WITH MONEY FEDERAL OFFENSES WITH MONEY FELONIES, MISCELLANEOUS MISDEMEANOR, MISCELLANEOUS	420 370 267 225 497 423 4 1,291 70 188 461 2 0 566 2,171 1,305 11 73 0 33 389 401 <b>9,167</b>	14 57 42 61 106 184 20 191 20 2 0 519 141 46 933 103 103 103 103 103 7 197 <b>3,520</b>	2 4 13 1 34 85 0 62 15 9 4 0 0 3 12 103 5 22 0 0 13 41 <b>428</b>	408 365 258 173 495 412 4 1,263 68 180 444 2 0 0 544 1,982 1,265 8 69 0 32 380 381 <b>8,733</b>			
NON-CRIMINAL PERSONS MISSING JUVENILE, NON-CRIMINAL COMMITMENTS MISCELLANEOUS, NON-CRIMINAL SUICIDE AND ATTEMPT MENTALLY ILL ACCIDENTS, TRAFFIC/VEH./BOAT ACCIDENTS, MISCELLANEOUS PERSONS DEAD SUB-TOTAL	884 5 4 1,103 97 45 1,618 23 148 <b>3,927</b>	0 0 0 0 0 0 0 0 0 0 0 0 0 0	0 59 0 5 0 0 0 0 0 64	867 5 4 1,065 95 43 1,262 18 138 <b>3,497</b>			

This page left intentionally blank.

#### **Industry Station**

	UNINCORPORATED			СІТ	Y OF INDU	STRY
2	CASES HANDLED	ADULTS ARRESTED	JUVENILES ARRESTED	CASES HANDLED	ADULTS ARRESTED	JUVENILES ARRESTED
CALENDAR YEAR 1992	9,914	2,081	488	6,626	1,322	231
CALENDAR YEAR 1991	10,113	2,015	543		1,570	210
CALENDAR YEAR 1990	10,598		511		1	220
한 것, 그는 바람은 것을 만들었다. 정말 것을 가지만 한 것을 많이야? 것을 가지 않는 것을 만들었다. 나는 것 사람들 것 같다.	1	2,470	-10		-16	
% CHANGE 1991 TO 1992	-2	3	-10	3	-10	10
PART I OFFENSES						
CRIMINAL HOMICIDE*	15	11	2	3	1	0
FORCIBLE RAPE*	37	10	. 3	4	1	0
ROBBERY	334	79	31	142	29	7
AGGRAVATED ASSAULT*	1,069	322	55	183	49	13
BURGLARY	1,076	79	72	299	140	35
LARCENY THEFT	1,369	59	16		397	65
GRAND THEFT AUTO	782	67	69		23	21
ARSON	58	7	3		20	
SUB-TOTAL	7	634	251	2,869	640	142
	<u> </u>		201	2,000	040	
ALL OTHER OFFENSES						
FORGERY	114	3	0	238	4	2
FRAUD AND NSF CHECKS	59	13	1	271	34	3
SEX OFFENSES, FELONIES	189	24	8	1 . · · ·	4	2
SEX OFFENSES, MISDEMEANORS	111	12	· · · · · 0		27	0
NON-AGGRAVATED ASSAULTS	244	49	15	111	24	13
WEAPON LAWS	202	92	40	75	30	22
OFFENSES AGAINST FAMILY	3	1	0	0	0	0
NARCOTICS	577	361	30	116	56	6
LIQUOR LAWS	25	8	13		1	0
DRUNK/ALCOHOL/DRUGS	79	76	6		44	ň
DISORDERLY CONDUCT	292	11	2	43	5	
VAGRANCY	0	0		5 ·		0
	1	-				
GAMBLING	0	0	-	-		
DRUNK DRIVING VEHICLE/BOAT	124	134	0			2
VEHICLE/BOATING LAWS	527	69	6		28	3
VANDALISM	706	12	44		13	20
WARRANTS	6	448	3	0	162	1
RECEIVING STOLEN PROPERTY	38	38	11	19	27	5
FEDERAL OFFENSES W/O MONEY	0	1	0	0	· · · · O	0
FEDERAL OFFENSES WITH MONEY	4	<sup>0</sup> 0	0	19	0	0
FELONIES, MISCELLANEOUS	173	15	6	119	9	2
MISDEMEANOR, MISCELLANEOUS	179	80	13			6
SUB-TOTAL		1,447	198			88
NON-CRIMINAL						
방법을 수가 방법은 실패로 사람이 같은 것은 것이 같아요. 아이들 것 않는 것이 가지 않는 것이 가지 않는 것이다.	005			· ·		
PERSONS MISSING	635	0	0		0	U
JUVENILE, NON-CRIMINAL	2	0	38		0	1
COMMITMENTS	2	0	0	1 . <b>-</b>	0	0
MISCELLANEOUS, NON-CRIMINAL	651	- °0	. 1	227	0	
SUICIDE AND ATTEMPT	65	0	0	4	0	C
MENTALLY ILL	28	· · · 0	0	3	0	0
ACCIDENTS, TRAFFIC/VEH./BOAT	43	0	0	1,023	0	) O
ACCIDENTS, MISCELLANEOUS	4	0	. o		0	Ó
PERSONS DEAD	92	Ő	0		0	
SUB-TOTAL	4		39		-	4
JUD-IUIAL	1,322	U	39	1,295	U	l I

# Industry Station (continued)

	CITY OF	LA HABRA	<b>HEIGHTS</b>	CITY	OF LA PL	JENTE 📡
	CASES HANDLED	ADULTS ARRESTED	JUVENILES ARRESTED	CASES HANDLED	ADULTS ARRESTĘD	JUVENILES ARRESTED
CALENDAR YEAR 1992	395	37	4	5,982		
CALENDAR YEAR 1991	471	64	8		•	345
CALENDAR YEAR 1990	410	46	6	6,927	2,714	1
% CHANGE 1991 TO 1992	-16	-42	-50	-5	-13	-18
PART I OFFENSES						
CRIMINAL HOMICIDE*	1	0	0	13	5	1
FORCIBLE RAPE*	2	1.	0		5	2
ROBBERY	3	1	0		61	17
AGGRAVATED ASSAULT*	14	.3	1	499	165	15
BURGLARY	38	5	0	366	48	42
LARCENY THEFT	28	1	0		76	10
GRAND THEFT AUTO ARSON			0	430 23	60 0	31
SUB-TOTAL	94	12	<b>1</b>	2,120	420	119
ALL OTHER OFFENSES	1		<u> </u>			
FORGERY	14	0	0	54	7	0
FRAUD AND NSF CHECKS	1	0		39	10	0
SEX OFFENSES, FELONIES	2	0 0	Ö	72	14	3 3
SEX OFFENSES, MISDEMEANORS	2	0	o o		22	1
NON-AGGRAVATED ASSAULTS	5	0	0	137	33	6
WEAPON LAWS	8	3	0	138	59	23
OFFENSES AGAINST FAMILY	0	0	0		1	0
NARCOTICS	7	1	0	001	426	26
	0	0	0	40	11	2
DRUNK/ALCOHOL/DRUGS DISORDERLY CONDUCT	0 13	0		70	71	3
VAGRANCY	0	0			1	0
GAMBLING	0	ŏ	o o	1 ··· ·	0	
DRUNK DRIVING VEHICLE/BOAT	9	5	Ō	230	204	1
VEHICLE/BOATING LAWS	76	6	1	765	38	2
VANDALISM	31	0	2	294	21	37
WARRANTS	1	10	. 0	· · ·	313	1
RECEIVING STOLEN PROPERTY	0	0	0		38	6
FEDERAL OFFENSES W/O MONEY	0	0				0
FEDERAL OFFENSES WITH MONEY FELONIES, MISCELLANEOUS	3	0	0	93	13	05
MISDEMEANOR, MISCELLANEOUS	9	0	0	139	80	22
SUB-TOTAL	185	25	3		1,366	
NON-CRIMINAL						
PERSONS MISSING	6	0	0	236	0	· · · · · · · · · · 0
JUVENILE, NON-CRIMINAL	0	0	0			20
COMMITMENTS	0	0	0		0	0
MISCELLANEOUS, NON-CRIMINAL	25	0	O	200	0	4
SUICIDE AND ATTEMPT	6	0	0		0	0
MENTALLY ILL	2	0	0	12	0	0
ACCIDENTS, TRAFFIC/VEH./BOAT	77	0	0	475	0 <sup>1</sup>	0
ACCIDENTS, MISCELLANEOUS	0	0	0	2		0
PERSONS DEAD	0	0	0		0	0
SUB-TOTAL	116	0	0	994	0	24

#### **Industry Station**

φ	PART I OFFENSES CLEARED							
ACTUAL KNOWN OFFENSES	STATION TOTAL	UNINCORPORATED	CITY OF INDUSTRY	CITY OF LA HABRA HEIGHTS	" CITY OF LA PUENTE			
TOTAL PART I OFFENSES	9,754	4,706	2,853	91	2,104			
NUMBER CLEARED	2,485	1,032	847	16	590			
PERCENT CLEARED	25.5	21.9	29.7	17.6	28.0			
CRIMINAL HOMICIDE	32	15	3	1	13			
NUMBER CLEARED	8	5	o	0	3			
PERCENT CLEARED	25.0	33.3	0.0	0.0	23.1			
FORCIBLE RAPE	58	36	4	2	16			
NUMBER CLEARED	37	23	1	1	12			
PERCENT CLEARED	63.8	63.9	25.0	50.0	75.0			
ROBBERY	685	332	141	3	209			
NUMBER CLEARED	176	77	40	0	59			
PERCENT CLEARED	25.7	23.2	28.4	0.0	28.2			
AGGRAVATED ASSAULT	1,743	1,056	181	13	493			
NUMBER CLEARED	1,039	623	94	7	315			
	59.6	59.0	51.9	53.8	63.9			
BURGLARY	1,775	1,073	299	38	365			
NUMBER CLEARED	184	108	35	4	37			
PERCENT CLEARED	10.4	10.1	11.7	10.5	10.1			
LARCENY THEFT	3,493	1,358	1,550	28	557			
NUMBER CLEARED	911	134	652	3	122			
PERCENT CLEARED	26.1	9.9	42.1	10.7	21.9			
GRAND THEFT AUTO	1,867	779	655	5	428			
NUMBER CLEARED	120	54	24	1	41			
PERCENT CLEARED	6.4	6.9	3.7	20.0	9.6			
ARSON	101	57	20	1	23			
NUMBER CLEARED	10	8	1	0	- 1			
PERCENT CLEARED	9.9	14.0	5.0	0.0	4.3			
		STOLEN AND	RECOVERED	PROPERTY				
9.19. ا	AMC	OUNT STOLEN	AMOUNT R	ECOVERED	PERCENT			
TOTAL		\$23,769,547	-	\$7,942,331	33.4			
CRIMINAL HOMICIDE		0		0	0.0			
FORCIBLE RAPE *		2,200		0	0.0			
ROBBERY		2,698,486		508,565	18.8			
DUDOLADY.		1010 517	1	000 4 40				

4,046,517

6,910,875

10,111,469

6.4

18.4

58.3

260,143

1,274,847

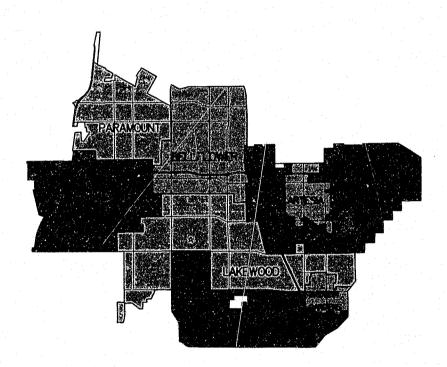
5,898,776

BURGLARY

LARCENY THEFT

**GRAND THEFT AUTO** 

LAKEWOOD Station



LEGEND: ↓ Unincorporated Area Contract City ↓ Contract City ↓ Siution ↓ Regional Station

KEY MAP





Synopsis

5 - 5 - 5 - 5 - 5 - 5 - 5 - 5 - 5 - 5 -	CALENDAR	CALENDAR	8	CRIME RAT 10,000 POPU	영혼 아이는 옷을 많다고 있는 것이 나라 물을 들었다.
0 0 0	YEAR 1991	YEAR 1992	PERCENT CHANGE	<u>19</u> 91	1992
TOTAL CASES HANDLED	57,216	55,957	-2	<u>ى ئەركەت بەركەت بەر</u>	<u>يى دېنېمىكە بىلەر ئەتەمەمەر ئەتەمەمەر بەرمەمەمەمەمەمەمەمەمەمەمەمەمەمەمەمەمەمەم</u>
PÁRT I OFFENSES	24,680	25,800	5	694.15	719.98
	56	52	-7	1.58	1.45
FORCIBLE RAPE	127	130	2	3.57	3.63
ROBBERY	1,905	2,077	9	53.58	57.96
AGGRAVATED ASSAULT	3,549	3,442	-3	99.82	96.05
BURGLARY	4,801	5,165	8	135.03	144.13
LARCENY THEFT	8,838	8,907	7	248.58	248.56
GRAND THEFT AUTO	5,268	5,882	12	148.17	164.14
ARSON	136	145	7	3.83	4.05
PART II OFFENSES	20,354	18,295	-10	572.48	510.54
NON-CRIMINAL CASES	12,182	11,862	-3		
TOTAL ARRESTS	11,053	11,226	2		
ADULT ARRESTS	9,175	9,449	3		an a
JUVENILE ARRESTS	1,878	1,777	-5		
TOTAL CASE ASSIGNMENTS	52,710	52,278	-1		
STOLEN AND RECOVERED PROPERTY		n an an Ara An Ara An Ara An Ara			
AMOUNT STOLEN	42,300,915	49,787,994	18		
AMOUNT RECOVERED	15,361,842	18,103,378	18		
PERCENT RECOVERED	36.3	36.4	To a construction of the second state of second 1. Assoc Second		
Ø	, AREA IN SQUARE	POPULATION	CRIME RATE POPUL <u>PART I OF</u>	ATION	PERCENT
	MILES	1992	1991	1992	CHANGE
TOTAL AREA	44.00	358,345	694.15	719.98	4
UNINCORPORATED AREA	1.29	1,830	273.06	196.72	-28
CITY OF ARTESIA	1.61	15,548	500.52	634.17	27
	6.15	62,287	663.27	716.20	8
CITY OF CERRITOS	8.79	53,111	742.49	793.43	7
	1 a a a l	ابمعمد	· · · · · · · · · · · · · · · · · · ·		-

0.96

9.54

11.00

4,66

13,394

73,138

89,824

49,213

860.03

600.76

765.43

785.63

**CITY OF LAKEWOOD** 

CITY OF LONG BEACH

**CITY OF PARAMOUNT** 

**CITY OF HAWAIIAN GARDENS** 

Year in Review 1992

0

0

-5

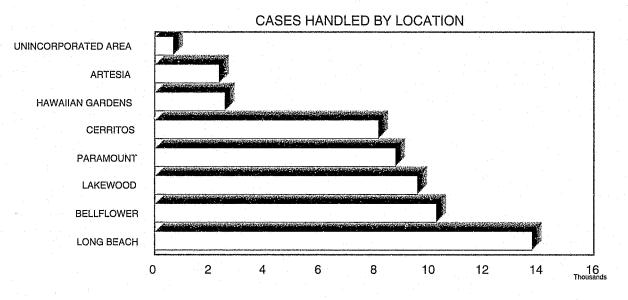
5

861.58

601.06

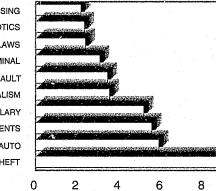
724.64

821.73

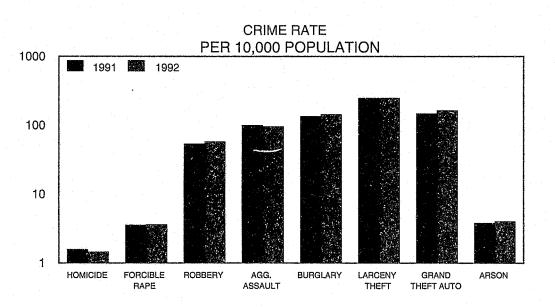


10 Thousands





PERSON MISSING NARCOTICS VEHICLE LAWS MISC. NON-CRIMINAL AGG. ASSAULT VANDALISM BURGLARY TRAFFIC ACCIDENTS GRAND THEFT AUTO LARCENY THEFT



WEAPON LAWS

MISC. MISDEMEANORS

GRAND THEFT AUTO

DRUNK DRIVING

AGG. ASSAULT

BURGLARY

WARRANTS

NARCOTICS

0

0.5

LARCENY THEFT

ROBBERY

TEN MOST FREQUENT ARRESTS

1

1.5

2 Thousands

0 10	CASES AND ARRESTS					
<b>9</b> .	CASES HANDLED	ADULTS ARRESTED	JUVENILES ARRESTED	CASE ASSIGNMENTS		
CALENDAR YEAR 1992	55,957	9,449	1,777	52,278		
CALENDAR YEAR 1991	57,216	9,175	1,878	52,710		
CALENDAR YEAR 1990	41,119	8,758	2,049	37,235		
% CHANGE 1991 TO 1992	-2	3	-5	-1		
PARTIOFFENSES				· · · · · · · · · · · · · · · · · · ·		
CRIMINAL HOMICIDE*	52	22	10	52		
FORCIBLE RAPE*	130	25	8	130		
ROBBERY	2,077	298	122	2,061		
AGGRAVATED ASSAULT*	3,442	895	124	3,442		
RURGLARY	5,165	910	302	5,165		
LARCENY THEFT	8,907	915	161	8,903		
GRAND THEFT AUTO	5,882	252	224	5,862		
ARSON SUB-TOTAL	145 <b>25,800</b>	7 <b>3,324</b>	2 953	<sup>144</sup> 25,759		
ALL OTHER OFFENSES						
FORGERY	1,374	30	3	1,359		
FRAUD AND NSF CHECKS	463	144	16	423		
SEX OFFENSES, FELONIES	642	99	17	630		
SEX OFFENSES, MISDEMEANORS	640	130	2	513		
NON-AGGRAVATED ASSAULTS	1,180	197	56	1,180		
WEAPON LAWS	655	284	72	641		
OFFENSES AGAINST FAMILY	36	5	0	35		
NARCOTICS	2,334	1,829	100	2,177		
LIQUOR LAWS	70	22	27	67		
DRUNK/ALCOHOL/DRUGS	153	100	4	150		
	1,664	53	16	1,605		
	4	4	0	3		
GAMBLING DRUNK DRIVING VEHICLE/BOAT	820	2 527	5	797		
VEHICLE/BOATING LAWS	2,387	256	12	1,879		
VANDALISM	3,539	49	86	3,385		
WARRANTS	44	1,761	18	29		
RECEIVING STOLEN PROPERTY	188	208	68	186		
FEDERAL OFFENSES W/O MONEY	6	3	o	6		
FEDERAL OFFENSES WITH MONEY	104	0	0	101		
FELONIES, MISCELLANEOUS	910	73	21	864		
MISDEMEANOR, MISCELLANEOUS	1,080	349	78	1,034		
SUB-TOTAL	. 18,295	6,125	601	17,065		
PERSONS MISSING	2,169	0	1	2,114		
JUVENILE, NON-CRIMINAL	20	0	219	20		
COMMITMENTS	7	0	0	7		
MISCELLANEOUS, NON-CRIMINAL	3,069	0	3	2,561		
	245	0	0	240		
	206	0	0	199		
ACCIDENTS, TRAFFIC/VEH./BOAT	5,544	0	0	3,825		
ACCIDENTS, MISCELLANEOUS PERSONS DEAD	323 279	0	0	240 248		
SUB-TOTAL		0	223			
SUB-IUIAL	11,002	<u> </u>	223	9,454		

This page left intentionally blank.

	UNINCORPORATED CITY OF ARTES						
4 	CASES HANDLED	ADULTS ARRESTED	JUVENILES ARRESTED	CASES HANDLED	ADULTS ARRESTED	JUVENILES ARRESTED	
CALENDAR YEAR 1992 CALENDAR YEAR 1991 CALENDAR YEAR 1990 % CHANGE 1991 TO 1992	<b>669</b> 921 2,492 -27	<b>7</b> 10 476 -30	<b>0</b> 4 70 -100	<b>2,335</b> 2,118 2,036 10	<b>314</b> 322 371 -2	<b>120</b> 113 139 6	
PART I OFFENSES CRIMINAL HOMICIDE* FORCIBLE RAPE* ROBBERY AGGRAVATED ASSAULT* BURGLARY LARCENY THEFT GRAND THEFT AUTO ARSON SUB-TOTAL	0 0 10 7 11 8 0 <b>36</b>	0 0 1 1 1 1 0 0 <b>3</b>	0 0 0 0 0 0 0 0 0 0	4 3 92 168 233 325 152 9 <b>986</b>	2 0 16 35 20 16 6 1 <b>96</b>	1 3 7 9 16 1 10 0 <b>47</b>	
ALL OTHER OFFENSES FORGERY FRAUD AND NSF CHECKS SEX OFFENSES, FELONIES SEX OFFENSES, FELONIES SEX OFFENSES, MISDEMEANORS NON-AGGRAVATED ASSAULTS WEAPON LAWS OFFENSES AGAINST FAMILY NARCOTICS LIQUOR LAWS DRUNK/ALCOHOL/DRUGS DISORDERLY CONDUCT VAGRANCY GAMBLING DRUNK DRIVING VEHICLE/BOAT VEHICLE/BOATING LAWS VANDALISM WARRANTS RECEIVING STOLEN PROPERTY FEDERAL OFFENSES W/O MONEY FEDERAL OFFENSES W/O MONEY	5 0 3 0 3 0 21 0 0 3 0 0 0 5 2 0 0 0 5 5 6	0 0 0 0 0 0 0 0 0 0 0 0 0 0 0 0 0 0 0		78 17 19 14 36 26 0 115 12 3 54 0 0 30 121 143 2 12 143 2 12 0 9 22 43 <b>756</b>	2 3 0 1 9 12 1 50 1 2 2 0 0 24 10 1 76 9 0 0 3 12 <b>218</b>	0 0 2 4 0 16 4 0 0 0 0 0 0 0 0 0 23 4 <b>61</b>	
NON-CRIMINAL PERSONS MISSING JUVENILE, NON-CRIMINAL COMMITMENTS MISCELLANEOUS, NON-CRIMINAL SUICIDE AND ATTEMPT MENTALLY ILL ACCIDENTS, TRAFFIC/VEH./BOAT ACCIDENTS, MISCELLANEOUS PERSONS DEAD SUB-TOTAL	18 0 549 1 1 4 1 3 <b>577</b>	0 0 0 0 0 0 0 0 0 0	0 0 0 0 0 0 0 0 0 0 0	95 2 0 99 7 4 363 13 10 <b>593</b>		0 12 0 0 0 0 0 12	

(continued)

f e e e	CITY	OF BELLF	LOWER	СІТ	Y OF CERF	RITOS
5	CASES HANDLED	ADULTS ARRESTED	JUVENILES	CASES	ADULTS ARRESTED	JUVENILES ARRESTED
CALENDAR YEAR 1992 CALENDAR YEAR 1991 CALENDAR YEAR 1990 % CHANGE 1991 TO 1992	<b>10,243</b> 10,105 9,277 1	<b>1,991</b> 2,013 2,186 -1	I	1 '	<b>1,372</b> 1,392 1,392 -1	<b>338</b> 271 388 25
PART I OFFENSES CRIMINAL HOMICIDE* FORCIBLE RAPE* ROBBERY AGGRAVATED ASSAULT* BURGLARY LARCENY THEFT GRAND THEFT AUTO ARSON SUB-TOTAL	10 27 368 637 946 1,422 1,032 19 <b>4,461</b>	10 7 61 237 170 133 63 2 <b>683</b>	2 1 23 17 43 16 20 0 <b>122</b>	5 11 235 284 880 1,891 884 24 <b>4,214</b>	0 2 38 74 290 362 18 1 <b>785</b>	0 0 23 17 113 62 33 1 <b>249</b>
ALL OTHER OFFENSES		- 				
FORGERY FRAUD AND NSF CHECKS SEX OFFENSES, FELONIES SEX OFFENSES, MISDEMEANORS NON-AGGRAVATED ASSAULTS WEAPON LAWS OFFENSES AGAINST FAMILY NARCOTICS LIQUOR LAWS DRUNK/ALCOHOL/DRUGS DISORDERLY CONDUCT VAGRANCY GAMBLING DRUNK DRIVING VEHICLE/BOAT VEHICLE/BOATING LAWS VANDALISM WARRANTS RECEIVING STOLEN PROPERTY FEDERAL OFFENSES W/O MONEY FEDERAL OFFENSES W/O MONEY FEDERAL OFFENSES WITH MONEY FELONIES, MISCELLANEOUS MISDEMEANOR, MISCELLANEOUS	215 51 126 129 259 94 10 538 8 34 351 2 1 182 418 611 3 25 1 24 177 219 <b>3,478</b>	2 24 19 36 53 48 0 405 2 20 9 0 0 134 47 8 379 33 0 0 15 74 <b>1,308</b>	1 1 5 6 0 25 2 0 5 0 0 5 0 0 0 1 1 3 6 5 0 0 0 2 4 <b>8</b> 1	1	2 52 9 3 16 20 1 77 3 6 14 0 0 5 243 5 243 14 0 0 9 21 <b>587</b>	0 3 4 0 5 11 0 7 7 2 4 0 0 2 3 16 4 3 0 0 2 3 4 77
NON-CRIMINAL PERSONS MISSING JUVENILE NON-CRIMINAL COMMITMENTS MISCELLANEOUS, NON-CRIMINAL SUICIDE AND ATTEMPT MENTALLY ILL ACCIDENTS, TRAFFIC/VEH./BOAT ACCIDENTS, MISCELLANEOUS PERSONS DEAD SUB-TOTAL	423 7 0 540 61 45 1,099 62 67 <b>2,304</b>	0 0 0 0 0 0 0 0 0 0 0	1 75 0 1 0 0 0 0 0 77	1 403 23 12 772 109 16		0 12 0 0 0 0 0 0 12

(continued)

	CITY OF	HAWAIIAN	GARDENS	CITY	OF LAKE	WOOD
a	CASES" HANDLED	ADULTS ARRESTED	JUVENILES ARRESTED	CASES HANDLED	ADULTS ARRESTED	JUVENILES ARRESTED
CALENDAR YEAR 1992	2,548	732	126	9,554	1,851	378
CALENDAR YEAR 1991	2,529	660	131	10,183	1,655	447
CALENDAR YEAR 1990	2,604	713	1 · · · · ·	9,471		484
% CHANGE 1991 TO 1992	<i>2</i> ,004	11	-4	-6	1,874 12	404 -15
PART I'OFFENSES						
	5		0	F		
	3	04	0	5	5	0
	133	13	9	247	57	31
AGGRAVATED ASSAULT*	217	61	10	449	143	21
BURGLARY	195	36	14	716	245	78
LARCENY THEFT	434	56	7	1,852	248	60
GRAND THEFT AUTO	160	24	14	1,089	39	33
ARSON	7	0	0	23	0	1
SUB-TOTAL	1,154	194	54	4,396	738	225
ALL OTHER OFFENSES						
FORGERY	. 74	0	o	306	17	2
FRAUD AND NSF CHECKS	43	8	0	109	29	8
SEX OFFENSES, FELONIES	36	9	0	112	22	5
SEX OFFENSES, MISDEMEANORS	15	0	0	94	3	0
NON-AGGRAVATED ASSAULTS	55	6	3	214	45	13
WEAPON LAWS	29	15	5	100	59	20
, OFFENSES AGAINST FAMILY	3	0	0	2	- <b>0</b>	· 0
NARCÔTICS	230	221	15	305	246	12
LIQUOR LAWS	21	14	13	5	1	0
*DRUNK/ALCOHOL/DRUGS	6	7	0	25	24	1 <b>1</b>
DISORDERLY CONDUCT	58	1	0	361	11	5
VAGRANCY	· 0	0	0	0	3	0
GAMBLING	0	0		0	2	0
DRUNK DRIVING VEHICLE/BOAT	49	48	0	127	113	1
VEHICLE/BØATING LAWS	148	11	0	357	50	2
VANDALISM	130	8	6	574	9	13
WARRANTS	. 3	132	3	8	393	2
RECEIVING STOLEN PROPERTY	10	18	11	21	40	9
FEDERAL OFFENSES W/O MONEY	. 0	3	0	0	0	0
FEDERAL OFFENSES WITH MONEY	4	0	0	13	0	0
FELONIES, MISCELLANEOUS	19	6	7	150	8	5
MISDEMEANOR, MISCELLANEOUS	40	31	3	158	38	19
SUB-TOTAL	973	538	66	3,041	1,113	117
NON-CRIMINAL						
PERSONS MISSING	106	0	0	315	0	0
JUVENILE, NON-CRIMINAL	0	0	6	2	0	35
COMMITMENTS	0	) O	0	2	0	0
<sup>2</sup> MISCELLANEOÙS, NOÑ-CRIMINAL	88	0	0	642	0	1
SUICIDE AND ATTEMPT	6	0	0	39	0	0
MENTALLY ILL	2	0	Ō	26	0	i o
ACCIDENTS, TRAFFIC/VEH,/BOAT	200	0	0	1,001	0	0
ACCIDENTS, MISCELLANEOUS	12	Ō	Ō	44	0	0
PERSONS DEAD	7	0	Ő	46	0	0
CIID TOTAL	421					36
SUB-TOTAL	421	0	6	2,117	0	36

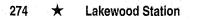
(continued)

<u>n.</u>	CITY	OF LONG	BEACH	СІТҮ	OF PARAN	IOUNT
4	CASES HANDLED	ADULTS	O JUVENILES	CASES	ADULTS ARRESTED	JUVENILES ARRESTED
CALENDAR YEAR 1992 CALENDAR YEAR 1991 CALENDAR YEAR 1990 % CHANGE 1991 TO 1992	<b>13,739</b> 14,388  -5	<b>1,383</b> 1,305  6	<b>118</b> 139  -15	<b>8,748</b> 8,748 8,002 0		<b>417</b> 479 469 -13
PART I OFFENSES CRIMINAL HOMICIDE* FORCIBLE RAPE* BOBBERY AGGRAVATED ASSAULT* BURGLARY LARCENY THEFT GRAND THEFT AUTO ARSON SUB-TOTAL	15 44 641 1,017 1,392 1,825 1,549 26 <b>6,509</b>	2 1 37 119 52 59 36 1 <b>307</b>	2 2 11 12 9 5 26 0 <b>67</b>	8 27 361 660 796 1,147 1,008 37 <b>4,044</b>	7 6 76 225 96 40 66 2 <b>518</b>	5 1 18 38 29 10 88 0 <b>189</b>
ALL OTHER OFFENSES			· · · · · · · · · · · · · · · · · · ·			<u> </u>
FORGERY FRAUD AND NSF CHECKS SEX OFFENSES, FELONIES SEX OFFENSES, MISDEMEANORS NON-AGGRAVATED ASSAULTS WEAPON LAWS OFFENSES AGAINST FAMILY NARCOTICS LIQUOR LAWS DRUNK/ALCOHOL/DRUGS DISORDERLY CONDUCT VAGRANCY GAMBLING DF: JNK DRIVING VEHICLE/BOAT VEHICLE/BOATING LAWS VANDALISM WARRANTS RECEIVING STOLEN PROPERTY FEDERAL OFFENSES W/O MONEY FEDERAL OFFENSES W/O MONEY FEDERAL OFFENSES WITH MONEY	157 100 190 259 304 195 14 654 10 43 409 2 1 246 616 869 11 64 3 17 245 241 <b>4,650</b>	5 14 14 85 29 31 1 565 0 12 10 0 12 10 0 46 20 7 147 33 0 0 147 33 0 0 11 46 <b>1,076</b>	0 3 2 0 5 2 0 7 1 1 1 1 1 1 0 0 0 0 0 0 0 0 1 1 2 9	112 39 104 82 208 153 6 369 7 38 198 0 0 127 449 581 12 37 1 30 164 291 <b>3,008</b>	2 14 26 2 39 99 2 264 1 29 6 1 29 6 1 0 110 77 11 390 61 0 0 21 126 <b>1,281</b>	0 1 23 24 0 18 0 0 18 0 0 1 0 0 2 6 31 2 31 0 0 4 24 <b>170</b>
NON-CRIMINAL PERSONS MISSING JUVENILE, NON-CRIMINAL COMMITMENTS MISCELLANEOUS, NON-CRIMINAL SUICIDE AND ATTEMPT MENTALLY ILL ACCIDENTS, TRAFFIC/VEH./BOAT ACCIDENTS, MISCELLANEOUS PERSONS DEAD	537 5 4 408 68 70 1,370 27 91	0 0 0 0 0 0 0 0 0 0	0 22 0 0 0 0 0 0 0 0 0 0 0	438 3 0 340 40 46 735 55 39	0 0 0 0 0 0 0 0 0 0	0 57 0 1 0 0 0 0 0 0

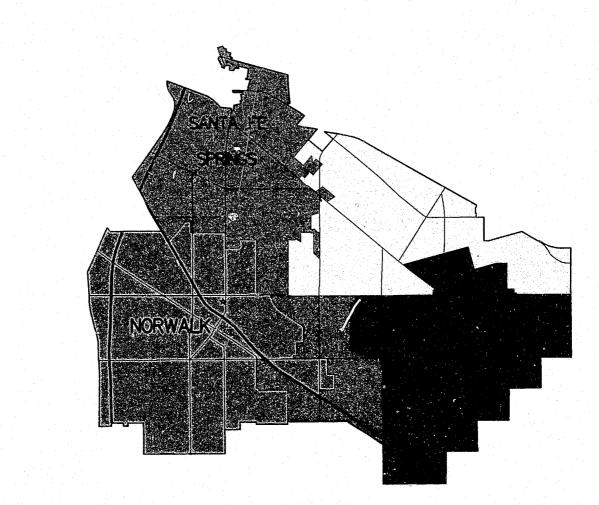
e.	⇒ PART I OFFENSES CLEARED						
ACTUAL KNOWN OFFENSES	STATION TOTAL	UNINCORPORATED	CITY OF ARTESIA	CITY OF BELLFLOWER	CITY OF CERRITOS		
TOTAL PART I OFFENSES	25,732	37	982	4,441	4,202		
NUMBER CLEARED	6,350	10	191	1,106	1,062		
PERCENT CLEARED	24.7	27.0	19.5	24.9	25.3		
CRIMINAL HOMICIDE	48	0	4	10	5		
NUMBER CLEARED	17	0	1	6	. · . · · · · · · · · · · · · · · · · ·		
PERCENT CLEARED	35.4	0.0	25.0	60.0	0.0		
FORCIBLE RAPE	128	0	3	27	10		
NUMBER CLEARED	106	0	2	18	7		
PERCENT CLEARED	82.8	0.0	66.7	66.7	70.0		
ROBBERY	2,075	0	91	368	235		
NUMBER CLEARED	517	o	15	77	71		
PERCENT CLEARED	24.9	0.0	16.5	20.9	30.2		
AGGRAVATED ASSAULT	3,431	11	168	632	282		
NUMBER CLEARED	2,389	8	96	497	154		
PERCENT CLEARED	69.6	72.7	57.1	78.6	54.6		
BURGLARY	5,152	7	231	944	877		
NUMBER CLEARED	655	0	22	126	90		
PERCENT CLEARED	12.7	0.0	9.5	13.3	10.3		
LARCENY THEFT	8,879	11	324	1,411	1,886		
NUMBER CLEARED	1,994	1	43	254	655		
PERCENT CLEARED	22.5	9.1	13.3	18.0	34.7		
GRAND THEFT AUTO	5,876	8	152	1,030	884		
NUMBER CLEARED	653	1	12	124	80		
PERCENT CLEARED	11.1	12.5	7.9	12.0	9.0		
ARSON	143	0	9	19	23		
NUMBER CLEARED	19	o o	0	4	5		
PERCENT CLEARED	13.3	0.0	0.0	21.1	21.7		
	U.	STOLEN AND F	ECOVERED	PROPERTY	6		
	a AMO	OUNT STOLEN	AMOUNT F		PERCENT		
TOTAL		\$49,787,994	· · ·	\$18,103,378	36.4		

TOTAL	\$49,787,994	\$18,103,378	36.4
CRIMINAL HOMICIDE	9,750	9,000	92.3
FORCIBLE RAPE	2,673	0	0.0
ROBBERY	5,056,630	1,506,271	29.8
BURGLARY	11,597,547	505,168	4.4
LARCENY THEFT	7,155,096	592,532	8.3
GRAND THEFT AUTO	25,966,298	15,490,407	59.7

PART I OFFENSES CLEARED (continued)						
CITY OF						
GARDENS	LAKEWOOD	LONG BEACH	PARAMOUNT			
1,152	4,389	6,494	4,035			
320	1,156	1,602	903			
27.8	26.3	24.7	22.4			
5	5	12	7			
0	2	6	2			
0.0	40.0	50.0	28.6			
3	15	43	27			
1						
33.3	80.0	107.0	74.1			
133	247	641	360			
33	78	158	85			
24.8	31.6	24.6	23.6			
216	449	1.014	659			
143	329	715				
66.2	73.3	70.5	67.8			
195	712	1.390	796			
22	118	194	83			
11.3	16.6	14.0	10.4			
433	1,849	1,821	1,144			
95	512	312	122			
21.9	27.7	17.1	10.7			
160	1,089	1,547	1,006			
26	100	169	141			
16.3	9.2	10.9	14.0			
7	23	26	36			
0	5	2	3			
0.0	21.7	7.7	8.3			
	HAWAIJAN GARDENS 1,152 320 27.8 5 0 0 0.0 3 1 33.3 133 33 24.8 216 143 66.2 195 22 11.3 433 95 21.9 160 26 16.3 7	HAWAIIAN GARDENSCITY OF LAKEWOOD1,1524,3893201,15627.826.355020.040.031511233.380.0133247337824.831.621644914332966.273.31957122211811.316.64331,8499551221.927.71601,0892610016.39.2723	HAWAIIAN GARDENSCITY OF LAKEWOODCITY OF LONG BEACH1,1524,3896,4943201,1561,60227.826.324.755120260.040.050.0315431124633.380.0107.0133247641337815824.831.624.62164491,01414332971566.273.370.51957121,3902211819411.316.614.04331,8491,8219551231221.927.717.11601,0891,5472610016916.39.210.972326	HAWAIIAN GARDENSCITY OF LAKEWOODCITY OF LONG BEACHCITY OF PARAMOUNT1,1524,3896,4944,0353201,1561,60290327.826.324.722.45512702620.040.050.028.63154327112462033.380.0107.074.11332476413603781588524.831.624.623.62164491,01465914332971544766.273.370.567.81957121,390796221181948311.316.614.010.44331,8491,8211,1449551231212221.927.717.110.71601,0891,5471,0062610016914116.39.210.914.07232636		



# NORWALK Station





Unincorporated Area
 Contract City
 Contract City
 ★ Station
 ▲ Regional Station

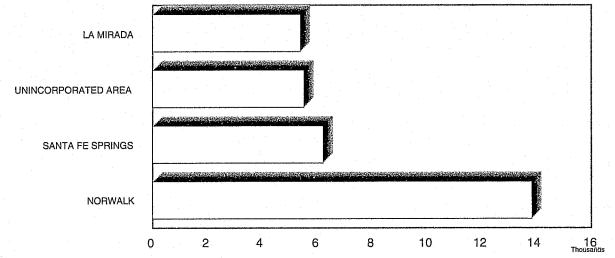




#### Norwalk Station Synopsis

	CALENDAR	CALENDAR		CRIME R/ 10,000 POF	한 것이 아이는 사람들은 것이 아름다운 가슴이 가슴다. 나는 것이 가슴	
	YEAR 1991	" YEAR 1992	PERCENT CHANGE	<u>10,000 P.O.</u> 1991	1992	
TOTAL CASES HANDLED	29,336	30,971	6			
PARTIOFFENSES	11,387	11,297	-1	544.12	531.23	
CRIMINAL HOMICIDE	19	24	26	0.91	1.13	
FORCIBLE RAPE	63	79	25	3.01	3.71	
ROBBERY	640	669	5	30.58	31.40	
AGGRAVATED ASSAULT	1,902	1,785	-6	90.89	83.94	
BURGLARY	2,364	2,502	6	112.96	117.65	
LARCENY THEFT	4,213	3,881	-8	201.32	182.50	
GRAND THEFT AUTO	2,077	2,213	7	99.25	104.06	
ARSON	109	144	32	5.21	6.77	
PART II OFFENSES	11,391	11,945	5	544.32	561.70	
NON-CRIMINAL CASES	6,558	7,729	18			
TOTAL ARRESTS	7,389	7,523	2			
ADULT ARRESTS	5,946	6,152	3			
	1,443	1,371	-5			
TOTAL CASE ASSIGNMENTS	27,354	28,246	3			
STOLEN AND RECOVERED						
AMOUNT STOLEN	18,261,818	19,322,521	6			
AMOUNT RECOVERED	4,807,945	5,652,342	18			
PERCENT RECOVERED	25.3	29.3		a lan damatan di sebagai dan dan dan sebagai dan		
	C .	0. 		CRIME RATE PER to,000 POPULATION		
	ÁREA IN SQUARE	POPULATION	POPUL PART LOP		PERCENT	
a de la construcción de la constru La construcción de la construcción d	MILES	1992	1991	1992	CHANGE	
TOTAL AREA	40.75	212,659	544.12	531.23	-2	
UNINCORPORATED AREA	14.90	59,052	337.34	365.78	· · · · · · · · · · · · · · · · · · ·	
CITY OF LA MIRADA	7.78	42,779	389.60	395.75	1	
CITY-OF NORWALK	9.35	95,443	563.43	527.75	-6	
CITY OF SANTA FE SPRINGS	8.72	15,385	1,615.98	1,564.51		
自己 动物的 化离子 计特别分词 化光热 医视觉分析的 装饰的形态 建筑的 化分子化分子合金 法保护保险公司	. 1	I				


CASES HANDLED BY LOCATION




#### TEN MOST FREQUENT CASES HANDLED

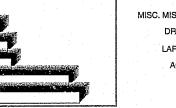
VEHICLE LAWS MISC. NON-CRIMINAL PERSONS MISSING NARCOTICS AGG. ASSAULT GRAND THEFT AUTO VANDALISM BURGLARY LARCENY THEFT TRAFFIC ACCIDENTS

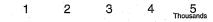
0

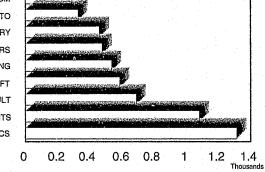




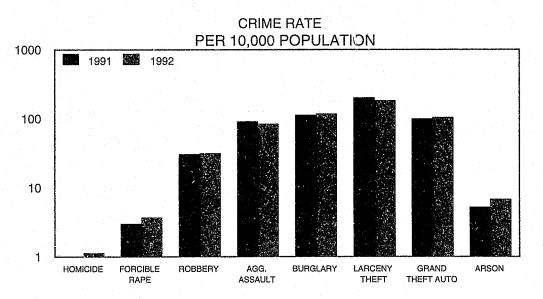








TEN MOST FREQUENT ARRESTS



1 	CASES AND ARRESTS						
	CASES HANDLED	ADULTS	JUVENILES	CASE ASSIGNMENTS			
CALENDAR YEAR 1992	30,971	6,152	1,371	28,246			
CALENDAR YEAR 1991	29,336	5,946	1,443	27,354			
CALENDAR YEAR 1990	28,816	8,144	1,936	26,560			
% CHANGE 1991 TO 1992	6	3	-5	3			
PARTIOFFENSES			······				
CRIMINAL HOMICIDE*	24	19	3	24			
FORCIBLE RAPE*	79	13	1	79			
ROBBERY	669	102	42	642			
AGGRAVATED ASSAULT*	3,785	592	95	1,785			
BÜRGLARY	2,502	334	124	2,500			
	3,881	493	90	3,868			
GRAND THEFT AUTO	2,213	192	133	2,205			
	144	4	7	144			
SUB-TOTAL	11,297	1,749	495	11,247			
ALL OTHER OFFENSES	000						
	393	24	1	386			
FRAUD AND NSF CHECKS SEX OFFENSES, FELONIES	284 368	42	4	274			
SEX OFFENSES, A FELONIES	300	68 20	0  1	354 303			
NON-AGGRAVATED ASSAULTS	759	138	53	754			
WEAPON LAWS	402	157	66	394			
OFFENSES AGAINST FAMILY	16	11	0	16			
NARCOTICS	1,737	1,201	112	1,684			
LIQUOR LAWS	457	21	38	443			
DRUNK/ALCOHOL/DRUGS	247	260	4	241			
DISORDERLY CONDUCT <sup>°</sup>	867	47	20	840			
VAGRANCY	2	4	1	2			
GAMBLING	3	3	0	0			
DRUNK DRIVING VEHICLE/BOAT	620	527	6	602			
VEHICLE/BOATING LAWS	1,306	192	7	949			
VANDALISM	2,412	68	218	2,313			
WARRANTS	20	1,078	2	15			
RECEIVING STOLEN PROPERTY	60		46	59			
FEDERAL OFFENSES W/O MONEY	4	5	0	4			
FEDERAL OFFENSES WITH MONEY FELONIES, MISCELLANEOUS	48 616	0 67	0 34	48 598			
MISDEMEANOR, MISCELLANEOUS	1,007	396	79	949			
	11,945	4,403	700	11,228			
NON-CRIMINAL							
PERSONS MISSING	1,570	o		1 500			
JUVENILE, NON-CRIMINAL	240	ol	163	1,538 154			
COMMITMENTS	240	o	0	104			
MISCELLANEOUS, NON-CRIMINAL	1,348	0	12	1,252			
SUICIDE AND ATTEMPT	111	ő	0	108			
MENTALLY ILL	150	0	0	149			
ACCIDENTS, TRAFFIC/VEH./BOAT	4,133	0	0	2,406			
ACCIDENTS, MISCELLANEOUS	28	0	0	21			
PERSONS DEAD	147	0	0	141			
SUB-TOTAL	7,729	0	176	5,771			

This page left intentionally blank.

e	UNI	NCORPOR	ATED	CIT	Y•OF LA MI	RADA
	CASES HANDLED	ADULTS ARRESTED	JUVENILES ARRESTED	CASES HANDLED	ADULTS ARRESTED	JUVENILES ARRESTED
CALENDAR YEAR 1992	5,530	1,425	313	5,396	748	228
CALENDAR YEAR 1991	4,651	1,104	298			215
CALENDAR YEAR 1990	4,809	1,419	348	•	891	224
% CHANGE 1991 TO 1992	4,009	29	540	11	1	6
PART I OFFENSES						
그는 야 가장에 가 안 들었다. 것은 것을 알려야 하는 것을 하는 것을 가 없는 것을 것을 수 없다.		-	-			0
	9	7		2		0
FORCIBLE RAPE*	26	5	0	i i	2	01
ROBBERY	82	20	8	-	8	9
AGGRAVATED ASSAULT*	439	152	15		67	16
BURGLARY	500	58	25		51	12
LARCENY THEFT	682	35	12		41	16
GRAND THEFT AUTO	396	49	17	285	17	12
ARSON	26	1	2	53	1	3
SUB-TOTAL	2,160	327	80	1,693	188	68
ALL OTHER OFFENSES		· · · · · · · · · · · · · · · · · · ·				
FORGERY	39	6	1	53	2	0
FRAUD AND NSF CHECKS	29	3	3	101	5	0
SEX OFFENSES, FELONIES 👳	117	14	4	61	10	2
SEX OFFENSES, MISDEMEANORS	72	3	1	61	0	0
NON-AGGRAVATED ASSAULTS	200	42	14		17	6
WEAPON LAWS	109	49	15	1	23	7
OFFENSES AGAINST FAMILY	2	49	0	3	23	0
이 것은 일상에 가격에 들었다. 이 것은 것은 것은 것은 것은 것은 것은 것은 것을 가지 않는다. 것은 것은 것은 것은 것은 것을 가지 않는다.	ء 574		27	234	124	27
NARCOTICS		448				
LIQUOR LAWS	43	5	17		2	5
DRUNK/ALCOHOL/DRUGS	46	47	3		30	0
DISORDERLY CONDUCT	257	12	5	1	5	4
VAGRANCY	0	0	0		0	0
GAMBLING	1	1	0	1	1	0
DRUNK DRIVING VEHICLE/BOAT	32	39	0	124	100	2
VEHICLE/BOATING LAWS	28	32	1	242	36	1
VANDALISM	483	14	47	380	14	62
WARRANTS	5	253	Ó		140	0
RECEIVING STOLEN PROPERTY	13	24	13		13	4
FEDERAL OFFENSES W/O MONEY			0		0	0
FEDERAL OFFENSES WITH MONEY	2	0	0	1	) · · · · · · · · · · · · · · · · · · ·	Ő
FELONIES, MISCELLANEOUS	127	17	5	· ·	0	0
					4	0
MISDEMEANOR, MISCELLÂNEOUS	223	85	17			9
SUB-TOTAL	2,403	1,098	173	2,271	560	137
NON-CRIMINAL						
PERSONS MISSING	537	0	0	225	0	0
JUVENILE, NON-CRIMINAL	11	0	54		0	22
COMMENT	1	0	0	-	0	0
MISCELLANEOUS, NON-CRIMINAL	281	- Ŭ	6		0 0	1
	39	0			0	- ^
MENTALLY ILL	39 34	0	0	L	-	
			-			
ACCIDENTS, TRAFFIC/VEH./BOAT	22	0	0		0	0
ACCIDENTS, MISCELLANEOUS	3	0	0	-	0	0
PERSONS DEAD	39	0	0		0	0
SUB-TOTAL	967	0	60	1,432	0	23

(continued)

s	CIT	Y OF NORV	VALK	CITY OF	SANTA FE	SPRINGS
ت م به به	CASES HANDLED	ADULTS ARRESTED	JUVENILES ARRESTED	CASES HANDLED	ADULTS ARRESTED	JUVENILES
CALENDAR YEAR 1992	13,821	2,769	622	6,224	1,210	208
CALENDAR YEAR 1991	14,058	3,096	697	5,754	1,006	233
CALENDAR YEAR 1990	13,835	4,425	1,033	5,690	1,409	331
% CHANGE 1991 TO 1992	-2	-11	-11		. 20	-11
PARTIOFFENSES						- 19 <u></u>
CRIMINAL HOMICIDE*	. 8	9	1	5	2	1
FORCIBLE RAPE*	33	6	1	13	0	o
ROBBERY	379	61	18		13	7
AGGRAVATED ASSAULT*	889	299	50	217	74	14
BURGLARY	1,029	142	61	524	83	26
LARGENY THEFT	1,679	210	33		207	29
GRAND THEFT AUTO	972	93	88		33	16
ARSON	48	2	2	1	0	Ō
SUB-TOTAL	5,037	822	254	1 · · ·	412	93
ALL OTHER OFFENSES		· · · · ·				
FORGERY	229	14	0	72	2	0
FRAUD AND NSF CHECKS	90	26	1	64	8	Ő
SEX OFFENSES, FELONIES	173	38	2	17	6	0
SEX OFFENSES, MISDEMEANORS	98	6	0	86	11	0
NON-AGGRAVATED ASSAULTS	321	57	26		22	7
WEAPON LAWS	177	66	28		19	16
OFFENSES AGAINST FAMILY	11	5	0	0	1	0
NARCOTICS	700	470	44	229	159	14
LIQUOR LAWS	,00 49	10	12	56	4	4
DRUNK/ALCOHOL/DRUGS	130	143	1	38	40	0
DISORDERLY CONDUCT	328	23	4	132	7	7
VAGRANCY	2	3	0		4	1
GAMBLING		1	Ő		0	o
DRUNK DRIVING VEHICLE/BOAT	320	265	3		123	
VEHICLE/BOATING LAWS	696	78	3	340	46	2
VANDALISM	856	20	86		20	23
WARRANTS "	8	481	2	2	204	20
RECEIVING STOLEN PROPERTY	32	22	21	6	15	8
FEDERAL OFFENSES W/O MONEY	2	3	21	0	10	0
FEDERAL OFFENSES WITH MONEY	28	0	0		0	0
FELONIES, MISCELLANEOUS	254	32	20	150	14	
MISDEMEANOR, MISCELLANEOUS	363	184	31	186	95	22
SUB-TOTAL	4,868	1,947	284		<b>798</b>	106
		.,				
NON-CRIMINAL			· * . • * · *			
PERSONS MISSING	729	0	1	79	0	0
JUVENILE, NON-CRIMINAL 📎	213	0	78		0	9
	1	0	0	-	0	0
MISCELLANEOUS, NON-CRIMINAL	611	0	5		0	0
SUICIDE AND ATTEMPT	56	0	0	8	0	0
MENTALLY ILL	85	0	0	14	0	0
ACCIDENTS, TRAFFIC/VEH./BOAT	2,143	0	· · · O	1,031	0	0
ACCIDENTS, MISCELLANEOUS	10	0	0	12	0	0
PERSONS DEAD	68 <b>3,916</b>	0	0	13	0	0
SUB-TOTAL		0	84	1,414	0	9

с, с.	PART I OFFENSES CLEARED						
ACTUAL KNOWN OFFENSES	STATION TOTAL	UNINCORPORATED	CITY OF LA MIRADA	CITY OF NORWALK	CITY OF SANTA FE SPRINGS		
TOTAL PART I OFFENSES	11,195	2,134	1,672	4,993	2,396		
NUMBER CLEARED	2,684	537	376	1,258	51		
PERCENT CLEARED	24,0	25.2	22.5	25.2	21.		
CRIMINAL HOMICIDE	22	8	1	8	Į		
NUMBER CLEARED	8	3	0	5	·		
PERCENT CLEARED	36.4	37.5	0.0	62.5	0.0		
FORCIBLE RAPE	77	25	7	32	13		
NUMBER CLEARED	43	14	6	17			
PERCENT CLEARED	55.8	56.0	85.7	53.1	46.		
ROBBERY	667	81	84	378	124		
NUMBER CLEARED	141	21	17	73	3		
PERCENT CLEARED	21.1	25.9	20.2	19.3	24.:		
AGGRAVATED ASSAULT	1,733	428	227	864	214		
NUMBER CLEARED	1,231	315	171	617	12		
PERCENT CLEARED	71.0	73.6	75.3	71.4	59.		
BURGLARY	2,492	497	445	1,027	523		
NUMBER CLEARED	268	64	39	119	4		
PERCENT CLEARED	10.8	12.9	8.8	11.6	8.6		
LARCENY THEFT	3,858	676	572	1,668	942		
NUMBER CLEARED	769	83	85	318	28		
PERCENT CLEARED	19.9	12.3	14.9	19.1	30.		
GRAND THEFT AUTO	2,204	394	283	969	558		
NUMBER CLEARED	184	34	24	107	1		
PERCENT CLEARED	8.3	8.6	8.5	11.0	3.4		
ARSON	142	25	53	47	17		
NUMBER CLEARED	40	3	34	2			
PERCENT CLEARED	28.2	12.0	64.2	4.3	5.9		

en e	AMOUNT STOLEN	AMOUNT RECOVERED	PERCENT
TOTAL	\$19,322,521	\$5,652,342	29.3
CRIMINAL HOMICIDE	2,400	0	0.0
FORCIBLE RAPE	110	0	0.0
ROBBERY	1,261,065	210,841	16.7
BURGLARY	3,794,963	147,269	3.9
LARCENY THEFT	5,080,155	372,904	7.3
GRAND THEFT AUTO	9,183,828	4,921,328	53.6

# PICO RIVERA Station

PICO RIVERA

-END:

Unincorporated Area Contract City

Contract City

Station

WAP

**Regional Station** 

283

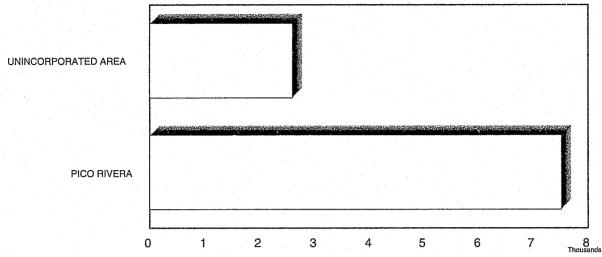
#### Pico Rivera Station Synopsis

ů.	CALENDAR	CALENDAR		CRIME RATE PER 10,000 POPULATION	
	YEAR 1991	YEAR 1992	PERCENT CHANGE =	1991	1992
TOTAL CASES HANDLED	10,973	10,108	-8		
PARTIOFFENSES	4,370	3,903	-11	513.39	456.64
CRIMINAL HOMICIDE	10	16	60	1.17	1.87
FORCIBLE RAPE	30	23	-23	3.52	2.69
, ROBBERY	284	277	-2	33.36	32.41
AGGRAVATED ASSAULT	1,078	952	-12	126.64	111.38
BURGLARY	877	733	-16	103.03	85.76
LARCENY THEFT	1,272	1,141	-10	149.43	133.49
GRAND THEFT AUTO	779	717	-8	91.52	83.89
ARSON	40	44	10	4.70	5.15
PART II OFFENSES	4,664	4,316	-7	547.93	504.95
NON-CRIMINAL CASES	1,939	1,889	-3		
TOTAL ARRESTS	4,709	3,784	-20		
ADULT ARRESTS	4,173	3,233	-23		
JUVENILE ARRESTS	536	551	-23		
JOVENIEL ATTIESTS			, j		
TOTAL CASE ASSIGNMENTS	10,718	9,780	-9		
STOLEN AND RECOVERED PROPERTY					
AMOUNT STOLEN	6,538,658	6,525,324	0		
AMOUNT RECOVERED	2,440,123	2,795,720	15		
PERCENT RECOVERED	37.3	42.8			
	CRIME RATE PER 10,000 POPULATION POPULATION 15 PART LOFFENSES				
	SQUARE MILES	<u>1992</u>	1991	1992	CHANGE
TOTÄL AREA	13.04	85,473	513.39	456.64	-11

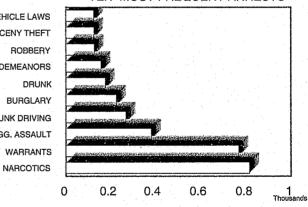
-8

-12

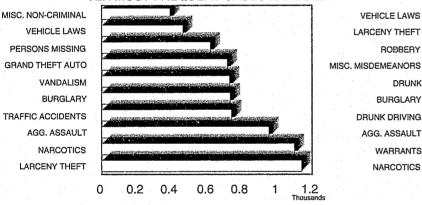
CASES HANDLED BY LOCATION



TEN MOST FREQUENT ARRESTS



TEN MOST FREQUENT CASES HANDLED



PER 10,000 POPULATION 1000 1991 1992 100 10 1 HOMICIDE FORCIBLE ROBBERY AGG. BURGLARY LARCENY GRAND ARSON RAPE ASSAULT THEFT THEFT AUTO

CRIME RATE

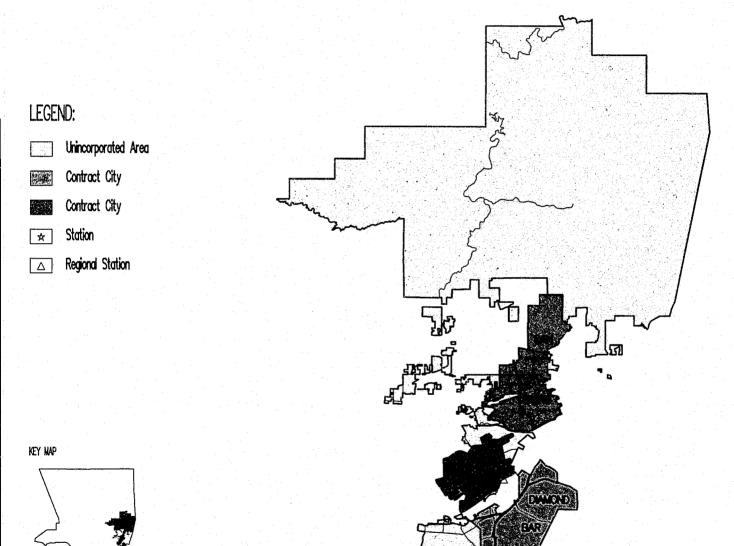
285

	CASES AND ARRESTS					
	CASES HANDLED	ADULTS ARRESTED	JUVENILES ARRESTED	CASE ASSIGNMENTS		
CALENDAR YEAR 1992	10,108	3,233	551	9,780		
CALENDAR YEAR 1991	10,973	4,173	536	10,718		
CALENDAR YEAR 1990	11,668	4,295	713	10,841		
% CHANGE 1991 TO 1992	-8	-23	3	-9		
PART I OFFENSES						
CRIMINAL HOMICIDE*	16	4	3	16		
FORCIBLE RAPE*	23	10	o	23		
ROBBERY	277	81	45	276		
AGGRAVATED ASSAULT*	952	344	37	949		
BURGLARY	733	173	52	733		
LARCENY THEFT	1,141	100	24	1,137		
GRAND THEFT AUTO	717	55	39	714		
ARSON	44	2	1	44		
SUB-TOTAL	3,903	769	201	3,892		
ALL OTHER OFFENSES						
FORGERY	75	3	0	74		
FRAUD AND NSF CHECKS	47	8	1	39		
SEX OFFENSES, FELONIES	157	24	8	152		
SEX OFFENSES, MISDEMEANORS	118	3	0	115		
NON-AGGRAVATED ASSAULTS	141	29	10	141		
WEAPON LAWS	165	60	46	157		
OFFENSES AGAINST FAMILY	3	3	0	3		
NARCOTICS	1,099	746	71	1,068		
	52	11	19	52 155		
DRUNK/ALCOHOL/DRUGS	161 309	170 13	5 3	300		
VAGRANCY	2	10	0	2		
GAMBLING	3		0	ے ۱		
DRUNK DRIVING VEHICLE/BOAT	280	267	1	271		
VEHICLE/BOATING LAWS	463	117	6	424		
VANDALISM	729	21	63	697		
WARRANTS	4	767	2	4		
RECEIVING STOLEN PROPERTY	39	76	18	36		
FEDERAL OFFENSES W/O MONEY	0	1	0	0		
FEDERAL OFFENSES WITH MONEY	18	0	0	18		
FELONIES, MISCELLANEOUS	143	24	4	136		
MISDEMEANOR, MISCELLANEOUS	308	119	37	299		
SUB-TOTAL	4,316	2,464	294	4,144		
NON-CRIMINAL						
PERSONS MISSING	620	0	2	604		
JUVENILE, NON-CRIMINAL	4	o	53	4		
COMMITMENTS	0	0	0	0		
MISCELLANEOUS, NON-CRIMINAL	389	0	1	372		
SUICIDE AND ATTEMPT	39	0	0	38		
MENTALLY ILL	27	0	0	26		
ACCIDENTS, TRAFFIC/VEH./BOAT	741	0	0	633		
ACCIDENTS, MISCELLANEOUS	5	0	0	4		
PERSONS DEAD	64	0	0	63		
SUB-TOTAL	1,889	· · · · · · · · · · · · · · · · · · ·	56	1,744		

<b>•</b>	UNI	NCORPOR	ATED	CITY	OF PICO F	RIVERA
	CASES	ADULTS	JUVENILES	CASES	ADULTS	JUVENILES
р <sup>а</sup> н у р <sup>а</sup> лан у с	HANDLED	ARRESTED	ARRESTED	HANDLED	ARRESTED	ARRESTED
CALENDAR YEAR 1992	2,593	778	126	7,515	2,455	425
CALENDAR YEAR 1991	2,810	952	164	1		372
CALENDAR YEAR 1990	2,830	911	203		•	510
% CHANGE 1991 TO 1992	-8	-18	-23	-8		14
PARTIOFFENSES			······································			
CRIMINAL HOMICIDE*	1	0	o 1	15	4	3
FORCIBLE RAPE*	8	3	0	15	· · · 7	ō
ROBBERY	72	21	8	205	60	37
AGGRAVATED ASSAULT*	289	89	15	663	255	22
BURGLARY	279	27	10	454	146	42
LARCENY THEFT	324	8	1	817	92	23
GRAND THEFT AUTO	203	15	17	514	40	22
⊲ARSON	13	0	0	31	2	1
SUB-TOTAL	1,189	163	51	2,714	606	150
ALL OTHER OFFENSES						
FORGERY	16	2	0	59	. 1	0
FRAUD AND NSF CHECKS	15	1	1	32	7	0
SEX OFFENSES, FELONIES	35	6	<b>1</b>	122	18	7
SEX OFFENSES, MISDEMEANORS	31	1	0	87	2	0
NON-AGGRAVATED ASSAULTS	33	9	3	108	20	7
WEAPON LAWS	42	11	12	123	49	34
OFFENSES AGAINST FAMILY	0	1	0	3	2	0
NARCOTICS	317	204	19	782	542	52
LIQUOR LAWS	7	0	0	45	11	19
	34	29	2	127	141	3
DISORDERLY CONDUCT	102 0	4		207	9	2
GAMBLING	0	0		2	· · ·	0
DRUNK DRIVING VEHICLE/BOAT	41	44	0	239	223	0
VEHICLE/BOATING LAWS	18	26	1	445	91	5
VANDALISM	277	5	21	452	16	42
WARRANTS	1	208	0	3	559	2
RECEIVING STOLEN PROPERTY	8	31	5	31	45	13
FEDERAL OFFENSES W/O MONEY	0	0	· · · 0	0	1	0
FEDERAL OFFENSES WITH MONEY	4	0	0	14	0	0
FELONIES, MISCELLANEOUS	43	8	0	100	16	4
MISDEMEANOR, MISCELLANEOUS	80	25	7	228	94	30
SUB-TOTAL	1,104	615	73	3,212	1,849	221
NON-CRIMINAL		· · · · · · · · · · · · · · · · · · ·				
PERSONS MISSING	156	0	0	464	0	2
JUVENILE, NON-CRIMINAL	0	Ō	~	4	0	51
COMMITMENTS	0	0	Ō	0	0	0
MISCELLANEOUS, NON-CRIMINAL	102	0	0	287	0	1
SUICIDE AND ATTEMPT	10	0	0	29	0	0
MENTALLY ILL	8	0	0	19	0	0
ACCIDENTS, TRAFFIC/VEH./BOAT	5	0	0	736	0	0
ACCIDENTS, MISCELLANEOUS	0	0	0	5	0	0
PERSONS DEAD	19	0	· 0	45	0	0
SUB-TOTAL	300	0	2	1,589	0	54

1. A A A A A A A A A A A A A A A A A A A	PART I OFFENSES CLEARED					
ACTUAL KNOWN OFFENSES	STATION TOTAL	UNINCORPORATED	CITY OF PICO RIVERA	9		
TOTAL PART I OFFENSES	3,894	1,184	2,710			
NUMBER CLEARED	1,018	258			· · ·	
PERCENT CLEARED	26.1	21.8	28.0			
CRIMINAL HOMICIDE	15	1	14			
NUMBER CLEARED	4	0	4	-		
PERCENT CLEARED	26.7	0.0	28.6		. · · · ·	
FORCIBLE RAPE	23	8	15			
NUMBER CLEARED	18	5	13			
PERCENT CLEARED	78.3	62.5	86.7			
ROBBERY	276	71	205			
NUMBER CLEARED	92	26	66			
PERCENT CLEARED	33.3	36.6	32.2			
AGGRAVATED ASSAULT	948	287	661			
NUMBER CLEARED	539	159	380			
PERCENT CLEARED	56.9	55.4	57.5			
BURGLARY	732	278	454			
NUMBER CLEARED	92	28	64	·		
PERCENT CLEARED	12,6	10.1	14.1	÷		
LARCENY THEFT	1,140	323	817	н н н н н н		
NUMBER CLEARED	208	19	1			
PERCENT CLEARED	18.2	5.9	23.1			
GRAND THEFT AUTO	716	203	513			
NUMBER CLEARED	63	19	44			
PERCENT CLEARED	8.8	9.4	8.6			
ARSON	44	13	31			
NUMBER CLEARED	2	2	0			
PERCENT CLEARED	4.5	15.4	0.0			
		STOLEN AND	RECOVERED	PROPERTY		
	AMO	DUNT STOLEN	AMOUNT R	ECOVERED	PERCENT	
TOTAL		\$6,525,324		\$2,795,720	42.8	
CRIMINAL HOMICIDE		᠅᠂ᢕ		φ.,	0.0	
FORCIBLE RAPE		0		0	0.0	
ROBBERY		384,578		151,360	39.4	
BURGLARY		1,134,686		13,495	1.2	
LARCENY THEFT		1,639,302	1	305,382	18.6	
GRAND THEFT AUTO		3,366,758	i	2,325,483	69.1	

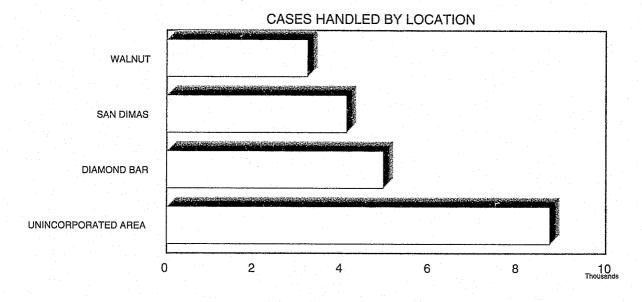
## WALNUT Regional Station

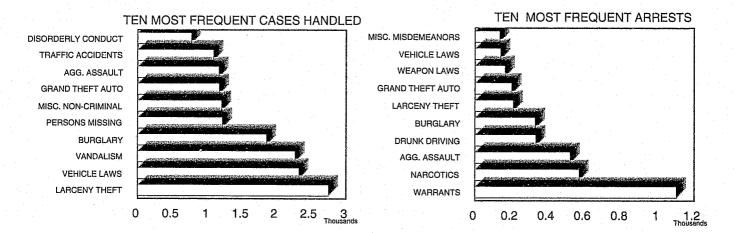


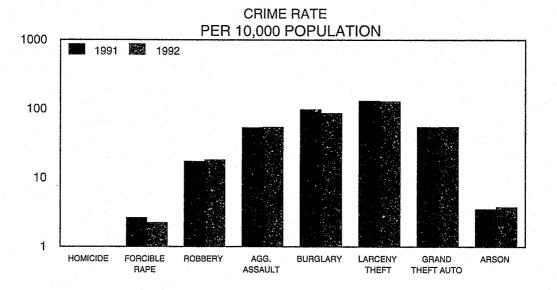
### Walnut Regional Station Synopsis

9	CALENDAR YEAR	CALENDAR YEAR	PERCENŤ	CRIME R/ 10,000 POF	옷 왜 주는 날까? 눈이 안 맛 봐야??? 한 것 같은 것
* *	1991	1992	CHANGE	1991	1992
TOTAL CASES HANDLED	21,684	21,044	-3	anna an tha ann an tha ann an tha ann an tha	
PART I OFFENSES	7,664	7,473	-2	361.75	349.28
	16	12	-25	0.76	0.56
	56	48	-14	2.64	2.24
ROBBERY	366	390	7	17.28	18.23
AGGRAVATED ASSAULT	1,133	1,165	3	53.48	54.45
BURGLARY	2,080	1,855	-11	98.18	86.70
	2,784	2,751	-1	131.41	128.58
GRAND THEFT AUTO	1,154	1,171	1	54,47	54.73
ARSON	75	81	8	3.54	3.79
PART II OFFENSES	10,013	9,711	-3	472.63	453.88
NON-CRIMINAL CASES	4,007	3,860	-4		
TOTAL ARRESTS	4,718	4,377	-7		
ADULT ARRESTS	3,985	3,708	-7		
JUVENILE ARRESTS	733	669	-9		
	700	000			
TOTAL CASE ASSIGNMENTS	21,276	20,469	-4		
STOLEN AND RECOVERED					
AMOUNT STOLEN	13,683,182	13,153,904	-4		
AMOUNT RECOVERED	3,230,571	2,678,370	-17		
PERCENT RECOVERED	23.6	20.4			
	AREA IN SQUARE	POPULATION	POPUL <u>PART I O</u> I	<u>-FENSES</u>	PERCENT
	MILES	1992	1991	1992	CHANGE
TOTAL AREA	260.29	213,954	361.75	349.28	-3
ㅋㅋㅋㅋㅋㅋㅋㅋㅋㅋㅋㅋㅋㅋㅋㅋㅋㅋㅋㅋㅋㅋㅋㅋㅋㅋㅋㅋㅋㅋㅋㅋㅋㅋㅋㅋㅋㅋ	.i	· 1			

병에는 영상에 가지 않는 것을 알려야 한다. 것은 것을 했다.		1335	1231	1002	
TOTAL AREA	260.29	213,954	361.75	349.28	-3
UNINCORPORATED AREA	221.55	96,985	375.04	344.38	-8
CITY OF DIAMOND BAR	14.78	54,274	331.27	346.76	5
CITY OF SAN DIMAS	15.35	33,182	414.24	404.13	-2
CITY OF WALNUT	8.61	29,513	315.41	308.34	-2
9. 					







291

 $\star$ 

S S	CASES AND ARRESTS				
е. <sup>6</sup> ,0 С	CASES HANDLED	ADULTS ARRESTED	JUVENILES ARRESTED	CASE ASSIGNMENTS	
CALENDAR YEAR 1992 CALENDAR YEAR 1991 CALENDAR YEAR 1990 % CHANGE 1991 TO 1992	<b>21,044</b> 21,684 20,916 -3	<b>3,708</b> 3,985 3,877 -7	<b>669</b> 733 867 -9	<b>20,469</b> 21,276 19,618 -4	
PART I OFFENSES CRIMINAL HOMICIDE* FORCIBLE RAPE* ROBBERY AGGRAVATED ASSAULT* BURGLARY LARCENY THEFT GRAND THEFT AUTO ARSON SUB-TOTAL	12 48 390 1,165 1,855 2,751 1,171 81 <b>7,473</b>	3 12 76 452 204 166 115 4 <b>1,032</b>	2 1 37 69 125 42 85 5 <b>366</b>	12 48 380 1,165 1,852 2,749 1,171 81 <b>7,458</b>	
ALL OTHER OFFENSES FORGERY FRAUD AND NSF CHECKS SEX OFFENSES, FELONIES SEX OFFENSES, FELONIES SEX OFFENSES, MISDEMEANORS NON-AGGRAVATED ASSAULTS WEAPON LAWS OFFENSES AGAINST FAMILY NARCOTICS LIQUOR LAWS DRUNK/ALCOHOL/DRUGS DISORDERLY CONDUCT VAGRANCY GAMBLING DRUNK DRIVING VEHICLE/BOAT VEHICLE/BOATING LAWS VANDALISM WARRANTS RECEIVING STOLEN PROPERTY FEDERAL OFFENSES W/O MONEY FEDERAL OFFENSES W/O MONEY FEDERAL OFFENSES WITH MONEY FEDERAL OFFENSES WITH MONEY FEDERAL OFFENSES WITH MONEY FELONIES, MISCELLANEOUS MISDEMEANOR, MISCELLANEOUS	259 696 203 151 419 320 8 743 49 53 770 0 4 474 2,324 2,324 2,267 25 49 6 48 295 548 <b>9,711</b>	11 28 25 8 66 128 5 530 24 47 14 0 2 331 131 131 131 131 131 131 131 131 1	2 0 8 1 23 35 1 40 10 10 1 6 0 0 2 8 40 3 19 0 0 3 21 <b>223</b>	255 652 195 146 419 316 8 687 46 52 752 0 2 464 2,243 2,208 20 49 6 47 286 526 9 <b>,379</b>	
NON-CRIMINAL PERSONS MISSING JUVENILE, NON-CRIMINAL COMMITMENTS MISCELLANEOUS, NON-CRIMINAL SUICIDE AND ATTEMPT MENTALLY ILL ACCIDENTS, TRAFFIC/VEH./BOAT ACCIDENTS, MISCELLANEOUS PERSONS DEAD SUB-TOTAL	1,216 9 0 1,205 145 64 1,089 41 91 <b>3,860</b>		1 78 0 1 0 0 0 0 80	1,192 8 0 1,157 144 62 951 38 80 <b>3,632</b>	

This page left intentionally blank.

	UNI	NCORPOR	ATED	CITY	OF DIAMO	ND BAR
9 	CASES HANDLED	ADULTS ARRESTED	JUVENILES ARRESTED	CASES.	ADULTS PARRESTED	JUVENILES ARRESTED
CALENDAR YEAR 1992	8,736	2,127	364	<u>n na serie na serie da serie </u> Na serie da s	617	107
CALENDAR YEAR 1991	8,834	2,211	399	5,272	629	125
	· · · ·			1 .	1	
CALENDAR YEAR 1990	8,340	1,892	418	4,990	748	194
% CHANGE 1991 TO 1992	-1	-4	-9	-6	-2	-14
PART I OFFENSES						
CRIMINAL HOMICIDE*	10	2	2	1	0	0
FORCIBLE RAPE* C	25	4	1	7	5	C
ROBBERY	202	38	21	97	21	S
AGGRAVATED ASSAULT*	703	310	44	208	62	10
BURGLARY	756	86	64	491	57	18
	1,061	67	17	718	41	
GRAND THEFT AUTO	544 39	82 3	62	344	20	13
ARSON SUB-TOTAL	3,340	<b>592</b>	0 <b>211</b>	16 <b>1,882</b>	207	58
ALL OTHER OFFENSES				.,		
FORGERY		Ő				
FRAUD AND NSF CHECKS	80 293	3		93	1	0
			0	184	11	0
SEX OFFENSES, FELONIES	91 71	13	2	27	2	
SEX OFFENSES, MISDEMEANORS	206	1	0	33	1	
NON-AGGRAVATED ASSAULTS WEAPON LAWS	206	36	12	73	16	3
OFFENSES AGAINST FAMILY		91 3	30	52	20	
NARCOTICS	7 507	368	22	76	45	3
LIQUOR LAWS	26	16	6	5	40	
DRUNK/ALCOHOL/DRUGS	30	27	0	5	5	
DISORDERLY CONDUCT	253	8	U 1	229	3	
VAGRANCY	233	0	0	0	0	
GAMBLING	2	2	0	1 1 1 1 1 1 1 1 1 1 1 1 1 1 1 1 1 1 1	0	
DRUNK DRIVING VEHICLE/BOAT	194	136	U	129	98	
VEHICLE/BOATING LAWS	909	64	5	526	35	
VANDALISM	641	11	5	447	3	18
WARRANTS	10	622	3	1	131	
RECEIVING STOLEN PROPERTY	33	39	11	11	14	
FEDERAL OFFENSES W/O MONEY	0	1	0	£ .		
FEDERAL OFFENSES WITH MONEY	25	o o	Ö	9	0 0	
FELONIES, MISCELLANEOUS	142	20	Ő	59	7	
MISDEMEANOR, MISCELLANEOUS	265	67	7	97	16	
SUB-TOTAL	4,011	1,535	107	2,060		
NON-CRIMINAL						
PERSONS MISSING	679	0	+	184	о	C
JUVENILE, NON-CRIMINAL	3	0	44	2	0	12
COMMITMENTS	0	0	44	0	0	12
MISCELLANEOUS, NON-CRIMINAL	510	0	1	280		
SUICIDE AND ATTEMPT	74	0	0	36	0	
MENTALLY ILL	27	0			0	
ACCIDENTS, TRAFFIC/VEH./BOAT	22	0	0	494	0	
ACCIDENTS, MISCELLANEOUS	16	0	0	7	0	
PERSONS DEAD	54	0		'a	0	
SUB-TOTAL	1,385	Ŏ	46	1,017		12
SUD-IVIAL	1,303	U	40	1,017	<b>U</b>	12

(continued)

- т	CITY	OF SAN [	DIMAS	Cr	TY OF WAL	NUT
	CASES HANDLED	ADULTS ARRESTED	JUVENILES ARRESTED	CASES HANDLED		JUVENILES
CALENDAR YEAR 1992	4,117	543	1 State 1	3,232		88
CALENDAR YEAR 1991	4,567	723				73
CALENDAR YEAR 1990	4,517	912	172	3,069	325	83
% CHANGE 1991 TO 1992	-10	-25	-19	7	0	21
PART I OFFENSES CRIMINAL HOMICIDE* FORCIBLE RAPE" ROBBERY	0 12 47	0 2 8	0 0 2	1 4 44		0 0 5
AGGRAVATED ASSAULT*	148	43	8	106		7
BURGLARY	314	27	21	294	34	22
LARCENY THEFT	630	27	10	342		8
GRAND THEFT AUTO	181	7	8	102		2
ARSON	9	0	0	17		4
SUB-TOTAL	1,341	114	49	910	119	48
ALL OTHER OFFENSES						
FORGERY	56	3	1	30	4	0
FRAUD AND NSF CHECKS	124	6	0	95		0
SEX OFFENSES, FELONIES	67	6	2	18	4	1 <b>1</b> .
SEX OFFENSES, MISDEMEANORS	28	6	1	19	0	0
NON-AGGRAVATED ASSAULTS	86	. 9		54	5	1
WEAPON LAWS	26	9	3	16	8	1
OFFENSES AGAINST FAMILY	0	0	0 <b>0</b>	0	1	0
NARCOTICS	111	78	11	49	39	4
LIQUOR LAWS	13	3	4	5	4	0
DRUNK/ALCOHOL/DRUGS	12	11	0	6	4	1
DISORDERLY CONDUCT	172	2	0	116	1 Sec. 1	2
VAGRANCY	0	0	0	0	0	0
GAMBLING	1	0	0	0	0	0
DRUNK DRIVING VEHICLE/BOAT	94	65	0	57	32	0
VEHICLE/BOATING LAWS	454 469	14	2	435		1
VANDALISM WARRANTS	469	4 189	9	8	158	0
RECEIVING STOLEN PROPERTY	5	109	2			. 0
FEDERAL OFFENSES W/O MONEY	2	0	[		0	
FEDERAL OFFENSES WITH MONEY	9	Ŭ O	0	5	o o	0 0
FELONIES, MISCELLANEOUS	54	3	0	40		0
MISDEMEANOR, MISCELLANEOUS	94	17	4	92		10
SUB-TOTAL	1,883	429	46	1,757	1	33
	,			<u>, , , , , , , , , , , , , , , , , , , </u>		
NON-CRIMINAL	005	•	_		~	
	235	0	0	118	0	0
JUVENILE, NON-CRIMINAL COMMITMENTS	3	0	15		0	
MISCELLANEOUS, NON-CRIMINAL	259	0	0	156	0	0
SUICIDE AND ATTEMPT	259	0	0	100		0
MENTALLY ILL	17	0	0	15	0	0
ACCIDENTS, TRAFFIC/VEH./BOAT	323	0	0	250		0
ACCIDENTS, TRAFFIC/VEH/BOAT	10	0	0	250		0
PERSONS DEAD	18	. 0	0	10	-	0
SUB-TOTAL	893	Ŏ			1	7
SUD-IUIAL	033	U	10	505	U	/

ACTUAL KNOWN OFFENSES	PART I OFFENSES CLEARED						
	STATION TOTAL	UNINCORPORATED	CITY OF DIAMOND BAR	CITY OF SAN DIMAS	CITY OF WALNUT		
TOTAL PART I OFFENSES	7,419	3,320	1,868	1,324	907		
NUMBER CLEARED	1,771	963	358	270	180		
PERCENT ÇLEARED	23.9	29.0	19.2	20.4	19.8		
CRIMINAL HOMICIDE	11	10	0	0	-		
NUMBER CLEARED	2	1	0	0	. •		
PERCENT CLEARED	18.2	10.0	0.0	0.0	100.0		
FORCIBLE RAPE	45	24	7	10	Δ		
	27	14	4	4	Ę		
PERCENT CLEARED	60.0	58.3	57.1	40.0	125.0		
ROBBERY	390	202	97	47	44		
NUMBER CLEARED	97	51	25	11	1(		
PERCENT CLEARED	24.9	25.2	25.8	23.4	22.7		
AGGRAVATED ASSAULT	1,158	698	206	148	106		
NUMBER CLEARED	943	581	165	124	73		
PERCENT CLEARED	81.4	83.2	80.1	83.8	68.9		
BURGLARY	1,843	751	487	311	294		
NUMBER CLEARED	224	99	49	33	43		
PERCENT CLEARED	12.2	13.2	10.1	10.6	14.6		
LARCENY THEFT	2,729	1,057	713	620	339		
NUMBER CLEARED	369	156	95	81	37		
PERCENT CLEARED	13.5	14.8	13.3	13.1	10.9		
GRAND THEFT AUTO	1,164	541	342	179	102		
NUMBER CLEARED	97	57	17	16			
PERCENT CLEARED	8.3	10.5	5.0	8.9	6.9		
ARSON	79	37	16	9	17		
	12	4	3	1			
PERCENT CLEARED	15.2	10.8	18.8	11.1	23,5		

<u> </u>	AMOUNT STOLEN	AMOUNT RECOVERED	PERCENT	
TOTAL	\$13,153,904	\$2,678,370	20.4	
CRIMINAL HOMICIDE	0	0	0.0	
FORCIBLE RAPE	73	0	0.0	
Robbery 😞 ,	1,394,452	188,209	13.5	
BURGLARY	3,779,516	258,302	6.8	
LARCENY THEFT	2,075,962	100,446	4.8	
GRAND THEFT AUTO	5,903,901	2,131,413	36.1	

296 \star Walnut Regional Station

Year in Review 1992

# INDEX

A.V.'s Most Wanted, See Television 21

Accelerated Preliminary Hearing, See Programs/Projects - Custody Division, Jail Population Reduction Programs

ACCIS, See Automated Systems - Commercial Crimes Bureau, Automated Commercial Crimes Information System

ACCIS, See Automated Systems or Programs/Projects

Accounting

Accounts Payable Unit 10

General Accounting Operations 10

Special and Cost Accounting 10

Special Fund Accounting Unit 10

Administrative Division 45

Administrative Financial Services 56

Adopt-A-Class, See Youth Programs - Avalon Station

Adult and Juvenile Arrests by Year 114

Adults Arrested by Charge and Disposition 110

Advanced Officer Training 47

Advanced Training Unit 47

Aero/Special Enforcement Bureaus 40

Agoura Hills, See Contract Cities

Air-5 rescue operations, *See* Budget Curtailments - Aero/Special Enforcement Bureaus

Alcohol Awareness Program, See Programs/Projects - Health and Safety Unit

America's Most Wanted, See Television

Americans with Disabilities Act 46

Arrest Summary 108

Arson/Explosives Detail 64

Artesia, See Contract Cities

ATPS, See Automated Systems - Data Systems Bureau, Automated Timekeeping and Personnel System/Countywide Timekeeping and Personnel Payroll System

Automated Commercial Crimes Information System, See Automated Systems - Commercial Crimes Bureau

Automated Systems Automated Justice Information System 61 Civil Process Accounting System 61 Commercial Crimes Bureau Automated Commercial Crimes Information System 64 Communications and Fleet Management Bureau Stolen Vehicle Recovery Systems 59 Countywide Warrant System 61 Data Systems Bureau Automated Timekeeping and Personnel System/ Countywide Timekeeping and Personnel Payroll System 60 New/Regional Allocation of Police Services 60 Office of Professional and Ethical Standards and the Sheriff's Early Warning System 60 Sheriff's Information Network and Infrastructure 60 East Los Angeles Station Project Target 22 **Emergency Operations Bureau** Emergency Management Information System 67 Event Index 61 **Fiscal Services** Countywide Accounting and Purchasing System 10 Fiscal Automation 10 **Industry Station** Station Level Incremental Computerization Program 38 Personal History Index 61 Records and Identification Bureau CAL-ID Live-Scan 62 CAL-ID System 62 Countywide Warrant System 62 Safe Streets Bureau Gang Reporting, Evaluation, and Tracking System 33 Avalon Station 37 Avalon, See Contract Cities

Avoiding Unnecessary or Unreasonable Force 11

# В

Bellflower Against Gangs, See Gangs - Lakewood Station

Bellflower, See Contract Cities

Big Spender Task Force 18

Biscailuz Center's Mental Health Program, See Programs/Projects -Custody Division

Bloodborne Pathogens Program, See Programs/Projects - Health and Safety Unit

Border Interdiction 65

Bradbury, See Contract Cities

Budget 3

Budget and Staff Section 10

**Budget Curtailments** 

Aero/Special Enforcement Bureaus Air-5 rescue operations 41 Catalina transportation 41 fixed wing aircraft flights 41 photo flights 41 surveillance 41

- Court Services Division Facilities Planning Detail 52 Security Operations Unit 52
- Emergency Operations Bureau Headquarters Crime Prevention Unit 25

Firestone Station, See Lynwood/Firestone Stations

Marina del Rey Station, See Lennox/Marina del Rey Stations

Metro Vice Bureau

Morals and Bookmaking Details 17 Redlight Abatement Team 17 Special Projects and Enforcement Team 17

Multijurisdictional Criminal Apprehension Detail

South Bay Burglary Team 68

South Central Burglary Team 68

West Criminal Apprehension Team 68 West Regional Burglary Team 68

Pico Rivera Station, See Norwalk/Pico Rivera Stations

Special Enforcement Bureau, See Aero/Special Enforcement Bureaus

Budgeted Positions for the Department 99

Burglary Apprehension Team 68

### C

Calabasas, See Contract Cities

CAL-ID Live-Scan, See Automated Systems - Data Systems Bureau

CAL-ID System, See Automated Systems - Data Systems Bureau

Cancer Education and Screening Program, See Programs/Projects -Health and Safety Unit

Canine Services Detail 41

CAPS, See Automated Systems - Fiscal Services, Countywide Accounting and Purchasing System

Cargo CATs, See Cargo Criminal Apprehension Team

Cargo Criminal Apprehension Team 68

Carson Station 29

Carson, See Contract Cities

Cases and Arrests 105

Cases Handled by Location 104

Central Property and Evidence 45

Central Supply 10

Cerritos, See Contract Cities

Champ, Charles "Randy" 12

Chaplain Advisory Panel 23

Christopher Commission 11

CIDAP, See Youth Programs - SANE Bureau, Curriculum Integrated Drug Abuse Prevention Program

City of Hope Bike-a-Thon 30

Civil Litigation Unit 12

Civil Unrest 2

Civilian Training 47

Clergy Program, See Programs/Projects - Carson Station

Code 3, See Television

Commerce, See Contract Cities

Commercial Crimes Bureau 15, 64

Communications and Fleet Management Bureau 59

9-1-1 calls 60

Community Based Policing Program, See Service-Oriented Policing - East Los Angeles Station **Community Centers** Lake Los Angeles Community Center 21 Lennox Station Community Youth Center 30 Community Crisis Hotline, See Programs/Projects - Carson Station Community Involved Policing, See Service-Oriented Policing -Lakewood Station Community Oriented Policing, See Service-Oriented Policing -Temple Station or Walnut Regional Station Comparative Crime Rates by Station and Cities 103 Computer Training Center 47 Contract Cities Agoura Hills 160, 164, 167 Artesia 38, 264, 268, 272 Avalon 250, 253, 254 Bellflower 38, 264, 269, 272 Bradbury 176, 180, 183 Calabasas 160, 165, 167 Carson 192, 195, 196 Cerritos 38, 264, 269, 272 Commerce 152, 156, 158 Cudahy 152, 157, 158 Diamond Bar 290, 294, 296 Duarte 176, 181, 183 Hawaiaan Gardens 264 Hawaiian Gardens 39, 270, 273 Hidden Hills 160, 167 Industry 256, 260, 262 La Canada/Flintridge 146, 149, 150 La Habra Heights 256, 261, 262 La Mirada 276, 280, 282 La Puente 256, 261, 262 Lakewood 39, 264, 270, 273 Lancaster 138, 142, 144 Lawndale 204, 207, 208 Lomita 210, 214, 217 Long Beach 39 Lynwood 220, 223, 224 Malibu 160, 168 Norwalk 276, 281, 282 Palmdale 138, 143, 144 Paramount 39, 264

Pico Rivera 284, 287, 288 Rancho Palos Verdes 30, 210, 215, 217 Rolling Hills 210, 215, 217 Rolling Hills Estates 210, 216, 218 Rosemead 176, 181, 183 San Dimas 290, 295, 296 Santa Clarita 170, 173, 174 Santa Fe Springs 276, 281, 282 South El Monte 176, 182, 184 Temple City 176, 182, 184 Walnut 290, 295, 296 West Hollywood 238, 241, 242 Westlake Village 160, 166, 168 Contract Law Enforcement Bureau 9 Contract Law Enforcement Program, See Programs/Projects Cops, See Television Core Values Project, See Programs/Projects - LASO Foundation Countywide Warrant System, See Automated Systems - Records and Identification Bureau Court Services Division 50, 51 Court Services East Bureau 51 Court Services West Bureau 51 Courts Burbank Courthouse 51 Criminal Courts Building 51 Los Angeles Municipal Court District 51 North Hollywood Superior Courthouse 52 Pomona Courts 51 Van Nuys Superior Courthouse 52 Crime Analysis 61 Crime Clock 100 Crime Prevention Antelope Valley Station Volunteers Organized to Improve Community Environment 21 East Los Angeles Station Neighborhood Watch 22 Headquarters Crime Prevention Unit, See Budget Curtailments - Emergency Operations Bureau Lomita Station Neighborhood Watch programs 30

Lynwood/Firestone Stations

Governor's Crime Prevention Award 31

West Hollywood Station Panhandler Abatement Program 31

Crime Rate Per 10,000 Population 104

Crisis Negotiations Unit 42

Cudahy, See Contract Cities

Cultural Awareness 29

Cultural Diversity 47

Curriculum Integrated Drug Abuse Prevention Program, See Youth Programs - SANE Bureau

Custody Division 54, 55

CWTAPPS, See Automated Systems - Data Systems Bureau, Automated Timekeeping and Personnel System/ Countywide Timekeeping and Personnel Payroll System

D

Data Systems Bureau 60

Department Budget 6

Departmental Personnel Strength 98

Detective Division 15

Detective Team Policing, See Service-Oriented Policing - Norwalk/ Pico Rivera Stations

Diamond Bar, See Contract Cities

Dietetic Services 56

DNA Program Development, See Programs/Projects - Scientific Services Bureau

DocuCam Pilot Project, See Programs/Projects - Field Operations Regions Training Unit

Domestic Violence 122

Duarte, See Contract Cities

### E

Early/Percentage Release Programs, See Programs/Projects -Custody Division, Jail Population Reduction Programs

Earthquakes

Big Bear 66

Landers 66

East Los Angeles Station 22

East Los Angeles Youth Activities League, *See* Youth Programs - East Los Angeles Station

East San Gabriel Valley Anti-Gang Advisory Task Force, *See* Gangs - Walnut Regional Station

Emergency Citation Release, *See* Programs/Projects - Custody Division, Jail Population Reduction Programs

Emergency Management Information System, See Automated Systems - Emergency Operations Center

Emergency Operations Bureau 24, 66

Emergency Operations Center 67

**Emergency Services Detail 41** 

Emergency Vehicle Operations Center 47, 48

**Employee Relations 45** 

EOC, See Emergency Operations Center

EVOC, See Emergency Vehicle Operations Center

Executive Offices 9

Explorer Scours 24

### F

Facilities Management 10 Facilities Planning Services 9 Facilities Security and Planning Detail 52 Facilities Upkeep 10 Fallen Heroes 3, 88 Field Operations Region I 21, 131 Field Operations Region II 29, 185 Field Operations Region III 37, 243 Field Operations Regions Training Unit 33 Field Operations Services Summary 123 Firestone Station, *See* Lynwood/Firestone Stations Fiscal Automation, *See* Automated Systems - Fiscal Services Fiscal Services 9 Fleet Management 59 Fleet Operations Unit 59 Force Investigation Team 12

Foreign Prosecution Unit 15

Forgery/Fraud Detail 64

### G

#### Gaming and White Collar Crime Unit 18

Gang Reporting, Evaluation, and Tracking System, *See* Automated Systems or Gangs

#### Gangs

Industry Station Gang-Tip Hotline 38 Operation COURAGE 38

Lakewood Station Bellflower Against Gangs 38 Special Safeguard Saturation Patrols 39

Lomita Station

Citizen's Committee on Gangs and Graffiti 30

#### Safe Streets Bureau

Gang Activity 32

Gang Reporting, Evaluation, and Tracking System 33

Walnut Regional Station Project Safe Communities 39 Rainbow Ribbon Week 40

Gang-Tip Hotline, See Gangs - Industry Station

gay bashings 31

Gay Bashings Informational Log 31

Gay Pride Parade 66

General Services 56

Governor's Crime Prevention Award, See Crime Prevention -Lynwood/Firestone Stations

#### Grants

Contract Law Enforcement Bureau Roadside Sobriety Checkpoint Project 9 Lynwood/Firestone Stations Lynwood Station Traffic 31

Grief Survival 11

# Η

Hammack, Richard 3, 16 Hawaiian Gardens, *See* Contract Cities Health and Safety Unit 46 Hidden Hills, *See* Contract Cities Homicide Bureau 15 Howe, Gary A. 12

### Ι

Incident Command System 66 Industrial Relations Detail 25 Industry Station 37 \*999 For Kids 5k/10k Run and Festival 37 Industry, *See* Contract Cities Injury and Illness Prevention Program, *See* Programs/Projects -Health and Safety Unit Inspectional Services Bureau 12 Internal Affairs Bureau 12 Internal Affairs Bureau 12 Internal Audit Unit 10 Internal Criminal Investigations Bureau 12 Intoximeter 3000 62 Investigative Information Center 65 Jail Construction Projects 55

Jail Overcrowding Measures 55

Jail Population Reduction Programs, See Programs/Projects -Custody Division

Jordan High School's Law Magnet Program, *See* Youth Programs -Lakewood Station

Joseph Wells Noble case 68

Juvenile Investigations Bureau 16

Juveniles Arrested by Charge, Sex, and Age 120

Juveniles Arrested by Charge, Sex, and Disposition 112

K

Kolts Commission 11 Kolts Committee 2

# L

L.A. Riots 2, 47, 51, 52, 65 La Canada/Flintridge, *See* Contract Cities La Habra Heights, *See* Contract Cities La Mirada, *See* Contract Cities La Puente, *See* Contract Cities Lakewood Station 38 Lakewood, *See* Contract Cities Lancaster, *See* Contract Cities LASO Foundation 10 Lawndale, *See* Contract Cities Legal Advisory Unit 11

Lennox Station Community Youth Center, See Community Centers or Youth Programs Lennox/Marina del Rey Stations 30

LoJack, See Automated Systems - Communications and Fleet Management Bureau, Stolen Vehicle Recovery Systems

Lomita Station 30

Lomita, See Contract Cities

Long Beach, See Contract Cities

Los Angeles Transportation Commission 70

Lost Hills Regional Station 22

Lynwood Regional Justice Center, *See* Programs/Projects - Custody Division, Jail Construction Projects

Lynwood, See Contract Cities

Lynwood/Firestone Stations 31

### M

Mainframe Systems Support Unit 61 Malibu, See Contract Cities Management Information Services 61 Maps Patrol Area Boundaries 5 Antlope Valley Station 137 Avalon Station 249 Carson Station 191 Crescenta Valley Station 145 East Los Angeles Station 151 Firestone Station 197 **Industry Station 255** Lakewood Station 263 Lennox Station 203 Lomita Station 209 Lost Hills Regional Station 159 Lynwood Station 219 Marina del Rey Station 225 Norwalk Station 275 Pico Rivera Station 283 Santa Clarita Valley Station 169 **Temple Station 175** 

Transit Services Bureau 231 Walnut Regional Station 289

West Hollywood Station 237

Marina del Rey Station, See Lennox/Marina del Rey Stations

Materials Management 56

MCAD, See Multijurisdictional Criminal Apprehension Detail

Media Resources 47

Medical Services 56

Meet-A-Deputy Program, See Service-Oriented Policing - West Hollywood Station

Mental Evaluation Team 42

Mentor Sergeant Program, See Programs/Projects - Field Operations Regions Training Unit

Message from the Sheriff 1

MET, See Mental Evaluation Team

Metro Blue Line 9, 33, 70, 232, 235, 236

Metro Detail 17

Metro Green Line 71

Metro Vice Bureau 17

Metrolink 9, 33, 70, 232, 235, 236

Metropolitan Transportation Authority 71

military liaison officer 17

MIS, See Management Information Services

Missing Persons Unit 15

Mission Specific Program, See Programs/Projects - Aero/Special Enforcement Bureaus 41

Morals and Bookmaking Details, *See* Budget Curtailments - Metro Vice Bureau

Most Frequent Cases Handled/Arrests 104

Mountain Search and Rescue 24

Mounted Enforcement Detail 41

Mounted Posse 24

MSS, See Mainframe Systems Support Unit

Multijurisdictional Criminal Apprehension Detail 32, 68

### N

Narcotics Bureau 17

National Airborne Law Enforcement Conference and Exposition 41

Network Administration and Technical Support 61

New/RAPS, See Automated Systems - Data Systems Bureau, New/ Regional Allocation of Police Services

Night Stalker case 68

NORSAT, See North Regional Surveillance and Apprehension Team

North Regional Surveillance and Apprehension Team 25

Norwalk, See Contract Cities

Norwalk/Pico Rivera Stations 39, 72

Nursing Quality Assurance Program, See Programs/Projects -Medical Services 56

Nursing Services 56

### O

Office of Professional and Ethical Standards 12 Office of Special Programs 24 Officer-Involved Shooting 16 Officer-Involved Shooting Team 12 On Scene - Emergency Response, *See* Television Operation Alliance 17 Operation COURAGE, *See* Gangs - Industry Station Operation High Desert Storm, *See* Programs/Projects - Antelope Valley Station OPESII/EWS, *See* Automated Systems - Data Systems Bureau, Office of Professional and Ethical Standards and the Sheriff's Early Warning System Organizational Charts Administrative Division 44 Court Services Division 50

- Custody Division 54
- Department Organization 4

Detective Division 14

Executive Offices 8 Field Operations Region I 20 Field Operations Region II 28 Field Operations Region III 36 Technical Services Division 58

#### Organized Crime Section 18

#### Orr, John 64

Out of District Student Project, See Programs/Projects - Lakewood Station

### P

#### Palmdale Satellite Station 21

Palmdale, See Contract Cities

Panhandler Abatement Program, See Crime Prevention - West Hollywood Station

Paramount, See Contract Cities

Park Patrol Program, See Programs/Projects - Lakewood Station

Parolee Tracking Program, See Programs/Projects - Lakewood Station

Part I Offenses Cleared 106

Partners Against Crime, See Programs/Projects - Antelope Valley Station or Walnut Regional Station

Patrol Deputy Tape Recorder Program, See Programs/Projects -Walnut Regional Station

Patrol Team Policing, *See* Service-Oriented Policing - Norwalk/Pico Rivera Stations

Pawns and License Detail 17

Peace Officers' Memorial Ceremony 11

Peer Counseling Program, See Programs/Projects - Health and Safety Unit

Pepper Mace Pilot Project, *See* Programs/Projects - Field Operations Regions Training Unit

Perez, Sixto 33

Personnel Services 47

Persons Arrested for Part I Offenses by Age 114

Pharmacy Services 56

Pico Rivera Station, See Norwalk/Pico Rivera Stations

Pico Rivera, See Contract Cities Prime Suspect, See Television Prison Gang Section 18 Process Detail 52 Professional Staff Association 56 Programs/Projects Aero/Special Enforcement Bureaus Mission Specific Program 41 Antelope Valley Station Operation High Desert Storm 21 Partners Against Crime 21 Carson Station Clergy Program 29 Community Crisis Hotline 29 Commercial Crimes Bureau Vehicle Theft Program 65 Contract Law Enforcement Bureau Roadside Sobriety Checkpoint Project 9 Contract Law Enforcement Program 9 Crisis Negotiations Unit volunteer on-call chaplains 42 Custody Division Biscailuz Center's Mental Health Program 56 Jail Construction Projects Lynwood Regional Justice Center 55 Twin Towers Project Correctional Facility 56 Jail Population Reduction Programs 55 Accelerated Preliminary Hearing 55 Early/Percentage Release Programs 55 **Emergency Citation Release 55** East Los Angeles Station Eddie Heredia Boxing Club 22 Volunteer Program 22 Field Operations Regions Training Unit DocuCam Pilot Project 34 Mentor Sergeant Program 33 Pepper Mace Pilot Project 34 Health and Safety Unit Alcohol Awareness Program 46 Bloodborne Pathogens Program 46 Cancer Education and Screening Program 46 Injury and Illness Prevention Program 46 Peer Counseling Program 47 Wellness Program 46

Inspectional Services Bureau Random Drug Testing Program 12 Lakewood Station Out of District Student Project 39 Park Patrol Program 38 Parolee Tracking Program 38 Project Success 38 LASO Foundation Core Values Project 11 Lost Hills Regional Station Victims Assistance Program 22 Medical Services Nursing Quality Assurance Program 56 Metro Vice Bureau Temporary Overtime Reduction Assignments 17 Scientific Services Bureau DNA Program Development 62 Transit Services Bureau traffic enforcement program 70 Walnut Regional Station Patrol Deputy Tape Recorder Program 40 Project Safe Communities, See Gangs - Walnut Regional Station Project Success, See Programs/Projects - Lakewood Station Project Target, See Automated Systems - East Los Angeles Station **Psychological Services 11** 

# R

Radio Room 59

Radiology Services 56

Rainbow Ribbon Week, See Gangs - Walnut Regional Station

Rancho Palos Verdes, See Contract Cities

Random Drug Testing Program, See Programs/Projects

RAPS, See Automated Systems - Data Systems Bureau, New/ Regional Allocation of Police Services

Records and Identification Bureau 62

Recruit Training Unit 47

Redlight Abatement Team, See Budget Curtailments - Metro Vice Bureau Render Safe 64 Rescue 9-1-1, See Television Reserve Academy 24 Reserve Forces Bureau 24 Reserve Motorcycle Detail 42 Riot-Related Task Force 18 Rodney King 2 Rolling Hills Estates, See Contract Cities Rolling Hills, See Contract Cities ROPES, See Youth Programs - Lost Hills Regional Station, Rotary Outreach Programs Encourage Symmetry Rosemead, See Contract Cities Rotary Outreach Programs Encourage Symmetry, See Youth Programs - Lost Hills Regional Station Russian community 31

S

Safe Streets Bureau 32

San Dimas, See Contract Cities

SANE Bureau 33

SANE 3k/5k/10k Fun Run and Open House 33

Santa Clarita Valley Station 23

Santa Clarita, See Contract Cities

Santa Fe Springs, See Contract Cities

- SARB, See Youth Programs Lost Hills Regional Station, Student Attendence Review Board
- School Resource Deputy, See Youth Programs East Los Angeles Station
- School Resources Officer, See Youth Programs Crescenta Valley Regional Station
- School Safety Deputies, *See* Youth Programs Antelope Valley Station

Scientific Services Bureau 62, 126

Security Operations Unit, See Budget Curtailments - Courts Services Division Service-Oriented Policing 2

Carson Station

Centerview team policing 29

East Los Angeles Station

Community Based Policing Program 22

Lakewood Staion

Community Involved Policing 39

Norwalk/Pico Rivera Stations Detective Team Policing 72

Patrol Team Policing 72

Temple Station Community Oriented Policing 23

Walnut Regional Station Community Oriented Policing 40

West Hollywood Station Meet-A-Deputy Program 31

Sheriff's Department History 2

Sheriff's Information Bureau 11

Sheriff's Information Network and Infrastructure, See Automated Systems - Data Systems Bureau

Sheriff's Support Group 22

SINAI, See Automated Systems - Data Systems Bureau, Sheriff's Information Network and Infrastructure

SLIC, See Automated Systems - Industry Station, Station Level Incremental Computerization Program

Sobriety Checkpoints

Contract Law Enforcement Bureau Roadside Sobriety Checkpoint Project 9

Lynwood/Firestone Stations DUI check point 31

SOP, See Service-Oriented Policing

South Bay Burglary Team, See Budget Curtailments -Multijurisdictional Criminal Apprehension Detail

South Bay Regional Crime Analysis Unit 68

South Central Burglary Team, See Budget Curtailments -Multijurisdictional Criminal Apprehension Detail

South El Monte, See Contract Cities

Southern California Regional Rail Authority 70

Special Enforcement Bureau, See Aero/Special Enforcement Bureaus

Special Enforcement Detail 41

Special Investigations Bureau 18

Special Projects and Enforcement Team, See Budget Curtailments -Metro Vice Bureau

Special Safeguard Saturation Patrols, See Gangs - Lakewood Station

Special Weapons Team 41

Station Level Incremental Computerization Program, See Automated Systems - Industry Station

Stolen and Recovered Property 107

Stolen Vehicle Recovery Systems, See Automated Systems -Communications and Fleet Management Bureau

Student Attendance Review Board, *See* Youth Programs - Lost Hills Regional Station

Substance Abuse Narctoics Education Bureau, See SANE Bureau

Synopsis - Criminal Activity 101

Synopsis - Demographic and Geographic Data 102

Τ

Tactical Narcotics Team 41

**Technical Services Division 59** 

Technical Unit 61

Teen Survival Guide, See Youth Programs - Santa Clarita Valley Station

Teletrac, See Automated Systems - Communications and Fleet Management Bureau, Stolen Vehicle Recovery Systems

Television

A.V.'s Most Wanted 21

America's Most Wanted 3

Avalon Station

local cable television 37

Code 3 3

Cops 3

On Scene - Emergency Response 3

Prime Suspect 3

Rescue 9-1-1 3

\_\_\_ . . . .

Unsolved Mysteries 3

Temple City, See Contract Cities

**Temple Station 23** 

TORA, See Programs/Projects - Metro Vice Bureau, Temporary Overtime Reduction Assignments Tournament of Roses Parade 66

Traffic Statistics 124

Training Bureau 47

transit policing 70

Transit Services Bureau 33, 70

Transportation Bureau 52

Travel and Training Unit 10

Truancy Patrol Program, See Youth Programs - Lakewood Station

TSB, See Transit Services Bureau

Twin Towers Project Correctional Facility, Programs/Projects -Custody Division, Jail Construction Projects

U

Uniform Reserves 24

Unsolved Mysteries, See Television

Unsolved Unit 15

### V

Vehicle/Metal Theft Detail 65

Vice Detail 17

- Victims Assistance Program, See Programs/Projects Lost Hills Regional Station
- VOICE, See Crime Prevention Antelope Valley Station, Volunteers Organized to Improve Community Environment
- volunteer on-call chaplains, *See* Programs/Projects Crisis Negotiations Unit
- Volunteers Organized to Improve Community Environment, See Crime Prevention - Antelope Valley Station

### W

Walnut Regional Station 39

Walnut, See Contract Cities

Weapons Training 47

Wellness in Law Enforcement 11

Wellness Program, See Programs/Projects - Health and Safety Unit

West Criminal Apprehension Team, See Budget Curtailments -Multijurisdictional Criminal Apprehension Detail

West Hollywood Station 31

West Hollywood, See Contract Cities

West Regional Burglary Team, See Budget Curtailments -Multijurisdictional Criminal Apprehension Detail

Westlake Village, See Contract Cities

### Y

Yamamoto, Nelson H. 3, 12, 16

You, Your Kids and The Law, *See* Youth Programs - Lost Hills Regional Station

Youth Employment, See Youth Programs - Industry Station

Youth Programs

Antelope Valley Station School Safety Deputies 21

Avalon Station Adopt-A-Class 37

Crescenta Valley Regional Station School Resources Officer 22

East Los Angeles Station East Los Angeles Youth Activities League 22 School Resource Deputy 22

Industry Station Youth Employment 38

Lakewood Station

Jordan High School's Law Magnet Program 39 Truancy Patrol Program 38

Lennox/Marina del Rey Stations Lennox Station Community Youth Center 30 Lost Hills Regional Station

Rotary Outreach Programs Encourage Symmetry 22 Student Attendance Review Board 23 You, Your Kids and The Law 22

SANE Bureau

Curriculum Integrated Drug Abuse Prevention Program 33

R

Santa Clarita Valley Station Teen Survival Guide 23

Walnut Regional Station Partners Against Crime 40 Youth Athletic League 40