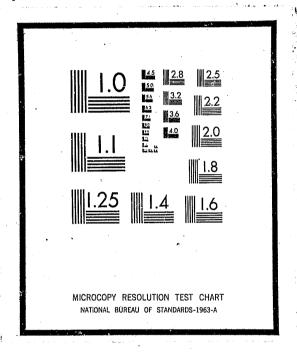
NCJRS

This microfiche was produced from documents received for inclusion in the NCJRS data base. Since NCJRS cannot exercise control over the physical condition of the documents submitted, the individual frame quality will vary. The resolution chart on this frame may be used to evaluate the document quality.



Microfilming procedures used to create this fiche comply with the standards set forth in 41CFR 101-11.504

Points of view or opinions stated in this document are those of the author(s) and do not represent the official position or policies of the U.S. Department of Justice.

U.S. DEPARTMENT OF JUSTICE LAW ENFORCEMENT ASSISTANCE ADMINISTRATION NATIONAL CRIMINAL JUSTICE REFERENCE SERVICE WASHINGTON, D.C. 20531



SCOTTISH HOME AND HEALTH DEPARTMENT

Criminal Statistics

SCOTLAND 1973

Statistics relating to Police Apprehensions and Criminal Proceedings for the year 1973

Presented to Parliament by the Secretary of State for Scotland by Command of Her Majesty July, 1974

EDINBURGH
HER MAJESTY'S STATIONERY OFFICE
65p net

Cmnd. 5640

CONTENTS

	en 11.	_
INTRODUCTION	Table	Page 6
CRIMINAL PROCEDURE IN SCOTLAND, NOTES ON		15
EXPLANATORY NOTES AND DEFINITIONS		22
CRIMES AND OFFENCES: CLASSIFIED LIST		25
Comparative Tables		
Persons proceeded against: Analysis by class of crime or offence Persons aged 16 and over against whom charge proved: Analysis by class	1 <i>a</i>	29
of crime or offence . Crimes and offences made known to the police, persons proceeded against	1 <i>b</i>	
and results of proceedings	2 3	30 30
Persons proceeded against after full committal: Analysis by type of crime	4	31
Annual Tables		
General		
Crimes and offences made known to the police and persons proceeded against: Analysis by type of crime or offence	5	32
Persons proceeded against in police areas: Analysis by type of crime or offence	6	36
Sex and age of persons against whom charge proved in all courts: Analysis by class of crime or offence.	7	39
Crimes and offences made known to the police, persons proceeded against and results of proceedings in police areas	8	41
Courts of Summary Jurisdiction		
Persons proceeded against and results of proceedings: Analysis by type of crime or offence	9	44
Length of sentence in prison and young offenders institution .	9a	48
Sex, age and previous convictions, etc., of persons convicted or found guilty: Analysis by type of crime or offence.	10	50
Probation Orders	11	52
High Court of Justiciary and Sheriff Courts (Proceedings after full Committal)		
Persons proceeded against and results of proceedings: Analysis by type of crime	12	54
Imprisonment and young offenders institution sentences: Analysis by type of crime	13	56
Time between full committal and disposal	14	58
Persons called for trial and results of proceedings: Analysis by counties.	15	58
Sex, age and previous convictions, etc., of persons convicted or found guilty: Analysis by type of crime	16	60
Children proceeded against in all courts and results of proceedings:		
Analysis by type of crime or offence. Sex and age of children against whom proceedings taken in all courts,	17	62
referred to reporter, warned etc.: Analysis by type of crime or offence. Children proceeded against in all courts, referred to reporter, warned etc.:	18	64
Analysis by type of crime or offence Children against whom proceedings taken in all courts, children referred to	19	67
reporter, children warned etc.: Analysis by sex and age	20	68

	Table	Page
Offences Relating to Motor Vehicles		•
Results of proceedings together with the number of persons proceeded against	21	70
Results of proceedings together with the number of persons proceeded against: Analysis by police areas	22	73
Particulars of disqualification for holding or obtaining driving licences		
Applications for removal of disqualification for holding or obtaining	23	76
driving licences	24	77
Persons concerned in criminal proceedings who were dealt with under Part V		
of the Mental Health (Scotland) Act 1960	25	78
Judicial Statistics		
Criminal Appeal (Scotland) Act, 1926—Number, Nature and Result of		
Appeals and Applications to the High Court of Justiciary	26	
Appeals and Bills of Suspension to the High Court of Justiciary	27	

Introduction

This report by the Secretary of State for Scotland on the statistics relating to police apprehensions and criminal proceedings for the year 1973 is laid before Parliament in accordance with the requirements of section 47 of the Police (Scotland) Act 1967.

Crimes and offences made known to the police

- 1. The total number of crimes and offences made known to the police in 1973 was 505,699, an increase of 24,472 or 5·1 per cent. compared with 1972. The number of crimes made known decreased by 5·8 per cent. from 178,384 to 168,015 and the number of offences increased by 11·5 per cent. from 302,843 to 337,684.
- 2. Of all crimes made known to the police in 1973 48.9 per cent. were committed in the four counties of cities, a decrease of 1.5 per cent. compared with 1972. The number of crimes per thousand of population was 49.9 in the four counties of cities (53.7 in 1972); and 24.1 in the rest of Scotland (covered by sixteen county or joint police areas) (25.0 in 1972).

Crimes against the person (Class I)

3. Crimes against the person made known increased by 373 or 4.6 per cent. to 8,480; those with violence fell by 127 or 3.4 per cent. to 3,597, those without violence rose by 500 or 11.4 per cent. to 4,883.

Crimes against property (Class II, III and IV)

4. The total number of crimes against property made known decreased by 10,863 from 164,592 to 153,729 (6.6 per cent.); the figure for housebreakings fell by 10,583 from 74,436 to 63,853 (14.2 per cent.); thefts fell by 1,385 from 73,368 to 71, 983(1.9 per cent.); and malicious injuries to property rose in number from 5,209 to 6,737 (29.3 per cent.).

Forgery and crimes against currency (Class V)

5. The number of cases of forgery and crimes against currency made known fell by 141 from 1,754 to 1,613 (8.0 per cent.).

Other crimes (Class VI)

6. Other crimes made known rose by 262 from 3,931 to 4,193 (6.7 per cent.).

Chart A on page 6 illustrates the trend in the period 1959-1973 and shows the main types of crime separately and in relation to the total.

Miscellaneous offences (Class VII)

7. The number of offences made known to the police increased by 34,841 to 337,684 (11.5 per cent.). The number of contraventions of the Road Traffic Acts

CHART A
DISTRIBUTION OF CRIMES MADE KNOWN
TO POLICE BY MAIN TYPES

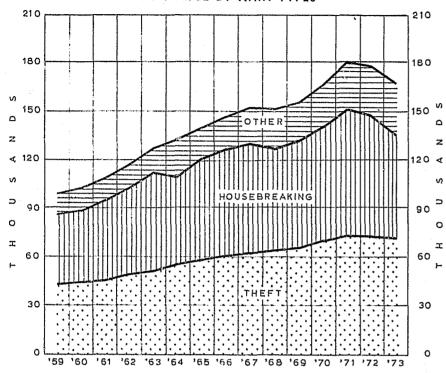
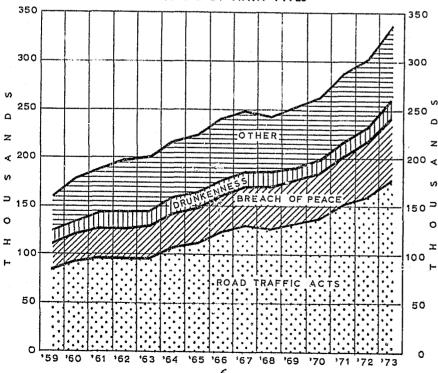


CHART B
DISTRIBUTION OF OFFENCES MADE KNOWN
TO POLICE BY MAIN TYPES



reported (other than cases involving drink or drugs) increased by 13,251 to 146,547 (9.9 per cent.) and those involving drink or drugs by 1,443 to 13,530 (11.9 per cent.).

The number of reported incidents of breach of the peace increased by 9,502 to 66,200 (16.8 per cent.) while cases described as drunk and incapable rose in number by 2,750 to 17,354 (18.8 per cent.). Taking a motor vehicle without the consent of the owner increased by 915 to 14,884 (6.6 per cent.); cases of malicious mischief rose by 4,294 to 24,105 (21.7 per cent.).

Chart B on page 6 illustrates the trend in the period 1959-1973 and shows the proportions that the main types of offences bear to the total.

Chart C on page 8 shows the number of drink and driving cases made known to the police in the period 1953-1973.

Crimes and offences cleared up

8. In 1973, 72.0 per cent. of all crimes and offences made known to the police were cleared up (70.7 in 1972). The percentage of crimes cleared up was 40.0 (38.7 in 1972) and of offences cleared up 87.9 (89.6 in 1972).

Disposal of persons proceeded against

9. The Scottish criminal courts dealt with 234,801 persons in 1973, 191,03 or 8.9 per cent. more than in 1972, 231,861 were dealt with summarily (19,414 more than in 1972) and 2,940 after full committal (311 fewer than in 1972).

Charges proved

10. The number of persons against whom a charge was proved with or without a finding of guilt in all courts was 219,788, 15,840 or 7.8 per cent. more than in 1972. The following table gives comparative figures for 1961, 1971, 1972 and 1973:

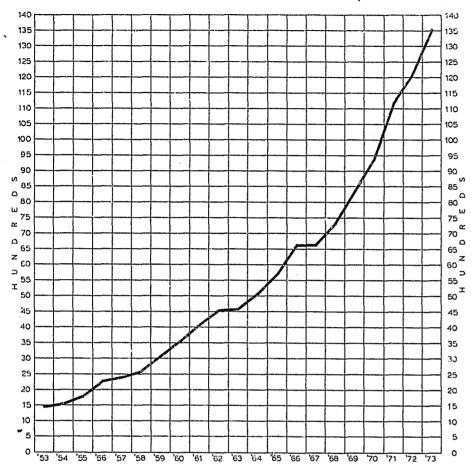
				-		1961	1971	1972	1973
All crimes an Total Index Crimes Offences	:	nces	•	•	•	158,653 100 28,371 130,282	211,719 173.4 36,106 175,613	203,948 167.0 31,165 172,783	219,788 <i>138·5</i> 29,460 190,328

Chart D on page 10 shows the number of persons against whom a charge was proved in all courts during the period 1959-1973 and Table 1b analyses by class of crime those aged 16 and over against whom a charge was proved,

Imprisonment, etc., and detention in a borstal, detention centre and young offenders institution

11. 6,903 sentences of imprisonment were imposed by all courts during the year as against 8,274 in 1972, 3,802 of these sentences were for crimes and 3,101 for offences, compared with 4,902 and 3,372 respectively in 1972.

CHART C ROAD TRAFFIC CASES INVOLVING DRINK OR DRUGS CASES MADE KNOWN TO POLICE 1949-1973



From 9th October, 1967, the figures include cases involving drink or drugs, relating to blood and alcohol content

- 12. The number of persons sentenced to borstal training during the year was 765 of whom 408 were convicted of housebreaking or theft, compared with 893 and 559 respectively in 1972.
- 13. The number of persons ordered to be detained in a detention centre was 991 of whom 431 were convicted of housebreaking or theft: the comparable figures for 1972 were 1,141 and 579.
- 14. 1,789 persons were sentenced to detention in a young offenders institution during the year, of whom 711 were convicted of housebreaking or theft: the comparable figures for 1972 were 2,069 and 954.

Fines

15. The number of persons fined was 184,116 (17,376 for crimes and 166,740 for offences). 16,157 or 9.6 per cent. more than in 1972. Fines imposed amounted to £2,611,543 (£462,103 for crimes and £2,149,440 for offences) compared with £2,163,804 in 1972.

Probation orders

16. Probation orders were made in respect of 2,252 males (90 less than in 1972) and 746 females (4 more than in 1972).

Sex and age distribution of persons against whom charges were proved

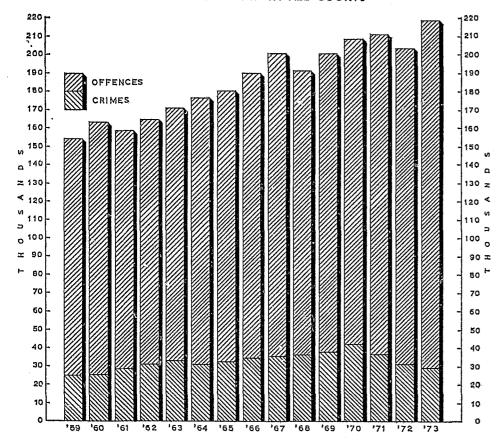
17. Of the 219,788 persons against whom a crime or offence was proved in 1972 90.2 per cent. were males (90.3 in 1972). The highest rate for crimes and offences among males was again in the 17 year old group. The highest rate among females was in the 16 year old group. Of those against whom a crime was proved 85.3 per cent. were males (86.3 in 1972); the highest rate among males was in the 16 year old group. Among females the highest rate for crimes was also in the 16 year old group. 90.9 per cent. of those against whom an offence was proved were males (91.0 in 1972), and the age groups showing the highest rate were 17 among males and 30.39 among females.

Chart E on page 13 shows the number of males per 1000 of population of each age group (over 15) against whom a charge was proved in all courts for crimes from 1949 to 1973.

Juvenile delinquency

18. The 1971 volume explained why the new arrangements for dealing with children in Part III of the Social Work (Scotland) Act 1968 necessitated a new basis for measuring juvenile delinquency and stated that in future the Statistics would record figures for those children under 16 in respect of whom, on the clearup of an offence, the police took action which resulted in the child being dealt with in any of three ways:

CHART D
CHARGES PROVED IN ALL COURTS



- (i) being prosecuted;
- (ii) being referred to the reporter with a view to consideration of a need for possible measures of compulsory care;
- (iii) being the subject of a police warning (and/or supervision under a police juvenile liaison scheme).
- 19. Figures for 1973 are given on this basis in Tables 18, 19 and 20.
- 20. 1973 is the second full year of operation of the new arrangements for dealing with children; thus for the first time since the changes it is possible to compare fairly directly a year's figures with those for the previous year. The 1971 volume however discussed the difficulties of comparison of 1971 figures with those for previous years. Similar difficulties apply to comparisons of years following 1971 with 1971 due to the coming into effect of the new provisions part way through 1971 (15 April). A table which might form a basis for comparison over a series of years is:—

		. •	Children	under 16 years of age			
	1968	1969	1970		1971	1972	1973
Proceeded against in court	17,886	18,912	20,562	Proceeded against in court, case commenced before 15/4/71	8,032	164	_
				Proceeded against in court, case commenced on or after 15/4/71.	1,664	2,390	3,192
Police warnings (including juvenile liaison).	5,429	5,422	6,206	Police warnings (including juvenile liaison)	8,906	9,766	10,564
				Referred to reporter (1)	9,315	17,470	22,176
Total .	23,315	24,334	26,768	Total .	27,917	29,790	35,932
		1	1				

⁽¹⁾ Where the result of reference to the reporter was that, at the reporter's request, the child was dealt with by police warning or juvenile liaison, the case has been included in "Police warnings" and excluded from "Referred to the reporter".

- 21. Previous volumes have referred to the possibility of an increase in the willingness of the public to report child offenders to police with the introduction of new arrangements adapted specially to the needs of children. Thus not only must any comparison of figures across the transitional period be made with considerable caution figures for some years after the change could expect to reflect a progressive increase in willingness to report child offenders to the police. There may be some evidence for this occurring in the disproportionately large increase in the number of children dealt with for miscellaneous offences (1973 shows a 34.5 per cent. increase over 1972) compared to crimes (1973 shows a 12.1 per cent. increase over 1972).
- 22. While the above table shows there was a 20·7 per cent. increase in the number of children dealt with for crimes and offences in 1973 compared to 1972 it does not mean there was an increase in juvenile delinquency of this magnitude. It was suggested in the 1971 volume that the figure comparable to the number of children prosecuted or warned prior to 1971 fell between the total number of children dealt with in one or other of the three ways referred to in paragraph 18 above and that figure less the number of children referred by the police to the reporter and who were neither brought before a children's hearing nor referred for local authority action on a voluntary basis. There were 9,920 such children in 1973. While developments in the use of the new arrangements are likely to reduce the value of comparisons with the old arrangements (or indeed with 1971), it is suggested that the

figure for 1973 comparable to the total for years previous to 1972 fell between 35,932 (the figure shown) and 26,012 (35,932 less 9,920); equivalent 1972 figures were 29,790 and 22,310 respectively.

- 23. Of all crimes for which juveniles were proceeded against in court, referred to a reporter, warned or placed on the police juvenile liaison scheme, 94·0 per cent. were against property, 34·9 per cent. being housebreaking, 50·8 per cent. theft and 5·4 per cent. malicious injuries to property.
- 24. 49.9 per cent. of offences for which juveniles were dealt with were breaches of the peace; 6.9 per cent. were obstructions and nuisances; 16.9 per cent. malicious mischief to property; and 6.4 per cent. offences against local Acts and Byelaws.
- 25. During 1973 14·1 per cent. of the children who had been dealt with in respect of crimes were female; this may be compared with the 1972 figure of 12·1 per cent. for the period subsequent to the introduction of the new provision. The equivalent 1973 figure for offences was 11·9 per cent. which was equal to the 1972 figure.
- 26. In 1973 the highest incidence of crimes for which boys under 16 were dealt with was among those aged fifteen and among those aged fourteen for girls. The age of highest incidence of offences was fifteen for both boys and girls.

Murder

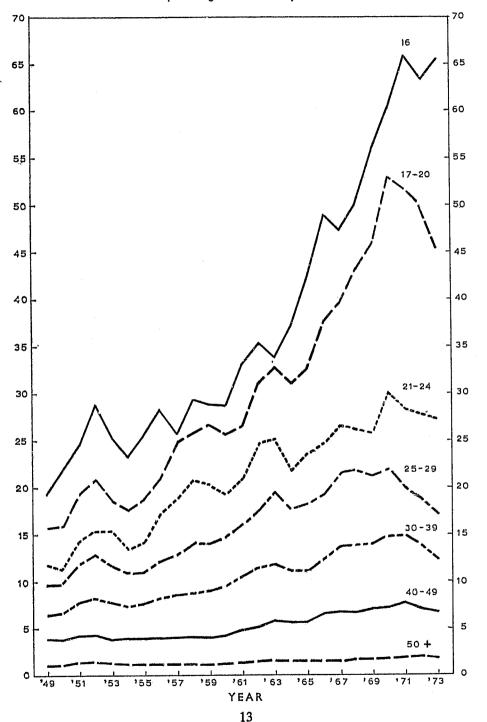
- 27. 43 cases of murder were made known to the police in Scotland in 1973. The 43 victims included 5 children under 10 years of age (2 boys aged 3 and 9 years and 3 girls aged 2 years, 9 years and one infant of 15 days). 4 men aged 60 or over were among the victims.
- 28. Thirty-eight persons were prosecuted in respect of 29 of these cases of murder. Seventeen were sentenced to life imprisonment and 9 (aged under 18) were ordered to be detained during Her Majesty's Pleasure. 7 persons were found not guilty and the charge against 5 people were found not proven. In one other case the accused was tried by authorities outside Scotland. At the end of the year proceedings were pending in 10 cases and 3 cases remained unsolved.

Appeals to the High Court of Justiciary

- 29. In order to give a fuller explanation of the nature and outcome of appeals details of appeals under the Criminal Appeal (Scotland) Act 1926 are now contained in Table 26 (indictment cases); Table 27 contains details of the court of origin and outcome of appeals by Stated Case or Bill of Suspension (summary cases).
- 30. The following table gives the number of appeals allowed and refused during the last five years.

CHART E

Males per 1,000 of the population of each age group with crimes proved against them each year



	1969	1970	1971	1972	1973
Appeals to High Court of Justiciary by Stated Case or Bill of Suspension— Total Allowed Refused Appeals under Criminal Appeal (Scotland) Act	145	144	138	150	194
	46	40	49	56	35
	99	104	89	94	159
Total Allowed Abandoned or refused	428	413	371	504	419
	11	12	21	. 44	53
	417	401	350	460	366

Notes on Criminal Procedure in Scotland

Applicability of Criminal Procedure to Children alleged to have committed Crimes and Offences

Part III of the Social Work (Scotland) Act 1968 (which came into effect on 15 April 1971) introduced new arrangements, not involving prosecution before crimmal courts, for children alleged to have committed criminal offences. Under these arrangements an official with the title of "Reporter", when a child is referred to him as having committed a crime or offence, considers whether in his view that child is in need of compulsory measures of care and, if so, arranges for him to be brought with his parents before a "Children's Hearing", a sitting of a treatment authority established for each local authority area. The children's hearing has no power to adjudicate on the question whether or not the child committed the alleged offence; where the facts alleged are disputed, the hearing cannot proceed with the case unless it has been referred to the Sheriff and he finds the facts established.

The children's hearing then has power to impose (by means of a "supervision requirement") what compulsory measures of care it considers are required.

"Child" for the purposes of Part III of the Social Work (Scotland) Act 1968 means basically a person under 16 years of age; but it includes also a person aged 16 and over but under 18 if he has a supervision requirement in force in respect of him.

Although the great majority of alleged child offenders are dealt with under these arrangements, the Crown retains its right to prosecute children who are over the age of criminal responsibility. (The law conclusively presumes that no child under 8 years of age can be guilty of any crime or offence.) This right is, in practice, exercised only in the case of very serious crimes or where some consideration of criminal justice points to the need for it, e.g., the desirability of a child who is alleged to have committed a crime in conjunction with an adult being jointly tried with him.

These Notes, being concerned with criminal procedure, do not touch further upon the Social Work Act arrangements for dealing with children, but, insofar as they refer to children, are confined to procedures where children are prosecuted before courts of criminal jurisdiction.

Courts of Criminal Jurisdiction

These fall into two categories, courts of solemn jurisdiction (that is, where proceedings are taken on indictment and the judge sits with a jury) and courts of summary jurisdiction (which sit without a jury). The courts of solemn jurisdiction, where the more serious cases are tried, are the High Court of Justiciary and the Sheriff Court. The courts of summary jurisdiction, where the majority of cases are dealt with, are the Sheriff Court (which tries cases under solemn and also summary procedure) the Justice of the Peace Court and the Burgh (or Police) Court.

The High Court of Justiciary is the highest criminal court in Scotland and consists of the Lords Commissioners of Justiciary, who are the Lord Justice General, the Lord Justice Clerk, and eighteen other judges, and are also the judges of the Scottish Supreme Civil Court, the Court of Session. It sits in Edinburgh and, on circuit, at Glasgow, Dundee, Aberdeen and other circuit towns.

The Sheriff Court. Scotland is divided into Sheriffdoms, each consisting of a county or a combination of counties, and these Sheriffdoms are further divided into sheriff court districts. A Sheriffdom has a Sheriff Principal and a number of sheriffs and these act as the judges of the court. The Sheriff Court exercises an extensive civil jurisdiction as well as criminal jurisdiction.

The Justice of the Peace Court is organised on a county (and county of city) basis, the judges being the justices of the peace for the county (or county of city),

The Burgh (or Police Court). The judges of these courts, which are established in burghs, are town councillors who are serving (or have served) in the office of magistrate of the burgh. In Glasgow stipendiary magistrates also act as judges in the burgh court.

Jurisdiction of Courts

The High Court has universal jurisdiction and sole jurisdiction in certain of the most serious crimes such as murder and rape. The Sheriff Court, sitting under solemn procedure, may deal with any other crimes or offences tried on indictment, and the Sheriff Summary Court has jurisdiction over all offences which may be tried summarily. The stipendiary magistrates of Glasgow have a jurisdiction similar to that of the Sheriff Summary Court. Other courts of summary jurisdiction have a limited jurisdiction over offences which may be tried summarily, the more serious of such offences generally being reserved for the Sheriff Court.

A "child", in the definition of that word for the purposes of Part III of the Social Work (Scotland) Act 1968 (see above) may be tried only in the High Court or Sheriff Court (solemn or summary).

Prosecution

Prosecutions in Scotland are undertaken almost invariably by public prosecutors acting in the public interest—by the Lord Advocate (the chief public prosecutor in Scotland) in the High Court, by his officers, the Procurators Fiscal, in the Sheriff Court, and by the justice of the peace fiscal and burgh prosecutor in the justice of the peace and burgh courts respectively. The main practical exception to this is that certain statutes confer the right to prosecute for breaches of the statute on private bodies (and private individuals) concerned; but, even in these instances, the concurrence of the public prosecutor of the court is required if the breach is punishable by imprisonment without the option of a fine, unless the statute otherwise provides.

Proceedings before Trial

Police investigation and reporting. The police make a preliminary investigation of all cases of crime discovered by or made known to them. Particulars of the case

are then reported to the justice of peace fiscal or burgh prosecutor if the offence is within the jurisdiction of those courts and suitable to be tried before them, or otherwise to the Procurator Fiscal. (The Lord Advocate may issue instructions to the police with regard to the reporting of cases.) It is for the public prosecutor concerned, and not for the police, to decide whether to prosecute—and, in the case of the Procurator Fiscal, to decide whether to proceed summarily or to charge the accused by Petition with a view to proceedings on indictment.

Where the results of the police investigation suggest that the crime or offence has been committed by a child, then the action taken by the police depends on the nature and circumstances of the offence. Under the Lord Advocate's instructions certain types of case are reported to the Procurator Fiscal in order that consideration may be given in the first instance to the Crown's right of prosecution. Otherwise, the police report is sent to the reporter (see above) so that he may consider action for compulsory measures of care under Part III of the Social Work (Scotland) Act 1968.

Investigations by Procurator Fiscal. In cases of serious crime, where there is a prima facie case for proceedings on indictment, Procurators Fiscal make a careful investigation of all circumstances and personally examine witnesses in private. A written precognition in each case is then forwarded to the Crown Agent for the instructions of Crown Counsel—the collective title of the Lord Advocate, the Solicitor General and seven Advocates Depute. Crown Counsel examine the precognition and determine whether further proceedings should be taken, whether, in fact, they should be taken on indictment, and, if so, whether they should be taken in the High Court or the Sheriff Court.

Citation and Apprehension. When a person of usually law-abiding character, who has a known residence, is accused of a minor offence, or one which is not punishable by imprisonment without the option of a fine, he is normally cited to appear at a specified time and place before an appropriate court. In other cases, and where the accused has failed to appear on citation, he is apprehended by the police. The police have certain powers under common law and statute to arrest without warrant, or may act on the authority of a warrant granted by a competent court.

Appearance in court. Wherever practicable, a person apprehended must be brought before the court competent to deal with his case (either by way of trial or by way of remit to a higher court) not later than in the course of the first lawful day after he is taken into custody. In serious cases, where prosecution on indictment is contemplated, the accused is charged on Petition at the instance of the Procurator Fiscal and brought before the Sheriff in private. He may then emit a Declaration (i.e. give any explanation or make a statement in regard to the charge) if he chooses, but, in practice, such a Declaration is seldom made.

Period of custody awaiting trial

(a) Procedure on Indictment. After the accused has been charged on Petition, the Sheriff has power to commit the accused for further inquiry. The next stage is "full committal" or committal "until liberated in due course of law", that is, normally, until trial. The period of custody for further inquiry before committal "until liberated in due course of law" does not exceed eight days. After the

accused has been fully committed an indictment is served upon him and he is brought to trial as speedily as possible, but as a safeguard, the law provides that his trial must be brought to a conclusion before the period of his custody after being so committed exceeds 110 days. (An accelerated procedure is described below).

(There is no equivalent in Scotland of the preliminary investigation before examining magistrates held in England and Wales before committal for trial.)

- (b) Summary procedure. On apprehension the court has power, without calling on the accused to plead, to adjourn the case for further inquiry for a period not exceeding seven (or, exceptionally, twenty-one) days from the date of his apprehension and may commit him to prison during the adjournment.
- Bail. Persons in custody, other than those charged with murder and treason, may be liberated on bail by the Sheriff or, if the offence is within their jurisdiction, by other courts of summary jurisdiction until the time fixed for their appearance in court. Under Section 37 of the Criminal Justice (Scotland) Act 1963, application may be made to the Court for review of refusal of bail or of the amount of bail fixed. There is a right of appeal to the High Court by the accused person against the refusal of bail, by the Prosecutor against the granting of bail, or by either party against the amount fixed. The police are empowered to release on bail a person who has been apprehended where the offence is within the jurisdiction of a summary court other than the Sheriff Court.

Failure to appear in court at the specified time results, as a rule, in forfeiture of the bail and subsequent apprehension.

Trial on indictment

First (pleading) diet. The pleading diet takes place in the Sheriff Court, whether the accused is to be tried in that court or in the High Court. The accused is called upon to plead guilty or not guilty. If he pleads not guilty, the case is continued to the second (trial) diet in the appropriate court. If he pleads guilty, and it is a case which is to be dealt with in the Sheriff Court, the Sheriff may then dispose of the case. If it is a High Court case, it is continued to the second diet in the High Court for disposal only.

Second (trial) diet. This is held at least nine days after the pleading diet, before the Sheriff or High Court according to Crown Counsel's instructions. A jury of fifteen is empanelled. Evidence is led (without opening speeches) and there are closing speeches for the prosecution and then for the defence, followed by the judge's charge to the jury. The jury may acquit the accused by finding him "not guilty" or the charge against him "not proven" or they may convict him by finding him "guilty". The verdict may be by a majority. If the verdict is "guilty" the court proceeds to dispose of the case.

Accelerated ("section 31") procedure. A person accused may give written notice that he intends to plead guilty, and thus avoid the delay which would be involved in the preparation of the prosecution's full case. He is then served with an indictment citing him to appear before the Sheriff at a diet not less than four days thereafter. If he pleads guilty, the court proceeds to dispose of the case.

Summary trial

At the first calling of the case the accused is asked to plead to the charge. If he pleads guilty, the court may dispose of the case. Where the plea is not guilty, the court may proceed to trial at once or it may appoint a trial diet for a later date. (If the accused is brought before the court on apprehension, he is entitled to an adjournment of 48 hours and the court may also adjourn the case for other reasons.) Evidence is then heard and the court decides the case. The court may acquit the accused by finding him "not guilty" or the charge against him "not proven" or it may convict him by finding him "guilty". In the latter case the court proceeds to dispose of the case. (Cases in which the accused is disposed of without the recording of a conviction are described below.)

Adjournment for inquiry after conviction

All courts have the power to adjourn a case after conviction (or a finding that the accused committed the offence) and before sentence for the purpose of determining the most suitable method of disposal.

Powers of Court and Methods of Disposal—Summary Courts

- (1) Powers of imprisonment, fine and caution. In the case of common law offences courts of summary jurisdiction other than the Sheriff (and stipendiary magistrate, whose powers are those of the Sheriff) may impose a sentence of imprisonment not exceeding 60 days or a fine not exceeding £50, and have power to ordain the accused to find caution for good behaviour for a period not exceeding six months and to an amount not exceeding £50; the Sheriff's summary powers are imprisonment not exceeding three (or, in some cases, six) months, a fine not exceeding £150 and caution for a maximum period of one year and a maximum of £150. In the case of offences created by statute the powers of the court are laid down by the statute.
- (2) Absolute discharge. The court may discharge the accused absolutely. In this case, though it must be satisfied that he committed the offence, it does not proceed to conviction.
- (3) Probation. The court may require the offender to be placed for a period of not less than one or more than three years under the supervision of a probation officer. The probation order, with which the accused must have expressed willingness to comply and which is made without the court proceeding to a conviction, may include a requirement that the accused undergoes medical treatment, or any other requirement that the court considers appropriate and the offender has agreed to observe.
 - (4) Admonition. The court may dismiss the accused with an admonition.

- (5) Deferred sentence. The court may defer sentence on the accused for a period.
- (6) Detention of younger offenders. Imprisonment may not be imposed on any person under 21 years of age. No sentence inferring detention may be imposed on any person under 21 years of age unless, after considering a report on his character and circumstances, the court decides that no other method is appropriate. (A summary court must record its reasons for this decision). The following are the special forms of detention for persons aged 16 or over and under 21:
- (a) Borstal training. The sheriff summary court and a stipendiary magistrate's court, may, where a person aged 16 or over and under 21 is convicted of an offence punishable with imprisonment and after considering a report on his suitability for the sentence, sentence him to borstal training, i.e., to training in a Borstal Institution for a period not exceeding two years and subsequent supervision on licence.
- (b) Detention in a detention centre. A summary court may, where a person aged 16 or over and under 21 is convicted of an offence punishable with imprisonment, sentence him to a fixed period of three months in a detention centre. (This sentence is at present only available to the sheriff summary court and a stipendiary magistrate's court).
- (c) Detention in a young offenders institution. A summary court may, where a person aged 16 or over and under 21 is convicted of an offence punishable with imprisonment, impose on him a sentence of detention in a young offenders institution for a period not exceeding the period of imprisonment which it could competently have imposed on an adult. The court must first satisfy itself that neither a sentence of borstal training nor a sentence of detention in a detention centre should be imposed.
- (7) Restrictions on imprisonment. Provisions similar to those described in (6) above restricting the detention of younger offenders apply to the imprisonment of adults classified as "first offenders" under the First Offenders (Scotland) Act 1960.

Powers of Court and Methods of Disposal--Courts of Solemn Jurisdiction

Subject only to the maximum penalties that may be laid down for any offence by statute, the High Court of Justiciary has unlimited powers of imprisonment, fine and caution. The Sheriff's power of imprisonment is restricted to a maximum of two years. The other methods of disposal available to the summary courts are available to the courts exercising solemn jurisdiction but in the case of absolute discharge and probation a conviction is recorded.

Special provisions relating to the prosecution of children

Special arrangements apply where a "child", in the definition of that word for the purposes of Part III of the Social Work (Scotland) Act 1968, is prosecuted before the High Court or Sheriff Court. (As indicated above, burgh and justice of the peace courts do not have jurisdiction to try children.) The court is required to have special regard to the welfare of the child; in summary proceedings (except where the child is tried jointly with an adult) there are separate rules of court, appropriate to the age of the accused, governing procedure in court; there are also restrictions on the persons who may be present in court and on public reporting of the identity of the accused.

Custody awaiting trial. Instead of remand in custody to a penal institution, the child is committed for detention to the local authority, although if he has attained the age of 14 he may exceptionally be committed to such an institution.

Finding of guilt. No conviction may be recorded against a child; instead, the court makes a "finding of guilt".

Disposal. The sentences not involving detention may be imposed on a child as on older persons. A child convicted on indictment may be ordered to be detained for such period as the court may specify; and, if convicted summarily, for a period not exceeding two years. In each case, the place of detention is decided by Secretary of State and the child may be released on licence at any time during the period. In addition, the court may remit the child to a Children's Hearing, which then has the same powers to order compulsory measures of care as in a case referred to it by the reporter.

Special provisions relating to mental disorder

Courts have power, when remanding an accused awaiting trial or sentence to commit him to detention in hospital if, on medical evidence, he appears to be suffering from mental disorder.

It is the duty of the prosecution to bring before the court any evidence it has about the mental condition of the accused.

Summary courts other than the Sheriff Court are required to remit to the Sheriff any person charged before them who appears to be suffering from mental disorder.

Where a person is convicted of a crime or offence and the court is satisfied, on the evidence of two medical practitioners, that he is suffering from mental disorder (which includes mental illness and mental deficiency) of a nature and degree which warrants his compulsory detention in hospital or subjection to guardianship, the court may make a hospital order or guardianship order, as the case may be. (In summary proceedings, the order may be made without a conviction, if the court is satisfied that the accused did the act charged.) The person's subsequent treatment (discharge, etc.) then falls to be dealt with by the appropriate medical authorities in a similar way to a person compulsorily detained in hospital or subjected to guardianship on account of mental disorder under ordinary civil procedures.

Where, on medical evidence, the court considers that there is a special risk that the person, as a result of his mental disorder, would commit offences if set at large, it may add to a hospital order an order restricting discharge ("restriction order"), the effect of which is to transfer from the medical authorities to the Secretary of State responsibility for decisions on discharge and other matters affecting the public safety.

Unfitness to plead on account of mental condition stands in bar of trial ("insanity in bar of trial "); the issue is normally decided by the judge of trial, not by a jury. In indictment proceedings there is a defence of "insanity at the time of the crime", that, because of his mental condition, the accused was not criminally responsible for his act and should therefore be acquitted by the jury. On an acquittal on account of insanity at the time of the crime or a finding of unfitness to plead in indictment proceedings the court is required to make an order of the same effect as a hospital order together with a restriction order; on a

finding of unfitness to plead in summary proceedings the court is required to make a hospital order and has discretion to add a restriction order.

Appeal

A person convicted on indictment in the High Court or Sheriff Court may appeal to the High Court of Justiciary (a) against his conviction on any ground which involves a question of law alone, or, with the leave of the High Court or upon the certificate of the judge who presided at the trial that it is a fit case for appeal, on any ground: and (b) against his sentence, with the leave of the High Court, unless the sentence is one fixed by law as in the mandatory sentence of life imprisonment for murder.

A person convicted summarily may appeal to the High Court by Stated Case or Bill of Suspension, but only on questions of law, procedure, etc., and not on issues of fact.

Appeals by persons convicted on indictment or by summary procedure are heard and determined by three of the Lords Commissioners of Justiciary, but a larger number may sit if the court considers it appropriate.

Explanatory Notes and Definitions

Crimes and offences made known to the police

The figures include all crimes and offences made known to the police during the year, whether committed by the same or different persons, and whether any apprehension took place during the year or not. Offences reported to the police, and subsequently discovered not to have occurred (such as the loss of personal property afterwards found to have been mislaid), are not included.

Crimes and offences in which one or more persons were apprehended, cited, warned, etc., or traced

The figures include the crimes and offences in which one or more persons were referred to a reporter, to a children's hearing, warned, cautioned or admonished, either orally or by letter, by the police or a prosecutor, in addition to those in which one or more persons were apprehended or cited or traced.

Persons proceeded against

The figures show the number of persons proceeded against, not the number of crimes and offences. Where, therefore, any person is charged at the same time with several offences, one of these has to be selected for tabulation. The rule followed is to select that offence for which the proceedings were carried to the furthest stage. If there were several convictions or findings of guilt, the offence selected is that for which the heaviest punishment was awarded. If the final result of proceedings on two or more charges is the same, the most serious offence appears in the tables.

Murder

The number of crimes shown in the tables represents the number of complete acts of murder, irrespective of the number of persons killed. Thus, an act by

which two or more persons are killed at the same time, or a succession of immediately consecutive acts, comprising one complete incident in which more than one person is killed, is recorded as one case of murder.

Crimes—judicial determination

If there is a committal or conviction or finding of guilt within the year, the tables show the nature of the crime as judicially determined. Failing this, the charge which is named in the petition or warrant on which the prisoner is arrested is taken as determining the crime. If there are no proceedings and no apprehension the character of the crime is judged by the facts so far as known to the police.

Calendar years

All the tables are for the calendar year ending 31st December (unless otherwise indicated) and includes only persons finally disposed of within the year. Where a case is pending at the end of the year (e.g. tried but sentence postponed) it is reserved for inclusion in the following year's tables. Figures for cases made known to the police during the calendar year therefore cannot be compared with figures for persons disposed of in the same period.

Persons committed till liberated in due course of law

Cases where the accused has been fully committed till liberated in due course of law although afterwards ordered by Crown Counsel to be disposed of summarily and cases reported for the instructions of Crown Counsel are excluded from the tables showing proceedings in Summary Courts, and included in the tables showing proceedings after full committal.

Counties and burghs

In the tables relating to areas, the figures shown under counties, include burghs as well as the landward areas administered by County Councils, with the exception of the four counties of cities (Edinburgh, Glasgow, Aberdeen and Dundee) whose figures are shown separately.

"Charge proved; order made without conviction or finding of guilt"

The figures include persons who were ordered to be absolutely discharged or placed on probation under the Criminal Justice (Scotland) Act 1949, together with persons ordered to be detained in hospital or placed under guardianship under the Mental Health (Scotland) Act 1960.

"Otherwise discharged "

The figures include cases in which, although the prisoner may not have been tried, a simple liberation did not follow, e.g., military prisoners remitted to their regiments for trial; juveniles arrested by the police after absconding from approved schools and sent back to school without further punishment.

"Imprisonment"

The figures do not include terms of imprisonment in default of paying fines or of finding sureties. Where sentences of preventive detention and corrective training were imposed (none were imposed during the year), these are included.

Fines

The figures include all cases in which a fine is imposed, whether it is paid or not.

"Time between full committal and disposal"

The period is calculated in all cases from the date on which the accused is committed till liberated in due course of law. In the case of persons who plead guilty at a pleading diet, the period ends on that day; where a plea of guilty is not tendered at a pleading diet, the period ends on the day of trial. Portions of a week are ignored.

Remits from Sheriff Court

Where a prisoner has pleaded guilty in a Sheriff Court and is remitted (under section 31 of the Criminal Procedure (Scotland) Act 1887) to the High Court of Justiciary for sentence, the case does not appear in the Sheriff Court figures but in the statistics of the High Court. This also applies in the case of a person remitted under section 2 of the Criminal Procedure (Scotland) Act 1921.

Classified List of Crimes and Offences

Cases of attempting to commit or of aiding, abetting, counselling or procuring the commission of any of the following offences are included under the heading of the offence, except in cases in which a separate heading is provided.

Class I-Crimes against the Person

- 1. Murder.
- 2. Attempts to murder.
- 3. Culpable homicide.
 - 1. Other than 2 below.
 - 2. While driving or in charge of a motor vehicle.
- 4. Assaults:
 - 1. Assaults on, etc., officers of the law.
 - Assaults by husbands on wives.
 Other serious bodily assaults.
- 5. Threats.
- 6. Cruel and unnatural treatment of children:
 - 1. Cruelty to children (incl. Sec. 12 of Children & Young Persons (Scot.) Act 1937).
 - 2. Unnatural treatment of children (incl. Secs. 13 and 14 of Children & Young Persons (Scot.) Act 1937).
- 7. Procuring abortion.
- 8. Concealment of pregnancy.
- 9. Incest.
- 10. Unnatural crimes:
 - 1. Sodomy.
 - 2. Bestiality.
 - 3. Assaults to commit unnatural crimes.
- 11. Rape.
- 12. Assaults with intent to ravish.
- 13. Indecent assault.
- 14. Lewd and libidinous practices towards children.
- 15. Procuration and other offences against the Criminal Law Amendment Act, etc.:
 - 1. Procuration.
 - Defilement of girl under 13.
 - 3. Defilement of girl under 16. 4. Carnal knowledge of defective or
 - lunatic female. 5. Householder permitting defilement
 - of girl, or defective, or lunatic. 6. Abducting girl under 18, or defective, or lunatic.
 - 7. Indecency with males.
 - 8. Person having custody, etc., of girl, etc., causing her seduction, etc.
 - 9. Immoral traffic.
- 16. Bigamy. 17. Other crimes against the person:
 - 1. Celebrating marriage without certificates.
 - 2. Culpable neglect of duty.
 - 3. Child stealing (Plagium). 4. Reckless conduct with firearms.
 - 5. Possessing firearms with intent to
 - Blasting-reckless use of explosives (injury to person).
 - Flying aircraft to danger of person. 8. Abduction.
 - 9. Sending unseaworthy ships to sea.
 - 10. Leaving seamen abroad.
 - 11. Endangering ship by breach of duty.

- 12. Mental Health (Scotland) Act 1960. (Sec. 95).
- 13. Carrying offensive weapons,
- 14. Exposing children under seven to risk of burning.
- 15. Cruel and unnatural treatment of an adult.
- 16. Causing death of another person by driving a motor vehicle recklessly or carelessly.

Class II-Crimes against Property with Violence.

- 18. Housebreaking:
 1. Theft by housebreaking.
 2. Theft by opening lockfast places.
 - 3. Housebreaking with intent to enter
 - and steal. 4. Attempted housebreaking with in-
- tent to enter and steal. 19. Robbery and assaults with intent to rob.
- 20. Other crimes against property with
 - 1. Flying aircraft to danger of property.
 - 2. Blasting-reckless use of explosives (damage to property).
 - 3. Explosive Substances Act 1883 (Secs. 2 and 3).

Class III-Crimes against Property without Violence.

- 21. Theft.
 - 1. Theft (of value £5 and over), other than motor vehicle.
 - 2. Theft of motor vehicle (including motor cycle).
 - 3. Theft of value less than £5.
- 22. Reset.
- Breach of trust and embezzlement.
- Falsehood, fraud and wilful imposition: 1. False statement to obtain pension, insurance benefit, etc.
 - 2. Other fraud.
- 25. Bankruptcy, offences in connection with.
- 26. Post Office offences:
 - 1. By officials. 2. Not by officials.
- 27. Other crimes against property without violence:
 - 1. Taking motor vehicle without consent of owner (disposal of indictment cases only).
 - 2. Clandestine removal of property (other than 1).
 - Prevention of Corruption Acts.
 - 4. Stamp Act 1891. (Secs. proper to
- 5. Public Stores Act 1875. (Sec. 7). Class IV-Malicious Injuries to Property.
- 28. Fire-raising:
 1. Wilful fire-raising.
 2. Culpable and reckless fire-raising.
- 29. Other malicious injuries:
- Killing or maiming cattle.
 Maliciously setting fire to furze, heath, etc.
 - 3. Endangering railway passengers.
 - 4. Other malicious injuries to property.

Class V-Forgery and Crimes against Currency.

30. Forgery and uttering:

1. Forgery and uttering a forged document.

2. Forgery or fraudulent use of trademarks.

3. Forgery of licences, certificates of insurance, etc., under Road Traffic Act 1960.

31. Coining:

1. Counterfeiting coins, or altering etc., with intent to counterfeit.

2. Uttering, etc., counterfeit coin or medal.

3. Others.

Class VI-Other Crimes not included in above Classes.

Crimes against the State and Public Order: 32. Treason and treason felony.

33. Mobbing and rioting.34. Other crimes against the State and Public Order:

1. Official Secrets Acts.

2. Trading with the Enemy Act 1939.

3. Explosive Substances Act 1883. (Sec. 5).

4. Sedition.

35. Crimes against Public Justice: 1. Perjury and subornation.

2. Bribery of voters (Representation of the People Act 1949, (Sec. 99 and 100)).

3. Personation at elections (Representation of the People Act 1949.

(Sec. 47)).
4. Other offences against the Representation of the People Act 1949.
(proper to Class VI).

5. Public nuisance (making false statements to the police).

False accusation.

7. Prevarication on oath, etc.

8. Escape and rescue (incl. prisonbreaking).

9. Assisting a person suffering from mental disorder to escape. 10. Breach of interdict.

11. Personation of Police.

36. Indecent exposure. 37. Other crimes:

1. Poaching by night (3rd offence).

2. Trespassing by night in pursuit of game,

3. Three persons, armed in pursuit of game.

4. Habitual drunkenness.

Sacrilege.
 Wrecking.

7. Piracy. 8. Medical Acts.

9. Venereal Diseases Act 1917.

10. Dangerous Drugs Acts. 11. Moneylenders Act 1927.12. Pharmacy and Poisons Acts.

Class VII-Miscellaneous Offences. 38. Adulteration (of food and drugs, etc. incl. Seeds Acts, Fertilisers and Feeding Stuffs Acts, and Food and Drugs Acts, so far as they relate to this offence).

39. Aliens Acts.

40. Approved Schools.

41. Betting, gaming, and lotteries.

42. Breach of the peace, etc.:

1. Petty assaults. 2. Breach of the peace. 3. Attempted suicide.

43. Brokers (Licensed) and Auction Act.

44. Brothel keeping.
45. Children and Young Persons (Scotland) Acts (proper to Class VII, not shown separately).

46. Civil Imprisonment Act. 1882.

Contempt of court. 48. Cruelty to animals.

49. Diseases of Animals Acts. 50. Dogs.

51. Education Acts.

52. Employment of Children and Young Persons.

53. Explosives, Firearms, and Petroleum (proper to Class VII). 1. Explosives.

2. Firearms.

3. Petroleum. 54. Fishery Laws.

Offences relating to Salmon and Freshwater Fish:

1-10. Salmon and Freshwater Fisheries (Protection) (Scotland) Act 1951.

11. Other Salmon Fisheries (Scotland)

12. Tweed Fisheries Acts.
13. Trout (Scotland) Acts.

13. Front (scotland) Acts.
 14. Other offences not detailed above.
 Offences relating to Sea Fisheries:
 15. Herring Fishery (Scotland) Act 1889. (Sec. 5—daylight fishing for herring and week end close-time).
 16. Ibid. (Sec. 6 or Byelaw No. 10—illegal traveling by British reseals)

illegal trawling by British vessels).

17. Ibid. (Sec. 6—illegal trawling by foreign vessels).

18. Byelaw No. 17—illegal seine net

fishing. Sea Fisheries Act 1883. (Sec. 7—

Sea Fisheries Act 1883. (Sec. 7— illegal fishing by foreign vessels).
 Ibid. (Sec. 14 (2)—refusing to obey a British Sea Fishery Officer).
 Illegal Trawling (Scotland) Act 1934. (Sec. 4 (1)—trawling gear outboard in prohibited area).

22. Sea-Fishing Industry (Crabs and Lobsters) Order 1966.

23. Sea-Fishing Industry (Immature Sea Fish) Order 1968.

24. Sea-Fishing Industry Nets) Order 1968. (Fishing

25. Other offences not detailed above. 55. Furious and reckless driving:

1. Bicycles, etc. (not underRoad Acts). 3. Other offences (not under Road Acts).

56. Game Laws:

1. Day poaching.

 Illegal buying or selling of game.
 Poaching Prevention Act, and unlawful possession of game.
4. Night poaching (1st and 2nd

offences).

5. Ground Game Act, and Agriculture (Scotland) Act 1948. (Sec. 50),

57. Harbour Acts, etc.

1. Harbour Acts, etc. 2. Oil in navigable water.

58. Indecent advertisements and obscene publications.

Intoxicating Liquor Laws.

59. Drunkenness: 1. Drunk and incapable,

 Drunk and disorderly.
 Drunk in charge of a child, etc. 4. Drunk and attempting to enter

licensed premises.
5. Drunk or drinking in a shebeen.
6. Disorderly on licensed premises or refusing to quit.

60. Offences by licensed persons:

Selling drink to habitual drunkards.
 Sale of drink to persons under 18.

3. Breaches of certificate.

4. Employment in bar of person under

61. Other offences against Intoxicating Liquor Laws:

1. Carriage of liquor in a contract carriage.

2. Consuming outwith permitted hours.

Trafficking without a licence.
 Clubs, offences in connection with.

5. Hawking excisable liquor.6. Person under 18 buying or consuming excisable liquor in a bar. 7. Clerk to the Licensing Court, etc.,

not to act professionally in licensing matters. 8. Purchase of excisable liquor on

Sunday for consumption off the premises. 9. Consuming intoxicating liquor on

licensed premises on credit. 10. Inducing holder of off sale certificate to sell excisable liquor illegally,

11. Purchasing excisable liquor for consumption by a person under 18 years.

12. Other offences.

Labour Laws: 62. Factory Acts.

63. Mines Acts. 64. Shops Acts.

Other offences against Labour Laws:

1. Theatrical Employers Registra-tion Acts 1925 and 1928.

Truck Acts.

 Agricultural Wages Acts.
 Conspiracy and offences against the Protection of Property Act 1875, (Secs. 4 to 6). Wages Councils Act 1959.

6. Catering Wages Acts.

7. Agriculture (Safety, Health and Welfare) Provisions Act 1956.

66. Merchant Shipping Acts (proper to Class VII).

67. Naval. Military and Air Force Laws: 1. Absentees and deserters.
2. Other offences.

68. Parks, etc.

69. Pawnbrokers and Moneylenders Acts:

Unlawful pledging.
 Other offences by pawnbrokers.

3. Offences by moneylenders.
70. Pedlars and Hawkers Acts.

71. Police Acts, Bye-Laws and Regulations (not shown separately):

1. Offences relating to constables.

2. Offences relating to buildings.

3. Offences relating to streets.
4. Offences relating to vehicles (other than parking).

5. Offences relating to footpaths.
6. Offences relating to bathing, skating, etc. Other offences.

8. Motor vehicle parking offences.
72. Prevention of Crimes Act 1871.

73. Prostitution.

74. Public health: 1. River pollution.

Sanitary laws.
 Land Valuation Acts.

4. Milk Acts.

5. Cinematograph Acts.
6. Rag, Flock and Other Filling Materials Act 1951.

Water (Scotland) Acts 1946-1967. Town and Country Planning (Scot-

land) Acts.

9. National Health Service (Scotland) Acts 1947 and 1949.

10. The Prevention of Damage by Pests

Act 1949. 11. Housing (Scotland) Acts 1950-

12. Clean Air Act 1956 and 1968.

13, Control of Development Act 1960.

75. Railways.

76. Registration Acts. 77. Revenue and Excise Laws.

78. Bicycles, offences relating to. 1. Recklessly or dangerously riding (R.T.A. 1960, Sec. 9).

2. Careless riding (R.T.A. 1960, Sec.

10 (1)).
3. Drunk whilst riding (R.T.A. 1960, Sec. 11 (1)). 4. Other offences (excluding drunk in

charge).

79. Pedestrians, offences relating to. 81. Obstruction and nuisances (Roads and Bridges (Scotland) Act 1878).

82. Taking a motor vehicle without consent of the owner (except disposal of indictment cases).

83. Stage and Hackney Carriage Regulations.

85. Vagrancy and Trespass Acts: 1. Begging.

2, Lighting fires without consent of 3. Lodging without consent of owner.

4. Other offences.

86. Weights and Measures Acts.

87. Wild Birds Protection Acts. 88. Wireless Telegraphy Act 1949-1967. 89. Other offences:

1. Prisons (Scotland) Act 1952. (Sec.

2. Newspapers, Printers and Reading Rooms Repeal Act 1869.

3. Public Stores Act 1875.

4. Registration of Business Names Act 1916.

5. Nurses (Scotland) Act 1951-1969.

6. Dentists Acts.

Rent and Mortgage Interest (Restrictions) Acts 1920 and 1938.
 Methylated Spirit (Sale by Retail)

(Scotland) Act 1937.

9. House to House Collections Act

10. Goods and Services (Price Control) Acts.

11. Rent of Furnished Houses Control (Scotland) Act 1943-Rent Act 1965. 12. Family Allowances Act 1965 and

1967.

13. National Insurance Acts.

14. National Insurance (Industrial Injuries) Acts.

15. Hill Farming Act 1946. 16. Electricity (Scotland) Acts.

17. Agriculture Acts.

18. Companies Acts 1948-1967. 19. Statistics of Trade Act 1947.

20. Building Materials and Housing Act 1945.

21. Gas Acts 1948-1965.

National Assistance Acts and Ministry of Social Security Acts.

Agricultural Holdings (Scotland) Act 1949.

24. Patents Acts 1949-1961.

25. Fire Services Act 1947. (Sec. 30 (2)) 26. Prisons (Scotland) Act 1952. (Sec

27. Emergency Powers Act 1964.

28. Forestry Act 1967.

Solicitors (Scotland) Acts 1933-65. 30. Pet Animals Act 1951.

31. Crofters Common Grazings Regulation Act 1908.

32. Public Utilities Street Works Act

Consumer Protection Act 1961. 34. Veterinary Surgeons Acts 1948 and

35. Copyright Acts. 36. Litter Acts 1958-1971.

37. Rent Acts 1957-1968. Air Navigation Order 1966.

Local Government (Scotland) Act 1947. (Sec. 73(1)).

40. Restriction of Offensive Weapons Acts 1959 and 1961.

41. Nursing Homes Registration (Scotland) Act 1938.

Advertisements (Hire Purchase) Act 1967. 43. Architects Registration Acts 1931

1938.

44. Noise Abatement Act 1960.

45. Hire Purchase and Credit Sale Agreement (Control) Order 1964. 46. Cancer Act 1939. (Sec. 4(1)).

47. Deposit of Poisonous Waste Act 1972 Sec. 1.

48. Adoption Acts 1958-1968.

€9. Census Act 1920.

50. Therapeutic Substances Act 1956.

51. Industrial Provident Societies Act

52. Destructive Imported Animals Act 1932. 53. Riding Establishment Act 1964 (ch.

70) (without a licence).

54. Race Relations Act 1965. 55. Legal Aid (Scotland) Act 1967. Civic Amenities Act 1967,

57. Trade Descriptions Act 1968. 58. Tattooing of Minors Act 1969. 59. Social Work (Scotland) Act 1968.

60. Redundancy Payments Act 1965. 90. Malicious mischief:

1. Minor damage to property. 2. False fire alarms.

91. Deer (Scotland) Acts 1959 and 1967. Motor Vehicle Offences:

300. Driving recklessly or at a speed or m a manner dangerous to the public: careless driving; without due care and attention; without reasonable consideration,

301. Driving a motor vehicle when unfit to drive through drink or drugs.

302. In charge of, but not driving, a motor vehicle while unfit to drive through drink or drugs.

303. Exceeding speed limit relating to built-up areas.

304. Exceeding speed limit outside builtup areas. 305. Driver's neglect of traffic directions

(other than pedestrian crossings). 306. Contravention by drivers of pedes-

trian crossing regulations.

307. Failing to stop after accident or to

report accident, to give name, etc., or produce certificate of insurance. 308. Parking Offences other than offences

under section 42 of the Road Traffic Regulation Act. 1967 309. Parking Offences in areas designated

under section 42 of the R.T.R.A. 310. Using vehicles without test certificate. 311. Motorway traffic offences.

312. Clearway offences.

313. Driving while disqualified for holding or obtaining licence.

314. Driving without a licence. 315. Other driving licence offences.

316. Failure to insure against third party

317. Other offences in connection with insurance against third party risks.

318. Offences in connection with insurance, registration or identification mark (other than illumination),

319. Offences in connection with lighting. 320. Construction and Use Regulations (other than lighting).

321. Offences in connection with records of work.

322. Other offences relating to motor vehicles not included in above headings or recorded elsewhere. 323. Driving a motor vehicle when the

proportion of alcohol in the blood exceeds the prescribed limit. 324. In charge of, but not driving a motor vehicle when the proportion of al-

cohol in the blood exceeds the prescribed limit. 325. Failing to take a breath test; failing to provide blood or urine specimen.

Table

offence ŏ crime oţ class pà Analysis •• against proceeded Persons

	y gy	Average for five years ended								
	1954	1964	1960	1967	1968	1969	1970	19/1	1972	
All crimes and offences Total	116,632	180,444	206,116	215,252	205,472	214,781	222,765	225,286	215,698	
Against the person Against property with violence Against property with violence Malicious injuries to property Forgery, etc. Other	24,653 1,470 1,470 1,13,987 1,13,987 1,13,987 1,13,987 1,13,987	33 2,558 44 10,506 17 17,713 31 192 27 470 9 148,695	37,550 12,125 12,125 20,507 22,507 22,6 626 168,566	39,005 13,606 12,683 20,986 567 567 795 176,247	39,096 3,819 12,273 21,246 21,246 248 248 925	41,775 3,576 13,171 222,914 788 788 966 173,006	45,697 3,488 14,837 24,934 818 1,318 177,068	39,695 3,679 11,972 21,366 684 684 1,669 1,669	33,919 3,709 8,700 18,752 5,97 1,641 181,779	

class (

	Average for five years ended	ge for	1056	10.67	0701	970	0.070	1071	1073	1073
-	1954	1964	2007	inct	9067	6067	200	161	7/67	CICT
All crimes and offences Total	89,782	150,277	174,512	184,134	175,423	183,794	190,480	203,191	201,742	217,211
Against the person Against the person Against property with violence Against property without violence Malicious injuries to property Forgery, etc.	14,071 1,131 2,864 8,863 917 58 238	20,393 2,002 5,842 11,850 173 402	24,411 2,647 6,776 14,037 187 239 525	25,828 2,864 7,168 14,639 239 239 666	26,388 2,965 7,028 15,114 2,61 2,61 2,27 793	27,633 2,762 7,172 16,371 316 805	30,404 2,652 8,360 17,655 273 1,066	30,623 2,854 8,371 17,241 445 292 1,420	30,058 2,974 7,779 17,779 17,056 501 303 1,445	28,285,160,186,186,186,186,186,186,186,186,186,186
Miscellaneous Offences.	75,711	129,884	150,101	158,306	149,035	156,161	160,076	172,568	171,684	188,986

8 2288282

Table 2

Crimes and offences made known to police, persons proceeded against and results of proceedings

	1969	1970	1971	1972	1973
Crimes and offences					
Made known to police In respect of which one or more persons appre-	410,098	431,036	467,027	481,227	505,699
hended, etc.	293,897	310,124	329,621	340,302	364,017
Persons proceeded against		1			ĺ
Total Disposed of summarily:	214,781	222,765	225,286	215,698	234,800
Total	211,866	219,465	221,773	212,447	231,861
Pledges, etc., forfeited	5,974 2,294	5,521 2,234	5,702 1,836	4,412 1,914	6,106 2,520
Proceedings dropped and otherwise dis- charged	2,600	2.007			,
Tried	3,680 205,892	3,287 213,944	3,866 216,071	2,498 208,035	3,586 225,755
At Police and Burgh Courts	81,977	84,643	80,018	77,008	82,046
At Justice of Peace Courts .	8,612	8,616	7,955	7,631	10,113
At Sheriff Courts At Juvenile Courts (1)	111,232	116,714	126,408	123,396	133,596
Discharged on trial or dealt with under the	4,071	3,971	1,690	_	
Criminal Justice (Scotland) Act. 1949	15,100	15,733	13,332	11,288	12,949
Convicted or found guilty	190,792	198,211	202,739	196,747	212,806
Disposed of after full committal (2)	2,915	3,300	3,513	3,251	2,940

Constituted under the Children and Young Persons (Scotland) Act 1937.
 For analysis of these figures, see Tables 3 and 4.

Table 3

Persons proceeded against after full committal and results of proceedings

	1969	1970	1971	1972	1973
Persons proceeded against					
Total Discharged, not called for trial	2,915	3,300	3,513	3,251	2,940
Called for trial	33	24		53	49
At High Court of Justiciary	2,882	3,276	3,478	3,198	2,891
At High Court of Justiciary on circuit	135 251	130 265	139	167	135
At Sheriff Courts:	231	203	325	298	296
With a jury	1,123	1,254	1,602	1,588	1 442
Without a jury	1,373	1,627	1,412	1,145	1,443
Discharged on trial:	1,515	1,02,	1,412	1,143	1,017
Charge withdrawn	. 33	23	16	13	21
Not guilty	212	258	297	269	228
Not proven	. 87	96	115	133	110
Charge proved	2,548	2,883 2,370	3,033	2,772	2,528
Of whom previously convicted or found guilty	2,050	2,370	2,477	2,320	2,085
Unfit to plead or acquitted on account of insanity.	2	16	17	11	4
Disposal of persons against whom charge proved	. 1				
Imprisonment .	1,478	1,552	1,671	1,526	1,264
Young Offenders Institution	1 415	474	468	478	385
Borstal training	20	`8 <i>5</i>	88	69	70
Detention Centre	54	71	68	60	54
Fine	350	452	449	408	450
Probation Order	112	122	149	110	135
Admonished	47	55	60	45	62
Remitted to Children's Hearing for disposal.	<u> </u>		3	8	18
Otherwise disposed of	53	72	77	68	90

Table 4

Persons proceeded against after full committal:

Analysis by type of crime

	o J o J P v						
Crimes	enc	years led	1969	1970	1971	1972	1973
	1954	1964					
All Crimes and offences Total	1,731	2,628	2,915	3,300	3,513	3,251	2,940
Class I—Crimes against the person Total	538	650	923	980	1,048	1,031	1,044
1. Murder 2. Attempts to Murder, etc. 3. Culpable Homicide 4. Assaults 5. Threats 6. Cruel and Unnatural Treatment of Children 7. Procuring Abortion 8. Concealment of Pregnancy 9. Incest 10. Unnatural Crimes, including attempts 11. Rape 12. Assault with intent to Ravish 13. Indecent Assault 14. Lewd and Libidineus Practices 15. Procuration, and Criminal Law Amendment Act, etc., Offences	9 22 194 6 9 4 3 11 11 9 8 17 122	16 77 20 304 14 5 5 2 14 11 10 18 15 69	30 25 43 523 10 5 5 1 8 11 27 34 13 42	30 39 50 556 11 12 5 7 35 33 24 36	53 48 18 621 38 14 — 3 23 6 34 32 20 36	46 43 32 646 13 11 4 11 2 29 30 18 33	40 38 42 670 19 2 ——————————————————————————————————
Act, etc., Offences 16. Bigamy 17. Other Crimes against the Person	68 49 4	85 28 27	64 13 69	65 7 64	29 11 62	48 13 52	29 22 49
Class II—Crimes against property with violence Total	501	906	861	1,072	1,078	969	763
18. Housebreaking 19. Robbery, and Assault with intent, etc. 20. Other Crimes against Property with Violence	450 49 2	769 136 1	684 176 1	837 235	800 278	770 197 2	579 180 4
Class III—Crimes against property without violence Total	483	745	730	782	766	734	558
21. Theft 22. Reset 23. Breach of Trust and Embezzlement 24. Falsehood, Fraud and Wilful Imposition 25. Offences in connection with Bankruptcy 26. Post Office Offences 27. Other Crimes against Property without Violence	215 63 61 96 2 38	382 90 80 149 2 35	429 88 67 89 2 42	437 108 71 104 2 39 21	446 104 69 107 1 16 23	357 84 78 157 1 27 30	299 53 53 129 — 19
Class IV—Malicious injuties to property Total	10	13	32	18	45	34	40
28. Fire-raising	7 3	11 2	26 6	15 3	36 9	32 2	36 4
Class V—Forgery and crimes against currency Total	15	15	23	19	27	46	11
30. Forgery and Uttering 31. Coining and other Crimes against Currency	14	14 1	23	18	25 2	41 5	10
Classes VI and VII.—Other crimes and offences not included above Total	184	299	346	429	549	437	524
32. High Treason and Treason Felony 33. Mobbing and Rioting 34. Other Crimes Rioting Order		_ 4 11	37	 49 1	 50	 49 7	- 53 13
35. Crimes against Public Justice (Perjury, Bribery, etc.) 36. Indecent Exposure	9 3 163	17 3 264	17 1 291	32 3 344	57 1 440	41 340	43 1 414

Table 5

Crimes and offences made known to the police and persons proceeded against: Analysis by type of crime or offence

	Crin	nes and Tences	Appr	chension citations	s and			Disposal	of perso	ons appre	hended o	or cited		
		r o			· · · · · · · · · · · · · · · · · · ·				Dispos	sed of su	mmarily			
Crimes and offences	made known police	Number in which one o more persons were apprehended, cited, warned, etc., or praced	Pers agair wer	ons proc ist whose e dispose	cases ed of					t tried harged)	Tried-w	ith cour	ts of trial	Total disposed of after full committal
	Number ma to po	iber in winder of person	Wi	thin the y	/ear		Total	!	s, etc.,	Proceedings dropped and otherwise discharged	Sheriff	Police and Burgh Courts	Justice of cace Courts	Total dis ifter full
	ž	Nun na na	Total	м.	F.	Tota1	м.	F.	Pledges, etc., forfeited	Proce dropp othe disch	N N N	Polic Burgh	Justi	
All crimes and offences	505,699	364,016	234,801	211,807	22,994	231,861	208,986	22,875	2,520	3,586	133,596	82,046	10,113	2,940
Class I-VI	168,015	67,156	32,641	27,910	4,731	30,092	25,470	4,622	14	679	22,543	6,139	717	2,549
Class I—Crimes against the person Total	8,480	7,195	3,854	3,630	224	2,810	2,622	188	-	81	2,675	44	10	1,044
1. Murder 2. Attempts to Murder, etc. 3. Culpable Homicide 4. Assaults 5. Threats 6. Cruel and Unnatural Treatment of Children 7. Procuring Abortion 8. Concealment of Pregnancy 9. Incest 10. Unnatural Crimes, including attempts 11. Rape 12. Assault with intent to Ravish 13. Indecent Assault 14. Lewd and Libidinous Practices 15. Procuration, and Criminal Law Amendment Act, etc.,	43 119 34 2,354 188 315 2 1 36 43 101 140 618 976	40 100 33 1,545 162 294 2 31 37 78 96 364 807	*40 39 45 1,256 51 214 — 14 18 45 31 123 280	40 38 39 1,211 48 86 — 13 8 45 31 123 280	1 6 45 3 128 — 1	1 3 586 32 212 — 1 10 3 115 238	1 3 562 29 86 — 1 10 3 115 238	24 3 126 — — — —		11616 14237	1 2 555 31 205 — 1 — 6 1 108 231	11 1 	4	40 38 42 670 19 2 ——————————————————————————————————
Offences 16. Bigamy 17. Other Crimes against the Person	673 32 2,805	612 34 2,960	267 32 1,409	267 26 1,375	- 6 34	238 10 1,360	238 7 1,328	3 32	=	11 29	225 10 1,299	$\frac{1}{27}$	1 5	29 22 49

	-			۲.											
Class II-Crimes against property with violeace	Total	66,006	17,531	7,357	6,977	380	6,594	6,226	368		125	6,180	268	21	763
18. Housebreaking 19. Robbery, and Assaults with intent, etc. 20. Other Crimes against Property with Violence		63,853 2,136 17	16,945 569 17	6,987 362 8	6,622 347 8	365 15	6,408 182 4	6,050 172 4	358 10 —		118 7 —	6,003 173 4	267 1 —	20 1	579 180 4
Class III—Crimes against property without violence	Total	80,986	35,880	18,330	14,531	3,799	17,772	14,016	3,756	12	401	11,391	5,360	608	558
21. Theft 22. Reset 23. Breach of Trust and Embezzlement 24. Falschood, Fraud, and Wilful Imposition 25. Offences in connection with Bankruptcy 26. Post Office Offences 27. Other Crimes against Property without Violence		71,983 1,102 422 6,685 8 727 59	28,568 1,075 366 5,581 7 228 55	15,009 814 251 2,138 3 80 35	11,732 698 193 1,797 2 74 35	3,277 116 58 341 1 6	14,710 761 198 2,009 3 61 30	11,445 650 153 1,680 2 56 30	3,265 111 45 329 1 5	10 - 2 - -	308 26 3 60 1 1 2	8,777 639 172 1,730 2 45 26	5,036 87 21 201 — 15	579 9 2 16 — 2	299 53 53 129 19 5
Class IV-Malicious injuries to property	Total	6,737	2,079	858	817	41	818	777	41	. 2	15	470	272	59	40
28. Fire raising 29. Other Malicious Injuries	: :	1,091 5,646	518 1,561	106 752	100 717	6 35	70 748	64 713	6 35	2	2 13	66 404	2 270	 59	36 4
Class V—Forgery and crimes against currency	Total	1,613	1,172	287	204	83	276	196	80	_	9	267		_	11
30. Forgery and Uttering 31. Coining and other Crimes against Currency	: :	1,592 21	1,162 10	283 4	201	82 1	273 3	194 2	79 1		9	264 3	=	=	10 1
Class VI—Other crimes not included above	Total	4,193	3,299	1,955	1,751	204	1,822	1,633	189	-	48	1,560	195	19	133
32. High Treason and Treason Felony 33. Mobbing and Rioting 34. Other Crimes 35. Crimes against Public Justice (Perjury, Bribery 36. Indecent Exposure 37. Other Crimes	rder	24 13 1,679 1,483 994	21 12 1,602 683 981	127 14 686 314 814	122 14 594 314 707	5 92 107	74 1 643 313 791	72 1 559 313 688	2 84 103		20 6 9 13	54 1 545 183 777	75 119 1	 - 17 2 -	53 13 43 1 23

^{*} In addition, two people were proceeded against for murder in 1973 outside Scotland.

32

Crimes and offences made known to the police and persons proceeded against: Analysis by type of crime or offence

		es and nces	App	citations			I	Disposal o	of person	s appreb	ended or	cited		
		b _							Dispos	ed of sur	nmarily			
Crimes and offences	made known police	which one rsons were ided, cited,	Pers agair wer	ons process whose dispose thin the y	cases d of		Total		Not (disch		Tried-w	ith courts	of trial	Total disposed of after full committal
	Number ma to po	E 6 5 5		ر ۱۱۱۱۰ ۱۱۱۱۰	, cai				s, etc.,	dings ed and wise	본집	Police and Burgh Courts	Se of Courts	Total di fter full
	Z	Number more apprel warned,	Total	м.	F.	Total	M.	F.	Pledges, etc., forfeited	Proceedings dropped and otherwise discharged	Sheriff Courts	Police Burgh	Justice of Peace Courts	. es
Class VII—Miscellaneous offences Total	337,684	296,860	202,160	183,897	18,263	201,769	183,516	18,253	2,506	2,907	111,053	75,907	9,396	391
38. Adulteration of Food and Drugs Acts 39. Aliens Acts, Offences against 41. Betting, Gaming, and Lotteries 42. Breach of the Peace, etc. 43. Brokers (Licensed) and Auction Act Offences 44. Brothel keeping 45. Children and Young Persons (Scotland) Acts, Offences	439 30 205 66,200 14 7	442 30 205 61,138 13 7	289 9 120 50,427 5 10	279 9 108 46,414 5 2	10 12 4,013 8	289 9 113 50,190 5 10	279 9 101 46,185 5 2	10 	145	6 715 —	259 9 65 13,357	24 	- 1 4,751 1 -	
against (not shown separately) 47. Contempt of Court 48. Cruelly to Animals 49. Diseases of Animals Acts, Offences against 50. Dogs, Offences in relation to 51. Education Acts, Offences against 52. Employment of Children, Offences relating to 53. Explosives, Offences in relation to 54. Fishery Laws, Offences against 55. Furtous and Reckless Driving 56. Game Laws, Offences against 57. Harbour Acts, etc., Offences against 58. Indecent Advertisements and Publications	111 204 171 87 1,750 2,044 165 1,528 577 5 240 78 43	103 209 156 88 1,471 2,039 152 1,455 485 5 229 79 40	62 153 80 64 873 1,328 109 631 385 2 227 83 41	50 116 69 54 566 841 103 623 382 2 226 23 30	12 37 11 10 307 487 6 8 3 1 600	62 153 80 64 873 1,328 109 624 382 2 227 83 41	50 116 69 54 566 841 103 616 379 2 226 23 30	12 37 11 10 307 487 6 8 3 — 1 60		2 2 60 9 3 8 1 2 2	12 72 74 31 292 180 5 592 373 1 222 2	42 66 4 33 337 102 100 20 3 1 — 81 37	184 1,037 1 4 5	7 3

Intoxicating Liquor Laws, Offences against														
59/1. Drunk and Incapable 59/2. Drunk and Disorderly 59/3. Drunk in Charge of a Child, etc. 59/4. Drunk and Entering Licensed Premises 59/5, 59/6. Other Drunkenness Offences 60. Offences by Licensed Persons 61. Other Offences	17,354 164 136 11 128 403 2,444	17,176 164 134 10 126 399 2,431	15,941 170 118 8 79 220 1,755	14,209 149 60 8 69 172 1,475	1,732 21 58 10 48 280	15,941 170 118 8 79 220 1,755	14,209 149 60 8 69 172 1,475	1,732 21 58 	2,273 2 1 3 —	140 2 - 1 11 11	104 6 7 11 26 89	12,184 154 107 8 54 133 1,456	1,240 6 3 10 50 199	
Laboux Laws, Offences against 62. Factory Acts 63. Mines Acts 64. Shops Acts 65. Other Offences	84 3 225 5	81 3 225 4	41 2 224 3	41 2 205 3	<u>-</u> 19 -	41 2 224 3	41 2 205 3		<u>-</u>		41 1 5 3	 219 	1111	=
66. Merchant Shipping Acts, Offences against (other than those under Class I)	64	61	62	16	46	62	16	46		1	57		4	-
67. Naval, Military and Air Force Laws, etc., Offences against against 68. Parks, etc., Offences in relation to 69. Pawnbrokers and Moneylenders Acts, Offences against 70. Pedlars and Hawkers Acts, Offences against 71. Police Acts, Bye-Laws, Regulations 72. Prevention of Crimes Act, 1871 73. Prostitution 74. Public Health 75. Railways, Offences in relation to 76. Registration Acts, Offences against 77. Revenue and Excise Laws, Offences against 78. Bicycles, Offences in relation to 79. Pedestrians, Offences in relation to 79. Taking Motor Vehicle without consent of owner	130 74 1 13 18,231 95 394 233 203 203 11,443 484 31 1,612 14,884	125 73 8 8 17,577 97 393 232 203 49 10,760 460 31 1,541 4,049	110 93 2 9 14,685 73 334 171 127 175,067 138 31 1,173 1,805	110 92 1 8 13,021 72 	1 1,664 1 334 13 15 13 218 7 135 42	110 93 2 9 14,683 69 334 171 127 5,067 138 31 1,173 1,776	110 92 1 8 13,019 68 158 112 4 4,849 131 1,038 1,734	1,664 1,664 1334 13 153 153 218 7 135 42	72	102 7 156 1 3 10 476 2 13 39	5 	2 85 1 9 13,408 32 330 102 4 1,397 80 4 1,104	1 1 455 2 1 3 431 3 13	22 4
83. Stage and Hackney Carriage Regulations, Offences against against 85. Vagrancy and Trespass Acts, Offences against 86. Weights and Measures Acts, Offences against 87. Wild Birds Protection Acts, Offences against 88. Wireless Telegraphy Acts, 1949-1967 89. Other Offences 90. Malicious Mischief 91. Deer (Scotland) Acts, 1959-1967 300, 303-322, 325. Offences relating to motor vehicles (excl. Drunk in Charge) 301, 302. Drunk in Charge, etc.	249 1,024 145 50 4,573 4,626 24,105 36 146,547 2,774	225 985 142 46 4,549 4,341 7,923 30 140,853 2,554	140 892 147 19 4,257 2,835 2,437 14 82,264 2,315	133 820 123 19 2,690 2,509 2,311 11 75,971 2,274	7 72 24 1,567 326 126 3 6,293 41	140 892 147 19 4,257 2,835 2,434 14 82,180 2,312	133 820 123 19 2,690 2,509 2,309 11 75,888 2,271	7 72 24 1,567 326 125 3 6,292 41	4 	4 15 5 	35 116 120 16 4,200 1,765 709 14 71,004 2,296	93 673 22 35 823 1,335 9,922	8 84 3 177 320 — 370	3 - 84 3
323, 324. Driving, or in charge of a motor vehicle with blood-alcohol concentration above the prescribed limit	10,756	10,451	9,484	9,335	149	9,472	9,323	149	-	37	9,432	3	_	12

Table 6
Persons proceeded against in police areas:

			Table	6
Analysis by	type of crin	e or offenc	e	

Pel	sons pro	ceeded a	igainst ii	n police	areas :
			Counties o	f cities	1
Crimes and offences	All Areas	Aberdeen	Dundee	Edinburgh	Glasgow
All crimes and offences(1)	234,801 32,641	8,082 1,414	10,035 1,507	22,975 3,873	58,282 8,642
1 and 2. Murder and attempts to Murder 3. Culpable Homicide 4. Assaults 5. Threats 6. Cruels to Children 7. 9. and 15 (excluding 15/7), Procuring abortion, Incost, and certain contraventions of the Criminal	79 45 1,256 51 214	- 46 23 17	75 2 2	6 2 107 5 23	39 14 339 8 58
Law Amendment Act 8, 15/7, and 17. Other Crimes against the Person 10. Unnatural Crimes and attempts 11, 12, and 13. Rape, Assaults with intent to ravish, and Indecent Assault	215 1,475 8	12 66 —	11 52 —	24 144 —	407 1
16. Bigamy 18. Housebreaking 19. Robbery 20. Other Crimes against Property with Violence	199 280 32 6,987 362	13 12 217 10	7 8 1 367 15	17 23 8 646 27	15 74 10 1,891 152
21-23. Theft, Reset and Embezzlement 24 and 25. Fraud, including Bankruptcy Frauds 26 and 27. Other Crimes against Property 28 and 29. Malicious Injuries to Property 30 and 31. Porgery and Crimes against Currency 32-34. Crimes against the State and Public Order 35. Perjury, Bribery, etc. 36. Indecent Exposure 37. Other Crimes	16,074 2,141 115 858 387 141 686 314 814	781 108 6 44 9 3 36 9 23	720 81 3 52 14 11 27 18 35	2,065 320 13 59 61 1 32 42 248	4,724 295 38 24 50 29 155 70 222
Miscellaneous Offences Total	202,160	6,668	8,528	19,102	49,640
41. Betting, Gaming and Lotteries 42. Breach of the Peace, etc. 40, 45 and 52. Children, Offences against 48 and 50. Cruelty to Animals, etc. 49. Diseases of Animals Acts, Offences against 51. Education Acts, Offences against 54. Fishery Laws, Offences against 56. Game Laws, Offences against 57 and 66. Harbour Acts and Merchant Shipping Acts, Offences against	120 50,427 171 953 64 1,328 385 227	1,523 24 1 2 17 67	1,919 2 72 32 13 2 2	3,288 4 23 61 3	15,812 132 31 1,069
Intoxicating Liquor Laws, Offences against 59/1. Drunk and Incapable 59/2. Drunk and Disorderly 59/2-59/6. Other Drunkenness Offences 60-61. Other Offences	15,941 170 205 1,975	346 43 5 170	976 87 9 117	1,274 7 250	4,658 1 73 434
67. Naval, Military and Air Force Laws, etc., Offences against gagainst 68. Parks, etc., Offences in relation to 71. Police Acts and Regulations, Offences against 72. Prevention of Crimes Acts, Offences against 73. Prostitution (Loitering, etc.) 74. Public Health 75. Railways, Offences in relation to 77. Revenue and Excise Laws, Offences against 78. Bicycles, Offences in relation to 79. Pedestrians, Offences in relation to 81. Obstructions and Nuisances (Roads and Bridges Act) 82. Taking motor vehicle without consent of owner 83. Stage and Hackney Carriage Regulations, Offences against 85. Vagrancy and Trespass Acts, Offences against 86. Weights and Measures Acts, Offences against 87. Wild Birds Frotection Acts, Offences against 88. Wireless Telegraphy Acts, 1949-1967 90. Malicious Mischief 88. 34, 44, 46, 47, 53, 55, 58, 69, 70, 76, 89, 91. Other offences (including Defence Regulations) 300, 303-322, 325, Offences relating to motor vehicles (excl. drunk in charge) 301, 324, Driving or in charge, etc. 323, 324, Driving or in charge, of a motor vehicle with	110 93 14,685 73 334 171 127 5,067 138 31 1,173 1,805 140 892 147 14,257 2,437 4,017 82,264 2,315		30 22 571 3 18 19 217 2 -3 119 13 13 15 97 101 168 3,489 4	15 13 3,296 42 15 4 354 12 19 131 202 10 680 194 231 8,190 86	39 4,493 22 269 106 1,550 9 4 1,111 87 34 1,235 240 1,334 14,217 1,177
blood-alcohol concentration above the prescribed limit	9,484	367	418	669	1,072

1111113	ѕ ву туре	or crime	or onene	Countie	\$		· . · · · · · · · · · · · · · · · · · ·		
Angus	Argyll	Ауг	Berwick,Roxburgh and Selkirk	Dumfries and Galloway	Dunbarton	Fife	Inverness	Lanark	Lothians and Pecbles
3,132 282		11,995 1,368	4,148 396	6,275 616	8,137 1,132	9,914 1,627	4,357 765	20,839 3,072	12,614 1,638
$\frac{2}{16}$	8	37 1	$\frac{-}{37}$	13 8	3 1 60 9	2 9 2 18	1 62 1 6	7 66 — 5	1 3 73 2 22
1 6	8 14	12 89 —	3 24 1	13 —	5 45 1	9 74	23 23	9 167 2	29 78
5 	1 3 1 53 4 147 3 6 20 3 16 4 4 25	21 256 11 706 64 29 11 34 14	14 66 1 160 31 26 6 13 22 12	10 115 115 1292 84 22 23 13 115 115 115 115	15 4 271 15 503 53 10 51 29 10 24 16	10 23 4 436 15 642 183 2 91 7 1 38 14 47	2 4 2 103 13 410 66 2 5 12 31 13 13	26 15 767 30 1,463 235 104 20 58 30 58	671 437 14 671 62 1 92 8 22 39 16 32
2,850		10,627	3,752	5,659	7,005	8,287	3,592	17,767	10,976
585 1 27 ——————————————————————————————————	639 2 44 1 21 5	3 2,648 5 45 1 13 14 3	472 32 1 32 5	751 1 43 4 2 25 8	2,007 23 57 22 12	1,927 46 14 3 4 13	809 1 25 1 10 27	6,502 1 57 1 4 60	2,201 5 200 1 5 16 25
262 4 37	15 16	768 -5 87	128 	91 -1 74	665 S 15	210 6 72	577 -9 30	1,416 17 98	208 8 11 135
2 8 148 —————————————————————————————————	179 119 11 4 76 2 2 26	1,030 4 8 1055 5 11	3 4 310 — 2 104 8 — 3 41	3 4 446 2 	7 15 178 2 26 73 1 1 95	3 20 325 2 3 13 455 7	5 	1 7 610 5 -1 10 34 1 27 2 161	1 2 727 3 7 4 293 4 8 120
2 2 53 52	1	32 7 332 217	1 2 1 9 55	14 5 35 67	18 16 2 121 42	367 189	27 7 18 97	13 160 8 2 260 224	10 19 10 3 186 185
60 1,281 2	E .	249 4,269 396	69 2,243 5	79 3,559 23	113 3,023 28	138 3,541 8	93 1,106 131	254 6,494 135	321 5,623 18
202	1	366	143	383	448	704	157	1,186	610

⁽⁴⁾ Includes one case of murder in which the specific police authority cannot be identified, 36

			Counties	-continued		
Crimes and offences	Northern (*)	Perth and Kinross	Renfrew and Bute	Ross & Sutherland	Scottish North- Eastern Counties (2)	Stirling and Clackmannan
All crimes and offences	1,631 181	6,197 845	21,890 2,473	2,799 361	9,371 853	8,978 1,274
1 and 2, Murder and attempts to Murder 3. Culpable Homicide 4. Assaults 5. Threats 6. Cruelty to Children 7, 9, and 15 (excluding 15/7). Procuring abortion. Incest, and certain contraventions	1 16 2	1 23 1 2	11 7 140 7 20	3 50 1	. 4 1 30 3 8	2 2 49 6 7
tion, Incest, and certain contraventions of the Criminal Law Amendment Act 8, 15/7, and 17. Other Crimes against the Person	1 7	8 43	18 136	5 6	19 29	8 52
10. Unnatural Crimes and attempts 11, 12, and 13, Rape, Assaults with intent to	_	7		-		1
ravish, and Indecent Assault 14. Lowd and lividinous Practices towards Children	3 2	1	26 24	1 5	12 10	7
16. Bigamy 18. Housebreaking	52	194	591	35	168	261
 Robbery Other Crimes against Property with Violence Theft, Reset and Embezzlement 	68	394	37 1 1,077	158	2 366	10 597
24 and 25. Fraud, including Bankruptcy Frauds 26 and 27. Other Crimes against Property 28 and 29. Malicious Injuries to Property 30 and 31. Forgray and Crimes against Currency	68 7 2 9	69 1	185	158 50 3	113	118
28 and 29. Malicious Injuries to Property 30 and 31. Forgery and Crimes against Currency 32-34. Crimes against the State and Public Order		32 2	62 11	11 1	9 10	50 20
35. Perjury, Bribery, etc. 36. Indecent Exposure	7	34 13	40 41 21	22	14 20 15	40 12
37. Other Crimes	4	5 252	8	6	16	12 22
41. Betting, Gaming and Lotteries	1,450	5,352	19,417	2,438	8,518	7,704
42. Breach of the Peace, etc. 40, 45 and 52. Children, Offences against	259	1,000	4,793 7	457	1,346 1	1,489 5 74
48 and 50. Cruelty to Animals, etc. 49. Diseases of Animals Acts, Offences against 51. Education Acts, Offences against	32	36 14	49	26	44 8	-
54. Fishery Laws, Offences against 55. Game Laws, Offences against 57 and 66. Harbour Acts and Merchant Shipping Acts, Offences against	10	75 46 	10 2 7	40 1	52 27 1	79 13 20
Intoxicating Liquor Laws, Offences against 59/1. Drunk and Incapable	113	308	2,614	312	485	287
59/1. Drunk and Incapable 59/2. Drunk and Disorderly 59/3-59/6. Other Drunkenness Offences.	4 6	5	17 14	1	1 5	6
60-61. Other Offences	24	62	120	<u>5</u>	134	27
67. Naval, Military and Air Force Laws, etc.,	_	1	_	1	-	·
68. Parks etc., Offences in relation to 71. Police Acts and Regulations, Offences against 72. Provention of Crimes Act, Offences against.	82	109	693	41	535 2	237
73. Prostitution (Loitering, etc.)	=	2 4	<u>4</u> 5	=	$\frac{2}{11}$	_
75. Railways, Offences in relation to 77. Revenue and Excise Laws, Offences against	28	4 13 141	5 14 605	89	267	2 236
78. Bicycles, Offences in relation to 79. Pedestrians, Offences in relation to 81. Obstruction and Nutrans (Boards and	- 2	4	2	4	20	30
81. Obstruction and Nuisances (Roads and Bridges Act), 82. Taking motor vehicle without consent of	4	б		3	2	2
owner . 83. Stage and Hackney Carriage Regulations.	18	32	251	31	138	96
Offences against 85. Vagrancy and Tresspass Acts, Offences against 86. Weights and Measures Acts, Offences against	5	30	148 15	8	23 2	21 11 4
87. Wild Birds Protection Acts, Offences against 88. Wireless Telegraphy Acts, 1949-1967	17	1 99	179	15 25	4 158	136
90. Malicious Mischlef 38, 39, 43, 44, 46, 47, 53, 55, 58, 69, 70, 76, 89, 91. Other Offences (including Defence	37	85	167	25	180	116
300, 303-322, 325. Offences relating to motor	22	115	253	68	150	152
Vehicles (eyel, drunk in charge)	644 4	2,809 10	8,581 141	888 24	4,179 24	4,269 58
301, 302. Drunk in Charge, etc 323, 324. Driving or in charge of a motor vehicle with blood-alcohol concentration above the prescribed limit	138	333	700	395	707	329
(i) The pointies of Cuithness Orkney and 7-		ر المادرامي	700	, 373	707	. ,,,,,,

(1) The countles of Caithness, Orkney, and Zelland are included under this head.
(2) The countles of Aberdeen, Banff, Kincardine, Moray and Nairn are included under this head.
38

Table

Analysis by class of crime or offence

Estimated population of each age group	aga chan chan chan chan chan chan chan cha	Total against whom charge proved [2] [3] [4] [5] [5] [5] [5] [5] [5] [5] [5] [5] [5	F. F. 2,375-2	8-15(f) M. 1 M. 1 2,437 1 6-5 (F. F. 140 5	M. M. 42.5 4 9,989 235-1 2		17 M. M010, .010	7 2 7 7 7 7 7 7 7 7 7 7 7 7 7 7 7 7 7 7	18-20 M. F. 116-2 113-9 29,040 2,047 249-8 18-0		21-24 M. F. H60 145-2 145-2 146-0 145-2 16-6 16-6 16-6 16-6 16-6 16-6 16-6 16	1 1 1 1 1 1 1 1 1 1 1 1 1 1 1 1 1 1 1 1	25-29 4. F. 1742 1742 194 2,789 177 16·0		39 F. 301.6 6,014 19.9	M. M. 298·6	F. 6390 17.4	50 andover M. F. 666·5 889-6 21,522 2,738	dover F. E. 2,758
Co Total For 1,000 of the population of each age group Class 1—Crimes against the person per 1,000 of the population of each age group Class III—Crimes against property with violence per 1,000 of the population of each age group Class III—Crimes against property without violence per 1,000 of the population of each age group Class IV—Malicious injuries to property per 1,000 of the population of each age group Class V—Forgery and crimes against the currency per 1,000 of the population of each age group per 1,000 of the population of each age group per 1,000 of the population of each age group per 1,000 of the population of each age group per 1,000 of the population of each age group per 1,000 of the population of each age group	23,460 3,396 6,632 6,632 1,574 772 021 1,693 1,693	25,134 1,177 1,177 1,127 1,27 1,27 1,27 1,27 1	7,326 1,78 1,78 1,78 1,73 1,73 1,73 1,73 1,73 1,73 1,73 1,73	4,15 2,22 2,22 2,24 2,54 4,54 1,54 1,54 1,54 1,54 1,54 1,54 1	Z 22 m 22 1 - 14	2,785 65-6 65-6 10-8 23-0 11,13 11,13 12,1 12,2 2-9 4 4 0-1 88 88 2-1	31 31 31 31 31 31 31 31 31 31 31 31 31 3	2,320 2,526 3,536 1,766 1,766 1,766 1,766 1,766 1,767	252 262 262 262 263 263 263 263 263 263 26	4,861 5 41.8 4 620 620 1.379 1.379 1.199 6.10 1.199	550 3,967 4.9 42.9 42.5 6.1 2.9 42.5 6.0 1,024 1,994 4.24 1,994 1.3 1,03 6.1 6.7 6 6.1 6	27.2 425 425 726 726 726 727 727 727 727 727	73,049 17.3	24. 24. 24. 24. 24. 24. 24. 24. 24. 24.	28, 27, 27, 27, 27, 27, 27, 27, 27, 27, 27	888 2.55 2.55 2.55 2.55 2.55 2.55 2.55 2	2,039 191 191 251 251 0.8 1,472 18 0.1 0.1	100 14 170 177 177 187 187 187 187 187 187 187 187	1,287 1,59 1,30 1,30 1,30 1,30 1,30 1,30 1,30 1,30	
Offences	190,328	190,328 173,085 17,243 42:0 80-4 7-3	17,243	3.4	65.2	7,204	678 8	8,690 5 208.4 I	584 24 14-5 20	24,179 1, 208·0 1.	1,487 24,082 13·1 164·9)82 1,868 1.9 12.9		137-4 12-9	133.0	5,126	24,356		30.4	2,200

Table 8 Crimes and offences made known to police, persons proceeded against and results of proceedings in police areas

			Co	ounties of c	ities	
	Ali Areas.	(Total	Aberdeen	Dundes	Ediaburgh	Glasgow
Estimated population of each area (thousands) (1)	5,211.7	1,645.7	180.8	180•7	448.7	835-6
Crimes and offences Made known to police per 1,000 of population of each area In which a person apprehended, etc. Percentage cleared Persons proceeded against: (*) Total per 1,000 of population of eacharea Not tried (discharged) Acquitted or charge withdrawn Charge proved: Without conviction or finding of guilt Convicted cr found guilty (*) Otherwise disposed of	505,699 97.0 364,016 72.0 234,201 45-7 6,110 8,854 4,458 215,330	2(6,414 125-4 140,613 68-1 99,374 60-4 2,864 3,355 1,653 91,456	19,620 108-5 12,731 64-9 8,082 44-7 20 235 247 7,580	21,357 118-2 14,823 69-4 10,035 55-5 507 292 182 9,053	52,224 116-4 35,660 68-3 22,975 51-2 208 865 362 21,537	113,213 135-3 77,399 68-4 58,282 69-7 2,129 1,963 862 53,286 42
Crimes Made known to police per 1,000 of population of each area in which a person apprehended, etc. Percentage cleared Persons proceeded against: (*) Total per 1,000 of population of tach area Not tried (discharged) Acquitted or charge withdrawn Charge proved: Without conviction or finding of guilt Convicted or found guilty (*) Otherwise disposed of	168,015 32-2 67,156 40-0 32,641 6-3 723 2,438 2,008 27,452 20	82,114 49.9 29,131 35.5 15,436 9.4 288 1,219 762 13,149	7,492 41-4 2,941 39-3 1,414 7-8 1 49 92 1,272	8,276 45-8 2,724 32-9 1,507 8-3 61 87 66 1,292	23,238 51-8 8,697 37-4 3,873 8-6 54 285 205 3,327 2	43,108 51.6 14,769 34.3 8,642 10.3 172 798 399 7,258 15
Made known to police per 1,000 of population of each area In which a person apprehended, etc. Percentage cleared Persons proceeded against: Total per 1,000 of population of each area Not tried (discharged) Acquitted or charge withdrawn Charge proved: Without conviction or finding of guilt Convicted or found guilty Otherwise disposed of	337,684 64-8 296,860 87-9 202,160 38-8 5,387 6,416 2,450 187,878 29	124,300 7,5-5 111,482 89-7 83,938 51-0 2,576 2,136 891 78,307 28	12,128 67-1 9,790 80-7 6,668 36-9 19 186 155 6,308	13,081 72-4 12,099 92-5 8,528 47-2 446 205 116 7,761	28,986 64-6 26,963 93-0 19,102 42-6 154 580 157 18,210	70,105 83-9 62,630 89-3 49,640 59-4 1,957 1,165 463 46,028 27

^(*) Total population figures.
(*) Includes one case of murder in which the specific police authority cannot be identified.

Table 8 Crimes and offences made known to police, persons proceeded

		.			· · · · · ·	Р	
			,	Count	ics		
	Total	Augus	Argyll	Avr	Berwick, Roxburgh and Selkirk	Dumfries and Gallowsy	Dunbarton
Estimated population of each area (thousands) (1).	3,566.0	99.	58.9	9 367.	83.8	143-2	242-1
Crimes and offences							
Made known to police per 1,000 of population of each area In which a person apprehended, etc. Percentage cleared Persons proceeded against: Total	299,285 83.9 223,403 74.6	7,315 73.8 5,821 79.6	1	95.5 22.799	6.063	13,938 <i>97.3</i> 12,693 <i>91.1</i>	13,978 57.7 11,185 80.0
per 1,000 of population of each area Not tried (discharged) Acquitted or charge withdrawn Charge proved: Without conviction or finding of guilt Convicted or found guilty	135,426 38.0 3,246 5,499 2,805	3,132 31.6 64 86 68	53·4 104	487 208	49.5 217 98	6,275 43.8 53 321	8,137 33.6 303 306
Otherwise disposed of Crimes	123,873	2,914	2,713	11,118	3,7 <u>60</u>	5,783	7,263
	1		1	1			1
Made known to police per 1,000 of population of each area In which a person apprehended, etc. Percentage cleared Persons proceeded against: Total	85,901 24·1 38,025 44·3	1,842 <i>18·6</i> 876 47·6	1,263 21·4 877 69·4	10,886 29.6 4,656 42.8	1,323 15·8 788 59·6	2,481 17·3 1,510 60·9	4,845 20·0 2,524 52·1
Not tried (discharged) Acquitted or charge withdrawn Charge proved: Without conviction or first transfer	17,204 4.8 435 1,219	282 2.8 1 14	321 5.4 13 56	1,368 3·7 57 59	396 4·7 28 15	616 4·3 4 43	1,132 4·7 28 91
	14,302	249 —	234 —	1,180	39 314	55 514	110 903
Dffences .	Į		·)]	j	1	***
In which a person apprehended, etc. Percentage cleared Persons proceeded against:	59·8 85,378 86·9	5,473 55·2 4,945 90·4	4,870 82·6 4,734 97·2	24,225 65·9 18,143 74·9	65.5	11,457 80·0 11,183 97·6	9,133 <i>37.7</i> 8,661 94.8
Acquitted or charge withdrawn Charge proved:	2,811 4,280	2,850 28.8 63 72	2,828 48·0 91 199	10,627 28·9 430 149	3,752 44·8 189 83	5,659 39·5 49 278	7,005 28-9 275 215
Convicted or found guilty Otherwise disposed of	1,559 9,571 1	2,665	2,479	9,938	3,446	5,269	6,362
All Court of the C		<u> </u>	- 1		1	1	

⁽¹⁾ Total population figures.

Table 8 against and results of proceedings in police areas-continued

Fife	Inverness	Lanark	Lothians & Peebles	Northern(²)	Perth & Kinross	Renfrew and Bute	Ross & Sutherland	Scottish North- Eastern Counties(*)	Stirling and Clackmannan
334·3	90.8	635-6	332-9	63.0	133-2	377∙6	72.3	274.7	256.8
24,468 73-2 19,706 80-5 9,914 29-7 269 152	8,469 93·3 6,736 79·5 4,357 48·0 8 368	\$1,098 80.4 35,747 70.0 20,839 32.8 25 1,287	26,343 79-1 21,715 82-4 12,614 37-9 157	4,337 68.8 3,981 91.8 1,631 25.9 112 31	12,188 91.5 10,044 82.4 6,197 46.5 63 514	44,252 117-2 29,845 67-4 21,890 58-0 1,086 959	6,194 85·7 5,718 92·3 2,799 38·7 111 48	15,608 56.8 14,068 90.1 9,371 34.1 32 350	23,042 89.7 11,671 50.7 8,978 35.0 155 210
9,299 —	180 3,801	457 19,070	11,872 —	1,467	160 5,458 2	276 19,569	2,596 —	160 8,828 1	253 8,360
8,032 <i>24:0</i> 4,479 55:8	2,426 26·7 1,249 51·5	16,829 <i>26.5</i> 5,937 <i>35-3</i>	7,102 21·3 3,574 50·3	668 10·6 441 66·0	3,590 27·0 1,753 48·8	13,166 34·9 4,696 35·7	1,115 <i>15:4</i> 821 73:6	3,189 11·6 1,693 53·1	7,144 27.8 2,151 30.1
1,627 4.9 45 35	765 8·4 83	3,072 4·8 262	1,638 4.9 44 94	181 2.9 10 12	845 6·3 2 95	2,473 6·5 168 232	361 5.0 7 16	853 3·1 2 56	1,274 5:0 26 56
109 1,438	58 624	205 2,605	1,367	11 148	94 652 2	150 1,923	21 317	49 746 —	104 1,088
16,436 49·2 15,227 92·6	6,043 <i>66-5</i> 5,487 <i>90-8</i>	34,269 53-9 29,810 87-0	19,241 57.8 18,141 94.3	3,669 58·2 3,540 96·5	8,598 64·6 8,291 96·4	31,086 82·3 25,149 80·9	5,079 70-3 4,897 96-4	12,419 45·2 12,375 99·6	15,898 61-9 9,520 59-9
8,287 24·8 224 117	3,592 39.6 8 285	17,767 28·0 25 1,025	10,976 33.0 113 212	1,450 25.0 102 19	5,352 40·2 61 419	19,417 51·4 918 727	2,438 33.7 104 32	8,518 31·0 30 294	7,704 30·0 129 154
7,861 7,861	3,177	16,465	10,505	1,319	66 4,806	126 17,646	23 2,279	111 8,082	149 7,272

⁽¹⁾ See footnote (1) on page 38.
(2) See footnote (2) on page 38.

Table 9

Summary courts—Pers	ons	procee	ded	agai	nst a	nd r	esult
				tried— larged	-	Trie	d
		proceeded agains	rfeited	arged	withdrawn	order with	harge oved: r made thout viction inding guilt
Crimes and offences All crimes and offences		Number of persons proceeded against	Pledges, etc., forfeited	Otherwise discharged	Acquitted and charge	Absolute discharge etc.(?)	Probation order with supervision
Class I-VI		231,861	2,520	3,541	8,495	1,591	2,863
Class I—Crimes against the person	otal	30,092	14	663	2,145	315	1,689
1. Murder	otal _	2,810		75	274	31	212
2. Attempts to Murder, etc. 3. Culpable Homicide 4. Assaults 5. Threats 6. Cruel and Unnatural Treatment of Children 7. Procuring Abortion		1 3 586 32 212		1 15 1 5	53 8 23	4	19 19 1 54
8. Concealment of Pregnancy 9. Incest 10. Unnatural Crimes, including attempts 11. Rape 12. Assault with intent to Ravish 13. Indecent Assault 14. Lewd and Libidinous Practices towards Children 15. Procuration, and Criminal Law Amendment Act, etc., Offences 16. Bigamy 17. Other Crimes against the Person		1 10 3 115 238 238 10 1,360		1 4 2 3 5 10 28	1 2 1 11 34 42 99	1 3 6 11	18 59 12 49
18. Housebreaking 19. Robbery, and Assaults with intent, etc. 20. Other Crimes against Property with Violence	otal	6,594 6,408 182 4		123 116 7	516 482 34	39	525 512 13
Class III—Crimes against property without violence 21. Theft 22. Reset 23. Breach of Trust and Embezzlement 24. Falsehood, Fraud, and Wilful Imposition 25. Offences in connection with Bankruptcy 26. Post Office Offences 27. Other Crimes against Property without Violence Class IV—Malicious injuries to property	[17,772 14,710 761 198 2,009 3 61 30	12	394 1 302 26 3 59 1 1 2	90 91 91 91 4	220 201 6 7 5	756 605 13 23 109 4 2
28. Fire-raising 29. Other Malicious Injuries	int	818	2	15	67	6	43
Class V—Forgery and crimes against currency	ᆜ_	748	2	13	62	4	30
30. Foregry and Hearing	al	276	_	9	14	3	30
31. Coining and other Crimes against Currency Class VI—Other crimes not included above	<u>: _</u>	273	=	9	14	3	29 1
33. Mobbing and Rioting 34. Other Crimes 35. Crimes against Public Justice (Perjury, Bribery, etc.) 36. Indecent Exposure 37. Other Crimes	I	74 1 643 313		47 20 6 8	177 31 41 13	16	123 1 18 49
(1) Includes 1,565 cases resulting in absolute discharge,	, 1	7911	<u>l</u>	13)	921	ģί	<u>5</u> 5

Table 9 of proceedings: Analysis by type of crime or offence

							Tried-	-contin	ued									Fine Amoun	t of
_				, -		Con	victed	or foun	d guilty	·						rtatio		fines imp and plea forfeit	dges ed
	Total	Sentenced to imprisonment	Young offenders institution	Borstal training	Recall from licence	Detention Centre	Detention under Sec. 58A of C. & Y. P. (S.) Act 1937	Not more than £5	Over £5	Remitted to children's hearing	Caution with or without sureties	Admonished	Hospital/Guardianship orders	Otherwise disposed of	Unfit for trial, insanity	Aliens recommended for deportation	Convictions in absence	th Fines	th Forfeited pledges
-	212,806			_		937	204		109260		221	19,520	79	16	45	40	22,672	2,563,561	7,670
	25,250	2,667	766	467	34	567	151	3,193	13,831	208	59	3,257	40	10	16	4	310	421,816	69
	2,212	270	94	56	5	101	25	86	1,236	32	8	282	13	4	6	_	11	44,289	
	1 2 494 21 124	146 2 12 12	53 2 —	1 27 1	1 1 1 1 1 1 1 1 1	46	11	9 1 16 —	1 183 8 36 —	4	111111111111111111111111111111111111111	15 2 60		1 1 1 1 1 1 1	1 1 -		2111	30 9,132 390 724 —	
•	4 82 135 167 10 1,172	1 10 21 9 2 66	1 1 1 36	1 2 2 2 22	1 4	3 1 1 50	14	2 1 2 	1 55 83 118 6 745	- - 1 - 27	- 3 1 -2	8 16 32 2 147	2 8 1	3	 -2 1 -1		1 1 3 2	40 2,180 2,966 3,702 170 24,955	
	5,389	927		258	14	251	69	164	2,529	83	16	699	5	_1	2	1	15	84,378	-
	5,257 128 4	898 29 —	362 11 —	245 12 1	14	239 11 1	64 5 —	164	2,480 47 2	83	16	686 13	5	1	2	1	15	82,130 2,098 150	
	15,286		258		12	182	49	2,798	8,399	83	32	2,013	12	4	7	3	248	238,703	59
	12,685 625 156 1,742 2 51 25	1,019 55 15 209 1 4	244 6 1 7 —	134	12 — — —	173 4 3 1	49	2,574 29 5 185 	6,650 465 116 1,112 1 37 18	72 6 5 —	28 1 2 - -	1,719 53 18 213 7	8 4	3 1	6 1 	1 2	186 6 3 53 —	183,152 16,503 4,589 32,737 30 1,272 420	46
	685	49	19	5	_2	17	3	75	423	10	_	79	3		-		1	12,383	10
,	48 637	43 ———	17	4		13	3	73	22 401	8		3 76	3				1	547 11,836	10
ڊ زندشا	220	21	1			2		11	150			34		_	_		10	4,299	
	218 2	20 1	1			2		11	149		=	34				_	, 10	4,289 10	
	1,458	97	21	6		14	5	59	1,094	_	3	150	7	_1	1	_	25	37,764	
	22 1 577 235 623	39 17 40	9 2 10	1 2 3	1 -	5 7 2	4	41 10 8	10 1 419 161 503		1 2	55 39 52	1 5 1	_ _ _ 1	<u>-</u>		12 12 2 11	455 50 13,520 4,388 19,351	

Summary courts	-Persons	proceeded	against	and resul	ts

, , , , , , , , , , , , , , , , , , , ,	T CISUM	s brocer	cucu	agan	121 H	uu re	Suits
in the state of th		+x		tried— iarged		Tried	
Crimes and Offences	Vet	Number of persons proceeded against	Pledges, etc., forfeited	Otherwise discharged	Acquitted and charge withdrawn	pro- order with convi- or fir	Probation order signal with supervision with supervision
Class VII—Miscellaneous offences	Tota	1 201,769	2,506	2,878	6,350	1,276	1,174
38. Adulteration of Food and Drugs Acts		289	_	6	19	4	_
39. Aliens Acts, Offences against 41. Betting, Gaming and Lotteries.		113	=	3	1 14		_
42. Breach of the Peace, etc. 43. Brokers (Licensed) and Auction Act Offences		50,190	145	687	2,997	484	849
44. Brothel keeping	nces agains	10 10	[_	î	-	-
(not provided for in separate headings) 47. Contempt of Court	nices agains	62 153	-	2	1		2
48. Cruelty to Animals 49. Diseases of Animals Acts, Offences against	: : :	80		2	2 11 1 52 12	1 1 4 20 5	1 2 1 5 1
50. Dogs, Offences in relation to		64 873		}	52	20	
51. Education Acts, Offences against 52. Employment of Children, Offences relating to		1,328		60 9 3 8	12		1
53. Explosives, Offences in relation to	: : :	624	-	8	32 39	12 4	ŝ
54. Fishery Laws, Offences against 55. Furious and Reckless Driving	•	382				4	
56. Game Laws, Offences against 57. Harbour Acts, etc., Offences against		227 83		2	19 2 3	3	
58. Indecent Advertisements and Publications		41		2	3		
Intoxicating Liquor Laws, Offences against 59/1. Drunk and incapable		15,941	2,273	140	147	156	47
59/2. Drunk and Disorderly . 59/3. Drunk in Charge of p. Child, etc.	• • •	1 170	2	2	3 2	2	5
59/4. Drunk and entering Licensed Premises	: ; :	18 8 79			!		$\frac{47}{5}$ $\frac{10}{1}$
59/5 and 59/6. Other Drunkenness Offences 60. Offences by Licensed Persons		79 220	3	11	69 29	1 5	1
61. Other Offences		220 1,755		11 11	29	26	7
Labour Laws, Offences against 62. Factory Acts		4,1					
63. Mines Acts	: : <i>:</i>	41 2		1	2	_	-
64. Shops Act		224					
66. Merchant Shipping Acts, Offences against (other than	those under	-					
Class I) . 67. Naval Military and Air Force I awa etc. Offences and		62 110		102	3		
68. Parks, etc., Offences in relation to .		93		7	1	=	_
 Pawnbrokers and Moneylenders Acts, Offences against Pedlars and Hawkers Acts, Offences against 		5	=	=	듸		
 Police Acts, Bye-laws and Regulations, Offences again vided for in separate headings) 	nst (not pro-	7,666	72	97	174	67	21
71/8. Motor vehicle Parking Offences 72. Prevention of Crimes Act, Offences against		7,017		59	123	20	
73. Prostitution (Prostitutes Loitering, etc.)		334	1	3	5	=	2 6
74. Public Health 75. Railways, Offences in relation to		171 127	=	10	11	3	
76. Registration Acts, Offences against 77. Revenue and Excise Laws, Offences against		5,067		476	154	18	_
78. Bicycles, Offences in relation to 79. Pedestrians, Offences in relation to		138		2	7	1	1
81. Obstructions and Nulsances (Roads and Bridges Act) 82. Taking Motor Vehicle without consent of Owner		1,173 1,776		13 38	14 78	-	70
83. Stage and Hackney Carriage Regulations, Offences aga		140		4	14	6	
85. Vagrancy and Tresspass Acts, Offences against 86. Weights and Measures Acts, Offences against		892 147	4	15	59 19	3	8
87. Wild Birds Protection Acts, Offences against 88. Wireless Telegraphy Acts 1949-1967		4,257		22	14	2	
89. Other Offences 90. Malicious Mischief		2,835 2,434	5	70 65	99 163	14 19	47 38
91. Deer (Scotland) Acts 1959-1967	a minute of	2,434	-1		103	19	28
300, 303-322, 325. Offences relating to Motor Vehicles (ex. Charge)	ci. Drunk in	82,180	_	884	1,787	381	40
301, 302. Drunk in Charge, etc. 323, 324. Driving or in charge of a motor vehicle with bi	ood-alcohol	2,312		15	62	-	3
concentration above the prescribed limit		9,472		37	91	3	8

					Trie	d— <i>coi</i>	itinued								а		Amoun fines imp	osed
				С	onvict	ed or i	ound gu	ilty	··					8	ortation	e e	forfeit	ed
	늄	цc				_هـ	Fin	ed	ring	reties		lers		insanit	r depo	absenc		
Total	Sentenced to imprisonment	Young offenders institution	Borstal training	Recall from licence	Detention Centre	Detention under Sec. 58A C. & Y. P. (S.) Act 1937	Not more than £5	Over £5	Remitted to children's hearing	Caution with or without sureties	Admonished	Hospital/Guardianship orders	Otherwise disposed of	Unfit for trial, insanity	Aliens recommended for deportation	Convictions in absence	ъ Еївез	th Forfeited pledges
187,556	2,972	638	228	10	370	53	71,213	95,429	173	162	16,263	39	6	29	36		2,141,745	7,601
260 8 96 45,000 4 9	1,861	394	119		215	30	9,475 30 9,475	184 42 27,701 — 7	100	117	39 3 24 4,947 1	34		28	- 1 3 -	26 1 2 410 1	4,467 500 2,986 589,755 6	712
57 149 64 59 741 1,302 104 567 338 2 203 81	10 1	2 2					31 56 9 22 397 940 79 105 59 1 82 76	8 63 36 142 213 12 308 259 1 116 33	- - - 6 -	10	17 18 18 21 192 150 13 140 18 — 5 3					23 1 5 76 42 20 12 13 4 — 1	181 1,243 1,160 296 3,277 5,445 6,729 7,781 17 2,036 451 645	=
13,178 156 104 70 135 1,682		3		111111			9,999 97 67 7 59 79 1,024	162 38 21 6 39 487		15 2 - - - 3	2,953 15 14 1 5 17 168	111111			5 - - - -	1,552 4 	37,830 782 518 21 234 989 10,131	6,466 5 6 —
39 1 224 3					<u> </u>		1 167 1	35 1 37 2	=	1 = =	2 20					4 95	3,525 10 822 54	
58 8 85 22 9	11111			1111		=	11 5 76 2 2	42 1 —			5 2 9 -7	11111				1 2 34 —	1,350 60 171 5	11111
7,235 6,81± 61 322 156 109 127 36 1,144 1,583 118 803 119 4,219 2,600 2,144 2,144	136 18 6 		52	411111111111111111111111111111111111111	72 4	12	4,770 6,306 3 70 43 51 3 1,990 86 23 853	1,811 180 35 210 49 49 33 1,983 1,026 53 188 81 10 2,405 1,195 1,195	26	9	458 329 40 177 8 8 442 145 273 187 15 145 22 22 24 410 263 3			1	31 - - - - - - - - -	886 3,004 ———————————————————————————————————	41,599 19,101 805 3,151 2,951 865 68 38,022 551 127 2,498 33,764 8777 4,341 1,831 271 32,033 39,978 26,977 700	332
79,088 2,232 9,333	1 1	78 1 6	1	1	47 1 3	-	30,455 4 23	2,163	1		4,567 9 47	=		=	18 - 1	13,814 45 185	776,453 91,355 338,998	=======================================

Table 9a

Summary courts—Length of sentence in

	~~~~				1.0116	,		12tchec 1	
				С	onvict	ed			
			Senten mprisc				i	Young offenders nstitution	-
Crimes and offences	Total	I month and under	2 months and above 1 month	3 months and above 2 months	Above 3 months	Total	1 month and under	2 months and above 1 month 3 months and above 2 months Above 3 months	-
All crimes and offences	n1 5,63	9 1,436	1,426	1,517	1,260	1,404	275	265 465 39	9
Class I-VI ,	al 2,66	7 434	512	832	919	766	93	78 274 32	ī
Class I—Crimes against the person  Tot	al 27	0 17	45	137	71	94	6	6 62 2	0
Murder     Attempts to Murder, etc.     Culpable Homicide     Assaults	: 14	1 - 2		— — 78				2 32 1	
5. Threats 6. Cruel and Unnatural Treatment of Children 7. Procuring Abortion 8. Concealment of Pregnancy	1	3	5	2 -	2	53 2		2 32 1	
9. Incest 10. Unnatural Crimes, including attempts 11. Rapo 12. Assault with intent to Ravish 13. Indecent Assault			3		1	1			1
14. Lowd and Libidinous Practices towards Children 15. Procuration, and Criminal Law Amendment Ac etc., Offences 16. Bigamy	.   2	1 2	1 2	13 5	2 2	1			Î
17. Other crimes against the Person	6	6 8	16	34	8	36	4	4 26	2
Class II—Crimes against property with violence Tot		-[		255	439	373		36 110 18	7
18. Housebreaking 19. Robbery, and Assaults with intent, etc. 20. Other Crimes against Property with Violence	. 89 . 2	8 99 9 —	130 4 —	245 10	424 15	362 11	40	33 106 18	3
Class III—Crimes against property without violence Tot	al 1,30	3 250	301	372	380	258	40	27 84 10	7
21. Theft 22. Reset 23. Breach of Trust and Embezzlement	. 1,01 5	5 4	233 13 4	279 22 3	308 16 6		38	26 78 10: 1 4	2
24. Falsehood, Fraud, and Wilful Imposition 25. Offences in connection with Bankruptcy 26. Post Office Offences 27. Other Crimes against Property without Violence	. 20		] 1	67 1	49	-	2		4
Class IV—Mulicious injuries to property  Tot	a1 4	9 16	io	21	2	19	5	5 7	2
28. Fire-raising 29. Other Malicious Injuries ,		6 2 3 14	1	2 19	1 1	17	_	_ 2 -	2
Class V—Forgery and crimes against currency	al 2	1 1	4	8	8	1			1
30. Forgery and Uttering , 31. Coining and other Crimes against Currency .	. 2	-	4	8	7	1			1
Class VI—Other crimes not included above Tot	al 9	7 21	18	39	19	21	2	4 11	4
32. High Treason and Treason Felony 33. Mobbing and Rioting 34. Other Crimes 35. Crimes against Public Justice (Perjury, etc.) 36. Indecent Exposure 37. Other Crimes	3	9 9 6	7 5 6	16 6 17	1 7 11	9 2 10		3 5 -	

Table 9a

#### prison and young offenders institution

38. Adulteration of Food and Drugs Acts 39. Allens Acts, Offences against 39. Allens Acts, Offences against 39. Allens Acts, Offences against 40. Besting, Gaming and Loteries 41. Besting, Gaming and Loteries 42. Breach of the Peace, etc. 43. Brokers (Licensed) and Auction Act Offences 44. Brothel Reeping, 45. Children and Young Persons (Sociatind) Acts, Offences 47. Contempt of Court 48. Crivil Imprisonment Act, 1882, Offences against 47. Contempt of Court 48. Cruelty to Animals 49. Diseases of Animals Acts, Offences against 50. Dogs, Offences in relation to 51. Explosives, Offences in relation to 52. Explosives, Offences in relation to 53. Explosives, Offences in relation to 54. Fishery Laws, Offences against 55. Furfous and Reckless Driving 56. Game Laws, Offences against 57. Drunk and Disorderiv 58. Indecent Advertisements and Fublications 59. Drunk and Disorderiv 59. Drunk and England Contents 59. Application and Incapable 59. Content Contents 59. Application and Incapable 59. Drunk and Disorderiv 59. Drunk and Disorderiv 59. Drunk and Disorderiv 59. Drunk and England Contents 59. Drunk a					Cor	victed					_
Crimes and offences  Total  2,972  1,032  1,032  1,032  1,032  1,032  1,032  1,032  1,032  1,032  1,032  1,032  1,032  1,032  1,032  1,032  1,032  1,032  1,032  1,032  1,032  1,032  1,032  1,032  1,032  1,032  1,032  1,032  1,032  1,032  1,032  1,032  1,032  1,032  1,032  1,032  1,032  1,032  1,032  1,032  1,032  1,032  1,032  1,032  1,032  1,032  1,032  1,032  1,032  1,032  1,032  1,032  1,032  1,032  1,032  1,032  1,032  1,032  1,032  1,032  1,032  1,032  1,032  1,032  1,032  1,032  1,032  1,032  1,032  1,032  1,032  1,032  1,032  1,032  1,032  1,032  1,032  1,032  1,032  1,032  1,032  1,032  1,032  1,032  1,032  1,032  1,032  1,032  1,032  1,032  1,032  1,032  1,032  1,032  1,032  1,032  1,032  1,032  1,032  1,032  1,032  1,032  1,032  1,032  1,032  1,032  1,032  1,032  1,032  1,032  1,032  1,032  1,032  1,032  1,032  1,032  1,032  1,032  1,032  1,032  1,032  1,032  1,032  1,032  1,032  1,032  1,032  1,032  1,032  1,032  1,032  1,032  1,032  1,032  1,032  1,032  1,032  1,032  1,032  1,032  1,032  1,032  1,032  1,032  1,032  1,032  1,032  1,032  1,032  1,032  1,032  1,032  1,032  1,032  1,032  1,032  1,032  1,032  1,032  1,032  1,032  1,032  1,032  1,032  1,032  1,032  1,032  1,032  1,032  1,032  1,032  1,032  1,032  1,032  1,032  1,032  1,032  1,032  1,032  1,032  1,032  1,032  1,032  1,032  1,032  1,032  1,032  1,032  1,032  1,032  1,032  1,032  1,032  1,032  1,032  1,032  1,032  1,032  1,032  1,032  1,032  1,032  1,032  1,032  1,032  1,032  1,032  1,032  1,032  1,032  1,032  1,032  1,032  1,032  1,032  1,032  1,032  1,032  1,032  1,032  1,032  1,032  1,032  1,032  1,032  1,032  1,032  1,032  1,032  1,032  1,032  1,032  1,032  1,032  1,032  1,032  1,032  1,032  1,032  1,032  1,032  1,032  1,032  1,032  1,032  1,032  1,032  1,032  1,032  1,032  1,032  1,032  1,032  1,032  1,032  1,032  1,032  1,032  1,032  1,032  1,032  1,032  1,032  1,032  1,032  1,032  1,032  1,032  1,032  1,032  1,032  1,032  1,032  1,		[				1		i	Men	ders	,
Total   2,972   1,032   914   665   341   638   122   187   191   78   394   181   182   187   191   78   394   181   182   187   191   78   394   187   191   182   181   181   181   181   181   181   181   181   181   181   181   181   181   181   181   181   181   181   181   181   181   181   181   181   181   181   181   181   181   181   181   181   181   181   181   181   181   181   181   181   181   181   181   181   181   181   181   181   181   181   181   181   181   181   181   181   181   181   181   181   181   181   181   181   181   181   181   181   181   181   181   181   181   181   181   181   181   181   181   181   181   181   181   181   181   181   181   181   181   181   181   181   181   181   181   181   181   181   181   181   181   181   181   181   181   181   181   181   181   181   181   181   181   181   181   181   181   181   181   181   181   181   181   181   181   181   181   181   181   181   181   181   181   181   181   181   181   181   181   181   181   181   181   181   181   181   181   181   181   181   181   181   181   181   181   181   181   181   181   181   181   181   181   181   181   181   181   181   181   181   181   181   181   181   181   181   181   181   181   181   181   181   181   181   181   181   181   181   181   181   181   181   181   181   181   181   181   181   181   181   181   181   181   181   181   181   181   181   181   181   181   181   181   181   181   181   181   181   181   181   181   181   181   181   181   181   181   181   181   181   181   181   181   181   181   181   181   181   181   181   181   181   181   181   181   181   181   181   181   181   181   181   181   181   181   181   181   181   181   181   181   181   181   181   181   181   181   181   181   181   181   181   181   181   181   181   181   181   181   181   181   181   181   181   181   181   181   181   181   181   181   181   181   181   181   181   181   181   181   181   181   181   181   181   181   181   181   181   181   181   181   181   181   1	Crimes and offences	Total	1 month and under	2 months and above 1 month	months and	Above 3 months	Total		months and above 1 month	months and above 2 months	-
39. Allens Acts, Offences against		2,972	1,032	914	685	341	638	182	187	191	78
59/1, Drunk and Incapable   45   43   2   3   3   3   59/3. Drunk in Charge of a Child, etc.   2   2   3   3   3   59/3. Drunk in Charge of a Child, etc.   2   2   3   3   59/5. And 59/6. Other Drunkenness Offences   2   2   3   3   59/5. And 59/6. Other Drunkenness Offences   59/5. And 59/6. Other Offences   59/5. And 59/6. Other Offences   59/5. And 59/6. Other Offences   59/5. Other Offe	39. Allens Acts, Offences against 40. Approved Schools, Offences in relation to 41. Betting, Gaming and Lotteries 42. Breach of the Peace, etc. 43. Brokers (Licensed) and Auction Act Offences 44. Brothel keeping 45. Children and Young Persons (Scotland) Acts, Offences against (not provided for in separate headings) 46. Civil Imprisonment Act, 1882, Offences against 47. Contempt of Court 48. Cruelty to Animals 49. Diseases of Animals Acts, Offences against 50. Dogs, Offences in relation to 51. Education Acts, Offences against 52. Employment of Children, Offences relating to 53. Explosives, Offences in relation to 54. Fishery Laws, Offences against 55. Furious and Reckless Driving 56. Game Laws, Offences against 57. Harbour Acts, etc., Offences against	1,861 2 1 10 10 1 - - 6 2	724 —	1			2	2 1	124	110	333 = = = = = = = = = = = = = = = = = =
65. Other Offences 66. Merchant Shipping Acts, Offences against (other than those under Class I) 67. Naval, Military and Air Force Laws, etc., Offences against against 68. Parks, etc., Offences in relation to 69. Pawnbrokers and Moneylenders Acts, Offences against 70. Pedlars and Hawkers Acts, Offences against 71. Police Acts, Bye-laws and Regulations, Offences against (not provided for in separate headings) 72. Prevention of Crimes Act, Offences against 73. Prostitution (Prostitutes Loitering, etc.) 74. Public Health 75. Railways, Offences in relation to 76. Registration Acts, Offences against 77. Revenue and Excise Laws, Offences against 78. Ricycles, Offences in relation to 79. Pedestrians, Offences in relation to 79. Pedestrians, Offences in relation to 81. Obstructions and Nuisances (Roads and Bridges Act) 82. Taking Motor vehicle without consent of Owner 83. Stage and Hackney Carriage Regulations, Offences against 85. Vagrancy and Trespass Acts, Offences against 86. Weights and Measures Acts, Offences against 87. Wild Birds Protection Acts, Offences against 88. Wireless Telegraphy Acts 1949-1967 89. Other Offences 89. Other Offences 80. 203-322, 325. Offences relating to Motor Vehicles 81. Other Offences 82. Act, Drivink in Charge, etc. 83. 31. 323, 324. Driving or its charge of a motor vehicle with	59/1, Drunk and Incapable 59/2, Drunk and Disorderly 59/3, Drunk and Disorderly 59/3, Drunk in Charge of a Child, etc. 59/4, Drunkand entering Licensed Premises 59/5 and 59/6. Other Drunkenness Offences 60. Offences by Licensed Persons 61. Other Offences Labour Laws, Offences against 62. Factory Acts	1 1	1					3	11   1111111		
those under Class 1) 67. Naval, Military and Air Force Laws, etc., Offences against 68. Parks, etc., Offences in relation to	64. Shops Acts		_	=					_	Ξ	Ξ
89. Other Offences 9.	those under Class I)  67. Naval, Military and Air Force Laws, etc., Offences against  68. Parks, etc., Offences in relation to  69. Pawhprokers and Moneylenders Acts, Offences against  70. Pedlars and Hawkers Acts, Offences against  71. Police Acts, Bye-laws and Regulations, Offences  against (not provided for in separate headings)  71/8. Motor vehicle Parking Offences against  72. Prevention of Crimes Act, Offences against  73. Prostitution (Prostitutes Loitering, etc.)  74. Public Health  75. Railways, Offences in relation to  76. Registration Acts, Offences against  77. Revenue and Excise Laws, Offences against  78. Bicycles, Offences in relation to  79. Pedestrians, Offences in relation to  81. Obstructions and Nuisances (Roads and Bridges Act)  82. Taking Motor vehicle without consent of Owner  83. Stage and Hackney Carriage Regulations, Offences against  85. Vagrancy and Trespass Acts, Offences against  86. Weights and Measures Acts, Offences against  87. Wild Birds Protection Acts, Offences against  87. Wild Birds Protection Acts, Offences against	1366	111	33		1 9	70	6 8		42	1
blood-alcohol concentration avove the prescribed	88. Wireless Telegraphy Acts 1949-1967 89. Other Offences 90. Malicious Mischief 91. Deer (Scatland) Acts 1959-1967 360, 203-322, 2325. Offences relating to Motor Vehicles (excl. Drunk in Charge) 301, 302. Drunk in Charge, etc. 323, 324. Driving or in charge of a motor vehicle with	377		-	21	151	7	8	-		30

Table 10
Summary courts—Sex, age and previous convictions of persons convicted or found guilty:
Analysis by type of crime or offence

		Total Sex and age number convicted													y convicted guilty	cted f any ce	) C	mber of onvicted of any c	l or fou	id guilty	y		
	Crimes and offences	convi or four guil	nđ	8-1:	5	16	17		18-2	20	21-2	9	30-4	19	50 and over		previous! or found	Previously convicted r found guilty of any crime or offence	1	2	3	4-10	Over 10
		M.	F.	м.	F.	M. F.	м.	F.	м.	F.	M,	F.	M.	F.	М,	F.	Not	មួច					
	All crimes and offences Total Crimes	192,350 21,601	20,456 3,649	2,040 909	117 55	9,265 842 2,370 232	10474 1,975	754 203	28,087 4,227	1,885 451	53,724 5,986	4,926 909	67,650 4,989	9,248 1,282	21,110 1,145	2,684 517	114,121 9,764	98,685 15,486	26,755 2,999	16,296 2,127	11,952 1,629	28,165 5,490	15,517 3,241
50	1 and 2. Murder and attempts to Murder 3. Culpable Homicide 4. Assaults 5. Threats 6. Cruelty to Children 7, 9, and 15 (excluding 15/7). Procuring abo-	2 476 20 54	18 1 70	14 3	1	46 2	41 1	5	109	- 4 1	1 156 5 20	1 1 36	96 3 30		14 2 1	1 1	80 7 69	414 14 55	53 1 11	43 2 7	34 2 6	141 5 24	1 143 4 7
	tion, Incest, and certain contraventions of the Criminal Law Amendment Act 8, 1517, and 17. Other Crimes againt the Person 17, and 13. Rape, Assaults with intent to ravish, and Indecent Assault  14. Lewd and Libidinous Practices towards Children	113 1,202 86 135	24 —	146 — 3	7	21 285 3 13 —	18 185 6	6	38 274 13	<u></u>	24 178 24 34	- 4 -	7 116 24 45	-	3 18 6 30		38 480 37 66	75 746 49 69	17 190 11 24	10 114 9	12 96 4 7	21 249 17	15 97 8 10
	16. Bigamy 18. Housebreaking 19. Robbery 20. Other Crimes against Property with Violence	5,024 123 4	233 5	351 8	6 1	774 20 21 1	594 16		1,106	45	1,395 37	78 2	724 6 2	58 -	80 2	10	1,228 23	4.029 105	557 14	500 11	401 14	1,653 41	918 25
	21-23. Thefi, Reset and Embezzlement 24 and 25. Fraud, including Bankruptcy Frauds 26 and 27. Other Crimes against Property 28 and 29. Malicious Injuries to Property 30 and 31. Forgery and Crimes against Currency 32-34. Crimes against the State and Public Order 35. Perjury, Bribezy, etc.	10,621 1,508 73 650 166 22 510	2,845 236 3 35 54 1 67	323 7  33 1 3 12	33 - 1 - 3	981 183 28 5 10 — 113 8 4 3 5 — 32 5	43 7 108 8 1	150 11 3 2 1 3	1,849 175 20 179 26 11 125	330 25 6 9	2,904 477 17 138 66 1 170	626 82 1 5 20 24	2,918 680 16 62 52 115	1,036 97 2 12 17 18	807 98 3 17 9 1	487 13 -1 2 -2	5,937 734 40 240 96 3 234	7,529 1,010 36 445 124 20 343 121 292	1,635 169 7 114 25 2 63	1,040 150 9 64 15 4 60	802 101 2 46 11 1 41	2,490 360 14 140 50 12 124 37 89	1,562 230 4 81 25 1 55 21
	36. Indecent Exposure	235 569	54 16,807 6 3,407	3 1,131		9 — 17 2 6,895 610 10 — 3,831 287	8,499 8	31	125 33 221 23,860 12 9,694	18	170 74 263 47,738 17 10,672	28 4,017 3	72 16 62,661 31 10,505	7,966 2	37 2 19,965 12 2,300		114 331 104,357 77 16,284	83,199 19	23,756 9	22 57 14,169 3 4,737	10,323 10,323 4,058	22,675 8,561	
<b>6</b>		And the second s				and the second s		3		I	1	1	. 1	1	į	Į		· 1	1 1	,	)	1 مرازي	
	40, 45, and 52, Children and Young Persons, Offences against 48 and 50. Animals (cruelty, etc.) 49. Diseases of Animals Acts, Offences against 51. Education Acts, Offences against 54. Fishexy Laws, Offences against 56. Game Laws, Offences against 57 and 66. Harbour Acts and Merchant Shipping	147 528 51 820 335 263	14 277 8 482 3	773		1 2 6 2 - 1 8 -	6 1 11 11 12	3	20 1 23 39	10	16 139 10 10 88 79	70 2 11 1	122 258 30 693 178 57	5 433 2	98 98 117 20 9	37 38 —	131 529 28 750 175 87	30 276 31 552 163 116	5 96 9 169 45 32	9 45 7 98 28 22	8 20 3 74 12 10	7 78 7 158 52 37	1 37 5 53 26 15
Ĩ	Acts, Offences against  ntoxicating Liquor Laws, Offences against 59/1. Drunk and Incapable 59/2. Drunk and Disorderly- 59/3-6. Other Drunkenness Offences 60, 61. Other Offences	136 123 1,529	1,406 20 59 288			- 1 216 39 6 2 471 108	9 .	4 34 1 88	814 26 15 135	30 83 4 2 16	7 1,665 32 40 115	159 3 20 20		10 32 32	3,696 14 9 78	443	105 1,290	6,937 123 77 527	840 20 19 206	601 8 13 100	628 10 6 65	17 1,716 42 24 131	3 3,152 43 15 25
	72. Prevention of Crimes Act, Offences		19	8 -		1 — 13 — 396 26	3 6 541	24 :	1 13 1,956	130	`	503	221 19 4,177	18 1 689	7 1,405	229	231 79 11,347	2,703	3 1 888	1 3 494	2 303	658	360
51	against 73. Prostitution (Loitering, etc.) 74. Public Health 75. Railways, Offences in relation to 77. Revenue and Excise Laws, Offences against 78. Bicycles, Offences in relation to 79. Pedestrians, Offences in relation to 81. Obstructions and Nuisances 82. Taking Motor Vehicle without consent of	146 95 4,230 120 30 1,013	327 10 14 189 7 133	7 1 - 2 -		1 — - 1 5 4 36 — 19 — 2 — 355 71	13 64 19	7 1 3 34	8  17 387 28 8 248	37 	22 7 31 1,450 21 5 87	189 55 56 	21 131 22 2,031 15 4 64	88 9 2 108 — 4	3 8 7 255 17 11	5 1 2 13	143 131 90 2,876 83 20 1,028	55 184 25 19 1,543 44 10 118	2 45 10 3 418 5 4 75	24 5 5 245 11 1 21	56 12 190 6 3	17 37 7 4 453 19 2 11	28 22 2 5 237 3 -2
	the Owner.  83. Stage and Hackney Carriage Regulations, Offences against  85. Vagrancy and Trespass Acts, Offences against  86. Weights and Measures Acts, Offences agains7  87. Wild Birds Protection Acts, Offences	1,552 111 736 98	31 7 67 21	1 -	1 :	292 5 5 — 15 9 — —	31	4	444 11 113 2	6 1	322 33 214 13	9 2 21 2	62 49 241 74	3 5 19 18	4 9 121 9	8 -	569 64 191 98	1,014 54 612 21	224 16 55 7	171 6 45 4	119 7 48 2	381 18 194 7	119 7 270 1
	301. Driving a motor vehicle when unfit to	2,040 3,326 72,983	1	73 -	-  :	2 — 368 20 212 11 600 21 1	162 ,899	9 14 54 5		12 20 17 485 2	418 714 3,337 1,	19 86	263 1,578 9,194 2	1	2 128 42 249 3,945 1,	1	2,260 19,399 2	1	·	`			29 184 174 2,057
	drive through drink or drugs 302. In charge of, but not driving a motor vehicle while unfit to drive through drink or drugs 323. Driving a motor vehicle when the proportion of alcohol in the blood exceeds the	277	36 4			1 -	12 -	_	11	1	535 89	1	154	23	263	1	105	1,212	57	33	22	51	112
	prescribed limit .  324. In charge of, but not driving a motor vehicle when the proportion of alcohol in the blood exceeds the prescribed limit .	9,096	145	2 -		15 —	97 3 -	2	897 9	8 :	22	1	3,896 45	73	12	15	36	5,018 56	1,566	974 6	9	20	10

Table 11
Probation orders

			1						Pers	ons pla	ed on p	robatio	n (²)					
									Ag	es						Perio	of prob ordered	ation
	Crimes and offences	Tot	al	Un I		16	6	1	7	18-	20	21-3	29	30 an ov	id 1	1 Year	Over 1 year and up to 2 years	Over 2 years and up to 3 years
	Ą	M.	F.	M.	F.	M.	F.	M.	F.	M.	F.	M.	F.	м.	F.		Óª	óª ——
	Ali crimes and offences	2,252	746	230	12	437	108	293	55	418	124	385	189	489	258	1,078	1,500	420
52	2. Attempts to Murder 3. Culpable Homicide 4. Assaults 5. Threats 6. Cruei and Unnatural Treatment of Children 9. Incest 12. Assault with intent to Ravish 13. Indecent Assault 14. Lewd and Libidinous Practices 15. Procuration and Criminal Law Amendment Act, etc., Offences 16. Bigamy 17. Other Crimes against the Person 18. Housebreaking 19. Robbery, and Assaults with intent, etc. 21. Theft 22. Reset 23. Breach of Trust and Embezzlement 24. Falschood, Fraud and Wilful Imposition 26. Post Office Offences 27. Caher Crimes against Property without Violence 28. Fire-raising 29. Other Malicious Injuries 30. Forgery and Uttering 31. Coining and other Crimes against Currency 33. Mobbing and Rioting 33. Crimes against Public Justice (Perjury, Bribery, etc.) 36. Indecent Exposure	1 45 459 20 384 6 18 45 5 2 16 27	232 8 14 69 — 2 3 16 — 11	4	1   1   4   2	1 4     66 4   8122   31   22   11   22   3     2   4   4	14	124 2   884 100 ±   3     4511 1     32	1 2	78 4 1 4 1 8 3	5	7   6   1   1   3   2   2   5   3   7   1   4   5   4       2   2   1   2   1   4   5   4       2   2   1   1   2   1   4   5   4       2   2   1   1   1   1   1   1   1	21 17 17 22 22 45 43 24 5 5	9   4   32   4   4   38   36   10   22   2   3   3   5   16   16   16   16   16   16   16	2823   2228   2	1 4 8 10 1 7 17	9 29 291 13 306 8 8 251 3 1 1 9 14 9 1 5 11 12 3	24 1 5 8 10

42. Breach of the Peace, etc 45. Children and Young Offences against (no 47. Contempt of Court 48. Cruelty to Aniprais 52. Employment of Childre 53. Explosivas, Offences in 59. Dreakenness Offences 61. Other Offences 71. Police Acts, Bye-Laws, 72. Prevention of Crimes A 73. Prostitution 78. Bicycles, Offences in re 82. Taking Motor Vehicle v 85. Vagrancy and Tresspass 89. Other Offences 90. Malicious Mischief 300-325. Offences relating to	en, Offences relating to relation to	121163255712	56 52 2 1 1 1 5 31 5 2 4 1 1 6 6 2 20 34 4 1 3 3	27 31 ———————————————————————————————————	74 14   -   -   -	98 29 1 1 3 3 2 1 1 3 3 2 3 1 1 2 1 2	132   33 -   1 -   -   -   -   -   -   -   -   -   -	223 47	342 1 1 1 3 3 8 4 1 1 2 1 1 1 1 1 1 1 1 1 1 1 1 1 1 1 1	2 2 2 2 2 3 8 1 4	82 ————————————————————————————————————
53		de exemple o cultural depart and in made in a complete to the property of a made	e précimité de participat rengant mantes à mois, a d'ipris e jour éparagina.	en e		e de la companya de l			enegato e gloramo i mano e manimo o pratecenjo acegio acegio acegio de manimo e appara e	entered the second seco	

Table 12

High Court of Justiciary and Sheriff Court (proceedings after full committal)—Persons proceeded against and results of proceedings: Analysis by type of crime

		1		-			•						Call	ed for	trial									
					r trial	To	tal	Disc	harged trial	on				Cl	narge	prove	đ					Ins a	nity	p
	Crimes and offences	DI	imber opersons occede against	d	Discharged, not called for trial	High Court	Sheriff Court	Charge withdrawn	Not guilty	Not proven	Tol	tal	Imprisonment	Young Offenders	Borstal Training	Detention Centre	Fine	Probation	Admonished	Remitted to Children's Hearing	Otherwise disposed of	Unfit for trial	Insane at time of offence	Amount of fines imposed
(A)		Total	M.	F.							M.	F.		<u> </u>	]								<b>.</b>	£
54	All crimes and offences Tota	2,940	2,821	119	49	431	2,460	21	228	110	2,434	94	1,264	385	70	54	450	135	62	18	90	4		47,982
	Class I—Crimes against the person  Tota	1 1,044	1,008	36	20	296	728	4	113	53	824	27	388	166	15	12	153	47	24	2	44	3		14,497
	1. Murder 2. Attempts to Murder, etc. 3. Culpable Homicide 4. Assaults 5. Threats 6. Cruel and Unnatural Treatment of Children 7. Procuring Abortion 9. Incest 10. Unnatural Crimes, including attempts 11. Rape 12. Assault with intent to Ravish 13. Indecent Assault 14. Lewd and Libidinous Practices towards Children 15. Procuration, and Criminal Law Amendmen Act, etc., Offences 16. Bignur 17. Otter Crimes against the Person	40 388 422 6700 19 2 13 7 35 28	40 37 36 649 19 — 12 7 35 28 8 42	1 6 21 2 1 -	16 - 1 - 1 - 1 - 2	40 31 33 137 2 - - 8 2 31 2 2 4 1	7 9 517 17 2 4 5 3 26 38 26 22 46	121	3 8 6 66 2   1   9 4 1 2 3 1 7	38 1	33 25 32 532 15 ———————————————————————————————————	1 3 15 2 1 1 3 2	8 7 10 11 3 24	1	14		1 2 100 2 -1 1 -4 -6 7 10 20	1 1 227 411	17 1 1 1 1 1 1 1 1 1 1 1 1 1 1 1 1 1 1		10 2 24 	1 1 1 1 1 1 1 1 1 1 1 1 1 1 1 1 1 1 1 1		200 100 8,690 180 50 170 675 375 885 3,172

	Class II—Crimes against property with violence Total	763	751	12	11	66	686	7	27	18	690	9	387	125	31	23	61	31	6	6	29	1	_	6,275
	18. Housebreaking 19. Robbery, and Assaults with Intent, etc. 20. Other Crimes against Property with violence	579 180 4	572 175 4	7 5 —	6 5 —	27 37 2	546 138 2	5 2 —	13 14	11 7 —	538 148 4	5 4 —	313 71 3	86 39	22 9 —	12 11 —	58 2 1	23 8 —	5 1	A	18 11	1	=	6,120 125 30
	Class III—Crimes against property without violence Total	558	515	43	6	29	523	4	31	5	473	39	314	28	11	8	107	27	11	3	3			16,920
	21. Theft 22. Reset 23. Breach of Trust and Embezzlement 24. Falsehood, Fraud, and Wilful Imposition 25. Offences in connection with Bankruptcy 26. Post Office Offences 27. Other Crimes against Property without violence	299 53 53 129 19 5	287 48 40 117 18 5	12 5 13 12 1	51	14 2 5 8	280 50 48 121 —	3 1 1	15 2 1 13 —	2 1	263 46 39 102 18 5	11 4 11 12 —	159 25 28 87 12 3	19 4 -4 - 1	7 2 1 - 1	7	60 18 9 15 —	11 9 5 —	6   3 2   -	3	2 1 -		1111111	8,815 3,295 1,395 2,855 560
	Class IV—Malicious injuries to property  Total	40	40			_	40		1	1	38	_	11	6	3	<i>-</i> 1	5	5	_	4	3		_	750
55	28. Fire-raising 29. Other Malicious Ínjuries	36 4	36 4	=		=	36 4	=	1	1	34 4		11	4 2	2	1	4	5	=	4	3	1	=	600 150
	Class V—Forgery and crimes against currency Total	11	8	3		1	10	_	2	1	6	2	7		_		1							40
	30. Forgery and Uttering . 31. Chiming and Other Crimes against Currency .	10	7	3	=	<del>-</del> 1	10		2	1	5 1	2	6			=	<u>1</u>	=	=		=	-	- -	40
	Class VI—Other crimes not included above Total	133	118	15	9	12	112	5	16	5	89	9	28	26		4	25	9	1		5		_	1,805
	33. Mobbing and Rioting 34. Other Crimes .  Crimes against the State and Public Order	53 13	50 13	3	3	-3	50 10	4	10	2 2	33 9	1	-5	13 2	=	2	8 1	6	1	=	4	=	=	380 150
	35. Crimes against Public Justice (Perjury, Bribery etc.) 36. Indecent Exposure 37. Other Crimes	43 1 23	35 1 19	8 4	5	8	30 1 21	=	4 1	<u>1</u>	28 1 18	<u>5</u> 3	13 1 9	9 2		1 =	8	$\frac{1}{2}$			1	=		425 850
	Class VII—Miscellaneous Offences 38-325. Miscellaneous Offences , Total	391	381	10	3	27	361	1	38	27	314	8	129	34	10	6	98	16	20	3	6	_	-	7,695

[!] One person originally falling into this category was subsequently dealt with and found guilty of culpable homicide.

Table 13

High Court of Justiciary and Sheriff Courts
Imprisonment sentences—Analysis by type of crime

imprisonment se				-				ment					
			Hig	h Co	urt				Sì	eriff	Cour	ts	
Crimes and offences	Total	2 years and under	3 years and above 2 years	4 years and above 3 years	7 years and above 4 years	10 years and above 7 years	Above 10 years	Total	1 month and under	3 months and above 1 month	6 months and above 3 months	1 year and above 6 months	2 years and above 1 year
All crimes and offences	225	48	48	34	50	18	27	1,039	6	58	222	403	350
Class I—Crimes against the person Total	137	24	20	20	32	15	26	251	2	18	57	87	87
1 Murder 2 Attempts to Murder, etc. 3 Culpable Homicide 4 Assaults 5 Threats 6 Cruel and Unnatural Treatment of	21 9 21 59 2	1 3 15 1	419	4111	24 21	271	21 22 -	1 173 9		13	1 32 2	61 3	65 4
7. Procuring Abortion 8. Concealment of Pregnancy 9. Incest 10. Unnatural Crimes, including attempts 11. Rape 12. Assault with intent to Ravish 13. Indecent Assault 14. Lewd and Libidinous Practices towards	52921	- 1 - 1 -			- 1 - 2 1	1111411	1111	35192	1111111	1111111	1 2	22 1 2	1 2 1 6
Children 15. Procuration, and Criminal Law Amendment Act, etc., Offences 16. Bigamy 17. Other Crimes against the Person	3 1 2	1 1	1 111	2	1	- - 1	1 111	21 11 6 9	1 111	1 2 2	5 4 3 6	8 4 3	7
Class II-Crimes against property with violence Total	50	14	15	7	11	2	i	337	1	9	57	130	140
18. Housebreaking 19. Robbery and Assaults with intent, etc. 20. Other Crimes against Property with violence	26 22 2	6 8	9	4 3	7 3	1	-ī	287 49 1	1 -	8	50 7	111 18 1	117 23
Class III—Crimes against Property without violence Total	23	5	9	5	3	1	-	291		16	68	117	90
21. Theft 22. Reset 23. Breach of Trust and Embezzlement 24. Falschood, Fraud and Wilful Impo-	10 1 4	4 1	3 2 4	1 1 1	1	1	Ξ	149 24 24		6 3 1	25 7 10	63 9 11	55 5 2
sition 25. Offences inconnection with Bankruptcy 26. Post Office Offences 27. Other Crimes against Property without violence	8 		<del>-</del>	2	2 - -	11	=	79 12 3		4 2 —	20 5	28 5 1	27 1
Class IV—Malicious injuries to property Total		-			_			11		1	3	4	3
28. Fire-raising	=	=	-	1		=	-	11	=	1	3	4	3
Class V—Forgery and crimes against currency Total	1	1		_	_	-		6	_	1	1	i	3
30. Forgery and Uttering 31. Coining and other Crimes against Currency	i	1	_		_			6		1	1	1 -	3
Class VI-Other crimes not included above Total	5	2	1		2			23		3	7	7	6
32. High Treason and Crimes against Treason Felony the State 33. Mobbing & Rioting and 34. Other Crimes 35. Crimes against Public Order 55. Crimes against Public Justice (Per-	= 2	=	===	111	1			3	=	=	=	=	=
jury, Bribery, etc.) 36. Indecent Exposure 37. Other Crimes	1	1	<u>-</u>		1	111		11 1 8		$\frac{1}{1}$	5 2	3 1 2	$\frac{2}{3}$
38-325. MiscellaneousOffences . Total	9	2	3	2	2			120	3	10	29	57	21

Table 13

# (proceedings after full committal) Young Offenders Institution sentences—Analysis by type of crime

- Onordon History	**************************************	r act	reil							t Cr	ime		
			H	igh C				1		eriff (	Court	 3	
Crimes and offences	Total	2 years and	3 years and	4 years and above 3 years	7 years and above 4 years	10 years and above 7 years	Above 10 years	Total	1 month and	3 months and above 1 month	6 months and above 3 months	1 year and above a months	2 years and
All crimes and offences	101	22	20	22	26	6	5	284	5	24	62	89	104
Class I—Crimes against the person Total	77	17	12	16	21	6	5	89		10	24	27	28
1. Marder 2. Attempts to Murder, etc. 3. Culpable Homicide 4. Assaults 5. Threats 6. Cruel and Unnatural Treatment of Children	2 12 7 48	3 13	2 1 9	- <u>2</u> - <u>14</u>	1 5 11	2 1 1	2 2	777 2		10	222	- 24 1	20 
7. Procuring Abortion 8. Concealment of Pregnancy 9. Incest 10. Unnatural Crimes, including attempts 11. Rape 12. Assault with intent to Ravish 13. Indecent Assault 14. Lewd and Libidinous Practices towards Children 15. Procuration, and Criminal Law Amendment Act, etc., Offences	8 -		1111111	11111111		2	1	1 3 1			1 2 1	11111111	
16. Bigamy 17. Other Crimes against the Person		=	=	=	$\equiv$	$\equiv$	=	$\frac{1}{4}$	=	=	=	=	1
Class II-Crimes against property with violence Total	12	2	4.	4	2	_		113			_	1	3
<ol> <li>Housebreaking</li> <li>Robbery and Assaults with intent, etc.</li> <li>Other Crimes against Property with violence</li> </ol>	11		4	4	1 1			85 28	=	3 1	17 13 4	38 30 8	39 15
Class III—Crimes against Property without violence Total	3				3		_	25		_			
21. Theft 22. Reset 23. Breach of Trust and Embezzlement 24. Falsehood, Fraud and Wilful Imposition	1				2			17 3		1 =	5 3 1	6 2	7 =
25. Offences in connection with Bankruptcy 26. Post Office Offences 27. Other Crimes against Property with- out violence	=					=		4			_	2	<u>_1</u> 
Ciass IV—Malicious injuries to property Total	_	_	_				_	6		2	2	1	1
28. Fire-raising	=	$\equiv$	=		=1.			4 2		-	2	1	1
Class V Furgery and crimes against currency Total	_				_	_ -	_ -		_	-	-	_ -	
30. Forgery and Uttering 31. Coining and other Crimes against Currency	=		= -  -										
Class VI—Other crimes not included above	4	_	4				_	22	2	-			
32. High Treason and Treason Felony 33. Mobbing & Rioting and 34. Other Crimes . Public Order 35. Crimes against Public Justice (Perjury,								13 2		$\frac{3}{2}$	3 1	2	6
36. Indecent Exposure 37. Other Crimes	4	=	4					5 2	2	<u>-</u> ]-	$\frac{1}{1}$	1 -	<u></u>
38-325. Miscellaneous Offences .Total	5	3 .	_[	21.				29	3	4	8	9 -	5

Table 14

High Court of Justiciary and Sheriff Court (proceedings after full committal)

—Time between full committal and disposal

			Discharged—Not called for trial	Acquitted or dealt with for insanity	Charge proyed
Time between full committal and disposal Under 2 weeks . 2 weeks and under 4 . 4 weeks and under 10 10 weeks and under 20 20 weeks and under 20	•	•	3 3 18 14 11	6 61 231 65	50 354 721 1,132 271

Table 15

High Court of Justiciary and Sheriff Court (proceedings after full committal)

—Persons called for trial and results of proceedings

Analysis by counties

			Hi	gh Co	urt					s	heriff (	Courts			
Counties		.#	Disc	harge	d on	ved	r ac-	Š	Jury	Dis	charge trial	d on	ved	amity	
	Edinburgh	On circuit	Charge withdrawn	Not guilty	Not proven	Charge proved	Not tried or acquittedforinsanity	With a Jury	Without a	Charge withdrawn	Not guilty	Not proven	Charge proved	Not tried or acquitted for Insanity	Summary*
Total	135	296	2	35	16	378		1,443	977	19	191	93	2,114	3	40
County of City of Aberdeen Dundee Edinburgh Glasgow	3 3 45 33	3 4 140	1111	- 4 13	= -7	6 7 41 153	1111	18 70 173 641	63 29 118 175	1 5 1 2	5 3 25 97	1 4 4 51	74 86 260 665	1111	1 26 2
County of Aberdeen Angus Argyli Ayr Bantf Berwick Bute Caithness Clackmannan Dumfries Dunbarton East Lothian Fife Inverness Kincardine Kinross Kincardine Kinross Kinkcudbright Lanark Midlothian Moray Nairn Orkney Peebles Perth Renfrew Ross & Sutherland Roxburgh Selkirk Stirling West Lothian Wigtown Zetland	1 4 1 1 2 2 3 3 1 1 1 1 3 2 2 1 6 4 4 1 1	5 10 1 2 4 4 1 12 3 7 7 		1 1 6 7 7 7 7 7 7 7 7 7 7 7 7 7 7 7 7 7	1 2 2 3 3 3 3 3 3 3 3 3 3 3 3 3 3 3 3 3	21   85   1   5212267       39   2       8551   154   1		9153811   13873 2373	211934382   156881473     28820442   388291119237	2	2   4	1 2 2 1 1 1 1 1 1 1 1 1 1 1 1 1 1 1 1 1	23 30 14 4 9 2 27 27 101 13 88 20 2 2 4 4 53 17 17 15 11 15 15 17 17 17 17 18 17 17 18 18 18 18 18 18 18 18 18 18 18 18 18		2 2 2 1 1 1 1 1 1 1 1 1 1 1 1 1 1 1 1 1

^{*} Cases in which persons were fully committed but subsequently dealt with summarily.

Table 16

High Court of Justiciary and Sheriff Court (proceedings after full committal)—Sex, age and previous convictions of persons convicted or found guilty: Analysis by type of crime

					·			S	ex ar	ıd age	;							sly	y convicted or offence	con	Num victio	ber o	F pre	vious all k	inds	#
	Crimes and offences	To nun cony or fo gui	iber icted und	8-	15	I construction of the cons	6	W Company of Common Laboratory and Common Co	17	18	-20	21	-29	30	149	5 ar	ıđ	ersons not previously convicted, etc.	previous!	One	TWO	Three	Four to ten	Eleven to twenty	Above twenty	Convicted persons with provious sentences of penal servitude
		M.	F.	ML	F.	M.	F.	M.	F.	M.	F.	M.	F.	M.	F.	M.	F.	à	Persons etc., of p					ដ	*	රි
69	All crimes and offences	2,434	94	110	5	164	4	167	5	420	13	918	32	571	31	84	4	443	2,085	207	130	161	808	501	228	83
	Class I—Crimes against the person  Total	824	27	35	4	61	1	73	1	147	3	290	13	179	4	39	1	156	695	<b>3</b> 6	79	50	282	147	51	25
	1. Murder 2. Attempts to Murder, etc. 3. Culpable Homicide 4. Assaults 5. Threats 6. Cruel and Unnatural Treatment of Children 9. Incest 10. Unnatural Crimes, including attempts 11. Rape 12. Assault with intent to Ravish 13. Indecent Assault 14. Lewd and Libidinous Practices towards Children 15. Procuration, and Criminal Law Amendment Act, etc. Offences 16. Bigamy 17. Other Crimes against the Person	1 24	13 15 21	1 1 31 - 2	133	3434033		52255		383 108 108 1 6423 3 7	1 - 1	13 6 18 189 8 2 1 6 11 3 4 9 6 14	25 2	7 4 94 94 -6 2 4 4 -19 7 11 11	3	1   24   11   12   11   11   11   11   1		469 83 13 47 18 99 12	29 20 26 464 15 1 8 7 18 16 6 31 15 12 27	1 44 44 1 2 1 1 4 10 2 6 9	62243 212411 123	12233   1   312   23	13 12 181 181 181 12 3 12 3 13 12 13 12 12 13 12 13 14 15 16 16 16 16 16 16 16 16 16 16 16 16 16	7361143 2 2115 3	2 143 2 	200 1 1 1 1 1 1 1 1

	Class II—Crimes against property with violence  18. Housebreaking 19. Robbery and Assaults with intent etc.	. 53 . 14	0 9 8 5 8 4			50 28 21	  -  =	38 27 11		138 106 32	2	290 239 51	.}	127 108 16	3 1 2	8 6 2		73 51 20 2	626 492 132 2		35 26 9	<u> </u>	ļ.——	175 138 37	70	32 31 1
	19. Robbery, and Assaults with intent, etc. 20. Other Crimes against Property with violence  Class III—Crimes against property without violence.  Tot		*   —	-	-	6	2		1	50	4		_	183	-	29	3	112	400	-		1	142		1-	25
	21. Theft 22. Reset 23. Breach of Trust and Embezzlement 24. Falsehood, Fraud and Wilful Imposition 26. Post Office Offences 27. Other Crimes against Property without violence	26. 4 3. 10.	5 4 11 2 12	1		5 1	I	15 2 - 1	= 1	36 4 1 6 2 1	1 2	111 20 11 30 5 3	2 1 5 3 —	78 16 22 58 9	6 -5 7 -	11 3 5 8 2	1 1	46 8 30 20 7 1	228 42 20 94 12 4	20 6 9 7	16 3 1 7 2	22 4 2 6 —	71 18 8 41 3 1	62 8 21 2	37 3 10 1	19 1 4 =
	Class IV—Malicions injuries to property  Total	ıI 31	<u> </u>	5	_	1	_	7		5		11	_	9		_	_	14	24		1	3	14	2	1	
61	28. Fire-raising 29. Other Malicious Injuries	34		5	=	1	=	5 2	=	3 2	=		 	_9 		_	=	12 2	22 2	3		2 1	13 1	2	1	=
	Class V—Forgery and crimes against currency	1 6	2	_				1	_					5	2			2	6	1			1	3	1	1
	30. Forgery and Uttering 31. Coining and other Crimes against Currency			=	=	 	=	1	=	=	=	=		4 1	2	=	_	2	5	1	_	=	1 —	3 —		
	Class VI—Other crimes not included above Total	1	_!		_	16	1	9	<u>i</u>	19	3	21	3	12	1	_1		28	!	11	!	8		7	5	3
	33. Mobbing and Rioting Crimes against the States 23. Other Crimes against Public Justice (Perjury, Bribery, etc. 36. Indecent Exposure 37. Other Crimes  37. Other Crimes	e 33 ) 28 . 18	5	10 1		11 4 —	1 - -	612		6 6	1 2	8	- 2 1	-2 6 -4	 	- - 1		17 1 3 1 6	17 8 30 15	2 4 -5	5 2 4 3	223   1	8 11 -3	- 4 - 3	1 4 -	- 3 -
	Class VII.—Miscellaneous Offences 38-325. Miscellaneous Offences	. 314	8	13	1	30	-	21	1	61	1	126	2	56	3	7	-	58	264	26	22	17	92	74	33	7

			ons 1st	rged	ırge	o	Charge producer made finding of the contract o	e withou	Ł			order	Charg made w	e prove ith find	d— ing of g	uilt		
	Crimes and offences		Number of persons proceeded against	Not tried—discharged	Acquitted or charge withdrawn	Total	Absolute discharge	Mental illness	Probation Order	Total	Indictment Cases (*)	O	Remitted to Children's Hearing	Fine	Caution with or without sureties	Probation Order	Admonished	Otherwise disposed of
	All crimes and offences	, Total	3,192	155	460	305	78		227	2,272	31	228	359	854	3	15	767	15
•	Crimes	. Total	1,487	86	166	170	28		142	1,065	30	176	206	278	1	13	348	13
62	Offences	. Total	1,705	69	294	135	50		85	1,207	1	52	153	576	2	2	419	2
	Class I—Crimes against the person	Total	288	9	34	30	5	-	25	215	15	34	33	69		5	53	6
	1. Murder 2. Attempts to Murder, etc. 3. Culpable Homicide 4. Assaults 5. Threats 11. Rape 12. Assaults with intent to Ravish 13. Indecent Assault 14. Lewd and Libidinous Practices towards Child 15. Procuration, and Criminal Law Amendme etc., Offences	iren	2 1 66 3 2 2 3 5	1 1 1	14	2 - 3 1		111111111	2     31	1114932   3	1 11 2 -	20	- - 2 3 - 1	7		1 4 1 1 1	3	2
	17. Other Crimes against the Person	<u>: :</u>	200	6	18	24	5	_=	19	152		14	27	60			47	4
	Class II—Crimes against property with violence	Total	548	24	52	67	8		59	405	13	80	83	80		4	143	2
	18. Housebreaking 19. Robbery and Assault with Intent, rec.	: :	515 33	22 2	47 5	65 2	8	_=	57 2	381 24	3 10	74 6	83	77		4	142	2
	Class III—Crimes against property without violence	Total	534	40	55	66	15		51	373	1	49	76	108	1		134	4
	21. Theft 22. Reset 23. Breach of Trust and Embezzlement 24. Falschood, Fraud and Wilful Imposition 26. Post Office Offences		505 15 1 12 1	40  	52 1 1 -	64 - 2 -	15 		49 - 2	349 14 10	=	49 — — —	68 6 2	103 4 1	1 = = =		124 4 -6	$\frac{3}{\frac{1}{1}}$

Class IV-Malicious injuries to property Total	52	2	6	6		_	6	38	-	4	14	14		_	5	1
28. Fire-raising 29. Other Malicious Injuries	15 37	1	1 5	3 3	_	=	3 3	10 28	1.1	4	6 8	14	=	=	5	1
Class V—Forgery and crimes against currency Total	• 4		2					2						_	2	<u> </u>
30. Forgery and Uttering	4		2			-	_	2	-		-	-	-	~-	2	
Class VI—Other crimes not included above Total	61	11	17	1		_	1	32	1	9	_	7	_	4	11	_
33. Mobbing and Rioting 35. Crimes against Public Justice (perjury, bribery, etc.) 37. Other Crimes	40 17 4	<u>11</u>	16 1	-	=	=	<u>-</u>	13 16 3	1	4 4 1	=	2 4 1		4	3 7 1	
Class VII—Miscellaneous offences Total	1,705	69	294	135	50		85	1,207	1	52	153	576	2	2	419	2
42. Breach of the Peace, etc. 45. Children and Young Persons (Scotland) Acts, Offences against (not thown separately)	1,103	36	258	80	27	-	53	729	1	29	85	383	2	1	226	2
Offences against (not skown separately) 47. Contempt of Court 50. Dogs, Offences in relation to 52. Employment of Children and Young Persons 53. Explosives, Offences in relation to 54. Fishery Laws, Offences against 56. Game Laws, Offences against	1 6 1 1 88 10 6	1 2 2	- - 7 2 3	1 1 11 1 1	7		1 1 4	5 1 68 7 3			- - - - - -	3 - 17 3 3			2 1 44 4	
59-61. Intoxicating Liquor Laws, Offences against	32	5						27	_		3	17			7	
71. Police Acts, Bye-Laws, Regulations, Offences against 75. Railways, Offences in relation to 77. Revenue and Excise Laws, Offences against 78. Bicycles, etc., Offences in relation to	13 3 9 2	31	3 - 1	$\begin{bmatrix} \frac{2}{1} \\ - \end{bmatrix}$	$\frac{1}{1}$		1 =	8 7 1			$\frac{2}{1}$	5 2 1			1 4	=
81. Obstruction and Nuisances . 82. Taking Motor Vehicle without consent of owner .	192	2 6	10	21	-	=	20	2 155	=	12	24	1 54	=		65	
85. Vagrancy and Trespass Acts, Offences against . 88. Wireless Telegraphy Acts, 1949-1967 . 89. Other Offences . 90. Malicious Mischief . 303-325. Offences relating to Motor Vehicles	1 2 1 63 167	- - 6 7	  5 5		- - 1 11		_ _ _ 2 3	1 2 1 49 141		- 1 10		1  27 59			2 1 18 43	

^(*) Persons under 16 years of age.
(*) Under section 57 of the Children and Young Persons (Scotland) Act 1937.
(*) Under section 58A of the Children and Young Persons (Scotland) Act 1937.

Table 18

Sex and age of children against whom proceedings taken in all courts, referred to reporter, warned etc.:

Analysis by type of crime or offence

									Sex :	and age	of child	iren(¹)							
	Crimes and Offences	8	3		9	1	0	1	11	1	12	1	3		14	,	15	To	otal
		м.	F,	M.	F.	M.	F.	M.	F.	M.	F.	М.	F.	M.	F.	M.	F.	м.	F.
	Estimated population of each age (thousands)	48-3	45.9	48.0	46-1	47.5	45.4	47-3	44.8	46.5	44-2	45.5	43-2	45.3	43-1	44.6	42.5	373-1	355-2
64	All crimes and offences per 1,000 of population of each age Crimes per 1,000 of population of each age Offences per 1,000 of population of each age per 1,000 of population of each age	609 12·62 460 9·53 149 3·09	51 1-11 39 0-85 12 0-26	1,125 23·41 773 16·09 352 7·33	124 2·69 88 1·91 36 0·78	1,729 36·39 1,201 25·27 528 11·11	166	2,337 49·38 1,574 33·26 763 16·12	272 6-08 221 4-94 51 1-14	3,442 73·99 2,140 46·0 1,302 27·99	400	5,015 110·12 2,918 64·08 2,097 46·05	914 21·16 604 13·98 310 7·18	7,494 165·59 3,851 85·09 3,643 80·50	740 17·17 621	9,470 212·37 3,995 89·59 5,475 122·78	29·51 520 12·25	31,221 83·69 16,912 45·33 14,309 38·36	4,711 13·26 2,778 7·82 1,933 5·44
	Class I—Crimes against the person  Total	5	3	13		9	1	35	1	51	1	121	7	298	11	410	6	942	30
	1. Murder 2. Attempts to Murder, etc. 3. Culpable Homicide 4. Assaults 5. Threats 9. Incest 11. Rape 12. Assault with intent to Ravish 13. Indecent Assault 14. Lewd and Libidinous Practices towards Children 15. Procuration and Criminal Law Amendment Act,	- - - - - 1 4			1111111111	1 1 1 1 3		10	1	3 5 - 8 11	- - - - 1	- - 4 7 - 1 8 17	- 1 - - - - 1	24 7 19 18	4 1	2 1 56 12 1 3 21 31	2	2 1 88 42 1 4 5 63 94	1 5 3 - 6
	etc., Offences	=	=	7	=	1 2	=	16	=	2 22	=	4 80	5	215 215	6	22 260	4	40 602	15
	Class II—Crimes against property with violence Total	188	5	322	15	469	20	621	31	815	33	1,198	49	1,593	61	1,621	57	6,827	271
	18. Housebreaking 19. Robbery and Assaults with Intent, etc. 20. Other Crimes against Property with Violence	185	5	314 8	15	456 13	20	603 18	28 3 —	790 24 1	30 3	1,157 40 1	44 5	1,540 53	55 6	1,565 55 1	55 2	6,610 214 3	252 19

	Class III—Crimes against property without violence Total	203	27	345	71	619	145	787	185	1,132	364	1,442	531	1,751	643	1,670	435	7,949	2,401
	21. Theft 22. Reset 23. Breach of Trust and Embezzlement 24. Falsehood, Fraud and Wilful Imposition 26. Post Office Offences 27. Other Crimes against Property without violence	199 1 — — 3	27 — — —	341 1 3	71	604 4 -2 6 3	143 1 — — 1	761 8 10 3 5	184 — 1 —	1,106 6 11 9	358 1 -5 -	1,379 26 — 27 10	522 2 6 1	1,673 33 	629 5 1 5 3	1,578 43 1 35 4 9	422 6 6 1	7,641 122 1 117 47 21	2,356 15 1' 23 6
	Class IV—Malicious injuries to property  Total	64	4	92	2	101		125	3	133		137	б	169	10	206	11	1,027	36
	28. Fire-raising . 29. Other Malicious Injuries	24 40	1 3	34 58	2	41 60	=	52 73	3	36 97		46 91	6	57 112	3 7	38 168	2 9	328 699	8 28
	Class V-Forgery and crimes against currency  Total								_	3			4	3	ĭ	3	3	9	8
	30. Forgery and Uttering 31. Coining and other Crimes against Currency	=		=	_	=	=	=	=	3	=	=	4	3	1	3	3	9	8
65	Class VI—Other crimes not included above  Total		_	1		3		6	1	6	2	20	7	37	14	85	8	158	32
	33. Mobbing and Rioting 34. Other Crimes 35. Perjury, Bribery, etc. 36. Indecent Exposure 37. Other Crimes	=			=	3	=	1 4 1		5 1		3 1 10 6		9 1 12 13 2	12 1 1	27 38 17 3		40 2 73 38 5	30 1 1
	Class VII—Miscellaneous offences Total	149	12	352	36	528	39	763	51	1,302	131	2,097	310	3,643	621	5,475	733	14,309	1,933
	41. Betting, Gaming and Lotteries 42. Breach of the Peace, etc. 45. Children and Young Persons (Scotland) Acts, Offences against (not shown separately) 47. Contempt of Court 48. Cruelty to Animals	36 — — 1	7	101 — — 2	11 =	194 — — 2	15 — — 1	317	21 - 1	5 579  1 6	64	1,041  4		13 1,874 1 1 1 7	2 1	22 3,069  4 9	368	49 7,211 1 6 34	900 3 1 2 2
	50. Dogs, Offences in relation to 51. Education Acts 52. Employment of Persons and YoungPersons 53. Explosives, Offences in relation to 54. Fishery Laws, Offences against 55. Furious and Reckless Driving, Offences in	18 1	4	14 5 —	12 - -	25 7	=	26 19	11	33 42 1	20 2	74 66 8	43  	94 96 12	74 - 1 -	9 5 91 1 99 10	68	375 1 335 31	243 -3 -
	relation to 56. Game Laws, Offences against 57. Harbour Acts, etc., Offences against	=	=		=1	=1	=	=	=	=	=	3 3		5 1	=	3	=	11 5	=

Table 18 continued

Sex and age of children against whom proceedings taken in all courts, referred to reporter, warned etc.

# Analysis by type of crime or offence

			• !	,	t													
								Sex a	Sex and age of children	of childs	ដូ							
Crimes and Offences	∞		6		10		11		12		13		14		15	10	Total	ję.
	M.	ь;	M.	p;	Ä	H.	M.	F	M.	r.	 M.	μi	Ä.	표	M.	ri.	Ä.	μi
S 59-61. Intoxicating Liquor Laws, Offences against Total		1	-1	I	1	1	1	ı	3	-	23	41	83	64	300	68	410	44.
66. Merchant Shipping Acts, Offences against 68. Parks, etc., Offences in relation to 71. Police Acts, Bye-Laws, Regulations, Offences against	11 6	11 1	30 7	11 -	3 2	11 1	1 69	4	- %	10	12 4	11 2	14 64	38 ON	37.77	1- 18	រង នឹ	72 <b>%</b>
72. Freeting of Canes Act. 73. Prostitution 75. Railways, Offences in relation to 77. Revenue and Existe Laws, Offences against 78. Bioycles, etc., Offences in relation to 81. Obstructions and Nuisances	u -m	11-111	115100	11111	11=1-2		1   0   5%	11-11-	- 18 148	111115	- 1842	11-142	4   24 4 4 6 8	11-148	4   E288	1	12422	1-2-04
	-m	11111	4   0     0	11111	440	11011	5 4 1 1	11111	54734		4544-	-4111	2480	4-4	268 10 410 14	21611	23. 15. 15.	245111
89. Office Office Section Mischief	12	11	156	121	191	7	251	12	329	19	418	477	577	7,8	23	56	2,540	RE
300-325. Offences relating to Motor Vehicles Total	7		9	1	1.8	1	13		29	-	45	٠,	94		202	13	409	133

Table 19 Children proceeded against in all courts, referred to reporter, warned etc.

Analysis by type of	of crime	or offence			
		Children u	ider 16 years c	f ago	
Crintes and offences	Total	Proceedings taken in all courts	Referred to reporter(1)	Police warning	Juvenile Liaison Scheme
All crimes and offences Total	35,932	3,192	22,176	9,824	740
Crimes	19,690	1,487	13,050	4,683	470
Offences Total	16,242	1,705	9,126	5,141	270
Class I—Crimes against the person Total	972	288	556	123	5
Murder     Attempts to Murder, etc.	2 1	2 1		_	=
3. Culpable Homicide	Î 93	Î 66	27		
4. Assaults 5. Threats 9. Incest	45 1	3	38	4	=
11. Rape 12. Assault with intent to Ravish	4 5	2235	2 3 53		_
13. Indecent Assault 14. Lewd and Libidinous Practices towards Children	63 100	3 5	53 83	7 12	_
15. Procuration, and Criminal Law Amendment Act, etc., Offences	40	3			
17. Other Crimes against the Person	617	200	37 312	100	5
Class II—Crimes against property with violence Total	7,098	548	5,766	684	100
18. Housebreaking 19. Robbery and Assault with Intent, etc. 20. Other Crimes against Property with Violence	6,862 233 3	515 33	5,573 190 3	677 7	97
Class III—Crimes against property without violence Total	10,350	534	5,835	3,657	324
21. Theft	9,997 137	505 15	5,614 89	3,565 29	313
23. Breach of Trust and Embezzlement	140	1 12	88	39	-
24. Falsehood, Fraud and Wilful Imposition 26. Post Office Offences 27. Other Crimes against Property without Violence	53 21	1	24 19	22	6
Class IV—Malicious injuries to property Total	1,063	52	766	207	38
28. Fire-raising 29. Other Maliclous Injuries	336 727	15 37	263 503	52 155	6 32
Class V-Forgery and crimes against currency Total	17	4	12		1
30. Forgery and Uttering	17	4	12		1
Class VI—Other crimes not included above Total	190	61	115	12	2
33. Mobbing and Rioting . 34. Other Crimes against the State and Public Order	40 2	40			=
35. Crimes against Public Justice (perjury, bribery, etc.) 36. Indecent Exposure	103 39	17	76 35	8 4	2
37. Other Crimes	6	4	2		
Class VIIMiscellaneous offences Total	16,242	1,705	9,126	5,141	270
41. Betting, Gaming and Lotteries 42. Breach of the Peace, etc. 45. Children and Young Persons (Scotland) Acts	49 8,111	1,103	4,737	17 2,167	104
47. Contempt of Court	4 7	6	1	2	=
48. Cruelty to Animals 50. Dogs, Offences in relation to	36 11	<u></u>	27 3	5 7	4
50. Dogs, Offences in relation to 51. Education Acts, Offences against 52. Employment of Children and Young Persons 53. Explosives, Offences in relation to 54. Electron Jan. Offence and Children and Children and Children	618	1	618	=	=
	338 31	88 10	124 9	118	8 3
55. Furious and Reckless Driving, Offences in relation to 56. Game Laws, Offences against	11 5	6	ī	1 4	=
57. Harbour Acts, etc.				5	
59-61. Intoxicating Liquor Laws, Offences against	554	32	314	184	24
66. Merchant Shipping Acts (other than class I) 68. Parks, etc., Offences in relation to 71. Police Acts, Bye-Laws, Regulations, Offences against	35 1,032	= ==	13	22	=
72. Prevention of Crimes Act 73. Prostitution	1,032	13	626 6 1	384	-
75. Railways, Offences in relation to 77. Revenue and Excise Laws, Offences against	112 15	3 9	84 3	23 3	2
78. Bicycles, Offences in relation to 81. Obstruction and Nuisances 82. Taking Motor Vehicle without consent of owner	173 1,114 470	2 4 192	55 393 256	114 717 22	2
83. Stage and Hackney Carriage Regulations	35 131	-	21 87		1 3
85. Vagrancy and Tresspass Acts, Offences against 87. Wild Birds Protection Acts, Offences against 88. Wiroless Telegraphy Acts, 1949-1967	131 15 2	1 - 1	87 9	13 40 6	3
89. Other Offeness	149 2,741	63	59	89	100
300-325. Offences relating to Motor Vehicles	439	167	1,494	1,076	108
Commission of the state of the		. AU/		117	. 4

(1) Additionally 708 persons aged 16 and 17 were referred to reporter.

Table 20
Children against whom proceedings taken in all courts, children referred to reporter, and children warned etc.

Analysis by sex and age

									Sex	and ag	e of chi	ldren							
		То	tal	\   	3		9	1	0	1	1	1:	2	1	3	1	4	1	15
68		M.	F.	M.	F.	M.	F.	М,	F.	М.	F.	M.	F.	M.	F.	M.	F.	M.	F.
•	Proceedings taken in all courts	3,011	181	4	2	5		8	1	25		78	6	216	19	657	41	2,018	112
	Referred to reporter	19,975	2,201	335	26	664	61	1,090	91	1,477	109	2,272	218	3,345	405	5,101	659	5,691	632
	Police warning	7,670	2,154	239	19	411	55	579	94	778	149	996	276	1,365	444	1,647	624	1,655	493
	Children dealt with under the juvenile liaison scheme	565	175	31	4	45	8	52	19	57	14	96	31	89	46	89	37	106	16
	Total	31,221	4,711	609	51	1,125	124	1,729	205	2,337	272	3,442	531	5,015	914	7,494	1,361	9,470	1,253

Table. 21

Offences relating to motor vehicles—Results of proceedings together with the number of persons proceeded against for these offences

		by s	4.0	ţţ.	É			made		harges C		: d or fou	nd guilt	у			Driv lice		imposed
		alt with varning	for which ags were ten	ot brought rial	arges withdrawn or dismissed			on or of guilt		ent	Fi	ned	po	50	a te	Insanity	tion	ant iron	fines im
70	Crime or Offence	Persons dealt with I written warnings	Offences for y proceedings taken	Charges not br	Charges w	Total	Absolute discharge	Probation Order	Total	Imprisonment	Not more than £5	Over £5	Admonished	Otherwise disposed of	No separate penalty recorded	Inse	Disqualification	Endorsement without disqualification	mAmount of f
	3/2. Culpable Eomicide while driving or in charge of a motor vehicle		11	1	3	7	_	:	7	3		3		1			5	1	130
	<ul> <li>17/16. Causing Death by Driving Motor Vehicle Recklessly or Carelessly</li> <li>71/8 Police Acts etc.—Motor Vehicle Parking Offences</li> <li>300. Driving Recklessly; Careless Driving, etc.</li> <li>301. Driving Motor Vehicle when unfit to drive</li> </ul>	1 209 46	57 7,103 15,032	3 59 266	13 125 1,157	41 6,919 13,609	— 23 25	 19	41 6,896 13,565	9 42	6,376 969	28 171 11,514	332 751	$\frac{3}{47}$	17 242		33 1,159	8 5 11,346	3,347 19,241 185,643
	through Drink or Dringe	_	2,081	15	114	1,952		8	1,944	67	2	1,817	19	16	23		1,902	32	62,338
	302. In Charge of, but not Driving a Motor Vehicle while unfit to Drive through Drink or Drugs. 303. Exceeding Speed Limit—Built-up Areas. 304. Exceeding Speed Limit outside Built-up Areas.	419 4		7 121 12	38 74 18	287 28,759 1,502	19 4	<u>_1</u>	286 28,740 1,498	3 1	1 13,998 497	274 13,837 956	833 40	1 1	3 70 4		198 347 43	84 27,136 1,427	8,247 191,957 13,157
	305. Driver's neglect of Traffic Directions (other than Pedestrian Crossings) 306. Contravention by Drivers of Pedestrian Crossing	108	6,780	80	392	6,308	75		6,233	. 2	2,799	2,782	586	5	59		68	4,069	40,305
	Regulations 307. Failing to Stop after Accident or to Report	53	1,426	10	38	1,378	22		1,356	-	703	574	75		4	-	8	898	8,035
	Accident, to give name etc., or to produce Certificate of Insurance 308. Parking Offences (except Sec. 42 of RTRA 1967) 309. Parking Offences under Sec. 42 of RTRA 1967 310. Using Vehicle without Test Certificate 311. Motorway Traffic Offences	4 28 — 102 5	3,177 1,154 1,467 5,332 232	87 31 82 4	486 38 •34 179 1	2,604 1,085 1,433 5,071 227	12 11 5 31 1	2 - 2	2,590 1,074 1,428 5,038 226	21	521 949 1,382 3,115 125	1,539 53 5 466 47	344 71 41 1,208 52	13 - 11	152 1 238 2		458 1 11	1,372 19 2 162 38	3 792 3.364

312. Clearway Offences 313. Driving while Disqualified 314. Driving without a Licence	3 4 30	480 2,021 4,987	25 82 58 206	5 84 144	4,760	1 2 22 19 36	32 11	4,727	496 6	425 75 2,218	10 751 1,341	39 169 785 666	201 47 18 276	186 330	<u> </u>	1,227 578 761	282 1,955	1,236 27,292 25,627
315. Other Driving Licence Offences	32	5,762 12,446	58	137	5,567 11,655	19	4	5,544 11,567	2 280	2,218 2,356 1,750	2,229 6,921	666 1,517	18	273 823	-	761 3,509	3,587 5,922	35,871 106,860
316. Failure to insure against Third Party Alsks 317. Other Offences in connection with insurance	\ °		200		[ ]	30	32			1 1				1		3,309	1	}
against Third Party Risks	3	121	4	12	105	1		104	_	51	19	18	_	16	-	2	12	474
318. Offences in connection with Insurance, Registra- tion or Identification Mark (other than																		
Illumination)	17	1,131 4,753	27 151	66	1,038	3	_	1,035	1	534 3,054 5,922 685	200	268 762	_	32 229 384	-	8	82	4,233
319. Offences in connection with Lighting	122 260	4,753 14,151	151	130	4,472 13,513	25 113		4,447 13,399		3,054	401 5,275	762 1,814	1	229		11 216	129 6,355	13,832 87,610
321 Records of Work Offences	33	1,238	211 20	60	1,158	113		1,151	_	685	281	179		507		1	7	5,862
322. Other Offences relating to Motor Vehicles not		Ť													ĺ			
included in above headings or recorded else- where	38	2,528	84	239	2,205	32	2	2,171	11	804	783	437	18	118	l _	71	254	15,101
323. Driving a motor vehicle when the proportion of		· ·	Í						ĺ									
alcohol in the blood exceeds the prescribed limit 324. In charge of, but not driving a motor vehicle when	2	9,666	43	129	9,494	3	11	9,480	134	40	9,001	64	20	221	_	9,283	63	286,552
the proportion of alcohol in the blood exceeds	[		· [								,							}
the prescribed limit	-	104	2	5	97			97	_		94	2	1	_		72	23	2,800
325. Failing to take a breath test; failing to provide blood or urine specimen	2	966	25	115	826		2	824	20	44	614	104	5	37	! _	508	61	16,872
							<del></del> _											
Total of Offences	-	135024	1,716	4,847	128459	492	147	127820	1,099	49,395	61,986	11,182	688	3,470	2	20,480	65,333	1,213,150
Total of Persons	1,533	102388	1,047	2.192	99,149	405	51	98,693	595	39,066	52,348	5,358	299	1,027		16,358	53,462	}
	-		, , , ,		,							,						1
		1	1												1			

71

Table 22

Offences relating to motor vehicles—Number of offences in police areas in which proceedings were taken together with the total number of persons concerned

			Counties	of Cities		
Crime or offence	All Arcas	Total	Abenden	Dundee	Edinburgh	Glasgow
3/2. Culpable Homicide while driving or in charge of						
a Motor Vehicle 17/16. Causing Death by Driving Motor Vehicle Recklessly or Carelessly	11	3	_			3
71/8, Police Acts, etc. — Motor Vehicle Parking	57	3		_	1	2
Offences 300. Driving Recklessly; Careless Driving, etc.	7,103 15,032	3,826 4,674	58 706	10 385	2,853 1,275	905 2,308
<ul> <li>301. Driving Motor Vehicle when Unfit to Drive through Drink or Drugs</li> <li>302. In Charge of, but not Driving a Motor Vehicle</li> </ul>	2,031	1,267	22	3	63	1,179
while Unfit to Drive 303. Exceeding Speed Limit in Built-up Areas 304. Exceeding Speed Limit outside Built-up Areas 305. Driver's Neglect of Traffic Directions (other than	332 28,954 1,532	186 8,787 102	671 1	1,152 100	38 3,824 —	143 3,140 1
Pedestrian Crossings) 306. Contravention by Drivers of Pedestrian Crossing	6,780	4,652	242	126	1,049	3,235
Regulations 307. Failing to Stop after Accident or to Report	1,426	821	69		122	630
Accident, to Give Name, etc., or to Produce Certificate of Insurance 308. Other Parking Offences under the R.T.As. 309. Parking Offences under Sec. 42 of R.T.R.A. 1967 310. Using Vehicle without Test Certificate 311. Motorway Traffic Offences 312. Clearway Offences 313. Driving while Disqualified 314. Driving without a Licence 315. Other Driving Licence Offences 316. Failure to Insure Against Third Party Risks	3,177 1,154 4,467 5,332 232 480 2,021 4,987 5,762 12,446	1,457 762 1,383 1,975 34 357 816 1,671 1,797 4,640	160 485 ———————————————————————————————————	109 66 227 6 49 170 270 439	762 211 195 722 — 207 464 818 1,257	426 1,188 913 34 351 493 882 593 2,576
<ul> <li>317. Other Offences in Connection with Insurance against Third Party Risks</li> <li>318. Offences in Connection with Insurance, Registra-</li> </ul>	121	4	1	-	_	3
tion or Identification Mark (other than Illumination) 319. Offences in Connection with Lighting 320. Const. and Use Regs. (other than Lightine) 321. Records of Work Offences 322.(4) Other Offences relating to Motor Vehicles not	1,131 4,753 14,151 1,238	354 1,340 3,843 81	68 45 364 22	55 651 586 26	64 156 718 11	167 488 2,175 22
included in above Headings or Recorded elsewhere	2,528	877	14	87	171	605
<ul><li>323. Driving a motor vehicle when the proportion of alcohol in the blood exceeds the prescribed limit</li><li>324. In charge of, but not driving a motor vehicle</li></ul>	9,666	2,617	379	419	691	1,128
when the proportion of alcohol in the blood exceeds the prescribed limit	104	47	20	13	5	9
325. Failing to take a breath test; failing to provide blood or urine specimen	966	292	30	38	91	133
Total of Offences :	135,024	48,668	4,179	4,989	15,768	23,732
Total of Persons	102,388	36,948	3,329	4,037	12,201	17,381

⁽¹⁾ Excludes 140,459 fixed penalty notices issued in Scotland under the Fixed Penalty (Areas) (Scotland) Orders.

Table 22 continued.

#### Offences relating to motor vehicles-Number of offences in police areas in which

			C.	untian			
				ounties  -	<del></del>		
Crime or Offence	Total	Angus	Argyll	Ayr	Berwick Roxburgh and Selkirk	Dumfries & Galloway	Dunbarton
3/2. Culpable Homicide while Driving or in Charge of a Motor Vehicle 17/16. Causing Death by Driving Motor Vehicle Recklessly or Carelessly 71/8 Police Acts, etc.—Motor Vehicle Parking Offences 300. Driving Recklessly; Careless Driving, etc. 301. Driving Motor Vehicle when unfit to Drive	8 54 3,277 10,358 814	  2 264 3	1  105 433 22	 8 799 819	2 178 519 6	 2 317 434 26	1 81 533 23
through Drink or Drugs 302. In Charge of, but not Driving, a Motor Vehicle while unfit to Drive through Drink or Drugs 303 Exceeding Speed Limit in Built-up Areas 304. Exceeding Speed Limit outside Built-up Areas	146 20,167 1,430		12 227 24	1,988 2,988 2	558 139	2 698 269	12 1,341 358
<ul> <li>305. Driver's Neglect of Traffic Directions (other than Pedestrian Crossings)</li> <li>306. Contravention by Drivers of Pedestrian Crossing</li> </ul>	2,128	118	12	174	70	102	59
Regulations	605	28	10	45	21	34	66
Accident, to give Name, etc., or to Produce Certificate of Insurance 308 Parking Offences (except Sec. 42 of R.T.R.A. 1967) 309. Parking Offences under Sec. 42 of R.T.R.A. 1967 310. Using Vehicle without Test Certificate 311. Motorway Traffic Offences 312. Clearway Offences 313. Driving while Disquaifiled 314. Driving without a Licence 315. Other Driving Licence Offences 316. Failure to insure against Third Party Risks	1,720 392 84 3,357 198 123 1,205 3,316 3,965 7,806	31 143 — 82 — 26 72 86 204	47 28 101 — 30 89 83 222	177 ———————————————————————————————————	39 2 97 — 32 101 105 174	104 ————————————————————————————————————	62 129 ——————————————————————————————————
317 Other Offences in connection with Insurance against Third Party Risks 318 Offences in connection with Insurance, Registration or Identification Mark (other than	117	_	14	1	6	41	2
Illumination) 319. Offences in Connection with Lighting 320. Const. and Use Regs. (other than Lighting) 321. Records of Work Offences 322. Other Offences relating to Motor Vehicles not	777 3,413 10,308 1,157	3 12 258 16	11 59 295 58	40 155 508 10	21 456 311 168	131 450 1,539 446	25 26 334 20
included in above Headings or Recorded	1,651	53	52	41	62	254	26
323. Driving a motor vehicle when the proportion of alcohol in the blood exceeds the prescribed limit 324. In charge of, but not driving a motor vehicle when	7,049	213	263	226	155	292	454
the proportion of alcohol in the blood exceeds the prescribed limit  325. Failing to take a breath test; failing to provide blood or urine specimen	57	4 19	33	1 46	1 12	20	37
Total of Offences	86,356	1,926	2,233	6,227	3,236	6,640	4,358
Total of Persons	65,440	1,517	1,557	4,487	2,684	4,317	3,638

Table 22 continued.

#### proceedings were taken together with the total number of persons concerned—contd.

					Counties-	-continued				
Ę.		Inverness	Lanark	Lothians & Peebles	Northern (¹)	Perth and Kinross	Renfrew and Bute	Ross and Sutherland	Scortish N. Eastern Counties(*)	Stirling and Clack- mannan
			1				4	2		
	4	1	10	6	1	3	5		7	4
	118 780	172 558	184 1,551	422 571	52 154	58 998	323 747	9 347	384 1,098	73 352
	9	151	118	18	6	9	125	22	28	56
	920 23	1 134 9	28 1,964 56	2,259 7	207 2	605 58	38 5,619 19	6 151 3	1,155 219	2,276 17
	144	38	333	182	10	217	297	25	. 207	140
	73	13	109	29		2	89		57	29
	129 76 	83 1 1 124 	268 2 3 666 37 35 170 545 452 1,245	127 89 68 408 50 107 348 459 840	41 3 26 — 23 39 71 71	101 5 12 26 30 57 176 136 358	178 18 274 61 124 316 332 699	37 2 60 	204 19 ———————————————————————————————————	92 4 282 12 17 55 242 196 504
	20	7 .	1	_	1	-	4	_	20	-
	34 146 884 28	5 45 164 6	170 380 1,227 40	10 391 1,211 40	5 138 254	78 156 641 85	163 706 928 41	16 62 230 9	46 105 777 174	19 126 747 16
	99	14	287	225	24	141	161	49	46	117
	745	162	1,206	623	141	324	786	412	712	335
	5	· 1	4	2	_	14	1	2	14	4
	55	17	122	61	19	19	79	48	60	27
6,	,425	2,370	11,214	8,558	1,288	4,311	12,137	1,957	7,523	5,953
4,	,572	1,677	8,163	6,833	850	3,289	10,133	1,358	5,470	4,895

⁽¹⁾ See footnote (1) on page 38. (2) See footnote (2) on page 38.

Table 23

Offences relating to motor vehicles—Particulars of disqualification for holding or obtaining driving licences

					Period of	disqualificat	ion			
Offence	Total	Up to 6 months	Over 6 months and up to 1 year	Over 1 year and up to 2 years	Over 2 years and up to 3 years	Over 3 years and up to 4 years	Over 4 years and up to 5 years	Over 5 years	Life	Until driving test is passed
3/2. Culpable Homicide while Driving or in Charge of a Motor Vehicle . 17/16. Causing Death by Driving Motor Vehicle Recklessly or	5	1	_	3		_	1	-	_	_
Carelessly 300. Driving Recklessly; Careless Driving, etc. 301. Driving Motor Vehicle when unfit to Drive through Drink or	33 1,159	411	258	205	10 90	32 32	6 35	6 26	<u></u>	101
Drugs 302. In charge of, but not Driving a Motor Vehicle while unfit to Drive	1,902	15	846	627	205	78	79	50	1	1
through Drink or Drugs 303. Exceeding Speed Limit in Built-up Areas 304. Exceeding Speed Limit Outside Built-up Areas 305. Driver's Neelect of Traffic Directions (other than Pedestrian	198 347 43	60 301 41	79 28 2	36 4 —	18 8 —	2 2	2 3	1 1 —	=	=
Crossings) 306. Contravention by Drivers of Pedestrian Crossing Regulations	68 8	39 8	14	8	4	3	- =	_	_	=
307. Failing to Stop after Accident or to Report Accident, to give Name, etc., or to Produce Certificate of Insurance 308. Parking Offences	458 1	221	131	57	28	_6	11	3	_	1
310. Using Vehicle without Test Certificate 313. Driving while Disqualified 314. Driving without a Licence 315. Other Driving Licence Offences 316. Failure to insure against Third Party Risks 317. Other Offences in connection with Insurance against Third	11 1,227 578 761 3,509	59 252 471 1,571	1 161 169 180 972	3 264 99 66 502	294 30 27 214	67 18 4 42	1 211 9 12 126	160 1 77	10 - 4	$\frac{1}{1}$
Party Risks	2	2	-	· ·			_	_		_
318. Offences in connection with Insurance, Registration or Identification Mark (Other than Illumination) 319. Offences in Connection with Lighting 320. Construction and Use Regulations (other than Lighting) 321. Records of Work Offences 322. Other Offences relating to Motor Vehicles not included in above	8 11 216 1	5 5 145 1	2 4 49 —	1 1 15	1 4	<u>-</u> 1	<u>-</u> 1	- <del>-</del> 1	=	=
Headings or Recorded Elsewhere  323. Driving a motor vehicle when the proportion of alcohol in the	71	25	21	14	4	2	4	1		j . —
blood exceeds the prescribed limit  324. In charge of, but not driving a motor vehicle when the proportion	9,283	34	5,233	2,774	749	194	184	109	4	2
of alcohol in the blood exceeds the prescribed limit  325. Failing to take a breath test; failing to provide blood or urine	72	19	34	14	4	_	-	1		-
specimen	508	23	246	145	51	18	17	7	1	_
Total	20,480	3,716	8,431	4,844	1,741	473	702	444	21	108

^{*} In addition 576 persons included in columns 2-8 were also ordered to pass the driving test.

Table 24
Offences relating to motor vehicles

Number of applications for removal of disqualification for holding or obtaining driving licences (Sec. 106, Road Traffic Act, 1960) as amended by Sec. 6 Road Traffic Act 1962

					Revised period o	f disqualification	
77	Period of original disqualification	Number of applications	Number of successful applications	Over 2 years and up to 3 years	Over 3 years and up to 4 years	Over 4 years and up to 5 years	Over 5 years
	Over 2 years and up to 3 years Over 3 years and up to 4 years Over 4 years and up to 5 years Over 5 years Life	355 168 220 165	237 113 129 107	237 96 53 3	17 57 20	— 19 20 —	- 64 1

Table 25

Persons concerned in criminal proceedings who were admitted to hospital or placed under guardianship under Part V of the Mental Health (Scotland) Act 1960

		_	Acquit-		n bar of			A	ge an	d sex		1		Н	ospital o	or			Ag	e an	d sex		1		Ту	pe of dis	order
	Crimes and offences	Insane in bar of trial	account of insan-			8	-13	14-	16	17	-20	21 ov	and er	order	(sec. 55()	တ်က	8-	13	14-	16	17	-20	21		Mental	Mental	Mental illness and
		(sec. 63 (1))	ity (sec. 63 (2))	No restric- tion	Restric- tion imposed	M.	F.	M.	F.	М,	F.	м.	F.	No restric- tion	Restric- tion im- posed	Guard- ianship order	M.	F	М	F.	M.	F	M.	F.	illness	defi- ciency	Mental defi- ciency
	Murder     Culpable Homicide     Assaults     Curel and Unnatural Treat-	1*	=	<u>-</u>	=	=	=	 1	1	<u>-</u>	=	1* 1 7	<u>-</u>			1	=	=	Ξ	=	<u>_</u>	- - 1	 -9	<u>-</u>	 13	=	= 1
	ment of Children  9. Incest 10. Unnatural Crimes	=	=	1	=			=	-	=	=	=	1	<u>-</u>	<u>-</u>		=		=	$\equiv$		$\equiv$	$\begin{bmatrix} -1 \\ 1 \\ 2 \end{bmatrix}$	=	<u>-</u>	=	1
	11. Rape 12. Assaults with intent to Ravish 13. Indecent Assault		1	=	=	=	=	=	_		=	1		2 3	1 	=	=		=	=	1 1	=	1 1 2	=	1	î 1 2	=
78	14. Lewd and Libidinous Prac- tices towards Children 15. Procuration and other Offences	_	_	3	_	-	-	-			-	3	-	7	3	_	_	-		_	2	-	8	-	2	8	_
-	against the Criminal Law Amendment Act 16. Bigamy 17. Other Crimes against the	=	=	=	, =	=	=	=	=	=	=	=	_	1 1	=	_	_	=	_	=	_	=	1	=	<u></u>	1_	=
	Person	1 1	=	1 6	=			=	=	<u>-</u>		2 4	<u>_</u>	. 1 . 9 7	<u></u>	11	=	_	=	<u>1</u>	2 3	- <u>2</u> 1	1 4 1	1 2	1 5 7	4	1
	24. Falsehood, Fraud and Wilful Imposition 28. Fire-Raising 29. Other Malicious Injuries 35. Crimes against Public Justice 36. Indecent Exposure			$\frac{1}{\frac{1}{3}}$	=	=		_ 	1111	<u>-</u> <u>-</u> 1		$\frac{1}{\frac{1}{2}}$	=	5 5 2 3 4	=		1111	1111	1 - -		_ _ 1 1		4 4 2 2 3	<u>-1</u>	5 4 2 1 3	- 1 - 1	_ _ _ 2
	37. Other Crimes 42. Breach of the Peace, etc. 71. Police Acts, Bye-laws and Regulations	=	=	35 2	_	_	_	=	_	1 _	_ _	28 2	_6 	19	_	=		_	_	1 -	_	2	15	2	15	4	_ _
	85. Vagrancy and Trespass Acts . 89. Other Offences . 90. Malicious mischief .	=	=	$\frac{1}{1}$	=	=	=	=	=	=	=	$\frac{1}{1}$	$\equiv$		=		=		_		<u>_</u>	=	<u>-</u>	2	1 2	1	=
	Total	4	1	66	_	_	_	f	-	5	_	56	9	88	8		_	-	1	2	14	6	63	10	65	25	6

⁽¹⁾ Includes 10 orders made without conviction or finding of guilt (sec. 55(3)).

*This person was subsequently	dealt with and found	guilty of culpable homicide.
-------------------------------	----------------------	------------------------------

		÷
_		
ddy		
eals		
Appeals and Bills of Su		
В		
lls		
of S		
 =		

(4) When appeal is against conviction.
(2) When appeal is against sentence.

		Appeals and Bills of Suspension to the High Court of Justiciary	Judicial Statistics
Sheriff	a	High C	ics
Burgh	ourt of origi	ourt of J	
Burgh Justice	Court of original disposal	usticiary	
Total			

Printed in Scotland for Her Majesty's Stationery Office by J. & G. Innes Ltd., Cupar. Dd. 958672/3376, K13. 7/74.	Total	3. Acquittals appealed against a. Judgement Affirmed . b. Judgement Roversed .	Total	1. Total number of appeals heard by High Court of Justiciary 2. Convictions appealed against:
Majesty's	•	nst:		als heard by H against: lered Affirmed Decreased hed and other Affirmed Outsided Decreased
Stationery	•			ligh Court of Justiciary
Office by	•	• •	٠	of Justicia
J. & G.	•		•	nry
innes Ltd., (	15	123 123	153	Sheriff 168 95 1 28
Cupar, Dd,	2	1	22	Burgh 24
958672/3376	1	<b></b>	7	Justice of Peace 2
5, K13. 7/7	18	14	176	Total 194 109 31 31 35

Table 27

	=		10										~	٠.,	_				£12				1
	5	ņ	9. An b.	-			9	3			,	7 E	.0	7. T	٠ ک	٠. ح	_	4. U	A	.2	A		
	ases		SHO	9									ŭ.	otal	ppe	ppe	G	Dispo	ppli	ppli	ppli		
	refe	1crif	heals an High C	OHY.			S				S		Вe	dďs	als b	ıls o	rant	sposal of a Refused	catic	catic	catic		
	errec	heriff Co	peals and appli High Court Sheriff Court	500			Sentence	3			Sentence	Conviction	of a	cals	Š	ngu	č	E E	¥	n Pl	n fo		
	bу	Sheriff Court sentence	를 꾸를	Ž	<u>.</u>		ខ្លួ	3	_		õ	2 2	Outcome of appeal	hear	iti	estic	•	plic	ard	and	rles		
	Secr	_	· · tic	user			Ξį	3	Ε	Ξ		₫.	=	d by	cate	nof	•	. tior	ξ	onec	(Ye t		
	ctar	, avid	Appeals and applications from a. High Court	Conviction Character :	De	Incr	Gr.	Š	In Car	Qua D	E C	3.		7. Total appeals heard by Court	f Jo	Lay		ક	3. Application heard by Court	or	1. Application for leave to appeal		Ī
	y of	Conviction	B	Ī	Decreased	Increased	Unaltered	Decreased	increased	Quashed	lord	2		Ħ	udge	5. Appeals on question of Law alone		Disposal of applications heard :		lism	eal		
	10. Cases referred by Secretary of State	, but	• • •	•	ĉ.	Ď.	Sentence (i) Unaltered	2	. ۲	-	Э:	Ţ.		•	6. Appeals by Certificate of Judge of Trial	no	٠	• **	•	2. Application abandoned or dismissed	•		
			• :•				r	•			Unaltered (4) or Affirmed (4)	į.			[rial			•		Ţ	•		
		remitted					Total					2									•		
	•	-		•	•	•	. 00.8	;	•	•	ned	•		•	•	•	•	•	•	•	•		
	٠	. 5			٠		. 1201	ŗ.	•	•	3	•		•	•	•	•	•	•	•	•		
		ligh.					OUATERIOR SHORTINGO													٠			
		Court					ř	1.															
	•	· irt	• •	•	•	•	•	•	•	•	•	•		•	•	•	•	•	•	٠	•		_
		. or							•	٠	•	-		•		•	•		٠	•	• ;		
_										_		_										Ö	13
	i		105 405	N	,	l	1	1	1	1				38	!		u	83	98	67	165	nvic	
	ł	4	10.4	4	4.5	1	ı	1	I	1	4	0	•	00	i	00	0	œ	00	7	S	Conviction	
-																					-		Αp
																			_			Sentenco	Appeals against
	1	26	65	İ	l	Ì		23	1	N	1	1		25	1	I	25	8	134	112	246	once	age
_								_															inst
																						د	ŀ
	ı	30	269 269	24	4.5	١	l	23	1	N	4	6		63	1	00	55	177	232	179	411	Total	
	•	-		•					-														

Table 26

Judicial Statistics
Criminal Appeal (Scotland) Act, 1926—Number, Nature and Result of Appeals and Applications to the Ligh Court of Justiciary

79

# END