であっていたる

3

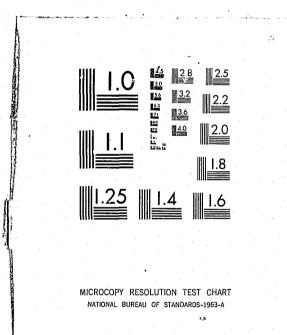
10

5

National Criminal Justice Reference Service



This microfiche was produced from documents received for inclusion in the NCJRS data base. Since NCJRS cannot exercise control over the physical condition of the documents submitted, the individual frame quality will vary. The resolution chart on this frame may be used to evaluate the document quality.



Microfilming procedures used to create this fiche comply with the standards set forth in 41CFR 101-11.504.

Points of view or opinions stated in this document are those of the author(s) and do not represent the official position or policies of the U. S. Department of Justice.

National Institute of Justice United States Department of Justice Washington, D. C. 20531

فالعرب والمراجع المراجع

DATE FILMED

2/23/82

The National Criminal Justice Reference Service

loan

EVALUATION OF NIGHT-VISION EQUIPMENT FOR LAW ENFORCEMENT APPLICATIONS

0

NCJRS, 955 L'ENFANT PLAZA WASHINGTON, D.C. 20024

and a fail of a state of the

U.S. Department of Justice National Institute of Justice

This document has been reproduced exactly as received from the person or organization originating it. Points of view or opinions stated in this document are those of the authors and do not necessarily represent the official position or policies of the National Institute of Justice.

Permission to reproduce this copyrighted material has been granted by

----Public Domain / LEAA

to the National Criminal Justice Reference Service (NCJRS).

Further reproduction outside of the NCJRS system requires permission of the copyright owner.

EVALUATION OF NIGHT-VISION EQUIPMENT FOR

LAW ENFORCEMENT APPLICATIONS

This project was supported by Grant No. NI-70-065-PG-5 awarded by the Law Enforcement Assistance Administration, U.S. Department of Justice, under the Omnibus Crime Control and Safe Streets Act of 1968, as amended. Points of view or opinions stated in this document are those of the author(s) and do not necessarily represent the official position or policies of the U.S. Department of Justice.

Prepared Under

Pilot Grant Award No. NI 70-065-PG-5

"Study of Techniques for Using Night Vision Equipment"

by

William F. Quinn

Chief of Police Newton Police Department Newton, Massachusetts



SUMMARY

This report presents the results of an engineering and operational analysis of the suitability of night-vision equipment for law enforcement applications. Most of the scopes evaluated are of military origin except one specifically designed for police application and are passive devices which operate on an electronic light intensification principle to present a visible presentation of a low-light-level target. On the basis of manufacturer's engineering specifications, field trials, simulated tactical missions, and equipment demonstrations by manufacturer's technical sales representatives, it is concluded that these devices, at their present stage of development, can play an important role as an aid in combatting crime. Considering the element of officer safety and the psychological advantage of surprise, plus ability to obtain photographic and videotaped evidence under the cover of darkness at a safe distance, these devices offer a definite advantage to law enforcement agencies as an aid to combatting crime during hours of darkness. The cost-effectiveness, however, must be directly related to the night-time criminal incident rate for any agency. In the area of search and rescue plus disaster recovery under night-time operations, cost-effectiveness can never be considered as a criteria.

ii

			•	
a de la composición d	Sum	mary		
		uur y		
	Te	t of		61.
	979		10	DIE
	L	INT	DOD	non
-	L	TNT	KUD	001
	h			n 7 1
	2.	PRI	NCT.	PLE
			1.1	
	3.	ANA	LYS	IS
		3.1	Eı	ngi
				-
		3.2	01	per
		3.3	F	le1
		CON	יד די	TO
	•	QÓIN	2700	1.0
			ר הדגר	• • • •
		APPI	LUNS	. X
		5. L.		
e de la Colorada. Notas	÷.,		÷.,	

8

E.

CITY OF NEWTON POLICE DEPARTMENT

TABLE OF CONTENTS

					Page No.
				e Service - An	
					ii
es and Figures				•	iv
LION		•			1
S OF OPERATION	1				11
AND EVALUATION	I	a e e e e e e e e e e e e e e e e e e e			13
neering Analys	is		•		13
ational Analys	is				17
d Analysis					32
N					39

42

Night-Vision Systems Cost Data

CITY OF NEWTON POLICE DEPARTMENT

i e i e m 지는 말을 한

LIST OF TABLES AND FIGURES

Table No.		Page No.		ß
1-1	Summary of Project Activities	10	£	
3-1	Manufacturer's Specifications for Large Tripod- Mounted Night-Vision Devices	14	T	
3-2	Manufacturer's Specifications for Hand-Held Night-Vision Devices	15	T.	
A-1 A-2 A-3	Astrophysics Owl Eye Model 50AT Cost Data Sylvania Model 221 Night Viewing Device Cost Data GOEC MK-505 & MK 202 Passive Night Vision System Cost Data	42 43 44		
Figure No.				
1-1	General Ordnance MF. 505 Passive Night Vision System	2		
1-2	General Ordnance MK 202 Passive Night Vision System	3		
1-3	Astrophysics Owl Eye Model 50AT LLL Viewing System	4		
1-4	Sylvania Model 221 Night Viewing Device	5		
1-5	Machlett Model 25-135 LLL Scope	6		
1-6	Astrophysics Owlette Model 60AT LLL Viewing System	7		
2-1	Principles of Operation	11		U
3.2-1	Sample Field Evaluation Form	19		
3.2-2	GOEC MK 202 Mounted on M-16 Rifle	22		
3.2-3	Biocular Viewer on Sylvania Model 221 Night Viewing Device	24		
3.2-4	Video Tape Camera on Astrophysics Owl Eye Model 50AT	27	13	<u>1</u>
3.2-5	35mm Camera on GOEC MK 505 Passive Night Vision System	28		
3.2-6	Sylvania Model 221 Viewing Device on Television Camera	29		ſ
3.2-7	35mm Camera on Astrophysics Owl Eye Model 50AT	30		
3_2-8	Night Vision Equipment Evaluated	31		D
	İv			

Figure No. (Cont'd) 3.3-1 Field 3.3-2 Field

.

3.3-3 Field 3.3-4 Field

CITY OF NEWTON POLICE DEPARTMENT

			Page No.
Test Astrophysics O	wl Eye using	50mm Lens	35
Test Astrophysics Or	wl Eye using	135mm Lens	36
Test Astrophysics O	wl Eye using	250mm Lens	37
Test Astrophysics Or	wl Eye using	500mm Lens	38

v

. . .

N

.

.


8


راي المراجعين المتراقط والم

ni in the second se
CITY OF NEWTON POLICE DEPARTMENT
1. INTRODUCTION
The City of Newton Police Department contracted the Analytic Sciences
Corporation (TASC) of Reading, Massachusetts, to provide professional servic
in connection with the technical aspects of the City's Pilot Grant Award No.
NI 70-065-PG-5 entitled, "Study of Techniques for Using Night-Vision
Equipment." Under the direction of the City of Newton's Police Chief
William F. Quinn and the Project Coordinator Timothy C. Coogan, an engineeri
and operational analysis of the suitability of low-light-level direct view
devices for law enforcement applications was investigated, based upon
examination and field trials of the following equipment:
General Ordnance Equipment Corporation: Star-Tron Mk 202 and MK 505 Passive Night-Vision Systems (on loan) Fig. 1-1 & 1-2
Astrophysics Research Corporation L ³ V Systems Division (formerly Aerojet-Delft): Owl Eye Model 50AT Low-Light- Level Viewing System (purchased) Fig. 1-3
Sylvania (General Telephone and Electronics): Model 221 Night-Viewing Device (on loan) Fig. 1-4
Machlett (Raytheon): Model 25-135 Low-Level Scope (on loan) Fig 1-5
Astrophysics Research Corporation L ³ V Systems Division Owlette Model 60AT (on loan) Fig. 1-6
This equipment is a selection from the new class of night-vision aids
for law enforcement. Unlike earlier electronic night-vision aids, these
scopes are passive devices, operating on an electronic light intensification
principle: weak light from the subject is gathered by a lens (as in a camer
converted into an electron beam and amplified, and finally converted back in
a light image of much greater brightness (10,000 to 50,000 times brighter th
the source). Depending on the particular device, the intensified image may
n (1915) se na militar en la completa de la complet La completa de la comp

INTRODUCTION

 \mathbf{N}^{\dagger}





- .·

1 2

Fig. 1-2 General Ordnance MK 202 Passive Night Vision System


6------


2.1

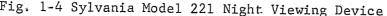





1












Fig. 1-6 Astrophysics Owlette Model 58AT LLL Viewing System

" 1

T FED : P

<u>CITY</u> OF NEWTON POLICE DEPARTMENT

be viewed directly on an image intensifier display tube, an eyepiece, a biocular viewer or indirectly by a camera, a movie camera, or remote television monitor. Inherent advantages of these low-light-level scopes include great range and resolution even at extremely low illumination (starlight); portability and low power requirements due to compact solid-state circuitry; compatibility with ordinary cameras and lenses including zoom lenses; and passivity, allowing discreet observation without risk of detection.

. The objective of this study was to evaluate this night-vision equipment in terms of its usefulness in law enforcement operations. This equipment has been evaluated relative to other night-vision aids and in addition, a comparative analysis has been made of the night scopes themselves. The evaluation, presented in the third section, consist of:

Engineering Analysis:

•

. A collection of pertinent manufacturer's specifications for each device under study, examining the data for accuracy, internal consistency, and operational requirements for police use.

. An independent evaluation of certain device characteristics, under static and dynamic target conditions and under various degrees of target and ambient illumination.

Operational Analysis:

. Field test evaluation.

. Tactical mission analysis; a definition of police situations where night scopes may be of use, outlining advantages and disadvantages in the performance of required tasks.

. Reliability, maintainability, human factors, and personnel training.

-8-

	C	ITY	OF	NEWTON	P
--	---	-----	----	--------	---

1

11

4

C

POLICE DEPARTMENT

Project activities included interviews with over fifty police detectives and undercover agents in Newton and several other Boston-area cities, and covered the subjects of surveillance, plainclothes operations, stake-out, unmarked vehicle patrol, and police requirements and responsibilities at the scene of on-going crimes. Field trials and simulated police missions were carried out over the year by a staff of six Newton police detectives. Members of the TASC technical staff spent three months of intensive field work with detectives, riding on detective patrol and observing police handling of burglaries, automobile theft, and many other calls for service. In addition, the Newton Police Department arranged for manufacturer's demonstrations, gathered device engineering specifications, monitored field trials, analyzed field evaluation forms and conducted briefings and debriefings of the police field-trial staff. A summary of project activities is presented in Table 1-1.

CITY OF NEWTON POLICE DEPARTMENT

TABLE 1 --- 1

	ACTIVITY	RESULTS
	Briefing of night detective patrol supervisor of study.	Supervisor prepared to take active role in personnel allocation and project implementations.
FAMILLAHTAYINDAG PLANNIDAG	 Examination and use of devices at station. Familiarization of detectives with device operation, capabilities, and general principles of operation. Technical correspondence Owl Eye Telephone correspondence with P. F. Le Fort, Marketing Vice President. Meeting at Reading, Mass., between The Analytic Sciences Corporation (Electrical Engineering and Instrumentation Specialists) with Astrophysics Research Corporation Chief Engineer R. E. Uehlin and P. F. Le Fort. Machlett Telephone correspondence with M. Jackson of Machlett - Laboratories. Sylvania Telephone and written exchange with D. J. Heckel, Product Manager Night Surveillance Equipment. GOEC Telephone and written correspondence with D. G. Simons, Group Sales Manager Smith & Wesson. 	Understanding of individual device capabilities and limitations. Tabulation and understanding of device characteris- tics and limitations.
	Use in simulated stake-outs.	Importance of adequate array of objective lenses.
	Field use by one detective team.	Assessment of limitations imposed by device weight and bulk and by well-lit environment.
OPERATION	Demonstration by Astrophysics Research Corporation and GOEC Lens selection Power supply and other accessories Camera accessories, special features General stake-out use Comparative tests Readings on resolution chart	Introduction of night scopes to larger cross-section of Newton Police Force under ideal equipment condi- tions. Further insight into engineering and oper- ational features.
	Experimentation with photography and video camera equipment.	Demonstrated ability to obtain photographic evidence.
1-34	Preliminary evaluation of training requirements.	Little formalized indoctrination required because of simplicity of operation.
PLANNING	Device classification by size as "hand-held" or "tripod-mounted".	Hand-held scopes to be evaluated in a <u>separate</u> program from tripod-mounted, due to <u>functional</u> implications of size, and separate applications.
NENT OF I	Field evaluation to be based on combination of subjective user reaction and limited simulated mission analysis.	Use of comparative crime incidence and clearance data as measure of device effectiveness statisti- cally infeasible and unreliable based on 9 months of use.
	Field trial program planned.	Field use evaluation forms designed.
	Project orientation presented to night detectives.	
	Field program and use of evaluation forms explained.	
OPERATIONS	Deployment of hand-held scopes by detective teams General surveillance from moving vehicle Examination of pedestrians and moving and fixed vehicles	Determination of field effectiveness of night scopes. Development of operational requirements of night
OPEI	 Surveillance of woods and parks Use inside darkened barn Use in lighted city areas Trials on foot in residential areas Surveillance of industrial park 	devices for police use.
. <u>p</u>		

-10-

CITY OF NEWTON POLICE DEPARTMENT 2.0 how this intensification is accomplished. Scene 1 Input Fiber Optic Fig. 2-1- Image Intensifier System Schematic Light reflected from the scene is imaged onto the face of the input fiber

<u>li</u>,

劉

M

Ш

1. Jak

PRINCIPLES OF OPERATION

Passive night viewing devices depend upon the light amplification capability of image intensifier tubes for their effective operation. Figure I illustrates

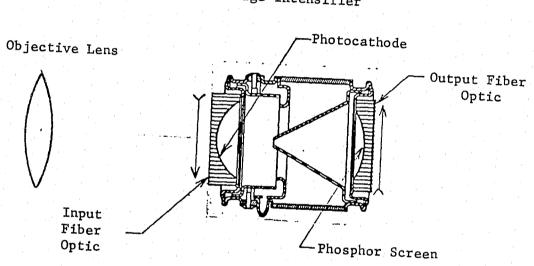


Image Intensifier

optic plate on the image intensifier. This optical image is then transferred by the fibers of the fiber optic plate to the interior concave surface where a high sensitivity photo cathode transforms the photon image into an electron

-11-

image, i.e., photoelectrons are released in direct proportion to the light intensity at each spatial point of the image. The photoelectrons are then accelerated and focused onto the phosphor screen of the output fiber optic plate by an electrostatic lens formed by the potential applied between the anode cone and the photocathode. As the electrons strike the phosphor, kinetic energy acquired from the accelerating voltage is transformed into radiant energy. The intensification factor depends on the accelerating voltage of the tube. If the voltage between the photocathode and the phosphor screen is 15,000 volts, the intensified image is typically 25 to 60 times brighter than the optical image formed on the sensitive surface at the input fiber optic plate. The output fiber optic plate transmits this amplified image from the curved phosphor surface to the flat output surface for direct viewing or coupling to another image tube or display tube.

An essential component of the image intensifier is the fiber optic faceplate at each end. They allow optimized photocathode curvature and a flat external surface and transmit light without any lateral spread. The input and output fiber optic plates are comprised of more than 10 million glass fibers per square inch. These fibers are light pipes with a core of high index glass and a jacket of low index glass. The fiber optics can transmit a picture from one surface to another with a resolution capability in excess of 80 lp/mm.

-12-

CITY OF NEWTON POLICE DEPARTMENT 3.

15

A standard reliable power supply is also an important feature to

the user. All of the devices are powered by standard, readily-available batteries which will provide adequate service (up to 50 hours of continuous operation) life for most police applications. In addition, the GOEC MK 505 & 202, OWL EYE and OWLETTE have adapters which allow powering from external batteries (car, helicopter, etc.). The OWL EYE is also powered on rechargeable nickel-cadmium batteries or from ordinary 110V line current.

ANALYSIS AND EVALUATION

In this section the methodology and observations of the engineering and operational analysis of the night-vision devices are presented.

3.1 Engineering Analysis

Tables 3.1-1 and 3.1-2 present a summary of the manufacturer's specifications for the tripod-mounted and hand-held night-vision scopes studied. These specifications give an indication of the suitability of the devices for police operations under various conditions. Analysis of these tables indicates that generally all six devices meet similar specifications, undoubtedly due to their common military ancestry.

The weight, length, and general bulk of a device are major determinants of its ease of use. The ASTROPHYSICS OWL EYE and the GOEC MK 505 (see Table 3.1-1) are large devices requiring a stable base such as a tripod for effective use; deployment in a cruiser or hand-held use are highly impractical. The Machlett, Sylvania, Astrophysics CWLETTE and the GOEC MK 202 (see Table 3 1-2), although equipped with tripod provisions, are all more satisfactory for hand-held or cruiser operation.

-13-

CITY OF NEWTON POLICE DEPARTMENT

TABLE 3.1 -- 1

S.

194

١

A

1 I

A

6.7

ł

١.

L

盾

Carlos -

Attraction

1

T

T 1.H

Constitution of the

A This quantum

MANUFACTURER'S SPECIFICATIONS FOR LARGE TRIPOD -- MOUNTED NIGHT -- VISION DEVICES

CHARACTERISTICS	ASTROPHYSICS OWL EYE Model 50 AT LLL VIEWING SYSTEM	GENERAL ORDNANCE MK 505 PASSIVE NIGHT VISION SYSTEM
Primary Usa	Direct View Device (DVD) 5* Diameter Picture Screen	Direct View Device (DVD) 4-2" Display Viewer 25 or 40 mm eyepieces optional
Other Uses 📍	Adapters available from manufacturer for TV and 35 mm camera	Adapters available from manufacturer for TV and 35 mm camera
Mount	Tripod, table, or any flat surface; Dashboard bracket available	Tripod
Weight	11.25 lbs. without objective lens or batteries	14 lbs. with Viewer and 135 mm lens
Length	19" without objective lens	17-3/8" without objective lens
Power Source	3 D-size cells (1.5 V ea.) Rechargeable nickel-cadmium battery, 22-24 hours life, indefinite life with charge 12 VDC external with adapter 110 VAC external with adapter	6.75 V Mercury Battery 50+ hour life
No. of Inten- sifier Stages	2 + Display Intensifier Tube	3
Light Amplification	15,000 X min spec, 20,000-24,000 typical '	45,000 X min spec, 48,000 average
Protection from Bright Light	 Diode sensor-automatic power supply shut off at 5 footcandles Regulated power supply when 1st stage photo-cathode current exceeds threshold, remaining stages off 	 Automatic brightness control Manually controlled field iris
Resolution (minimum)	Input on display tube: 130 lp/mm Output on 5" screen: 28 lp/mm (display system)	32 lp/mm minimum (tube only)
Objective Lens Mount	Quick release bayonet; adapters	Quick change breech lock; adapters available for Nikon, Pentax, Exacta, Cannon lenses
Standard Objective Lens Supplied	135 mm f/1.5 FOV 10.6° 50 mm š/1.4 FOV 30°	135 mm f/1.8
Objective Lens Availability	- light selection avail	lable from manufacturer
Temp. Range		-59°C to 68°C
Shock	MIL E 5400 C (Class 2)	Not available
Vibration		

CHARACTERISTIC	NODEL 25-135 LLL SCOPE	SYLVANIA HODEL 221 NIGHT VIEWING DEVICE	GENERAL ORDNANCE MK 202 PASSIVE NIGHT VISION SYSTEM	OVLETTE MODEL 60AT
	Direct View Device (DVD) Eyepiece	Direct View Device (DVD) Eyepiece; or optional biocular eyepiece	Direct View Device (DVD) 25 mm Eyepiece; 40 mm or biocular cyepiece optional	Direct View Device (D) 3" display tubo
Other Uses	Adapters available from manufacturer for TV and 35 mm camera	Adapters available from manufacturer for TV and 35 mm camera	Adapters available from manufacturer for TV and 35 mm camers	Adapter available for recording on film br T
Mount	Hand held (with trigger grip) or tripod	lland held (with trigger grlp) or tripod	Hand held (with trigger grip) tripod, or rifle horesight mount	Hand held (with trigger grip); tripod mount
Weight	4.5 lbs complete	7.5 lbs complete	0.5 lbs complete	optional 4 lbs complete
Longth	15"	8.5" without objective lens	$9-\frac{1}{2}$ " (11- $\frac{1}{2}$ " with standard lens)	12" with lens
Poker Source	6.75 % battery (Mailory TR-175 or Everendy E-1333) 30-65 hour life Spare burtery stores In handle	2 A-size cells (1.4 VDC) 25 hour life Spares store in handle (12 VDC external adapter to be available)	2 1.35 VDC morcury cells 45+ hour life 12, 24, 28, and 32 VDC external adapters to be available	Rechargeable Ni Cad (no replacement required). 20 hours continuous use without recharging.
No. of Inten- stifler Stages	3	3	3	2 stages of amplificatio and magnifier display
Light Amplification	30,000 X approx min	30,000 X min spec	32,000 X min spec 35,000 average	25,000 minimum
Protection From Dright Light Besolution	Automatic cutoff-limiting	 Automatic Brightness Control Manually controlled field iris 	 Automatic Brightness Control Manually controlled field iris 	 Automatic Brightness Control Manually controlled flare light cutoff
(minimum)	Not available from - munufacturer	Center 32 lp/mm; Edge 30 lp/mm (Tube Only)]5 lp/mm minimum (Tube Only)	35 lp/m +t-1
Nojective ens Nount	75 mm type thread (Pentax, etc.)	lo mm "C type"	Quick change breech lock; available for Nikon, Pentax, Exacta, Cannon lenses	(Complete display system) Quick release bayonet
tandard bjective eus Supplied	135 mm 1/2.8 adj. to F/22 FOV 103	75 mm f/1.4 adj. ro f/22 FOV 6.75°	87 mm 1/1.8	100 mm f/1.2 (light weight design)
bloctive Lons. Vaitability	Available from Optical Supply Computes	Excellent	Selection Available from Manufi	
mp. Ricige.	-51 6 10 521 6 -	-21° C to 68° C	-39° C to 68° C	
linck	750	756		-54° C to + 68° C Mil. E-5400 Class II
beat ion	1/8" double amplitude at 40 Hz	1/10" double amplitude from 10 to 35 Hz	Data Not Available	Mil, E-5400 Class II
			······	

-14-

1-

MANUFACTURER'S

=15-

Light amplification-versus-protection characteristics are a key

to the usefulness of a night scope in various environments. All low-lightlevel passive devices require at least starlight level to effectively operate unless supplemented with a covert lighting system. However, in a well-lit urban environment the danger lies in the opposite extreme where too much amplification can cause burn damage to the scope's sensitive amplification and display tubes. Thus, each manufacturer has taken measure to protect its device from light:

> Astrophysics has replaced one intensifier stage with the image intensifier display tube for greater visual accuity and definition, thus requiring lower overall amplification. The OWL EYE is protected by automatic cut-offs which will protect the scope when too much light enters its target field. It also utilizes a manual control for amplification, thus providing greater flexibility for the operator under a variety of conditions.

- GOEC relies on an Automatic Brightness Control (ABC) circuit which reduces device amplification as the <u>average</u> intensity of incident light is increased. In addition, a manuallycontrolled field iris is provided to block out bright light sources which may be near the desired target; this helps to prevent the ABC from reacting to a streetlamp or headlight which would preclude the observation of a nearby target hidden in shadow.
- Machlett uses an automatic cut-off to shut the device off when incident lighting is too great.
- Sylvania uses an Automatic Brightness Control (ABC) and a manually-controlled field iris.

The protective measures themselves can pose problems to the user by reacting to bright light and shutting the device off or reducing sensitivity to the point where the desired target is obliterated, especially with automatic brightness control; this topic will be discussed further in Section 3.2.

-16-

for its scope. biocular eyepiece. are very familiar.

1 Martines

The operational aspects of the night scopes were studied through a combination of field trials by officers of the Newton Detective Bureau, simulated tactical missions, and demonstrations at the Newton Police Headquarters by manufacturers' representatives.* Field trials included use by officers in moving and stationary vehicles as well as by officers on foot.

The optical lens system used with a night scope determines the range at which the target can be seen in detail. All of the devices evaluated use lenses with standard mounts, enabling the lenses to be changed readily. Except for Machlett, each of the manufacturers provides a selection of lenses for its scope.

Overall device resolution is a measure of the target detail which can be seen. While the resolution capability of all of the devices exceeds that of the human eye, for photographic and enlarging purposes resolution can be important, especially when detail must be captured for presentation as evidence in court. The definition and contrast of the OWL EYE was superior to the other devices due to the display tube as opposed to a monocular or biocular eyepiece.

The <u>durability</u> of a night scope is important for routine police use. The amplification and display tubes in each device have been built to meet or exceed military specifications for environmental extremes. A scope can withstand a considerable amount of physical abuse while it is stored inside the foam-lined case furnished by the manufacturer. When in operation all night-vision devices are similar in durability as compared to radar, breath analyzing equipment and photographic equipment of which the police are very familiar.

3.2 Operational Analysis

-17-

The trials were conducted both in winter on snow-covered terrain and in summer and over a broad range of lighting conditions. A sample of the field evaluation form is shown in Figure 3.2-1.

. . . .

A SALES

T

(Same and a

And the second second

Constant of

D

F

1

あるない

儞

郿.

M

T

*Each of the manufacturers was invited to give a demonstration of its respective equipment; Astrophysics and GOEC gave demonstrations.

-18-

Names:	Date:			
	Hours U	sed:	PM to	_рм
	Scope #		en an Antonio de Carlos Antonio de Carlos	
	Weather and Lighting:			
Clear			Bright Moon	
Cloudy			Partial Moon	
Raining			No Moon	
Foggy			Snow Cover	

Remarks:

:

Figure 3.2-1 Sample Field Evaluation Form

-19-

Based on preliminary use and extensive field interviews of police and

detective and undercover agents, a number of hypothetical missions were

developed as an experimental vehicle for operationally evaluating night scopes.

These missions are:

11

Mission A: Stake-Out from Building

When the probability is sufficiently high that criminal activity will occur at a specific place and time and especially when further evidence is needed against a suspected offender, a stake-out may be of value. Stake-out from a building using a night-vision device may provide vital evidence which may be impossible or highly inconvenient to acquire by conventional methods alone. The use of video tape and photographic equipment in conjunction with a night-vision device may permit the compilation of permanent visual records of the identity and actions of persons under surveillance.

Mission B: Stake-Out from an Unmarked Vehicle

In stake-out situations where use of an adjacent building to conceal police observers is impractical, an unmarked car or panel truck might be used as the point of observations. While similar in most respects to stake-out from a building, the limited working space within a vehicle imposes special requirements on a night-vision device.

Mission C: General Surveillance from Moving Patrol Vehicle

In the course of detective patrol it is the officer's responsibility to survey the areas within his sector for signs of suspicious or unusual activity. The night scope can be used to supplement vision, allowing a more thorough examination of dark doorways, buildings, parked vehicles, roofs, shrubbery, and semi-wooded fields and parks without alerting occupants of the target area to police presence. Unfamiliar parked vehicles may be identified without using spots or headlights. Sites of particularly frequent crime (for example, a given warehouse, construction site, etc.) can be approached with patrol car headlights unlighted. Detailed descriptions of suspicious persons can be more easily obtained.

Mission D: Response to Trouble Call

A trouble call involves potential danger related to the uncertainty of the presence and whereabouts of an armed and belligerent offender. For example, in answering a residential burglar-alarm call at night, the responding police officer may walk into a situation in which a desperate armed burglar is depending upon stealth and darkness to make his escape.

A night-vision device will allow the officer to quickly survey the building area, discover a hiding burglar, and determine whether he is armed. This information could give the officer a great advantage in evaluating the situation and quickly determining his safest course of action.

(controls)

I

Constant of

F1

town strategy

Police officers responding to trouble calls are frequently called upon to pursue fleeing suspects on foot in the dark. The pursuit terrain may consist of darkened alleyways, backyards, vacant lots, woodlands or swamps. The ability to spot a fleeing suspect nearly as well as in broad daylight would not only increase the chances of apprehension, but also provide increased safety to the pursuing officers.

In recent months police officers all over the nation have become targets of sniper-fire at night. A night-vision device can be used to spot a sniper concealed in the dark, pinpoint his location by detecting muzzle flash, and even obtain a videotape recording of his activities. Some devices can be used as night scopes on rifles to accurately return fire (as the devices were originally employed in military action). Although such incidents have been comparatively rare in police work, they are extremely dangerous to the police and the public. Fig. 3.2-2 shows a night viewing device mounted on a M-16.

of supplementary night-vision through use of a night scope depends largely

upon the following criteria:

2. Level of subject illumination

. Absolute level . Subject brightness vs. ambient brightness

3. Degree of unobtrusiveness needed

-20-

Mission E: Pursuit of Fleeing Suspects

Mission F: Location and Sighting of Snipers

In each of the above hypothesized missions, the actual need and worth

1. Quality of information desired from observation

. Presence of subject Activity of subject Identification of subject

4. Set-up time available


5. Range of viewing subject

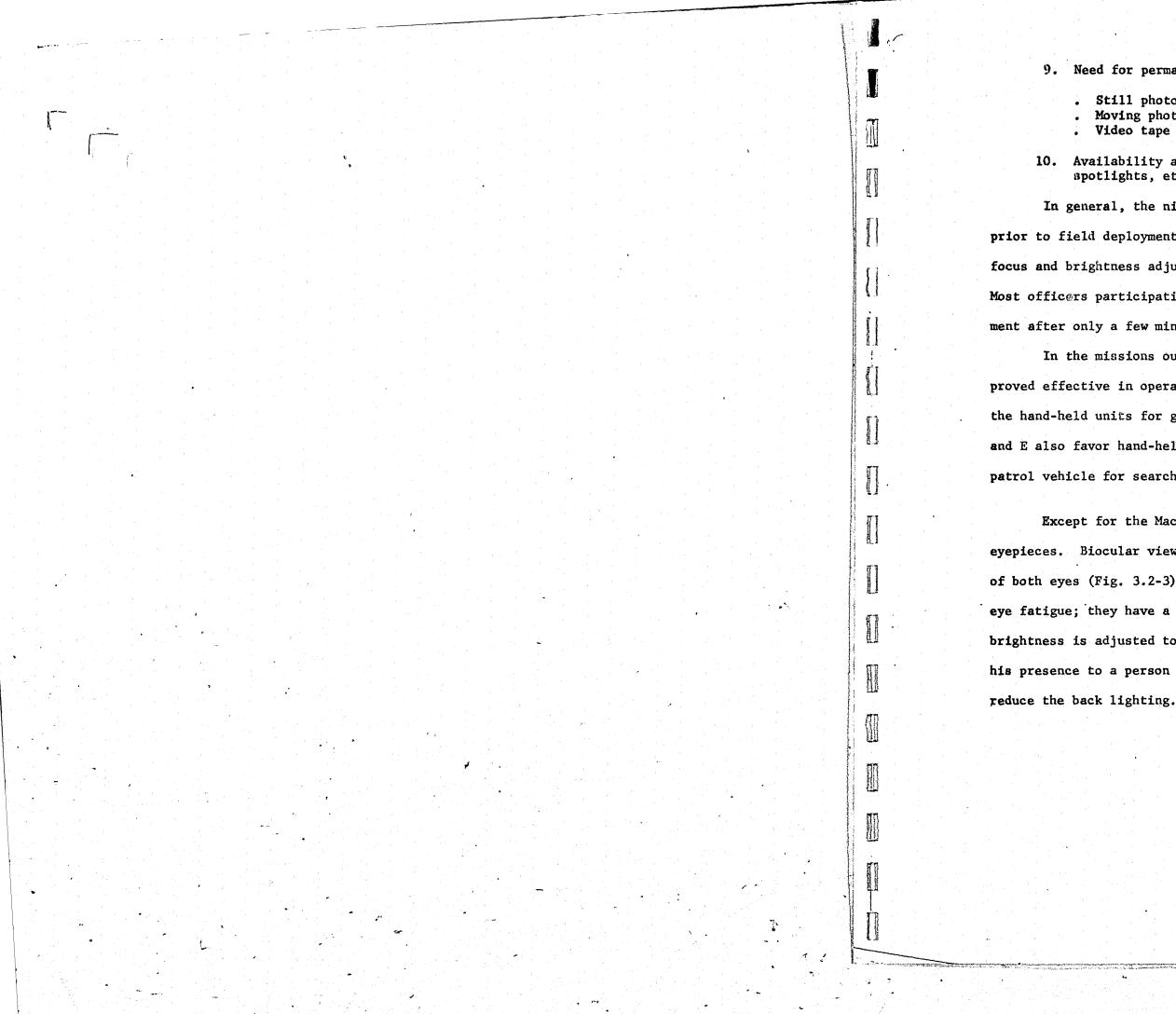
6. Type of observation point available, as dictated by the situation

7. Time span over which surveillance must be maintained.

8. Need for observer mobility

-21-





9. Need for permanent record

. Still photography Moving photography . Video tape

10. Availability and practicality of conventional aids (flashlights, spotlights, etc.)


In general, the night scopes require very little instruction or training prior to field deployment. The basic controls include an on-off switch and focus and brightness adjustments. Lens changes are basically straightforward. Most officers participating in the study felt comfortable with the equipment after only a few minutes instruction and practice.

In the missions outlined above, the direct view tripod-mounted devices proved effective in operations A, B and F. Mission C was best performed with the hand-held units for general surveillance in darkened areas. Missions D and E also favor hand-held devices, especially while viewing from a moving patrol vehicle for search and surveillance.

Except for the Machlett Model 25-135, all of the devices have biocular eyepieces. Biocular viewers have the inherent advantage of permitting the use of both eyes (Fig. 3.2-3) thereby increasing overall resolution and reducing eye fatigue; they have a potential disadvantage however in that if the scope brightness is adjusted too high, the viewer's face is illuminated, which may reveal his presence to a person being observed. The OWL EYE has accessories which

-23-





All officers who participated in the field trials complained of eye pain after using hand-held devices for only several minutes that were equipped with only a monocular eyepiece. Further, night vision equipment with monocular viewers caused the user's pupils to contract as in ordinary daylight, thus temporarily blinding him immediately after making observations with the

იკვლის გარების კა ირებელი კარების კარების კარების კარების გარებელი კიდიკილი და და არის არის არის არის რების კა და კარების კარებ

The OWL EYE is equipped with a 5" image intensifier display screen which proved the most suitable for group observations. This feature also permitted simultaneous recording with photographic and videotape (Fig. 3.2-4). This method of recording allows uninterrupted direct viewing with the camera in place on the OWL EYE. The GOEC STAR-TRON scopes have provisions for either monocular or biocular eyepieces. The biocular eyepieces of this equipment allows multiple viewing although not to the degree provided by the OWL EYE. The STAR-TRON method for photographic recording was accomplished by a hinged arrangement in which the direct view eyepiece is swung aside and the camera swung into its place (Fig. 3.2-5). This proved to be somewhat cumbersome and not too effective operationally due to the uncooperative motions of the suspect. The time lapse for replacing the eyepiece with the camera presented a loss of activity that could prove important in evidence gathering surveillance missions. The Sylvania Model 221 device is provided with both a monocular eyepiece and a biocular viewer. Photography, however, could be accomplished only through the removal of the eyepiece or viewer and insertion of a relay lens and photographic or videotape camera (Fig. 3.2-6). These operations are somewhat more time consuming than as required for the OWL EYE and GOEC MK 505. The Machlett Model 23-135 scope is also provided with a monocular eyepiece. The manufacturer further states that adapters for cameras are available although they were not tested during this project. Operation of the Owl Eve with a 35mm camera is shown in Figure 3.2-7.

-25-

The over-abundance of artificial light in urban environments poses several problems to users of the various scopes. First, is the problem of the protective cut-off feature in all the scopes except the Sylvania 221. In this respect the Machlett scope has the most severe problem, frequently shutting off at the approach of car headlights or when the lights come into view. The OWL EYE and GOEC devices also have this problem, but to a lesser degree. These scopes not only withstood greater exposure to light sources but when they did shut off their recovery time was rapid. Since the Sylvania scope is not protected by an automatic cut-off, the manufacturer cautions using the scope in a well-lit area. A state

Linearing

to the second


57

R'i


Ш

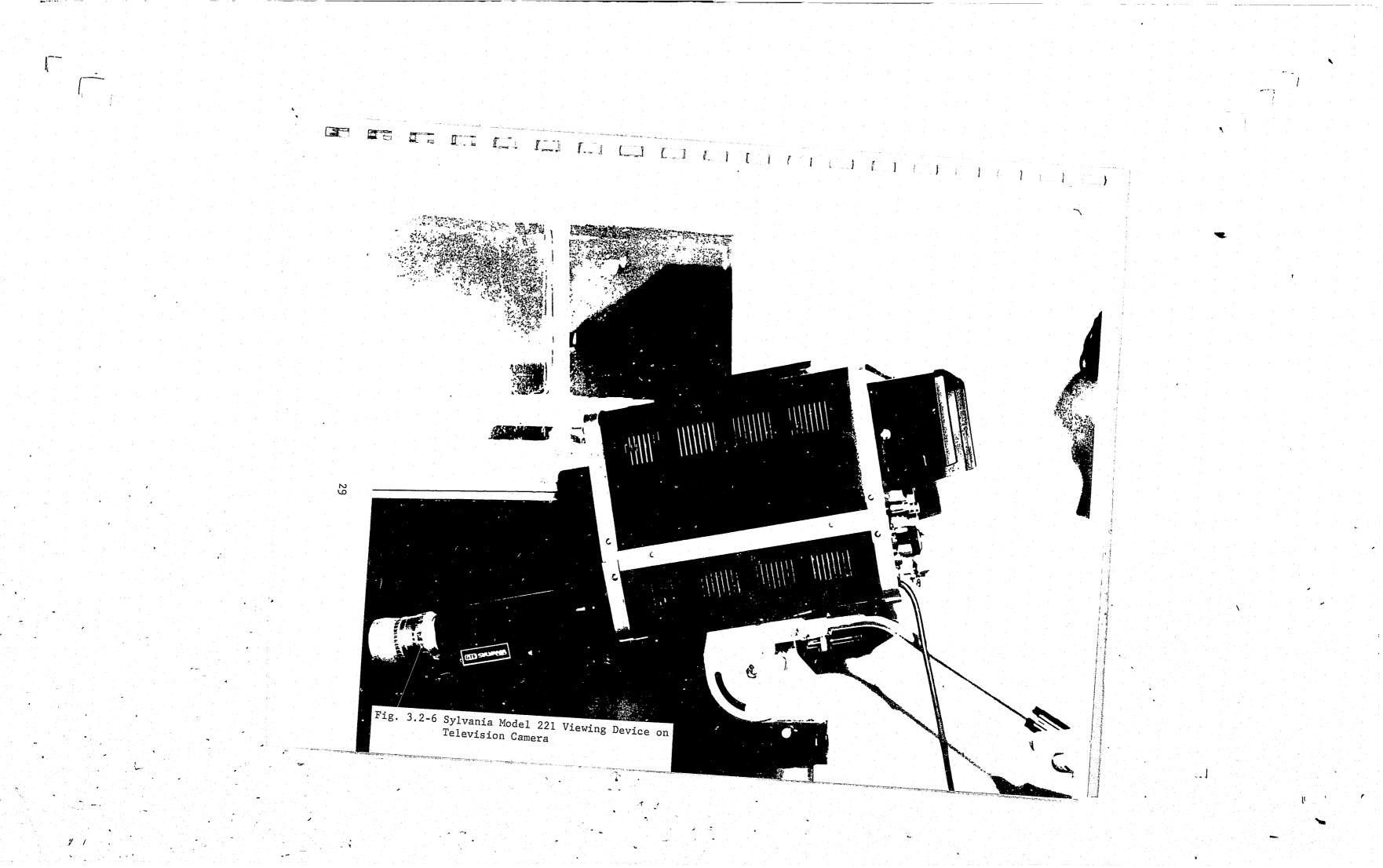
A side-by-side comparison was made of the viewing qualities provided by the large tripod-mountes scopes (Fig. 3.2-7). All light intensifier devices have a problem with bright lights in the field of view, as described above. Peripheral degradation (edge distortion), while common to all scopes, was most noticeable in the GOEC STAR-TRON due to the three-stage amplifier. A magnifier accessory offered by Astrophysics for use on the OWL EYE completely eliminates all of the amplifier distortion effects.






6- · · · · ·











FIELD ANALYSIS

In addition to the extensive evaluation and analysis as performed by the Newton Police Department of all equipments, numerous field trials were conducted in actual cases involving night surveillance.

In order to establish as broad a coverage as possible, surrounding cities and municipalities were invited to participate for their own edification.

Some of the cities that witnessed and/or borrowed night vision equipment for actual field use were Somerville, Needham, Cambridge, Boston, Watertown, Waltham, Brookline and the Massachusetts State Police. With the cooperation of the Newton Police Department and several of these communities, it enhanced the thoroughness and evaluation of this program. It further enabled the Newton Police Department to obtain unbiased and factual reports from the field by cooperating with the police officials therein.

1000

and the second

Party of

Ŧ

bourtaitaitan se

Principal and

A Charleston

In the city of Newton the Owl Eye was successfully utilized on a burglary detail. From a source of private information, the Newton Police Department was anticipating a burglary in a commercial section of the city. Acting upon this information the burglary squad set up a surveillance in excess of one block from the ancitipated activity, although in this particular incident and evening, the burglary did not take place. The Newton police officers certified that they were able to view the area without hindrance and were extremely pleased with the performance of the Owl Eye. The report detailed that the officers on surveillance were able to view the area without restriction under the cover of darkness and complete safety.

-32-

The Owl Eye was again used, supplemented with a videotape recorder, to record at night an actual transaction of the sale of stolen property to an undercover agent of the Newton Police Department. This surveillance was in a residential area and the Intelligence Division of the Newton Police Department was able to videotape the entire transaction with the aid of the Owl Eye and a 150mm lens. The surveillance team was in excess of two blocks away and again performance exceeded expectations.

In keeping with the city of Newton Police Department's constant endeavors to cooperate with local communities, the Owl Eye was loaned to the cities of Somerville and Cambridge for an actual narcotics incident. In this particular case the dangerous drug was heroin and again a videotape recorder was used in conjuntion with the Owl Eye to photograph the suspects under the cover of darkness for intelligence dissemination. The police of Somerville were able to successfully record the activity of a suspected narcotic dealer and enabled the police departments of local communities to become familiar with such activities. This information, thus recorded, provided detailed identification that the other police departments studied and were therefore able to monitor and continue surveillance in their own areas. Without the aid of a night vision system, such surveillance would have been impossible.

Without exception, whether in actual field operation, simulated environmental conditions or in demonstrations within the Newton Police Department, all law enforcement agencies of surrounding cities were given the opportunity to express their sentiments on the use of night vision equipment.

3.3

ULLE UE STREET AVAILATE AVAILATE AVAILATE

-33-

The reports were unanimously in accord, clearly defining that night vision equipment was a definite requirement for police safety and efficiency. From actual experience and demonstrations, the effectiveness was definitely proven to result in the obtaining of intelligence and evidence utilizing fewer officers on stake-out under complete safety in a substantially shorter period of time. In this regard the Newton Police Department will continue in its efforts of cooperating with surrounding communities until such time as they are able to obtain night vision equipment of their own. The second s

Common State

and the second second

- Second

[]

anti-se

- Davenue ine -

Contraction of the local distance of the loc

and the second second

Constanting of the second


And a state of the
. .

ware of mentality a visited statistication

Field tests were conducted to determine the ability to record on film using night viewing devices. A series of photographs with different lenses on the Owl Eye show the ability to read a license plate on a parked car at night. The lenses used were a 50mm, 135mm, 250mm and 500mm lens. The 35mm camera with Tri-X film was used. Figure 3.3-1 is shown using the 50mm lens, Figure 3.3-2 is shown using the 135mm lens, Figure 3.3-3 is shown using the 250mm lens and Figure 3.3-4 is shown using the 500mm lens.


-34-








ω. σ


t.











CONCLUSIONS

The conclusions presented in this section are the result of the engineering and operational analysis conducted during the course of this stidy of the suitability of low-light-level direct-view devices for municipal police work. The conclusions from this project are:

> . The low-light-level scopes require very little formal instruction or training prior to field deployment. Their simplicity of operation and their rapid interchangability of lenses proved very effective in field use.

The current generation of night scopes falls into two distinct classes; large tripod-mounted and small hand-held devices. The large devices require a stable mount such as a tripod; they are more amenable to stake-outs at long range (using long focal length lenses) or where evidence is to be recorded via photography or video-tape recording. The hand-held devices, being significantly lighter and less bulky, would be more amenable to field use where there is not adequate time or space to set up the large scopes as outlined in various missions described in the report.

The large tripod-mounted scopes for operation in a medium-size city such as Newton can add to overall police effectiveness depending upon the criminal incident rate under the cover of darkness. The cost effectiveness can only be determined by direct comparison to the number of manhours normally required for a stake-out as compared to the number of hours required while using night-vision devices. It is difficult to determine the effectiveness of night-vision devices as a deterrent to crime unless publicized that such devices are available; however, such publicity in cases of organized crime and narcotics are usually not desirable. Under these circumstances it was not possible during this study to effectively determine the cost effectiveness in these areas appropriately.

The OWL EYE has a better group viewing feature, more versatile power supply options and greater overall magnification than all other devices evaluated. The ability to photograph while simultaneously viewing provides a far superior unit for overall police application.

		CI	Y OF NEWTON POLICE DEP
. The hand-held scopes in practice offered a great deal of advantages to police efforts on mobile patrol in residential areas.			Night-vi
			as an aid in co
- The number of potential opportunities for a police officer to use a hand-held scope on mobile patrol is high.			to see at night
- The weight and bulk of these devices would prove to be an encumbrance to an officer on foot patrol. They are basically			Considering the
designed for operation in a police mobile vehicle.			lenses and auxi
- The adverse vision effects caused by devices with only a mono- cular viewer could actually impair an officer's effectiveness.			medium-size cit
			of the incident
 The scopes do help the officer to conceal his presence and definitely provides an element of safety to his operation. In a large number of situations, unobtrusiveness is not needed and 			
cannot easily be maintained regardless of light situations; however, these are examples rather than the rule.			
- The hand-held scopes as Newton police officers reported, enabled them to observe a suspicious person who was not visible with the naked eye; however, these scopes were range limited as compared			
to the tripod-mounted long-range units. It proved very difficult to actually identify a suspect with the hand-held scopes beyond			
a range of 100 yards.			
 The devices seemed to be well constructed, fairly rugged and very durable. The Newton police officers proved very competent in their professional handling of these devices and thus is 			
indicative of the police capability to utilize effectively these sophisticated systems in the field.			
- The hand-held scopes appeared to be very effective from a slow- moving police vehicle.			
- The tripod-mounted systems were more favorable from a stationary observation point for long-range surveillance.			
Of all scopes under study, the OWL EYE proved more versatile for			
tripod-mounted situations. Of the hand-held scopes, the Sylvania 221 proved to be the most versatile for field use. The OWLETTE			
which was introduced during the I.A.C.P. Convention in Anaheim, California, although not evaluated during the study in Newton,	<u>U</u>		
Mass., appears to have great promise for an improved hand-held mobile system from demonstrations conducted at the Convention. The Machlett scope although perhaps the most ruggedly built, is not			
suitable for well-lit areas and is not provided with a selection of lenses.			
-40-			
ne en en entre la construction de la constr uct∪r e en la construction de la construction de la construction de la La construction de la construction d			

Ê

DEPARTMENT

ter.

-vision equipment for police use can play a very important role combatting crime by providing to the police officer the ability ght where otherwise his operation would be severely hampered. the cost of the various scopes with an adequate complement of uxilliary equipment, the cost-effectiveness as offered in a city such as Newton could only be determined as a direct ratio ent crime rate under the cover of darkness.

-41-

,

CITY OF NEWTON POLICE DEPARTMENT

TABLI	E	À-	•1
PRICE	S	HE	ET

LIST PRICE

\$6,500.00

[]

U

Π

1

. .

1

.

 \square

 \square

Ð

 \Box

6

D

1

ITEM

OWL EYE, 50AT

12 Volt Adapter 110 Volt Charger Carrying Case Customer choice of lens: 50mm, 125mm, 135mm, 150mm, 500mm

Accessories:

50 mm f/1.4 lens		375.00	
125mm f/1.2 lens		600.00	
135mm f/1.7 lens		+ • + •	~
150mm f/1.3 lens		600.00	
500mm f/5.6 lens		600.00	
			1
Screen Magnifier		100.00	
Tripod		75.00	
Camera Adapter		95.00	-
"C" Mount Adapter		50.00	
135mm Bayonet Adapt	:er	25.00	
Screen Nite Filter		75.00 l	

-42-

OWLETTE - 60AT

9,83

11

\$2,400.00

TABLE A-2 STANDARD PRICE LIST

MODEL 220 - SYLVANIA

MODEL 221

							and the second
N7.1	TT	Desert	م ا بد 1	الشاكر سارية ستحد سأرده الأ	Destable America	0	\$2,875.00
NIGNE	viewing	Device	WICH	AULOMALIC	brightness	CONCLOT	SZ.0/J.UU
							1 - 1

	and Focal Plane Iris			2,995.0
PTIONAL	L ACCESSORIES			
•				
	TV Camera Adapter			250.0
	Photographic Camera Adapter			250.0
· 1	Biocular Viewer			600.0
	Pistol Grip	• • • •		20.0
	Light Weight Tripod			35.0
·]	Heavy Duty Tripod			295.0
				-
ENSES			1	
]	Focal Length	<u>f/#</u>		Price
	28mm	f/0.8	\$	157.0
	50mm	f/1.4	1997 - 1997 - 1997 - 1997 - 1997 - 1997 - 1997 - 1997 - 1997 - 1997 - 1997 - 1997 - 1997 - 1997 - 1997 - 1997 -	119.9
	50mm	f/1.8		69.9
	85mm	f/1.8		149.0
	100mm	f/2.0		149.0
	135mm	f/1.8		235.0
	300mm	f/3.2		520.0
	300mm	f/4.5		485.0
	500mm	f/4.7		637.0
	500mm	f/5.6	ter and the second s	510.0
•	·	1/5.0		510.0
1	Zoom Lens			
· · ·	20-100mm	f/2.5		230.0
	25-100mm	f/1.8		515.0
	22.5-90mm	f/1.5		400.0
	15 to 145mm	f/2.5		750.0

		- 17 I	4-**		GITT OF NEWTON COLLOR
TABLE A-3 RETAIL PRICE LIST FOR TM					RETAIL PRICE LIST I
STAR-TRON PASSIVE NIGHT VISION SYSTEMS				T.	2 2
					Accessories - Cont
MK-202 A MODEL	LIST PRICE				h. Photograph
Complete with 85mm f/1.8 lens, 25mm eyepiece (provides magnification of 3.4X), fitted foam-lined case, battery and lens cleaning kit.	\$2,475.00				relay lens to be used order; an supplied.
Options (if ordered, must be specified at time the scope is ordered):					order, the breach loc
1. Automatic brightness control (ABC). TM	150.00			П	(Photograp used on bc
2. Light Shade brand field iris.	130.00				Night Visi Price incl
TOTAL - Complete if Options 1 and 2 are specified	\$2,755.00				with STAR- Spare adap separately
Accessories for above:		K		175 - 175 - 175 1775	
a. Biocular viewer (permits both eye viewing of output screen at distances from 2 to 24 inches, similar to a 3" diameter television screen.					1. Camera Cannon light
Recommended for long duration viewing and for use from moving vehicles and helicopters).	600.00				2. Camera Cannor
b. 85mm f/1.8 lens - if ordered separately (standard with basic unit).	135.00				sensit featur with 1
c. 135mm f/1.8 lens (provides magnification of 5.4X with 25mm eyepiece or 2.3X with biocular viewer).	235.00				adapta i. Pistol gri
d. 135mm f/2.5 lens (provides magnification of 5.4X with 25mm eyepiece or 2.3X with biocular	155.00	I			j. Adjustable balance wh
viewer).	155.00				k. Light weig
e. 210mm f/2.8 high resolution telephoto lens complete with focusing wheel and sunshade.	675.00				- 1. Heavy duty geared til
Carrying case for 210mm lens	75.00				m. Battery Ma
f. 300mm f/2.8 high resolution telephoto lens complete with sunshade. Carrying case for 300mm lens	750.00 55.00				NOTE: RIFLE MOUNTS CONFIGURATIO
<pre>g, 500mm f/5.6 catadioptric lens complete with sunshade and case.</pre>	530.00				

12

-44-

4 1

	TM							
FOR	STAR-TRON	PASSIVE	NIGHT	VISION	SYSTEMS	MK-202	A	MODEL

LIST PRICE

'd.

ay attachment including high performance - without camera body. The camera body with relay lens must be specified with appropriate mount adapter will then be If body is not specified at time of a relay lens will be supplied with Cannon k type lens mount.	\$1,200.00
by attachment may be interchangeably th MK-202A and MK-505A STAR-TRON TM on Systems with appropriate adapters. udes one adapter only, to interface TRON model <u>as specified with order</u> . ters for either model may be purchased for \$50,00 List Price.)	
body for use with Item (h) above - FT-QL, single lens reflex with low level booster meter.	234.00
body for use with Item (h) above - Fl, single lens reflex with super ive low light level booster meter, ing illuminated controls, can be used ong eye relief finder and motor drive tion.	594,00
p with quick release.	24.00
mount for pistol grip (permits proper en device is used with biocular viewer).	15.00
ht tripod	30.00
tripod with geared elevation and t head.	159.00
11ory TR-132.	1.20

S, POWER CONVERTERS, POWER ADAPTERS AND WATER-PROOF RUGGEDIZED ONS WILL BE QUOTED ON REQUEST.

-45-

	RETAIL PRICE LIST FOR		(Th		RETAIL PRICE LIST FOR
	TM				
	STAR-TRON PASSIVE NIGHT VISION SYSTEMS				Accessories - Cont'd.
	MK-505 A MODEL	LIST PRICE		Constant of the second of the	 h. Photography a relay lens in mount - with
	Featuring dual quick release swing type accessory mounts. Permits interhenageable positioning of any combination of two accessories (biocular viewer,				The camera bo specified wit will then be
	photography attachment, high magnification viewer, etc.) from a <u>ready</u> position into a <u>use</u> position. Complete with fitted foam-lined case, biocular viewer				time of order Cannon breach
-	in quick release swing type accessory mount, 135mm f/1.8 lens, battery, automatic brightness control (ABC), lens cleaning kit, and Light Shade TM brand field iris.	\$4,290.00			(Photography on both MK-20 Systems with
ю	Accessories for above:				adapter only <u>specified wit</u> may be purcha
,	 a. High magnification narrow angle eyepiece (provides a magnification of 3.5X with 135mm lens) in quick release swing type accessory mount. 	150.00			l. Camera bo FT-QL sin booster n
	b. High magnification wide angle viewer (covers complete field of view and provides a magnification of 3.8X with 135mm lens) in quick release swing type accessory mount.				2. Camera bo Fl, sing light lev
		620.00			controls
	c. 135mm f/1.8 lens - if ordered separately (standard with basic unit).	235.00			and motor i. Heavy duty tr
	d. 135mm f/2.5 lens.	155.00			tilt head.
	 e. 210mm f/2.8 high resolution telephoto lens complete with focusing wheel and sunshade. 	675.00			j. Quick release special adapt quick and con
	Carrying case for 210mm lens	75.00			k. Battery Mallo
	f. 300mm f/2.8 high resolution telephoto lens complete with sunshade.	750.00		7-6	
	Carrying case for 300mm lens	55.00			NOTE: POWER CONVERTER QUOTED ON REQUI
	g. 500mm f/5.6 catadioptric lens complete with sunshade and case.	530.00			
	-46-				
			I. I.		

STAR-TRONTM PASSIVE NIGHT VISION SYSTEMS-MK 505 A MODEL

LIST PRICE

attachment including high performance In quick release swing type accessory nout camera body.

body to be used with relay lens must be th order; an appropriate mount adapter a supplied. If body is not specified at er, the relay lens will be supplied with th lock type lens mount.

attachment may be interchangeably used 202A and MK-505A STAR-TRONTM Night Vision a appropriate adapters. Price includes one r, to interface with STAR-TRON model <u>as</u> <u>th order</u>. Spare adapters for either model mased separately for \$50,00 List Price.

oody for use with Item (h) above - Cannon ngle lens reflex with low light level meter.

body for use with Item (h) above - Cannon gle lens reflex with super sensitive low evel booster meter, featuring illuminated s, can be used with long eye relief finder or drive adaptation.

ripod with geared elevation and geared

e mounting base for heavy duty tripod with ter for night vision device. (Permits nvenient attachment or removal from tripod).

ory TR-235R.

TRS AND POWER ADAPTERS FOR 24, 12 AND 6 VOLTS DC WILL BE MEST.

-47 -

1 · · · ·

\$1,200.00

234.00

594.00

159.00

14.95

4.75

