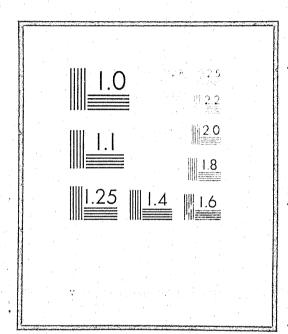
1.00

M

VD



This microfiche was produced from documents received for inclusion in the NCJRS data base. Since NCJRS cannot exercise control over the physical condition of the documents submitted, the individual frame quality will vary. The resolution chart on this frame may be used to evaluate the document quality.



Microfilming procedures used to create this fiche comply with the standards set forth in 41CFR 101-11.504

Points of view or opinions stated in this document are those of the author(s) and do not represent the official position or policies of the U.S. Department of Justice.

U.S. DEPARTMENT OF JUSTICE LAW ENFORCEMENT ASSISTANCE ADMINISTRATION NATIONAL CRIMINAL JUSTICE REFERENCE SERVICE WASHINGTON, D.C. 20531

> 11/23/76 Date rilmed

INDIAN AND NON-INDIAN DELINQUENCY, A SELF REPORT STUDY OF WIND RIVER RESERVATION AREA YOUTH

> Morris A. Forslund, Ph.D. Department of Sociology University of Wyoming January 1974

epared under Grant Number 72Z-77-002 from the Governor's anning Committee on Criminal Administration, The State of pming.

CHAPTER I INTRODUCTION AND BACKGROUND

In the spring of 1971 The Joint Business Council of the Shoshone and Arapahoe Tribes of the Wind River Indian Reservation approached the Department of Sociology at the University of Wyoming concerning the possibility of conducting a study of the magnitude and dimensions of the delinquency problem on the Reservation. With funding from The Joint Business Council, the Youth Development and Delinquency Prevention Administration of the United States Department of Health, Education and Welfare and the University of Wyoming this study was initiated during the summer of 1971. In August 1972 a report, Planning Project in Juvenile Delinquency: Prevention and Control of Delinquency among Indian Youth in Wyoming, was completed. This report was based on data obtained from the records of the Court of Indian Offenses, the Tribal Police, the Juvenile Officer on the Reservation, the Riverton Police Department, the Lander Police Department and the Fremont County Sheriff's Department.

The findings of this study indicated that for fiscal years 1967 through 1971 there were about 12 Court of Indian Offenses appearances per year for each 100 Indian Youth on the Reservation aged 10 through 17. Nationally, in recent

years, there have been about 2.5 court appearances per year for youth in this age range. Thus the Reservation rate is nearly five times the national average. In addition, several Reservation youth were arrested each year by the Lander and Riverton Police Departments, the Fremont County Sheriff's Department, and no doubt by other law enforcement agencies elsewhere. Furthermore, it was found that during fiscal year 1971, 77 Indian youth had an official contact with the Juvenile Officer on the Reservation but were not referred to the Court of Indian Offenses for disposition.

As a part of this study a cohort of youth born between July 1,1952 and June 30, 1953, and who therefore turned 18 years of age sometime during fiscal year 1971, was also investigated. This cohort included 15 Shoshone males, 20 Shoshone females, 48 Arapahoe males and 49 Arapahoe females. Of these Shoshone youth, 40.0% of the males and 35.0% of the females appear in the Juvenile Officer's records at least once on a delinquency charge. The six males who appear in the Juvenile Officer's records had 13 official contacts; they were charged with a total of 19 delinquent acts; and, they appeared in Court on nine occasions. The seven males who appear in the Juvenile Officer's records had 14 official contacts, were charged with 19 delinquent acts, and appeared in Court on nine occasions.

Among Arapahoe youth in this cohort, 50.0% of the males and 34.7% of the females appear in the Juvenile Officer's

W

records charged with at least one offense. The 24 males who appear in the Juvenile Officer's records had 72 official contacts, were charged with a total of 112 offenses, and appeared in Court on 52 occasions. The 17 females who appear in the Juvenile Officer's records had 42 official contacts, were charged with a total of 55 offenses, and appeared in Court 33 times.

Only a small proportion of=the charges against these youth were for what are usually considered to be serious offenses, such as Assault, Assault and Battery, Auto Theft or Breaking and Entering. On the other hand, a large proportion of the charges were for offenses peculiar to juveniles -- acts which would not be considered offenses if committed by adults (Minor in Possession, Curfew Violation, Runaway, Wayward, Delinguent Child, etc.). A large percentage of the charges were for alcohol related offenses. In the Court of Indian Offenses sample for fiscal years 1967 through 1971, 28.6% of the charges against males and 24.6% of those against females were for alcohol related offenses (Minor in Possession, Public Intoxication, or Driving Under the Influence of Alcohol). In the 1971 fiscal year sample of Juvenile Officer cases not referred to the Court of Indian Offenses for disposition, 50.1% of the charges against males and 34.8% of those against females were for alcohol related offenses. And, of the charges against the cohort who turned 18 years of age sometime during fiscal year 1971, 35.9% of those against males and 23.0% of those

against females during the course of the entire period when they were under the jurisdiction of the Court of Indian Offenses sitting as a Juvenile Court were for alcohol related offenses. On the surface, then, it appears that Wind River Indian Reservation youth have a relatively high delinquency rate involving predominatly minor offenses and alcohol related offenses.

The Present Study

The present study was motivated by two principal concerns. First, a large proportion of offenses that are committed both by juveniles and adults are never reported or officially recorded. Therefore, they do not appear in the records of any official agency. In addition, only about one in five offenses known to the police is cleared through arrest (FBI, 1972:104); and it is only when an offense is cleared through arrest that any of the characteristics of the offender are known -- such as age, sex, race, etc. Those offenses which are recorded in official records, and those which are cleared through arrest, reflect not only the incidence of criminal or delinquent behavior in a population but also the manner in which the law is administered. Thus, according to Richard Quinney, "...the meaning of criminal statistics is clear: They represent the nature and extent of crime recognized in any given society or jurisdiction at any particular time (1970:123)." Therefore, it is probable that numerous offenses committed by both Indian

and non-Indian youth are never **QEF**icially recorded because they are never discovered; or reported if discovered; or officially recorded if reported; or cleared through arrest if recorded.

Second, without detailed information concerning the delinquent acts committed by non-Indian youth in the Reservation area it is impossible to ascertain whether or not the delinquency involvement of Indian youth is high compared to other youth living in the same general area. In order to deal with these problems a self-report type questionnaire concerning delinquent acts, alcohol use and drug use was developed during the spring of 1972 and administered to ninth through twelfth grade students at Lander Valley High School and Wind River High School in early May of that year.* The data obtained were coded, punched onto electronic data processing cards, and then transferred to tape for computer

processing cards, and then transfer tabulation and analysis.

· 4 .

As presented in this report, the findings are based on a sample that includes 355 white males, 315 white females, 68 Indian males and 62 Indian females. Questionnaires were also completed by 47 other students. Four students did not complete the question concerning race on the questionnaire and have therefore been eliminated from the tabulations and analysis.

*This questionnaire is reproduced in Appendix A of this report.

In addition, 31 Mexican-American students, 2 Black students, 3 Oriental students, and 8 "Other" students have not been included in the tabulations and analysis. These students were not included in the report in order to make possible a tighter control over the race variable. The cultural backgrounds and life experiences of Mexican-American, Black, Oriental and "Other" students are likely to differ from those of whites and Indians. Elimination of these students from the analysis thus provides a more accurate comparison of the delinquency involvement of minority group Indian youth with that of dominant group white youth.

CHAPTER II

PREVIOUS RESEARCH ON INDIAN DELINQUENCY

There is a vast literature on juvenile delinquency. Review of publications in this area reveals, however, that very little research has been conducted on delinguency among American Indian youth. The majority of studies that do contain some information concerning Indian delinquency focus primarily on adult Indian criminal behavior, usually emphasizing the relationship between alcohol use and Indian criminality. Utilizing data from the Federal Bureau of Investigation Uniform Crime Reports, Stewart computed Indian crime rates and concluded: "Nationally the Indian rate for all types of arrests is nearly three times that of Negroes and eight times that of whites (1964:61)." If only alcohol-related arrests are considered the Indian arrest rate is "twelve times greater than the national average and over five times that of Negroes (Stewart, 1964:61)." Stewart also presented some findings concerning Indian juvenile delinquency based on data for certain states and tribes. He pointed out that in 1955 the Indian population of South Dakota was five percent of the total population of the state, but "in the state training school approximately 25 percent of the boys and approximately 50 percent of the girls are Indians (1964:62) "

In addition, he noted that among various tribes located in the Southwest alcohol was involved in between 51 and 80 percent of juvenile offense cases.

Reasons (1972) also used F. B. I. <u>Uniform Crime Reports</u> data in his study of Indian crime and delinquency covering the years 1950 through 1969. In general, his findings support Stewart's conclusions. "Native Americans consistently have an arrest rate approximately three times that of blacks and ten times that of whites... (1972:81)." When he examined drinkingrelated offenses (drunkenness, driving while under the influence of alcohol, and liquor law violations) he found a much greater difference in rates between Indians and other racial groups. "The Native American arrest rate is generally eight times that of blacks and over twenty times that of whites... (1972:81)." For non-drinking related offenses he found that the Indian rate is four times higher than the white rate while the black rate is five times higher than the white rate.

The few publications that deal specifically with juvenile delinquency among Indians have also found higher arrest rates for Indian than white youth. The 1956 United States Senate hearings on juvenile delinquency provide a variety of information. Most officials of the reservations included in the study thought delinquency was increasing among Indian youth. This impression was difficult to document, however, because most reservations lacked facilities to handle any but the most serious crimes.

In the few instances where data were available increases in the arrest rate from one year to another were apparent. Often these rates were well above the rates for white juveniles in nearby communities.

and the second

. <u>+</u> + 1

In 1967 another Senate hearing was conducted into the problems of juvenile delinquency among youth from the Pine Ridge Reservation in South Dakota. The report divided offenses committed by Indian juveniles into three categories based on the seriousness of the offense. The first category, petty offenses, included curfew violations, truancy, leaving boarding school without permission and driving without a license. The second category, low misdemeanors, included disorderly conduct, theft, liquor violations, malicious mischief and reckless driving. The last category, high misdemeanors, also included felonies because such offenses were very rare. Specific offenses included in this category were assault and battery, driving while under the influence of alcohol, burglary, escape, resisting arrest and assault with a dangerous weapon. Forty-four percent of all offenses fell into the first category, 47 percent into the second category, and only 9 percent were in the third category. Several other points can also be derived from the findings

Several other points can also be derived from the findings of the 1967 U. S. Senate hearings. The majority of offenses were not serious delinquent acts. Males began committing offenses at an earlier age than females; and, male offenders outnumbered female offenders at every age level, although in the late teens females began to close the gap. From ages ten through fourteen

females accounted for approximately one out of four offenses. Between ages fifteen and seventeen the female proportion of offenses increased to approximately two out of five. In the sixteen-seventeen age group, about 25 percent of all Indian females and 37 percent of all Indian males were arrested for commiting delinquent acts. No data concerning the delinquency involvement of white youth in nearby communities were provided, but it is nevertheless apparent that a substantial proportion of the Indian youth studied were involved in the commission of delinquent acts.

Explanations of Indian Delinquency Reasons (1972:323) has suggested four factors which seem to be related to Indian crime and delinquency: economic status, anomie, cultural conflict and drinking. In general, Indians are disproportionately concentrated toward the bottom of the socioeconomic hierarchy. Their socioeconomic status is related to anomie. Lack of adequate resources limits their access to legitimate means through which to obtain culturally induced goals and aspirations. Restricted in access to legitimate opportunities, the Indian frequently finds himself in the position of either having to give up his goals or having to turn to illegitimate means to obtain them. With respect to culture conflict, Reasons notes that the law generally reflects the norms of the dominant white society. Indians, however, have a cultural heritage which reflects

different attitudes toward crime and punishment than those that are expressed in the dominant society. For example, when a law was broken, Indians frequently relied on restitution rather than punishment. In addition, many Indian societies were basically communal, with little personal property. Norms prohibited any great accumulation of personal wealth. Giving and sharing were common. Respect for personal property and the related laws governing it does not, therefore, have a long tradition among most Indians (Riffenburgh: 1964). Because strong norms against certain illegal activities are lacking in many Indian cultures, certain criminal activities therefore tend to occur more frequently among Indians than non-Indians. Riffenburgh (1964:40) also sees the conflict of cultural norms which exists between the Indian society and the dominant white society as a primary contribution to delinquency. These conflicts hinder the Indian's adjustment to the demands of the dominant culture. Frustration produced by these conflicts is sometimes expressed in deviant acts. One example of this conflict is the attitude toward competition. In many Indian societies it is considered to be in poor taste to excell over one's neighbors too often. Having been reared under this type of normative system, the Indian has considerable difficulty in understanding the success drives and goals which the schools and other agencies of the dominant society attempt to impose upon him. Failure to learn to compete successfully often leads to failure in school and frustration. Delinquency provides an outlet for these frustrations (Riffenburgh, 1964:41).

In her study of the Fort Hall Reservation, Minnis (1972) attributed the high delinquency rate there to four factors. She pointed out that frequently the prejudicial attitudes of the inhabitants of communities near the Reservation resulted in differential treatment of Indians arrested in those towns. The conflict between Indian and white culture contributed to attitudes of suspicion and misunderstanding. Another factor has to do with the family. Indian parents, and particularly those with little education, tend to be more permissive toward their children than is usual among whites in the United States. Among other things, the children are not encouraged to set high goals for themselves because the value of education is not perceived.

trational de la companya de la comp

The third and fourth factors discussed by Minnis are closely related. The population structure of the tribe is such that the bulk of the population is concentrated in the younger age groups. Few adult Indian women work outside of the home, so the adult males, who constitute only about 25% of the population, must provide virtually all of the group's support. Economic conditions on the reservation are poor. Jobs are scarce, and those jobs available are frequently part-time or seasonal. In addition, because most of the males are unskilled, the jobs they are able to obtain are usually low-paying. The combination of a small proportion of the population attempting to support a larger proportion of the population and the little money that those who work earn results in a very low standard of living.

Minnis feels that the resulting poverty provides a breeding ground for delinquency (1972:334). Dozier (1954) indicates that while alcohol may be a triggering factor for much Indian crime, its use may be explained historically in terms of the destruction of much of Indian culture, wardship, and Federal prohibition. When white men began conquering the Indians, they attempted to impose their cultural norms on them. The Indian male, who once proved his worth through warfare and hunting, was no longer able to follow these pursuits. Placed on reservations where game was limited and warfare prohibited, the Indian male lost much of .his self-esteem. Under the wardship concept the Indian became dependent upon the federal government for nearly everything. Food and clothing were sent to the reservations and then rationed to each Indian by the agent in charge. Also, Indians could not control their own land. Thus, the wardship program placed Indians in a peculiar status. They were forced to obey the federal government and perceive it as the provider, but they were denied the right to participate in decisions affecting them. Indians were not considered to be citizens of the United States and had no voting rights. Even after the wardship policy was abolished, Federal probitition of alcohol comsumption by Indians continued. For Indians this attempt to save them from the effects of alcohol was yet another indication that the government did not view them as capable of making their own decisions. Because alcohol

was prohibited for so long, the Indian has had little opportunity to learn the drinking patterns associated with social rather than binge drinking (Dozier: 1964).

Finally, it should be noted that American Indians share problems similar to those faced by other minority groups. They often experience prejudice and discrimination in their dealings with the dominant society. Often they must cope with the negative influences of poverty, childhood deprivation, broken homes, and other factors which have frequently been found to be related to delinquency and other social problems (Riffenburgh, 1964).

CHAPTER III

INDIAN AND ANGLO DELINQUENCY: A PRELIMINARY COMPARISON

This chapter presents a preliminary comparison of Indian and Anglo delinquency controlling only for sex. Additional controls will be introduced later. The term Anglo is used rather than non-Indian since all Mexican American students as well as all non-Caucasian students included in the sample have been eliminated from the analysis for reasons previously cited.

The self-report questionnaire contained items dealing with a variety of delinquent acts as well as questions concerning alcohol and drug use. Two drug items, two alcohol items and 25 other delinquency items are analyzed in this chapter. The delinguency items range from acts that constitute felonies under Wyoming law to those that are relatively minor and are unlikely to result in an adjudication of delinquency unless engaged in repeatedly or as a part of a pattern of more seriously delinquent behavior. Also analyzed here are responses to two questions asking whether the individual had ever been convicted of a traffic offense other than a parking offense and whether the individual had ever been convicted of an offense other than a traffic offense.

Table 1 presents the proportion of Anglo and Indian males and females who indicated that they had committed each of the

. . .

÷e,

16

Table 1

Percentage of Indian and Anglo Youth Who Indicated That They Had Committed Various Delinquent Acts During the Past Year, by Sex

		ent Commit Male			Female	
Delinguent Act	Anglo	Indian	P	Anglo	Indian	Р
uancy	42.1	62.1	-003	32.4	52.5	.003
Skipped School	49.9	67.7	.008	46.5	61.3	.033
Disobeyed teacher, school official	69.1	70.1		61.7	74.2	
Signed name to school excuse	16.5	24.2		21.0	42.6	.001
Disobeyed parents	90.9	88.1		94.0	95.2	
Defied parents to their face	43.1	36.4		47.8	38.3	
Ran away from home	10.2	18.2		13.3	29.5	.002
Said mean things to get even	81.1	79.1		87.3	93.5	
lade anonymous telephone calls	36.4	16.4	.001	41.5	33.9	
frespassed	76.9	77.3		76.5	83.9	
let air out of tires	35.8	41.8		17.1	29.0	.029
larked on desk, wall, etc.	78.2	75.8		82.3	90.3	
Mnrown eggs, garbage, etc.	45.2	34.8		17.1	25.8	
Broke windows	32.4	33.3		6.3	17.7	.003
Broke down clotheslines, etc.	24.1	30.3		10.5	27.4	.001
ut paint on something	28.9	25.4		18.4	35.5	.003
Broke street light	26.6	23.9		5.7	9.7	
look things from desks, etc. at school	22.8	37.9	.010	7.6	26.2	.001
Cook things worth under \$2	44.4	50.0		31.6	49.2	.008
bok things worth \$2 to \$50	16.0	18.2		9.6	19.7	.022
look things worth over \$50	5.1	9.1		1.3	6.6	.009
book car without owner's permission	13.6	15.2		10.5 -	16.4	
rove car without license	64.6	71.2		55.4	70.5	.001
ought hit or wrestled	66.6	71.2		41.5	67.7	. 201
Beat up someone	41.9	63.6	.001	13.6	46.8	.001
Drank, parents absent	80.8	69.1	.030	73.6	82.3	
Prove car while intoxicated	37.7	41.2	· .	18.7	29.0	
moked marijuana	18.3	23.5		14.0	27.4	.009
lsed other drugs	6.0	14.7	.012	10.8	11.3	

above acts during the past year. There is a significant difference between Anglo and Indian males for seven of the twenty-nine offenses.*

A significantly higher proportion of Anglo than Indian males made anonymous telephone calls and drank an alcoholic beverage when a parent or guardian was not present. A significantly higher proportion of Indian than Anglo males were truant, skipped school, took things from desks or lockers at school, beat up someone and used drugs other than marijuana for kicks or pleasure. Truancy here, and throughout this report, refers to an unexcused absence form school for an entire school day while skipped school refers to coming to school but leaving without an excuse at some time during the day. In considering these findings it should be noted that, contrary to what might have been expected, a higher proportion of Anglo than Indian males indicated that they had drunk an alocholic beverage when parents or guardians were absent; and, three of the five offenses committed by a higher proportion of Indian than Anglo males involve the school.

There is a significant difference between Anglo and Indian females for 16 of the 29 items. In every case a significantly higher proportion of Indian than Anglo females indicated having committed the offense during the past year. These offenses are: truancy, skipped school, signed someone else's name to a school excuse, ran away from home, let air out of tires, broke windows,

*Significance determined through the difference of proportions test.

broke down clotheslines, etc., put paint on something where it didn't belong, took things from desks or lockers at school, took things worth under \$2, took things worth between \$2 and \$50, took things worth over \$50, drove a car without a license or permit, fought, beat up someone, and smoked marijuana. Thus, a significantly higher proportion of both Indian males and females were truant, skipped school, took things from desks or lockers at school and beat up someone. And, while a higher proportion of Indian than Anglo males used some drug other than marijuana a higher proportion of Indian than Anglo females smoked marijuana. In addition, a significantly higher proportion of Indian than Anglo females were involved in running away from home and a variety of other offenses involving the school, vandalism, theft and fighting.

Tables 2 and 3 present these same offenses by race, sex and frequency of commission during the past year. Examination of Table 2 reveals a significant difference between Anglo and Indian males in the frequency of commission of six of these acts.* As above, Anglo males were found to drink while parents or guardians were absent and to make anonymous telephone calls significantly more frequently than Indian males. And, Indian males were found to engage in truancy, skipping school, taking things from desks or lockers at school and beating someone up more frequently than Anglo males. The only difference between these more detailed findings and those presented in Table 1 is that when frequency of commission of the act is considered there *Significance determined through the use of Chi Square.

Frequency of Commission of Various Delinquent Acts During Fast Year by Anglo and Indian Males

		Anglo			India	1		
Delinquent Act	3 Never	8 1-2	8 3+	% Never	8 1-2	% 3 +	P <	
Truancy	57.9	25.1	16.9	37.9	21.2	40.9	.001	
Skipped school	50.1	23.2	26.6	32.3	21.5	46.2	.01	
Disobeyed teacher, school official	30.9	35.7	33.4	29.9	34.3	35.8		· .
Signed name to school excuse	83.5	11.1	5.4	75.8	10.6	13.6	.05	
Disobeyed parents	9.1	29.9	61.0	11.9	32.8	55.2		
Defied parents to their face	56.9	26.1	17.0	63.6	27.3	9.1		
Ran away from home	89.8	8.2	2.0	81.8	15.2	3.0		
Said mean things to get even	18.9	32.2	48.9	20.9	40.3	38.8		
Made anonymous telephone calls	63.6	15.0	21.5	83.6	9.0	7.5	.01	
Trespassed	23.1	19.1	57.8	22.7	15.2	62.1		
Let air out of tires	64.2	21.9	13.9	58.2	25.4	16.4		
Marked on desk, wall, etc.	21.8	29.9	48.3	24.2	33.3	42.4		
Thrown eggs, garbage, etc.	54.8	19.2	26.0	65.2	18.2	16.7		
Broke windows	67.6	22.4	9.9	66.7	24.2	9.1		•
Broke down clotheslines, etc.	75.9	18.4	5.7	69.7	19.7	10.6		
Put paint on something	71.1	19.8	9.1	74.6	16.4	9.0		
Broke street light	73.4	16.1	10.5	76.1	17.9	6.0		
Taken things from desks, etc. at school	55.6	25.4	19.1	50.0	34.8	15.2		
Taken things worth under \$2	77.2	15.1	7.7	62.1	22.7	15.2	.05	
Taken things worth \$2 to \$50	84.0	10.3	5.7	81.8	15.2	3.0		
Taken things worth over \$50	94.9	3.1	2.0	90,9	6.1	3.0		
Taken car without owner's permission	86.4	9.7	4.0	84.8	13.6	1.5		
Drove car without license	35.4	25.4	39.1	28.8	22.7	48.5	1 1 1 1 L	· · ·
Fought hit or wrestled	33.4	26.9	39.7	28.8	33.3	37.9		
Beat up someone	58.1	23.2	18.7	36.4	34.8	28.8	.01	the second second
Drank, parents absent	19.2	15.2	65.6	30.9	11.8	57.4		
Drove car while intoxicated	62.3	12.1	25.6	58.8	19.1	22.1		
Smoked marijuana	81.7	8.5	9.9	76.5	11.8	11.8		
Used other drugs	94.0	2.3	3.7	85.3	8.8	5.9	.02	
	J-2 0 V		3.1			~~~		ter an an an an an

۰ ۲۰ ۲۰ ۲۰ ۲۰ ۱۹ ۲۰ ۲۰ ۲۰ ۲۰ ۲۰ ۲۰ ۲۰ ۲۰ ۲۰ ۱۹ ۲۰ ۲۰ ۲۰ ۲۰ ۲۰

الموسية المحمد المواجعة المحمد الم المحمد المحم

the second s

Frequency of Commission of Various Delinquent Acts During Past Year by Anglo and Indian Females

							· · · · · · · · · · · · · · · · · · ·
		Anglo			India	ז	
Delinquent Act	% Never	8 1-2	8 3+	% Never	% 1−2	<u> </u>	P<
Truancy	67.6	25.4	7.0	47.5	27.5	24.6	.001
Skipped school	53.5	26.0	20.5	38.7	27.4	33.9	.05
Disobeyed teacher, school official	38.3	39.2	22.5	25.8	37.1	37.1	.05
Signed name to school excuse	79.0	15.0	6.1	57.4	31.1	11.5	.01
Disobeyed parents	6.0	26.6	67.4	4.8	32.3	62.9	
Defied parents to their face	52.2	29.7	18.0	61.7	26.7	11.7	
Ran away from home	86.7	12.1	1.3	70.5	14.3	14.8	.001
Said mean things to get even	12.7	42.1	45.3	6.5	38.7	54.8	
Made anonymous telephone calls	58.5	19.0	22.5	66.1	17.7	16.1	
Trespassed	23.5	33.0	43.5	16.1	32.3	51.6	
Let air out of tires	82.9	12.7	4.4	71.0	17.7	11.3	.05
Marked on desk, wall, etc.	17.7	36.1	46.2	9.7	45.2	45.2	
Thrown eggs, garbage, etc.	82.9	8.5	8.5	74.2	17.7	8.1	
Broke windows	93.7	5.4	0.9	82.3	16.1	1.6	.01
Broke down clotheslines, etc.	89.5	9.2	1.3	72.6	17.7	9.7	.01
Put paint on something	81.6	15.8	2.5	64.5	29.0	6.5	.01
Broke street light	94.3	4.7	0.9	90.3	3.2	6.5	.02
Taken things from desks, etc. at school	92.4	6.0	1.6	73.8	21.3	4.9	.001
Taken things worth under \$2	68.4	20.8	10.9	50.8	26.2	23.0	.02
Taken things worth \$2 to \$50	90.4	7.3	2.2	80.3	9.8	9.8	.01
Taken things worth over \$50	98.7	1.0	0.3	93.4	4.9	1.6	.05
Taken car without owner's permission	89.5	7.9	2.5	83.6	14.8	1.6	
Drove car without license	44.6	19.6	35.9	29.5	27.9	42.6	
Fought hit or wrestled	58.5	21.2	20.3	32.3	. 45.2	22.6	.001
Beat up someone	86.4	8.2	5.4	53.2	32.3	14.5	.001
Drank, parents absent	26.4	16.8	56.8	17.7	8.1	74.2	.05
Drove car while intoxicated	81.3	11.4	7.3	71.0	19.4	9.7	
Smoked marijuana	86.0	5.4	8.6	72.6	21.0	6.5	.001
Used other drugs	89.2	5.1	5.7	88.7	3.2	8.1	

مايىسى بىلىمى يارىپى ئېلىپى

 $| \cdot | |$

20

is no significant difference between Anglo and Indian males in the use of drugs other than marijuana.

Examination of Table 3 reveals a significant difference between Anglo and Indian females in the frequency of commission of 18 of the 29 offenses. As in the above analysis, the following offenses were found to be committed significantly more frequently by Indian than Anglo females: truancy, skipped school, signed someone else's name to a school excuse, ran away from home, let air out of tires, broke windows, broke down clotheslines, etc., put paint on something where it didn't belong, took things from desks or lockers at school, took things worth under \$2, took things worth between \$2 and \$50, took things worth over \$50, fought, beat up someone, and smoked marijuana. In addition, Indian females indicated that they more frequently disobeyed teachers or other school officials, drank while parents or guardians were absent and broke street lights. When frequency of commission of the offenses is considered, rather than simply whether or not the offense was committed during the past year, the difference between Indian and Anglo females is not significant for driving a car without a license or permit. Thus, from this analysis it is clear that not only does a higher proportion of Indian than Anglo females commit a number of offenses involving running away from home, the school, vandalism, theft and fighting but they also tend to commit these offenses more frequently than do Anglo females; and, Indian females also tend to drink alcoholic beverages in the absence of parents or guardians more frequently than Anglo females.

Convictions

Table 4 presents data concerning convictions for traffic offenses other than parking violations and offenses other than traffic offenses. Differences between Anglo and I ian males are not statistically significant for either type of offense. Differences between Anglo and Indian females are, however, significant for both types of offenses. A significantly higher proportion of Anglo than Indian females have been convicted of a traffic offense other than a parking violation while a significantly higher proportion of Indian than Anglo females have been convicted of an offense other than a traffic offense.


Conclusion

The data presented in this chapter indicate that except for certain offenses involving the school there is little difference in the reported delinquency involvement of Indian and Anglo males. Thus, to the degree that the Indian male is more delinquent that the Anglo male the offenses involved are relatively minor and seem to point primarily to greater problems in relation to the school. The situation is, however, very different for females. A higher percentage of Anglo than Indian females have been convicted of traffic offenses other than parking violations. But, a higher proportion of Indian than Anglo females have been convicted of an offense other than a traffic offense; and, Indian females are more frequently involved in running away from home, drinking alcoholic beverages in the

Percent of Respondents Convicted of Traffic Offenses Other Than Parking Violations and Offenses Other Than Traffic Offenses, by Sex and Race

		ale
o Indian	Anglo	Indian
9.2	6.3	0.0*
21.5	6.6	17.7**
	9.2	9.2 6.3

**Difference of proportions test: Z = 2.878, p = .004



absence of parents or guardians, and a variety of offenses centering around the school, vandalism, theft and fighting. Thus, although the Indian male appears, on the average, to be only slightly more delinquent than the Anglo male, there is little doubt that the Indian female is considerably more delinquent, on the average, than the Anglo female.

The analysis in this chapter has focused on a comparison of Indian and Anglo delinquency controlling for sex. Differences in Indian and Anglo delinquency involvement have been emphasized. Examination of the data presented here show, however, that a high proportion of <u>both</u> Indian and Anglo youth of both sexes have frequently engaged in numerous types of acts that could, under Wyoming statutes, be defined as delinquency. Some of these types of acts are relatively minor and would not be considered to constitute crimes if committed by an adult. On the other hand, perhaps a surprising number of youth admit having committed acts that are misdemeanors under Wyoming law, and many have committed acts that constitute felonies -- such as grand larceny.

CHAPTER IV SOCIAL CLASS AND DELINQUENCY

This chapter explores the relationship between social class and delinquency. The basic question to be considered is whether or not differences that have been found between Anglos and Indians with respect to delinquency involvement are due to differences in social class distribution.

The relationship between social class and delinquency has been a matter of long and continuing debate. Numerous studies have found an inverse relationship between social class and delinquency, and several theorists have attempted to explain this relationship. For example, Miller holds that "lower class culture is a distinctive tradition many centuries old with an integrity of its own. (1958:19)." Furthermore, he holds that: "The lower class way of life...is characterized by a set of focal concerns -- areas or issues which command widespread and persistent attention and a high degree of emotional involvement (1958:6). These focal concerns include "trouble," "toughness," "smartness," "excitement," "fate," "autonomy," "belonging," and "status." According to Miller (1958:18):

- 1. Following cultural practices which comprise essential elements of the total life pattern of lower class culture automatically violates certain legal norms.
- 2. In instances where alternate avenues to similar objectives are available, the non-law-abiding avenue frequently provides a relatively greater and more immediate return for a relatively smaller investment of energy.

3. The "demanded" tesponse to certain situations recurrently engendered within lower class culture involves the commission of illegal acts.

Glaser (1971) has pointed out that the lower class environment encompasses conditions which are not conducive to the learning of conforming behavior. Among these conditions are run-down homes in over-crowded neighborhoods, inadequate food and medical care, family disorganization, deprivation, and high visibility of certain types of criminal activities such as drug pushing, prostitution and graft. Much earlier Shaw emphasized that many slum youth are in essence recruited into criminal activities through intimate association with older offenders. This is exemplified in the following quotation

from his book The Jack-Roller (1930:54).

Stealing in the neighborhood was a common practice among the children and approved of by the parents. Whenever the boys got together they talked about robbing and made more plans for stealing. I hardly knew any boys who did not go robbing. The little fellows went in for petty stealing, breaking into freight cars, and stealing junk, The older guys did big jobs like stick-ups, burglary, and stealing autos. The little fellows admired the "big shots" and longed for the day when they could get into the big racket. Fellows who had "done time" were the big shots and looked up to and gave the little fellows tips on how to get by and pull off big jobs.

In developing his anomie theory of deviant behavior, Robert Merton concluded that: "...it appears from our analysis that the greatest pressures toward deviation are exerted upon the lower strata. Cases in point permit us to detect the sociological mechanisms involved in producing these pressures. Several researches have shown that specialized areas of vice and crime constitute a "normal" response to a situation where the cultural emphasis upon pecuniary

success has been absorbed, but where there is little access to conventional and legitimate means for becoming successful ... Despite our persisting open-class-ideology, advance toward the success goal is relatively rare and notably difficult for those armed with little fomal education and few economic resources. The dominant pressure leads toward the gradual attenuation of legitimate, but by and large ineffectual, strivings and the increasing use of illegitimate, but more or less effective, expedients (1968:199-200)." In the development of their differential opportunity theory

27

Cloward and Ohlin (1960) also imply that higher rates of crime and delinguency should be found among the lower than the middle and upper classes. They emphasize that:

We believe that each individual occupies a position in both legitimate and illegitimate opportunity structures. This is a new way of defining the situation. The theory of anomie views the individual primarily in terms of the legitimate opportunity structure. It poses questions regarding differentials in access to legitimate routes to success-goals; at the same time it assumes either that illegitimate avenues to success-goals are freely available or that differentials in their availability are of little significance... The culturaltransmission and the differential-association tradition, on the other hand, assume that access to illegitimate means is variable, but it does not recognize the significance of comparable differentials in access to legitimate means... The concept of differential opportunity structures permits us to unite the theory of anomie, which recognizes the concept of differentials in access to legitimate means, and the "Chicago tradition," in which the concept of differentials in access to illegitimate means is implicit. We can now look at the individual, not simply in relation to one or the other system of means, but in relation to both legitimate and illegitimate systems. (1960:150-151)

The obvious implication of differential opportunity theory is that while there tends to be a direct relationship between social class and access to legitimate opportunity structures there is an

inverse relationship between social class and access to various illegitimate opportunities; and, as a consequence one should expec expect to find higher rates of involvement in illegitimate activities among persons toward the bottom of the class hierarchy. Finally, in a recent study of lower-class conventional criminals Casper (1972:148-149) has noted that:

The men interviewed have by and large "accepted" the norms implicit in the criminal law. But they have not "internalized" them. This is a somewhat subtle distinction, but I think it is crucial to understanding their relationship to the law and the reasons that they broke it. "Internalizing" a norm can be conceptualized as involving four steps: (1) acknowledging that the norm exists and understanding what behavior is prescribed or proscribed; (2) acknowledging the authoritativeness of the norm: accepting that it ought to be followed (such acceptance may be the product of a variety of factors: of a sense that the behavior prescribed enjoys a moral status, of an instrumental calculation that following a norm will provide benefits to the person by maintaining his property or protecting himself; of knowledge that failure to obey the norm will produce punishment that makes disobedience not worthwhile); (3) developing feelings of virtue (or self-worth) when one engages in conduct in conformity with the norm and guilt (negative feelings about oneself) when one violates the norm. (4) As a consequence of the first three steps, a norm is internalized when a person has a basic predisposition to behave in ways that are congruent with the norm. Only in extraordinary circumstances will the person consider violating the norm ... The men I interviewed have not, by and large, internalized these norms. They have achieved the first two steps, but not the third or fourth.

Thus, because of incomplete internalization of norms, including legal norms, the violation of norms by lower class persons appears to be more probable than their violation by higher status persons, particularly under conditions of inadequate access to legitimate means of attaining culturally induced goals or aspirations.

Race, Class and Delinquency

As is apparent from Table 5 the Indian youth included in this study are disproportionately concentrated in the lower class, are somewhat underrepresented in the working class, and are distinctly underrepresented in the middle class.* Thus, it is possible that some of the differences that have been found in Indian and Anglo delinquency involvement are due to their differential social class distribution.

Tables 6, 7, and 8 present the percentage of Indian and Anglo youth who indicated that they had committed various delinquent acts during the past year by social class and sex. The data presented in these tables should be interpreted with caution because of the small number of persons, particularly Indians, in most of the categories. Had the number of persons in the sample been larger many of the differences not found to be significantly different in this analysis would no doubt be significant.**

Middle-Class Males

A significant difference between Indian and Anglo males was found for only two of the items--took a car without the owner's permission and used drugs other than marijuana. In both cases a higher proportion of Indian than Anglo males indicated having committed the act during the past year.

**Significance determined through the difference of proportions test.

^{*}Social Class was determined through the use of August B. Hollingshead's Two Factor Index of Social Position. New Haven: 1957. Classes I, II and III have been combined as "middle class" here because of the small number of persons in Classes I and II. Class IV is working class, and Class V is lower class.

Distribution of Respondents by Race and Social Class

and the second secon

 $\left(\frac{1}{2} + \frac$

이 지수는 것 같은 것 같은 것 같은 것 같아. 같아? 나라 가

. . .

		A	nglo	Ind	ian
Social Class	an a	 #	95	#	ક
Middle Class		256	38.7	21	16.7
Working Class		356	53.8	61	48.4
Lower Class	· · · · · · · · · · · · · · · · · · ·	50	7.6	44	34.9
Totals		662	100.1	126 ,	100.0
$x^2 = 81.62, 2df,$	p<.001				14

		ercent Comm Male			Female	
Delinquent Act	Anglo	Indian	P	Anglo	Indian	P
Iruancy	38.7	62.5		26.5	53.8	.041
Skipped school	50.0	62.5		49.5	46.2	a 0-9_
Disobeyed teacher, school official	69.3	100.0	e de la companya de l	66.7	76.9	
Signed name to school excuse	15.7	0.0		18.4	30.8	•
Disobeyed parents	95.0	100.0		96.5	100.0	
Defied parents to their face	43.3	37.5		48.2	16.7	.037
Ran away from home	6.4	12.5		10.5	15.4	.05
Said mean things to get even	81.6	62.5		89.5	100.0	
Tade anonymous telephone calls	.39.7	12.5		41.2	38.5	· · ·
Irespassed	74.5	57.1		79.8	84.6	
Let air out of tires	35.0	50.0	an a	14.0	38.5	.02
Marked on desk, wall, etc.	77.3	85.7		82.5	100.0	
Thrown eggs, garbage, etc.	48.9	28.6		14.9	23.1	
Broke windows	30.7	28.6		9.6	30.8	.02
Broke down clotheslines, etc.	24.1	14.3		14.0	46.2	.00
Put paint on something	26.2	0.0		23.7	38.5	
Broke street light	29.1	12.5	a star a	5.3	23.1	.01
look things from desks, etc. at school	24.3	25.0		7.9	15.4	
Took things worth under \$2	42.4	37.5		31.9	61.5	.03
Took things worth \$2 to \$50	12.2	25.0		9.7	23.1	
rook things worth over \$50	4.3	12.5		0.9	7.7	
look car without owner's permission	10.7	37.5	.024	13.2	30.8	
Drove car without license	59.0	50.0		54.5	61.5	
Fought hit or wrestled	62.4	75.0		36.0	61.5	
Beat up someone	38.3	50.0		'8. 8	53.8	.00
Drank, parents absent	81.7	87.5		71.9	69.2	
Drove car while intoxicated	35.9	37.5	*	15.8	23.1	
Smoked marijuana	17.5	12.5		15.9	30.7	
Jsed other drugs	2.1	25.0	.001	10.6	30.7	.03

142

8

Percentage of Indian and Anglo Middle-Class Youth Who Indicated That They Had Committed Various Delinquent Acts During the Fast Year, by Sex

Number

13 -

113

According to the second second second

Percentage of Indian and Anglo Working-Class Youth Who Indicated that They Had Committed Various Delinquent Acts During the Past Year, by Sex

승규는 것이 아직 물건이 가지 않는 것이 많이 많이 많이 했다.		Male		Female			
Delinquent Act	Anglo	Indian	P	Anglo	Indian	P	
Iruancy	46.7	71.4	.007	34.9	41.7		
Skipped school	51.6	65.7		46.2	64.0		
Disobeyed teacher, school official	67.9	75.0		60.5	64.0		
Signed name to school excuse	14.8	25.0		21.8	37.5		
Disobeyed parents	89.6	88.9		92.4	100.0		
Defied parents to their face	42.6	41.7		47.7	54.2		
Ran away from home	11.5	19.4		15.2	25.0		
Said mean things to get even	81.5	75.0		88.4	92.0		
lade anonymous telephone calls	34.8	22.2		40.7	36.0		
Irespassed	76.0	77.8		73.7	80.0		
et air out of tires	36.1	33.3		18.6	20.0		
Marked on desk, wall, etc.	81.0	77.8		85.5	84.0		
Thrown eggs, garbage, etc.	42.9	41.7		20.3	28.0		
Broke windows	31.7	36.1		4.1	8.0		
Broke down clotheslines, etc.	21.9	30.6		7.6	12.0		
Put paint on something	29.9	30.6		16.3	32.0		
Broke street light	23.4	30.6		5.8	8.0	e e e	
look things from desks, etc. at school	22.0	38.9	.032	8.2	25.0	.011	
look things worth under \$2	45.4	47.2		31.8	41.7		
fook things worth \$2 to \$50	18.0	13.9		7.6	12.5		
look things worth over \$50	4.9	8.3		1.2	0.0		
fook car without owner's permission	15.3	11.1		8.8	8.3		
Drove car without license	68.1	77.8		57.1	70.8		
Yought hit or wrestled	69.4	66.7		45.9	64.0		
Beat up someone	43.2	58.3		14.0	40.0	.001	
Drank, parents absent	81.0	77.7		72.6	92.0	.036	
Drove car while intoxicated	38.0	55.6	.049	18.6	28.0		
Moked marijuana	19.7	25.0	•	11.8	25.0		
Jsed other drugs	8.2	16.6	n an an an an	9.4	4.1		

÷,	Percentage of	Indian	and Anglo	Iower-Class	: Youth Who	Indicated	that They	Had	Committed	Various
			Delinq	uent Acts Du	ring the P	ast Year, i	by Sex			

MaleDelinquent ActAngloIndianPTruancy23.850.0Skipped school30.073.7.000Disobeyed teacher, school official71.450.0Signed name to school excuse28.626.3Disobeyed parents81.080.0Defied parents to their face38.125.0Ran away from home19.021.1Said mean things to get even76.290.0Made anonymous telephone calls23.85.0Trespassed95.080.0Let air out of tires33.345.0Marked on desk, wall, etc.66.770.0Thrown eggs, garbage, etc.33.325.0Broke Windows38.125.0Broke dwin clotheslines, etc.28.630.0Put paint on something33.325.0Broke street light28.610.0Took things worth under \$242.963.2Took things worth over \$504.85.3Took things worth over \$504.85.3Took car without icense71.468.4Fought hit or wrestled61.980.0Beat up someone47.675.0Drank, parents absent71.463.1Drove car while intoxicated38.025.0Snoked marijuana14.226.3Used other drugs4.711.7	various per	rious Delinquent Acts			
Truancy 23.8 50.0 Skipped school 30.0 73.7 .006 Disobeyed teacher, school official 71.4 50.0 Signed name to school excuse 28.6 26.3 Disobeyed parents 81.0 80.0 Defied parents to their face 38.1 25.0 Ran away from home 19.0 21.1 Said mean things to get even 76.2 90.0 Made anonymous telephone calls 23.8 5.0 Trespassed 95.0 80.0 Let air out of tires 33.3 45.0 Marked on desk, wall, etc. 66.7 70.0 Thrown eggs, garbage, etc. 33.3 20.0 Broke down clotheslines, etc. 28.6 30.0 Put paint on something 33.3 25.0 Broke street light 28.6 10.0 Took things worth water \$2 42.9 63.2 Took things worth water \$2 42.9 63.2 Took things worth over \$50 4.8 5.3 Took things worth over \$50 4.8 5.3 Took things worth over \$50 <td< th=""><th>.</th><th colspan="3">Female</th></td<>	.	Female			
Skipped school 30.0 73.7 .000 Disobeyed teacher, school official 71.4 50.0 Signed name to school excuse 28.6 26.3 Disobeyed parents 81.0 80.0 Defied parents to their face 38.1 25.0 Ran away from home 19.0 21.1 Said mean things to get even 76.2 90.0 Made anonymous telephone calls 23.8 5.0 Trespassed 95.0 80.0 Let air out of tires 33.3 45.0 Marked on desk, wall, etc. 66.7 70.0 Thrown eggs, garbage, etc. 33.3 25.0 Broke Windows 38.1 25.0 Broke down clotheslines, etc. 28.6 30.0 Put paint on something 33.3 25.0 Broke street light 28.6 10.0 Took things worth under \$2 42.9 63.2 Took things worth s2 to \$50 14.3 26.3 Took things worth over \$5 4.8 5.3 Took things worth over \$5.0 4.8 5.3 Took car without license	Anglo	Indian	P		
Skipped school 30.0 73.7 .000 Disobeyed teacher, school official 71.4 50.0 Signed name to school excuse 28.6 26.3 Disobeyed parents 81.0 80.0 Defied parents to their face 38.1 25.0 Ran away from home 19.0 21.1 Said mean things to get even 76.2 90.0 Made anonymous telephone calls 23.8 5.0 Trespassed 95.0 80.0 Let air out of tires 33.3 45.0 Marked on desk, wall, etc. 66.7 70.0 Thrown eggs, garbage, etc. 33.3 25.0 Broke windows 38.1 25.0 Broke down clotheslines, etc. 28.6 30.0 Put paint on something 33.3 25.0 Broke street light 28.6 10.0 Took things worth under \$2 42.9 63.2 Took things worth over \$50 4.8 5.3 Took things worth over \$50 4.8 5.3 Took things worth over \$50 4.8 5.3 Took things worth over \$50	41.4	62.5			
Disobeyed teacher, school official 71.4 50.0 Signed name to school excuse 28.6 26.3 Disobeyed parents 81.0 80.0 Defied parents to their face 38.1 25.0 Ran away from home 19.0 21.1 Said mean things to get even 76.2 90.0 Made anonymous telephone calls 23.8 5.0 Trespassed 95.0 80.0 Let air out of tires 33.3 45.0 Marked on desk, wall, etc. 66.7 70.0 Thrown eggs, garbage, etc. 33.3 25.0 Broke windows 38.1 25.0 Broke down clotheslines, etc. 28.6 10.0 Put paint on something 33.3 25.0 Broke street light 28.6 10.0 Took things from desks, etc. at school 19.0 36.8 Took things worth over \$50 14.3 26.3 Took things worth over \$50 4.8 5.3 Took things worth over \$50 4.8 5.3 Took car without license 71.4 68.4 Fought hit or wrestled		66.7	.020		
Signed name to school excuse28.626.3Disobeyed parents81.080.0Defied parents to their face38.125.0Ran away from home19.021.1Said mean things to get even76.290.0Made anonymous telephone calls23.85.0Trespassed95.080.0Let air out of tires33.345.0Marked on desk, wall, etc.66.770.0Thrown eggs, garbage, etc.33.320.0Broke windows38.125.0Broke down clotheslines, etc.28.630.0Put paint on something33.325.0Broke street light28.610.0Took things from desks, etc. at school19.036.8Took things worth under \$242.963.2Took things worth over \$504.85.3Took things worth over \$504.85.3Took car without license71.468.4Fought hit or wrestled61.980.0Beat up someone47.675.0Drank, parents absent71.463.1Drove car withe intoxicated38.025.0Smoked marijuana14.226.3	48.3	83.3	200°		
Disobeyed parents81.080.0Defied parents to their face38.125.0Ran away from home19.021.1Said mean things to get even76.290.0Made anonymous telephone calls23.85.0Trespassed95.080.0Let air out of tires33.345.0Marked on desk, wall, etc.66.770.0Thrown eggs, garbage, etc.33.320.0Broke windows38.125.0Broke dówn clotheslines, etc.28.630.0Put paint on something33.325.0Broke street light28.610.0Took things worth under \$242.963.2Took things worth over \$504.85.3Took car without owner's permission14.310.5Drove car without license71.468.4Fought hit or wrestled61.980.0Beat up someone47.675.0Drank, parents absent71.463.1Drove car withe intoxicated38.025.0	27.6	54.2	.049		
Defied parents to their face38.125.0Ran away from home19.021.1Said mean things to get even76.290.0Made anonymous telephone calls23.85.0Trespassed95.080.0Iet air out of tires33.345.0Marked on desk, wall, etc.66.770.0Thrown eggs, garbage, etc.33.320.0Broke windows39.125.0Broke down clotheslines, etc.28.630.0Put paint on something33.325.0Broke street light28.610.0Took things worth under \$242.963.2Took things worth over \$5014.326.3Took things worth over \$504.85.3Took car without license71.468.4Fought hit or wrestled61.980.0Beat up someone47.675.0Drove car while intoxicated38.025.0Smoked marijuana14.226.3	93.1	87.5	8 U I J		
Ran away from home19.021.1Said mean things to get even76.290.0Made anonymous telephone calls23.85.0Trespassed95.080.0Let air out of tires33.345.0Marked on desk, wall, etc.66.770.0Thrown eggs, garbage, etc.33.320.0Broke Windows38.125.0Broke down clotheslines, etc.28.630.0Put paint on something33.325.0Broke street light28.610.0Took things from desks, etc. at school19.036.8Took things worth \$2 to \$5014.326.3Took things worth over \$504.85.3Took car without license71.468.4Fought hit or wrestled61.980.0Beat up someone47.675.0Drank, parents absent71.463.1Drove car while intoxicated38.025.0Smoked marijuana14.226.3	48.3	33.3	· · ·		
Said mean things to get even76.290.0Made anonymous telephone calls23.85.0Trespassed95.080.0Let air out of tires33.345.0Marked on desk, wall, etc.66.770.0Thrown eggs, garbage, etc.33.320.0Broke Windows38.125.0Broke down clotheslines, etc.28.630.0Put paint on something33.325.0Broke street light28.610.0Took things from desks, etc. at school19.036.8Took things worth under \$242.963.2Took things worth over \$504.85.3Took car without owner's permission14.310.5Drove car without license71.468.4Fought hit or wrestled61.980.0Beat up someone47.675.0Drank, parents absent71.463.1Drove car while intoxicated38.025.0Smoked marijuana14.226.3	13.8	41.7	.022		
Made anonymous telephone calls23.85.0Trespassed95.080.0Let air out of tires33.345.0Marked on desk, wall, etc.66.770.0Thrown eggs, garbage, etc.33.320.0Broke windows38.125.0Broke down clotheslines, etc.28.630.0Put paint on something33.325.0Broke street light28.610.0Took things from desks, etc. at school19.036.8Took things worth under \$242.963.2Took things worth \$2 to \$5014.326.3Took car without owner's permission14.310.5Drove car without license71.468.4Fought hit or wrestled61.980.0Beat up someone47.675.0Drank, parents absent71.463.1Drove car while intoxicated38.025.0Smoked marijuana14.226.3	75.9	91.7			
Trespassed95.080.0Let air out of tires33.345.0Marked on desk, wall, etc.66.770.0Thrown eggs, garbage, etc.33.320.0Broke Windows38.125.0Broke down clotheslines, etc.28.630.0Put paint on something33.325.0Broke street light28.610.0Took things from desks, etc. at school19.036.8Took things worth under \$242.963.2Took things worth over \$5014.326.3Took car without license71.468.4Fought hit or wrestled61.980.0Beat up someone47.675.0Drank, parents absent71.463.1Drove car while intoxicated38.025.0Smoked marijuana14.226.3	48.3	29.2	÷ .		
Let air out of tires33.345.0Marked on desk, wall, etc.66.770.0Thrown eggs, garbage, etc.33.320.0Broke windows38.125.0Broke down clotheslines, etc.28.630.0Put paint on something33.325.0Broke street light28.610.0Took things from desks, etc. at school19.036.8Took things worth under \$242.963.2Took things worth \$2 to \$5014.326.3Took things worth over \$504.85.3Took car without owner's permission14.310.5Drove car without license71.468.4Fought hit or wrestled61.980.0Beat up someone47.675.0Drank, parents absent71.463.1Drove car while intoxicated38.025.0Smoked marijuana14.226.3	79.3	87.5			
Marked on desk, wall, etc.66.770.0Thrown eggs, garbage, etc.33.320.0Broke Windows38.125.0Broke down clotheslines, etc.28.630.0Put paint on something33.325.0Broke street light28.610.0Took things from desks, etc. at school19.036.8Took things worth under \$242.963.2Took things worth \$2 to \$5014.326.3Took things worth over \$504.85.3Took car without owner's permission14.310.5Drove car without license71.468.4Fought hit or wrestled61.980.0Beat up someone47.675.0Drank, parents absent71.463.1Drove car while intoxicated38.025.0Smoked marijuana14.226.3	20.7	33.3			
Thrown eggs, garbage, etc.33.320.0Broke Windows38.125.0Broke dòwn clotheslines, etc.28.630.0Put paint on something33.325.0Broke street light28.610.0Took things from desks, etc. at school19.036.8Took things worth under \$242.963.2Took things worth \$2 to \$5014.326.3Took things worth over \$504.85.3Took car without owner's permission14.310.5Drove car without license71.468.4Fought hit or wrestled61.980.0Beat up someone47.675.0Drank, parents absent71.463.1Drove car while intoxicated38.025.0Smoked marijuana14.226.3	65.5	91.7	.023		
Broke Windows38.125.0Broke down clotheslines, etc.28.630.0Put paint on something33.325.0Broke street light28.610.0Took things from desks, etc. at school19.036.8Took things worth under \$242.963.2Took things worth \$2 to \$5014.326.3Took things worth over \$504.85.3Took car without owner's permission14.310.5Drove car without license71.468.4Fought hit or wrestled61.980.0Beat up someone47.675.0Drank, parents absent71.463.1Drove car while intoxicated38.025.0Smoked marijuana14.226.3	6.9	25.0	0 U 21 3		
Broke dòwn clotheslines, etc.28.630.0Put paint on something33.325.0Broke street light28.610.0Took things from desks, etc. at school19.036.8Took things worth under \$242.963.2Took things worth \$2 to \$5014.326.3Took things worth over \$504.85.3Took car without owner's permission14.310.5Drove car without license71.468.4Fought hit or wrestled61.980.0Beat up someone47.675.0Drank, parents absent71.463.1Drove car while intoxicated38.025.0Smoked marijuana14.226.3	. 6.9	20.8			
Put paint on something33.325.0Broke street light28.610.0Took things from desks, etc. at school19.036.8Took things worth under \$242.963.2Took things worth \$2 to \$5014.326.3Took things worth over \$504.85.3Took car without owner's permission14.310.5Drove car without license71.468.4Fought hit or wrestled61.980.0Beat up someone47.675.0Drank, parents absent71.463.1Drove car while intoxicated38.025.0Smoked marijuana14.226.3	13.8	33.3	. 001		
Broke street light28.610.0Took things from desks, etc. at school19.036.8Took things worth under \$242.963.2Took things worth \$2 to \$5014.326.3Took things worth over \$504.85.3Took car without owner's permission14.310.5Drove car without license71.468.4Fought hit or wrestled61.980.0Beat up someone47.675.0Drank, parents absent71.463.1Drove car while intoxicated38.025.0Smoked marijuana14.226.3	10.3	37.5	.018		
Took things from desks, etc. at school19.036.8Took things worth under \$242.963.2Took things worth \$2 to \$5014.326.3Took things worth over \$504.85.3Took car without owner's permission14.310.5Drove car without license71.468.4Fought hit or wrestled61.980.0Beat up someone47.675.0Drank, parents absent71.463.1Drove car while intoxicated38.025.0Smoked marijuana14.226.3	6.9	4.2			
Took things worth under \$242.963.2Took things worth \$2 to \$5014.326.3Took things worth over \$504.85.3Took car without owner's permission14.310.5Drove car without license71.468.4Fought hit or wrestled61.980.0Beat up someone47.675.0Drank, parents absent71.463.1Drove car while intoxicated38.025.0Smoked marijuana14.226.3	3.4	33.3	.004		
Took things worth \$2 to \$5014.326.3Took things worth over \$504.85.3Took car without owner's permission14.310.5Drove car without license71.468.4Fought hit or wrestled61.980.0Beat up someone47.675.0Drank, parents absent71.463.1Drove car while intoxicated38.025.0Smoked marijuana14.226.3	31.0	50.0	• • • •		
Took things worth over \$504.85.3Took car without owner's permission14.310.5Drove car without license71.468.4Fought hit or wrestled61.980.0Beat up someone47.675.0Drank, parents absent71.463.1Drove car while intoxicated38.025.0Smoked marijuana14.226.3	20.7	25.0			
Took car without owner's permission14.310.5Drove car without license71.468.4Fought hit or wrestled61.980.0Beat up someone47.675.0Drank, parents absent71.463.1Drove car while intoxicated38.025.0Smoked marijuana14.226.3	3.4	12.5			
Drove car without license71.468.4Fought hit or wrestled61.980.0Beat up someone47.675.0Drank, parents absent71.463.1Drove car while intoxicated38.025.0Smoked marijuana14.226.3	10.3	16.7			
Fought hit or wrestled61.980.0Beat up someone47.675.0Drank, parents absent71.463.1Drove car while intoxicated38.025.0Smoked marijuana14.226.3	48.3	75.0	.048		
Beat up someone47.675.0Drank, parents absent71.463.1Drove car while intoxicated38.025.0Smoked marijuana14.226.3	37.9	75.0	,007		
Drank, parents absent71.463.1Drove car while intoxicated38.025.0Smoked marijuana14.226.3	31.0	50.0			
Drove car while intoxicated 38.0 25.0 Smoked marijuana 14.2 26.3	86.2	86.3			
Smoked marijuana 14.2 26.3	31.0	33.3			
	21.4	29.2			
	20.6	8.3			
,是你们的事事,你们就是你们的事情,你是你们的事情,你们就是你们的事情,你们的你们的?""你们们的你们,你们们的你们的?""你们,你们们不是你们的,你们们不是你们		an a			
	· · · ·				

Middle-Class Females

TAIR2:

A significant difference between Indian and Anglo females was found for nine of the items. A significantly higher proportion of Anglo than Indian females defied parents to their face, while a higher proportion of Indian females were involved in truancy, letting air out of tires, breaking down clotheslines, etc., breaking street lights, taking things worth under \$2, beating up someone and using drugs other than marijuana.

- -

Working-Class Males

A significant difference between Indian and Anglo working-class males was found for only three of the items -- truancy, took things from desks or lockers at school, and drove a car while intoxicated. In each case a higher proportion of Indian than Anglo males indicated having committed the offense during the past year.

Working-Class Females

A significant difference between Indian and Anglo working-class females was found for three of the items -- took things from desks or lockers at school, beat up someone, and drank when parents or guardians were absent. In each case a higher proportion of Indian than Anglo females indicated having committed the offense during the past year.

Lower-Class Males

Only one significant difference was found between Indian and Anglo lower-class males -- skipped school -- and this offense was committed by a higher proportion of Indian than Anglo males.

Lower-Class Females

A significant difference between Indian and Anglo lowerclass females was found for nine of the items -- skipped school, disobeyed teacher or school official, signed someone else's name to a school excuse, ran away from home, marked on desks, etc., put paint on something where it didn't belong, took things from desks or lockers at school, took a car without the owner's permission, and fought. In each case a higher proportion of Indian than Anglo females indicated having committed the offense during the past year.

Convictions

Tables 9 and 10 present data concerning convictions for traffic offenses other than parking violations and offenses other than traffic offenses by social class, race and sex. No significant differences were found between Indian and Anglo males for either type of offense when social class is controlled. The data do indicate, however, that a significantly higher percentage of Anglo than Indian working-class females have been convicted of a traffic offense other than a parking violation; and, a significantly higher proportion of Indian than Anglo lower-class females have been convicted of an offense other than a traffic offense.

Conclusion

From the above analysis it is clear that when social class is controlled there are few significant differences between Anglo

Table	9

.

Percent of Female Respondents Convicted of Traffic Offenses Other than Parking Violations and Offenses Other than Traffic Offenses, by Race

	Middle-Class		Working-Class		Lower-Class	
Convictions	Anglo	Indian	Anglo	Indian	Anglo	Indian
Traffic offense other than parking	7.9	0.0	6.4	0.0*	3.4	0.0
Offense other than traffic offense	5.3	15.4	8.1	16.0	3.4	20.8**

*Z = 4.117, p = .001


**Z = 1.99, p = .046



Table	10

Percent of Male Respondents Convicted of Traffic Offenses Other than Parking Violations and Offenses Other than Traffic Offenses, by Race

				the second second		
	Middle	-Class	Workin	g-Class	Lower	-Class
Convictions	Anglo	Indian	Anglo	Indian	Anglo	Indian
Traffic offense other than parking	15.7	12.5	19.0	11.1	14.3	5.3
Offense other than traffic offense	17.3	12.5	18.5	27.8	19.0	15.8



and Indian males. In each case where differences were found, a higher proportion of Indian than Anglo males admitted having committed the offense during the past year. Thus, the Indian male appears to be only slightly more delinquent than the Anglo male.

Among femáles, working-class Indian youth were found to be only slightly more involved in delinquent acts than Anglo females; however, both middle-class and lower-class Indian females appear to be considerably more delinquent than middle and lower-class Anglos.

CHAPTER V

Studies based upon official records have consistently found a higher delinquency rate among American Indians than the general American population. There are, however, a number of problems associated with delinquency studies based upon official records. Many offenses are never discovered, or if discovered are not reported to law enforcement agencies, of if reported are not recorded in official records. In addition, nationally only about one in five offenses known to the police is cleared through arrest; and, it is only when an offense is cleared through arrest that the characteristics of the offender are known. Thus, those offenses which are recorded in official records and those which are cleared through arrest reflect not only the incidence of delinquent behavior in a population but also the manner in which the law is administered.

The present study is based upon a self-report questionnaire that was administered to ninth through twelfth grade students at Lander Valley High School and Wind River High School in early May of 1972. The self-report design of the study obviates the problems of studies based on official records mentioned above. In addition to background information, the questionnaire contained

SUMMARY AND CONCLUSIONS

several items concerning alcohol and drug use and twenty-five items dealing with the commission of a variety of delinquent acts ranging from juvenile status offenses to felonies. The twenty-five deliquency items plus two alcohol items and two drug items are analyzed in this report. The analysis focuses on a comparison of Indian and Anglo delinquency involvement controlling first for sex and then for social class and sex.

As detailed in Chapters III and IV of this report, there is little overall difference in the delinquency involvement of Indian and Anglo males -- with the notable exception that Indian males are more involved than Anglo males in offenses centering around the school. On the other hand, the data indicate that compared to the Anglo female the Indian female is considerably more involved in running away from home and in a variety of other offenses centering around the school, vandalism and assault. Other data, contained in Data Book II: A Comparison of Indian and Non-Indian Delinquency in Wyoming, also point to difficutlies in the relationship between Indian youth and the school. Compared to Anglo youth, a significantly higher proportion of both male and female Indian youth have doubts about whether or not they will complete high school, do not plan to attend college, feel that they are not as smart as their peers, receive lower grades in school, and have dropped out of school. Furthermore, Indian males are less involved than Anglo males in extracurricular activities; and, a higher proportion of Indian than Anglo females consider their classes to be dull and boring.

These findings, in addition to those previously presented, leave little doubt that there are problems in the relationship of Indian youth to the school. Further research should be undertaken to ascertain the precise causes of these problems and develop solutions to them.

In conducting research on the relationship between Indian youth and the schools it should not be assumed automatically that the entire problem lies with discriminatory school personnel or the policies, programs or general operation of the schools. It may be that all or a part of the problem lies here, or that whatever the causes of the problem changes in the schools can mitigate or eliminate it. For example, it may be that, however subtly or even unconsciously, some teachers are interacting with or acting toward Indian youth in such a way as to produce problems in the relationship of Indian youth to the school. If so, these attitudes and/or behavior patterns should be identified and corrected. It may be, as Dumont and Wax found in their study of the Tribal Cherokee (1969), that policies, programs, techniques, etc. appropriate in the teaching of white youth, given their cultural background, are inappropriate in teaching Indian youth from a different cultural background. To complicate matters further, it is just possible that the cultural traditions of Shoshone and Arapahoe youth are sufficiently different to require somewhat different teaching techniques for effective learning to take place. If so, these phenomena should be identified and appropriate teaching techniques developed.

Another possibility is that some white students may display anti-Indian attitudes and behavior patterns which make the school situation unpleasant for Indian students. It is also possible that generalized anti-white attitudes among Indian youth developed apart from the school experience may carry over into the school situation. As is often the case with the police, the schools too may be viewed by members of minority groups as representing what is considered to be a repressive white power structure or establishment. Along this line it should be remembered that whether or not grievances Indian youth feel that they have against the schools are in fact real (in the sense that they accurately reflect empirical reality), if they are perceived to be and defined as real they will be real in their consequences.

Some findings from another study currently being conducted by the author are relevant to the above argument. A questionnaire completed in October 1973 by fifth through eighth grade students at Arapahoe, Mill Creek, Fort Washakie and Pavillion schools contained the following rather neutral question: "If you could change the world in any way you wanted, what change would you make?" In response to this question 8.2% of Indian males, 15.6% of Indian females, 3.4% of white males, and 6.8% of white females made statements to the effect that they wanted true equality for minority group peoples in the United States. However, 21.9% of Indian males and 15.6% of Indian females in the sample made

essentially anti-white statements. These were statements such as: "Kill all the white people and get their money." "Kick the whites out of the U. S." and "Nothing but Indians -- no whites." In contrast, no white female made an anti-Indian statement and only one white male made a statement that could be considered to be anti-Indian; and this statement was included in a longer response calling for equality of treatment for Indians: "Treat Indians equal, and make tham work for a change." Given the neutrality of the question, one suspects that if more direct questions were posed the proportion of Indian students indicating anti-white sentiments would be even higher. Thus, there is the possibility that generalized anti-white feelings felt by many Indian youth may carry over into the school situation -- affecting both their perceptions of it and their adjustment to it. Whether any of all of the above possibilities underlie the current problems between Indian youth and the schools, the situation should be researched thoroughly and the precipitating factors, whatever they are, dealt with forthrightly. Other studies have found that the beginnings of a delinquent career are often first noticeable in the relationship between the child and the school. The implication is that if preventive measures can be taken to reduce or eliminate problems between youth -- and here, particularly Indian youth -- and the schools, the development of serious delinquency involvement may be forestalled. Contrary to what might have been expected on the basis of

Contrary to what might have been expected on the basis of previous studies that relied on official records, the findings

did not in general indicate a greater involvement of Indian than Anglo youth in illegal drinking. Overall, a significantly higher proportion of Anglo males drank and drank more frequently in the absence of parents or guardians than was the case for Indian males. Although there is no significant difference in the proportion of Indian and Anglo females who drank in the absence of parents or guardins, Indian females were found to have drunk under these circumstances more frequently than Anglo females. When controls for social class were introduced, no significant differences were found between the proportions of Anglo and Indian males who had drunk an alcoholic beverage in the absence of parents or guardians during the past year. It was found, however, that a significantly higher proportion of Indian than Anglo working-class females had drunk an alcoholic beverage under these conditions. The Analysis controlling for social class also revealed that during the past year a significantly higher proportion of Indian than Anglo working-class males had driven a car while intoxicated. Thus, overall, the findings do not support the conclusion that Indian youth are much more involved than anglo youth in illegal drinking activities.

1......

With respect to illegal drug use, a higher proportion of Indian than Anglo males had used drugs other than marijuana for kicks or pleasure during the past year, and a higher proportion of Indian than Anglo females had smoked marijuana. When frequency of use was considered, no differences were found between Anglo

and Indian males, but Indian females were found to smoke marijuana more frequently than Anglo females.

When controls for social class were introduced, it was found that a higher proportion of both middle-class Indian males and females had used drugs other than marijuana than was the case for their Anglo counterparts. Thus, there is an indication of a slightly greater use of drugs by Indian than Anglo youth -- but the difference is not great.

With regard to convictions, no significant differences were found between Indian and Anglo males for traffic offenses other than parking violations or offenses other than traffic offenses. However, a significantly higher percentage of Anglo than Indian females had been convicted of a traffic offense other than a parking violation and a significantly higher percentage of Indian than Anglo females had been convicted of an offense other than a traffic offense. When controle for social class were introduced, again no significant differences were found between Indian and Anglo males; however, it was found that a significantly higher percentage of Anglo than Indian working-class females had been convicted of a traffic offense other than a parking violation, and a significantly higher proportion of Indian than Anglo lowerclass females had been convicted of an offense other than a traffic offense.

Finally, it should be noted again that this report has focused on differences between the delinquency involvement of

Anglo and Indian youth. Examination of the data indicates that a high proportion of <u>both</u> Anglo and Indian youth of both sexes and all social class levels have engaged in a variety of delinquent acts. Although the majority of the acts are relatively minor, many youth have engaged in what are considered to be serious offenses under Wyoming statutes.

1775

- Casper, Jonathan D.
- 1972 American Criminal Justice: The Defendant's Perspective. Englewood Cliffs: Prentice-Hall.
- Cloward, Richard A. and Lloyd E. Ohlin
- Free Press.
- Committee on Labor and Public Welfare, United States Senate 1968 Hearings Before the Special Subcommittee on the Study of the Education of Indian Children: Ninetieth Congress, First and Second Session. Part 4 (April). Pine Ridge, South Dakota.
- Dozier, Edward P.
- 1966 "Problem drinking among American Indians." Quarterly Journal of Studies on Alcohol. 27 (March):72-87.
- Dumont, Robert V., Jr. and Murray L. Wax 1969 "Cherokee school society and the intercultural classroom." Human Organization 28 (Fall):217-26.
- FBI
 - 1972 Crime in the United States: Uniform Crime Reports. Washington, D. C .: Government Printing Office.
- Forslund, Morris A.
- 1972 Planning Project in Juvenile Delinquency: Prevention and Control of Delinquency among Indian Youth in Wyoming. Laramie: Department of Sociology, University of Wyoming.
- Forslund, Morris A.
- 1973 Data Eook II: A Comparison of Indian and Non-Indian Delinquency in Wyoming. Laramie: Department of Sociology, University of Wyoming.
- Glaser, Daniel
- 1971 Social Deviance. Chicago: Markham Publishing Company.
- Merton, Robert K. 1968 Social Theory and Social Structure. New York: The Free Press.
- Miller, Walter B.
 - of Social Issues 15 (3):5-19.
- Minnis, Mhyra S.
- 1972 "Crime and the American Indian." pp. 319-326 in Howard M. Bahr, Bruce A. Chadwick and Robert C. Day (eds.), Native Americans Today: Sociological Perspectives. New York: Harper and Row.

1960 Delinquency and Opportunity: A Theory of Delinquent Gangs. New York: The

1958 "Lower class culture as a generating milieu of gang delinguency." Journal

CONTINUED

10F2

Quinney, Richard

1970 The Problem of Crime. New York: Dodd, Mead & Company.

Reasons, Charles

1972 "Crime and the American Indian." pp. 319-326 in Howard M. Bahr, Bruce A. Chadwickand Robert C. Day (eds.), Native Americans Today: Sociological Perspectives. New York: Harper and Row.

Riffenburgh, Arthur S.

1964 "Cultural influences and crime among Indian-Americans of the southwest." Federal Probation 23 (September): 38-46.

Shaw, Clifford R.

1930 The Jack Roller: A Delinquent Boy's Own Story. Chicago: University of Chicago Press.

Stewart, Omer

1964 "Questions regarding American Indian criminality." Human Organization 23 (Spring):61-66.

United States Senate Subcommittee Investigating Juvenile Delinquency 1956 Juvenile Delinquency Among the Indians. Washington, D.C. Government Printing Office.

Appendix A

QUESTIONNAIRE

2. Male Female 1. Age 4. Religious Preference Protestant Catholic Jewish Mormon Other (Please specify) 6. Race White (Anglo) White (Spanish-American-Chicano) Black American Indian Oriental Other (please specify) 8. Do you plan to graduate from high school? Definitely yes Probably yes Not sure Probably not Definitely not 11. Family Background I live with both parents I live with my mother I live with my father I live with step parents Other (Please specify) 13. What is your father's occupation? Please be as specific as possible. 15. If your mother works outside the home. what is her occupation?

PART I

) erer

3. Grade in School

5. Attendance at religious services

At least once a week Several times a month Several times a year Once or twice a year Never

7. If you are an American Indian, of what tribe are you a member?

Shoshone Arapahoe Other (Please specify)

9. Do you plan to attend college?

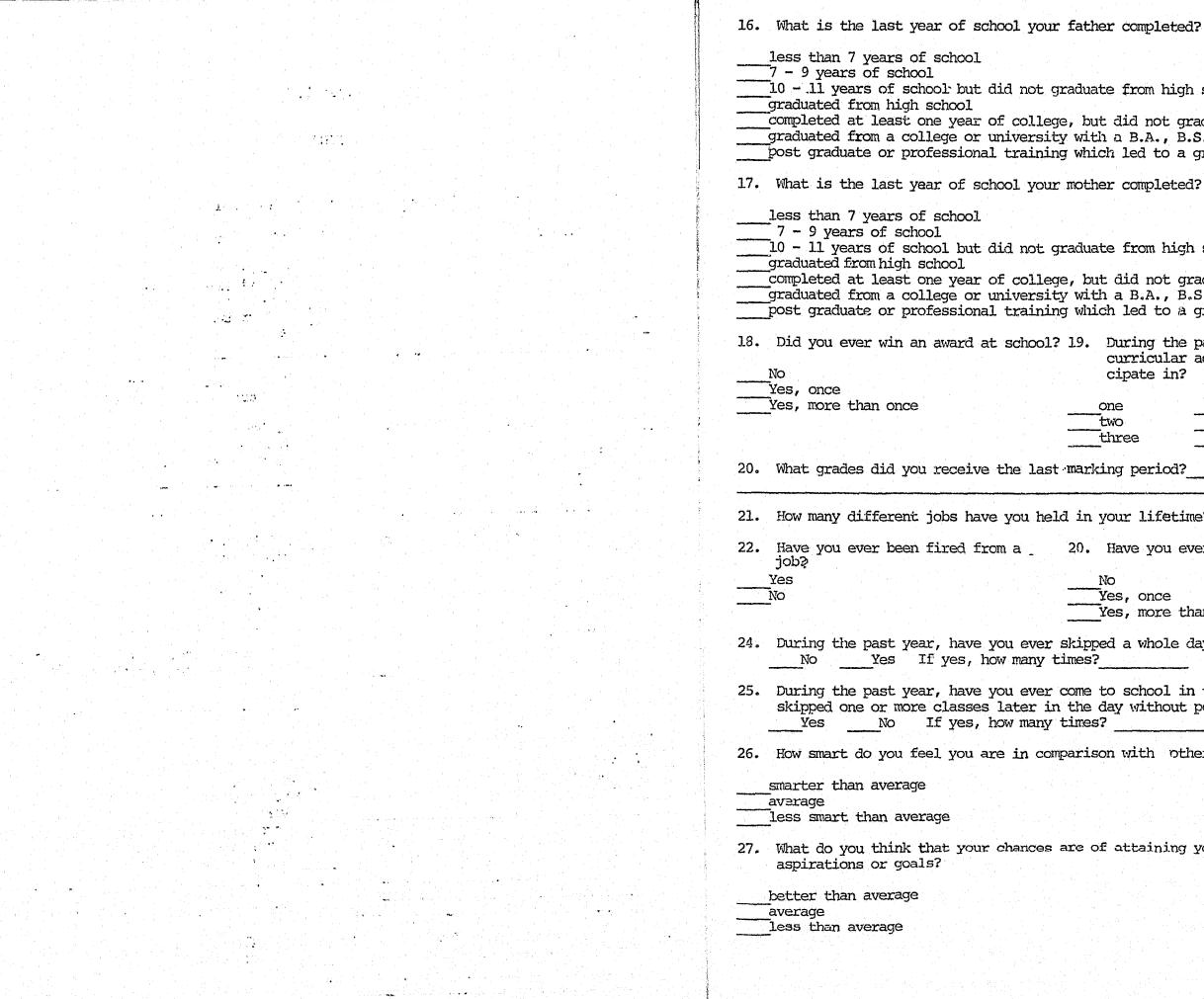
Definitely yes Probably yes Not sure Probably not Definitely not

10. What kind of job do you expect to get when you finish your schooling?

12. My parents are

Married and living together Separated Divorced and not remarried Divorced and only father remarried Divorced and only mother remarried Divorced and both remarried Other (Please specify)

14. Does your mother work outside the home? Yes, Full-time Yes, part-time No



te from high school
t did not graduate 1 a B.A., B.S., or similar degree ch led to a graduate degree
er completed?
te from high school
t did not graduate h a B.A., B.S., or similar degree ch led to a graduate degree
During the past year, how many extra curricular activities did you parti- cipate in?
one four two five three more than five
ing period?
your lifetime?
Have you ever dropped out of school?
No Yes, once Yes, more than once
ed a whole day of school?
to school in the morning and then day without permission? ?
on with others your own age?
f attaining your vocational (job)

28. How well do you get along with your father? less well than average average	29. How well on mother?
better than average	better than
30. Would you "fink" to parents? definitely yes probably yes probably no definitely no	31. Would you definitely probably ye probably no definitely
32. Would you "fink" to police? definitely yes probably yes probably no definitely no	33. Would you away from definitely probably you definitely
34. Would you hide a friend in trouble with the law? definitely yes probably yes probably no definitely no	35. If you wer mess aroun definitely probably you probably no definitely
36. If you were going to church, would you go mess around with your friends instead? definitely yes probably yes probably no definitely no	37. If you wer go mess an definitely probably ye probably no definitely
38. Would you skip school with friends? definitely yes probably yes probably no definitely no	39. Would you some stuf: definitely probably ye definitely
40. Would you go steal gas with friends: 	2 41. Would you told you definitely probably ye probably no definitely
PART II FOR EACH OF THE QUESTIONS IN PART II, E ENGAGED IN THE TYPE OF ACTION INDICATED D	
42. Walked on some grass, yards, or fiel one or two times three or four times five to ten times	lds where you wer more than t none

51 do you get along with your than average in average "fink" to teachers? yes es 0 no hide a friend who had run home? yes res 10 no ere watching TV, would you go ind with friends instead? yes es 10 no ere doing homework, would you around with friends instead? yes res 10 no break into a place and steal Ef with friends? yes res 10 no do something your parents had never to do with friends? yes es 10 no HOW MANY TIMES YOU HAVE YEAR. eren't supposed to: ten times

۰ ۱ ۱ ۱ ۱ ۱ ۱ ۱ ۱ ۱ ۱ ۱ ۱ ۱ ۱ ۱ ۱ ۱ ۱ ۱	 Marked with a pen, pencil, knife, or chalk on walls, sidewalks, or desks: none one cr two times three or four times
•	five to ten times more than five times
-	45. Broken out any windows: none one or two times three or four times five to ten times more than ten times
	 47. Put paint on anything you weren't supposed to be painting: none one or two times three or four times five to ten times more than ten times
-	49. Let air out of somebody's tires:
-	51. Purposely said mean things to someone to get back for something they had done to you: none one or two times three or four times five to ten times more than ten times
-	53. Disobeyed teachers, school offi- cials, or others who told you what to do:
	55. Made anonymous phone calls just to annoy the people you called:

şı**m**iri

44. Thrown eggs, tomatoes, garbage, or anything else like this at any person house or building: none one or two times three or four times five to ten times more than ten times 46. Broken down anything such as fences, or a flower bed, or a clothesline: none one or two times three or four times five to ten times more than ten times 48. Broken out any light bulbs on the street or elsewhere: none one or two times three or four times five to ten times more than ten times 50. Disobeyed your parents: none one or two times three or four times five to ten times more than ten times 52. Had a fight with one other person in which you hit each other or wrestled: none one or two times three or four times five to ten times more than ten times 54. Defied parents' authority to their face: none one or two times three or four times five to ten times more than ten times

one or two times three or four times five to ten times

more than ten times

	57. Signed somebody's name other than	58. Taken little t
	your own to an excuse for absence from school: none	\$2) that you w take: none
	one or two times	one or two time
	three or four times	
	five to ten times	three or four t
	more than ten times	five to ten tin
		more than ten t
	59. Taken things from someone else's desk or locker at school that the	60. Taken things c
		\$50) that you
	person would not want you to take:	take:
		none
	three or four times	one or two time
	five to ten times	three or four t
	more than ten times	five to ten tim
		more than ten t
	61. Taken a car for a ride without the	62. Taken things c
	owner's permission:	none
		one or two time
	three or four times	three or four t
	five to ten times	more than ten t
	more than ten times	
		64. Driven a car w
	63. Run away from home:	or permit:
	none	none
	one or two times	one or two time
	three or four times	three or four t
	five to ten times	five to ten tin
	more than ten times	more than ten t
	PART III	
	65. During the past year, did you ever	66. During the pas
na para kanala na kana kana kana kana kana kan	smoke pot (marijuana)?	used any other
	No, never	kicks?
	Yes, one or two times	No, never
	Yes, three or four times	Yes, one or two
	Yes, five to ten times	Yes, three or fo
	Yes, more than ten times) Yes, five to te
		Yes, more than
	67. If you used any drugs for pleasure of	
이 집에 가지 않는 것 같은 것 같은 것 같은 것 같은 것 같은 것 같이 많이 많이 많이 했다.	the drugs you used and the number of	times you used each
lander het en en en state en en state en		
	68. If you smoked marijuana or used other	er drugs for pleasure
	usually do this:	
	alone	
	with one friend	
이 집에 가지 않는 것이 같은 것이 같은 것이 같이 같이 같이 많이 많이 많이 많이 했다.	with two friends	
그는 그는 것 같은 것이 가지 않는 것으로 가지 않는 것 가지 않는 것이 많이 했다. 것 같은 것	with more than two friends	
가지 않는 사람들은 것이 있다. 가슴 사람은 것이 가슴에 가락을 가 들었는 것을 것	2. "我们还是你们的问题,我们不能帮助了你的。""你们不知道你们的。" 我们说:"你们们你们的你们,你们们们们们不能让你的?""你们们不是你们。"	

(13¹⁶)

an Que

23 things (worth less than were not supposed to es times mes times of value (between \$2 and were not supposed to es times nes times of large value (over \$50): es times mes times without a driver's license es times mes times st year, have you ever r drugs for pleasure or o times our times en times ten times past year, please list h:

s for pleasure or kicks, did you

11		
	69.	Have you ever been found guilty of a traff. YesNo '
and a state of the second s	70.	Have you ever been found guilty of an offer YesNo
	71.	How do you think that most of your fellow alcoholic beverages by high school students
		slightly approve
	72.	How do you personally feel about the drink school students when adults are not presen strongly approve
and the second sec	· · ·	moderately approve
and the second	73.	What do you think that the legal age should
	74.	What do you think that the legal age should
	75,	What do you think that the legal age should liquor (gin, whiskey, etc.)?
	76.	During the past year, have your friends even an alcoholic beverage when adults were not No, never Yes, one or two times
and a straight	an a	Yes, three or four times
	77.	If your friends have attempted to influence when adults were not present, how did they
	78.	Have your parents ever attempted to influen ages under any circumstances whatsoever? No, never Yes, one or two times
		Yes, three or four times
	79.	Have your parents ever attempted to influent ages when they are not present? No, never Yes, one or two times
		Yes, three or four times
	80.	Do your parents usually keep wine, beer or Yes, most of the time Yes, occasionally No, never

Fic offense other than a parking violation

students feel about the drinking of ts when adults are not present? _slightly disapprove _moderately disapprove _strongly disapprove

ting of alcoholic beverages by high t? slightly disapprove

moderately disapprove strongly disapprove

ld be for purchasing and drinking beer?

ld be for purchasing and drinking wine?

be for purchasing and drinking hard

ver attempted to influence you to drink : present?

Yes, five to ten times Yes, more than ten times

te you to drink an alcoholic beverage y try to influence you?

ence you not to drink alcoholic bever-

Yes, five to ten times Yes, more than ten . times

ence you not to drink alcoholic bever-

Yes, five to ten times Yes, more than ten times

hard liquor in the home?

	81. How often does your father drink alcoholic bevera does not drink at all two or
	All reactions in the second seco
	once or twice a yearone orone or
	several times a year three o
	about once a month more th
	82. How often does your mother drink alcoholic beverage
	does not drink at all two cr
	once or twice a year one or
	several times a year three o
	about once a month more th
	82 Diago indigate has you feel shoul this statement
	83. Please indicate how you feel about this statement
	and boring."
	strongly agreemoderat
	moderately agreestrongl
	84. With my parents, I can discuss:
	nearly all kinds of problems some ki
	most kinds of problems few kin
	95. Do put of your thurs alongt fuinds duint along
	85. Do any of your three closest friends drink alcoho
	not present? Yes No
	86. Did you drink an alcoholic beverage at any time du
	No, never
	Yes, one or two times Yes, fi
	Yes, three or four times Yes, mo
	IF YOU ANSWERED YES TO QUESTION NUMBER 86, PLEASE SKIP
	PLETE THE REST OF THE QUESTIONNAIRE.
	IF YOU ANSWERED NO TO QUESTION NUMBER 86, PLEASE ANSWE
	NOT ANSWER THE REST OF THE QUESTIONS ON THE QUESTIONNA
	87. People who do not drink wine, beer or liquor give
	drinking. Please check all of the reasons liste
	important reasons why you do not drink wine, beer
	because of danger to health because
	because of religious reasons because
	because it is morally wrongbecause
	because it dulls my sensesbecause
	because of a bad experience with myself
	drinking Other (
사이가 있는 것이 있다. 같은 것이 있는 것이 같은 것이 있는 것이 같은 것이 같이 있는 것이 같이 있는 것이 없다. 것이 있는 것이 없는 것이 있는 것이 있는	88. Do you ever drink alcoholic beverages at home whe
	No
	Yes, occasionally
	Yes, frequently
그는 사람이 많은 것이 있는 것이 같은 것이 같이 많이 많이 많이 많이 많이 많이 했다.	
	89. On what occasions do you drink alcoholic beverage
	guardian is present?

beverages?

wo or three times a month ne or two times a week hree or four times a week ore than four times a week

everages? wo cr three times a month one or two times a week three or four times a week ore than four times a week.

tement: "Most of my classes are dull

oderately disagree trongly disagree

ome kinds of problems w kinds of problems

alcoholic beverages when adults are

ime during the past year?

es, five to ten times es, more than ten times

E SKIP_TO QUESTION NUMBER 88 AND COM-

ANSWER THE FOLLOWING QUESTION BUT DO

give different reasons for not is listed below which you feel are been or liquor. because my family disapproves because my friends disapprove because it makes me feel "out of control" because it makes me dissatisfied with myself other (Please specify)

me when your parents are present?

verages at home when a parent or

	90. During the past year, how many times did you drink parent or guardian was <u>not</u> present? none	t a
	one or two times five to	+0
	three or four times more that	
	91. If you drink alcoholic beverages when adults are n obtain these beverages?	10t
	92. If you drink alcoholic beverages when adults are n do you usually drink?	not
	93. During the past year, how many times have you "fel none	Lt
	one or two times five to	te
	three or four timesmore that	m
	94. During the past year, how many times have you been none	1 88
	one or two times five to	te
	three or four times more that	
	95. During the past year, how many times have you been	า ย
	none	· ·
	one or two times five to	
	three or four times more th	nan
	96. During the past year, how mnny times have you "pas none	sse
	one or two times five to	to
	three or four times more that	
	97. During the past year, how many times have you expe a brief period as a result of drinking?	eri
	none one or two times five to	∖ +
	three or four times more that	
	98. During the past year, how many times have you been result of drinking?	15
	99. During the past year, how many times did you drive bit to drink?	e a
	100. Have you ever had an accident with a car after you	ı h
	Yes No	
	101. How many times have you gotten into trouble with y drinking?	/ou
	never	
	once or twice	
,是我们的人,我们就是我们的人,我们就是我们的人,我们就是我们的人,我们就是我们的人,我们就是我们的人,我们就是我们的人,我们就是我们的人,我们就是我们的人,我们 我们就是我们就是我们的人,我们就是我们就是我们就是我们的人,我们就是我们的人,我们就是我们的人,我们就是我们的人,我们就是我们的人,我们就是我们的人,我们就是我们	several times	
	· 물통 · · · · · · · · · · · · · · · · · ·	

n alcoholic beverage when a

en times ten times

present, how do you usually

present, where and with whom

high" as a result of drinking?

en times ten times

'drunk" as a result of drinking?

en times ten times

'sick" as a result of drinking?

en times ten times

d out" as a result of drinking?

en times ten times

lenced a loss of memory for

en times ten times

stopped by the police as a

car after you had had a good

ad been drinking?

ir parents as a result of

Drinking is					
for drinking	g and chec	k all the	things	listed h	-
a drink or w	which are	things ab	out drir	nking tha	2

makes get-togethers fun

feeling lonely

it makes you feel peaceful

makes you worry less about what others are thinking about you

it's a pleasant way to celebrate

to change your perspective on things just to have a good time

just for the experience

because it's a pleasant recreation just because it's fun

for religious reasons

helps you forget you are not the kind of person you would like to be

it enhances your senses makes you feel less shy

adds a certain warmth to social occasions

feeling under pressure

it helps you understand yourself

it's a nice way to celebrate special occasions

makes you feel more satisfied with yourself

makes dinner dates out seem more special

feeling mad

makes the future seem brighter

it helps you understand others

because you would rather feel "high" than "straight"

to get your mind off problems at home or school or work

because it puts you "in ture" with nature

because it's enjoyable to join with people who are enjoying themselves

it makes you a better person

it's often part of a congenial social activity gives you more confidence in yourself

other (Please specify)

THANK YOU FOR YOUR COOPERATION WITH THIS STUDY

reasons. Think about your own reasons pelow which make you feel like having at are important to you.

