
### If you have issues viewing or accessing this file contact us at NCJRS.gov.

# NCJRS

This microfiche was produced from documents received for inclusion in the NCJRS data base. Since NCJRS cannot exercise control over the physical condition of the documents submitted, the individual frame quality will vary. The resolution chart on this frame may be used to evaluate the document quality.




Microfilming procedures used to create this fiche comply with the standards set forth in 41CFR 101-11.504

Points of view or opinions stated in this document are those of the author(s) and do not represent the official position or policies of the U.S. Department of Justice.

U.S. DEPARTMENT OF JUSTICE LAW ENFORCEMENT ASSISTANCE ADMINISTRATION NATIONAL CRIMINAL JUSTICE REFERENCE SERVICE WASHINGTON, D.C. 20531

Date



# CONTENTS

	Table	Daga
INTRODUCTION	Table	Page 5
CRIMINAL PROCEDURE IN SCOTLAND, NOTES ON	•	14
EXPLANATORY NOTES AND DEFINITIONS		21
CRIMES AND OFFENCES: CLASSIFIED LIST		24
Comparative Tables		
Persons proceeded against: Analysis by class of crime or offence Persons aged 16 and over against whom charge proved: Analysis by class	1a	29
of crime or offence Crimes and offences made known to the police, persons proceeded against and results of proceedings	1 <i>b</i> 2	29
Persons proceeded against after full committal and results of proceedings	3	30
Persons proceeded against after full committal: Analysis by type of crime	4	31
	. 7	21
Annual Tables General		
Crimes and offences made known to the police and persons proceeded		
against: Analysis by type of crime or offence	- 5	32
Persons proceeded against in police areas: Analysis by type of crime or offence	6	36
Sex and age of persons against whom charge proved in all courts: Analysis		
by class of crime or offence Crimes and offences made known to the police, persons proceeded against	. 7	39
and results of proceedings in police areas .	8	41
Courts of Summary Jurisdiction		
Persons proceeded against and results of proceedings: Analysis by type of crime or offence	9	44
Length of sentence in prison and young offenders institution.	9 9a	44 48
Sex, age and previous convictions, etc., of persons convicted or found	90	40
guilty: Analysis by type of crime or offence	10	50
Probation Orders	11.	52
High Court of Justiciary and Sheriff Courts (Proceedings after full Committal)		
Persons proceeded against and results of proceedings: Analysis by type of		
crime	12	54
Imprisonment and young offenders institution sentences: Analysis by type of crime	13	56
Time between full committal and disposal .	14	58
Persons called for trial and results of proceedings: Analysis by counties .	15	58
Sex, age and previous convictions, etc., of persons convicted or found	- <b>1</b>	
guilty: Analysis by type of crime	16	60
Children		
Children proceeded against in all courts and results of proceedings: Analysis by type of crime or offence.	17	62
Sex and age of children against whom proceedings taken in all courts,		
referred to reporter, warned etc.: Analysis by type of crime or	10	
Offence	18	64
Children proceeded against in all courts, referred to reporter, warned etc.: Analysis by type of crime or offence	19	67
Children against whom proceedings taken in all courts, children referred	1990 - 1991 1990 - 1991 - 1991 - 1991 - 1991 - 1991 - 1991 - 1991 - 1991 - 1991 - 1991 - 1991 - 1991 - 1991 - 1991 - 1991 -	
to reporter, children warned etc.: Analysis by sex and age	20	68

	Table .	Rage
Offences Relating to Motor Vehicles		U
Results of proceedings together with the number of persons proceeded against Results of proceedings together with the number of persons proceeded	21	70
against: Analysis by police areas	22	73
Particulars of disqualification for holding or obtaining driving licences .	23	76
Applications for removal of disqualification for holding or obtaining driving licences	24	76
Persons concerned in criminal proceedings who were dealt with under Part V of the Mental Health (Scotland) Act 1960	25	78
Judicial Statistics		
Criminal Appeal (Scotland) Act, 1926-Number, Nature and Result of		4
Appeals and Applications to the High Court of Justiciary	26	79
Appeals and Bills of Suspension to the High Court of Justiciary	27	79

# Introduction

This report by the Secretary of State for Scotland on the statistics relating to police apprehensions and criminal proceedings for the year 1974 is laid before Parliament in accordance with the requirements of section 47 of the Police (Scotland) Act 1967.

### · Crimes and offences made known to the police

1. The total number of crimes and offences made known to the police in 1974 was 538,791, an increase of 33,092 or 6.5 per cent. compared with 1973. The number of crimes made known increased by 14.4 per cent. from 168,015 to 192,233 and the number of offences increased by 2.6 per cent. from 337,684 to 346,558.

2. Of all crimes made known to the police in 1974, 48.0 per cent. were committed in the four counties of cities, a decrease of .9 per cent. compared with 1973. The number of crimes per thousand of population was 56.8 in the four counties of cities (49.9 in 1973); and 27.8 in the rest of Scotland (covered by sixteen county or joint police areas) (24.1 in 1973).

### Crimes against the person (Class I)

3. Crimes against the person made known decreased by 399 or 4.7 per cent. to 8,081; those with violence rose by 168 or 4.7 per cent. to 3,765, those without violence fell by 567 or 11.6 per cent. to 4,316.

### Crimes against property (Class II, III and IV).

4. The total number of crimes against property made known increased by 24,925 from 153,729 to 178,654 (16.2 per cent.); the figure for housebreakings rose by 11,064 from 63,853 to 74,917 (17.3 per cent.); thefts rose by 11,049 from 71,983 to 83,032 (15.3 per cent.); and malicious injuries to property rose in number from 6,737 to 8,532 (26.6 per cent.).

### Forgery and crimes against currency (Class V)

5. The number of cases of forgery and crimes against currency made known fell by 135 from 1,613 to 1,478 (8.4 per cent.).

### Other crimes (Class VI)

6. Other crimes made known fell by 173 from 4,193 to 4,020 (4.1 per cent.).

Chart A on page 7 illustrates the trend in the period 1960–1974 and shows the main types of crime separately and in relation to the total.

### Miscellaneous offences (Class VII)

7. The number of offences made known to the police increased by 8,874 to 346,558 (2.6 per cent.). The number of contraventions of the Road Traffic Acts reported (other than cases involving drink or drugs) increased by 5,021 to 151,568 (3.4 per cent.) and those involving drink or drugs by 498 to 14,028 (3.7 per cent.).

The number of reported incidents of breach of the peace increased by 3,856 to 7,0056 (5.8 per cent.) while cases described as drunk and incapable rose in number by 1,542 to 18,896 (8.9 per cent.). Taking a motor vehicle without the consent of the owner increased by 3,309 to 18,193 (22.2 per cent.); cases of malicious mischief fell by 1,958 to 22,147 (8.1 per cent.).

Chart B on page 7 illustrates the trend in the period 1960–1974 and shows the proportions that the main types of offences bear to the total.

Chart C on page 9 shows the number of drink and driving cases made known to the police in the period 1960–1974.

### Crimes and offences cleared up

8. In 1974, 71.1 per cent. of all crimes and offences made known to the police were cleared up (72.0 in 1973). The percentage of crimes cleared up was 39.9 (40.0 in 1973) and of offences cleared up 88.4 (87.9 in 1973).

### Disposal of persons proceeded against

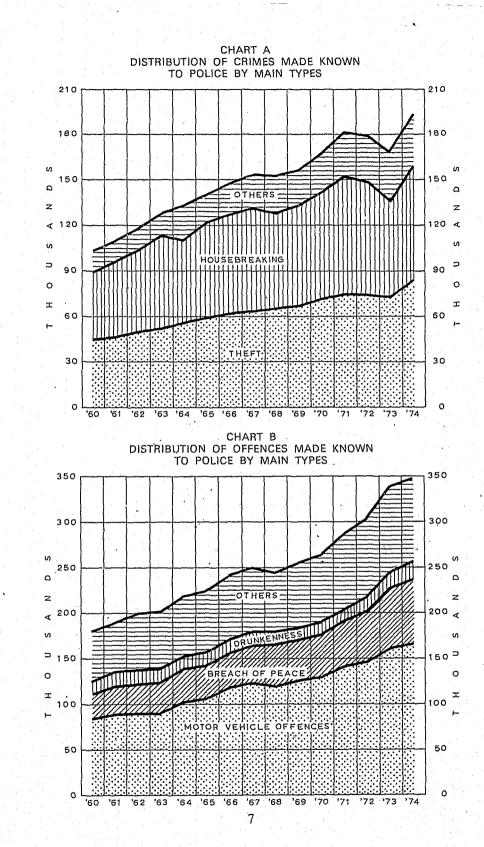
9. The Scottish criminal courts dealt with 241,146 persons in 1974, 6,345 or 2.7 per cent. more than in 1973; 237,989 were dealt with summarily (6,128 more than in 1973) and 3,157 after full committal (217 more than in 1973).

### **Charges** proved

10. The number of persons against whom a charge was proved with or without a finding of guilt in all courts was 224,902, 5,116 or 2.3 per cent. more than in 1973. The following table gives comparative figures for 1961, 1972, 1973 and 1974;

		1961	1972	1973	1974
All crimes and off Total . Index . Crimes Offences	ences	158,653 <i>100</i> 28,371 130,282	203,948 <i>128-5</i> 31,165 172,783	219,788 <i>138-5</i> 29,460 190,328	224,902 <i>141.8</i> 32,361 192,541

Chart D on page 12 shows the number of persons against whom a charge was proved in all courts during the period 1960–1974, and Table 1b analyses by class of crime those aged 16 and over against whom a charge was proved.



# Imprisonment, etc., and detention in a borstal, detention centre and young offenders institution

11. 7,596 sentences of imprisonment were imposed by all courts during the year as against 6,903 in 1973, 4,229 of these sentences were for crimes and 3,367 for offences, compared with 3,802 and 3,101 respectively in 1973.

12. The number of persons sentenced to borstal training during the year was 799, of whom 421 were convicted of housebreaking or theft, compared with 765 and 408 respectively in 1973.

13. The number of persons ordered to be detained in a detention centre was 1,037, of whom 460 were convicted of housebreaking or theft: the comparable figures for 1973 were 991 and 431.

14. 1,829 persons were sentenced to detention in a young offenders institution during the year, of whom 769 were convicted of housebreaking or theft: the comparable figures for 1973 were 1,789 and 711.

### Fines

15. The number of persons fined was 187,230 (19,428 for crimes and 167,802 for offences). 3,114 or 1.7 per cent. more than in 1973. Fines imposed amounted to £2,996,715 (£584,373 for crimes and £2,412,342 for offences) compared with £2,611,543 in 1973.

### **Probation orders**

16. Probation orders were made in respect of 2,165 males (87 less than in 1973) and 689 females (57 less than in 1973).

# Sex and age distribution of persons against whom charges were proved

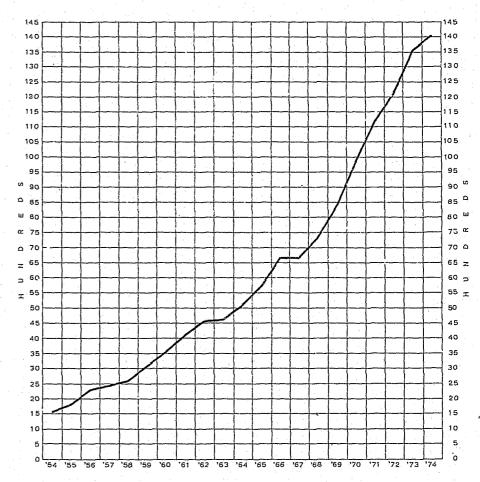
17. Of the 224,902 persons against whom a crime or offence was proved in 1974, 90.3 per cent. were males (90.2 in 1973). The highest rate for crimes and offences among males was again in the 17 year old group. The highest rate among females was in the 16 year old group. Of those against whom a crime was proved, 85.3 per cent. were males (85.3 in 1973); the highest rate among males was in the 16 year old group. Among females the highest rate for crimes was also in the 16 year old group. 91.1 per cent. of those against whom an offence was proved were males (90.9 in 1973), and the age groups showing the highest rate were 17 among males and 30–39 among females.

Chart E on page 13 shows the number of males per 1,000 of population of each age group (over 15) against whom a charge was proved in all courts for crimes from 1950 to 1974.

### Juvenile delinquency

18. The 1971 volume explained why the new arrangements for dealing with children in Part III of the Social Work (Scotland) Act 1968 necessitated a new

#### CHART C ROAD TRAFFIC CASES INVOLVING DRINK OR DRUGS CASES MADE KNOWN TO POLICE 1954-1974



From 9th October, 1967, the figures include cases involving drink or drugs, relating to blood and alcohol content.

basis for measuring juvenile delinquency and stated that in future the Statistics would record figures for those children under 16 in respect of whom, on the clear-up of an offence, the police took action which resulted in the child being dealt with in any of three ways:

- (i) being prosecuted;
- (ii) being referred to the reporter with a view to consideration of a need for possible measures of compulsory care;
- (iii) being the subject of a police warning (and/or supervision under a police juvenile liaison scheme).

19. Figures for 1974 are given on this basis in Tables 18, 19 and 20.

20. 1974 is the third full year of operation of the new arrangements for dealing with children; thus it is possible to compare the figures for these three years fairly directly with each other. The 1971 volume however discussed the difficulties of comparison of 1971 figures with those for previous years. Similar difficulties apply to comparisons of years following 1971 with 1971 due to the coming into effect of the new provisions part way through 1971 (15 April). A table which might form a basis for comparison over a series of years is:

			Children under 16 years of age				
	1969	1970		1971	1972	1973	1974
Proceeded against in court	18,912	20,562	Proceeded against in court, case continenced before 15/4/71.	8,032	164		
			Proceeded against in court, case commenced on or after 15/4/71,	1,664	2,390	3,192	2,900
Police warnings (includ- ing juvenile liaison)	5,422	6,206	Police warnings (including juvenile liaison)	8,906	9,766	10,564	11,474
			Referred to reporter (!)	9,315	17,470	22,176	24,619
Total .	24,334	26,768	Total .	27.917	29,790	35,932	38,993

(\*) Where the result of reference to the reporter was that, at the reporter's request the child was dealt with by police warning or juvenile liaison, the case has been included in "Police warnings" and excluded from "Referred to the reporter".

21. Previous volumes have referred to the possibility of an increase in the willingness of the public to report child offenders to police with the introduction of new arrangements adapted specially to the needs of children. Thus not only must any comparison of figures across the transitional period be made with considerable caution figures for some years after the change could expect to reflect a progressive increase in willingness to report child offenders to the police. In the 1973 volume it was suggested that evidence for this trend existed in the disproportionately large increase in children dealt with for miscellaneous offences as compared with crimes. This has not continued into 1974 during which year the number of children dealt with for crimes was 22.3 per cent. more than the corresponding number for 1973 while the number dealt with for offences in 1974 shows an 8.1 per cent. decrease compared with 1973. Thus the pattern of change in the number of incidents for which children are dealt is quite different from their elders; for crime the number of persons aged 16 years and over against whom a charge was proved in 1974 was 10.4 per cent. above that in 1973 and for miscellaneous offences it was 1.3 per cent. above that for 1973. It is noticeable that the numbers of young persons dealt with for crime types are significantly more volatile than their elders; whereas the number of persons aged 16 years and over with a crime against the person

proved against them decreased by 1.7 per cent. the number of persons under 16 years of age dealt with for a crime against the person decreased by 24.5 per cent. The number of persons aged 16 years and over with a crime against property proved against them increased by 13.5 per cent. while the number of younger persons dealt with for a crime against property increased by 24.7 per cent.

22. It was suggested in the 1971 volume that the figure comparable to the number of children prosecuted or warned prior to 1971 fell between the total number of children dealt with in one or other of the three ways referred to in paragraph 18 above and that figure less the number of children referred by the police to the reporter and who were neither brought before a children's hearing nor referred for local authority action on a voluntary basis. There were 11,656 such children in 1974. While developments in the use of the new arrangements are likely to reduce the value of comparisons with the old arrangements (or indeed with 1971), it is suggested that the figure for 1974 comparable to the total for years previous to 1973, fell between 38,993 (the figure shown) and 27,337 (38,993 less 11,656); equivalent 1973 figures were 35,932 and 26,012 respectively.

23. Of all crimes for which juveniles were proceeded against in court, referred to a reporter, warned or placed on the police juvenile liaison scheme, 95.9 per cent. were against property, 35.7 per cent. being housebreaking, 51.7 per cent. theft and 5.4 per cent. malicious injuries to property.

24. 48.7 per cent. of offences for which juveniles were dealt with were breaches of the peace; 6.7 per cent. were obstructions and nuisances; 17.7 per cent. malicious mischief to property; and 5.8 per cent. offences against local Acts and Byelaws.

25. During 1974, 13.3 per cent. of the children who had been dealt with in respect of crimes were female; this may be compared with the 1973 figure of 14.1 per cent. The equivalent 1974 figure for offences was 12.2 per cent. compared to the 1973 figure of 11.9 per cent.

26. In 1974 the highest incidence of crimes for which boys under 16 were dealt with was among those aged fifteen and among those aged fourteen for girls. The age of highest incidence of offences was fifteen for both boys and girls.

### Murder

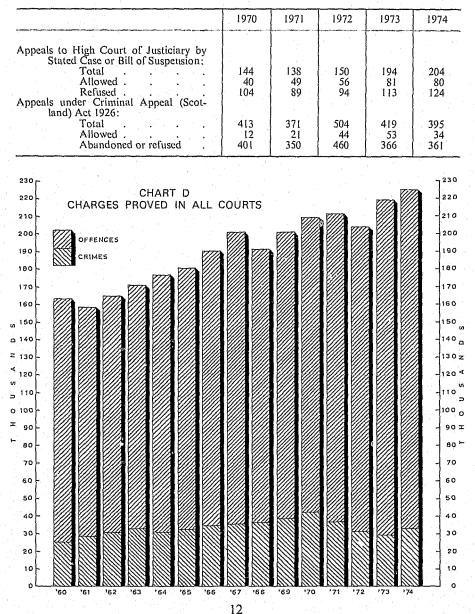
27. Thirty-eight cases of murder were made known to the police in Scotland in 1974. The 38 victims included 1 child under 10 years of age, an infant of 7 months and 2 men and 4 women aged 60 or over.

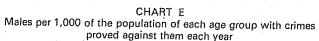
28. Thirty-two persons were prosecuted in respect of 23 of these cases of murder. Twenty-one were sentenced to life imprisonment and 3 (aged under 18) were ordered to be detained during Her Majesty's Pleasure. One person was found not guilty and the charges against 6 people were found not proven. One person was found to have been insane at the time of the offence. In two other cases the criminal authorities ordered no proceedings. At the end of the year proceedings were pending in 11 cases and 2 cases remained unsolved.

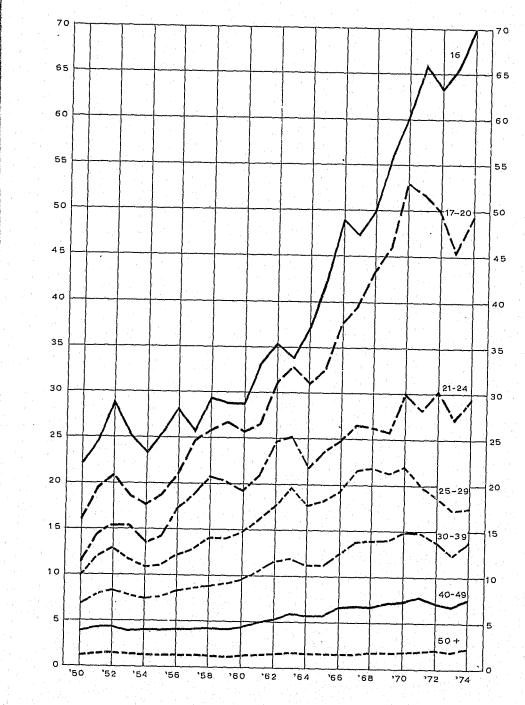
# Appeals to the High Court of Justiciary

29. In order to give a fuller explanation of the nature and outcome of appeals, details of appeals under the Criminal Appeal (Scotland) Act 1926 are now contained in Table 26 (indictment cases); Table 27 contains details of the court of origin and outcome of appeals by Stated Case or Bill of Suspension (summary cases).

30. The following table	gives	the	number	of	appeals	allowed	and	refused
during the last five years.								







### Notes on Criminal Procedure in Scotland

### Applicability of Criminal Procedure to Children alleged to have committed Crimes and Offences

Part III of the Social Work (Scotland) Act 1968 (which came into effect on 15 April 1971) introduced new arrangements, not involving prosecution before criminal courts, for children alleged to have committed criminal offences. Under these arrangements an official with the title of "Reporter", when a child is referred to him as having committed a crime or offence, considers whether in his view that child is in need of compulsory measures of care and, if so, arranges for him to be brought with his parents before a "Children's Hearing", a sitting of a treatment authority established for each local authority area. The children's hearing has no power to adjudicate on the question whether or not the child committed the alleged offence; where the facts alleged are disputed, the hearing cannot proceed with the case unless it has been referred to the Sheriff and he finds the facts established.

The children's hearing then has power to impose (by means of a "supervision requirement") what compulsory measures of care it considers are required.

"Child" for the purposes of Part III of the Social Work (Scotland) Act 1968 means basically a person under 16 years of age; but it includes also a person aged 16 and over but under 18 if he has a supervision requirement in force in respect of him.

Although the great majority of alleged child offenders are dealt with under these arrangements, the Crown retains its right to prosecute children who are over the age of criminal responsibility. (The law conclusively presumes that no child under 8 years of age can be guilty of any crime or offence.) This right is, in practice, exercised only in the case of very serious crimes or where some consideration of criminal justice points to the need for it, *e.g.*, the desirability of a child who is alleged to have committed a crime in conjunction with an adult being jointly tried with him.

These Notes, being concerned with criminal procedure, do not touch further upon the Social Work Act arrangements for dealing with children, but, insofar as they refer to children, are confined to procedures where children are prosecuted before courts of criminal jurisdiction.

### **Courts of Criminal Jurisdiction**

These fall into two categories, courts of solemn jurisdiction (that is, where proceedings are taken on indictment and the judge sits with a jury) and courts of summary jurisdiction (which sit without a jury). The courts of solemn jurisdiction, where the more serious cases are tried, are the High Court of Justiciary and the Sheriff Court. The courts of summary jurisdiction, where the majority

14

of cases are dealt with, are the Sheriff Court (which tries cases under solemn and also summary procedure) the Justice of the Peace Court and the Burgh (or Police) Court.

The High Court of Justiciary is the highest criminal court in Scotland and consists of the Lords Commissioners of Justiciary, who are the Lord Justice General, the Lord Justice Clerk, and seventeen other judges, and are also the judges of the Scottish Supreme Civil Court, the Court of Session. It sits in Edinburgh and, on circuit, at Glasgow, Dundee, Aberdeen and other circuit towns.

The Sheriff Court. Scotland is divided into Sheriffdoms, each consisting of a county or a combination of counties, and these Sheriffdoms are further divided into sheriff court districts. A Sheriffdom has a Sheriff Principal and a number of Sheriffs and these act as the judges of the court. The Sheriff Court exercises an extensive civil jurisdiction as well as criminal jurisdiction.

The Justice of the Peace Court is organised on a county (and county of city) basis, the judges being the justices of the peace for the county (or county of city).

The Burgh (or Police Court). The judges of these courts, which are established in burghs, are town councillors who are serving (or have served) in the office of magistrate of the burgh. In Glasgow stipendiary magistrates also act as judges in the burgh court.

### **Jurisdiction of Courts**

The High Court has universal jurisdiction and sole jurisdiction in certain of the most serious crimes such as murder and rape. The Sheriff Court, sitting under solemn procedure, may deal with any other crimes or offences tried on indictment, and the Sheriff Summary Court has jurisdiction over all offences which may be tried summarily. The stipendiary magistrates of Glasgow have a jurisdiction similar to that of the Sheriff Summary Court. Other courts of summary jurisdiction have a limited jurisdiction over offences which may be tried summarily, the more serious of such offences generally being reserved for the Sheriff Court.

A "child", in the definition of that word for the purposes of Part III of the Social Work (Scotland) Act 1968 (see above) may be tried only in the High Court or Sheriff Court (solemn or summary).

### Prosecution

Prosecutions in Scotland are undertaken almost invariably by public prosecutors acting in the public interest—by the Lord Advocate (the chief public prosecutor in Scotland) in the High Court, by his officers, the Procurators Fiscal, in the Sheriff Court, and by the justice of the peace fiscal and burgh prosecutor in the justice of the peace and burgh courts respectively. The main practical exception to this is that certain statutes confer the right to prosecute for breaches of the statute on private bodies (and private individuals) concerned; but, even in these instances, the concurrence of the public prosecutor of the court is required if the breach is punishable by imprisonment without the option of a fine, unless the statute otherwise provides.

### **Proceedings before Trial**

Police investigation and reporting. The police make a preliminary investigation of all cases of crime discovered by or made known to them. Particulars of the case are then reported to the justice of peace fiscal or burgh prosecutor if the offence is within the jurisdiction of those courts and suitable to be tried before them, or otherwise to the Procurator Fiscal. (The Lord Advocate may issue instructions to the police with regard to the reporting of cases.) It is for the public prosecutor concerned, and not for the police, to decide whether to prosecute—and, in the case of the Procurator Fiscal, to decide whether to proceed summarily or to charge the accused by Petition with a view to proceedings on indictment.

Where the results of the police investigation suggest that the crime or offence has been committed by a child, then the action taken by the police depends on the nature and circumstances of the offence. Under the Lord Advocate's instructions certain types of case are reported to the Procurator Fiscal in order that consideration may be given in the first instance to the Crown's right of prosecution. Otherwise, the police report is sent to the reporter (see above) so that he may consider action for compulsory measures of care under Part III of the Social Work (Scotland) Act 1968.

Investigations by Procurator Fiscal. In cases of serious crime, where there is a prima facie case for proceedings on indictment, Procurators Fiscal make a careful investigation of all circumstances and personally examine witnesses in private. A written precognition in each case is then forwarded to the Crown Agent for the instructions of Crown Counsel—the collective title of the Lord Advocate, the Solicitor General and five Advocates Depute. Crown Counsel examine the precognition and determine whether further proceedings should be taken, whether, in fact, they should be taken on indictment, and, if so, whether they should be taken in the High Court or the Sheriff Court.

*Citation and Apprehension.* When a person of usually law-abiding character, who has a known residence, is accused of a minor offence, or one which is not punishable by imprisonment without the option of a fine, he is normally cited to appear at a specified time and place before an appropriate court. In other cases, and where the accused has failed to appear on citation, he is apprehended by the police. The police have certain powers under common law and statute to arrest without warrant, or may act on the authority of a warrant granted by a competent court.

Appearance in court. Wherever practicable, a person apprehended must be brought before the court competent to deal with his case (either by way of trial or by way of remit to a higher court) not later than in the course of the first lawful day after he is taken into custody. In serious cases, where prosecution on indictment is contemplated, the accused is charged on Petition at the instance of the Procurator Fiscal and brought before the Sheriff in private. He may then emit a Declaration (*i.e.* give any explanation or make a statement in regard to the charge) if he chooses, but in practice, such a Declaration is seldom made.

### Period of custody awaiting trial

(a) Procedure on Indictment. After the accused has been charged on Petition,

the Sheriff has power to commit the accused for further inquiry. The next stage is "full committal" or committal "until liberated in due course of law", that is, normally, until trial. The period of custody for further inquiry before committal "until liberated in due course of law" does not exceed eight days. After the accused has been fully committed an indictment is served upon him and he is brought to trial as speedily as possible, but as a safeguard, the law provides that his trial must be brought to a conclusion before the period of his custody after being so committed exceeds 110 days. (An accelerated procedure is described below.)

(There is no equivalent in Scotland of the preliminary investigation before examining magistrates held in England and Wales before committal for trial.)

(b) Summary procedure. On apprehension the court has power, without calling on the accused to plead, to adjourn the case for further inquiry for a period not exceeding seven (or, exceptionally, twenty-one) days from the date of his apprehension and may commit him to prison during the adjournment.

*Bail.* Persons in custody, other than those charged with murder and treason, may be liberated on bail by the Sheriff or, if the offence is within their jurisdiction, by other courts of summary jurisdiction until the time fixed for their appearance in court. Under Section 37 of the Criminal Justice (Scotland) Act 1963, application may be made to the Court for review or refusal of bail or of the amount of bail fixed. There is a right of appeal to the High Court by the accused person against the refusal of bail, by the Prosecutor against the granting of bail, or by either party against the amount fixed. The police are empowered to release on bail a person who has been apprehended where the offence is within the jurisdiction of a summary court other than the Sheriff Court.

Failure to appear in court at the specified time results, as a rule, in forfeiture of the bail and subsequent apprehension.

### Trial on indictment

First (pleading) diet. The pleading diet takes place in the Sheriff Court, whether the accused is to be tried in that court or in the High Court. The accused is called upon to plead guilty or not guilty. If he pleads not guilty, the case is continued to the second (trial) diet in the appropriate court. If he pleads guilty, and it is a case which is to be dealt with in the Sheriff Court, the Sheriff may then dispose of the case. If it is a High Court case, it is continued to the second diet in the High Court for disposal only.

Second (trial) diet. This is held at least nine days after the pleading diet, before the Sheriff or High Court according to Crown Counsel's instructions. A jury of fifteen is empanelled. Evidence is led (without opening speeches) and there are closing speeches for the prosecution and then for the defence, followed by the judge's charge to the jury. The jury may acquit the accused by finding him "not guilty" or the charge against him "not proven" or they may convict him by finding him "guilty". The verdict may be by a majority. If the verdict is "guilty" the court proceeds to dispose of the case.

Accelerated ("section 31") procedure. A person accused may give written notice that he intends to plead guilty, and thus avoid the delay which would be involved in the preparation of the prosecution's full case. He is then served with an indictment citing him to appear before the Sheriff at a diet not less than four days thereafter. If he pleads guilty, the court proceeds to dispose of the case.

Remit to High Court for sentence. A Sheriff may, either on a plea of guilty or after trial, remit an accused to the High Court for disposal if he holds, for instance because of the aggravated nature of the case, that the question of sentence should be disposed of by that court.

### Summary trial

At the first calling of the case the accused is asked to plead to the charge. If he pleads guilty, the court may dispose of the case. Where the plea is not guilty, the court may proceed to trial at once or it may appoint a trial diet for a later date. (If the accused is brought before the court on apprehension, he is entitled to an adjournment of 48 hours and the court may also adjourn the case for other reasons.) Evidence is then heard and the court decides the case. The court may acquit the accused by finding him "not guilty" or the charge against him "not proven" or it may convict him by finding him "guilty". In the latter case the court proceeds to dispose of the case. (Cases in which the accused is disposed of without the recording of a conviction are described below.)

### Adjournment for inquiry after conviction

All courts have the power to adjourn a case after conviction (or a finding that the accused committed the offence) and before sentence for the purpose of determining the most suitable method of disposal.

### Powers of Court and Methods of Disposal-Summary Courts

(1) Powers of imprisonment, fine and caution. In the case of common law offences courts of summary jurisdiction other than the Sheriff (and stipendiary magistrate, whose powers are those of the Sheriff) may impose a sentence of imprisonment not exceeding 60 days or a fine not exceeding £50, and have power to ordain the accused to find caution for good behaviour for a period not exceeding six months and to an amount not exceeding £50; the Sheriff's summary powers are imprisonment not exceeding three (or, in some cases, six) months, a fine not exceeding £150 and caution for a maximum period of one year and a maximum of £150. In the case of offences created by statute the powers of the court are laid down by the statute.

(2) Absolute discharge. The court may discharge the accused absolutely. In this case, though it must be satisfied that he committed the offence, it does not proceed to conviction.

(3) *Probation.* The court may require the offender to be placed for a period of not less than one or more than three years under the supervision of a probation officer. The probation order, with which the accused must have expressed willingness to comply and which is made without the court proceeding to a conviction, may include a requirement that the accused undergoes medical treat-

ment, or any other requirement that the court considers appropriate and the offender has agreed to observe.

(4) Admonition. The court may dismiss the accused with an admonition.

(5) *Deferred sentence*. The court may defer sentence on the accused for a period.

(6) Detention of younger offenders. Imprisonment may not be imposed on any person under 21 years of age. No sentence inferring detention may be imposed on any person under 21 years of age unless, after considering a report on his character and circumstances, the court decides that no other method is appropriate. (A summary court must record its reasons for this decision.) The following are the special forms of detention for persons aged 16 or over and under 21:

(a) Borstal training. The sheriff summary court and a stipendiary magistrate's court, may, where a person aged 16 or over and under 21 is convicted of an offence punishable with imprisonment and after considering a report on his suitability for the sentence, sentence him to borstal training, *i.e.*, to training in a Borstal Institution for a period not exceeding two years and subsequent supervision on licence.

(b) Detention in a detention centre. A summary court may, where a person aged 16 or over and under 21 is convicted of an offence punishable with imprisonment, sentence him to a fixed period of three months in a detention centre. (This sentence is at present only available to the sheriff summary court and a stipendiary magistrate's court.)

(c) Detention in a young offenders institution. A summary court may, where a person aged 16 or over and under 21 is convicted of an offence punishable with imprisonment, impose on him a sentence of detention in a young offenders institution for a period not exceeding the period of imprisonment which it could competently have imposed on an adult. The court must first satisfy itself that neither a sentence of borstal training nor a sentence of detention in a detention centre should be imposed.

(7) Restrictions on imprisonment. Provisions similar to those described in (6) above restricting the detention of younger offenders apply to the imprisonment of adults classified as "first offenders" under the First Offenders (Scotland) Act 1960.

### Powers of Court and Methods of Disposal-Courts of Solemn Jurisdiction

Subject only to the maximum penalties that may be laid down for any offence by statute, the High Court of Justiciary has unlimited powers of imprisonment, fine and caution. The Sheriff's power of imprisonment is restricted to a maximum of two years. The other methods of disposal available to the summary courts are available to the courts exercising solemn jurisdiction but in the case of absolute discharge and probation a conviction is recorded.

### Special provisions relating to the prosecution of children

Special arrangements apply where a "child", in the definition of that word for the purposes of Part III of the Social Work (Scotland) Act 1968, is prosecuted before the High Court or Sheriff Court. (As indicated above, burgh and justice of the peace courts do not have jurisdiction to try children.) The court is required to have special regard to the welfare of the child; in summary proceedings (except where the child is tried jointly with an adult) there are separate rules of court, appropriate to the age of the accused, governing procedure in court; there are also restrictions on the persons who may be present in court and on public reporting of the identity of the accused.

*Custody awaiting trial.* Instead of remand in custody to a penal institution, the child is committed for detention to the local authority, although if he has attained the age of 14 he may exceptionally be committed to such an institution.

*Finding of guilt.* No conviction may be recorded against a child; instead, the court makes a "finding of guilt".

Disposal. The sentences not involving detention may be imposed on a child as on older persons. A child convicted on indictment may be ordered to be detained for such period as the court may specify; and, if convicted summarily, for a period not exceeding two years. In each case, the place of detention is decided by Secretary of State and the child may be released on licence at any time during the period. In addition, the court may remit the child to a Children's Hearing, which then has the same powers to order compulsory measures of care as in a case referred to it by the reporter.

#### Special provisions relating to mental disorder

Courts have power, when remanding an accused awaiting trial or sentence to commit him to detention in hospital if, on medical evidence, he appears to be suffering from mental disorder.

It is the duty of the prosecution to bring before the court any evidence it has about the mental condition of the accused.

Summary courts other than the Sheriff Court are required to remit to the Sheriff any person charged before them who appears to be suffering from mental disorder.

Where a person is convicted of a crime or offence and the court is satisfied, on the evidence of two medical practitioners, that he is suffering from mental disorder (which includes mental illness and mental deficiency) of a nature and degree which warrants his compulsory detention in hospital or subjection to guardianship, the court may make a hospital order or guardianship order, as the case may be. (In summary proceedings, the order may be made without a conviction, if the court is satisfied that the accused did the act charged.) The person's subsequent treatment (discharge, etc.) then falls to be dealt with by the appropriate medical authorities in a similar way to a person compulsorily detained in hospital or subjected to guardianship on account of mental disorder under ordinary civil procedures.

Where, on medical evidence, the court considers that there is a special risk that the person, as a result of his mental disorder, would commit offences if set at large, it may add to a hospital order an order restricting discharge ("restriction order"), the effect of which is to transfer from the medical

authorities to the Secretary of State responsibility for decisions on discharge and other matters affecting the public safety.

Unfitness to plead on account of mental condition stands in bar of trial ("insanity in bar of trial"); the issue is normally decided by the judge of trial, not by a jury. In indictment proceedings there is a defence of "insanity at the time of the crime", that, because of his mental condition, the accused was not criminally responsible for his act and should therefore be acquitted by the jury. On an acquittal on account of insanity at the time of the crime or a finding of unfitness to plead in indictment proceedings the court is required to make an order of the same effect as a hospital order together with a restriction order; on a finding of unfitness to plead in summary proceedings the court is required to make a hospital order and has discretion to add a restriction order.

### Appeal

A person convicted on indictment in the High Court or Sheriff Court may appeal to the High Court of Justiciary (a) against his conviction on any ground which involves a question of law alone, or, with the leave of the High Court or upon the certificate of the judge who presided at the trial that it is a fit case for appeal, on any ground: and (b) against his sentence, with the leave of the High Court, unless the sentence is one fixed by law as in the mandatory sentence of life imprisonment for murder.

A person convicted summarily may appeal to the High Court by Stated Case or Bill of Suspension, but only on questions of law, procedure, etc., and not on issues of fact.

Appeals by persons convicted on indictment or by summary procedure are heard and determined by three of the Lords Commissioners of Justiciary, but a larger number may sit if the court considers it appropriate.

### Explanatory Notes and Definitions

### Crimes and offences made known to the police

The figures include all crimes and offences made known to the police during the year, whether committed by the same or different persons, and whether any apprehension took place during the year or not. Offences reported to the police, and subsequently discovered not to have occurred (such as the loss of personal property afterwards found to have been mislaid), are not included.

# Crimes and offences in which one or more persons were apprehended, cited, warned, etc., or traced

The figures include the crimes and offences in which one or more persons were referred to a reporter, to a children's hearing, warned, cautioned or admonished, either orally or by letter, by the police or a prosecutor, in addition to those in which one or more persons were apprehended or cited or traced.

### Persons proceeded against

The figures show the number of persons proceeded against, not the number of crimes and offences. Where, therefore, any person is charged at the same time with several offences, one of these has to be selected for tabulation. The rule followed is to select that offence for which the proceedings were carried to the furthest stage. If there were several convictions or findings of guilt, the offence selected is that for which the heaviest punishment was awarded. If the final result of proceedings on two or more charges is the same, the most serious offence appears in the tables.

### Murder

The number of crimes shown in the tables represents the number of complete acts of murder, irrespective of the number of persons killed. Thus, an act by which two or more persons are killed at the same time, or a succession of immediately consecutive acts, comprising one complete incident in which more than one person is killed, is recorded as one case of murder.

### Crimes—judicial determination

If there is a committal or conviction or finding of guilt within the year, the tables show the nature of the crime as judicially determined. Failing this, the charge which is named in the petition or warrant on which the prisoner is arrested is taken as determining the crime. If there are no proceedings and no apprehension the character of the crime is judged by the facts so far as known to the police.

#### **Calendar** years

All the tables are for the calendar year ending 31st December (unless otherwise indicated) and includes only persons finally disposed of within the year. Where a case is pending at the end of the year (*e.g.* tried but sentence postponed) it is reserved for inclusion in the following year's tables. Figures for cases made known to the police during the calendar year therefore cannot be compared with figures for persons disposed of in the same period.

### Persons committed till liberated in due course of law

Cases where the accused has been fully committed till liberated in due course of law although afterwards ordered by Crown Counsel to be disposed of summarily and cases reported for the instructions of Crown Counsel are excluded from the tables showing proceedings in Summary Courts, and included in the tables showing proceedings after full committal.

### **Counties and burghs**

In the tables relating to areas, the figures shown under counties, include burghs as well as the landward areas administered by County Councils, with the exception of the four counties of cities (Edinburgh, Glasgow, Aberdeen and Dundee) whose figures are shown separately.

#### .

### "Charge proved: order made without conviction or finding of guilt"

The figures include persons who were ordered to be absolutely discharged or placed on probation under the Criminal Justice (Scotland) Act 1949, together with persons ordered to be detained in hospital or placed under guardianship under the Mental Health (Scotland) Act 1960.

#### "Otherwise discharged"

The figures include cases in which, although the prisoner may not have been tried, a simple liberation did not follow, *e.g.*, military prisoners remitted to their regiments for trial; juveniles arrested by the police after absconding from approved schools and sent back to school without further punishment.

#### "Imprisonment"

The figures do not include terms of imprisonment in default of paying fines or of finding sureties. Where sentences of preventive detention and corrective training were imposed (none were imposed during the year), these are included.

### Fines

The figures include all cases in which a fine is imposed, whether it is paid or not.

### "Time between full committal and disposal"

The period is calculated in all cases from the date on which the accused is committed till liberated in due course of law. In the case of persons who plead guilty at a pleading diet, the period ends on that day; where a plea of guilty is not tendered at a pleading diet, the period ends on the day of trial. Portions of a week are ignored.

### **Remits from Sheriff Court**

Where a prisoner has pleaded guilty in a Sheriff Court and is remitted (under section 31 of the Criminal Procedure (Scotland) Act 1887) to the High Court of Justiciary for sentence, the case does not appear in the Sheriff Court figures but in the statistics of the High Court. This also applies in the case of a person remitted under section 2 of the Criminal Procedure (Scotland) Act 1921.

### Classified List of Crimes and Offences

Cases of attempting to commit or of aiding, abetting, counselling or procuring the commission of any of the following offences are included under the heading of the offence, except in cases in which a separate heading is provided.

#### Class I-Crimes against the Person

- 1. Murder.
- 2. Attempts to murder.
- 3. Culpable homicide.
  - 1. Other than 2 below.
  - 2. While driving or in charge of a motor vehicle.
- 4. Assaults:
  - 1. Assaults on, etc., officers of the law.
- 2. Assaults by husbands on wives.
- 3. Other serious bodily assaults.
- 5. Threats.
- 6, Cruel and unnatural treatment of children:
- 1. Cruelty to children (incl. Sec. 12 of Children and Young Persons (Scot.) Act 1937).
- 2. Unnatural treatment of children (incl. Secs. 13 and 14 of Children and Young Persons (Scot.) Act 1937).
- 7. Procuring abortion.
- 8. Concealment of pregnancy.
- 9. Incest.
- 10. Unnatural crimes:
  - 1. Sodomy,
  - 2. Bestiality.
- 3. Assaults to commit unnatural crimes. 11. Rape.
- 12. Assaults with intent to ravish,
- 13. Indecent assault.
- 14. Lewd and libidinous practices towards children.
- 15. Procuration and other offences against the Criminal Law Amendment Act, etc.:
  - 1. Procuration.
  - 2. Defilement of girl under 13.

  - Defilement of girl under 16.
     Carnal knowledge of defective or lunatic female.
  - 5. Householder permitting defilement of girl, or defective, or lunatic.
  - 6. Abducting girl under 18, or defective, or lunatic.
  - 7. Indecency with males.
  - 8. Person having custody, etc., of girl, etc., causing her seduction, etc.
  - 9. Immoral traffic.
- 16. Bigamy.
- 17. Other crimes against the person:
  - 1. Celebrating marriage without certificates.
  - Culpable neglect of duty,
  - 3. Child stealing (Plagium).
  - Reckless conduct with firearms.
  - 5. Possessing firearms with intent to injure.
  - 6. Blasting-reckless use of explosives
  - (injury to person).
  - Flying aircraft to danger of person. . 8. Abduction.

  - 9. Sending unseaworthy ships to sea. 10. Leaving seamen abroad.
  - 11. Endangering ship by breach of duty.

- 12. Mental Health (Scotland) Act 1960. (Sec. 95).
- Carrying offensive weapons.
- 14. Exposing children under seven to risk
- of burning. 15. Cruel and unnatural treatment of an adult.
- 16. Causing death of another person by driving a motor vehicle recklessly or carelessly.

Class II-Crimes against Property with Violence

- 18. Housebreaking:

  - Theft by housebreaking.
     Theft by opening lockfast places. 3. Housebreaking with intent to enter
  - and steal.
  - 4. Attempted housebreaking with intent to enter and steal.
- 19. Robbery and assaults with intent to rob. 20. Other crimes against property with violence:
  - Flying aircraft to danger of property.
     Blasting—reckless use of explosives
  - (damage to property). 3. Explosive Substances Act 1883 (Secs.
  - 2 and 3).

- Class III-Crimes against Property without Violence
- 21. Theft:
- 1. Theft (of value £5 and over), other than motor vehicle.
- 2. Theft of motor vehicle (including motor cycle).
- 3. Theft of value less than £5. 22. Reset.
- 23. Breach of trust and embezzlement.
- 24. Falsehood, fraud and wilful imposition: 1. False statement to obtain pension,
- insurance benefit, etc.
- 2. Other fraud.
- 25. Bankruptcy, offences in connection with. 26. Post Office offences:
- 1. By officials.
- 2. Not by officials.

24

- 27. Other crimes against property without violence:
  - 1. Taking motor vehicle without consent. of owner (disposal of indictment cases only).
  - 2. Clandestine removal of property (other than 1).
  - Prevention of Corruption Acts.
  - 4. Stamp Act 1891. (Secs. proper to Class
  - III 5. Public Stores Act 1875. (Sec. 7).

**Class IV-Malicious Injuries to Property** 28. Fire-raising:

3. Three persons, armed in pursuit of

game.

5. Sacrilege.

6. Wrecking. 7. Piracy. 8. Medical Acts.

39. Aliens Acts.

40. Approved Schools.

1. Betting.

4. Habitual drunkenness.

10. Dangerous Drugs Acts.

11. Moneylenders Act 1927.

Class VII-Miscellaneous Offences

41. Betting, gaming, and lotteries:

42. Breach of the peace, etc.;

2. Breach of the peace.

46. Civil Imprisonment Act 1882.

3. Attempted suicide,
 43. Brokers (Licensed) and Auction Act.

44. Brothel keeping.
 45. Children and Young Persons (Scotland) Acts (proper to Class VII, not shown

52. Employment of Children and Young

53. Explosives, Firearms, and Petroleum (proper to Class VII).

Offences relating to Salmon and Fresh-

1-10. Salmon and Freshwater Fisheries

11. Other Salmon Fisheries (Scotland)

14. Other offences not detailed above.

and week-end close-time).

Offences relating to Sea Fisheries: 15. Herring Fishery (Scotland) Act 1889. (Sec. 5—daylight fishing for herring

Ibid. (Sec. 6 or Byelaw No. 10—illegal trawling by British vessels).

17. Ibid. (Sec. 6-illegal trawling by

foreign vessels). 18. Byelaw No. 17—illegal seine net

19. Sea Fisheries Act 1883. (Sec. 7-illegal

fishing by foreign vessels).

(Protection) (Scotland) Act 1951.

1. Petty assaults,

separately).

47. Contempt of court.

51. Education Acts.

Persons.

1. Explosives.

2. Firearms.

54. Fishery Laws.

3. Petroleum.

water Fish:

Acts.

fishing.

25

(Sec. 1).

Tweed Fisheries Acts.
 Trout (Scotland) Acts.

48.

50. Dogs.

Cruelty to animals,

49. Diseases of Animals Acts.

9. Venereal Diseases Act 1917.

12. Pharmacy and Poisons Acts.

38. Adulteration (of food and drugs, etc. incl.

Seeds Acts, Fertilisers and Feeding

Stuffs Acts, and Food and Drugs Acts,

so far as they relate to this offence).

Gaming.
 Gaming by means of machines.
 Lotteries and amusements with prizes.

- Wilful fire-raising.
   Culpable and reckless fire-raising.
- 29. Other malicious injuries:
  - 1. Killing or maiming cattle.
  - 2. Maliciously setting fire to furze, heath. etc.
  - 3. Endangering railway passengers.
  - 4. Other malicious injuries to property.
- Class V-Forgery and Crimes against Cur-
- reacy 30. Forgery and uttering:
  - 1. Forgery and uttering a forged documeni.
- 2. Forgery or fraudulent use of trademarks
  - 3. Forgery of licences, certificates of insurance, etc., under Road Traffic Act 1960.
- 31. Coining:
  - 1. Counterfeiting coins, or altering etc., with intent to counterfeit.
  - 2. Uttering, etc., counterfeit coin or medal

Class VI-Other Crimes not included in above

Crimes against the State and Public Order:

33. \*tobbing and rioting.
34. ...her crimes against the State and Public

2. Trading with the Enemy Act 1939.

3. Explosive Substances Act 1883. (Sec.

Bribery of voters (Representation of the People Act 1949. (Secs. 99 and

3. Personation at elections (Representa-

4. Other offences against the Repre-

5. Public nuisance (making false state-

8. Escape and rescue (incl. prison-

9. Assisting a person suffering from mental disorder to escape.

1. Poaching by night (3rd offence).

2. Trespassing by night in pursuit of

tion of the People Act 1949. (Sec.

sentation of the People Act 1949.

3. Others.

Order:

5). 4. Sedition.

100)).

47)).

Classes

32. Treason and treason felony.

1. Official Secrets Acts.

35. Crimes against Public Justice:

Perjury and subornation.

(Proper to Class VI).

ments to the police).

7. Prevarication on oath, etc.

False accusation.

breaking).

10. Breach of interdict.

36. Indecent exposure.

game.

37. Other crimes:

11. Personation of Police.

- 20. Ibid. (Sec. 14 (2)—refusing to obey a British Sea Fishery Officer).
- 21. Illegal Trawling (Scotland) Act 1934. Inegar Hawing (Sectiand) Act 1994. (Sec. 4 (1)—trawling gear outboard in prohibited area).
   Sea-Fishing Industry (Crabs and Lob-sters) Order 1966.
- 23. Sea-Fishing Industry (Immature Sea Fish) Order 1968.
- 24. Sea-Fishing Industry (Fishing Nets) Order 1968.
- 25. Other offences not detailed above. 55. Furious and reckless driving:1. Bicycles, etc. (not under Road Acts).

  - 3. Other offences (not under Road Acts).
- 56. Game Laws:
  - 1. Day poaching.

  - Illegal buying or selling of game.
     Poaching Prevention Act, and unlawful possession of game.
  - 4. Night poaching (1st and 2nd offences).
  - 5. Ground Game Act, and Agriculture (Scotland) Act 1948. (Sec. 50).
- 57. Harbour Acts, etc.
  - 1. Harbour Acts, etc.
- 2. Oil in navigable water. 58. Indecent advertisements and obscene
- publications.
- Intoxicating Liquor Laws.
- 59. Drunkenness:
  - 1. Drunk and incapable.
  - 2. Drunk and disorderly.
  - 3. Drunk in charge of a child, etc.
  - 4. Drunk and attempting to enter licensed premises. 5. Drunk or drinking in a shebeen.

  - 6. Disorderly on licensed premises or
- 60. Offences by licensed persons:
- 1. Selling drink to habitual drunkards. Sale of drink to persons under 18.
   Breaches of certificate.

- 4. Employment in bar of person under 18.
- 61. Other offences against Intoxicating Liquor Laws:
  - 1. Carriage of liquor in a contract carriage.

  - Consuming outwith permitted hours.
     Trafficking without a licence.
  - Clubs, offences in connection with.
  - 5. Hawking excisable liquor.
  - 6. Juvenile purchasing drink.

  - Surveine parenaus, granding ourt, etc., not to act professionally in licensing matters. 8. Purchase of excisable liquor on
  - Sunday for consumption off the premises.
  - 9. Consuming intoxicating liquor on licensed premises on credit.
  - 10. Inducing holder of off sale certificate to sell excisable liquor illegally. 11. Purchasing excisable liquor for con-
  - sumption by a person under 18
    - years.
  - 12. Other offences.
- Labour Laws:
- 62. Factory Acts.

- 63. Mines Acts.
- 64. Shops Acts. 65. Other offences against Labour Laws:
- 1. Theatrical Employers Registration Acts 1925 and 1928.
  - 2. Truck Acts, 3. Agricultural Wages Acts.

  - 4. Conspiracy and offences against the Protection of Property Act 1875. (Secs. 4 to 6).
  - 5. Wages Councils Act 1959.
- Catering Wages Acts.
   Agriculture (Safety, Health and Welfare) Provisions Act 1956.
- 66. Merchant Shipping Acts (proper to Class
- 67. Naval, Military and Air Force Laws:
- 1. Absentees and deserters. 2. Other offences.
- 68. Parks, etc.
- 69. Pawnbrokers and Moneylenders Acts:
  - Unlawful pledging.
     Other offences by pawnbrokers.
- Offences by moneylenders.
   Pedlars and Hawkers Acts.
- 71. Police Acts, Bye-Laws and Regulations
  - (not shown separately): 1. Offences relating to constables.

  - 2. Offences relating to buildings.
  - Offences relating to streets. 3.
  - Offences relating to vehicles (other 4. than parking).
  - Offences relating to footpaths.
  - 6. Offences relating to bathing, skating, etc:
  - 7. Other offences.
  - 8. Motor vehicle parking offences.
- 72. Prevention of Crimes Act 1871.
- 73. Prostitution.
- 74. Public health: 1. River pollution.
  - 2. Sanitary laws.
  - . Land Valuation Acts. 3
  - 4. Milk Acts.

  - 5. Cinematograph Acts. 6. Rag, Flock and Other Filling Ma-terials Act 1951.
  - 7. Water (Scotland) Acts 1946-1967.
  - 8. Town and Country Planning (Scotland) Acts.
  - 9. National Health Service (Scotland)
  - Acts 1947 and 1949. 10. The Prevention of Damage by Pests
  - Act 1949.

  - Housing (Scotland) Acts 1950-1968.
     Clean Air Act 1956 and 1968.
     Control of Development Act 1960.
- 75. Railways. 76. Registration Acts.

26

- Revenue and Excise Laws.
- 78. Bicycles, offences relating to: 1. Recklessly or dangerously riding (R.T.A. 1960, Sec. 9).
  - 2. Careless riding (R.T.A. 1960, Sec.
  - 10 (1)). 3. Drunk whilst riding (R.T.A. 1960,
  - Sec. 11 (1)). 4. Other offences (excluding drunk in charge).

79. Pedestrians, offences relating to. 81. Obstruction and nuisances (Roads and Bridges (Scotland) Act 1878).

85. Vagrancy and Trespass Acts:

Weights and Measures Acts. Wild Birds Protection Acts.

3. Public Stores Act 1875.

88. Wireless Telegraphy Act 1949-1967.

Begging.

89. Other offences:

-87.

owner.

ĭ916.

6. Dentists Acts.

Acts.

1965.

1967

82. Taking a motor vehicle without consent of

ment cases). 83. Stage and Hackney Carriage Regulations.

the owner (except disposal of indict-

2. Lighting fires without consent of

Lodging without consent of owner.
 Other offences.

1. Prisons (Scotland) Act 1952. (Sec. 30).

2. Newspapers, Printers and Reading Rooms Repcal Act 1869.

4. Registration of Business Names Act

7. Rent and Mortgage Interest (Restric-tions) Acts 1920 and 1938.

8. Methylated Spirit (Sale by Retail)

9. House to House Collections Act 1939.

10. Goods and Services (Price Control)

11. Rent of Furnished Houses Control

12. Family Allowances Act 1965 and

14. National Insurance (Industrial In-

Statistics of Trade Act 1947 and Industries Training Act 1964.

20. Building Materials and Housing Act

22. National Assistance Acts and Minis-

23. Agricultural Holdings (Scotland) Act

Patents Acts 1949–1961.
 Fire Services Act 1947. (Sec. 30 (2)).
 Prisons (Scotland) Act 1952. (Sec. 23).

Forestry Act 1967.
 Solicitors (Scotland) Acts 1933–1965.

31. Crofters Common Grazings Regula-

32. Public Utilities Street Works Act

34. Veterinary Surgeons Acts 1948 and

33. Consumer Protection Act 1961.

27. Emergency Powers Act 1964.

30. Pet Animals Act 1951.

tion Act 1908.

36. Litter Acts 1958-1971.

37. Rent Acts 1957-1968.

1950.

1966.

35. Copyright Acts.

try of Social Security Acts.

(Scotland) Act 1943-Rent Act

(Scotland) Act 1937.

13. National Insurance Acts.

Hill Farming Act 1946.
 Electricity (Scotland) Acts.

18. Companies Acts 1948-1967.

uries) Acts.

17. Agriculture Acts.

1945.

1949.

21. Gas Acts 1948-1965.

5. Nurses (Scotland) Act 1951-1969.

38. Air Navigation Order 1966.

Acts 1959 and 1961.

44. Noise Abatement Act 1960.

ment (Control) Order 1964.
 46. Cancer Act 1939. (Sec. 4 (1)).
 48. Adoption Acts 1958–1968.

50. Therapeutic Substances Act 1956.

51. Industrial Provident Societies Act

52. Destructive Imported Animals Act

53. Riding Establishment Act 1964 (ch.

70) (without a licence).

54. Race Relations Act 1965. 55. Legal Aid (Scotland) Act 1967.

56. Civic Amenities Act 1967.

61. Fire Precautions Act 1971.

Theatre Act 1968.

Motor Vehicle Offences:

consideration.

up areas.

areas.

1967.

27

57. Trade Descriptions Act 1968.

Tattooing of Minors Act 1969.
 Social Work (Scotland) Act 1968.
 Redundancy Payments Act 1965.

62. Industrial Relations Act 1971.63. Obscene Theatrical Productions, etc.,

64. Accommodation Agencies Act 1953. 90. Malicious Mischief:

1. Minor Damage to Property.

2. False Fire Alarms. 91. Deer (Scotland) Acts 1959 and 1967.

300. Driving recklessly or at a speed or in a manner dangerous to the public;

301. Driving a motor vehicle when unfit to

302. In charge of, but not driving, a motor vehicle while unfit to drive through

drink or drugs. 303. Exceeding speed limit relating to built-

304. Exceeding speed limit outside built-up

305. Driver's neglect of traffic directions

306. Contravention by drivers of pedes-trian crossing regulations.

307. Failing to stop after accident or to report accident, to give name, etc., or produce certificate of insurance.

308. Parking Offences other than offences

309. Parking Offences in areas designated under section 42 of the R.T.R.A.

310. Using vehicles without test certificate.

Regulation Act 1967.

311. Motorway traffic offences.

under section 42 of the Road Traffic

(other than pedestrian crossings).

drive through drink or drugs.

careless driving; without due care and attention; without reasonable

land) Act 1938.

1967.

1938.

49. Census Act 1920.

1965.

1932.

Local Government (Scotland) Act 1947. (Sec. 73 (1)).
 Restriction of Offensive Weapons

41. Nursing Homes Registration (Scot-

42. Advertisements (Hire Purchase) Act

43. Architects Registration Acts 1931-

45. Hire Purchase and Credit Sale Agree-

312. Clearway offences.
313. Driving while disqualified for holding or obtaining licence.
314. Driving without a licence.
315. Other driving licence offences.
316. Failure to insure against third party mark (other than illuminat 319. Offences in connection with 1 320. Construction and Use Reg 317. Other offences in connection with insurance against third party risks.
318. Offences in connection with insur-ance, registration or identification (other than lighting). Regulations 321. Offences in connection with records of work.322. Other offences relating to motor vehicles not included in above 325. 323. 324. In D' Failing ailing to j breath for 8 urine. Scribed iving a motor portion leadings or reco rovide a IO ag nue Η wnen him of alco provide a but specimen breath orded elsewhere. hicle when the pro-nol in the blood exot driving a motor proportion of al-od exceeds the prea specimen of t test; failing to n of blood or

		Table 1		
(a) Pers	ons proceeded	against: Analysis by	class of crim	e or offence

28

		Avera five year	ge for 's ended	1967	1968	1969	1970	1971	1972	1973	1974
		1954	1964	· _				1		· · · · ·	
All crimes and offences	Total	116,632	180,444	215,252	205,472	214,781	222,765	225,286	215,698	234,801	241,146
Crimes Against the person Against property with violence Against property without violence Malicious injuries to property Forgery, etc.	Total	24,653 1,470 5,724 13,987 3,113 67 292	31,749 2,558 10,506 17,713 310 192 470	39,005 3,706 12,683 20,986 567 268 795	39,096 3,819 12,273 21,245 585 248 925	41,775 3,576 13,171 22,914 788 360 966	45,697 3,488 14,837 24,934 818 302 1,318	39,695 3,679 11,972 21,366 684 325 1,669	33,919 3,709 8,900 18,752 597 320 1,641	32,641 3,854 7,357 18,330 858 287 1,955	35,823 3,745 8,167 20,736 1,142 257 1,776
Niscellaneous Offences		91,979	148,695	176,247	166,376	173,006	177,068	185,591	181,779	202,160	205,323

### (b) Persons aged 16 and over against whom charge proved: Analysis by class of crime or offence

	Avera five yea	ge for rs ended	1967	1968	1969	1970	1971	1972	1973	1974
그 소문 별도 도 전 것이 있는	1954	1964			al al an					
All crimes and offences Total	89,782	150,277	184,134	175,423	183,794	190,480	203,191	201,742	217,211	222,531
Against the person       Total         Against property with violence       Against property without violence         Against property without violence       Malicious injuries to property         Malicious injuries to property       Forgery, etc.         Other       Other	14,071 1,131 2,864 8,863 917 58 238	20,393 2,002 5,842 11,850 124 173 402	25,828 2,864 7,168 14,639 252 239 666	26,388 2,965 7,028 15,114 261 227 793	27,633 2,762 7,172 16,201 377 316 805	· 30,404 2,652 8,360 17,655 398 273 1,066	30,623 2,854 8,371 17,241 445 292 1,420	30,058 2,974 7,779 17,056 501 303 1,445	28,225 3,061 6,180 16,335 728 259 1,662	31,155 3,009 6,860 18,556 962 238 1,530
Miscellaneous Offences	75,711	129,884	158,306	149,035	156,161	160;076	172,568	171,684	188,986	191,376

# Crimes and offences made known to police, persons proceeded against and results of proceedings

	1970	1971	1972	1973	1974
					1
Crimes and offences	in order				
Made known to police. In respect of which one or more persons appre-	431,036	467,027	481,227	505,699	538,791
hended, etc.	310,124	329,621	340,302	364,017	382,873
ersons proceeded against	1				
Total	222,765	225,286	215,698	234.800	241,146
Disposed of summarily:	222,705	220,200	215,090	234,000	241,140
Total	219,465	221,773	212,447	231,861	237.989
Not tried	5,521	5,702	4,412	6,106	6,147
Pledges, etc., forfeited	2,234	1,836	1,914	2,520	2,797
Proceedings dropped and otherwise dis-	1			· محتد م	l
charged	3,287	3,866	2,498	3,586	3,350
At Police and Burgh Courts	213,944	216,071	208,035	225,755	231,842
At Justice of Peace Courts	84,643 8,616	80,018 7,955	77,008	82,046	78,099
At Sheriff Courts	116,714	126,408	123,396	10,113	11,24(
At Juvenile Courts (1)	3,971	120,408 1.690	122,390	133,390	142,497
Discharged on trial or dealt with under the	3,777	1,050			
Criminal Justice (Scotland) Act, 1949	15,733	13.332	11,288	12,949	14,015
Convicted or found guilty	198,211	202,739	196,747	212.806	217,827
Disposed of after full committal (2)	3,300	3,513	3,251	2,940	3,157
	1	ĺ			}
	<b>]</b>				1.

Constituted under the Children and Young Persons (Scotland) Act 1937.
 For analysis of these figures, see Tables 3 and 4.

# Table 3

# Persons proceeded against after full committal and results of proceedings

	1970	1971	1972	1973	1974
Persons proceeded against					
Total	3,300	3,513	3,251	2,940	3,157
Discharged, not called for trial	24	35	53	49	36
Called for trial	3,276	3,478	3,198	2,891	3,121
At High Court of Justiciary	130	139	167	135	181
At High Court of Justiciary on circuit	265	325	298	296	289
At Sheriff Courts:	1				
With a jury	1,254	1.602	1,588	1.443	1,519
Without a jury	1,627	1,412	1,145	1,017	1,132
Discharged on trial:					
Charge withdrawn,	23	16	13	21	1. 11
Not guilty	258	297	269	228	266
Not proven	96	115	133	110	112
Charge proved	2,883	3,033	2,772	2,528	2,728
Of whom previously convicted or found guilty .	2,370	2,477	2,320	2,085	2,236
Unfit to plead or acquitted on account of insanity .	16	17	11	4	4
Disposal of persons against whom charge proved	-		[ •	i · ·	1.1.1.1.1.1.1.1.1
Imprisonment	1,552	1,671	1,526	1 764	1.767
Young Offenders Institution .	474	468	478	1,264 385	1,363
	85	88	69	- 385 70	401
Detention Centre.	71	68	60	54	60 72
Fine .	452	449	408	450	544
Probation Order	122	149	110	135	123
Admonished	55	60	45	62	76
Remitted to Children's Hearing for disposal		3	8	18	1 7
Otherwise disposed of .	72	77	68	90	62
				20	. 04 .
					1
			ALC: NOT A CONTRACT OF	1	1

30

# Table 4

### Persons proceeded against after full committal: Analysis by type of crime

Crimes	Avera five end	ge for years led	1970	1971	1972	1973	197
	1954	1964					
All Crimes and offences Total	1,731	2,628	3,300	3,513	3,251	2,940	3,15
lass I—Crimes against the person							
Total	538	650	980	1,048	1,031	1,044	1,1
1. Murder 2. Attempts to Murder, etc. 3. Culpable Homicide 4. Assuults 5. Threats 6. Children Homicide	9 2 12 194 6	16 7 20 304 14	30 39 50 556 11	53 48 18 621 38	46 43 32 646 13	40 38 42 670 19	7
6. Cruel and Unnatural Treatment of Children 7. Procuring Abortion 8. Concealment of Pregnancy 9. Invest 10. Unnatural Crimes, including attempts	9 4 3 11	5 2 14	12 5 6 7	$\begin{array}{c} 14\\ -3\\ 23\\ \end{array}$	$\begin{array}{c} 11\\ 4\\ -11\\ 11\\ 2\end{array}$	2 	1 : 5
<ol> <li>Commutation crimes, metuding attempts</li> <li>Rape .</li> <li>Assault with intent to Ravish</li> <li>Indecent Assault .</li> <li>Lewd and Libidinous Practices</li> <li>Procuration, and Criminal Law Amendment Act, etc.,</li> </ol>	11 9 8 17 122	10 18 15 69	35 33 24 36	6 34 32 20 36	29 30 18 33	35 28 8 42	
Offences . 16. Bigamy 17. Other Crimes against the Person	68 49 4	85 28 27	65 7 64	29 11 62	48 13 52	29 22 49	
class II—Crimes against property with violence Total	501	906	1,072	1,078	969	763	8
<ol> <li>Housebreaking</li> <li>Robbery, and Assault with intent, etc.</li> <li>Other Crimes against Property with Violence</li> </ol>	450 49 2	769 136 1	837 235	800 278	770 197 2	579 180 4	62
1							•
lass III-Crimes against property without violence Total	483	745	782	766	734	558	6
21. Theft         22. Reset         23. Breach of Trust and Embezzlement         24. Falschood, Fraud and Wilful Imposition         25. Offences in connection with Bankruptey	215 63 61 96 2	382 90 80 149 2	437 108 71 104 2	446 104 69 107 1	357 84 78 157 1	299 53 53 129	3
26. Post Office Offences 27. Other Crimes against Property without Violence	38 8	35 7	39 21	16 23	27 30	19 5	
Class IV—Malicious injuries to property Total	10	13	18	45	34	40	
28. Fire-raising	73	11	15	36 9	32	36 4	
and the second							
lass VForgery and crimes against currency Total	15	15	19	27	46	11	
30. Forgery and Uttering . 31. Coining and other Crimes against Currency .	14 1	14 1	18 1	25 2	41 5	10 1	
lasses VI and VII—Other crimes and offences not included above Total	184	299	429	549	437	524	4
<ul> <li>32. High Treason and Treason Felony</li> <li>33. Mobbing and</li> <li>Crimes against the State and</li> </ul>	-			_		-	
Rioting 34, Other Crimes Order	3	4	49 1 32	50 1 57	49 7	53 13	

Crimes and offences made known to the police and persons proceeded against: Analysis by type of crime or offence

		Crim	s and Apprehensions and				Disposal of persons apprehended or cited								
		one	nces		citations				Ľ	isposed o	f summaril	у			
	Crimes and offences	le known Ice	ich one or 1s were 1, cited, or traced	agai we	ons procee nst whose re disposed	cases 1 of		Total		Not (disch	tried arged)	Tried-v	vith courts	of trial	Total disposed of after full committal
		Number made known to police	Number in which one or more persons were apprehended, cited, warned, etc., or traced	wi	thin the ye	ar			-	Pledges, etc., forfeited	Proceedings dropped and otherwise discharged	Sheriff Courts	Police and Burgh Courts	Justice of Peace Courts	Total dis after full
		Z	ź 🎬	Total	М.	F.	Total	M	F.	992 12	or or b 10 or b		Bur	Pea	
32	All crimes and offences	538,791	382.873	241,146	217,588	23,558	237,989	214,535	23,454	2,797	3,350	142,497	78,099	11,246	3,157
	Class I-VI	192,233	76,681	35,823	30,566	5.257	33,032	27,867	5,165	15	613	25,037	6,592	775	2,791
	Class I—Crimes against the person Total	8,081	6,479	3,745	3,479	266	2,645	2,423	222		70	2,531	42	2	1,100
	Murder     Attempts to Murder, etc.     Attempts to Murder, etc.     Culpable Homicide     Assaults     Threats     Cruel and Unnatural Treatment of Children     Procuring Abortion     Concealment of Pregnancy     Incest     Unnatural Crimes, including attempts     Repe     I. Rape     I. Rape     I. Raping	$ \begin{array}{c c} 38\\ 121\\ 40\\ 2,442\\ 182\\ 410\\ -\\ 1\\ 32\\ 5\\ 120\\ 121 \end{array} $	$ \begin{array}{c} 37\\105\\38\\1,584\\164\\390\\\\3\\29\\5\\105\\86\end{array} $	41 41 36 1,181 47 321 1 15 9 43 50	36 37 30 1,148 46 138 	5 4 6 33 1 1 83 1 1 1 83 1 1 1 	5 2467 33 315 1 1 2 3 4 10	4 457 32 133 	1 10 182 1 1 1 		2 15 10 1 1 3	3 1 450 33 301 1 1 3 1 9			41 36 34 714 14 6  13 6 39 40 8
	<ol> <li>Indecent Assault</li> <li>Lewd and Libidinous Practices</li> <li>Frocuration, and Criminal Law Amendment Act, etc., Offences</li> </ol>	701 794 557	381 640 534	139 268 245	139 268 245		131 230 206	131 230 206			13	120 221 192	10		-38 
	16. Bigamy 17. Other Crimes against the Person	26 2,491	23 2,355	1,290	9 1,266	8 24	1,229	1,207	4 22	-	14	1,189	24	2	61
											-				
			-											1	
cs4*								-					-		· · · ·
	Class II-Crimes against property with violence	77,499	21,060	8,167	7,815	352	7,310	6,970	340		126	6,983	192	8	\$57
	<ol> <li>Housebreaking</li> <li>Robbery, and Assaults with intent, etc.</li> <li>Other Crimes against Property with Violence</li> </ol>	74,917 2,561 21	20,292 751 17	7,732 420 15	7,397 403 15	335 17	7,083 219 8	6,758 204 8	325 15 —		120 5 1	6,762 214 7	192	<u>8</u> 	649 201 7
	Class III-Crímca against property without violence Total	92,623	42,304	20,736	16,404	4,332	20,091	15,787	4,304	13	355	13,232	5,822	669	645
-	21. Theft         22. Reset         23. Breach of Trust and Embezzlement         24. Falschood, Fraud, and Wilful Imposition         25. Offences in connection with Bankruptcy         26. Post Office Offences         27. Other Crimes against Property without Violence	83,032 1,363 463 7,391 9 287 78	34,081 1,345 427 6,163 10 205 73	17,035 922 279 2,375 1 85 39	13,313 776 218 1,975 1 83 38	3,722 146 61 400 	16,665 864 230 2,238 1 58 35	12,959 721 174 1,842 1 56 34	3,706 143 56 396 2 1		278 9 60 	10,250 727 213 1,968 1 46 27	5,483 117 11 196 11 11 4	642 10 14 	370 58 49 137 27 4
33	Class IV—Malicious injuries to property Total	8,532	2,528	1,142	1,098	44	1,075	1,034	41	. 1	12	602	383	77	67
US US	28. Fire-raising	1,225 7,307	504 2,024	120 1,022	112 986	8 36	62 1,013	56 978	6 35	ī	12	59 543	3 380	77	58 9
	Class V—Forgery and crimes against currency Total	1,478	1,195	257	188	69	240	173	67		2	238			17
	30. Forgery and Uttering 31. Coining and other Crimes against Currency	1,461 17	1,187 8	255 2	187 1	68 1	238 2	172 1	66 1		2	236 2			17
	Class VI-Other crimes not included above . Total	4,020	3,115	1,776	1,582	194	1,671	1,480	191		48	1,451	153	19	105
•	<ul> <li>32. High Treason and Treason Felony</li> <li>33. Mobbing and Rioting</li> <li>34. Other Crimes against Public Justice (Perjury, Bribery, etc.)</li> <li>35. Crimes against Public Justice (Perjury, Bribery, etc.)</li> <li>36. Indecent Exposure</li> <li>37. Other Crimes</li> </ul>	12 10 1,726 1,439 833	14 8 1,679 614 800	47 10 709 295 715	47 10 623 295 607		24 3 664 294 686	24 3 579 294 580			12 11 7 18	12 3 571 199 666			23 7 45 1 29

### Table 5 continued

made known to the police and persons proceeded against: Analysis by type of crime or offence ar.

-	Crimes and offences made known to	Crimes	and	Appre	hensions at							ended or ci			
		offend	ces	c	itations				Dì	posed of	summarily				_
	Crimes and offences	umou	n one or were cited, traced	agains	ns proceede	ses				Not ti (discha	ried rged)	Tried-wi	th courts o	f trial	Total disposed of after full committal
		Number made known to police	Number in which one or more persons were apprehended, cited, warned, etc., or traced	with	disposed o iin the year			Total		Pledges, etc., forfeited	Proceedings dropped and otherwise discharged	Sheriff Courts	Police and Burgh Courts	Justice of Peace Courts	Total di after full
		ž	Nui Nui Nui Nui Nui Nui Nui Nui Nui Nui	Total	М.	F	Total	M.	F.		4900		- <del>-</del>		سمینت مید •
34		346,558	306,192	205,323	187,022		204,957	186,668 284	18,289	2,782	2,737 6	117,460 256 20	71,507 39	10,471	366
	<ol> <li>Adulteration of Food and Drugs Acts</li> <li>Aliens Acts, Offences against</li> <li>Approved Schools, Offences in relation to</li> <li>Betting, Gaming, and Lotteries</li> <li>Breach of the Peace, etc.</li> <li>Brothel keeping</li> <li>Childran and Young Persons (Scotland) Acts, Offences against (not shown separately)</li> <li>Civil Imprisonment Act, 1882, Offences against</li> <li>Cruelty to Animals</li> <li>Diseases of Animals Acts, Offences against</li> <li>Diseases of Animals Acts, Offences against</li> <li>Diseases of Animals Acts, Offences against</li> </ol>	521 35 183 70,056 21 11 132 291 146 126 1,759 2,094 176	517 36 	301 21 93 52,326 9 6 73 200 89 96 828 1,568 1,568 1,568 125 649	284 18 85 47,975 8 3 63 	17 3 8 4,351 1 3 10 	301 21 91 52,130 9 6 72 199 89 96 828 1,568 125 634	18 83 47,788 8 3 62 162 73 64 515 1,048	3 8 4,342 1 3 10 37 16 32 313 520 15	142	$ \begin{array}{c} 1 \\ 3 \\ 725 \\ 1 \\ -1 \\ 3 \\ 1 \\ 48 \\ 17 \\ 1 \end{array} $	45 14,897 2 2 2 22 			
	<ul> <li>47. Contempt of Court</li> <li>48. Cruchty to Animals Acts, Offences against</li> <li>49. Diseases of Animals Acts, Offences against</li> <li>50. Dogs, Offences in relation to</li> <li>51. Education Acts, Offences against</li> <li>52. Employment of Children, Offences relation to</li> <li>53. Explosives, Offences against</li> <li>54. Fishery Laws, Offences against</li> <li>55. Furious and Reckless Driving</li> <li>56. Game Laws, Offences against</li> <li>57. Harbour Acts, etc., Offences against</li> <li>58. Indecent Advertisements and Publications</li> </ul>	176 1,558 455 4 232 123 37	230	361 1 235 99	110 643 361 1 234 48 37		125 634 357 1 235 99 37	110 629 357 1 234 48 37		2		345	5 		4
	Intoxicating Liquor Laws, Offences against 59/1. Drunk and Incapable	18,89 190 120 14 14 33	0 ið 6 i2 3 1 5 13	7 196 6 109 2 9 3 68	165 60 7 64	49	) 17,370 1 190 2 105 2 4 68 7 177				3	$ \begin{array}{c}                                     $	18:		6 – 7 – 1 – 8 –
	Labour Laws, Offences against 62. Factory Acts 63. Mines Acts	2,47	2 2,43 4 10	7 1,930 4 57 1 1	5 1,556	380	- 5	7 57						: _	
	64. Shops Acts	1		0	6			7 6			-  -	- I '	1		-   -

. \*

# Table 6 Persons proceeded against in police areas:

Crimes and offences       All Areas       State State         All crimes and offences       . Total       241,146       8,644         Crimes .       . Total       35,823       1,398         1 and 2. Murder and attempts to Murder       . 86       1         3. Culpable thomicide       . 1,181       53         4. Assaults       . 1,181       53         5. Culpable thomicide       . 1,181       53         6. Cornel to Children       . 1,21       14         7. Strain contraventions of the Criminal Law Anend- ment Act       . 1,22, and 17. Other Crimes against the Person       1,340         1. 12, and 17. Other Crimes against the Person       . 1,340       70         10. Unnatural Crimes and attempts       . 1,340       70         11. 12, and Biblinous practices towards Children       . 1,22       11         14. Exect and Biblinous practices towards Children       . 1,23       . 1,23         15. Bobberking       . 7,732       290       14         21-23. Thef, Reset and Binnes against (Larenty)       . 1,24       . 1,22         21-33. Thef, Reset and Binnes against (Larenty)       . 1,24       . 1,27         21-33. Thef, Reset and Binnes against (Larenty)       . 1,21       . 1,21         21-33. Thef, Reset and Binnes against (			
Crimes and offences       Areas       5         All crimes and offences       Total       241,146       8,644         Crimes       Total       35,823       1,598         I and 2. Murder and attempts to Murder       82       1         3. Culpable Homicide       131       53         1 and 2. Murder and attempts to Murder       82       1         4. Assaults       1,181       53         5. Threats       47       2         6. Cruelty to Children       1,240       70         7. 9, and 15 (sextuding 157), Procuring abortion, Incest, and certain contraventions of the Criminal Law Amend-       212       13         8. 157, and 17. Other Crimes against the Person       1,340       70       10         10. Unnatural 13. Ream Act assaults with intent to ravish, and       222       11         14. Leved and libidinous practices towards Children       268       13         15. Bigamy       17       2       20         16. Bigamy       17       23       236       147         28 and 29. Malicious liptices to Property       142       12       12         29. Other Crimes against Property       142       12       12       12       12       12       12       12       12 <td>Counties</td> <td>of cities</td> <td></td>	Counties	of cities	
1 and 2. Murder and attempts to Murder       82       1         3. Culpable Homicide       1,181       23         5. Threats       47       53         6. Crucelly to Children       47       14         7, 9, and 15 (excluding 15/7), Procuring abortion, Incest, and creatin contraventions of the Criminal Law Amendment Act       212       13         8. 15/7, and 17. Other Crimes against the Person       1,340       70         10. Unnatural Crimes and attempts       1       222       13         11. 12, and 13. Rape, Assaults with intent to ravish, and Itakeent Assault       222       13         14. Lewid and libidinous practices towards Children       268       13         15. Housebreaking       7,732       290         00. Other Crimes against Property with Violence       15          21. 23. Theft, Reset and Embezzlement       12,236       144       17         28 and 29. Malicious Injuries to Property       1,142       12       12         30 and 31. Forgery and Crimes against Currency       257       11       32-34. Crimes against Property       1,142       72         30 and 31. Forgery and Crimes against       709       24       36       16       72       30         41. Betting, Gaming and Lotteries       93       1	Dundce	Edinburgh	Glasgow
1 and 2. Murder and attempts to Murder       82       1         3. Culpable Homicide       1,181       23         4. Assaults       1,181       23         5. Threats       47       21         6. Crucity to Children       212       13         8. 157, and 15. (secluding 15/7), Procuring abortion, Incest, and creatin contraventions of the Criminal Law Amendment Act       212       13         8. 157, and 17. Other Crimes against the Person       1,340       70         10. Unnatural Crimes and attempts       9       11       12, and 13. Rape, Assaults with intent to ravish, and tudecent Assault       222         11. 12, and al Biblinous practices towards Children       268       13         14. Lewed and libidinous practices towards Children       15       -7         18. Housebreaking       7,732       290       00. Ther Crimes against Property with Violence       15       -7         24. and 25. Fraud, including Bankruptey Frauds       2,776       147       144       17         26 and 27. Other Crimes against Property       1,144       12       12         26 and 27. Other Crimes against Property       1,144       17       23       14         27. 30 and 31. Forgery and Crimes against       93       1       34       14       17		22,303 , 4,099	51,834 9,355
certain contriventions of the Criminal Law Amend- ment Act212138, 15/7, and 17. Other Crimes against the Person1,3407010. Unnatural Crimes and attempts9	7 59 2 -	7 92 14 35	38 12 424 8 52
14. Lewd and libidinous practices towards Children       206       17       2         18. Housebreaking       7,732       290         19. Robbery       7,732       290         20. Other Crimes against Property with Violence       15       -         21-23. Thell, Reset and Embezzlement       18,236       809         24 and 25. Fraud, including Bankruptcy Frauds       2,376       147         26 and 27. Other Crimes against Property       1,42       72         23 on ad 31. Forgery and Crimes against Currency       257       11         23-34. Crimes against the State and Public Order       57       -         35. Perjury, Bribery, etc.       709       24         46. Indecent Exposure       715       35         71. Other Crimes       715       35         72. Miscellancous Offences       93       1         42. Breach of the Peace, etc.       52,323       7,046         43. Botter, Currency Laws, Offences against       96       -         44. Betting, Gaming and Lotteries       917       16         45. Education Acts, Offences against       198       2         46 and 52. Children, Offences against       196       -         51. Education Acts, Offences against       361       32		24 95 1	30 419 2
20. Other Crimes against Property with Violence       13         21-23. Theft, Reset and Embezzlement       13, 2376         24 and 25. Fraud, including Bankruptcy Frauds       23, 736         24 and 25. Fraud, including Bankruptcy Frauds       23, 736         24 and 25. Fraud, including Bankruptcy Frauds       23, 76         27. Other Crimes against Property       1, 142         28 and 29. Malicious liquires to Property       257         30. and 31. Forgery and Crimes against Currency       257         11. 32-34. Crimes against the State and Public Order       57         37. Other Crimes       295         37. Other Crimes       295         37. Other Crimes       93         41. Betting, Gaming and Lotteries       93         42. Brench of the Peace, etc.       52, 226         43. and 50. Cruelty to Animals, etc.       917         44. Betting, Gliences against       96         54. Eithery Laws, Offences against       361         55       32         56. Game Laws, Offences against       157         67       32         59/1. Drunk and Incapable       17,370         59/2. Drunk and Incapable       17,370         59/3. Other Crimes against       16         62-65. Labour Laws, Offences against	3 14 2	26 23 3 701 47	29 65 1 2,066 180
37, Other Crimes       113       35         Miscellaneous Offences       Total       205,323       7,046         41. Betting, Gaming and Lotteries       93       1         42. Breach of the Peace, etc.       52,326       1,553         43. Breach of the Peace, etc.       52,326       1,553         44. Batting, Gaming and Lotteries       93       1         45. Children, Offences against       198       2         48 and 50. Crueity to Animals, etc.       917       16         49. Diseases of Animals Acts, Offences against       361       322         56 Game Laws, Offences against       361       322         57 and 66. Harbour Acts and Merchant Shipping Acts, Offences       235       -         59/1. Drunk and Incapable       17,370       359         59/2. Drunk and Disorderly       196       66         59/3-59/6. Other Drunkenness Offences       2,307       146         60-61. Other Offences against       11,617       527         71. Police Acts and Regulations, Offences against       91       41         71. Police Acts and Regulations, Offences against       97       44         62-65. Labour Luws, Offences in relation to       11,617       527         71. Police Acts and Regulations, Offences against	7   151 1 6 2 61 1 15 - 3 4 26 0 14	2,210 383 12 115 51 30 39	8 5,124 296 35 68 46 16 180 49 207
41. Betting, Gaming and Lotteries       93         42. Breach of the Peace, etc.       52,326         43. Breach of the Peace, etc.       52,326         44. Stand 52. Children, Offences against       96         47. Diseases of Animals Acts, Offences against       96         48. and 50. Cruelty to Animals, etc.       917         49. Diseases of Animals Acts, Offences against       96         51. Education Acts, Offences against       361         32. Start and Gene Laws, Offences against       235         57 and 66. Harbour Acts and Merchant Shipping Acts, Offences       157         against       17,370         59/1. Drunk and Incapable       196         59/2. Drunk and Incapable       196         62-65. Labour Laws, Offences against       210         62-65. Labour Laws, Offences against       81         67. Naval, Millury and Air Force Laws, etc., Offences against       81         67. Naval, Millury and Air Force Laws, etc., Offences against       97         71. Police Acts and Regulations, Offences against       97         72. Prevention of Crimes Acts, Offences against       97         73. Railways, Offences in relation to       116/17         74. Public Health       108         75. Railways, Offences in relation to       48		189 18,204	207 42,479
59/1. Drunk and Incapable       17,30       66         59/2. Drunk and Disorderly       196       66         59/2. Drunk and Disorderly       187       46         60-61. Other Offences       2.307       146         62-65. Labour Laws, Offences against       210       5         67. Naval, Military and Air Force Laws, etc., Offences against       81       -         68. Parks, etc., Offences in relation to       60       -         71. Police Acts and Regulations, Offences against       97       47         72. Prevention of Crimes Acts, Offences against       97       47         73. Prostitution (Loitering, etc.)       284       20         74. Public Health       108       -         75. Rnilways, Offences in relation to       111       2         76. Revenue and Excise Laws, Offences against       4,825       93         77. Revenue and Excise Laws, Offences against       4,825       93         78. Bicycles, Offences in relation to       111       2         79. Pedestrians, Offences in relation to       46       -         79. Pedestruins, Offences (Roads and Widges Act)       812       -         81. Obstructions and Nuisances (Roads and Widges Act)       812       -         82. Taking motor vehicle without con	$ \begin{array}{c ccccccccccccccccccccccccccccccccccc$	2 3,564 7 34 78 1 	37 14,420 102 35 1 1,080 
62:05       Lalowal, Military and Air Force Laws, etc., Offences against       60         67. Naval, Military and Air Force Laws, etc., Offences against       60         71. Police Acts and Regulations, Offences against       97         72. Prevention of Crimes Acts, Offences against       97         73. Police Acts and Regulations, Offences against       97         74. Public Health       11,617         75. Railways, Offences in relation to       114         76. Railways, Offences in relation to       114         77. Revenue and Excise Laws, Offences against       4,825         78. Bicycles, Offences in relation to       142         79. Pedestrians, Offences in relation to       442         81. Obstructions and Nuisances (Roads and Widges Act)       812         82. Taking motor vehicle without consent "owner       2,170         83. Stage and Hackney Carringe Regulations, Offences against       129         85. Vagrancy and Trespass Acts, Off Acces against       2,70         86. Weights and Measures Acts, Off Acces against       2,727         87. Wireless Telegraphy Acts. 1949-1967       3,554         88. Wireless Telegraphy Acts. 1949-1967       3,554         89. Other off the Chrone Regulations       4,141	6 91 4 10	1,427 10 473	4,366 12 70 306
300, 305-322, 4 37 Offences relating to motor vences (exci. 84,827 2,846	$\begin{array}{c ccccccccccccccccccccccccccccccccccc$	237 5 753 186 233 8,789 62	137 38 3,138 245 32 882 12 25 716 104 27 51 21 

# Table 6

### Analysis by type of crime or offence

					County Po	lice Authorit	ies			
	Angus	Argyll	Avr	Berwick, Roxburgh and Selkirk	Dumfries and Galloway	Dunbarton	File	Inverness	Lanark	Lothians and Peebles
	3,870 330	3,121 437	14,079 2,173	3,628 383	6,417 680	9,007 1,291	9,785 1,718	5,179 844	21,982 3,183	13,410 1,694
			2 70 4 3	1 13 1 9	9	5 47 3 7	1 3 9 1 52		7 7 100 1 22	2 1 60 3 60
	4	4 27	15 72 1	2 34	4 29 1	6. 63	11 53	2 27	11 155 1	15 47
	4 1 59 4 155 31 22 12 3	2 74 5 2009 25 3 11 4 6 23 3 21	15 20 515 14 14 1,162 71 8 124 5 35 27	2 6 1 78 4 157 13 3 3 5 2 10 6	2 7 132 2 355 61 2 18 15 1 7 4	10 5 1 305 19  573 88 11 71 31 2 34 6	9 18 449 14 2 719 198 18 18 16 1 26 9 9	5 3 130 6 503 77 3 10 4 34 5 22	23 24 	10 26 1 355 10 
·	3,540	2,684	10 11,906	6 3,245	22 5,737	4 7.716	32 8,067	4,335	18,799	11,716
	549 27 6 3	696 1 37 8 1 1	2 3,530 11 50 1 65 29 12 3	7 420 1 32 1 4 6 5	2 795 21 4 2 23 15 2	3 2,056 5 33 1 88 6 7 7 7	2 2,140 2 35 40 1 16	901 4 33 1 29 31 3 1	4 6,810 5 45 	8 2,297 6 135 1 18 11 20
	268 1 2 40	292 4 11	791 1 5 85	158 4 84	94 	630 1 6	259 4 70	745 11 40	1,563 15 90	271 9 11 202
	1 2 118 	1 199 3	1,149 	3 6 142 	6 	7 6 270 3	8 12 170 1	7	9 593	2 1 906 4
	$ \begin{array}{c} 1\\ 44\\ 11\\ \hline 2\\ 33\\ \hline 10\\ 2 \end{array} $	3 76 6 1 27 2 1 1 1	96 12 12 18 36 16	1 99 4 24 39 4	2 3 64 10 5 48 16	6 47 150 2 	6 12 425 11 9 219 15 , 9 46 22	$     \begin{array}{r}       2 \\       15 \\       177 \\       8 \\       -4 \\       115 \\       -29 \\       7     \end{array} $	5 4 2 77 1 19 2 166 31 194 12 2	1 359 4 18 149 9 23 18 3 58 58 .172
	25 46 49		352 247	1 12 76	14 45 59	53 44	215	1 28 116 99	2 193 199 203	3 158 .172 383
	2,067 9	54 917 27	294 4,235 486	58 1,911 4	78 3,539 34	110 3,619 25	108 3,241 12	1,314 105	7,331 145	5,749 9
	223	220	371	139	331	423	645	281	1,043	759

. 36

### Table 6-continued

		County	Police Auth	norities— <i>co</i>	ntinued	
Crimes and offences	Northern	Perth and Kinross	Renfrew and Bute	Ross & Sutherland	Scottish North- Eastern Counties	Stirling and Clackmannan
All crimes and offences	1,692 175	6,178 809	24,204 2,209	3,080 399	10,895 978	11,704 1,811
1 and 2. Murder and attempts to Murder 3. Culpable Homicide 4. Assaults 5. Threats 6. Crucity to Children 7. 9, and 15 (excluding 15/7). Procuring abortion,		2 32 1 1	12 1 82 2 25	1 16 6		2 2 30 2 4
<ol> <li>c) cluchy for the function of the</li></ol>	6 4 1	7 35 	11 70 —	- <mark>11</mark>	23 31	14 64 2
<ol> <li>12, and 13. Rape, Assaults with intent to ravish, and Indecent Assault.</li> <li>14. Lewa and libidinous Practices towards Children</li> <li>16. Bigamy</li> <li>18. Housebreaking</li> <li>19. Robbery.</li> </ol>	$ \begin{array}{r} 3\\1\\\overline{37}\\-\end{array} $	13 3 2 156 11	28 12 578 22	$\frac{2}{43}$	7 12 3 204 8	27 11 369 11
20. Other Crimes against Property with Violence 21-23. Theft, Reset and Embezaement 24 and 25. Fraud, including Bankruptey Frauds 26 and 27. Other Crimes against Property 28 and 29. Mulicious Injuries to Property 30 and 31. Forgery and Crimes against Currency 32-34. Crimes against the State and Public Order 35. Perjury. Bribery, etc. 36. Indecent Exposure 37. Other Crimes	74 15 9 11 - 2 2 2 2	$     \begin{array}{r}             405 \\             50 \\             1 \\             41 \\           $	1,080 139 7 47 2 21 37 19 13	$     \begin{array}{r}       191 \\       58 \\       8 \\       11 \\       - \\       13 \\       8 \\       22     \end{array} $	424 143 7 15 10 30 7 12	943 95 2 89 13 1 74 28 28
Miscellancous Offences	1,517	5,369	21,995	2,681	9,917	9,893
<ol> <li>Betting, Gaming and Lotteries</li> <li>Breach of the Peace, etc.</li> <li>40, 45 and 52. Children, Offences against</li> <li>48 and 50. Cruelty to Animals, etc.</li> <li>49. Diseases of Animals Acts, Offences against</li> <li>51. Education Acts, Offences against</li> <li>54. Fishery Laws, Offences against</li> <li>56. Game Laws. Offences against</li> <li>57 and 66. Harbour Acts and Merchant Shipping Acts, Offences against</li> </ol>	$ \begin{array}{r} 1\\ 351\\ \hline 21\\ \hline \\ \hline \\ 8\\ 4\\ 1 \end{array} $	$ \begin{array}{r}     4 \\     977 \\     1 \\     48 \\     3 \\     \overline{3} \\     \overline{5} \\     38 \\     \overline{38} \\   \end{array} $	5 4,819 10 86 1 2 6 2	$ \begin{array}{r} 626\\ 1\\ 24\\ -9\\ 45\\ 3\\ 4 \end{array} $	$ \begin{array}{r}     4 \\     1,543 \\     4 \\     60 \\     1 \\     \overline{47} \\     39 \\     5 \end{array} $	$ \begin{array}{r} 10\\ 2,227\\ 11\\ 67\\ \hline 127\\ 20\\ 30\\ 1 \end{array} $
Infoxicating Liquor Laws, Offences against 59/1. Drunk and Incapable 59/2. Drunk and Disorderly 59/3-59/6. Other Drunkenness Offences 60-61. Other Offences	112 2 25	378 5 3 33	3,393 11 12 163	326 1 3	520 9 111	495 7 42
<ul> <li>62-65. Labour Laws, Offences against</li> <li>67. Naval, Military and Air Force Laws, etc., Offences against</li> <li>68. Parks, etc., Offences in relation to</li> <li>71. Police Acts and Regulations, Offences against</li> <li>72. Prevention of Crimes Act, Offences against</li> <li>73. Prostitution (Loitering, etc.)</li> <li>74. Public Health</li> <li>75. Railways, Offences in relation to</li> <li>77. Revenue and Excise Laws, Offences against</li> <li>78. Bicycles, Offences in relation to</li> <li>79. Pedestrians, Offences in relation to</li> <li>81. Obstruction and Nuisances (Roads and Bridges</li> </ul>		2 	1,021 6 1 6 809 7	$\frac{2}{98}$ $\frac{3}{3}$ $\frac{81}{4}$	8 	4 4 390 3 
Act) 82, Taking motor vehicle without consent of owner 83. Stage and Hackney Carriage Regulations, Offences against 85, Vagrancy and Trespass Acts, Offences against	25 	75 	285	47	17. 3 25	151 28 19
<ol> <li>Weights and Mensures Acts, Offences against</li> <li>Wild Birds Protection Acts, Offences against</li> <li>Wirdess Telegraphy Acts, 1949-1967</li> <li>Malicious Mischiel</li> <li>38, 39, 43, 44, 46, 47, 53, 55, 58, 69, 70, 76, 89, 91. Other Offences (including Defence Regula-</li> </ol>		6 2 82 117	8 1 228 264	3 1 5 42	1 166 158	91 149
Other Offences (including Defence Regula- tions) 300, 303-322, 325, Offences relating to motor vehicles (excl. drunk in charge) 301, 302, Drunk in Charge, etc. 323, 324. Driving or in charge of a motor vehicle with blood-alcohol concentration above the pre- seribed limit.	17 525 7 179	115 2,692 9 391	208 9,722 95 665	87 874 33 357	158 5,228 33 899	229 4,930 33 448

(<sup>1</sup>) The counties of Caithness, Orkney, and Zetland are included under this head.
 (<sup>2</sup>) The counties of Aberdeen, Banff, Kincardine, Moray and Nairn are included under this head.

38

# Table 7

	ä	Total zainst who	, , , , , ,	-	ñ.,	, 						Sex and age	age							
Crimes and offences	5	charge proved	bed	8-15(?)	e	16		11		18-20		21-24		25-29		30-39		40-49	<u> </u>	50 and over
	Total	Ŵ	Ŀ.	W.	Ľ.	ÿ	цí	ÿ	Ľ.	W.	Ľ.	M.	Ľ.	W	Ŀ.	ÿ	ш	ž	ш.	v
Estimated population of each age group (thousands)(1)	4,563-0	2,171.9	2,391-0	374.8	357-0	44-2	42.5	42-1	40.9	1 2-611	0-211	147-3	146-2	182-1	179-3 2	297.0 3	304.5	295.6 3	311-3 6	669-1 892-4
All crimes and offences	224,902	203,034	21,868	2,236	(35	10,167	1,012	11,569	950 30	30,187 2	2,279 28	28,068 2	2,231 27	27,808 2,	2,772 44	44,028 6	6,198 27	27,024 3	3,487 21	21,947 2,804
per 1,000 of the population of each age group .	49-3	93-5	1.6	0.9	0.4	230-0	23-8	274-8	23-2 2	252-2	19-5	190.6	15-3	152.7	15.5 1	148-2	20.4	61-4	11-2	32.8
Crimes Total	32,361	27,609	4,752	41,1 41	62	3,089	14E	2,645	285	5,342	646	4,328	488	3,199	552 4	4,114	1,034	962,2	1 669	509
	102122	•	F		3	10062		2.044	_			 }					_	 ì		ì
per 1,000 of the population of each age group Class 1 – Crimers agalast the person Class 11– Crimes agalast the person Class 11– Crimes against property with violence Class 11– Crimes against property without violence Class 11– Crimes against property without violence per 1,000 of the population of each age group	7-1 3,194 0.7 1,376 19,002 16	12:7 2,966 1-4 7,076 3-3 15,022	3,980 3,980 3,980	7-20-2 	2412135	69-9 409 26-0 28-9 28-9 28-9 28-9 28-9 28-9 28-9 28-9	0 2 2 2 2 2 2 2 2 2 2 2 2 2 2 2 2 2 2 2	62-8 352 8-4 872 20-7 1,164 1,164 1,164	· · · · · · · · · · · · · · · · · · ·	44:6 558 558 11,544 12:9 12:9 21:5	400 66 0 18 V	29-4 455 3-1 1,135 1,135 1,4:9 1,4:9	3:3 280 280 380 1 2.6 1 1 2.6 1 1 2.6 1 1 2.6 1 1 2.8 2 .5 2 .5 1 1 2 .5 2 .5 2 .5 2 .5 2 .5	17:6 1.7:6 1:6 1:4:1 10:2 10:2	3.7 2.5 2.5 2.5 2.5 2.5 2.5 2.5 2.5 2.5 2.5	13-9 384 731 255 2-736 2-25	3:4 99 99 2:8 2:8 2:8 1	7.6 544 5.6 5.6 5.6 5.6 5.6 5.6 5.6 5.6	2011 2010 2010 2010 2010 2010 2010 2010	22.05.05.05.05.05.05.05.05.05.05.05.05.05.
Class IV-maticous injuncts to property Class IV-maticous injunction of each age group Class V-Forgery and critmes against the currency per 1,000 of the population of each age group Class VI-Other critmes and to included above per 1,000 of the population of each age group	0.2 0.7 0.3 0.3				<u> </u>	\$ <u>4</u> \$\$;\$\$;	0 0 0	255 0 7 4 P	<u>950   126</u>	757 383 383 383 383 383 383 383 383 383 38		\$855 H \$2	+  E385	2.5 IE 6.6		0.0 153 153 0.0 0 53	5-19-5-1-	0.25 <u>7</u>		212123
Officies			· · · · · · · · · · · · · · · · · · ·				<u> </u>	······································			·····					-				
Class VII-Miscellancous offences	192,541	175,425	17,116	1.092	12	7,078	1129	, 24	665 24.845		1,633 23	23,740 1	1,743 24	24,609 2,	2,220 39	39,914 5	5,164 24	24,785 2	2,818 20	20,438 2,129
per 1,000 of the population of each age group	42.2	808	7.2	2.9	0.2	1.091	14	212-0	16-3 2	207-6	14.0	161-2	1 6.11	135-1	12:4 1	134-4	17-0	83.8	1.0	30-5

Crimes and offences made known to police, persons proceeded against and results of proceedings in police areas

		T				·
			Co	ounties of ci	tics	
	All Areas	Total	Aberdeen	Dundee	Edinburgh	Glasgow
Estimated population of each area (thousands) (1)	. 5,226.4	1,627-0	179-6	181-2	449.9	816-3
Crimes and offences			1.			
Made known to police per 1,000 of population of each great in which a person apprehended, etc. Percentage cleared Persons proceeded against;	. 538,791 . 103-1 . 382,873 . 71-1	216,675 <i>133-2</i> 140,433 <i>64-8</i>	22,343 <i>124•4</i> 12,991 <i>58•1</i>	22,294 123-0 15,342 68-8	57,298 <i>127:4</i> 37,543 65:5	114,740 140-6 74,557 65-0
Total per 1,000 of population of each area Not tried (discharged) Acquitted or charge withdrawn Charge proved:	241,146 <i>46·1</i> 6,142 10,057	92,915 57-1 3,057 3,889	8,644 <i>48·1</i> 7 323	10,134 55-9 533 323	22,303 <i>49.6</i> 229 1,109	51,834 <i>63-5</i> 2,288 2,134
Without conviction or finding of guilt Convicted or found guilty . Otherwise disposed of .	4,356 220,546 45	1,410 84,517 42	216 8,098	182 9,096	342 20,620 3	670 46,703 39
Crimes						
Made known to police per 1.000 of population of each area In which a person apprchended, etc Percentage cleared Persons proceeded against:	192,233 36-8 76,681 39-9	92,336 56-8 32,759 35-5	7,881 <i>43.9</i> 3,195 <i>40.5</i>	8,911 49·2 3,171 35·6	26,715 59·4 9,748 36·5	48,829 59-8 16,655 34-1
Total per 1,000 of population of each area Not tried (discharged) Acquitted or charge withdrawn Charge proved;	. 35,823 . 6·9 . 647 . 2,799	16,709 10-3 248, 1,472	1,598 8-9 2 77	1,657 9-1 48 108	4,099 9-1 52 362	9,355 11-5 146 925
Without conviction or finding of guilt Convicted or found guilty , Otherwise disposed of	. 2,003 . 30,358 . 16	697 14,278 14	112 1,407	65 1,436	181 3,504	339 7,931 14
Offences				1. 1. 1. 1.		
Made known to police per 1,000 of population of each area In which a person apprehended, etc Percentage cleared	. 346,558 . 66·3 . 306,192 . 88·4	124,339 <i>76-4</i> 107,664 86-6	14,462 80·5 9,796 67·7	13,383 73-8 12,171 90-9	30,583 68·0 27,795 90·9	65,911 <i>80-7</i> 57,902 87-8
Persons proceeded against: Total per 1,000 of population of each area Not tried (discharged) Acquitted or charge withdrawn	205,323 39·3 5,495 7,258	76,206 46.8 2,809 2,417	7,046 39·2 5 246	8,477 46·8 485 215	18,204 40·5 177 747	42,479 52·0 2,142 1,209
Charge proved: Without conviction or finding of guilt . Convicted or found guilty Otherwise disposed of	2,353 190,188 29	713 70,239 28	104 6,691	117 7,660	161 17,116 3	331 38,772 25

(<sup>1</sup>) Total population figures.

Crimes and offences made known to police, persons proceeded

# Table 8

Stirling and Clackmannan

258.6

23,979 92•7 17,728 73•9

11,704 45-3 163 316

347 10,878

8,348 *32-3* 3,815 *45-7* 

1,811 7-0 14 60

166 1,571

15,631 *60-4* 13,913 *89-0* 

9,893 *38-3* 149 256

181 9,307 Ĩ

against and results of proceedings in police areas—continued

43

		County Po	lice Authorities				· · · · ·		· · · · ·			· <u>····</u> ···			· .	
	<u> </u>		<u> </u>	<u> </u>	1			<u> </u>		C	ounty Police	Authorities	-continued			
	Total	Angus Argyll	Ayr Berwick, Roxburgh	Dumfries and Galloway	Dunbarton		Tic	Inverness	Lanark	Lothians & Peebles	Northern	Perth & Kinross	Renfrew and Bute	Ross & Sutherland	Scottish North- Eastern Counties	
Estimated population of each area (thousands) (1)	3,599-4	99-9 59-9	369-6 84	-2 143-7	244•4		337-7	91.7	639.9	337-1	63.8	135-0	379-2	74-2	279.	
Crim • and offences Made known to police per 1,000 of population of each area Not tried (discharged) Persons proceeded against: Total per 1.000 of population of each area Not tried (discharged) Acquitted or charge withdrawn Charge proved: Without conviction or finding of guilt Convicted or found guilty. Otherwise disposed of Crimes Made known to police per 1,000 of population of each area Not tried (discharged) Acquitted or charge withdrawn Charge cleared Not tried (discharged) Acquitted or charge withdrawn Charge proved: Without conviction of finding of guilt Convicted or found guilty. Otherwise disposed of Persons proceeded ngainst: Total Made known to police per 1,000 of population of each area Not tried (discharged) Acquitted or charge withdrawn Charge proved: Without conviction or finding of guilt Convicted or found guilty. Otherwise disposed of Made known to police per 1,000 of population of each area Not tried (discharged) Acquitted or found guilty. Charge proved: Made known to police per 1,000 of population of each area In which a person apprehended, etc. Percentage cleared Persons proceeded against: Total	$\begin{array}{c} 89\cdot5\\ 242,440\\ 75\cdot3\\ 148,231\\ 3,085\\ 6,168\\ 2,946\\ 136,029\\ 3\\ 3\\ 3\\ 99,897\\ 27\cdot8\\ 43,912\\ 44\cdot0\\ 19,114\\ 5\cdot3\\ 399\\ 1,327\\ 1,306\\ 16,080\\ 2\\ 2\\ 222,219\\ 61\\ 7\\ 198,528\\ 89\cdot3\\ \end{array}$	570 6,738 85.8 112-4 837 6,185 79.8 91.8 870 3,121 38.7 52.1 59 66 59 66 59 66 59 66 59 66 59 66 59 66 59 66 59 7 20.6 25.5 868 1,102 42.1 71.9 330 437 3.3 7.3 4 14 21 83 18 27 287 313 	429 II 216 12,871 3,3 	$\begin{array}{cccccccccccccccccccccccccccccccccccc$	9,007 36.9 344 335 263 8,045 		25,931 76.8 20,362 78.5 9,785 29.0 312 176 159 9,138 	9,720 106-0 6,838 70-4 5,179 56-5 440 164 4,575 2,816 30-7 1,177 1,177 1,177 41-8 844 9-2 114 57 673- 57-3 5,661 82-0		26,393 78-3 18,707 70-9 13,410 39-8 140 316 275 12,679 7,662 22-7 3,064 40-0 1,694 5-0 18,99 115 1,462 	0.3-8 4.359 68-3 4.395 100-8 1,692 26-5 138 24 40 1,490 	12,264 90-3 9,430 76-9 6,178 45-5 66 609 157 5,345 1 3,920 28-9 1,613 44-1 8 5 618 	47,383 124·9 32,663 68·9 24,204 63·8 764	6,754	279- 18,88( 67-3 16,487 39-0 46 415 236 10,198 4,538 16-2 2,305 50-8 978 3-5 2 4 1 1 1 4,342 51-3 14,182 98-9	057733
Total per 1.000 of population of each area Not tried (discharged) Acquitted or charge withdrawn Charge proved: Without conviction or finding of guilt Convicted or found guilty. Otherwise disposed of	2,686 4,841 1,640	$\begin{array}{c ccccc} 3,540 & 2,684 \\ 35.4 & 44.8 \\ 70 & 36 \\ 65 & 323 \\ 41 & 39 \\ 3,364 & - \\ & - \\ \end{array}$	32-2 490 291	37 39.9 37 83 85 224 31 53	322 249 132		8,057 23-9 266 145 61 7,595	4,335 47·3 326 107 3,902	18,799 29:4 47 967 256 17,529	11,716 34.8 122 217 160 11,217	1,517 23·8 115 20 26 1,356 —	5,369 39.5 64 505 72 4,727 1	21,995 58:0 620 759 144 20,472	2,681 36-1 121 39 47 2,474	98-9 9,917 35-5 44 370 154 9,349	

12; Total population figures.

# Table 9 Summary courts-Persons proceeded against and results

# Table 9 of proceedings: Analysis by type of crime or offence

			Not discl	tried— harged		Tried	
Crimes and offences		Number of persons proceeded against	Pledges, etc., forfeited	Otherwisé discharged	Acquitted and charge withdrawn	pro order wit conv or fi	Probation order mith supervision mith supervision
All crimes and offences	al	237,989	2,797	3,309	9,668	1,616	2,731
Cluss I-VI	al	33,032	15	600	2,461	334	1,662
Class 1—Crimes against the person Tota	al	2,645		65	279	29	217
1. Murder 2. Attempts to Murder, etc.	• [	5		2	2		-
3. Culpable Homicide 4. Assaults	: [	2 467		13	62	2	5 3 68
5. Threats 6. Cruci and Unnatural Treatment of Children	: [	33 315	-	10	1 29	6	3
7. Procuring Abortion 8. Concentment of Pregnancy 9. Incest	:	. 1	- <del>1</del>	Ĩ		ليند ست	<u> </u>
9. Incest 10. Unnatural Crimes, including attempts 11. Rape	:	2 3.	· · · · · ·	1			
12. Assault with intent to Ravish 13. Indecent Assault	: {	4		3	2		· · ·
<ol> <li>Indecent Assault</li> <li>Lewa and Libidinous Practices towards Children</li> <li>Procuration, and Criminal Law Amendment Act, etc., Offences</li> </ol>	:	131 230		1	19 30	1	1 18 55 14
<ol> <li>Frocuration, and Criminal Law Amendment Act, etc., Offences</li> <li>Bigany</li> <li>Other Crimes against the Person</li> </ol>	:	206 6	· · · · · ·	13	29		·
hass II-Crimes against the Person	·	1,229	· · · · · · ·	13	105	7	52
Tota	1	7,310	1	124	583	25	527
<ol> <li>Housebreaking</li> <li>Robbery, and Assaults with intent, etc.</li> <li>Other Crimes against Property with violence</li> </ol>		7,083 219 8	1	118 5 1	544 34 5	29 	509 18
lass III—Crimes against property without violence Tota		20,091	13	350	1,320	256	734
21. Theft . 22. Reset	.	16,665	12	274	1,520	230	596
<ol> <li>Preset</li> <li>Breach of Trust and Embezzlement</li> <li>Fulsehood, Fraud, and Wilful Imposition</li> </ol>		864 230	1	9 5	95 19	5	18 20
25. Offences in connection with Bankruptcy . 26. Post Office Offences		2,238	_	59	102	18	96
27. Other Crimes against Property without Violence		58 35	-	$-\frac{1}{1}$	3		4
ass IV—Malicious injuries to properly Total	ι	1,075	1	12	102	8	64
23. Fire-raising 29. Other Malicious Injuries		62 1,013			9		11
ass V—Forgery and erimes against currency	-			12	93	8	53
10. Forgery and Uttering	- ب- ا	240		2	15	2	20
11. Coining and other Crimes against Currency		238		2	14	2	20
uss VI—Other crimes not included above		1,671		47	162	10	100
<ul> <li>33. Mobbing and Rioting</li> <li>44. Other Crimes</li> <li>45. Other Crimes</li> <li>46. Other Crimes</li> </ul>	-	24		12	9		
<ol> <li>Crimes against Public Justice (Perjury, Bribery, etc.)</li> <li>Indecent Exposure</li> </ol>		664	· •++* · ·	10	45	2	23 50
7. Other Crimes	` <b> </b>	294 686	-	7	17 91	1	50 27

44

					Trie	ed <i>— cor</i>	ntinued										Fine Amour fines im	it of
			· · · · · · · · · · · ·	(	Convict	ed or fo	ound gu	ilty							ation		fines im and ple forfei	dges ted
	ц	E				Jo	Fin	ed	ing	eties		rders		nsanity	or deport	absence	n Alexandra	
Total	Sentenced to imprisonment	Young offenders institution	Borstal training	Recall from licence	Detention Centre	Detention under Sec. 584 c C. & Y. P. (S.) Act 1937	Not more than £5	Over £5	Remitted to children's hearing	Caution with or without sureties	Admonished	Hospital Guardianship orders	Otherwise disposed of	Unfit for trial, insanity	Aliens recommended for deportation	Convictions in absence	Fints	Forfeited pledges
217,827	6,233	1.428	719	40	965	225		117,484	360	370	20,712	79	10	41	20	16,823	2,928,285	9,056
27,947	2,978	810	481	15	566	186	2,971	16,029	211	87	3,578	32	3	13		361	524,285	202
2,050	283	74	45		92	23	64	1,118	20	9	310	10	- 1	5		7	44,859	
1 2 383 29 202	1 147 3 17	38	16 2 1		38	8	1 2 1 21	1 107 17 71	1	1111111	23 2 92	3	1111111	2			122 6,927 556 1,336	
2 1 6 92 133 142 6 1,051	1 8 16 8 81	2 2 4 27	4 1 3 18		1 1 3 48	14	2 2 2 33	1 65 85 97 2 667		42	8 19 23 4 139	  2  2	-11111-	2		     	75 500 3,113 3,150 3,285 115 25,680	
6,044	965	382	258	l ti	275	100	107	3,111	103	25	697	9		2	·	30	115,643	3
5,880 162 2	938 26 1	365 17	240 18	11	263 12	97 3	106	3,048 62	96 7 1	25	681 16	9	1	2		30	112,698 2,845 100	3
17,413	1,561	313	164	3	180	57	2,687	10,048	77	35	2,280	7	1	5	1	303	306,533	194
14,446 736 184 1,962 1 50 34	1,232 57 17 244 	291 7 2 13 	150 6 8 	3		57	2,453 32 3 188 4 7	8,022 552 134 1,292 1 34 13	72 3 1 - 1	33	1,954 774 28 210 5 9	5	-11111	4 1 1 1		227 16 1 58 1 1	235,625 21,176 6,985 40,848 40 1,395 464	69 125 — — —
. 888	51	18	6		13	4	55	599	7	8	122	5		+	· . 	4	17,450	5
42 846	- 9 42	18	1		3 10	22	55	18 581	7	26	4 118	3	+ + +		-	4	537 16,913	5
201	20	1			1		11	135	2		30	1				6	4,147	
200 l	19 1	1			1	-	11	135	2	1.1	30	1	1 1		1 1	6	4,147	
1,351	98	22	8		5	2	47	1,018	2	10	139		1	1	1	ji.	35,653	
3 583 219 543	55 16 27	14 4 4	- - - - - -		  4 	2	1 25 16 5	1 2 417 146 452		55	1 53 30 54	1111	1111		1111	7	29 40 13,904 4,093 17,587	

45

(1) Includes 1,580 cases resulting in absolute discharge.

### Table 9—continued

Summary courts-Persons proceeded against and results

of proceedings: Analysis by type of crime or offence

		Not discl	tried harged		Tried	
Crimes and offences	Number of persons proceeded against	Pledges, etc., forfeited	Otherwise discharged	charge withdrawn	pro order with convi or fir of g	out ction ding uilt
Class VII—Miscellaneous offences	Number of p	Pledges, e	Otherwise	Acquitted and (	Absolute discharge, etc. (1)	Probation order with supervision
Total	204,957	2,782	2,709	7,207	1,282	1,069
<ol> <li>Adulteration of Food and Drugs Acts</li> <li>Aliens Acts, Offences against</li> <li>Approved Schools, Offences in relation to</li> <li>Betting, Gaming and Lotteries.</li> <li>Breach of the Peace, etc.,</li> <li>Brokers (Licensed) and Auction Act Offences</li> <li>Brokers (Licensed) and Auction Act Offences</li> <li>Children and Young Persons (Scotland) Acts, Offences against (not pro-</li> </ol>	301 21 91 52,130 9 6	142	6 1 3 698 1	24 	1 6 424 1	768
vided for in separate headings) 46. Civil Imprisonment Act, 1882, Offences against 47. Contempt of Court 48. Cruelly to animals 49. Diseases of Animals Acts, Offences against 50. Dogs, Offences in relation to 51. Education Acts, Offences against 52. Employment of Children, Offences relating to 53. Explosives, Offences against 55. Furious and Reckless Driving . 56. Game Laws, Offences against 57. Harbour Acts, etc., Offences against 58. Indecent Advertisements and Publications	72 199 89 96 828 1,568 125 634 357 1 235 99 37		$   \begin{array}{c}     1 \\     3 \\     1 \\     48 \\     17 \\     1 \\     9 \\     7 \\     \hline     6 \\     2 \\     2   \end{array} $	$     \frac{4}{2} \\     \frac{6}{57} \\     \frac{19}{5} \\     \frac{5}{33} \\     \frac{38}{14} \\     \frac{14}{-1}   $	2 4 3 9 2 4 5 2 2 4 5 2	$\frac{3}{1}$ $\frac{2}{2}$ $\frac{1}{1}$ $\frac{2}{2}$
Intoxicating Liquor Laws, Offences against 59/1. Drunk and Incapable 59/2. Drunk and Disorderly. 59/3. Drunk in Charge of a Child, etc. 59/4. Drunk and entering Licensed Premises 59/5 and 59/6. Other Drunkenness Offences 60. Offences by Licensed Persons 61. Other Offences	17,370 196 109 9 68 171 1,936	2,432 3 	156 1 	239 2 2 54 43	$   \begin{array}{r}     194 \\     \hline     1 \\     \hline     4 \\     30   \end{array} $	27 6 
Labour Laws, Offences against 62. Factory Acts 63. Mines Acts 64. Shops Act 65. Other Offences	57 3 143 7					
<ul> <li>66. Merchant Shipping Acts. Offences against (other than those under Class 1)</li> <li>67. Naval, Military and Air Force Laws, etc., Offences against</li> <li>68. Parks, etc., Offences in relation to</li> <li>69. Pawnbrokers and Moneylenders Acts. Offences against</li> <li>71. Police Acts, Bye-laws and Regulations, Offences against</li> <li>71. Police Acts, Bye-laws and Regulations, Offences against</li> <li>72. Prevention of Crimes Act, Offences against</li> <li>73. Prostitution (Prostitutes Loitering, etc.)</li> <li>74. Public Health</li> <li>75. Railways, Offences in relation to</li> <li>76. Registration Acts, Offences against</li> <li>77. Revenue and Excellences in relation to</li> <li>78. Registration Acts, Offences against</li> <li>78. Bieycles, Offences in relation to</li> <li>79. Prostitutions of Protections of Comparison and Nuisances (Roads and Bridges Act)</li> <li>71. Taking Motor Vehicle Without consent of Owner</li> <li>73. Stage and Hackner Carriage Regulations, Offences against</li> <li>74. Wild Birds Protection Acts, Offences against</li> <li>75. Wild Birds Protection Acts, Offences against</li> <li>76. Weights and Measures Acts, Offences against</li> <li>77. Byenney and Trespass Acts, Offences against</li> <li>78. Wild Birds Protection Acts, Offences against</li> <li>79. Wild Birds Protection Acts, Offences against</li> <li>79. Malicious Mischlef</li> <li>71. Deer (Scotland) Acts : 959-1967</li> <li>700. 303-322, 325. Offences relating to Motor Vehicles (excl. Drunk in Charge)</li> <li>701. 302. Drunk in Charge, etc.</li> <li>702. 324. Drunk in Charge, etc.</li> </ul>	58 81 60 2 10 6,558 5,055 9 5 284 108 111 17 4,825 142 142 142 142 142 142 2,133 142 2,133 142 142 5 142 142 5 5 4 6 812 2,733 129 959 174 2,754 2,851 2,634 35 84,745 2,290 10,155	100 21 1 7 1 2 2 2 2 2 2 44	79           2           79           59           14           4           1           29           2           4           51           1           31           4           13           72           66           15           38	$ \begin{array}{c} 1\\ -1\\ 186\\ 112\\ 6\\ 2\\ 15\\ 4\\ -1\\ 7\\ 172\\ 7\\ 1\\ 20\\ 142\\ 205\\ 5\\ 212\\ 67\\ 107\\ 107\\ 107\\ 1 \end{array} $	$ \begin{array}{c}$	$ \begin{array}{c}         \\         \\         \\         $
	1	جلج				<u> </u>

				C	onvict	ed or fo	ntinued	ilty							u		Fine Amoun fines imp and ple forfei	nt of posed dges
							Fin	ied	8	es.		crs	·	sanity	deportati	sence		
Total	Sentenced to imprisonment	Young offenders institution	Borstal training	Recall from licence	Detention Centre	Detention under Sec. 58A of C. & Y. P. (S.) Act 1937	Not more than £5	Over £S	Remitted to children's hearing	Caution with or without surctics	Admonished	Hospital Guardianship orders	Otherwise disposed of	Unfit for trial, insanity	Aliens recommended for deportation	Convictions in absence	t. Fines	Forfeited pledges
189,880	3,255	618	238	25	399	39	66,231	101,455	149	283	17,134	47	7	28	19	16,462	2,404,000	8,854
271 19 71 46,911 7 6	1 2 1 2,052	380	119		239		28 30 8,633 3 1	193 11 30 30,225 3 5	1 1 1 00 1 -	170	49 6 10 4,937 1	35	1111111	27	5	12 	5,274 530 1,246 688,276 71 495	794
62 193 77 93 720 1,521 117 567 306 1 213 95 35	$ \begin{array}{c} 1\\ 13\\ 2\\ -2\\ -4\\\\\\\\\\\\\\\\\\$	3					35 57 9 63 357 939 63 357 939 34 1 90 85 3	9 95 56 10 169 352 15 280 245 103 5 29	8		$     \begin{array}{r}       17 \\       24 \\       10 \\       20 \\       179 \\       228 \\       39 \\       175 \\       23 \\       20 \\       5 \\       3     \end{array} $					24 3 25 69 57 26 15 10 2 3	261 1,890 1,371 472 3,360 6,921 444 6,765 7,659 2 1,733 5,26 766	
14,322 192 97 9 63 100 1,830	58 3 1 	4					10,944 123 51 8 51 51 51	227 42 23 1 9 40 718		26 2 	3,063 22 22 3 9 187			11111	5	1,755 2 	44,264 949 440 34 276 994 12,060	7,355 12 $-\frac{6}{2}$ $-\frac{2}{29}$
57 .2 129 6	1111			1111				56 2 22 4		1111	1			1111		3 34	5,232 200 540 70	
57 1 60 1 7 6,133 4,839 72 277 88 104 15 4,304 104 130 4,304 130 4,304 130 4,304 130 4,304 128 75 2,275 146 3,514 2,575 2,295 30 81,206	120 17 3 	21 1 1 1 68 10 2 17 05	3 3 55 1 5 49		2 2 3 1 81 1 1 52		5 40 1 4 4,169 4,310 9 9 9 9 42 15 5 5 3 1,835 5 3 4 74 34 476 60 0 294 15 1,283 728 468 468 468 29,467	47 	4		4 19 495 260 7 25 12 6 7 556 200 6 205 197 14 186 151 351 360 298 4 4 5,081.					3 10 2 699 839 839 839 1 1 1 376 1 376 1 376 1 376 1 376 1 376 1 1 376 1 1 376 1 1 1 1 376 1 1 1 1 1 1 1 1 1 1 1 1 1	2,316 120 5 76 38,291 15,147 766 2,598 2,129 746 75 36,969 761 195 1,968 46,889 725 6,554 2,446 113 27,136 44,731 30,868 678 855,558	$ \begin{array}{c}$

47

### Table 9a Summary courts—Length of sentence in

				C	onvicted		- - -			
			Senten imprise				:	Yoı ofTen institu	ders	
Crimes and offences	Total	1 month and under	2 months and above I month	3 months and above 2 months	Above 3 months	Total	t month and under	2 months and above 1 month	3 months and above 2 months	Above 3 months
All crimes and offences	6,233	1,462	1,434	1,912	1,425	1,428	224	250	517	437
Class I-VI	2,978	447	502	1.042	987	810	72	115	299	324
Class I—Crimes against the person Total	283	22	34	150	77	74	5	7	40	22
1. Murder         2. Attempts to Murder, etc.         3. Cutpable Homicide         4. Assaults         5. Threats         6. Crucl and Unnatural Treatment of Children         7. Procuring Abortion         8. Concealment of Pregnancy         9. Incest         10. Unnatural Crimes, including attempts         11. Rape         12. Assault with intent to Ravish         13. Indecent Assault         14. Lewd and Libidinous Practices towards Children         15. Procuration, and Criminal Law Amendment Act, etc., Offences         16. Bigamy         17. Other Crimes against the Person	1 147 3 17 	1 2 2 3 1 13	6 1 3 1 1 3 2 1 1 8		1 59 5 	38 1 	2	1	17 	20 1
Class II-Crimes against property with violence Total	965	94	121	323	427	382	19	51	126	186
<ol> <li>Housebreaking</li> <li>Robbery, and Assaults with intent, etc.</li> <li>Other Crimes against Property with Violence.</li> </ol>	938 26 1	93 1	119	311 11 1	415	365 17 -	19	49 2	120	177 9
Class III-Crimes against property without violence	1,561	297	306	503	455	313	38	46	118	m
<ol> <li>Theft</li> <li>Reset</li> <li>Breach of Trust and Embezzlement</li> <li>Falschood, Fraud, and Wilful Imposition</li> <li>Offences in connection with Bankrupley</li> <li>Post Office Offences</li> <li>Other Crimes against Property without Violence</li> </ol>	1,232 57 17 244 7 4	232 4 1 60	245 10 2 49	384 25 9 82 3	$   \begin{array}{r}     371 \\     18 \\     5 \\     53 \\     \hline     4 \\     4   \end{array} $	291 7 2 13	32	44	110 4	105 2 2 2
Class IV-Malicious injuries to property Total	. 51	: 11   11	16	19	. 5	18	4	9	3	2
28. Fire-raising 29. Other Malicious Injuries	9 42	ū	1	5 14	32	18	- 4	9	3	2
Class V—Forgery and crimes against currency Total	20	5	4	9	2	1	-			
30, Forgery and Uttering. 31, Coluing and other Crimes against Currency	19	4	4	. 9	2	1			1	
Class VI-Other crimes not included above Total	98	18	21	38	21	22	6	2	1	3
32. High Treason and Treason Felony       Crimes against         33. Mobbing and Rioting       the State and         34. Other Crimes       Public Order         35. Crimes against Public Justice (Perjury, Bribery, etc.)       36. Indecent Exposure         37. Other Crimes	55 16 27			27 1 10	10 2 9				812	

48

# Table 9a

prison and young offenders institution

				C	onvicted	±	<u></u>			
				nced to				You offen institu	ders	
		·	lith Lith	nths				лth	aths	
Crimes and offences	Total	l under	months and above 1 month	months and above 2 months	ionths	Total	under	months and above 1 month	months and above 2 months	onths
		month and under	s and ab	and abc	Above 3 months		month and under	and ab	and abc	Above 3 months
		- -	2 month	3 months	A		- -	2 months	3 months	Ab
Class VII—Miscellaneous offences							· · · · · ·			:
Total 38. Adulteration of Food and Drugs Acts	3,255	1,015	932	870	438	618	152	135	218	113
<ol> <li>Aliens Acts, Offences against</li> <li>40. Approved Schools, Offences in relation to</li> </ol>	2	-	-		2	-	-		2	
<ol> <li>Betting, Gaming and Lotteries</li> <li>Breach of the Peace, etc.</li> <li>Brokers (Licensed) and Auction Act Offences</li> </ol>	2,052	710	650	530	162	380	117	92	131	40
<ul> <li>44. Brothel keeping.</li> <li>45. Children and Young Persons (Scotland) Acts, Offences</li> </ul>	-		-	-		· _		-	-	
against (not provided for in separate headings)										+ +
<ul> <li>47. Contempt of Court</li> <li>48. Cruelty to Animals</li> <li>49. Diseases of Animals Acts, Offences against</li> </ul>	13 2	10	2		-	3	3	1 1	**	
50. Dogs, Offences in relation to	2	2	=	-	· · · · ·	-	-		1	1.1
52. Employment of Children, Offences relating to	4	_	2		2		-			
<ul> <li>54. Fishery Laws, Offences against</li> <li>55. Furious and Reckless Driving</li> <li>56. Game Laws, Offences against</li> <li>57. Game Laws, Offences against</li> </ul>	3		2			1				1944-1 1 1949-19
<ul> <li>56. Game Laws, Offences against</li> <li>57. Harbour Acts, etc., Offences against</li> <li>58. Indecent Advertisements and Publications</li> </ul>						-			1+1	11
Intoxicating Liquor Laws, Offences against		54	4			4				
<ul> <li>59,1. Drunk and Incapable</li> <li>59,2. Drunk and Disorderly</li> <li>59/3. Drunk in Charge of a Child, etc.</li> </ul>	58	54 3 1	-		-		3		-	
59/4. Drunk and entering Licensed Premises		·			-				4	-
60. Offences by Licensed Persons 61. Other Offences	· · · · · · · ·		,		_	-	***		+	
Labour Laws, Offences against 62. Factory Acts	1						·			
63. Mines Acts					,		ana Tan	:	. 3000 1000	÷
65. Other Offences 66. Merchant Shipping Acts, Offences against (other than those			 							
under Class I) 67. Naval, Military and Air Force Laws, etc., Offences against		· • • • •	Ξ.	•••••		, . 	841-144 <sup>-1</sup> 1-144-1	· •••	-	-
<ol> <li>Parks, etc., Offences in relation to</li> <li>Pawnbrokers and Moneylenders Acts, Offences against</li> <li>Pedlars and Hawkers Acts, Offences against</li> </ol>						-		,	-	
71. Police Acts, Bye-laws and Regulations, Offences against (not provided for in separate headings)	120	50	47	16	. 7	21	8	п	2	
71/8. Motor vehicle Parking Offences	17	2	3	4	8	1				-
<ol> <li>Prostitution (Prostitutes Loitering, etc.)</li> <li>Public Health</li> <li>Railways, Offences in relation to</li> </ol>	3	3		-			-		-	
76. Registration Acts, Offences against 77. Revenue and Excise Laws, Offences ngainst	5		1	- 2		1			1	
78. Bicycles, Offences in relation to		·	· · · · · ·		-		-		,   	
<ol> <li>Obstructions and Nuisances (Roads and Bridges Act)</li> <li>Taking Motor vehicle without consent of Owner</li> </ol>	101	10	19	47	25	68	3	9	40	16
<ol> <li>Stage and Hackney Carriage Regulations, Offences against</li> <li>Vagrancy and Trespass Acts, Offences against</li> <li>Weights and Measures Acts, Offences against</li> <li>Wild Birds Protection Acts, Offences against</li> </ol>	91	56	26	7	2	10	5	5	1-1-1	
88. Wireless Telegraphy Acts 1949–1967	1	1	_		jagins jagins	-			1	
89. Other Offences 90. Malicious Mischief 91. Deer (Scatland) Acts 1959-1967	125 79	18 29	59 20	47	l 5	2 17	3	2 5	7	2
<ul> <li>91. Deer (Scotland) Acts 1959–1967</li> <li>300, 303–322, 325. Offences relating to Motor Vehicles (excl. Drunk in Charge)</li> </ul>	428		68	135	184	95	7	10	29	49
301, 302. Drunk in Charge, etc	39	5	7	16	, tr	8	<u>, 1</u>	ĩ	3	3
alcohol concentration above the prescribed limit .	103	18	19	38	28	7	1	-	4	2

### Summary courts—Sex, age and previous convictions of persons convicted or found guilty: Analysis by type of crime or offence

		Tot num	ber	-					Se	x and a	ige				· · · · ·		y	cted F any ce	co	nber of i nvicted of f any cri	or found	d guilty	Ý
	Crimes and offences	convi on fou guil	г nd	8–15	1	5	17		18:	20	21-	29	30-	49	5( an ov	d	previously convicted or found guilty	reviously convicted r found guilty of any crime or offence	1	2	3	4-10	Over 10
		м.	F.	M. E.	М,	F.	м.	F.	м.	F.	м.	F.	м.	F.	м.	<b>F.</b>	Not	Pre or f					· · · ·
	All crimes and offences	197,006 23,838	20,821 4,109	1,896 104 929 52	9,416 2,606	897 277	11,001 2,266	866 242	29,141 4,642	2,128	54,383 6,478	4,766 884	69,628 5,556	9,346 1,476	21,541	2,714 623	113,275 11,020	104,552 16,927	27,248 3,265	17,214 2,269	12,232 1,710	30,349 5,987	17,509 3,696
50	<ol> <li>and 2. Murder and attempts to Murder</li> <li>Culpable Homicide</li> <li>Assaults</li> <li>Threats</li> <li>Cruelty to Children</li> <li>9, end 15 (excluding 15/7). Procuring abortion,</li> </ol>	2 376 28 98	7 1 104		30 4		39		84 5 3	1	1 113 8 28	$\frac{1}{33}$	1 82 5 63	1 64	14 1 4		2 64 8 102	319 21 100	30 3 22	29 5 20	35 5 9	104 6 29	121 2 20
	Incest, and certain contraventions of the Criminal Law Amendment Act. 8, 15/7, and 17. Other Crimes against the Person 10. Unnatural Crimes . 11, 12, and 13. Rape, Assaults with intent to ravish, and Indecent Assault	104 1,072 2 99	17	2		5	16 174 		36 219 	4	25 185 	+++++++++++++++++++++++++++++++++++++++	6 125 2 29		- <u>30</u> - 6	2	42 410 1 36	62 679 1 63 66	7 153 1	7 83 	10 70 	30 248 	125 7
	<ol> <li>Lewd and Libidinous Practices towards Children</li> <li>Bigamy</li> <li>Housebreaking</li> <li>Robbery</li> <li>Other Crimes against Property with Violence</li> </ol>	133 2 5,670 156 2	4 210 6	3	937 23	27	3 721 27		7 1,241 47	2 43 2	32 27 1,501 26 1	53	42 2 787 20	46	43 96 1	1 9	67 5 1,500 41	1 4,380 121 2	14 650 11 1,788	14 519 17 1	4 1 420 10	1,739 46 1	8 1,052 37 1,810
	21-23, Theft, Reset and Embezzlement . 24 and 25. Fraud, including Bankruptcy Frauds . 26 and 27. Other Crimes against Property . 30 and 31. Forgery and Crimes against Currency . 32-34. Crimes against the State and Public Order . 35. Perjury, Bribery, etc	12,115 1,659 81 860 155 6 521 219	3,251 304 3 28 46 62	345 39 3 - 34 - 1 - 6 -		6 2 2 3	2 53	184 10 1 5 2 	2,156 214 19 236 27 2 137 40	392 44 2 9 8 12	3,257 514 25 180 51 	642 89 4 17 19	697 16 96 61 2 110 58	120 6 15 17	954 134 7 18 3 	570 35   1 	6,877 800 338 89 4 223 93 268	8,489 1,163 34 550 112 360 126 275	1,788 226 8 114 29 2 78 41 74	1,182 167 9 84 11 45 22 45	105 2 75 9	2,850 402 11 186 43 	263 4 91 20
	37. Other Crimes	477 173,168 67	66	967 52	2 6,810	620	8,735	624	155 24,499 9 10,266	31 1,573 663	268 47,905 8 11,124	3,882	26 64,072 26 11,097	7,870	1 7	1	102,255	87,625 28	23,983	14,945		24,362	13,813
										8.11,12 <u>1</u> 3											<u> 2010</u> 73		
	<ol> <li>40, 45, and 52. Children and Young Persons, Offences against</li> <li>48 and 50. Animals (cruelty, etc.)</li> <li>49. Diseases of Animals Acts, Offences against</li> <li>51. Education Acts, Offences against</li> <li>54. Fishery Laws, Offences against</li> </ol>	160 509 61 1,005 306	32 516	1	13	1 3 1	1 6 	2	6 20 1 36	25 3	26 140 12 14 75	1 88 4 12	39 837 153	16 143 19 469	11 95 9 154 20	1 27 5 35	119 529 49 1,018 153	60 268 44 503 153	18 82 14 153 42 29	8 39 3 102 23 26	17 27 2 61 10	13 91 13 153 44 35	4 29 -12 34 34
	<ul> <li>56. Game Laws, Offences against.</li> <li>57 and 66. Harbour Acts and Merchant Shipping Acts, Offences against</li> <li>Intoxicating Liquor Laws, Offences against</li> </ul>	212 72	80	4 -	5	2	14	7	35	12	89 24	39	59 32		8	1	90 72	123 80	19	. 17	15 17	17	18
	59/1. Drunk and Incapable         59/2. Drunk and Disorderly         59/3.6. Other Drunkenness Offences         60, 61. Other Offences         62-65. Labour Laws, Offences against	12,905 161 123 1,552	1,417 31 46 378	9	- 217 3 1 479		259 11 1 609	20 1 143	882 27 10 143	106 1 5 20	1,802 27 41 114 5	147 5 15 25	5,658 68 60 141 168	676 21 22 38	4,086 25 10 57 9	432 3 19	6,294 58 105 1,385	8,028 134 64 545 28	970 12 9 232	658 14 9 109	768 9 64 64	2,044 41 24 110 -2	3,588 58 16 30
	<ol> <li>Naval, Military and Air Force Laws, etc., Offences against</li> <li>Parks, etc., Offences in relation to</li> <li>Police Acts and Regulations, Offences against</li> <li>Prevention of Crimes Act, Offences against</li> <li>Prostitution (Loitering, etc.)</li> </ol>	182 1 57 9,873 70	277	9	• 6	20	3 478 5	21	14 1,576 14	82 44	18 2,937 27 1	318	  6 3,448  16		4	136	166 52 8,317 12 164		12 	466 6 21 3	2 322 1 30 5	1 720 15 10	387 29 19 5 2
51	<ul> <li>74. Public Health</li> <li>75. Railways, Offences in relation to</li> <li>77. Revenue and Excise Laws. Offences against</li> <li>78. Bicycles, Offences in relation to</li> <li>79. Pedestrians, Offences in relation to</li> <li>81. Obstructions and Nutsances</li> <li>82. Taking Motor Vehicle without consent of the</li> </ul>	82 80 4,080 124 43 721	6 24 224 6 2 71		12 30 25 4		10 81 11 2 178	2 1 1 17	1 10 407 34 9 171	6 8 3 18	1 22 1,476 21 6 42	-7 74 1 1 4	69 15 1,825 20 16 76	111	2 	28 28 	61 93 2,608 77 39 741	27 11 1,696 53 51	5 4 441 19 4 13	3 300 6 1 14	5 183 5 	9 528 16 1 13	5 2 244 7 
	Owner 83, Stage and Hackney Carriage Regulations, Offences against 85, Vagrancy and Trespass Acts, Offences against 86, Weights and Measures Acts, Offences against 87, Wild Birds Protection Acts, Offences against 87, Wild Birds Protection Acts, Offences against	1,828 106 815 120 26 2,151	56 6 26 1,363		31	3	307 6 46 1	7	521 6 109 2 25 600	- 15 - 11 - 11	375 23 267 23 12 260	13 14 3 162	6	22	9 106 6 2 68	1 	729 61 185 102 21 3,282	1,155 51 690 44 5 232	251 16 57 7 2 85	162 10 42 5 33 217	142 3 43 5 	461 15 243 17 	139 7 305 10 35
	<ol> <li>Wireless Telegraphy Acts 1949-1967.</li> <li>Malicious Mischief</li> <li>39, 43, 44, 46, 47, 53, 55, 58, 69, 70, 76, 84, 89, 91, and Other Offences</li> <li>300, 303-322, 325. Offences relating to Motor Vehicles (Excl. Drunk in Charge)</li> <li>301. Driving a motor vehicle when unfit to drive</li> </ol>	2,180 3,389 74,890	114 338 6,316	49 72 1 72 1 118 2	184	12 11	332 142 1.985	15 10 65	341 8,063	23 26 478	455 760 23,870	24 84 1,805	288 1,647 30,177	29 186 2,918	61 243 9,987	1.031	900 2,142 49,909	1,394 1,585 31,297	342 349 11,883	266 6,093	166 180 3,578	425 560 7,591	244 230 2,152
	<ul> <li>through drink or drugs</li> <li>302. In charge of, but not driving a motor vehicle while unfit to drive through drink or drugs.</li> <li>323. Driving a motor vehicle when the proportion of alcohol in the blood exceeds the prescribed limit.</li> </ul>	1,875 295 9,742	29 4 154	   6	l		15	1	112 22 1,008		490 87 3,207	4	998 143 4,270	20 3 84	259 42 1,121	4	77 <u>2</u> 138 4,418	1,132 161 5,478	310 46 1,605	210 33 1,021	166 14 684	356 -50 1,686	90 18 482
	324. In charge of, but not driving a motor vehicle when the proportion of alcohol in the blood exceeds the prescribed limit	100					100 		1,008	12	25		4,270 56	2	8		4,418	54	13	- 9	3	21	8

T	able	1	1
	· ·		

Probation orders

	) . i		]					P	ersons p	laced on	probati	on (')					
								A	ges			· -			Perio	d of prot ordered	
Crimes and offences	Tot	al		der 6		6	1	7	18-	-20	21-	-29	3 a1 01	nd	l Year	Over 1 year and up to 2 years	Over 2 years and up to 3 years
All crimes and offences .	M. 2,165	F. 689	M. 204	F. 14	M. 450	F. 83	M. 300	F.	M. 423	F.	M. 300	F. 169	M. 488	F.	1,072	1,389	393
2. Attempts to Murder     3. Culpable Homicide     4. Assaults     5. Threats     6. Cruel and Unnatural Treatment of Children     8. Concealment of Pregnancy     10. Unnatural Crimes     12. Assault with intent to Ravish     13. Indecent Assault,     14. Levd and Libidinous Practices     15. Procuration and Criminal Law Amendment Act, etc., Offences     16. Bigamy     17. Other Crimes against the Person     18. Housebreaking     19. Robbery, and Assaults with intent, etc.     11. Theft     22. Reset     23. Breach of Trust and Embezzlement     44. Falsehood, Fraud and Wilful Imposition     26. Post Office Offences     27. Other Crimes against Property without Violence     28. Fire-raising     20. Other Mileious Injuries     30. Forgery and Rutting     31. Mobbing and Roiting     31. Mobbing stafes Property     31. Other Crimes     31. Other Crimes     32. Crimes against Public Justice (Perjury, Bribery, etc.)     31. Indecent Exposure     31. Other Crimes	2 16 4 13 2 4 18 64 16 49 473 21 381 381 381 13 11 11 13 13 13 13 15 52 10 21	$ \begin{array}{c} 2 \\ 1 \\ 9 \\ 55 \\ 1 \\ - \\ - \\ 2 \\ 3 \\ 74 \\ 3 \\ 225 \\ 7 \\ 13 \\ 53 \\ - \\ 5 \\ 2 \\ 13 \\ 9 \\ - \\ 7 \\ 7 \\ 7 \\ 7 \\ 7 \\ 7 \\ 7 \\ 7 \\ 7 \\ 7$			$ \begin{array}{c} 1 \\ -2 \\ -1 \\ -1 \\ 3 \\ 5 \\ 3' \\ -1 \\ 145 \\ 85 \\ 4 \\ 2 \\ -1 \\ 16 \\ 2 \\ 2 \\ 4 \\ -1 \\ 16 \\ 2 \\ 2 \\ 2 \\ 4 \\ -1 \\ 16 \\ 2 \\ 2 \\ 4 \\ -1 \\ 16 \\ 2 \\ 2 \\ 4 \\ -1 \\ 16 \\ 2 \\ 2 \\ 2 \\ 4 \\ -1 \\ 16 \\ 2 \\ 2 \\ 2 \\ 4 \\ -1 \\ 16 \\ 2 \\ 2 \\ 2 \\ 4 \\ -1 \\ 16 \\ 2 \\ 2 \\ 2 \\ 4 \\ -1 \\ 16 \\ 2 \\ 2 \\ 2 \\ 4 \\ -1 \\ 16 \\ 2 \\ 2 \\ 2 \\ 4 \\ -1 \\ 16 \\ 2 \\ 2 \\ 2 \\ 4 \\ -1 \\ 16 \\ 2 \\ 2 \\ -1 \\ 16 \\ 2 \\ 2 \\ 2 \\ -1 \\ 2 \\ 2 \\ 2 \\ -1 \\ 2 \\ -1 \\ 2 \\ -1 \\ 2 \\ -1 \\ 2 \\ -1 \\ 2 \\ -1 \\ -1 \\ -1 \\ -1 \\ -1 \\ -1 \\ -1 \\ -1$	2 1 1 1 1 1 1 2 30 2 1 1 1 2 1 1 2 2	$ \begin{array}{c} - \\ - \\ - \\ - \\ - \\ - \\ - \\ - \\ - \\ - \\$		$   \begin{array}{c}     3 \\     3 \\     1 \\     1 \\     1 \\     1 \\     4 \\     4 \\     4 \\     4 \\     7 \\     5 \\     10 \\     1 \\     2 \\     9 \\     1 \\     7 \\     5 \\     9 \\     1 \\     1 \\     7 \\     5 \\     9 \\     1 \\     1 \\     7 \\     5 \\     9 \\     1 \\     1 \\     5 \\     9 \\     1 \\     1 \\     1 \\     2 \\     9 \\     1 \\     1 \\     5 \\     9 \\     1 \\     1 \\     1 \\     1 \\     2 \\     9 \\     1 \\     1 \\     1 \\     1 \\     2 \\     9 \\     1 \\     1 \\     5 \\     9 \\     1 \\     1 \\     1 \\     1 \\     2 \\     9 \\     1 \\    $	$ \begin{array}{c} 1\\ 1\\ 2\\ -\\ -\\ -\\ -\\ -\\ -\\ -\\ -\\ -\\ -\\ -\\ -\\ -\\$	$ \begin{array}{c}             \hline             2           $	$ \begin{array}{c} 1 \\ 3 \\ \hline 19 \\ \hline - \\ \hline - \\ \hline 12 \\ \hline 57 \\ 2 \\ \hline 1 \\ 21 \\ \hline 1 \\ 2 \\ 5 \\ 2 \\ 2 \\ 2 \\ 2 \\ 2 \\ 2 \\ 2 \\ 2 \\ 2 \\ 2$	$ \begin{array}{c} 1 \\ 4 \\ 2 \\ 8 \\ -1 \\ -8 \\ 40 \\ 4 \\ 40 \\ 4 \\ -4 \\ 29 \\ -1 \\ 65 \\ 24 \\ -2 \\ 4 \\ 2 \\ -3 \\ 11 \\ -2 \\ 4 \\ 2 \\ -3 \\ 11 \\ -2 \\ -3 \\ -2 \\ -2 \\ -3 \\ -2 \\ -2 \\ -3 \\ -3 \\ -3 \\ -3 \\ -3 \\ -3 \\ -3 \\ -3$	$ \begin{array}{c} 1 \\ 3 \\ 33 \\ \\ \\ 2 \\ 20 \\ 83 \\ 2 \\ 6 \\ 24 \\ \\ 3 \\ \\ \\ \\ \\ \\ $	$ \begin{array}{c} 1 \\ -2 \\ 26 \\ -1 \\ -3 \\ 21 \\ 3 \\ 21 \\ 3 \\ 21 \\ 6 \\ 6 \\ 25 \\ 6 \\ 27 \\ 27 \\ 2 \\ -4 \\ 22 \\ 8 \\ -8 \\ 16 \\ 10 \\ 10 \\ 10 \\ 10 \\ 10 \\ 10 \\ 10 \\ 10$	$ \begin{array}{c} 2\\ 2\\ 2\\ 2\\ 2\\ 2\\ 2\\ 2\\ 2\\ 2\\ 2\\ 2\\ 2\\ $	$ \begin{array}{c} 1\\ 1\\ 1\\ 1\\ 1\\ 1\\ 1\\ 1\\ 3\\ 14\\ 3\\ 14\\ 3\\ 14\\ 3\\ 14\\ 14\\ 8\\ 7\\ 77\\ 4\\ 4\\ 7\\ 19\\ 1\\ 5\\ 2\\ 3\\ 10\\ 5\\ 1\\ 5\\ 2\\ 3\\ 10\\ 5\\ 10\\ 10\\ 10\\ 10\\ 10\\ 10\\ 10\\ 10\\ 10\\ 10$

<ul> <li>42. Breach of the Peace, etc.</li> <li>43. Children and Young Persons (Scotland) Acts, Offences against (not shown separately)</li> <li>47. Contempt of Court</li> <li>48. Cruelty to Animals</li> <li>50. Dogs</li> <li>51. Education Acts, Offences against</li> <li>53. Explosives, Offences in relation to</li> <li>54. Fishery Laws</li> <li>59. Drunkenness Offences</li> <li>61. Other Offences,</li> <li>71. Police Acts, Bye-Laws, Regulations</li> <li>72. Prevention of Crimes Act 1871</li> <li>73. Prostitution</li> <li>74. Bicycles, Offences relating to</li> <li>81. Obstruction and Nuisances</li> <li>82. Taking Motor Vchicle without consent of owner</li> <li>83. Wireless Telegraphy Acts, J949–1967</li> <li>89. Other Offences</li> <li>90. Malicious Mischief</li> <li>300-325. Offences relating to Motor Vchicles</li> </ul>	624   2   1   2   1   1   1   1   1   3   3   5   5		$ \begin{array}{c} 92 \\ \\ \\ \\ \\ \\ \\ \\ -$	22 	67 	D2     32       1	107	23 1 	$ \begin{array}{c} 1 \\ 1 \\ -1 \\ 2 \\ -3 \\ -3 \\ -1 \\ -3 \\ 1 \\ 1 \\ 1 \\ 5 \\ 11 \end{array} $	46 	371 	337 3 1 - - 1 1 1 1 2 3 7 1 2 1 - 1 - - - - - - - - - - - - -	
23													

(1) Under the Criminal Justice (Scotland) Act 1949. (Section 2).

	1997 - Angele Statione, and a stationary second station of the sec	t	resi	ults	ot pi	ocee	ding	s: A	naly	SIS D	y typ	be of	t crn	me										•
														Called f	or trial									
					trìa	Tot	aì		harged trial	on -	· · · · ·		· · · · · · · · · · · · · · · · · · ·		Cha	rge pro	ved	· · ·				Insa	nity	-
		N	imber c	sr	Discharged, not called for trial	- 1						1		1			T	T					╤╼┷┤	Amount of fines imposed
	Crimes and offences	pr	ersons oceeded		t calle			F						5				~~{		ន	e.		cuce	les im
		:	ıgainst		d, no	nrt	ourt	Charge withdrawn	lty	vcn			ment	Young Offenders	Borstal Training	Detention Centre		E I	hed	Remitted to Children's Hearing	Otherwise disposed	trial	Insane ut time of offence	uj jo
				-	harge	Hígh C'ourt	Sherill Court	c will	Not guilty	Not proven	Tota	sl	Imprisonment	B Off	al Tra	tion	Finc	Probation	Admonished	mittee en 's F	se dis	Unfit for trial	time	Jount
					Disc	Η	She	Charg	z	ž			tmp	Youn	Borst	Deten		E	ΡŲ	hildr	herwì	Ľ.	ne at	Υu
54		Total	M. ]	F.						}	м.	F									ō		Insa	
	All crimes and offences		3,053	104	36	470	2,651	11	266	112	2,654	74	1,363	402	80	72	544	123	76	7	61		3	68,430
	Crimes	2,791	2,699	92	32	448	2,311	9	233		2,351	67	1,251	365	73	57	428	117	61	7	59	1	2	60,088
	Class I-Crimes against the person	1 100	1.050	- 11	14	200	700	2	122	~	0.62		201	101	76	74								
	Total	1,100 41	1,056	44 5		300 41	786		3	61	865	33	381	184	26	26	172	44	29	3	33 5	- ; -	2	19,847
	2. Attempts to Murder, etc. 3. Culpable Homicide	36 34	33 28	3		24 29	12 5 569		4	=	28 26	2	24 11 18 226	13	1	=	3	4		-	1	1	2	500
	4. Assaults	714 14	691 14	23	6	139	11 [		82 8	43.	564 6	17	- 4	127	20	24	122	20	23	3	16	· _		12,612
	6. Cruel and Unnatural Treatment of Children 7. Procuring Abortion	6	5	1	_		6	~	-	-	5		4		-		-	=	-	=	=	-		25
	9. Incest 10. Unnatural Crimes, including attempts	13 6	13 6 39		1	10	2 5 2 32 7		1 10	6	11 6 18	_	84	2 12	=		Ξ	2	Ξ	-		***	Ξ	
	11. Rape 12. Assault with intent to Ravish 13. Indecent Assault	39 40 8	40		1	32	32	=	3	1	35	_	5 13 3 20	8	4	1	235	3	1	=	3	+		500 430
i en line	<ol> <li>Lewd and Libidinous Practices towards Children</li> <li>Procuration, and Criminal Law Amendment Act, etc.,</li> </ol>	38	38	~-	-	i	37	-	- T	2	35		20	ĩ	.=	~	5	9	-		-	Hat.		585
	Offences	39 11	39 7	4	1	1	37 11 50	$\equiv$	3	2	33	4 2	16 2 23	2		-	11	2	2		=	=	=	740 415 4,040
	17. Other Crimes against the Person	61	59	2.		11	50	- }	5	5	49	2	23	4	· ]	· 1 ]	19	÷ }	2	· · }	2	}		4,040
r, lin High i					_		in the second													ومرجع والترجيع				
		·				·	··									···				· -	-	 ;		 -
	Class II-Crimes against property with violence Total	857	845	12	. 7	70	780	6	54	14	770	6	453		35	16	77	- 44	18	4	ut.			8,395
	<ol> <li>Housebreaking</li> <li>Robbery, and Assaults with Intent, etc.</li> <li>Other Crimes against Property with violence</li> </ol>	649 201 7	639 199 7	10 2 —	4 3	26 37 7	619 161	6	32 22	6 8	596 167 7	5	354 92 7	83 29	24 11 	14 2 	61 16	38 6 —	14 4 	- 3	10 7		=	6,470 1,925
	Class III-Crimes against property without violence	645	617	28	9	44	592		26	п	578	21	351	48	9	12	146	21	10		2		·	26,901
	21. Theft	370	354	16	7	24	339 54	· · · · · · · · · · · · · · · · · · ·		5	334	12 2	193 20		7	-10		10	10		2			11,926
	22. Reset 23. Breach of Trust and Embezzlement	58 49	55 44	- 3		4	46		12 2 2	3	51 42	4	20 25 98	9		=	83 21 17	4	-	-	-		=	5,435
	<ol> <li>Falsehood, Fraud, and Wilful Imposition</li> <li>Offences in connection with Bankruptcy</li> <li>Post Office Offences</li> </ol>	137	133	4	2	$\frac{12}{1}$	123 26		10		121	3	]	1	- 1	-2	$\frac{13}{12}$	5	-	=		_	=	1,680
	26. Post Office Offences 27. Other Crimes against Property without violence .	4	4		-	-	4		-		26 4	• • • • • • • • • • • • • • • • • • •	13	2		-			-		_	-	=	
	Class IV-Malicious injuries to property Total	67	64	3	1 <u>-</u> 1	8	59	. 1	- 13	4	47	2	21	1	3	3	12	3		-	6			2,465
	28. Fire-raising	58 9	56 8	2		8	50 9	ī	13	4	40 7	1 1.	18	1	3	3	8 4	2	-	=	6		-	1,490 975
	Class V—Forgery and crimes against currency Total	17	15	2		-	- 17			· ····	15	2	. 11	-			3	3	-	-			-	850
55	<ol> <li>Forgery and Uttering</li> <li>Coining and Other Crimes against Currency</li> </ol>	17	15	2			17	 			15	2	11	-	-	-	3	3			_		=	850
	Class V1-Other crimes not included above Total	105	102	3	2	26	77		18	6	76	3	34	20		~	18	2	4		- 1	,	Р. —	1,630
	33. Mobbing and Rioting Crimes against the State	23	23 7		•	6	17		7	3	13		1	8		-	3	, ,		_	1			140
· .	34, Other Crimes , and Public Order 35. Crimes against Public Justice (Perjury, Bribery, etc.) .	45	44			6	1 - 31				7 32		18	1		-	3	· · ·				-	-	425
	36. Indecent Exposure . 37. Other Crimes	45 1 29	44 1 27	1 2	2	14	1 27			2	32 1 23	2	18	·		-	12	-	12		1 1	11		1,065
. 4 <sup>1</sup>	Class VII-Miscellaneous Offences			نىمىي. ا			1.1													[				8 347

.15  معنو ï

----

8,342

. Total

High Court of Justiciary and Sheriff Court (proceedings after full committal)—Persons proceeded against and results of proceedings: Analysis by type of crime

Class VII-Miscellaneous Offences 38-325, Miscellaneous Offences

High Court of Justiciary and Sheriff Courts Imprisonment sentences—Analysis by type of crime

$p_{1,1} = \frac{1}{2} \left[ \frac{1}{2} \left[$						lm	priso	nment					
		r	Hi	gh Co	urt	· · ·			Shi	riff C	ourts	· · ·	·
Crimes and offences	Total	2 years and under	3 years and above 2 years	4 years and above 3 years	7 years and above 4 years	10 years and above 7 years	Above 10 years	Total	1 month and under	3 months and above 1 month	6 months and above 3 months	1 year and above 6 months	2 years and above 1 y ar
All crimes and olfences	249	53	54	30	63	20	29	1,114	9	77	245	413	370
Class 1-Crimes against the person Total	136	29	27	16	27	10	27	245	2	15	55	91	82
<ol> <li>Murder</li> <li>Attempts to Murder, etc.</li> <li>Culpable Homicide</li> <li>Assaults</li> <li>Threats</li> <li>Cruce and Unnatural Treatment of Children</li> <li>Procuring Abortion</li> <li>Concellment of Pregnancy</li> <li>Incest</li> <li>Concellment of Pregnancy</li> <li>Incest</li> <li>Indecent Assault</li> <li>Indecent Assault<!--</td--><td><math display="block"> \begin{array}{c} 24 \\ 9 \\ 17 \\ 55 \\ 2 \\ \\ \\ \\ 6 \\ 1 \\ 5 \\ 5 \\ \\ 1 \\ 1 \\ 10 \\ \end{array} </math></td><td></td><td><math>1 + \frac{5}{14}</math></td><td></td><td>25</td><td></td><td>24 22 1 1 1 1 1 1 1 1 1 1 1 1 1</td><td>2 1 171 2 4 2 3 8 3 19 15 2 13</td><td></td><td></td><td></td><td>1 67 1 1 4 10 5 2</td><td><math display="block"> \begin{array}{c} 1 \\ 1 \\ 59 \\ - \\ 21 \\ 32 \\ 7 \\ 3 \\ 3 \end{array} </math></td></li></ol>	$ \begin{array}{c} 24 \\ 9 \\ 17 \\ 55 \\ 2 \\ \\ \\ \\ 6 \\ 1 \\ 5 \\ 5 \\ \\ 1 \\ 1 \\ 10 \\ \end{array} $		$1 + \frac{5}{14}$		25		24 22 1 1 1 1 1 1 1 1 1 1 1 1 1	2 1 171 2 4 2 3 8 3 19 15 2 13				1 67 1 1 4 10 5 2	$ \begin{array}{c} 1 \\ 1 \\ 59 \\ - \\ 21 \\ 32 \\ 7 \\ 3 \\ 3 \end{array} $
Class II-Crimes against property with violence Total	56	9	11	8	19	7	2	397	_	19	73	129	176
<ol> <li>Housebreaking</li> <li>Robbery and Assaults with intent, etc.</li> <li>Other Crimes against Property with violence</li> </ol>	19 30 7	5 4	6 3 2	4	4 14 1	43	1	335 62		16	68 5	111	140
Class III - Crimes against property without violence Total	40	6	13	6	14			311	5	18	77	131	80
<ol> <li>Theft</li> <li>Reset</li> <li>Breach of Trust and Embezzlement</li> <li>Palsehood, Fraud and Wilful Imposition</li> <li>Offences in connection with Bankruptcy</li> <li>Post Office Offences</li> <li>Other Crimes against Property without violence</li> </ol>	22 2 3 12 1	3	4	4				171 18 22 86 12 2	4	7	32 7 7 25 5	76 6 11 34 3	32 1 3 23 1 1
Class IV-Malicious injuries to property Total	5	4			1			16		1	3	7	5
28. Fire-raising 29. Other Malicious Injuries	5	4						13 3			2	6	5
Class V-Forgery and crimes against currency	<u> </u>										4		4
Total 30. Forgery and Uttering 31. Coining and other Crimes against Currercy			-				1	11			4	3	4
Class VI-Other crimes not included above Total	8	3			2	2		26		5	7	8	5
32. High Trenson and Trenson Felony       Crimes against the State and         33. Mobbing & Rioting       Public Order         34. Other Crimes       Public Order         35. Crimes against Public Bribery etc.)       Justice (Perjury, Bribery etc.)         36. Ind year Exposure          37. Ottuer Crimes	6.2					2				4		7 -1	3 2
38-325. Miscellaneous Offences Total	4	2	2	-	-	-		108	1	19	26	44	18

# Table 13

(proceedings after full committal) Young Offenders Institution sentences—Analysis by type of crime

	1			Ŷ	<del></del>			stitution		· · · ·			<u> </u>
			Hi	gh Co	urt		~~	<u> </u>	Sh	eriff (	Ourts		******
Crimes and offences	Total	2 years and under	3 years and above 2 years	4 years and above 3 years	7 years and above 4 years	10 years and above 7 years	Above 10 years	Total	1 month and under	3 months and above 1 month	6 months and above 3 months	1 year and above 6 months	2 years and above 1 year
All crimes and offences	108	33	21	18	21	9	6	294	5	21	58	108	102
Class I-Crimes against the person Total	85	29	10	14	18	8	6	99	1	7	22	31	38
<ol> <li>Murder</li> <li>Attempts to Murder, etc.</li> <li>Culpable Homicide</li> <li>Assaults</li> <li>Threats</li> <li>Crucel and Unnatural Treatment of Children</li> <li>Procuring Abortion</li> <li>Concealment of Pregnancy</li> <li>Incest</li> <li>Unnatural Crimes, including attempts</li> <li>Rape</li> <li>Assault with intent to Ravish</li> <li>Indecent Assault</li> <li>Indecent Assault</li> <li>Leved and Libidinous Practices towards Children</li> <li>Procuration, and Criminal Law Amendment A-a, Mc., Offences</li> <li>Biga.re</li> <li>Other Crimes against the Person</li> </ol>					4		6						
Class II-Crimes against property with violence		-							[		-1-		
Total 18. Housebreaking 19. Robbery and Assaults with intent, etc. 20. Other Crimes against Property with violence	7 2 5		2		2	1 		105 81 24		4	15 13 2	38 31 7•	47 32 15
Class III-Crimes against property without violence Total													بىتىپىيىتى ا
<ol> <li>Theft</li> <li>Reset</li> <li>Breach of Trust and Embezzlement</li> <li>Falsehood, Fraud and Wilful Imposition</li> <li>Offences in connection with Bankruptcy</li> <li>Post Office Offences</li> <li>Other Crimes against Property without violence</li> </ol>								47 30 9 5 1 2	2 2 1 1 1 1	5 <u>3</u> <u>1</u> <u>-</u> - 1	15 8 6 	19 12 2 4 1	6 5 1 
Class IV-Malicious injuries to property Total													*
28. Fire-raising 29. Other Malicious Injuries		-	_	_		$\frac{1}{2}$		1		=			
Class V—Forgery and crimes against currency Total		_						الم منطقة الم المعرفة					
<ol> <li>Forgery and Uttering</li> <li>Coining and other Crimes against Currency</li> </ol>	Ξ		=	=		=†	=		-		_		
Class VI-Other crimes not included above Total	12	.3	. 8					8		2	2	2	2
<ul> <li>32. High Treason and Treason Felony</li> <li>33. Mobbing &amp; Rioting</li> <li>43. Other Crimes against Public</li> <li>53. Crimes against Public Public Order</li> <li>54. Indecent Exposure</li> <li>57. Other Crimes</li> </ul>		3	3								2	1	2
38-325. Miscellaneous Offences Total	3	-	.1	2		-		34	2	3	4	16	9

截位

13

High Court of Justiciary and Sheriff Court (proceedings after full committal) —Time between full committal and disposal

		Discharged—Not called for trial	Acquitted or dealt with for insanity	Charge proved	
Time between full committal and a Under 2 weeks 2 weeks and under 4 4 weeks and under 10 10 weeks and under 20 20 weeks and upwards	disposal	3 2 15 10 5	2 3 61 247 80	64 352 672 1,268 372	

# Table 15

### High Court of Justiciary and Sheriff Court (proceedings after full committal) —Persons called for trial and results of proceedings Analysis by counties

and a second			Ĩ	•		-				1	1.1			
		High	n Court						Sheriff	Courts				
Counties	Д. 12	1 1	arged on rial	cd	r sanity	2	ity	Disc	harged trial	lon	cġ	r sanity		
	Edinburgh On circuit	Charge Withdrawn	guilty Not proven	Charge proved	Not tried or acquitted for insanity	With a Jury	Without a Jury	Charge withdrawn	Not guilty	Not proven	Charge proved	Not tried or acquitted for insanity	Summary*	, .
Total	181 28	89 2	38 15	412	3	1,519	982	• 9	217	93	2.182		150	•••
County of City of Aberdeen Dundee Edinburgh Glasgow County of	63	16 - 2 -	$ \begin{array}{c c} - & 1 \\ 3 & - \\ 8 & - \\ 12 & 8 \end{array} $	4 13 57 154	=	23 37 182 741	63 38 93 85		30 30 108	2 4 3 44	84 68 239 669		$\frac{2}{71}$	
County of Aberdeen Aberdeen Argyli Ayr Banif Berwick Bute Calthness Clackmannan Dumfries Dumbarton East Lothian Fife Kineardine Kincoss Kirkcudbright Lanark Midiothian Moray Nairn Orkney Peebles Perth Roffrew Ross and Sutherland Roburgh Selkirk Stirling West Lothian Wigtown Zetland		$ \begin{array}{c} 1 \\ 7 \\ 1 \\ 7 \\ 1 \\ 1 \\ 2 \\ 3 \\ 5 \\ 7 \\ 1 \\ - \\ 1 \\ - \\ 1 \\ - \\ 1 \\ - \\ - \\ 1 \\ - \\ - \\ - \\ - \\ - \\ - \\ - \\ - \\ - \\ -$	$ \begin{array}{c} 1 \\ 2 \\ - \\ - \\ - \\ - \\ - \\ - \\ - \\ - \\ - \\ -$	$\begin{array}{c} -1 \\ 1 \\ 5 \\ 1 \\ -1 \\ -2 \\ 8 \\ 1 \\ 1 \\ 2 \\ 2 \\ 2 \\ 2 \\ -1 \\ -1 \\ 2 \\ 2 \\ 2 \\ 2 \\ -1 \\ -1$		$\begin{array}{c} 8\\ 8\\ 12\\ 5\\ 7\\ 7\\ 6\\ 1\\ 1\\ 2\\ 5\\ 5\\ 7\\ 7\\ 6\\ 1\\ 1\\ 2\\ 5\\ 5\\ 5\\ 1\\ 1\\ -\\ 108\\ 5\\ 5\\ 5\\ 1\\ 1\\ -\\ 12\\ 2\\ 2\\ 2\\ 2\\ 2\\ 2\\ 2\\ 2\\ 2\\ 2\\ 2\\ 2\\ 2$	23 18 20 73 18 20 73 11 11 		$\begin{array}{c} 1 \\ 5 \\ 2 \\ 17 \\ 1 \\ 1 \\ 1 \\ 1 \\ 1 \\ 1 \\ 1 \\ 1 \\ $	$ \begin{array}{c}             2 \\             1 \\           $	31 31 22 131 16 12 12 13 16 12 12 17 77 9 78 35 5 20 0 12 12 17 17 9 78 8 - 1 18 12 12 12 13 16 12 12 12 13 16 12 12 12 13 16 12 12 12 13 16 12 12 12 13 16 12 12 12 12 12 13 16 12 12 12 12 12 12 12 12 12 12		3           1           2           3           -           3           -           3           -           3           -           3           -           3           -           3           -           2           -	

58

\* Cases in which persons were fully committed but subsequently dealt with summarily.

1.

# High Court of Justiciary and Sheriff Court (proceedings after full committal)—Sex, age and previous convictions of persons convicted or found guilty: Analysis by type of crime

		Sex and age															ted nce	co	Nun	nber o ons, e	of prev tc., of	/ious all kit	nds -			
	Crimes and offences	To num aga wh cha pro	iber inst om rge ved		3-15 T		16		7		8-20	21		 	-49	Sí an ov	d er	Persons not previously convicted, etc.	Persons previously convicted etc., of any ctime or offence	One	Two	Three	Four to ten	Eleven to twenty	Above twenty	Convicted persons with previous sentences of penal servitude
6		M.	F.	<u>М</u> .	F.	М.	F.	М.		м.	F.	M.	F,	M.	F.	М.	F.									
6	All crimes and offences	2,654	74	64	-	159	2	205	2	492	8	974	30	676	29	84		492	2,236		195				245	86
	Crimes	2,531	67	63		139	2	172	2	431	7	850	26	619	28	77	2	439	1.979	192	174	170	752	479	212	75
	Class L—Crimes against the person       Total         1. Murder       .         2. Attempts to Murder, etc.       .         3. Culpable Homicide       .         4. Assaults       .         5. Threats       .         6. Cruel and Unnatural Treatment of Children       .         7. Procuring Abortion       .         8. Concealment of Pregnancy       .         9. Incest       .         10. Unnatural Crimes, including attempts       .         11. Rape       .         12. Assault with intent to Ravish       .         13. Indecent Assault       .         14. Lewd and Libidinous Practices towards Children       .         15. Procuration, and Criminal Law Amendment Act, etc., Offences       .         16. Bigany       .       .         17. Other Crimes against the Person       .       .	865 34 28 26 564 6 5 	33       1       2       6       17       1       -	29 1 1 1 23 		83       1       4       59	2	$ \begin{array}{c} 90 \\ 3 \\ 4 \\ 2 \\ 72 \\ - \\ - \\ - \\ 1 \\ 4 \\ - \\ 1 \\ 2 \\ - \\ 1 \\ 1 \\ 2 \\ - \\ 1 \end{array} $		172 6 7 2 114 2 1 3 1 7 9 2 1 6 1 7 9 2 1 6	3	288 16 8 10 193 3 2   2 3 8 4 9 11 2 17	16 1 4 9 	$   \begin{array}{r}     180 \\     7 \\     7 \\     95 \\     1 \\     2 \\     \hline     8 \\     3 \\     7 \\     2 \\     14 \\     9 \\     4 \\     16 \\   \end{array} $		23		188     8     10     10     10     10     2     -     4     1     5     11     1     8     5     4     18     18	710 27 20 22 4800 6 4 	$   \begin{array}{c}     83 \\     1 \\     4 \\     1 \\     52 \\     1 \\     1 \\     - 1 \\     22 \\     1 \\     6 \\     52 \\     6 \\     6   \end{array} $	$     \begin{array}{r}       80 \\       2 \\       4 \\       3 \\       54 \\       - \\       - \\       1 \\       2 \\       1 \\       2 \\       4 \\       1 \\       5 \\       \end{array} $	76 4 3 3 45 1 - - 4 - - - - - - - - - - - - -	290 16 7 10 190 3 2  4 1 4 12 4 10 13 2 12 12 12 12 12 12 12 12 12	133 32 596 2 	48	
	Class IICrimes against property with violence Total 18. Housebreaking . 19. Robbery, and Assaults with intent, etc.	770 596 167	5 1	26 19 7		37 27 10		40 31 9	1	61 24 37		321 255 65	2 1	72	1	13 12 1		96 61 33 2	680 540 135 5	20	33 10		205 1	171	94 83 11	34 33 1
	20, Other Crimes against Property with violence	7												6				2					4			
	Z1. Theft       Z2. Reset       Total         Z3. Breach of Trust and Embezzlement       Z3. Breach of Trust and Embezzlement       Z4. Falsehood, Fraud and Wilful Imposition         Z4. Falsehood, Fraud and Wilful Imposition       Z6. Post Offences in connection with Bankruptcy       Z6. Post Offences         Z7. Other Crimes against Property without violence       Z6. Post Offences       Z6. Post Offences	578 334 51 42 121 26 4	3	4		$   \begin{array}{c}     14 \\     10 \\     -1 \\     \overline{1} \\     \overline{1} \\     \overline{1} \\     1   \end{array} $		2		72 53 8 3 5 2 1		186 110 15 12 41 	3 1	17 22 22 65	5 1 4 3	34 16 3 5 7 3	2	23 62 9 23 18 11 -	476 284 44 23 106 15 4		19		92 15 4 37	77 9 28	63 45 5 11 2	25 12 4 6 3
61	Class IV—Malicious injuries to property 28. Fire-raising	47 40 7	2	4		2		7 6 1		4		18 15 3	1	9 6 3	1	3		12 10 1	38 31 7	8 7 1	3		15 12 3	5	4 2 2	1
	Class V—Forgery and crimes against currency 30. Forgery and Uttering 31. Coining and other Crimes against Currency	15 15 						1		1		7	1	5		1	-	4	13 13 	2		2	3	2	1	
	Class VI-Other crimes not included above Total	76	3			3	-	5	-	21	2	30	1	14	-	3		17	62	7	9	5	25	14	2	]
	<ul> <li>32. High Treason and Treason Felony</li> <li>33. Mobbing and Rioting</li> <li>44. Other Crimes against Public Justice (Perjury, Bribery, etc.)</li> <li>35. Crimes against Public Justice (Perjury, Bribery, etc.)</li> <li>36. Indecent Exposure</li> <li>37. Other Crimes</li> </ul>		1							9 1 6 5		-1 2 11 16	1	4		2		6 2 4 5	7 5 29 1 20	- 3 2 2	4	2	5 2 13 5	6	2	
	Class VII—Miscellancous Offences 38-325. Miscellancous Offences	303	7	1		20		33		61	1	124	4	57	1	7	1	53	257	21	21	17	91	74	33	11

# Children (<sup>1</sup>) proceeded against in all courts and results of proceedings: Analysis by type of crime or offence

			ans ist	rged	rgc	(	order mad	proved- te withou of guilt	t			01	Cha der made	rge prove with find	d ling of gu	ปีเ		
	Crimes and offences		Number of persons proceeded against	Not tried-discharged	Acquitted or charge withdrawn	Total	Absolute discharge	Mental illness	Probation Order	Total	Indictment Cases ( <sup>2</sup> )	0 .	Remitted to Children's Hearing	Fine	Caution with or without surcties	Probation Order	Admonished	Otherwise disposed of
-	All crimes and offences	Total	2,900	97	432	307	94	1	212	2,064	14	235	338	676	5	6	788	2
	Crimes	. Total	1,447	39	202	162	20	1	141	1,044	14	198	202	237	_ 4 _	6	381	2
	Offences	Total	1,453	58	230	145	74	-	71	1,020	-	37	136	439	1	-	407	
62	Class 1—Crimes against the person	Total	219	5	29	17	3	1	13	168	8	30	22	45	-	3	59	1
	<ol> <li>Murder</li> <li>Attempts to Murder, etc.</li> <li>Culpable Homicide</li> <li>Assaults</li> <li>Threats</li> <li>Rape</li> <li>Assaults with intent to Ravish</li> <li>In Rape</li> <li>Assault and Libidinous Practices towards Children</li> <li>Procuration, and Criminal Law Amendment Act Offences</li> </ol>	L, eic.,	$     \begin{array}{c}       1 \\       1 \\       47 \\       3 \\       3 \\       1 \\       - 4 \\       7     \end{array} $		8 2 1					1 1 38 2 				2		3		
	17. Other Crimes against the Person .		151	3	18	12	3		9	118	1	14	17	41				-1 -
	Class II—Crimes against property with violence 18. Housebreaking . 19. Robbery and Assault with Intent, etc 20. Other Crimes against Property with Violence	Total	612 577 35	17 14 3	79 72 7 —	83 79 4 	5 5 		78 74 4	433 412 21 	4 2 2 -	108 101 7 	102 94 8 	80 77 3 	2	3	134 133 1 —	
	Class III-Crimes against property without violence	Total	539	16	77 -	- 53	10		43	393	2	55	67	93	2		174	
	<ol> <li>Theft</li> <li>Reset</li> <li>Falsehood, Fraud and Wijful Imposition</li> <li>Post Office Offences</li> <li>Other Crimes against Property without Violence</li> </ol>		504 28 5 	16 	72 4 1 —	52 	10 		42	364 24 3 	2	55	$ \begin{array}{c} 62 \\ 3 \\ 1 \\ -1 \end{array} $	84 8 1 	2		159 13 1 1 1	

Class IV-Malicious injuries to property Total	58		- 11	7	1		- 6	40		3	7	16			13	
28. Fire raising 29. Other Malicious Injuries	12 46	_	38	1 6	ī	-	1 5	8 32	=	1	7	12			2 11	
lass V-Forgery and crimes against currency Total	2				·	ł		2			2			·		
30. Forgery and Uttering . 31. Coining and other crimes against currency	2	1-1			1			2	-	=	2					
Class VI-Other crimes not included above Total	17	1	б	2	1		1	8		2	2	3			1	
<ol> <li>Mobbing and Rioting</li> <li>Crimes against Public Justice (perjury, bribery, etc.)</li> <li>Indecent Exposure</li> <li>Other Crimes</li> </ol>	4 9 2 2		$\frac{3}{2}$					- 7		~	2	3				
Class VII—Miscellaneous offences Total	1,453	58	230	145	74		71	1,020	·	-37	136	439	1		407	
41. Betting, Gaming and Lotteries         42. Breach of the Peace, etc.         47. Contempt of Court         48. Cruelty to Animals         50. Dogs         52. Employment of Children and Young Persons         53. Explosives, Offences in relation to         54. Fishery Laws, Offences against         56. Game Laws, Offences against	2 861 3 1 1 85 11 85	32 	194 	1 85 1 	1 38 		47	$     \begin{array}{r}       1 \\       550 \\       2 \\       3 \\       \overline{1} \\       71 \\       5 \\       4 \\       4       \end{array} $		14	81 	$     \begin{array}{c}       1 \\       262 \\       2 \\       \\       \\       12 \\       3 \\       1     \end{array} $			$ \begin{array}{c} 193\\ \hline 3\\ \hline 1\\ 51\\ 2\\ 3\\ \hline \end{array} $	
59-61. Intoxicating Liquor Laws, Offences against	15	-		5	4		. 1.	10	·			7			3	
<ul> <li>71. Police Acts, Bye-Laws, Regulations, Offences against</li> <li>74. Public Health</li> <li>75. Railways, Offences in relation to</li> <li>77. Revenue and Excise Laws, Offences against</li> <li>78. Bicycles</li> </ul>	15 1 1 6 4	2	- 2					11 1 4 2			4	5 1 2 -			2 1 2 2	
<ol> <li>Pedestrians, Offences relating to-Sec. 23 R.T.A. 1972</li> <li>Obstruction and Nuisances</li> <li>Taking Motor Vehicle without consent of owner</li> <li>Stage and Hackney Carriage Regulations</li> </ol>	1 1 208 1	13	4		10			1 169 1		<u><u>12</u> <u>-</u></u>	29	1 60 1			68	
<ol> <li>Vagrancy and Trespass Acts, Offences against</li> <li>Wireless Telegraphy Acts 1949 and 1967</li> <li>Other Offences</li> <li>Malicious Mischief</li> <li>303-325, Offences relating to Motor Vehicles</li> </ol>	3 1 1 80 140		$     \frac{1}{1}     \frac{1}{14}     \frac{14}{4} $	$\frac{1}{\frac{7}{8}}$	1 		55	53 127		$\frac{1}{10}$	77				1 21 53	

Persons under 16 years of age.
 Under section 57 of the Children and Young Persons (Scotland) Act 1937.
 Under section 584 of the Children and Young Persons (Scotland) Act 1937.

Sex and age of children against whom proceedings taken in all courts	s, referred to reporter, warned etc.:	
Analysis by type of crime or offence	e	

		<u></u>	• • •							Sex and a	age of chi	ldren	<del>.</del>						 
	Crimes and Offer.	8		9		10		11		12		13		14		15		Tora	1
		м.	F	м,		м.	F.	м.	F.	<u>M</u> .	F	м.	F.	м.	F.	М.	F.	М.	F.
	Estimated population of each age (thousands) .	46-4	44.0	48-2	45.9	48.0	46-2	47-5	45-5	47-4	44-9	46.6	44-3	45·6	43-2	45-2	43-1	374-8	357.0
64	All crimes and offetices	640 <i>13-79</i> 475 <i>10-24</i> 165 <i>3-5</i> 6	60 1·36 51 1·16 9 0·20	1,259 26-12 935 19-40 324 6-72	112	1,696 35-33 1,247 25-98 449 9-35	221 4·78 182 3·94 39 0·84	2,613 55-01 1,894 39-87 719 15-14	332 7·30 280 6·15 52 1·14	3,679 77.62 2,595 54.75 1,084 22.87	597 13·30 473 10·53 124 2·76	5,689 122-08 3,779 81-09 1,910 40-99	1,022 23.07 732 16.52 290 6.55	8,254 181-01 4,883 107-08 3,371 73-93	1,320 30-56 734 16-99 586 13-56	10,135 224-23 5,058 111-90 5,077 112-32	1,343 31-16 644 14-94 699 16-22	33,965 90-62 20,866 55-67 13,099 34-95	5,028 14-08 3,208 8-99 1,820 5-10
	Class ICrimes against the person Total	6	1	5		16	2	30		51	1	107	2	243	5	349	11	807	22
	<ol> <li>Murder</li> <li>Attempts to Murder, etc.</li> <li>Culpable Homicide</li> <li>Assaults</li> <li>Threats</li> <li>Rape</li> <li>Assault with intent to Ravish</li> <li>Indecent Assault</li> <li>Lewd and Libidinous Practices towards Children .</li> <li>Procuration and Criminal Law Amendment Act, etc., Olfences</li> <li>Other Crimes against the Person</li> </ol>									4 4 7 3 33		-7 6 	1	17 16 3 26 18 17 146		1 1 37 15 3 1 21 13 24 232	 2 3  1 1 4	1 67 42 3 4 70 55 42 520	3 6 
	Class II—Crimes against property with violence Total 18. Housebreaking	185 175 10	5	359 354 5	17	519 499 20	25 25	725 705 20	24 23 1	965 937 28	44 42 2	1,503 1,458 45	66 64 2	2,109 2,052 56	65 60 5	2,180 2,115 63	91 76 15	8,545 8,295 247	337 311 26
	18. Housebreaking 19. Robbery and Assaults with Intent, etc. 20. Other Crimes against Property with Violence		-			=	****	=	,1 , -	=			·	- 1†	(	2		3	
		- - -		1. 														-	
		in an		ئىرىكىنىكىنى <sub>تى</sub> تەرىپ	نىنىيىرىكىنىن. ئىن	<u>من آن نازم برکارد</u>	«ایندیک که در به		isisi son in sidada	<b>-</b>	an the state of the				***	-			·
	Class III-Crimes against property without violence Total	220	4	4 45	7 90	612	150	1,001	243	1,404	417	1,938	656	2,265	64	7 2,242	2 511	8 10,139	2,765
	<ol> <li>Theft</li> <li>Reset</li> <li>Breach of Trust and Embezzlement</li> <li>Breach of Trust and Embezzlement</li> <li>Falsehood, Fraud and Wilful Imposition</li> <li>Post Office Offences</li> <li>Other Crimes against Property without violence</li> </ol>	217	-		5	3		- 8	237 1 3 2	13	406 3 7 1	1,876 23 1 23 12 3	641 5 9 1	2,172 32 1 46 10 4		4 7		4 152	17 36 9
	Class IV—Malicious injuries to property Total	64		1 109	5	98		5 134	13	166	9	215	4	229	5	224	1	1 1,239	57
	28. Fire-raising	20 44	-	2:	5 3 4 2	27 71		27 107	1	39 127	36	53 162	4	44 185		2 32 7 192		2 267 9 972	13 44
	Class V—Forgery and crimes against currency Total	-		-	~-	- -		- 1		2	. 1	2	. 1	2	5	5 2		п	8
- <b>o</b>	30. Forgery and Uttering 31. Coining and other Crimes against Currency .		-	-		-	=		-	1	1	2	1	2		5 3	5 I	8	8
65	t Class VI-Other crimes not included above Total	-			× -	2	-	. 3	-	7	1	14	3	35	3	60	12	125	19
	<ul> <li>33. Mobbing and Rioting</li> <li>35. Perjury, Bribery, etc.</li> <li>36. Indecent Exposure</li> <li>37. Other Crimes</li> </ul>									5 1 1	    -	59	3	2 15 18	1 3	38 38 16 3		2 10 2 67 44 4	<u>19</u> —
	Class VII—Miscellaneous offences Total	165		32-	21	449	35	719	52	1,084	124	1,910	290	3.371	586	5,077	695	13,099	1,820
	<ol> <li>Betting, Gaming and Lotteries</li> <li>Breach of the Perice, etc.</li> <li>Children and Young Persons (Scotland) Acts, Offences against (not shown separately)</li> <li>Contempt of Court</li> <li>Content of Court</li> <li>Content of Court</li> <li>Diseases of Animals Act</li> <li>Dogs, Offences in relation to</li> <li>Education Acts</li> <li>Employment of Children and Young Persons</li> </ol>	· 42 	1 1 1 1 1 1		8	1		1 1 15	25		72 	14 883 	161 	19 1,636 1 7 2 71		2 5 1 3 77	340	1 4 17 1 7 260 1	
	<ul> <li>53. Explosives, Offences in relation to</li> <li>54. Fishery Laws, Offences against</li> <li>56. Game Laws, Offences against</li> <li>57. Harbour Acts, etc., Offences against</li> </ul>					72	1 -	- 14		39 1 3		62 4 4 -		111 23 2 			š	3 334 58 20	

\_\_\_\_\_

.

Table 18 continued

Sex and age of children against whom proceedings taken in all courts, referred to reporter, warned etc.: Analysis by type of crime or offence

	14	F. M.	26 8 80 35	3     - <th>52 2 132 6</th>	52 2 132 6
Sex and age of children	12	M. F. M.	5	3361 2.5 1 2 1 31 2.6 1	14
	Ξ	M. F.	-	236   34 - 4 - 4 - 4 - 4 - 4 - 4 - 4 - 4 - 4	12
	10	M. F.	) 	1 4 4 4 4 4 4 4 4 4 4 4 4 4 4 4 4 4 4 4	
	6	M. F.		2 - 1 - 3 - 2 - 5 - 5 - 5 - 5 - 5 - 5 - 5 - 5 - 5	8
	8	M. F.	1	<u>++ C+1Z+-+-++++++-∞</u> ++ ++++++++++++++++++++++++++++++++++	2
	Crimes and Offences		59-61. Intoxicating Liquor Laws, Offences against Total	<ul> <li>Merchant Shipping Acts (proper to Class VII).</li> <li>Merchant Shipping Acts (proper to Class VII).</li> <li>Polics, etc., Diences in relation to</li> <li>Polics acts, Bye-Laws, Regulations, Offences against</li> <li>Public Health</li> <li>Revenue and Excise Laws, Offences against</li> <li>Starg and Aultances in relation to</li> <li>Patentions and Nuisances</li> <li>Starg and Hackney Carriage Regulations</li> <li>Wireless Thegraphy Acts (Offences against</li> </ul>	300-325. Offences relating to Motor Vehicles Total

Table 19

Children proceeded against in all courts, referred to reporter, warned etc. Analysis by type of crime or offence

		Children	under 16 year	rs of age	*
Crimes and offences	Total	Proceedings taken in all courts	Referred to reporter(1)	Police warning	Juvenile Liaison Scheme
All crimes and offences	38,993	2,900	24,619	10,716	758
Crimes	24,074	1,447	16,243	5,821	563
Offences	14,919	1,453	8,376	4,895	195
Class I—Crimes against the person Total	829	219	483	121	ő
1. Murder 2. Attempts to Murder, etc.	1 2	1			
3. Culpable Homicide 4. Assaults	Ĩ 70	47	22	7	
5. Threats	48	3	43	2	
12. Assault with intent to Ravish	· 4 71	i i	3 67	4	
14. Lewd and Libidinous Practices towards Children 15. Procuration, and Criminal Law Amendment Act, etc.,	56	4	46	6	
Offences	43 530	151	36 265	108	6
Class II-Crimes against property with violence Total	8,882	612	7,088	1,029	153
18. Housebreaking	8,606	577	6,872	1,006	151
19. Robbery and Assault with Intent, etc. 20. Other Crimes against Property with Violence	273 3	35	213 3	23	2
Class 111-Crimes against property without violence Total	12,904	539	7,650	4,359	356
21. Theft	12,436	504 28	7,331 109	4,259	342
23. Breach of Trust and Embezzlement	5 206	5	5 141	47	13
26. Post Office Offences 27. Other Crimes against Property without Violence	65 23		47 17	17	
Class IV-Malicious injuries to property Total	1,296	58	902	289	47
28. Fire-raising	280 1,016	12 46	225 677	37 252	6 41
Class V—Forgery and crimes against currency Total	19	2	13	4	inter tertinal traditionerican
30. Forgery and Uttering 31. Coining and other Crimes against Currency	16 3	2	10 3	4	
Class VI-Other crimes not included above Total	144	17	107	19	1
<ol> <li>Mobbing and Rioting</li> <li>Crimes against Public Justice (perjury, bribery, etc.)</li> </ol>	10 86	4	6 61	15	ī
36. Indecent Exposure 37. Other Crimes	44	2	38	4	
Class VII-Miscellaneous offences Total	14,919	1,453	8,376	4,895	195
41. Betting, Gaming and Lotteries	54	2	21	31	
42. Breach of the Peace, etc. 45. Children and Young Persons (Scotland) Acts 47. Contempt of Court	7,272	861	4,298	2,027 1	86
48. Cruelty to Animals 49. Diseases of Animals	17	3	9	3	2
50. Dogs, Offences in relation to	12 422	1	6 422	5	stres.
52. Employment of Children and Young Persons 53. Explosives, Offences in relation to	1 337	1 85	135	106	- 11
54. Fishery Laws, Offences against	58	11	21	26	2
59-61. Intoxicating Liquar Laws, Offences against	492	15	305	164	
66. Merchant Shipping Acts (other than class I)	1		1		
68. Parks, etc., Offences in relation to	859	15	482	9 359	3
72. Prevention of Crimes Act 74. Public Health	17	1	12	5	
75. Railways, Offences in relation to 77. Revenue and Excise Laws, Offences against	247 11	1 6	64 3	180 2	
78. Bicycles, Offences in relation to	102	4	37 3	57 4	4
81. Obstruction and Nuisances 82. Taking Motor Vehicle without consent of owner	1,000	î 208	308 380	691 27	<u> </u>
83. Stage and Hackney Carriage Regulations .	14 114	13	11 98	2 13	
85. Vagrancy and Trespass Acts, Offences against 87. Wild Birds Protection Acts, Offences against 88. Wireless Telegraphy Acts 1949–1967	16	1	15	<u> </u>	
89. Other Offences	117 2,646	3 80	58 1,455	57 1,041	1 70
300-325. Offences relating to Motor Vehicles	444	140	225	77	2

(1) Additionally 103 persons aged 16 and 17 were referred to reporter.

T	`able	20

Children against whom proceedings taken in	all courts, children referred to reporter, and children	warned etc.
$\mathbf{A}$	nalysis by sex and age	

89

	}				. :			Sex a	and age c	of childre	'n			• • • • •		·.		
	To	otal	8	E .	9	)	1(	)	1		12		12	<b>,</b>	14	ŧ	1	5
	м.	F.	М.	F.	м.	F.	м.	F,	М.	F.	м.	F.	м.	F,	М.	F.	М.	F.
Proceedings taken in all courts	2,713	187		-	4		11		26	2	57	5	173	27	620	48	1,822	105
Referred to reporter	22,224	2,395	325	27	702	67	980	105	1,642	130	2,427	232	3,867	466	5.793	652	6,488	716
Police warning	8,440	2,276	296	32	510	63	643	108	883	172	1.107	335	1,559	492	1.715	579	1,727	495
Children dealt with under the juvenile liaison scheme	588	170	19	ş	43	3	62	8	62	28	88	25	90	37	126	41	98	27
Total	33,965	5,028	640	60	1,259	133	1,696	221	2,613	332	3.679	597	5,689	1.022	8,254	1,320	10,135	1,343
							-											

÷

Offences relating to motor vehicles-Results of proceedings together with the number of persons proceeded against for these offences

									Charges	proved:						Dri		
	° by	5.0	Ę	Ę		Order withou	made			Convicte	d or four	nd guilty		-		lice	nce	pose
Crime or Offence	alt with varning	for which ngs were ten	ot broug rial	vithdrav nissed	-	victio finding	on or		nt	Fin	ed	ğ	L.,	U	Insanity	u.	5 5	fines imposed
	Persons dealt with l written warnings	Offences for w proceedings taken	Charges not brought to trial	Charges withdrawn or dismissed	Total	Absolute discharge	Probation Order	Total	Imprisonment	Not more than £5	Over £5	Admonished	Otherwise disposed of	No sepurate penalty recorded	Insa	Disqualification	Endorsement without disqualification	Amount of
<ul> <li>3/2. Culpable Homicide while driving or in charge of motor vehicle 17/16. Causing Death by Driving Motor Vehicle Reckless</li> </ul>		6	·		6		_	6	2	1	3					- 5		322
<ul> <li>716. Causing Death by Driving Motor Venicle Reckless or Carclessly</li> <li>718, Police Acts, etc Motor Vehicle Parking Offences</li> <li>300. Driving Recklessly: Carcless Driving, etc.</li> <li>301. Driving Motor Vehicle when unfit to drive through</li> </ul>	119	50 5,108 16,133	2 81 229	9 116 1,368	39 4,911 14,536	24 31	- 9	39 4,887 14,496	9 60	4,343 892	27 273 12,473	267 814	3 72	4		32 1,219	6 14 12,108	4,360 15,349 206,254
Drink or Drugs . 302. In Charge of, but not Driving a Motor Vehicle whi		2,251	15	128	2,108	1	3	2,104	84	3	1,968	18	17	. 14		2,063	21	72,488
<ul> <li>303. Exceeding Speed Limit – Built-up Areas</li> <li>304. Exceeding Speed Limit – Built-up Areas</li> <li>305. Driver's neglect of Traffic Directions (other than Pede</li> </ul>	396	371 29,491 2,620	10 114 10	45 113 25	316 29,264 2,585	43 2	2	314 29,221 2,583	5	3 13,442 661	299 14,773 1,857	2 981 57	2 1 1	3 24 7		202 390 38	99 27,347 2,362	10,287 207,740 28,334
trian Crossings) 306. Contravention by Drivers of Pedestrian Crossing Reg	. 82	6,143	92	406	5,645	48	1	5,596	: 1	2,470	2,487	571	6	61		84	3,892	36,972
<ul> <li>Intions</li> <li>307. Failing to Stop after Accident or to Report Accident to give name etc., or to produce Certificate of h</li> </ul>	47	1,290	13	42	1,235	14		1,221	• • •	579	555	81		6	-	3	846	7,585
308. Parking Offences (except Sec. 42 of R.T.R.A. 1967) 309. Parking Offences under Sec. 42 of R.T.R.A. 1967 310. Using Vehicle without Test Certificate 311. Motorway Traffic Offences	10 . 34 . 1 . 89 . 2	3,795 2,859 1,067 5,721 304	97 26 6 91 9	619 139 38 211 8	3,079 2,694 1,023 5,419 287	10 8 1 46 1	1	3,968 2,686 1,022 5,372 286	18	633 2,483 925 3,218 170	1,855 82 47 652 54	443 116 37 1,344 59	7 1 2	112 4 13 155 3		520 	1,700 19 3 196 <i>5</i> 0	33,626 7,075 2,924 18,615 1,311
	1		-		. •				l j			1		1			1	

<ul> <li>312. Clearway Offences.</li> <li>313. Driving while Disqualified</li> <li>314. Driving without a Licence</li> <li>315. Other Driving Licence Offences</li> </ul>	2 4 40 18	303 2,454 5,240 5,339	4 26 82 76	1 81 200 135	298 2,347 4,958 5,128	1 3 20 17	37 20 5	297 2,307 4,918 5,106	582 12 2	246 106 2,112 2,178	9 985 1,510 2,147	42 191 925 582	275 48 11	168 311 186		1,579 638 693	3 324 2,154 3,287	36,9 28,0 37,6
316. Failure to insure against Third Party Risks .	9	13,201	206	611	12,384	40	65	12,279	388	1,603	7,521	1,728	320	. 719	-	3,815	6,324	121,4
317. Other Offences in connection with Insurance against Third Party Risks	2	96	2	7	87		÷	87	2	28	31	16	-	10		3	18	1.
<ol> <li>Offences in connection with Insurance, Registration or Identification Mark (other than Illumination).</li> <li>Offences in connection with Lighting</li> <li>Const. and Use Regs. (other than Lighting)</li> <li>Records of Work Offences</li> </ol>	21 120 220 9	1,145 5,242 15,094 1,423	18 131 243 18	69 141 537 70	1,058 4,970 14,314 1,335	3 41 135 13	1 5	1,055 4,928 14,174 1,322	1	517 3,154 5,891 723	205 633 6,026 442	301 1,013 2,025 152	1 3 -	31 127 227 5	1111	5 8 191	35 145 7,018 10	4,1 17,100, 8,
322. Other Offences relating to Motor Vehicles not included in above headings or recorded elsewhere	35	2,948	85	290	2,573	30	5	2,538	8	996	873	514	17	130		102	321	17
<ul> <li>323. Driving a motor vehicle when the proportion of alcohol in the blood exceeds the prescribed limit</li> <li>324. In charge of, but not driving a motor vehicle when the proportion of alcohol in the blood exceeds the pres-</li> </ul>	2	10,553	49	140	10,364	4	8	10,352	139	. 39	9,994	91	39	50		10,241	60	338
cribed limit		129	- 4	15	. 110	1 L	L	108	1	-	106	[		1	-	83	24	3
325. Failing to provide a specimen of breath for a breath test; failing to provide a specimen of blood or urine		1,204	30	142	1,032		3	1,029	29	67	777	132	2	22		605	82	22
Total of Offences		141,580	1,769	5,706	134,105	537	167	133,401	1,346	47,483	68,664	12,502	828	2,578	-	22,549	68,468	1,391
Total of Persons	1,305	105,799	1,059	2,690	102,050	431	84	101,535	727	36,713	57,081	6,038	387	589		17,927	55,267	

Offences relating to motor vehicles—Number of offences in police areas in which proceedings were taken together with the total number of persons concerned

			Counties of	Cities		
Crime or offence	Ail Arcas	Total	Aberdeen	Dundee	Edinburgh	Glasgow
<ul> <li>3/2. Culpable Homicide while driving or in charge of a Motor Vehicle</li> <li>3/2. Culpable Homicide while driving or in charge of a Motor Vehicle</li> <li>7/1/8. Police Acts, etc. — Motor Vehicle Parking Offences</li> <li>300. Driving Rocklessly: Carcless Driving, etc.</li> <li>301. Driving Motor Vehicle when Unfit to Drive through Drink or Drugs</li> <li>302. In Charge of, but not Driving a Motor Vehicle while Unfit to Drive through Drink</li> <li>303. In Charge of, but not Driving a Motor Vehicle while Unfit to Drive</li> <li>304. Exceeding Speed Limit in Built-up Areas</li> <li>305. Driver's Neglect of Traffic Directions (other than Pedestrian Crossings)</li> <li>306. Contravention by Drivers of Pedestrian Crossing Regulations.</li> <li>307. Failing to Stop after Accident or to Report Accident, to Give Name, etc., or to Produce Certificate of Insurance.</li> <li>308. Parking Offences under Scc. 42 of R.T.R.A. 1967</li> <li>310. Using While Disqualified.</li> <li>314. Driving while Disqualified.</li> <li>315. Other Driving Lisqualified.</li> <li>316. Offences in Connection with Insurance against Third Party Risks.</li> <li>318. Offences in Connection with Insurance, Registration or Identification Mark (other than Illumination)</li> <li>319. Offences in Connection with Insurance, Registration or Identification Mark (Other than Illumination)</li> <li>319. Offences cellating to Motor Vehicles not included in above Headings or Recorded elsewhere</li> <li>322.(1) Other Offences - 100. Ving 2. (2000)</li> <li>321. Records of Work Offences.</li> <li>322.(2000)</li> <li>322.(2000)</li> <li>323. Driving a motor vehicle when the proportion of alcohol in the blood exceeds the prescribed limit.</li> <li>324. In charge of, but not driving a motor vehicle when the proportion of alcohol in the blood exceeds the prescribed limit.</li> </ul>	6 50 5,108 16,133 2,251 371 29,491 2,620 6,143 1,290 3,795 2,859 1,067 5,721 304 303 2,454 5,240 5,339 13,201 96 1,145 5,242 5,503 1,423 2,948 10,553	5 5 1,230 5,239 1,229 1,176 7,590 4,020 669 1,720 2,086 699 1,720 2,086 1,720 2,086 1,720 2,086 1,720 2,086 1,720 1,833 1,720 2,086 1,720 2,086 1,720 1,720 2,086 1,720 1,720 2,086 1,720 1,720 2,086 1,720 1,720 2,086 1,720 2,000 1,720 2,000 1,720 2,000 1,720 2,000 1,720 2,000 1,720 2,000 1,720 2,000 1,720 1,720 2,000 1,720		1 7 373 2 1 1,021 35 144 4 4 118 81 207 1 1 57 770 277 492 		5 700 2,537 1,177 2,600 547 478 117 644 973 56 646 616 2,575 
cribed limit . 325. Failing to provide a specimen of breath for a breath test; failing to provide a specimen of blood or urine .	129 1,204	63 416	29 29	18 .39	4 148	1 20
Total of Offences	141,580	46,196	4,802	4,793	14,343	22,25
Total of Persons ,	105,799	33,178	3,633	3,814	10,437	15,29

(1) Excludes 204,509 fixed penalty notices issued in Scotland under the Fixed Penalty (Areas) (Scotland) Orders.

### Table 22 continued

Offences relating to motor vehicles-Number of offences in police areas in which

proceedings were taken together with the total number of persons concerned—contd.

			County P	olice Aut	horities		
Crime or Offence	Total	Angus	Argyll	Ayr	Bcrwick Roxburgh and Selkirk	Dumfries & Galloway	Dunbarton
3/2. Culpable Homicide while Driving or in Charge of a Motor Venicle 17/16. Causing Death by Driving Motor Vehicle Recklessly or Carelessly	1	-	-		2		
71/8. Police Acts, etc.— Motor Vehicle Parking Offences 300. Driving Recklessly: Careless Driving, etc. 301. Driving Motor Vehicle when unfit to Drive through	3,878 10,894	1 289	103 348	940 1,040	35 428	349 410	157 465
Drink or Drugs 302. In Charge of, but not Driving, a Motor Vehicle while	1,022	3	25	451	ι	37	17
unfit to Drive through Drink or Drugs 303. Exceeding Speed Limit in Built-up Areas 304. Exceeding Speed Limit outside Built-up Areas 305. Driver's Neglect of Traffic Directions (other than Pedes-	195 21,901 2,585	6 229 358	10 143 68	55 1,854 6	3 390 335	6 990 231	11 1,801 474
trian Crossings) 306, Contravention by Drivers of Pedestrian Crossing Regu-	2,123	131	15	133	93	121	91
iations. 307. Failing to Stop after Accident or to Report Accident, to give Name, etc., or to Produce Certificate of In-	621	39	6	42	16	31	50
surfance 308. Parking Offences (except Sec. 42 of R.T.R.A. 1967) 309. Parking Offences under Sec. 42 of R.T.R.A. 1967 310. Using Vehicle without Test Certificate 311. Motorway Traffic Offences 312. Clearway Offences 313. Driving withe Disqualified 314. Driving without a Licence 315. Other Driving Licence Offences 316. Failure to insure against Third Party Risks	2,075 773 70 3,736 250 125 1,511 3,557 3,617 8,320	45 386 113 	40 21 98 	224  290  92 289 230 639	28 5 	135 	82 1 147 14 69 142 177 355
<ul> <li>317. Other Offences in connection with Insurance against Third Party Risks</li> <li>318. Offences in connection with Insurance, Registration or</li> </ul>	96	<b>1</b>	4	10	5	19	3
Identification Mark (other than Illumination) , 319. Offences in Connection with Lighting , 320. Const. and Use Regs. (other than Lighting) , 321. Records of Work Offences ,	829 4,052 11,525 1,290	21 62 391 22	23 71 219 20	30 151 754 4	14 223 252 162	89 531 1,431 366	29 56 455 10
<ol> <li>Other Offences relating to Motor Vehicles not included in above Headings or Recorded elsewhere</li> <li>Driving a motor vehicle when the proportion of alcohol</li> </ol>	1,742	55	63	45	40	147	24
in the blood exceeds the prescribed limit . 324. In charge of, but not driving a motor vehicle when the	7,697	231	234	398	146	337	430
proportion of alcohol in the blood exceeds the pres- cribed limit	66	1		2	2	·	2
325. Failing to provide a specimen of breath for a breath test; failing to provide a specimen of blood or urine.	788	28	23	49	10	39	46
Total of Offences	95,384	2,862	1,946	7,727	2,617	6,706	5,111
Total of Persons ,	72,621	2,329	1,309	6,023	2,166	4,452	4,283

74

					unty Police Authorities-continued										
•	· · · · · · · · · · · · · · · · · · ·	- <u>T</u>		- T	ounty Police	Authorities -	-continued								
	Fife	Inverness	Lanark	Lothians & Peebles	Northern	Perth and Kinross	Renfrew and Bute	Ross and Sutherland	Scottish N. Eastern Countics	Stirling and Clack- mannan					
			1			***									
	35 864	5 144 551	3 248 1,411	1 577 686	3 132 173	8 74 1,116	1 618 740	1 32 369	3 268 1,258	3 165 746					
	. 8	130	122	6	12	9	104	30	1,258	36					
	6 801 150	7 265 13	33 2,739 55	3 2,012 77	150	5 441 192	21 6,071 76	14 141 15	10 1,565 450	5 2,309 80					
	110 59	32	296 125	182	12	196	300	29	197	185					
	120				-	1	87		64	29					
	132 31 329 2	116 1 164 —	259 7 31 565 63	155 269 14 476 57	43 19	124 5 1 25 17	218 8 23 362 102	49 1 90	271 37 384	154 l 403					
	245 251 307 850	55 124 181 360	7 31 565 63 23 175 499 391 1,067	120 356 402 855	28 34 79 96	89 183 113 422	23 362 102 9 125 373 290 753	63 106 129 261	157 461 469 882	9 10 134 277 216 651					
	22	3	1	2	1	- 	5		24	5					
	27 109 718 17	5 111 235 24	183 608 1,462 72	18 538 1,350 53	10 33 282 2	77 208 645 51	200 945 1,315 74	5 41 179 16	61 91 897 351	37 274 940 46					
	88	21	336	244	18	130	194	59	61	217					
	661	293	1,054	779	181	376	814	372	913	478					
	12 52		3	5		26			12						
-		32	132	74	20	28	85	45	84	41					
	5,886	2,887	11,964	9,360	1,333	4,572	13,913	2,048	9,001	7,451					
a di se Sali	4,136	1,963	8,907	7,443	875	3,276	11,587	1,352	6,655	5,865					

# Offences relating to motor vehicles-Particulars of disqualification for holding or obtaining driving licences

					Period	of disqualific	ation			
Offence	Total	Up to 6 months	Over 6 months and up to 1 year	Over 1 year and up to 2 years	Over 2 years and up to 3 years	Over 3 years and up 10 4 years	Over 4 years and up to 5 years	Over 5 years	Life	Until driving test is passed*
<ul> <li>3/2. Culpable Homicide while Driving or in Charge of a Motor Vehicle 17/16. Causing Death by Driving Motor Vehicle Recklessly or Carelessly</li> <li>300. Driving Recklessly: Careless Driving, etc.</li> <li>301. Driving Motor Vehicle when until to Drive through Drink or Drugs</li> <li>302. In charge of, but not Driving a Motor Vehicle while unfit to Drive through Drink or Drugs</li> <li>303. Exceeding Speed Limit in Built-up Areas</li> <li>304. Exceeding Speed Limit in Built-up Areas</li> <li>305. Driver's Neglect of Traffic Directions (other than Pedestrian Crossings)</li> <li>306. Contravention by Drivers of Pedestrian Crossing Regulations</li> <li>307. Failing to Stop after Accident or to Report Accident, to give Name, etc., or to Produce Certificate of Insurance</li> <li>310. Using Vehicle without Test Certificate</li> <li>311. Motorway Traffic offences</li> <li>312. Clearway offences</li> <li>313. Driving while Disgualified</li> <li>314. Driving without a Licence</li> <li>315. Other Driving Licence Offences.</li> <li>316. Failure to insure against Third Party Risks.</li> <li>317. Other Offences in connection with Insurance against. Third Party Risks.</li> <li>318. Offences in connection with Lighting</li> <li>320. Construction and Use Regulations (other than Lighting)</li> <li>321. Records of Work Offences</li> <li>322. Other Offences relating to Motor Vehicles not included in above Head- ings or Recorded Elsewhere</li> <li>323. Driving a motor vehicle when the proportion of alcohol in the blood exceeds the prescribed limit</li> <li>324. In charge of, but not driving a motor vehicle when the proportion of alcohol in the blood exceeds the prescribed limit.</li> <li>325. Failing to provide a specimen of breath for a breath test; failing to provide a specimen of blood or urine.</li> </ul>	5 32 1,219 2,063 2002 390 38 84 3 520 28 2 1,579 638 693 3,815 3 5 8 191 102 10,241 83 605	$ \begin{array}{c} -1 \\ 478 \\ 13 \\ 59 \\ 337 \\ 60 \\ 3 \\ 221 \\ 12 \\ 1 \\ -44 \\ 295 \\ 430 \\ 1,717 \\ 1 \\ 5 \\ 3 \\ 144 \\ -40 \\ 46 \\ 28 \\ 16 \\ 4,031 \\ \end{array} $	-4           283           8800           72           277           1           5	$ \begin{array}{c} 1 \\ 6 \\ 203 \\ 682 \\ 37 \\ 11 \\ 10 \\ 85 \\ 6 \\ - \\ 360 \\ 101 \\ 70 \\ 539 \\ - \\ - \\ 360 \\ 101 \\ 70 \\ 539 \\ - \\ - \\ 360 \\ 101 \\ 70 \\ 539 \\ - \\ - \\ 17 \\ 19 \\ 3,074 \\ 14 \\ 142 \\ 5,380 \\ \end{array} $	$ \begin{array}{c} 1 \\ 7 \\ 88 \\ 274 \\ 16 \\ 3 \\ -1 \\ 32 \\ 1 \\ -343 \\ 41 \\ 39 \\ 267 \\ - \\ - \\ 3 \\ - \\ 7 \\ 964 \\ 5 \\ 81 \\ 2,173 \\ \end{array} $	$ \begin{array}{c} 1\\ 2\\ 8\\ -\\ -\\ -\\ -\\ -\\ -\\ -\\ -\\ -\\ -\\ -\\ -\\ -\\$	$ \begin{array}{c} 2 \\ 8 \\ 36 \\ 84 \\ 8 \\ 1 \\ -1 \\ -1 \\ -1 \\ -1 \\ -2 \\ 251 \\ 12 \\ 23 \\ 140 \\ -2 \\ -3 \\ -2 \\ 193 \\ -2 \\ 193 \\ -21 \\ 791 \\ \end{array} $	$ \begin{array}{c} 1 \\ 5 \\ 22 \\ 46 \\ 3 \\ -1 \\ -1 \\ -1 \\ -1 \\ -1 \\ -1 \\ -1 \\ -1$		$ \begin{array}{c} - \\ 85 \\ 1 \\ 11 \\ - \\ 2 \\ - \\ - \\ 2 \\ - \\ - \\ 2 \\ - \\ - \\ 1 \\ 3 \\ 2 \\ - \\ 1 \\ 115 \end{array} $
Total.	22,549	4,051	9,011	5,.00		ļ		<u> .</u>	l	<u> </u>

\* In addition 483 persons with a determinate period of disqualification were also ordered to pass the driving test.

### Table 24

### Offences relating to motor vehicles

Number of applications for removal of disqualification for holding or obtaining driving licences (Sec. 106, Road Traffic Act, 1960) as amended by Sec. 6 Road Traffic Act 1962

3 Period of original	Number of	Number of		Revised period of	of disqualification	-
disqualification	applications	successful applications	Over 2 years and up to 3 years	Over 3 years and up to 4 years	Over 4 years and up to 5 years	Over 5 years
Over 2 years and up to 3 years       .         Over 3 years and up to 4 years       .         Over 4 years and up to 5 years       .         Over 5 years       .         Life       .	360 171 201 176 —	251 116 121 116 	251 99 52 11	17 49 21	 20 25	 59

	Incane	Acquit-	h	Insane in bar of				Age and sex	Sex				Ho	Hospital or				Ag	Age and sex	SCX.			Tyr	Type of disorder	order
Crimes and offences	in bar of trial			(sec. 55 (2))	8-13	[]	14-16	9	17-20	0	21 and over		order (s	order (see, 55(1)) (1)	£	8-13		14-16		17-20	5 0	21 and over	Montal	Mental	
	} [Ê		No restric- tion	Restric- tion imposed	x	Ľ,	Ŵ	ų.	W.	н. 	M.	<u>й</u> -	No R restric- tic tion p	Restric- G tion im- ia posed o	Guard- ianship order	ż	н. Н	M.	W	<u>н</u>	ž	Ľ.	illness	defi- ciency	Mental defi- ciency
<ol> <li>Murder</li> <li>Murder</li> <li>Assaults</li> <li>Culpable Homicide</li> <li>Culpable Homicide</li> <li>Culpable Homicide</li> <li>Unutural Crimes</li> <li>Unutural Crimes</li> <li>Assaults with intent to Ravish</li> <li>Rape</li> <li>Assaults with intent to Ravish</li> <li>I. Rape</li> <li>Assaults and Libidinous Practices</li> <li>Lewd and Libidinous Practices</li> <li>Lewd and Libidinous Practices</li> <li>Lewd and other offences</li> <li>against the Criminal Law</li> <li>Amendment Act</li> <li>Other Criminal Law</li> <li>Ansendment Act</li> <li>Procuration and other offences</li> <li>against the Criminal Law</li> <li>Prosting and statist the person</li> <li>Rubbery and assaults with intent</li> <li>Robery and assaults with intent</li> <li>Prosting</li> <li>Chec Crimes</li> <li>Prosting</li> <li>Chec Crimes</li> <li>Serier Assing Public Justice</li> <li>Based of the Peace, etc.</li> <li>Postions</li> <li>Postions</li> <li>Postions</li> <li>Postions</li> </ol>			2   -   m  m ↓ - m   m				ILIIII ALL ILIIIIIIII						1	N-1911 1 111 11 1111 -1							16 10 0 -08 -0 101-81 44	n     m]  -	N∞- 00 -∞ 00 -∞- 40	-  ~   v  v -v  v  -	
Total	m	ł	3	1	.1	1	Ĺ	1	~	1	49	2	86	80			1	4	7	14 E	63	80	20	54	. 'I
(1) Includes 18 orders made without conviction or finding	ut convic	tion or fi	nding of	of guilt (sec. 55(3))	5(3)).		]		1								1	f .			ļ	1.	-		

### Judicial Statistics Criminal Appeal (Scotland) Act, 1926—Number, Nature and Result of Appeals and Applications to the High Court of Justiciary

	an Alan an Anna an Anna Anna Anna Anna Anna A				1. 							4	Appeals again	st
										1		Conviction	Sentence	Total
1	. Application for leave to appeal	•		•				۰.		•		141	251	392
2	. Application abandoned or dismi	issed	•	•	•	•	•					67	124	191
3	. Application heard by Court .	•	•			•	•					74	127	201
. 4	Disposal of applications leard: a. Refused b. Granted		•	•	•	•	•				-	55 19	103 24	158 43
5	. Appeals on question of Law alo	ne .	•		•	•						3	-	-3
6	. Appeals by Certificate of Judge	of Trial	•		•			, <b>.</b>	÷.					· ;
7	. Total appeals heard by Court	•	•	•				•	•			22	. 24	46
	. Outcome of appeal: a. Abandoncd b. Conviction Alfirmed (') or Sentence (i) Unal (ii) Quat (iii) Quat (iii) Inerr (iv) Deer c. Conviction Quashed and (ii) Inerr d. Conviction Quashed Appeals and applications from: a. High Court. b. Sheriff Court c. Sheriff Court Conviction I	Itered (1) shed eased eased other co- itered eased eased	or Al	ffirme on su	bstitu	ited		lence				1 9 	2 3 19 	$   \begin{array}{r}     1 \\     11 \\     3 \\     \overline{19} \\     - \\     \overline{3} \\     9 \\     117 \\     251 \\     27 \\   \end{array} $
10	. Cases referred by Secretary of S	State	•	•	•	•			•	•				

(!) When appeal is against conviction. (?) When appeal is against sentence.

### Table 27

### **Judicial Statistics**

### Appeals and Bills of Suspension to the High Court of Justiciary

		Court of orig	ginal disposal	
	Sheriff	Burgh	Justice of Peace	Total
1. Total number of appeals heard by High Court of Justiciary	175	25	4	204
<ul> <li>2. Convictions appealed against:</li> <li>a. Conviction Unaltered</li> <li>Sentence (i) Affirmed</li> <li>(ii) Quashed</li> <li>(iii) Decreased</li> <li>b. Conviction Quashed and other conviction substituted</li> <li>Sentence (i) Affirmed</li> <li>(ii) Quashed</li> <li>(iii) Decreased</li> <li>(iii) Decreased</li> <li>(iii) Decreased</li> <li>(iii) Decreased</li> <li>(iii) Decreased</li> </ul>	$\frac{112}{32}$ $-$ $\frac{-}{27}$	7 3 		$\frac{120}{35}$
Total	171	22	4	197
3. Acquittals appraled against: a. Judgement Affirmed	2 2	2 1	-	4 3
Total	4	3		7

Printed in Scotland for Her Majesty's Stationery Office by McCorquodale (Scotland) Ltd., Glasgow. Dd. 394344/3495. K13. 7/75

Table 25

Persons concerned in criminal proceedings who were admitted to hospital or placed under guardianship under Part V of the Mental Health (Scotland) Act 1960

78

### HER MAJESTY'S STATIONERY OFFICE

**Government Bookshops** 

13a Castle Street, Edinburgh EH2 3AR
49 High Holborn, London WCIV 6HB
41 The Hayes, Cardiff CF1 1JW
Brazennose Street, Manchester M60 8AS
Southey House, Wine Street, Bristol BS1 2BQ
258 Broad Street, Birmingham B1 2HE
80 Chichester Street, Belfast BT1 4JY

Government publications are also available through booksellers

ISBN 0-10 160810 1

Y)

Ċ,

1. 24

