If you have issues viewing or accessing this file contact us at NCJRS.gov.




27

TOPEKA POLICE DEPARTMENT 435 Jackson Topoka, Karsas 66603

RESEARCH and PLANNING CPT. ROBERT MEINKAUF LT. HARRY COX SGT. ORIE MALL


Scency Nencers Nencers



, « ______ i f . .

The Research and Planning Unit of the Topeka Police Department was assigned the project of developing a functional plan for the purpose of meeting crisis situations. We feel that the following guidelines adequately depicts the responsibilities of this department and its personnel in relation to the various types of emergencies that may arise. Although guidelines and procedures are incorporated into this plan, this does not in any way detract from the latitude and flexibility an officer must have in performing his duties in given situations. We realize no plan can cover all the necessary services that would be required, so the priority an officer sets in performing these duties is dictated by his own evaluation of a given situation. It is our intention to note the various functions and responsibilities that will arise in various emergencies and to assign those functions to specific divisions. It is then the responsibility of Division Commanders to carry out the functions assigned to their command. This type of format will permit this department to immediately respond to an actual emergency because the various general functions are assigned. This means that the preliminary actions will be performed by various divisions, independent of each other. We thought this would be advantageous in that if a key link is missing in the Chain of Command, the entire plan will not be negated and vital functions would subsequently be performed.

FOREWARD



individual.

Again, this plan is to be utilized as a guideline for implementing the various functions which will undoubtedly be required in a given emergency situation.

It would be our recommendation that all members of this organization familiarize themselves with this plan. Further, it is suggested that each Division Commander thoroughly study this plan and assign the various duties to positions within his command. The rationale for assigning these assigned duties to positions rather than to individuals is to avert the function not being performed due to the absence of the

Research and Planning

TOPEKA POLICE DEPARTMENT 435 Jackson Tepaka, Kausus 60603 RESEARCH ALL PLANNING Cpt. Robert Heinkauf Lt. Harry Cex Sgt. Orie Wall



SECTION I

.

Blackout Civil Disorders Explosions and Large Fires Natural Disaster Nuclear Disaster Plane Crash Railroad Accident

SECTION II

Projected Chronology of an Eme Emergency Flow Chart Administrative Guideline Investigative Guideline Service Guideline Uniform Guideline

SECTION III

Emergency Equipment and Locati Police Department Vehicles Department Roster


SECTION IV

Bomb Threat Procedure Building Evacuation Plan Building Security Code I Communications Procedure Helicopter Emergency Plan Procedure for Requesting Assis

. -

CONTENTS

	Page
	$1 \\ 2 - 3 \\ 4 - 5 \\ 6 - 8 \\ 9 - 10 \\ 11 - 12 \\ 13 - 14$
ergency	15 - 16 17 18 19 20 21
ion	22 - 26 27 - 28 29 - 35
stance from Outside Agencies	36 37 - 39 40 41 - 42 43 - 47 48 49



			2
		2.	
		-13	
		51	1
		- 1	
		51.15	
		31	
		ч.	
SEC	-	зŝ	ł
- 64	ъ	а.	
-		73	j,
- 22		52	
	۰.	×.	
~	۰.	Ξ.	
•	н.	Λ.	2
1	3		
	3	11	
•	7	11	
-	4	٩.	
200	۰.		5
	2		
S	а.	2	
- 22		÷.	
_	۰.		
1			
-			
			ľ
		÷.	1
		•	

Ĭ.

÷



•<u>↓</u>

I. Preventive Action

There normally will be no action taken by police agencies that would prevent this particular emergency from occurring.

II. Analysis

- A. Denote size and scope of emergency
- B. Assess needed personnel
- C. Determine need for emergency equipment
- to prevent upsurge in street crime in nighttime

III. Initial Action

- A. Notify Chief of Police, Division Commanders, etc.
- B. Code I if needed, holdover for present personnel
- street crime
- D. Prepare emergency equipment, generators, etc.
- E. Continue normal routine
- F. News releases
- IV. Mobilization

Normally this type of emergency would be handled by on-duty personnel. The time of occurrence may dictate the necessity for additional staff in a particular division such as daytime Traffic related problems or night crime related problems may require said additional specialized personnel.

BLACK OUT

D. Determine need for traffic control, and personnel distribution

C. Traffic control and added night personnel to prevent upsurge in

I. Preventive Action II. Analysis

• •

- notify headquarters of:
 - 1. The number of people involved

 - 3. Estimate of police needs at the scene
 - 'a. Men
 - b. Equipment
- III. Initial Actions
 - A. At the scene:
 - can be handled. Use delay tactics.
 - - to disperse.

CIVIL DISORDERS

A. Impending problems uncovered by Intelligence may be averted through immediate liason with leaders of organizations involved. This liason is the responsibility of the Chief and his high ranking staff. B. Deployment of "a show of force" at strategic gathering places which have been developed through Intelligence sources may have the effect of neutralizing the disorder in its forming stages.

A. The ranking officer at the scene of a civil disorder will immediately

2. The general size in land area of the disorder

4. Mood of the gathering and projection of what to anticipate. Request aerial surveillance to better evaluate the size and scope.

1. If manpower is not available at the time, do not attempt more than

2. If manpower is available and group actions violate the law and jeopardize life, property and public order:

a. Inform the group of their unlawful assemblage and order them

- b. Protection of life and property should always be a prime consideration in police actions taken.
- c. If arrests become necessary, arrest obvious leaders and those who have attempted to assault officers.
- d. If circumstances dictate the necessity for the utilization of force in dispersing an unlawful assembly, always act within the scope of the authority granted by law and utilizing procedures adopted by this department.
- B. At headquarters:
 - 1. Alert Chief, Division Commanders and the Mayor.
 - 2. Request proclamation.
 - 3. Emergency Committee report to the Command Post for briefing and analysis.
 - 4. Prepare emergency equipment requested in initial analysis.
 - 5. Secure police properties.

IV. Mobilization

- A. Holdover of on-duty personnel
- B. Implement Code I
- C. Secure outside assistance if deemed necessary
- D. Deploy manpower at the scene
- E. Transport equipment to the scene
- F. Prepare for arrest of large numbers, photograph at the scene
- G. Issue prolamation
- H. Establish public information and rumor control center.

I. Preventive Actions

Normally, there will be no forewarning on the inevitability of a fire or explosion. In the case of a man made explosion wherein we are advised as to the existance of a bomb in a certain location, follow Bomb Threat procedure in section four (4) of this plan.

II. Analysis

Ţ.

6

(Tar

Î I

ÌÌ

The first officer on the scene has the responsibility of evaluating the following concerning these types of disasters and relaying this information back to headquarters:

- A. Size and scope of the disaster
- will be needed
- of the surrounding area
- F. Request aerial viewing for further analysis of the scene
- III. Initial Actions
 - A. At the scene:
 - 1. Care for the injured
 - B. At headquarters:
 - 1. Notify:
 - a. Chief of Police
 - b. Division Commanders
 - c. Hospitals if there are casualties
 - d. Fire Department

EXPLOSIONS & LARGE FIRES

B. Estimate of the extent of deaths, injuries and property value

C. Estimate of the number of personnel and emergency equipment that

D. Determination of present dangers that may dictate the evacuation

E. Determination of any crowd or traffic control that will be needed

2. Evacuate the area if danger exists for nearby residents 3. Implement traffic and crowd control measures

C. Prepare to make available all emergency equipment requested by first officer on the scene.

IV, Mobilization

The extent of mobilization will be dictated by the size of the disaster. Initially, this information will be made available by the preliminary analysis by the first officer on the scene. The extent of the mobilization will be dependent upon the evaluation of these first hand reports. Total mobilization or any part thereof will take the following steps:

- A. Issue holdover for the shift on duty
- B. Implement Code I procedure
- C. Start procedure for outside assistance
- D. Begin transporting emergency equipment to the area
- E. Set up a command post in the area
- F. Set up temporary morgue. In the case of a plane crash, the obviously dead are not to be moved.
- G. Identify the dead
- H. Establish a public information center
- I. Under all circumstances, the normal services provided by this department must be maintained.

5

9 44

.

ŝ ŝ

I. Preventive Action

- B. Set up proper weather watch
- awareness
- II. Analysis
 - If disaster becomes reality:

 - all hospitals
 - D. Assess type and needs of emergency equipment
 - E. Evaluate any damage to police properties
 - and Civil Defense
- III. Initial Action
 - A. Stages of emergency care and evacuation
 - B. Assign available personnel
 - C. Request turnoff of dangerous utilities
 - D. Secure area
 - E. Crowd and traffic control
 - F. Public information
 - G. Prepare emergency equipment
- IV. Mobilization
 - A. Issue holdover order
 - B. Initiate Code I

NATURAL DISASTER

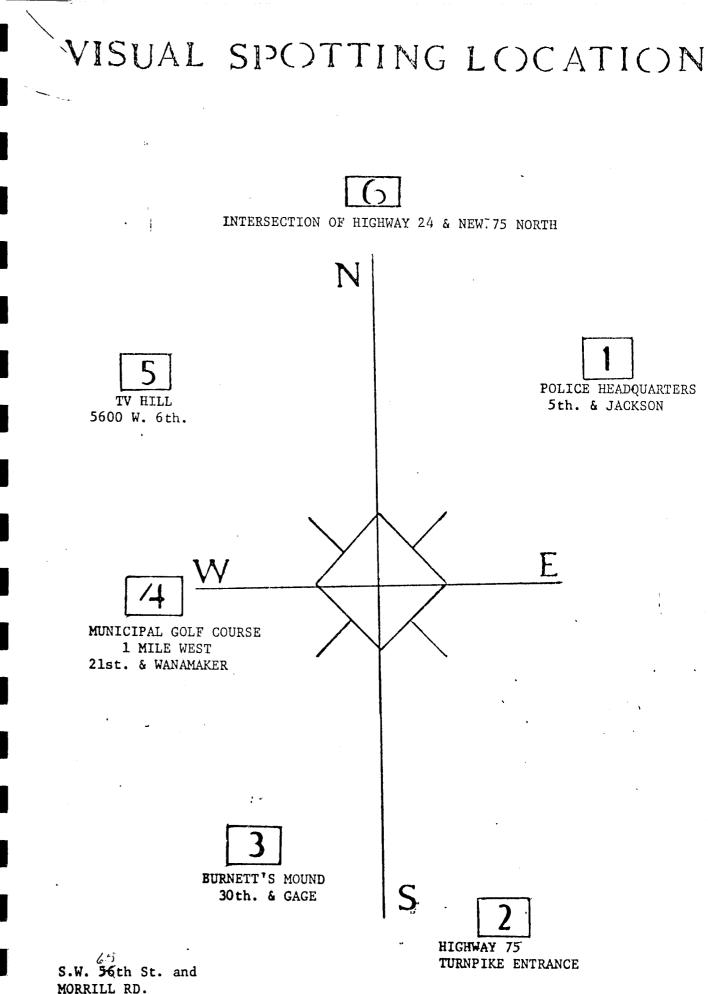
A. Analysis of incoming information alerting personnel and agencies

C. Activate tornado sirens (if tornado danger exists) for public

A. Assess size and scope of disaster from first officer on the scene B. Assess needed personnel in relation to scope of disaster C. Make estimates of persons injured, forward this information to

F. Notify Chief of Police and all Division Commanders, Fire Department

- C. If additional personnel will be needed, start procedure for acquiring them through proper channels. Statutory Authorization Kansas Statutes Annotated (1973 Supplement) Section 12-2903, Mutual Aid, involving the exchange of services, personnel and equipment between law enforcement agencies.
- Set up command posts and communications D.
- E. Division Commanders, assign personnel in accordance with division functions
- F. Establish public information office for news releases
- Establish emergency pass office G.
- Н. Identification of dead
- I. Procure emergency equipment
- J. Maintain normal police functions and services to areas outside disaster area to the extent possible



INTERSECTION OF HIGHWAY 24 & NEW. 75 NORTH

7

POLICE HEADQUARTERS 5th. & JACKSON

E



	•	NUCLE
1.	Pre	ventive Action
	۸.	No preventive action, nati permits.
	в.	Sound sirens
II.	Ana	lysis
	Α.	Continued monitoring of in
	в.	Evacuation and shelter if
	с.	Attempt to control panic
III.	Ini	tial Action
	Α.	Notify Chief of Police, Fi Commanders, Civil Defence,
	В.	Secure police property
	с.	Utility turnoff on police
	D.	Prepare emergency equipmer
	E.	Public information
IV.	Mob	ilization .
	Α.	Code I and holdover for pr
	В.	Determine need for outside
	с.	Procure needed emergency e
	D.	Set up command posts
	E.	Establish housing and food
	F.	Set up temporary morgue
	G.	Identify dead, finger prin
	H,	Control traffic and riots
	I.	Return order to the city

11

.

EAR DISASTER

ional warning may be initiated if time

formation

time permits

ire Department, Hospitals, Division Mayor, etc.

property

nt

resent personnel

le assistance

equipment

od preparation center for personnel

1

int and picture

J. Establish danger area (such as radiation), seal off.

- K. Establish public information center and rumor control
- L. National proclamation martial law, etc.
- M. Continue monitoring and evaluation

I. Preventive Action

Normally, in the case of a plane crash, there would be no forwarning or any type of preventive measures that could be taken by this department.

II. Analysis

The first officer on the scene has the responsibility of evaluating the following and relaying this information back to headquarters: A. Size and scope of the disaster B. Estimate of the extent of deaths, injuries and property damage C. Estimate of the number of personnel and emergency equipment that will be needed D. Determination of any present danger that may dictate the evacuation of surrounding area E. Determination of any crowd or traffic control that will be needed F. Request for aerial viewing for further analysis of the crash scene

- III. Initial Actions
 - A. At the scene:
 - 1. Care of the injured to the extent possible
 - 2. Evacuate the immediate area if danger exists for nearby residents.
 - 3. Rope off or secure the crash scene
 - B. At headquarters:
 - 1. Notify:
 - a. Chief of Police
 - b. Division Commanders

 - d. Topeka Airport Tower
 - e. Hospitals, if there are surviving passengers

PLANE CRASH

4. Implement traffic and crowd control measures if needed

c. Forbes Air Force Base (if this is a military plane)

C. Prepare to make available all equipment requested by first officer on the scene.

IV. Mobilization

The extent of mobilization will depend upon the size of the disaster. Normally this type of emergency can be handled by on-duty personnel. If additional resources are necessary, any phases of the following mobilization steps may be implemented along with those functions that may be necessitated by the current emergency.

- A. Issue holdover order for on-duty personnel
- B. Implement Code I procedure
- C. Start procedure for outside assistance
- D. Begin transporting emergency equipment to the area
- E. Set up Command Post in the area
- F. Set up temporary morgue and identify the dead
- G. Establish a public information center
- H. Under all circumstances, normal police services for uneffected areas must be maintained.



I. Preventive Action

The railroad is unique in that they have internal security. In case of a railroad emergency, the railroad crews have procedures they follow and the local police are needed only in extreme emergencies. No preventive action.

II. Analysis

Î I

Through information supplied by railroad security or the first city police officers at the scene, the following information related to the emergency would be relayed back to headquarters.

- A. Size and scope of emergency.
- B. Estimate of dead and/or injured and property damage
- needed
- evacuation of the surrounding area
- E. Request aerial viewing for further analysis of the scene
- III. Initial Action
 - A. At the scene
 - 1. Care for the injured
 - emergency vehicles.
 - 3. Rope off or secure the emergency area
 - exists for residents.
 - B. At headquarters:

If the emergency is of such magnitude that railroad security could not control and ask city police for assistance, headquarters would notify the following:

- 1. Chief of Police
- 2. Division Commanders

12

RAILROAD ACCIDENT

C. Estimate additional personnel and emergency equipment that will be

D. Any dangerous cargo carried by the train that may dictate the

2. Traffic Control - A traffic plan to control the area must be put into effect as soon as possible to avoid hampering essential

4. Mark special danger areas and evacuate immediate area if danger

- 3. Hospitals to care for injured
- 4. Fire Department
- 5. Utility companies for possible turnoff of any dangerous utilities at or surrounding the scene

· ,

1 1

C. Prepare to make available all equipment requested


IV. Mobilization

Under normal conditions, most emergencies involving the railroad could be handled by on-duty personnel. If additional assistance is needed, any phase of the following mobilization steps may be implemented along with those functions that may be necessitated by the current emergency.

- A. Issue holdover order for on-duty personnel.
- B. Implement Code I procedure

• •

- C. Start procedure for outside assistance
- D. Begin transporting equipment to the area
- E. Set up Command Post
- F. Establish public information center
- G. Set up temporary morgue and identify dead
- H. Maintain normal police services for uneffected areas



PROJECTED CHRONOLOGY OF AN EMERGENCY

Upon receiving information that some unusual occurrance of an emergency nature has taken place, the normal procedure of assigning adequate manpower will take place. The Watch Commander will be notified at that time. The Watch Commander will then await the analysis of the first officers on the scene as it applies to the size and scope of the emergency. Upon his evaluation of the incoming information, he shall determine if it is necessary to implement a holdover and Code I procedures. If Code I is implemented, the following personnel shall report immediately to the primary Command Post located in the Research and Planning Office.

1. Chief James Freel

- 2. Major Floyd Ginder
- 3. Major Dan Mallory
- 4. Major Russ Hill
- 5. Major William Kearney

If the primary Command Post is not accessible or is destroyed, they shall report to the following alternate Command Posts: lst Alternate - Traffic Office, Police Headquarters 2nd Alternate - Civil Defense Office, Court House Upon their arrival they shall be briefed by the Watch Commander as to the present status of the emergency. When this emergency committee has set up the Command Post, communications should be informed that all calls and information pertaining to the emergency should be forwarded to the Command Post.

In the interim period, cars and personnel assigned to the emergency should perform those functions which may be dictated to them by their evaluation of the situation. It is imperative that the officer in charge at the scene keep headquarters apprised of the situation.

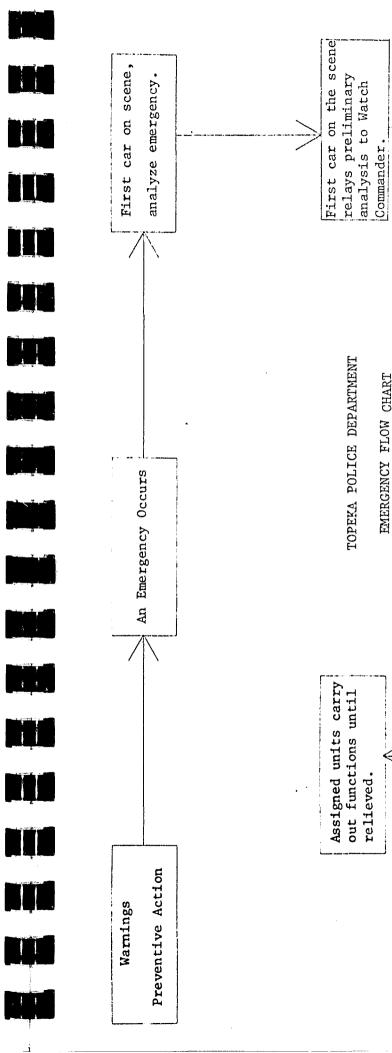
All personnel responding to Code I will report to the Roll Call Room where they will remain until assigned or relieved. Attendance will be taken and manpower figures will be forwarded to the Command Post on a continuing basis. If the primary Command Post is not accessible or destroyed, Code I personnel will report to the following Command Post:

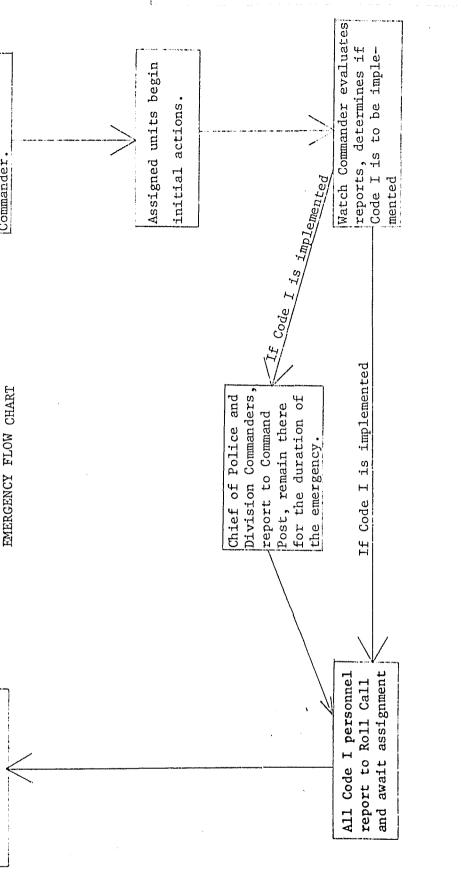
1. Police Headquarters, basement

2. Police Department, garage

After briefing and analysis of the present status, the emergency committee can evaluate what has been done and what remains to be done by checking the function charts contained in this section of the Emergency Plan.

All pertinent incoming information will be charted on maps and graphs by Reserach and Planning personnel. Analysis by the staff will result in the assignment of manpower which will be available in the Code I manpower pool.





				ADI	AINI	STRA	TION	
	Blackout	Civil Disorder	Explosion & Large Fire	Natural Disaster	Nuclear Disaster	Plane Crash	Railroad Accident	
Chief of Police	*	*	*	*	*	*	*	Chairman - Emergency Committee
Legal Advisor	*	*	*	*	*	*	*	Provide legal guidance
Public Relations Dir.	*	*	*	*	*	*	*	Set up emergency center for news releases.
Chief of Police	*	*	*	*	*	*	*	If deemed necessary, obtain needed proclamation from the Mayor.
Research and Planning	*	*	*	*	*	*	*	Maintain maps, graphs showing emer- gencie's scope, police actions, etc.
Chief of Police	*	*	*	*	*	*	*	Request outside assistance (National Guard) through Mayor's office.
Administrative Staff	*	*	*	*	*	*	*	Summarize activities & crituque effectiveness of emergency plan.

2 th

.

	Blackout	Civil Disorder	Explosion & Large Fire	Natural Disaster	Nuclear Disaster	Plane Crash	Railroad Accident	
Intelligence		*	[Gather & disseminate information
All off-duty units	*	*	*	*	*	*	*	If Code I is implemented, report to Roll Call room or alternate site.
Detective Units		*		*		*	*	Collect, receive and tag all recovered property.
Detective Units		*	*	*	*	*	*	Set up temporary morgue.
Detective Units		*	*	*	*	*	*	Identify the dead.
Detective Units	*	*	*	*	*	*	*	Investigate all felony complaints outside disaster
Detective Staff	*	*	*	*	*	*	*	Debrief all personnel going off-duty.
Division Commander	*	*	*	*	*	*	*	If Code I is implemented, report to the Command Post.
Division Commander	*	*	*	*	*	*	*	Submit after action evaluation of the operation.




عظ







INVESTIGATIVE DIVISION



Nuclear Disaster	Plane Crash	Railroad Accident	
*	*	*	Implement Code I upon order of Watch Commander
			Upon order of Watch Commander,
			initiate weather watch. Activate tornado sirens upon
	1		authority of the Weather Bureau
*	*	*	Have Handi-Talkie available for
1	-		emergency and Code I personnel. Request need personnel for
*	*	*	radio room.
*	*	*	Assist in the Property Room
*	*	*	Stand by to assist in records checks & assist in Services Div.
*	*	*	Stand by to assist in records checks and other Services area where needed.
			Help secure main building, be ready for booking and jail security.
·†~~~~	 		Be ready with cameras for pictures
			and printing at trouble areas.
*	*	*	Assist Detectives in identifying deceased.
*	*	*	Issue needed emergency equipment, acquire assistance from Command Post.
*	*	*	Log all lost and stolen property
		ļ	turned in to Property Room. Stand by for service and repairs.
*	*	*	scand by for service and repairs.
			Start generator for power to the
	.		Annex. If Code I is implemented, report to
*	*	*	the Command Post.
*	*	*	Submit an after action evaluation
			of the operation.


				UNII
·			Fire	
		su.	Large	er
		Dísorder	& Lé	isast
	out		sion	al D
	Blackout	Civil	Explosion	Natural Disaster
Division Commander				
Division Commander	*	*	*	*
Division Commander	*	*	*	*
Watch Commander	•••	4 m - 4 m m		*
Watch Commander		*		
Watch Commander	*	*	*	*
Watch Commander	*	*	*	*
Watch Commander	*	*	*	*
Watch Commander	*	*	*	*
First Officer on the scene	*	*	*	*
on the scene First Officer on the scene	*	*	*	*
First Officer on the scene	*	*	*	*
First Officer	*	*	*	*
on the scene Helicopter Unit				
Initial Units	*	*	*	*
Initial Units		*	*	*
Initial Units			*	-
Initial Units		*	*	
Initial Units	*	*	*	*
		*	*	*

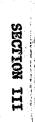
NIFORM DIVISION

	Nuclear Disaster	Plane Crash	Raílroad Accídent	
				Deploy manpower on the basis of information received from Intell.
*	*	*	*	If Code I is implemented, report
		-		to Command Post. Submit an after action evaluation
×	*	*	*	of the operation.
k				Issue weather watch.
•		1	.	Secure police properties.
k	*	*	71	Implement Code I.
£.	*	*	*	Issue holdover order.
*	*	*	*	If Code I is implemented, bricf Emergency Committee as to status.
k	*	*	ık	Maintain normal operations to the extent possible.
*	*	*	łk	Report size and scope of disaster.
k	*	*	*	Assess need for personnel and equipment.
* *	*	*	*	Estimate number of dead and injured.
*	*	*	*	Advise as to need for immediate traffic or crowd control.
ł	*	*	*	Aerial viewing for additional evaluation of the crisis area.
*	*	*	*	Care for injured.
,	*	*	*	Evacuate area if danger exists.
		*	*	Rope off or secure area.
4		*	*	Implement traffic and/or crowd
				control.
ł	*.	*	*	Report and request turnoff of dangerous utilities.
				an a

.

,







EMERGENCY EQUIPMENT

Location Gun cabinet - men's room 11 11 Wall safe Wall safe Emergency Room, Main Basement of Main Building 11 11 12 11 Property Room, Basement 11 11 Sergeants & Lieutenants cars 11 11 Emergency Room - Basement, Main Building 11 Patrol office Desk Sergeants cage 22

	(1) MK-IV	Dispatcher		Gener	ator, large portable
	(1) MK, MK & IX	Dispatcher		Gener	ator, large extra
	(1) MK, IX, large	Dispatcher		Porta	able loud speaker
	(39) Tear gas grenades	 (9) in Traffic vehicles (11) in Patrol vehicles (19) in other Sgt. vehicles 			, large on trailer , small on trailer
	(1) 38 cal. pistol, minî-mite grenade launcher	Lt. car, Patrol	E.		TO EMERGENCY TRAILER A ents of Emergency Trail
	(1) Large mace	Lt. car, Patrol	1.	<u></u>	Fairbanks - Morse gas
	(8) Tear gas cartridge, for gas billy	Wall safe		(1)	electric generator
	(1) Gas projector weapon (Federal)	Gun cabinet - men's room		(1)	C.H.E. gas operated wa
	(2) CN - Grenades & parachute flare	Wall safe		(1)	50' section, 2 1/2" f:
	(51) Gas gun projector for gas projector	Gun cabinet - men's room, gun ches		(1)	Large Civil Defense E First Aid kit
	(3) Gas grenades			(1)	Scott Air Pak
	(12) Gas grenades, CS gas	Emergency Room, Basement		(1)	Fyrepel Entry Suit, f
	(1) Mini-fogger	Emergency Room, Basement - gas in same location		(4)	Grappling hook bars
	(50) Gas masks*	Basement, Emergency Room		(2)	Fold-up stretchers
	(4) Inert smoke mix, quarts	Emergency Room, Basement		•	Pick Axes
	(4) Flushing materials, quarts	Fogger only		(2)	G.I. folding hand sho
	(4) Irritant smoke, quarts			(30)	Grappling hooks with and snap swivel
	Police passes, Restricted Emergency Pass	, Emergency Room, Basement		(13)	Snap swivels, in box
	There should be 15 stretchers at all fire			(4)	Blankets
	 All personnel have gas masks 			(3)	Life jackets
D.	Emergency Materials			(1)	Length of pipe, appro
	Barricades	North Garage & Bumper Shop		(1)	Set of pole climbing
	Bomb Trailer	500 VanBuren, Basement		(5)	20' sections of nylon
	Emergency Lights	Bumper Shop			swivels each end
	Emergency Trailer	Bumper Shop		(1)	Pry bar
	Ford Tractor	Old Garage			
	23				

Bumper Shop Bumper Shop Lt. car, Patrol Impoundment lot Bumper Shop

•

ERGENCY TRAILER ARE WITH THE DISPATCHER

of Emergency Trailer

anks – Morse gas operated ric generator	Bumper Shop
E. gas operated water pump	11
section, 2 1/2" fire hose	**
e Civil Defense Emergency t Aid kit	11
t Air Pak	11
pel Entry Suit, fire suit	tł
pling hook bars	11
-up stretchers	11
Axes	11
folding hand shovels	11
ppling hooks with lift chain snap swivel	"
p swivels, in box	11
kets .	11
, jackets	11
th of pipe, approximately 4"	11
of pole climbing hooks	11
sections of nylon rope/snap els each end	"
bar	**

	(1)	Tire iron	Bumper Shop			
	(3)	Air Packs (l Patrol, 2 Lab, l Detectives)	11			
	(1)	Car loaded with sand bags	11			
	(44)	Containers, metal, 17 1/2 gallons for liquid	Basement, 204 W. 5th			
	(36)	Cracker cartons	11			
	(4)	Medical kits	"			
	(2)	Radiation Detection kits - CPV777-1, 1 in I.D. Room	"			
	(5)	Sanitation kits, portable	"			
	(3)	Lights, small with stands	Bumper Shop			
	(2)	Lights, medium	11			
	(1)	Light, large	11			
	Addi	tional Civil Defense supplies and 15	stretchers in basement of			
	Poli	ce Annex, 500 VanBuren				
F.	Weap	ons				
	(1)	Sub machine gun, Thompson 45 cal.	Property Room, Safe, Basement			
	(2)	Sub machine gun, U.Z.I. 9 MM cal.	n n			
	(2)	Riot guns, modeł #97, 12 guage	11 11			
	(1)	Rifle, Winchester, model #94-30-30	11 H			
	(1)	Rifle, Winchester, model #70-243 cal. 1-3x9 scope	Gun cabinet, men's room			
	(2)	Rifles, Colt AR-15, model #SP-1, 223 cal Semi-automatic	Wall safe			
	(2)	Riot guns, 12 guage	Dispatchers room			
	(3)	Riot guns, 12 guage	Gun cabinet, men's room			
	(17)	Revolvers, Smith & Wesson, 38 cal.	Basement, Property Room			
	(1)	Riot gun, 12 guage with rifle sights with grenade launcher	Wall safe			
	Riot	guns also in assigned vehicles and a	pproximately five (5) rounds			

.



- Weapons in TAC cars

- (2) Riot guns, 12 guage, rifle sights

. -

of ammo.

(1) Rifle, Winchester, model #70, 243 cal., equipped, 1-3x9 scope (2) Rifles, Winchester, model #70, 243 cal., equipped, 1-3x9 scope (4) Rifles, Colt AR-15, 223 cal. semi-automatic

			·
	de transformer en v ersen na 1. an de services de services		
	in dia mandri		
	e trans		
		POLICE DEPARTMENT V	EHICLES
		I. <u>Division Assignment</u>	
		A. <u>Administration</u>	
	and the second s	#5 Ass't Chief #19	#55 #59 Internal Affairs
		#26 Mayor #29 Chief	#62 Crime Prevention #63 Cl (P.R.)
		#40 Public Relations	#111
		TAC	
		#4 #18	#66 #69
		#22 #42	#70 #71
		#64 #65	#72
		B. Investigation	
		· · · · ·	#61 Vi.ce
		#2 #6 Vice #11	#78 #84
		#12 #15	∦85 Juvenile ∦87 Vice
		#39 Crime Scene (Van) #43	#99
		#47 Juvenile #48 Juvenile	#103 Vice
		#50	#104 Special Investigation #106 Special Investigation
		#51 Auto Theft	#110 Vice
		C. <u>Services</u>	
		<pre>#16 Services Division Comm. #24 P.U. for Garage</pre>	#56 Wrecker #60 B & W Bus
		#30 P.U Maintenance #45 P.U Dog Control	#68 Dodge Van, 10 passenger #82 Garage Van
		#46 P.U Dog Control #49 Desk Service	<pre>#107 Ford Van - Communications (LEAA)</pre>
		D. Uniform Division	
		Cycles	
		#25	#100
		#31 #32	#101 #102
		#52 #96 #97	#108 #109
		#97	
		27	
			۱ ۱

<i>#</i> 55	
#59	Internal Affairs
#62	Crime Prevention
#63	Cl (P.R.)
111	


#66	
#69	
#70	
#71	
#72	

#61	Vice	
#78		
#84		
#85	Juvenile	2
#87	Vice	
<i>#</i> 98		
<i>#</i> 99		
103	Vice	
104	Special	Investigation
106	Special	Investigation
110	Vice	

Uniform Division, cont'd


. .

∦1 ∦3 ∦7 ∦8 ∦9 ∦10	Unmarked	#58 #67 #73 #74 #75 #76	Unmarked
#13		#77	
#14	Unmarked	#79	Unmarked
#1.7		#80	
#20		#81	
#21		#82	
#23		#83	
#27		#86	
#28		#88	
#36		#89	
#37		<i>#</i> 90	
#38		#91	
#41	Unmarked	<i></i> #92	
#44		<i>#</i> 93	
#53		<i>#</i> 94	
#54		#95	
∦57	Unmarked	#105	



28

SECTION IV





The following procedures will be followed on report of bomb threats within the City of Topeka: A. The District Car will answer calls on reported bombs within their assigned area.

- case of a private building, the decision to evacuate will be made by the person in charge of the building.
- D. Bomb Technician will assist with the search of buildings on bomb or have been detonated.
- E. In cases of arson, the Bomb Technician will be notified.
- charge of the scene.
- G. Assigned officer will make out all reports.
- followed.

BOMB THREAT PROCEDURE

B. The Detective Division will answer calls of bomb threats at all of the parochial schools. When summoned, the Detective Division will also answer calls of bomb threats to all of the public schools. C. The District Car will answer assigned calls and determine whether areas should be evacuated and whether additional help is needed. In

threats during his regular duty hours by establishing a command post and be called during off duty hours if a bomb or explosives are located

F. When an explosive device is located, the Bomb Technician will be in

H. The Commander of the Uniform Division and Watch Commanders are responsible for monitoring calls and seeing that the necessary procedures are

36 Rev.

Ų

. .

The following procedures will be followed on report of bomb threats within the City of Topeka:

- their assigned area.
- any of the Topeka Schools.
- additional help is needed.
- necessary procedures are followed.


BOMB THREAT PROCEDURE

A. The District Car will answer calls on reported bombs within

B. The Detective Division will answer calls of bomb threats at

C. The District Car and Detectives will answer assigned calls and determine whether areas should be evacuated and whether

D. Sgt. Ross will assist with the search of buildings on bomb threats during his regular duty hours and be called during off duty hours if a bomb or explosives are located. E. The Commander of the Uniform Division and Watch Commanders are responsible for monitoring calls and seeing that the



































The following plan will be exercised during all fires, fire drills and bomb threats. The switchboard operator will notify all departments over the paging system that a fire drill is in effect and all employees are to leave the building. All employees will leave their areas as desginated below and go immediately to the area of 5th & VanBuren, (west side of the garage).

THE ELEVATOR WILL NOT BE USED DURING FIRE DRILLS!

board).

Officer's of the Day are as follows: Monday - Friday

- a. First Shift Major Hill
- b. Second Shift Capt. Johnson
- c. Third Shift Major Weinkauf
- Saturday & Sunday

not on duty.

- they will notify the Officer of the Day.
- all areas.

TOPEKA POLICE DEPARTMENT BUILDING EVACUATION PLAN

1. The Officer of the Day will be responsible to secure the building personnel, (with the exception of the Chief Dispatcher and switch-

Patrol Division - Ranking Officer, if assigned Officer of the Day is

2. Persons receiving bomb threats will notify the Detective Division and

3. The Officer of the Day will notify all departmental heads on duty or persons in charge of their section as the paging system does not reach

BUILDING EVACUATION PLAN

- 4. Upon receiving a bomb threat, each division will assign one person who is familiar with their area to check for suspicious items. DO NOT TOUCH SUSPICIOUS ITEMS, NOTIFY DETECTIVE DIVISION!
- 5. The Officer of the Day will make decisions to evacuate the building during the bomb threats and notify the switchboard operator to page if evacuation is to take place.
- 6. Upon evacuation of the building, the Officer of the Day will assign an Officer within view of each entrance of the building.
- 7. The Officer of the Day will assign an Officer to check all public areas. All employees will go to the west side of the garage, 5th & VanBuren and will remain in this area until the all clear is given by the Officer of the Day.

lst Floor

The following will exit by the east door:

Court

The following will exit through the front door:

Chief's Office

Assistance Chief's Office

Patrol Office

Traffic Office

Traffic Violations Office

The following will exit down the back stairs and out the back door: Records

Identification

Data Processing

BUILDING EVACUATION PLAN Auto Theft

Detective Division

Narcotics

Conference Room Juvenile Division Vice/Intelligence The following will exit out the back door: Radio Room and Teletype Switchboard

Police Annex Building Evacuation:

- ceed to the northwest corner of 5th & VanBuren.
- to the northwest corner of 5th & VanBuren.

Prisoners will be taken down the rear center stairs of the main police building and out the back door by the Desk Sergeant and/or Jailer. Prisoners will be transported by bus to the County Jail, or confined to the bus until the all clear is given.

The following will exit down the center stairs and out the front door:

1. All first floor personnel will exit through the west front door and proceed to the northwest corner of 5th & VanBuren.

2. All second floor personnel will exit through the north door and pro-

3. All personnel located in the basement will exit through the north door and proceed to the northwest corner of 5th & VanBuren. 4. Garage personnel will exit through the west garage door and proceed









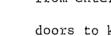


























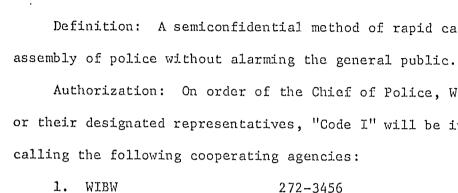
When ever the need for building security is established, all police property will be secured. The protection of properties and equipment is the responsibility of the Watch Commander and it will be his duty to assign sufficient personnel to perform this task. 1. One (1) officer may be placed on the roof of the main building. 2. One (1) officer to protect the police annex and garage.

3. One (1) officer to protect the properties directly west of the main building.

Only one door on the main building and annex will be used for public traffic, all others will be locked. This should keep unwanted persons from entering the building. An officer should be assigned to the unlocked doors to keep unwanted persons from wandering through the police buildings.

BUILDING SECURITY

i i



2. KEWI

ા માર્ગ્સ છે

ត្ត ដី

- 3. WREN
- 4. KTOP/KTSB

Department.

Verification should be made by having the agency call back to police headquarters on 354-9551 ext. 300 to verify that a Code I does exist and to authenticate the call. Broadcast: Radio station personnel are asked to repeat the following broadcast verbatim between records or commercials as their log permits for a period of 15 minutes, no other comment need be made by the announcer because all police personnel will recognize this message. Message: "Radio or TV Station (" "), a Code I does exist."

To implement a Code I, the Watch Commander may assign additional help to call personnel.

If a Code I is implemented during the night, it will be necessary to utilize a telephone procedure.

CODE I

Definition: A semiconfidential method of rapid call back and

Authorization: On order of the Chief of Police, Watch Commander or their designated representatives, "Code I" will be initiated by

272-3456

272-2122

232-0505

234-3444

Procedure: The person calling will identify himself and request the cooperating agency to initiate "Code I" for the Topeka Police

All personnel who are informed of a Code I, either by radio, TV, or phone will immediately report to headquarters as soon and as safely as possible.

All personnel who are notified of a Code I will report to the Roll Call room of the Police Annex where they will remain until assigned or released.

A current list of phone numbers will be kept by all divisions of their personnel and all personnel will advise their immediate supervisor of any change in their phone numbers.

.

TOPEKA POLICE DEPARTMENT

POLICE DISPATCHER WILL TAKE THE FOR A TORNADO WARNING OR ATOMIC ATTACK

REMOVE COVER FROM SIREN BUTTONS AND SIRENS - If sirens do not sound (ma call Shawnee County Sheriff's Offic (354-1992 or Hot Line) and have the them.

BROADCAST TO THE CARS THAT THE SIRE SOUNDING

ACTIVATE PLECTRON AND MAKE THE ANNO ON BOTH THE MUSAD AND PLECTRON SYST THE SAME TIME

CALL THE OFFICER OF THE DAY IN CHAI THE SHIFT AND HAVE HIM ASSIGN SOME ASSIST THE RADIO ROOM

MAKE AN ANNOUNCEMENT ON THE HOT LIN THE SIRENS HAVE SOUNDED AND THE REA

CALL THE BOARD OF EDUCATION

NOTIFY ONE MEMBER OF THE CIVIL DEFI

NOTE: DO NOT SOUND THE SIREN FOR ALL CLEAR (All clear announcements are given by local radio stations)

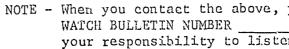
DATE

CHECK LIST

INITIALS REMARKS D SOUND THE alfunction) ce, em sound ENS ARE OUNCEMENT TEMS AT RGE OF ONE TO NE THAT ASON FOR IT ENSE STAFF	LI.OWING	STEPS	WHEN	THE	SIRENS	ARE	SOUNDED	FOR	EITHER
alfunction) ce, em sound ENS ARE OUNCEMENT TEMS AT RGE OF ONE TO NE THAT ASON FOR IT			INI	FIALS	s rem	ARKS			- o minimum of sectors in strains a strains (app)
OUNCEMENT TEMS AT RGE OF ONE TO NE THAT ASON FOR IT	alfuncti ce,	.on)					anna ga a tha a' fhàin a tha ann an	(a) (1 ,0) (a)	
TEMS AT RGE OF ONE TO NE THAT ASON FOR IT	ENS ARE		, 	- 7 (1999) (1999) (19	an fra and Ninda Stranovan Anna an		, gana an	, aan ahaa ay ahaa dhara	ingentime de la filo de la constant
ONE TO NE THAT ASON FOR IT		٩T			anga ta galapa da Tar Anga da Anga da Kananga ya ga				n da da antina di successi da antina da a
ASON FOR IT						91893 (F. 1999)	anna air anna ann an Anna an Anna an		, La devide francé de la devide d
ENSE STAFF		R IT			aranga, ang mang dini pang sang sang sang sang sang sang sang s		, waara aha galama (galama) galama		1999
	ENSE STA	AFF							
									al ba di la fa fa

CI
POLICE DISPATCHER WILL NOTIFY THE FOI
· Special and Emergency procedures for
AGNECY OR PERSON
ALL CARS
OFFICER IN CHARGE OF TRAFFIC
OFFICER IN CHARGE OF PATROL OFFICER IN CHARGE OF DETECTIVES
OFFICER IN CHARGE OF IMPLECTIVES
OFFICER IN CHARGE OF SERVICES
If no one in an data water the
If no one is on duty, notify the Department Head listed below
Major D. Mallory Capt. E. Bozarth
Capt. E. Bozarth
Major R. Hill or Capt. J. Zimmerman*
Major W. Kearney
Fire Department
Chief of Police (Freel)
Asst. Chief of Police
Lt. J. Winkenwader
If away call Joe Frazier
Sgt. B. Damron
Lt. Shinn
Capt. L. Dreher
Mayor's Office
Home (Car 98)
Board of Education
board of Eddeation
(After hours or nights)
Dr. Bolton
If no answer
Shawnee County Medical Association
Civil Defense Office or one of the
following Bob Jones, 2732 Ohio
TOD OVIED'S CLOC OUTO

Day
Night



* Capt. Zimmerman is alternate to Major Hill.



7 1


1



TELEPHONE	INITIALS	REMARKS	a koʻmo boshin ma'la
in fan Ministerium, Brenning, projek, affinsk sjon af Spreken kan forske singer fan sterikter sjon fan sterikte		na martina a la superior de	ą, 4 da 8 e • • 4 k .e
			an de la resta retaine de la
			dente destas sua
		and and the state of the state	
ور و به و دور و به این اور و این از این و این		perfektione kannel den 1729, 50.000-indektionen - der ein	որըն անան է համան հենն
		anto y channa a de a canta de constante da canta de la constante de la constante de la constante de la constant	
			and a set of the
232-5658		an - Sanata Sanata ang sanata sa sa sa sa sa sa	مهدينة فترتها
232-9127		n dan menangkakan terdirikan dari kerangkan dari kerangkan dari kerangkan dari kerangkan dari kerangkan dari ke	
265-4880 233-7192		ninitaniaa waxaanii Palio nikana aanoo	1 augu 144 anna an Anna an
234-0185		ng paganga nang alam, ng bilan a pagangan	Conflict according accord
Radio Hot Line	-	nivera e nano na spilladi silikinang da s	ande in Andreas van Heisen andere state
or 354-9514			
266-6638			general and an end of all states
234-3094	- Charles and the second	an a	antes catholica de
272-6638	an a	a na hann ann an gu ann an hann an gu agus tha chuirt ann bha 17 Me chuir ann bha	n na - 1999 Millionadol al An
272-1625			
272-0058			
232-4798			
266-7991			
235-6566 (pvt.)			
272-9392			
(Unlisted home)		ł	
272-7636	{	}	
(Listed home) 257-0001			naka 1 dan Jawa Jawa Ma
357-0351			
266-4067			
601 or 602	l.		
on radio			
234-5668			-
Hot Line or	·]		
234-5555			
234-0990			
272-0996			
232-3358			
235-5341			
235-5405			

44

.

















Major Russell Hill Lt. Robert Lower Major Dan Mallory Capt. Larry Dreher Lt. Larry Shinn Capt. John Winkenwader Sgt. Jim Craig Sgt. Ray Lacey





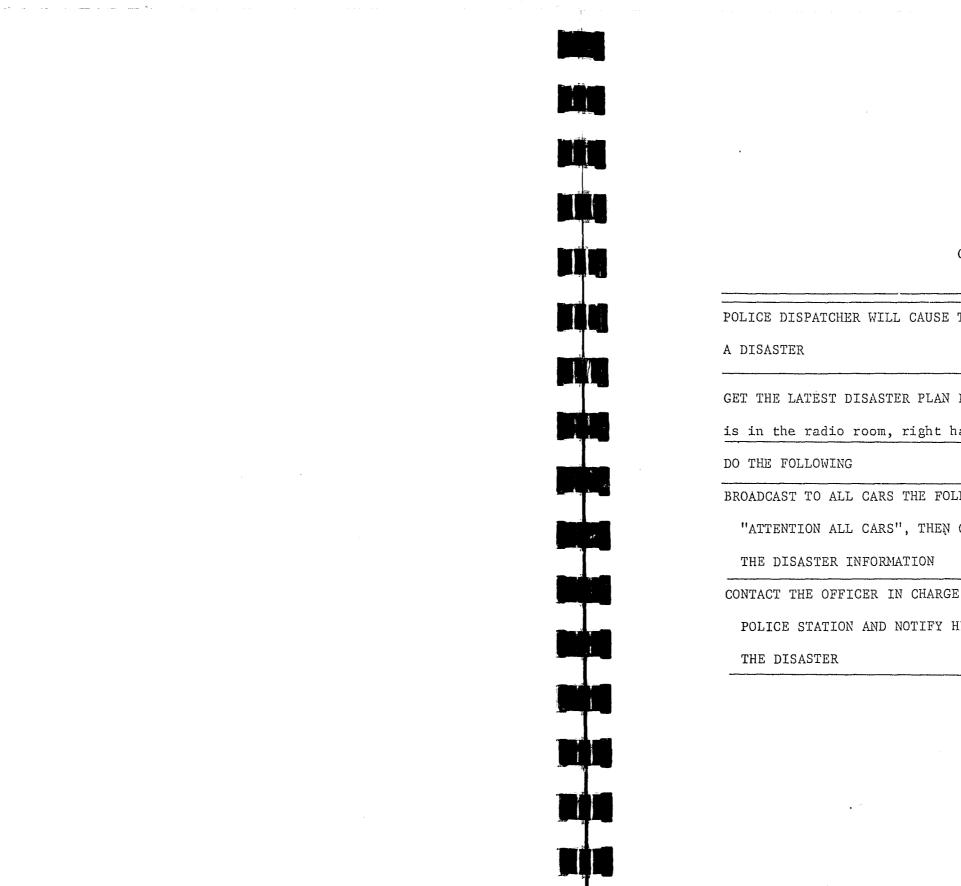


CALL BACK IMMEDIATELY - CODE I OR PARTIAL CODE I

Chief James Freel

Major Floyd Ginder

266-9231	Unit	77
234-3094	Unit	31
266-4880	Unit	74
357-7147	Unit	60
232-5658	Unit	1.21
266-7991	Unit	89
232-4798		
272-6638		
671-2415	Unit	28
272-2681	Unit	38



Enclosure #3

Page 4

Date

CHECK LIST

POLICE DISPATCHER WILL CAUSE THE FOLLOWING TO BE NOTIFIED IN THE EVENT OF

GET THE LATEST DISASTER PLAN FROM THE CENTER DESK & HAVE IT HANDY (This

is in the radio room, right hand drawer of supervisors desk).

	INITIALS	REMARKS
LLOWING:		
GIVE		
E OF THE		
HIM OF		
	l	

POLICE DISPATCHER WILL	CAUSE T
DISASTER	
AGENCY OR PERSON	TELE
OFFICER IN CHARGE	On t head
CHIEF FREEL	266-
MAJOR GINDER	234-
SGT. DAMRON	272-
MAJOR HILL	266-
CAPT. DREHER	266-
MAYOR Officer Home	235- 272-
LT. SHINN	2 32-
FIRE DEPARTMENT	Hot 354-
HIGHWAY PATROL	Hot 296-
SHERIFF'S OFFICE	Hot 354-
FORBES AFB	Hot,
CIVIL DEFENSE	Hot Home
STORMONT VAIL HOSPITAL	234-
ST. FRANCIS HOSPITAL	2 35 -
RED CROSS Mr. SOUTHALL	234- 357-
SALVATION ARMY MAJOR TEKAUTZ	233- 232-
and the second	

•

Enclsoure	≥ ∦3
-----------	------


.

Page 5

Date__

THE FOLLOWING TO BE NOTIFIED IN THE EVENT OF A

EPHONE	NO.	INITIALS	REMARKS
:he ai lquart			
-9231			
-3094			
-0058			۵۰۰۵ پیلوند کا اور پیلو در میکند (۵۰ کا ۱۹۵۵ پیلو ۲۰۵۰ میلی در ۲۰۰ میلی در ۲۰۰ میلی در ۲۰۰ میلی در ۲۰۰ میلی در
-4880			
-7991			
-6566 -9392			
-4798			
Line -9514	or		
Line -2397	or		
Line -1040	or		
Line			
Line Phon			
-9961			
-8411			
-0568 -0138	or		
-9468 -3211	or		



In the event of an emergency, the Watch Commander will immediately notify the personnel at the heliport. If the helicopter is not being manned at that time, the Watch Commander will contact the commander of the helicopter section.

Capt. Donald B. Henderson Lt. Ross Riggs Cpl. Marc Hood Ptlm. Kenneth Bina

Ptlm. Duane Mellenbruch Ptlm. Robert W. Hicks

The helicopter section, upon notification will increase security measures on the helicopter, appraise themselves of all available information pertaining to the emergency and if practical, get in the air. If the emergency is of a civil disorder nature, the crew will advise the staff of any fires, congregation of people, direction of travel of any groups or groups of vehicles. In general, the helicopter crew will keep the staff advised of any unusual activities they observe. During a civil disturbance, the crew will have the dual controls installed and keep the fuel tank topped off.

staff of:

- 1. The size and scope
- 2. Extent of damage
- 3. Estimate of dead or injured, if possible
- Crowd control problems 4.
- 5. Other related information

HELICOPTER EMERGENCY PLAN

733 Kellam	234-2880
1711 McAlister	272-6630
Box 192, Meriden	484-3700
5720 N.E. Whiteside Dr.	286-0040
1174 Wayne	234-5881
223 E. 34th	266-8640

If the emergency is of a disaster nature, the crew will advise the

:

- taken:
 - - Guards.

PROCEDURE FOR REQUESTING ASSISTANCE FROM OUTSIDE AGENCIES

I. In the event of an emergency wherein local resources are inadequate to handle the full scope of the problems, the following steps will be

A. The Chief of Police will notify the Mayor or next in line on the City Commission, and advise them of the situation. 1. The Mayor will request the Governor or State Adjutant General for the use of National Guard Troops. a. Request must be written or by telegraph b. Should the situation so indicate, telephone requests may be made and followed by written confirmation. 2. The Mayor will stipulate in his request that the troops be armed and have the authority to use live ammunition. 3. When the Governor approves the City Government's request for National Guard Troops, the Adjutant General will order out the

> a. Commanders of National Guard Units will retain command of their units but will cooperate with civilian authorities.

TOPEKA POLICE DEPARTMENT 425 Jackson Topuka, Kausas 06604 ____

ē.

.....

y can bere

.

RESEARCH and PLANNING

CPT ROBERT HEINKAUF LT HARRY COX SGT ORIE WALL

END

۰.