
### If you have issues viewing or accessing this file contact us at NCJRS.gov.

### THE SIXTEENTH BIENNIAL REPORT of the JUDICIAL COUNCIL of THE STATE OF NEW HAMPSHIRE

Established by RSA 494



December 31, 1976



## NCJRS

JAN 0 9 1978

# THE ACQUISITIONS SIXTEENTH BIENNIAL REPORT

### of the JUDICIAL COUNCIL

 $\bigcirc$ 

### THE STATE OF NEW HAMPSHIRE

oţ

Established by RSA 494

((



December 31, 1976

#### THE JUDICIAL COUNCIL OF THE STATE OF NEW HAMPSHIRE

William W. Treat, Esq. Member of the Bar Chairman of the Council Box 498, Hampton

George W. Walker, Esq. Vice Chairman of the Council () Member of the Bar No. Main Street, Wolfeboro

Hon. William W. Keller Chief Justice, Superior Court 613 Main Street, Laconia

David Souter, Esq. Attorney General State House Annex, Concord

Bradley Kidder, Esq. Member of the Bar 149 Opechee Street, Laconia

Hon. J. Colin Lizotte District Court Justice Milford District Court, Milford

James J. Barry, Jr., Esq. Member of the Bar 1087 Elm Street Manchester

Paul B. Urion, Esq. Member of the Bar 69 So. Main Street Rochester

Robert L. Chiesa, Esq. Vice President N.H. Bar Association 95 Market Street, Manchester Hon. Frank R. Kenison Chief Justice, Supreme Court Supreme Court Bldg., Concord

Hon. Donald W. Cushing Judge of Probate 10 Franklin Street Franklin

John B. Pendleton, Esq. President, N.H. Bar Association 9 Capitol Street, Concord

Henry Dowst, Esq. Clerk, Superior Court Court House, Concord

George E. Connell No. Amherst Road Bedford

John M. A. Rolli Member of the Bar 126 Main Street, Littleton

Samuel L. Hays, Esq. Secretary of the Judicial Council State House, Concord

#### TABLE OF CONTENTS

Introduction	1
Legislative Recommendations Adopted by the 1975 General Court	3
1975 Recommendations Killed in the House	4
Legislative Recommendations Adopted by the 1976 Special Session of the Legislature	4
Judicial Council Activities Standing Committees	5 5
Membership and Meetings	8
Law Enforcement Assistance Administration Activities	9
Reporting Period for Court Statistics	10
Graphs and Ten Year Charts of Statistics	11 11
1976 Special Session of the General Court	12
Reports of Council	13
Relative to Service of Process Relative to Establishing a District Criminal Appeals Court (1975 HB 711)	13 16
Permitting a Public Service as an Alternative Sentence for a Misdemeanor or a Violation(1975 HB 651)	19
Recodification of Probate Laws (1975 HB 900)	21
Relative to Crimes Occurring in the Course of Labor Difficulties (1975 HB 889)	25
Relating to Privileged Communications Between a Clergyman and His Parishioner (1975 HB 644)	26
Proposed Amendment to Search Warrant Statute	28
Relative to Supervision of Bail Bondsmen by the Insurance Commissioner (1975 SB 46)	30
Relative to Establishing a Full Time District Court System in New Hampshire (1975 SB 122)	32

K

© Computing the Number of Superior Court Justices (1975 SB 296 )	34
Allowing a Person to Apply for Annulment of a Record of Convictions and Sentence to Imprisonment Regardless of His Age When the Criminal Act was Committed (1975 HB 408)	35
Mandating that Certain Court Orders Require Execution and Recording of Deeds (SB 188)	35a
Rules of the District and Municipal Courts Adopted	36
Attorney Fees for Representing Indigent Defendants	36
Judicial Statistics	
Supreme Court, 1975 and 1976	37 38 39 42 44 45 60 66 70 76 80 87 90 92 93 95
1975 Salaries, District Courts	98 99
Ten Year Caseload Charts	
Probate Court	100 101 102 103 104 105 106 107

#### INTRODUCTION

#### William W. Treat, Chairman

It is a truism that the judicial process is uniquely resistant to change. Most of the matters that are brought before the Council for consideration involve proposed changes in our laws, either substantive or procedural. The Council does not look upon change as an inevitable blessing even when it is cloaked in such appealing terms as "judicial reform", "uniformity", etc. The work of the Judicial Council is not merely a syncretic exercise but involves a critical evaluation of many factors. Working within this attitude of constructive skepticism toward new proposals, many changes have occurred over the years -- for better or for worse.

A case in point is the changes in judicial salaries. The adequacy of judicial salaries was a matter of concern to the Council in its initial report in 1946. The salary of the Judge of the Manchester Municipal Court was \$2,400. Salaries of the Superior and Supreme Court Justices were established at \$7,000 in 1929, and in 1945 were "temporarily" increased to \$7,350. The Council concluded that the salaries established in 1929 were "no longer adequate" in 1946. As of June \$1, 1974, these salaries were approximately \$34,000 and on January 27, 1977, the Judicial Council recommended an increase of 15%.

While compensation levels are illustrative of the dramatic changes that have occurred since the beginning of the Council 32 years ago, they also indicate the persistence of some of the matters that come to the attention of the Council. In 1946 one-third of the Judicial Council report was devoted to an analysis and recommendations concerning the "Municipal and Justice Courts" in New Hampshire. During the intervening years and including the current year, the Council of first instance have received much of the attention of the Council.

Robert W. Upton, Esq., progenitor of the Judicial Council in New Hampshire, said in 1636 that he was confident that the Judicial Council would "contribute materially to the improvement of the administration of justice". An objective appraisal of the Council's work has to be assessed by others who are not members of the Council, but through the years the Council has studied hundreds of proposed acts and its recommendations have generally been well received by the General Court. If there was one duty mandated by the Legislature which has not been adequately fulfilled by the Council, it is the duty to make recommendations upon the Council's <u>own</u> motion for changes "in the law or in the rules, organization, operation or methods of conducting business of the Courts, or with respect to any other matter pertaining to the administration of justice". While the Council

1

Ŧ

Ъy

has generally confined its activity to responding to those matters submitted to it by the Legislature, it has not been ignorant of its duty to initiate change. To this end, a "Committee on Innovation" has been formed to initiate and pursue a more creative course.

The Sixteenth Biennial Report of the Judicial Council is a compilation of the work of the Council for the two years ending December 31, 1976, and is submitted herewith under RSA 494.4. The Report includes the recommendations of the Council on various matters that have come before it during the last two years. It does not attempt to summarize many other important activities of the Council, <u>e.g.</u>, the Council's continuing effort to involve members of the public in questions relating to the administration of justice, the appearances of Council members before committees of the General Courts, certain cooperative activities with the Bar Association, Administrative Committee of the District and Municipal Courts, and other activities in the field of judicial administration.

Vital to the successful fulfillment of the Council's mission is public participation. The Council encourages a broader participation by the public in matters within its purview and urges wider attendance by the public at Council meetings. It is important to the survival of the judicial system that the public is not only heard, but is provided a forum where it may be an active participant in the formulation of policy. The Council is that forum in New Hampshire. It must search out new ways to involve the public and reach out to our citizens.

The Judicial Council is mindful of its limitations and its obligation to be alert and responsive to the prayerful mandamus expressed by Mr. Upton in 1946, and welcomes suggestions and recommendations from members of the public, other departments of Government and the General Court.

> William W. Treat Chairman

December 31, 1976

#### LEGISLATIVE RECOMMENDATIONS ADOPTED BY THE 1975 GENERAL COURT

The Fifteenth Biennial Report of the Council listed twelve legislative recommendations to the 1975 General Court. The adopted recommendations appear in Laws of 1975 as follows:

- Chapter 258: To provide an allowance for support and maintenance of infant children of deceased persons; effective August 5, 1975
- Chapter 395: Relative to appeals from Probate Courts, effective January 1, 1976 (Adding RSA 567-A, repealing RSA 567, and making other changes in Revised Statutes Annotated made necessary by the new statute.

Chapter 267: To provide for a sentence review in criminal cases in Superior Court.

The Judicial Council made recommendations in support of the following, which failed to pass:

1975 Senate Bill 122, An Act to create a state district court system with full time judges, clerks and other personnel as state supported courts.

The Senate referred this bill to the Senate Judiciary Committee, along with a proposed amendment for phasing in full time district courts in certain counties, for interim study.

1975 House Bill 551, An Act relating to deprived and delinquent children and persons in need of supervision.

The House referred this bill to the House Judiciary Committee for interim study.

<u>1975 Senate Bill 296:</u> Relative to computing the number of Superior Court Justices.

The Senate referred this bill to the Senate Judiciary Committee for interim study.

The following bill was approved by the Judicial Council, passed the House and Senate, but was vetoed by the Governor.

<u>1975 House Bill 754</u>: Establishing a judicial selection commission to recommend at least three candidates for all judicial appointments. The Judicial Council in its Fifteenth Biennial Report had recommended establishing a commission to recommend three candidates for all judicial appointments, and such a bill was introduced into the Senate as Senate Bill 241. House Bill 754 was studied by the Judicial Council, resulting in a withdrawal of support for Senate Bill 241 and the full support of House Bill 754.

The Council recommended that no action be taken in respect to the following matters referred to it by the 1973 General Court:

1973 House Bill 971, Relative to the elements of the crimes of capital murder, non-capital murder and manslaughter to the penalties for the crime of murder. The Council noted that the 1974 Special Sessions (Laws 1974, c.34) had redrafted the homicide sections of the Criminal Code. The Council decided that no further action on its part was proper or necessary. The Council adopted no position on the issue of capital punishment.

1973 Senate Bill 8, Relative to limiting grand jury proceedings except in unusual circumstances. The Council decided that any action relating to the Grand Jury system was not needed, and concluded that the bill tended to weaken, rather than strengthen, the administration of criminal justice in this state.

1973 Senate Bill 59, Providing that no criminal penalty shall be imposed for failing to yield the right of way at an intersection. The Council recommended against enactment of this bill, believing that if the concept of the bill has merit, it should not be applied on a piecemeal basis. Thorough study of the Rules of the Road should be made to determine if and how much of the concept of the bill should be applied to other parts of the Traffic Code.

1973 Senate Bill 80, Providing for district court prosecutors for all criminal trials and probable cause hearings. The Council concluded that the proposed legislation represented an unnecessary and costly duplication of services and recommended against its passage.

#### 1975 RECOMMENDATIONS KILLED IN THE HOUSE

1975 House Bill 657, Providing for appointment of retired probate judges as judicial referees (1973 S.B. 52). The Judicial Council was of the opinion that a probate court judicial referee system would materially enhance the administration of justice in the probate courts, and recommended passage of the bill, with revisions noted in the Fifteenth Biennial Report. The House killed the bill.

#### LEGISLATIVE RECOMMENDATIONS ADOPTED BY THE 1976 SPECIAL SESSION OF THE LEGISLATURE

The Judicial Council had recommended in 1974 that if the full time district court bill did not pass, the district court clerks be authorized a salary minimum of 60% of the justice's salary, with discretion for the justice to raise the salary to 75%. Such a bill was not introduced in the 1975 session of the Legislature. The Special Session did consider this recommendation and by Laws 1976, Chapter 12, authorized a district court justice to establish a court clerk's salary, effective January 1, 1977 (Enacted in accordance with Article 44, Pt. II of N.H. Constitution, without signature of Governor.)

#### JUDICIAL COUNCIL ACTIVITIES 1975-1976

During 1975 the Council held meetings on January 20, April 21, September 12, October 24, and November 21. The 1975 Legislature referred various matters to the Judicial Council, and the Council studied some matters on its own motion. Those bills and matters, and the committees appointed to work on them, are as follows:

#### STANDING COMMITTEES

Committee on Innovations

Judge Kenison Judge Keller Mr. Walker Judge Treat Mr. Pendleton

Committee on Form and Style

Mr. Dowst Mr. Pendleton

ψ.

#### SPECIAL COMMITTEES

HB 408 Allowing a person to apply for annulment of a record of conviction and sentence to imprisonment regardless of his age when the criminal act was committed.

> Mr. Barry Judge Lichman Mr. Souter Mr. Urion

HB 491 (Chapter 436, Laws of 1975) establishing a special study committee to study the effects of the equal rights amendment upon the Revised Statutes Annotated.

"Judge Treat (Laws 1975, c. 436 specifies one member of Judicial Council)

7 (1997)

HB 644 Relative to privileged communications between a clergyman and his perishioner.

> 1992) 1992)

Judge Kenison Mr. Walker Mr. Kerrigan

Ø.

#### SPECIAL COMMITTEES (continued)

HB 651 Permitting a public service as an alternative sentence for a misdemeanor or a violation.

0

Mr. Souter Judge Kenison Mr. Pendleton

HB 711 Establishing a district criminal appeals court.

Judge Keller Judge O'Neil Mr. Dowst

ŵ

HB 889 Relative to crimes occurring in the course of labor difficulties.

Mr. Kidder Mr. Souter Mr. Kerrigan Mr. Urion

SB 46 Relative to supervision of bail bondsman by the insurance commissioner.

Judge O'Neil Mr. Barry Mr. Dowst

SB 188 Requiring the recordation in deed form of any court order transferring to real estate and the recording of a bill of sale for the transfer of taxable personal property with the registry of deeds.

> Mr. Walker Mr, Dowst Judge Treat

District Court Reform (SB 122, HB 958 and generally)

Judge O'Neil Mr. Pendleton Mr. Walker Mr. Barry Judge Keller

Recodification of Probate Laws (HB 900)

Mr. Kerrigan Judge Treat Judge Lichman

#### SPECIAL COMMITTEES (continued)

÷.

0

SB 296 Relative to computing the number of superior court justices

Mr. Kerrigan Judge Keller Mr. Walker

Committee to Study Costs of Service of Process (in Light of Laws 1975, c. 274) and Alternative Methods of Service

Mr. Walker Mr. Kerrigan Mr. Kidder Mr. Urion Mr. Dowst

#### SPECIAL COMMITTEE ON JUDICIAL CONDUCT

Mr. Kerrigan Mr. Walker Mr. Souter Mr. Barry Judge Kenison

N.B. Chairman of each committee is first person designated as member,

#### MEMBERSHIP AND MEETI GS

Frederic K. Upton, Esquire, was elected Chairman on September 12, 1975, to replace James L. Sullivan, Esquire, who had retired at the age of 70 on July 22, 1975. Chairman Upton appointed committees to study the various matters referred to the Judicial Council by the Legislature.

A public hearing was held on November 21, 1975, on all of the matters referred to the Judicial Council by the 1975 Legislature. The public and sponsors of the bill were invited to comment, and the response was good.

The vacancy in the office of Chairman caused by the end of the term of Frederic K. Upton, Esquire, was filled by the election of Joseph Kerrigan, Esquire, as Chairman, on January 16, 1976. William W. Treat, Esquire, was elected Vice-Chairman. At the end of Mr. Kerrigan's term as President of the Bar Association on June 19, 1976, he retired from the Council by the requirement of RSA 494:2. Vice Chairman William W. Treat, Esquire, became Chairman on Mr. Kerrigan's retirement. At the meeting of September 17, 1976, George Walker, Esquire, was elected Vice Chairman.

During 1976, the Council held meetings on January 16, March 19, April 23, June 18, August 18th, September 17th, and October 22nd. The Committees working on the bills referred to it by the Legislature, and on other matters, made their various reports at the meetings on March 19, April 23, June 18, August 18, September 17, and October 22, 1976.

New members since January 1, 1975, are: Attorney General David Souter, Bradley Kidder, Esq., Paul Urion, Esq., Mr. George E. Connell, John M.A. Rolli, Esq., John B. Pendleton, Esq., as Chairman of the New Hampshire Bar Association, Robert L. Chiesa, Esq., as a non-voting member by virtue of being President-Elect of the New Hampshire Bar Association, Hon. William J. O'Neil, as President of the New Hampshire District and Municipal Court Judges Association in 1975-76, Hon. Colin Lizotte as the President of the Judges Association in 1976-77.

8

(L'and

#### LAW ENFORCEMENT ASSISTANCE ADMINISTRATION ACTIVITIES

The Governor's Commission on Crime and Delinquency made grants to the judicial system during 1975/1976 as follows:

A grant for the continuing judicial education of district and municipal court justices provided for two educational seminars a year on judicial subjects. Conferences were held in June and November of 1975 and in June and December of 1976. This grant also enabled new judges to attend residence courses in judicial subjects given by judicial education institutions throughout the country.

An in-depth study of the legal representation of indigent defendants in the state was completed by the National Center for State Courts under a Crime Commission grant. This report will be the subject of study and implementation by a Bar Association committee and by others interested in this field.

A training program for the clerks of the district and municipal courts was started under a technical assistance project authorized under LEAA funding through the American University of Washington, D.C. The clerks went through this program to develop their own program of needs for training. A report suggesting a training program for the clerks was issued, printed, and distributed to the clerks and to the Administrative Committee of District and Municpal Courts. The Administrative Committee has resolved to implement the recommendations of this report and will support the programs suggested by this report to the fullest extent of the committee's authority.

Interns. The Judicial Council and the Administrative Committee of District and Municipal Courts received the support of two interns during the summer of 1975 and 1976, and one intern during the period of November, 1975, to June, 1976. The work of these interns added tremendously to the value of the work of the staff of the Judicial Council and the Administrative Committee of District and Municipal Courts.

#### The Supreme Court Court Systems Survey, Standards and Goals Development

On March 25, 1975, the Supreme Court was awarded a discretionary grant from the National Office of LEAA for the development of standards and goals for the judiciary of the state. On September 3, 1975, the Governor and Council approved a contract between the Supreme Court and the National Center for State Courts for the development of standards and goals in this state. An advisory committee was jointly selected by the Governor and the Chief Justice to advise the National Center in its work on this project.

The state was divided into six geographical regions, and members were selected to represent the citizens and the various groups in the criminal justice system for the development of these proposed standards and goals. A state-wide group was appointed to give its recommendations to the Supreme Court on the standards and goals to be selected for implementation.

#### LAW ENFORCEMENT ASSISTANCE ADMINISTRATION ACTIVITIES (Continued)

 $\bigcirc$ 

Com.

After two rounds of regional meetings, 19 areas were selected for work by task forces in specialized areas of interest. Task force membership was from the members of the regional groups. The task forces gave their recommendations on the various standards and goals of interest to that task force.

The National Center for State Courts issued its report of recommendations in December of 1976. The Supreme Court is scheduled to receive and act upon the report of the National Center in February, 1977. Implementation of the recommendations will be made by Supreme Court rule, where possible; legislation respecting the other recommendations will be introduced in the 1977 session of the Legislature if legislation is necessary.

#### REPORTING PERIOD FOR COURT STATISTICS

The reporting periods for statistics for the courts were made uniform by requiring that all courts submit their statistics for the period August 1 to July 31st of the following year. The statistics reported in the tables and charts of this report reflect both the transition period and the new periods of reporting.

#### GRAPHS AND TEN YEAR CHARTS OF STATISTICS

Graphs and charts showing the ten year summary of case loads in the courts have been included as a feature of these reports to add depth of information not available in a two-year report.

The reporting periods for the various courts are for the same period in all courts as voted by the Judicial Council in 1974. The reporting dates are now uniform throughout the court system, and make correlation of court loads in the courts easier.

#### CAUTION:

しいしいに見ていたという

The figures used in the tables, graphs, and charts printed in this report are compiled from statistics gathered from 88 different sources in each year. In some cases the figures do not reconcile with other figures of the same year or with previous year's reports. The differences are not significantly large nor are they cumulative. The figures seem to be reliable enough to show significant trends in caseload volume.

#### EDITORIAL COMMENT:

Cold figures seem inadequate to represent the total work done by a court. In recognition of the unsung worthiness of those people in all the courts who work the typewriters, file the papers, prepare the calendars, and complete the dockets, the editor of this report states for the record that he believes that the unflagging response of these persons to the demands of justice in its work clothes is what keeps the judicial system from falling apart.

#### 1976 SPECIAL SESSION OF THE GENERAL COURT

The General Court met in special session from December 30, 1975, to June 10, 1976. The Special Session acted upon and passed laws affecting the administration of justice, and which were approved by the Governor as follows:

Laws 1976, Ch. 12, allowing a district court justice to establish the court clerk's salary. (Noted above as supported by the Judicial Council.)

Laws 1976, Ch. 22, giving the superior court injunction power over certain motor carrier activities (The Council took no position on this bill)

Laws, 1976, Ch. 25, to give one additional alternative for the superior court sentence review division. (The Council took no position on this bill.

ĮĮ.

Y

 $\langle \cdot \rangle$ 

Q

امن

#### REPORTS OF COUNCIL

The following reports are the work of the committees assigned to study and report on the matters referred to the Council or studied on its own motion. The Council approved all of the reports as they are printed.

#### RELATIVE TO SERVICE OF PROCESS

Recommended

As any private litigant or practicing attorney knows, <u>Sniadach</u> v. <u>Family Finance Corp</u>. and its progeny, in addition to complicating the procedure of the law, has greatly added to the expense of subjecting a defendant and his assets to the process of the courts. (See <u>Sniadach v. Family Finance Corp</u>., 395 US 337 (1969) and Fuentes v. Sheven, 407US67, 32LEd2d 556, 570 (1972)

Typically, in place of the earlier combined single form writ of attachment and summons, it is common under the recently enacted RSA 511-A for three or more separate forms to be served on a defendant: a notice of request for attachment, a writ of summons and, if granted by the court, a writ of attachment. Since in the usual case attachments are permitted only after a preliminary hearing by the court, and RSA 510:2-a requires that "all writs and other processes shall at the time that they are served upon the defendant indicate on such writ or process the time, place, and mode of service made upon the defendant, and shall further indicate any attachments made upon the property of the defendant....", it is usual that repetitious services have to be made at different dates and times upon the same defendant.

Note should be taken of the inefficient use of manpower involved in a deputy sheriff handcarrying a piece of paper to a defendant, or leaving a copy of a writ or other process in the door of a residence as an "abode service" when the defendant cannot be physically located. In addition to the inefficiency, "the fees become disproportionately burdensome to private litigants. RSA 104:31 presently sets the fees of a sheriff at \$3.00 for writs, except writs of attachment with a petition or a writ of summons with a petition are \$10.00, other process or petitions are \$6.00, service on a register of deeds \$6.00, copies of writ \$1.00, and mileage for "actual travel to serve any writ, notice or process 25¢ a mile from the place of service to the residence of the officer. ("Waiting time" may also be billed at \$7.50 an hour in addition to other fees specified. RSA 104:31 X)

Consequently, the cost of summonsing a defendant before the court and making a simple real estate attachment can easily exceed a minimum of \$30.00 in fees. If there is more than one defendant or multiple trustee attachments, the cost can easily triple or quadruple. In one case reported to the Council, fees for service of process with supplementary attachments in a divorce action amounted to \$300.00 The time has long since come when alternative methods of service of process should be more fully permitted and utilized. The normal business world every day transfers millions of dollars worth of securities, drafts, and valuable documents by mail. Once the defendant is before the court, our procedure permits answers, counterclaims, motions to dismiss or for summary judgment, the non-receipt of which or the failure to respond could work Draconian forfeitures, to simply be mailed to the opposing party. (Cf. <u>Timberlane y</u>. <u>Grompton</u>, 114 NH 315, decided October 31, 1975, denying an appeal for failure to timely pay transfer costs although the Supreme Court stated it believed the failure of plaintiff's attorney to file, who claimed not to have received notice mailed from the Clerk's office, was due to accident or misfortune.)

Subpoenas may be served by any justice of the peace, RSA 516:3. Notices to vacate may be served by "any person", RSA 540:5.

It has long been the law in New Hampshire that service of process in particular situations may be made by registered or certified mail, return receipt requested. A partial listing would include the following statutes:

RSA 264:2 Non-resident motor vehicle operator	
RSA 281:38 Notice of hearing: workmen's compensation	
RSA 282:12 (K) Service of process under unemployment compansari	.on
RSA 300:12 (d) Foreign corporations: "Mail postage prepaid"	
RSA 418:18 Service of process under Fraternal Benefit Socie	ties
RSA 422-A:18(b) Service of process, Aeronautics	
RSA 422-C:7 Notice of sale, Aeronautics	
RSA 510:4 II Service of process, non-resident defendant	
RSA 510:8 & RSA 514:3 Other notice	

K

Recently the Legislature provided for service in replevin actions to be "by personal service or certified mail, return receipt requested, or in such other manner as the court shall determine." RSA 536-A:3, eff.Aug.29, 1973

More recently still, the Legislature has sought to deal with this problem by providing in RSA 511-A:5 that an attachment order of the court "may be <u>filed</u> with the register of deeds, town or city clerk, secretary of state or wherever notice is required to perfect attachments, by the <u>plaintiff or his attorney</u> without further notice to the defendant." (1975 Session Laws, Ch. 428:1)

Therefore, to bring the general service of process procedures into line with present day reality, it is recommended that the following amendment be enacted to RSA 510:2 by adding thereto the following sentence:

"Notwithstanding anything to the contrary contained heretofore or in other statutes, all writs and other process (but excluding restraining orders or specific process by which property is taken into actual physical custody or levied upon pursuant to execution by a sheriff) may be served upon any party, trustee or recording officer, in lieu of other forms prescribed by law, by registered or certified mail, return receipt requested. The affidavit of a party or counsel filed in court with the return of said process, and signed return receipt affixed thereto, is sufficient evidence of compliance with the requirements of service. In cases of default, if it appears no actual service was made on the defendant under this section, the court may order any additional notice it believes appropriate under RSA 514:3."

63

ó

#### RELATIVE TO ESTABLISHING A DISTRICT CRIMINAL APPEALS COURT

#### HOUSE BILL 711

#### Bill Not Recommended for Passage

This bill would establish a District Criminal Appeals Court for each County in the State, with exclusive jurisdiction to hear and try all appeals of persons sentenced by a District or Municipal Court for a misdemeanor or for any offense for which a person may be imprisoned, and would afford trials by six member juries.

This bill appears intended to alleviate congestion in the Superior Court, to assure a prompt disposition of criminal appeals, and to lessen the need for plea bargaining by County Attorneys in order to dispose of appeals.

Examination of recent statistics show that these are worthwhile objectives. For the year ending July 31, 1975, there were 2185 criminal appeals entered in the Superior Court, as compared to 538 for the year ending July 31, 1966. During this ten-year period, the Court disposed of more appeals each succeeding year, except one. Nevertheless, the backlog of criminal appeal cases pending at the end of the year increased from 218 in 1966 to 1921 in 1975. This increase, many of which are complaints for Driving While Intoxicated, has resulted in delays, absence or unavailability of witnesses, and foggy memories. Accordingly, the criminal justice system in these cases has functioned in less than a satisfactory manner.

Although reform is needed to expedite the disposition of criminal appeals, the Council believes that passage of House Bill 711 is not the answer to these problems. The Council believes that worse problems would be created than presently exist, and a great many unnecessary expenses would be incurred. Although well-intended, this bill fails to give due consideration to all the consequences of creating a new court level.

Under the proposed bill, for example, it would be necessary to coordinate the scheduling of cases with the availability of prosecutors, defense lawyers, judges, and courtrooms. This would result in a complicated scheduling problem, since the District Court judges who would be sitting, and the courtrooms which would be used, would only be available to a limited extent, and not necessarily at the same times. It would frequently be necessary to transport jurors from their meeting place to the courtroom where the particular case is being tried, to keep records of their time and mileage, and certify their accounts for payment by the county. If, for instance, four appeals from four different District Courts are scheduled for trial on a certain day at a certain courtroom, there would be four District Court clerks present, and their activities would have to be coordinated. These are matters which prob bly could be solved, but it would require, at the very least, a full-time administrator, or appeals court clerks with secretarial help and proper facilities.

If District Appeals Courts are established, it would be necessary in counties such as Hillsborough and Rockingham, to provide the County Attorneys with additional assistants, since, with their present limited complement of help, they already have a full schedule with felony cases alone. Also, it would be necessary to hire more court stenographers, and furnish them with offices, typewriters, and equipment. The bill makes no provision for these or other similar expenses.

The bill provides that fines shall be paid to the Clerk of the District Court from which the appeal was taken, and by him disposed of as provided by RSA 502-A:8. Thus District Court A, with few appeals, might be required to furnish its courtroom for the trial of a substantial number of appeals, without receiving compensation, other than a few fines, whereas District Court B, with many appeals, might not be required to furnish its courtroom for any appreciable number of appeals, because of limitations on availability, yet it would probably receive a substantial number of fines. Further, the counties, although required to furnish, and pay for, jurors, bailiffs, stenographers, prosecutors, and, in some instances, courtrooms, would not share in the fines. There is also a provision under which a full-time clerk or judge for a District Court would be paid \$50.00 or \$150, respectively, for each day or part of a day, that he appears at the trial of an appeal, in addition to his regular salary.

A survey has been made in Hillsborough and Rockingham Counties, in connection with the study of this bill, to determine the probable availability of District Court judges and courtrooms, for the trial of appeals, with juries, if the bill were to be enacted. Although the survey showed that there would probably be sufficient District Court judges available in Hillsborough County, it also showed that in Rockingham County there would only be sufficient judges available to have trials in appeal cases 10-11 days a month, as compared to 31 days a month in Hillsborough County. Although the survey showed that there would probably be sufficient courtrooms available in each of these two counties, most of those available would be in the outlying towns, which would involve considerable transportation of jurors. All information acquired from the survey will be furnished to the General Court, on request.

0

Hillsborough and Rockingham Countles were surveyed, since they process greater numbers of criminal cases than the other counties. It is questionable if a District Criminal Appeals Court would serve any useful purpose in such counties as Coos, which has 12 criminal appeals ending in Superior Court on July 31, 1975, or Carroll, which had only

÷

For all these reasons, the problems created by the appeal of criminal cases to the Superior Court could be more efficiently and economically solved by methods other than House Bill 711. For example, the General Court has also referred to the Judicial Council Senate Bill 296, which would lower from 60,000 to 55,000 the population figure. required for the appointment of a Superior Court judge; the Council is recommending passage of this bill, and, if passed, it would under the available figures of the present population provide an additional judge to the Superior Court, and would help appreciably to alleviate congestion in Superior Courts caused by criminal appeals from District Courts. A second alternative to a District Criminal Appeals Court would be to have appeals for Driving While Intoxicated (first offense) tried by a Superior Court judge, rather than a jury. Since these cases make up the largest category of appeals, it is felt that having judges, instead of juries, hear such appeals, would substantially lower the number of such appeals, eliminate the expense of juries, bring about faster dispositions, and lend itself to more uniform findings than exist presently in jury verdicts from one county to another. In order to effectuate this second alternative and eliminate the need for a jury trial in such cases, it would be necessary to lower the maximum imprisonment penalty for Driving While Intoxicated, first offense, from one year to six months, which was the maximum prior to an amendment in 1973. Further, it would be desirable to obtain from the Supreme Court of New Hampshire an opinion of the constitutionality of any such proposed bill; it is to be noted that the general practice in District Courts is to impose a fine and revocation of license, but no actual imprisonment, for the crime of Driving While Intoxicated (first offense).

In summary, although the Council considers the objectives of House Bill 711 to be meritorious, it recommends against passage, and it further recommends that the objectives of this bill be pursued by one of the althernative methods suggested.

#### PERMITTING A PUBLIC SERVICE AS AN ALTERNATIVE SENTENCE FOR A MISDEMEANOR OR A VIOLATION

#### HOUSE BILL 651 (1975)

#### Recommended with Amendment

The bill would amend RSA 651:2, VI to provide that in violation and misdemeanor cases the Court may discharge a person subject to the condition that "he perform public service for the city or town in which the offense occurred under the supervision of an elected or appointed official of such city or town." The notion that some sort of affirmative action is appropriate as a sentence to make the punishment fit the crime has already been embodied in RSA 163-B:4 (supp) providing that in sentencing violators of the prohibition of unauthorized littering, the Court in its "sound discretion" may direct the defendant to clear certain specified premises of "any and all litter deposited thereon by anyone prior to the date of execution of sentence." The Judicial Council believes such sentences may be appropriate and desirable in other instances, though it believes HB 651 is overly broad in its present form in the following respects, and may not be necessary to achieve the desirable results.

First, the present bill would apply to all violations and misdemeanors. It appears to the Council that some violations, at least, would not normally merit the burdens which required public service would place on a violator. It does not appear that a simple stop sign violation, for example, would normally justify imposition of such a condition.

Second, with respect to violations or misdemeanors serious enough to justify such a service condition, there ought to be some relationship between the service ordered and the nature of the infraction if unfairness in sentencing and infractions of Article 18th of Part 1 of the New Hampshire Constitution are to be avoided.

These considerations suggest to the Council that it would be wise to specify the particular infractions that could appropriately carry public service penalties. The need for this bill will depend on the offenses so selected. If, for example, only offenses involving damage to public property were selected to carry potential service penalties, the objective could be realized under the present provision of RSA 651:2,VI which expressly recognizes that conditions may involve "reparation" to the victim. If a broader class of offenses were selected, then any bill should articulate standards confining sentencing courts to 6 dering service with some reasonable relationship to the nature of the offending conduct and confining the extent of the service to be proportional to the offending conduct. The Council, for example, is of the opinion that a new paragraph

#### RSA 651:2, VI-a would be an appropriate enactment:

Ð

 $\Omega$ 

 $d \leq 1$ 

" A person convicted of a violation of RSA 634:2 or of RSA 644:3 may be required as a condition of discharge under subsection VI to perform not more than fifty hours of public service under the supervision of an elected or appointed official of the city or town in which the offense occurred, such service being of a sort that in the opinion of the court will foster respect for those interests violated by the defendant's conduct."

-section -

#### RECODIFICATION OF PROBATE LAWS

#### HOUSE BILL 900

The Judicial Council recommends adoption of House Bill 900 with suggested amendments. A copy of the proposed legislation is attached to this report on which the suggested amendments have been noted and the reasons are set forth below.

We have no quarrel with the stated purposes of simplifying and clarifying Probate Law in New Hampshire and of speeding up the judicial procedure with which weagree. We are, however, fortunate that both the law and procedure in our state are not beset by complications, expense and delays which are prevelant in some other states. This is not to say that we should be satisfied or that there is no need for improvement. We believe that House Bill 900 incorporates several provisions of the Uniform Probate Code which are well worth considering. Some of the provisions are declaratory of present law or procedure, but this should not be a reason for opposing the inclusion of such provisions.

The Uniform Probate Code has certain provisions which are quite controversial and while they may have merit, it would be better not to jeopardize the enactment of House Bill 900 by their inclusion at this time. If there is sufficient support at a later date, they could then be proposed. We have particular reference to the concept of the surviving spouse's share of the "augmented estate", information administration of estates, and the placing of inter vivos trusts under the supervision of the Probate Court, to name three.

HB 900, however, with the few changes we have suggested would effect several improvements in our law and procedure such as allowing two witnesses to a Will instead of three; providing a way to probate a selfproving Will without the inconvenience or expense sometimes required to produce a witness, permitting incorporation by reference of memoranda with respect to the dispositon of tangible personal property; establishing guidelines for effective renunciation; simplifying procedure for settlement of small estates; clarifying procedures for transfer of property of estates of non residents; recodifying the law with respect to guardians of minors and others; defining the rights of parties to multi-party accounts; and providing for continuing powers of attorney.

The general provisions of Chapter 551-A require little comment except the Council recommends that jurisdiction of the Probate Court not be enlarged at this time to include supervision of inter vivos trusts which are often established to avoid probate and to eliminate publicity. It does not appear to be necessary at present. This requires amendment of 551-A:7 XLI and XLII.

Chapter 551-A:9 enlarges the jurisdiction of the Probate Court and decreases jurisdiction of the Superior Court in cases involving construction of Wills and determination of heirship. It would seem best not to do this until such time as the Probate Court can become a full time court. 551-A:13 should be eliminated as there are no juries available in Probate Court at present. The references here and below are to be renumbered paragraphs in the revised draft.

P

551-A:17 IV. The Probate Court should have a right to argoint a guardian ad litem to represent non residents.

552-A:6 The granting of a decree of distribution should be mandatory only if requested.

552-A:17 It would seem to be advisable to allow distribution of devises or distributive shares of minors not under guardianship up to two thousand dollars.

552-A:20 to 26 inc. It is recommended that provisions in regard to "Elective Share of Surviving Spouse" be deleted. This has to do with the so-called "augmented estate" which would not limit the statutory share of the surviving spouse to the probate estate, but would include such inter vivos trusts, gifts, joint accounts, etc. The provisions would result in complications. There seems to be little support for this concept, and it might be better to consider this at a later time on the merits as a separate matter.

552-A:21 There is no reason why three witnesses are required to execute a Will. Many states permit two and it would seem advisable to accept two as sufficient.

552-A:22 is added. This would include the Uniform Probate Code provisions permitting allowance of a self-proving Will. Many times witnesses are out of state, deceased, or difficult to find which results in delay and expense. To prove a Will in common form, this provision would be helpful. The right to request re-examination of the probate and proof in solemn form is not interfered with.

552-A:37. "Disinterested" seems more appropriate to describe a witness than "Indifferent".

552-A:42. This provision is declaratory of our present law. It should be clear that it does not change it.

552-A:44. Many testators have tried to accomplish the distribution of tangible personal property by using stickers, tags, letters and memos. For these limited purposes, they should have a right to do so with proper safeguards.

22

(j) Ha 552-A:47. It would seem to be advisable to make the law clear as to the exercise of powers of appointment. The last clause may open the door to conflicting claims as to whether the testator intended to exercise the power.

553-A:1. As proposed, there does not appear to be any provision for "exempt property" or "family allowance". Therefore, the reference should be deleted.

553-A:5. Care should be taken to retain present jurisdiction of the Superior Court until such time as the Probate Court is reconstituted.

553-A:14 Self-proving Wills should be recognized (see 552-A:22)

553-A:15. There should be no appeal until after proof in solemn form.

553-A:19. The suggested change eliminates what appears to be duplication. If there is a guardian ad litem, it is not necessary to appoint an agent.

553-A:23 The suggested change is to bring this Section in conformance with Section 53.

553-A35 I.' It should be sufficient if the inventory is "True".

III. Fifteen months seems more realistic. State Inheritance Taxes are payable in fifteen months. Income Tax Returns have to be filed. There should be little harm in giving the personal representative ninety days additional.

553-A:54. As written, there is no exception for clothes or property of no value. It hardly seems necessary to include such items.

553-A:60 XXIV. This appears to be a duplication of Section 51.

553-A:96. It is difficult to understand the rationale behind this provision except perhaps in cases where there is a sufficient bond. It could leave a judgment creditor without any effective remedy if left as proposed.

553-A:118. It is very important that provision be made for prompt and effective settlement of small estates. Our present law is inadequate. Most estates under \$5,000 (which is equal to the present cost of many automobiles) where real estate is not involved and there are no disputed claims, should be settled without the necessity of employing an attorney. This provision is one of the most desirable and would replace the proposed provisions which are more restrictive.

553-A:121. Eliminate "exempt property" and "family allowance" see above.

0

23

ſ

555-A:16. This section is added in recognition of the fact that a ward may not be wholly incompetent at all times. With drugs and outpatient facilities, there are many people who may be suffering from mental illness of one kind or another who nevertheless can carry on many activities on their own and actually do so. The guardian should not have to authorize every act or commitment of the ward. It may be beneficial to the ward to be able to do some things for himself. Our present laws do not recognize this limited ability to carry on a business or to carry out day-to-day transactions of a routine nature. The suggested provisions would be a protection to the guardian and to the ward.

555-A:37. As written, it is not clear that the person might request the appointment of a particular person.

557-A. At present, there appears to be no need to bring all inter vivos trusts under the jurisdiction of the Probate Court. Charitable trusts are regulated under the Tax Reform Act of 1969 and are subject to review of the Director of Charitable Trusts. Therefore, this Chapter should be eliminated.

RELATIVE TO CRIMES OCCURRING IN THE COURSE OF LABOR DIFFICULTIES

#### HOUSE BILL 889 (1975)

#### NOT RECOMMENDED

House Bill 889 establishes the crime of willful destruction of property and provides that this crime will be a Class A felony. The gist of the proposed criminal offense would be the willful damage to property to the extent of \$2,000 or more of an employer or an owner upon whose property construction or other work is being performed. This bill further provides that the new proposed crime and the crime of theft by extortion may occur notwithstanding the fact that the acts constituted in these crimes occurred in the course of legitimate labor disputes or in pursuit of legitimate labor ends or objectives.

The public hearing regarding this bill seemed to focus on the allegation of the proponents that in most states the police are reluctant or fail to enforce the law when labor disputes are in progress. There is no evidence or testimony that passage of this law would in any way resolve that problem. Currently, RSA634:2, Criminal Mischief, provides that any person who purposely or recklessly damages property of another is guilty of a Class B felony if the loss is in excess of \$1,000 or if the actor causes or attempts to cause a substantial interruption or impairment of public communication, transportation, supply of water, gas, or power or other public service. Certainly the current law has a lower threshold of damage, to wit, \$1,000. Further, the difference between a Class A felony and a Class B felony is that the former permits the court to fix a sentence of imprisonment for a maximum of fifteen years, while the latter permits a sentance of imprisonment for a maximum of seven years.

There being no real evidence or testimony showing a real need for this type of statute in New Hampshire, it is the recommendation of the subcommittee that the current statutes are sufficient to punish crimes occurring during the course of labor difficulties and that this proposed enactment is not necessary.

#### RELATING TO PRIVILEGED COMMUNICATIONS

BETWEEN A CLERGYMAN AND HIS

#### PARISHIONER

HB 644 (1975)

#### NOT RECOMMENDED

-P-0

HOUSE BILL 644, AN ACT relative to privileged communications between a clergyman and his parishioner was referred to the Judicial Council for consideration and report. The Council held a public hearing on the matter on November 21, 1975, at which several witnesses were heard. The bill is broad in scope. A "clergyman" is defined as being "a minister, priest, rabbi, or other similar functionary of a religious organization", and also as "an individual reasonably believed so to be by the person consulting him". The bill provides that a person has a privilege to refuse to disclose and to prevent anyone else from disclosing a confidential communication by the person to a clergyman in his professional character as spiritual advisor. The bill also provides that "the privilege may be claimed by the person, by his guardian or conservator, or by his personal representative if he is deceased"; additionally, "the clergyman may claim the privilege on behalf of the person".

Traditionally in New Hampshire privileges not to testify have been granted cautiously and reluctantly. Thus the communications between a physician and his patient were not privileged until as late as 1969. RSA 329:26 (Supp. 1975); Laws 1967, 368:1. See State v. Davis, 108 N.H.45, 226 A 873 (1967); Mr. Loughlin, Trial Practice 105-06 (1975). As Wigmore has pointed out a privilege to clergymen did not exist at common law and has been recognized generally by virtue of statutory enactments or rules of courts. (J. Wigmore, Evidence 2394, 2395 (McNaughton rev. 1961); Reese, <u>Confidential Communications to the Clergy</u>, 24 Ohio State L.J. 55(1963). (1963)

It may be noted that the Maine Rules of Evidence promulgated by the Supreme Judicial Court effective February 2, 1976, has a religious privilege similar to the one contained in House Bill 644, Maine Rules of Evidence 505. McCormick makes the following observation: "This desire for reenforcement of traditional privilege is illustrated by the privilege for communication between the penitent and the priest. All but four of the fifty States now have the privilege by statute, over twenty of them having enacted statutes within the past fifteen years". C. McCormick, Evidence 158 (2d ed. 1972).

We conclude that the bill has merit and is entitled to consideration by the legislature. However, we feel a duty to point out that the legislature passed a comprehensive statute in 1975 for licensed pastoral counselors. RSA ch 330-B (Supp. 1975) (Laws 1975, 272:1 effective August 5, 1975). Section 15 of that chapter reads as follows:

÷,

"Privileged Communications. The confidential relations and communications between a pastoral counselor licensed under this chapter and his client are placed on the same basis as those provided by law between attorney and client, and nothing in this chapter shall be construed to require any such privileged communications to be disclosed."

Inasmuch as this statute and the board created thereunder have only been in existence for a few months, the legislature may wish to consider its effectiveness after a longer trial period than has elapsed to date. It may not be desirable to enact House Bill 644 until consideration has been given to the success of RSA ch. 330-B (Supp. 1975).

"R

#### PROPOSED AMENDMENT

\$

#### TO SEARCH WARRANT STATUTE

The present search warrant statute, RSA 595-A:6, indicates a legislative intent to restore to lawful owners stolen property as soon after trial as may be, but it fails to provide a method for the reasonably prompt return of private property in case of protracted trials or appeals which may take several years to resolve. Moreover, no provision exists for introducing alternative evidence in lieu of bulky articles themselves, such as stolen vehicles, boats, or furniture, or in lieu of items of high value, such as jewelry or substantial amounts of money. This proposed amendment is intended to cure this failure. In most cases, admitting evidence of the recording of serial numbers or other distinctive marks of indicia, and photographs of the items involved would eliminate the cost and inconvenience of safekeeping and storage by governmental authorities. By permitting secondary evidence such as photographs to be admissible at trial, the serious imposition to victims of crime of continued deprivation of property would be avoided.

THE PART OF A DECK

1

Illustrative of the present problem is <u>Gralyn Furniture, Inc. vs.</u> <u>Frederic Cox</u>, Carroll County Superior Court, decided by Douglas, J. March 22, 1976, and reported in New Hampshire Law Weekly, Vo. 2, No. 44, p. 289, permitting a civil suit against a county attorney by the owner to recover a stolen camper trailer held as evidence against an indicted defendant who, prior to trial, had fled the jurisdiction. The trailer owner contended the refusal of the county attorney to return the trailer constituted an unlawful taking of property without his consent and without compensation, in violation of the New Hampshire Constitution, Part First, Article 12 and the Federal Constitution. In permitting the county attorney to retain the trailer for an additional period to afford an opportunity to apprehend the defendant so he could be tried, the Court pointed out the present unsatisfactory status of the law in resolving conflicting rights of a private owner and the rights of the prosecutor as representative of the public.

Apart from the present limited relief of the search warrant statute, there appears to be no other statutory or common law mechanism by which property of evidential value, which comes into the hands of the authorities whether through a search warrant or otherwise, is restored to lawful owners. There are many cases by which stolen property is recovered without a search warrant, for example: search incident to arrest, search by consent, property abandoned in flight, or stolen property recovered from a person who obtained it from a thief.

The present search warrant statute should be broadened to provide an alternative to the command to "seize and safely keep (such articles) as long as necessary to permit them to be produced or used as evidence at any trial." At the same time, provision should be made for similar property which comes into the hands of the authorities other than by a search warrant.

Ű

The reluctance of prosecutors to part with custody of stolen property rests in part upon the prospect of a defendant invoking at a subsequent trial the "best evidence" exclusionary rule: that is, before introducing a copy or photograph, the nonproduction of the original must be satisfactorily explained. In close cases of identifica on or where value is relevant, as in the degrees of larceny, RSA 637:11, it may be contended that the constitutional right to confront, and adequately cross-examine, accusing witnesses requires production by the state of the original items of property on which they are to be confronted. However, these would appear to be but a minor portion of the total cases involved and could be easily resolved, where the defendant is ascertained and has an attorney, by a preliminary hearing limited to the issue of identification and value. Where the defendant is unknown or cannot be apprehended and brought before the court, the constitutional problem is not so readily solved. However, should the innocent victim of crime be indefinitely deprived of his property on the chance that the authorities may ultimately discover the perpetrators of the crime and apprehend them so that they may be prosecuted? A balancing of interests would be served by permitting the court to appoint a guardian ad litem, in the case of an unknown or unapprehended criminal defendant, for the limited purpose of identifying and determining the value of property where relevant, and thereafter permitting the introduction of photographs or other secondary evidence at a possible future trial.

Passage of the proposed Bill is recommended.

D

#### RELATIVE TO SUPERVISION OF BAIL BONDSMEN BY THE INSURANCE COMMISSIONER

#### SENATE BILL 46 (1975)

#### RECOMMENDED WITH AMENDMENT

This bill transfers the supervision over professional bondsmen from the Superior Court to the Insurance Commissioner. Except for the transfer of supervision, the proposed Bill is basically the same as the existing law. (RSA 598-A)

As the law is presently administered, each professional bondsman desiring to write bonds in any county must register with the Superior Court of that county and pay an annual fee of \$100.00 to the county. If a bondsman wishes to do business in all 10 counties, he must register with the Superior Court of each county and pay a fee of \$100.00 to each county for a total of \$1,000.00. Each year he must file a "Petition for Approval as Professional Bondsman" and a "Statement of Net Worth" in each county. He must also file with each county a "Monthly Report of Bondsman" setting forth a list of outstanding bonds in the state. This report includes the county, name of person bonded, date bond issued, and the amount of the bond.

Although fidelity, guaranty, and surety companies are excluded from the provisions of RSA 598-A, most of the ten to fifteen professional bondsmen are connected, in some way, with a surety company and do in fact register with the Superior Courts.

The registration and supervision of professional bondsmen should be under the direction of a single agency instead of the Superior Court in each of ten counties.

Senate Bill 46 has the strong endorsement of the Justices of the Superior Court, the Clerks of the Superior Court and the present Acting Insurance Commissioner.

Senate Bill 46 is recommended for approval with the following suggested amendments:

(1) There should be a penalty provision for those found in violation of the professional bondsman statute or any rule established by the Insurance Commissioner. Such crime should be classified as a misdemeanor, whether a natural person or any other person (such as a corporation).

(2) Each professional bondsman, whether connected with a surety company or not, should be required to pay an annual registration fee of \$300.00 to the Insurance Commissioner for the right to do business in the State of New Hampshire. (3) Pertinent portions of Rule 92 of the Superior Court should either be included in the statute or be issued as a rule of the Commissioner. Such portions include the maximum fee of 10% plus travel that a bondsman may charge, a statement of the life span of each bond, and the requirement of filing of various reports.

It is suggested that the effective date be September 1 since bondsmen are presently required to register on that date. This would allow an orderly transition of control from the courts to the Insurance Commissioner.

(4) A provision should be made requiring all courts to notify the Insurance Commissioner of any alleged misconduct on the part of any professional bondsman.

(5) RSA 598-A:2 should be amended by inserting after the word "satisfy" in the second sentence the words "a default." and by deleting the remaining portion of 598-A:2 so that the section as amended reads as follows:

Ò

598-A:2 Revocation: A person who has been accepted as bail or surety in violation of provisions of this chapter, shall nevertheless be liable on his bail or surety obligation. The approval and registration required under RSA 598-A:1 may be revoked at any time by the insurance commissioner for cause, and it shall be revoked if a bondsman fails for thirty days after demand to satisfy a default judgment under RSA 597-33.

Under the present system if a bondsman defaults he is immediately notified by the Clerk that he should satisfy the default, otherwise it will be recommended that his registration be revoked. We know of no recorded cases, at least in the last few years, where a default judgment under RSA 597:33 has been rendered. Under RSA 597-31 the County Attorney of takes action to obtain a judgment against the bondsman. The suggested amendment makes clear that RSA 597:33 need not be invoked to compel a revocation, but it does not pre-empt the use of RSA 597:33.

## RELATIVE TO ESTABLISHING A FULL TIME DISTRICT COURT SYSTEM IN NEW HAMPSHIRE

## SENATE BILL 122 (1975) PROPOSED AMENDMENT TO CREATE A STATE DISTRICT COURT SYSTEM FOR CHESHIRE AND MERRIMACK COUNTIES

#### RECOMMENDED WITH AMENDMENT

Senate Bill 122 creates a statewide single district court for the State of New Hampshire, staffed by full time judges and court personnel. This bill incorporates the provisions of the draft proposed by the Governor's Commission on Court System Improvement, printed in the September, 1974, edition of the New Hampshire Bar Journal (16 N.H.B.J.22), which draft was studied and recommended by the Judicial Council in 1974 (The Fifteenth Biennial Report of the Judicial Council of the State of New Hampshire, pages 9 - 13). In 1975 a proposed amendment to S.B. 122 was filed and the matter was referred back to the Senate Judiciary Committee. This proposed amendment, published in the Legislative Calendar at pages 43 - 49, is entitled: "An Act to create a state district court system for Cheshire and Merrimack Counties, with full time judges, clerks and other personnel as state supported courts."

The intent of the proposed amendment is stated in Section 2 thereof as follows:

"Declaration of Legislative Intent. It is the intent of this bill to provide a gradual method of instituting full time district court judges in all district courts of the state ... by a series of steps. The timing of the steps would be such that would allow full scrutiny of the full time courts created .... (hereby)..."

The plan is to create full time courts initially in Cheshire and Merrimack Counties, and thereafter, at annual intervals, in Carroll, Coos and Grafton Counties, in Belknap, Strafford and Sullivan Counties, and finally in Hillsborough and Rockingham Counties.

The proposed amendment creates three such full time courts in Cheshire and Merrimack Counties. Five judges, two at large and three, who are residents of the particular judicial district or division thereof, are to be appointed. Present full time judges in these counties are retained, and a chief judge is to be appointed from among them by the chief justice of the supreme court. Judges are to receive a salary of \$30,000.00 per year. They are required to be lawyers. There is a provision that there be a ratio of one judge per 50,000 persons. The chief judge shall appoint a combined administrator and fiscal officer, with the advice of the chief justice of the supreme court. All fines and forfeitures paid into court are paid into the State Treasury, and the state treasurer shall place the money so received into the general fund. The provisions of S.B. 122 for a non-lapsing district court fund and a reserve fund are eliminated. In general, the provisions of Section 1 of S.B. 122 relating to the appointment of judges, the times and places of court sessions within Cheshire and Merrimack Counties, jurisdiction, search warrants, clerks, court records, etc., are retained.

のは、「あたい」」」とう

The proposed amendment strikes all following section 1 of S.B. 122. A new section 2 contains the legislative intent cited above, while a new section 3 provides for the appropriation to be paid from the treasury of the state of the sums required for the operation of the state system in Cheshire and Merrimack Counties for the first fiscal year. As in S.B. 122, towns and cities are to be reimbursed \$20.00 per day for each police officer attending court on official business.

The Judicial Council continues to support the concept of a full time, state supported district court system in New Hampshire. Upon consideration, it seems wise to make a gradual transition from the present system to a full time system in a manner proposed by this amendment, which affords the opportunity for that transition to be made in light of experience gained from the actual operation of such full time state courts in a limited area, and which avoids the abolition of all present district and municipal courts on the same date throughout the State.

In this regard, the committee feels that counties other than Cheshire and Merrimack should be given the opportunity to convert to the full time system in advance of the dates specified in the bill, and the bill should be amended accordingly. Further, the committee feels that there should be a thorough and realistic study of the sums in Section 3 to be appropriated for the operation of the state court system in Cheshire and Merrimáck Counties. Finally, it is felt that provision should be made in the event this proposed mendment fails of passage, to (1) establish the salaries of the present full time district court judges at \$30,000.00 per year; and (2) provide for the appointment of a chief judge of the district and municipal courts as presently constituted, such judge to be selected from among those district judges who are presently serving full time.

The proposed amendment to Senate Bill 122 with amendments as suggested above is recommended for passage.

The full text of 1975 SB 122 and its proposed amendment are omitted because of their length. A bill embodying the recommendations of the Judicial Council will be submitted to the Senate Judiciary Committee, which now has the bill for study.

#### COMPUTING THE NUMBER OF SUPERIOR COURT JUSTICES

 $(\hat{\Psi})$ 

#### SB 296 (1975)

The number of superior court justices in the state is set at a ratio of one justice for every sixty thousand persons in the state as determined by the most recently published U.S. Statistical Abstract. (RSA 491:1)

This bill would lower the matio of justices to population to one justice for every fifty-five thousand persons, as determined by the most recent population estimate to be included in the next U.S. Statistical Abstract.

The Judicial Council, since 1968, has recommended that the number of superior court justices increase in proporation to population increases. The current unpublished statistics of backlogs in superior court indicates that the present day complexity of society produces increased litigation, and that the present ratio of justices to population does not produce enough justices to handle the case load.

The use of the phrase "Population estimate prepared for inclusion in the Statistical Abstract: rather than the "most recently published Statistical Abstract" is to overcome a time lag between the preparation of the estimate and its publication in the Abstract.

أشترا

Favorable action on the proposed legislation is recommended.

ALLOWING A PERSON TO APPLY FOR ANNULMENT OF A RECORD

OF CONVICTION AND SENTENCE TO IMPRISONMENT REGARDLESS OF HIS AGE

WHEN THE CRIMINAL ACT WAS COMMITTED.

#### HB 408 (1975)

#### NOT RECOMMENDED

RSA 651:5, part of the Criminal Code which became effective in 1973, provides that sentencing courts may annul the records of conviction and sentence of three classes of convicted criminals:

those sentenced to probation or conditional discharge who have complied with the conditions of the sentence; those sent(meed to unconditional discharge who for two years

after sentencing have been convicted of no crimes other than traffic offenses; and


these senterced to imprisonment for crimes committed when they were under twenty-one, who for three years after release have been convicted of no offenses other than traffic offenses.

H.B. 408 would remove the limitation that anyone actually sentenced to imprisonment may be eligible to apply for annulment of record only if he committed the criminal act in question before reaching the age of twenty-one; the bill would extend the possibility of annulment to anyone imprisoned, whatever his age when he committed the crime.<sup>49</sup> The Judicial Council recommends against passage of the bill.

There are two assumptions of policy justifying the present annulment provisions. First, annulment ought to be available to those whose conduct is not so seriously blameworthy as to justify incarceration. Second, annulment ought to be available to the comparatively young offender who commits no further crime for a time following his release. Conversely, the scope of the present annulment provisions presupposes that it is not unreasonable for the public to have access to the record of comparatively serious proven criminal acts of those twenty-one or older, and it presupposes the judgment that the burden of such a record is not an unreasonable one to impose upon the criminal. No majority of the members of the Judicial Council can be mustered to challenge these two presuppositions, and some of the members believe strongly that the consequences of criminal acts should include.

43

In expressing its disfavor of H.B. 408, the members of the Council have been mindful of the eligibility of anyone convicted of a crime to seek a pardon from the Governor and Council when the applicant can present an unoually meritorious claim to lighten the usual consequences of criminal condition. With the pardon process available in the unusual case, the Council would wish for a longer period of actual experience under the present law before giving thought to broadening eligibility to seek annulment.



#### MANDATING THAT CERTAIN COURT ORDERS REQUIRE EXECUTION AND RECORDING OF DEEDS.

#### SENATE BILL 188 (1975)

#### RECOMMENDED WITH CHANGES

Senate Bill 188 would amend RSA 491, Superior Court powers, and RSA 547, Probate Courts, by directing that any court order which requires the transfer of or change in ownership in real estate, require also that a deed be executed and recorded at the registry of deeds for the county in which the property is recorded. The purpose of the proposed statutory change, according to its sponsor, is to assist towns in the taxation of property. Personal property subject to taxation under RSA 72:15, such as boats and certain vehicles, would also be required to be transferred by a bill of sale executed and recorded at the registry of deeds.

Probably, the most frequent type of cases involving court orders which affect title or ownership of real estate are divorces where a residence or other real estate is awarded to one spouse or the other. Other representative cases are boundary line disputes, bills to quiet title, suits for specific performance of real estate contracts, petitions for partition among common owners and disputes over wills devising real estate or the rights of surviving spouses.

In a similar vein, Chapter 428 of the 1975 Session Laws added a new section to RSA 477 as follows:

477:3-a Recording. Every deed or other conveyance of real estate and every court order or other instrument which affects title to any interest in real estate, except probate records and tax liens which are by law exempt from recording, shall be recorded at length in the registry of deeds for the county or counties in which the real estate lies and such deed, conveyance, courtorder or instrument, shall not be effective as against bona fide purchasers for value until so recorded.

While the 1975 law, if followed would make available the information necessary for the taxing authorities to keep abreast of changes in ownership, the proposed amendment offers a more certain means of accomplishing the same purpose. A bill of sale affecting personal property would be more appropriately recorded at the town clerk's office.

In most instances divorce pleadings lack sufficient detail to allow the Court to fashion a decree clearly documenting the transfer even if the decree were recorded at the registry of deeds. It seems inefficient to require the recording "at length" of a divorce decree or other court order that may only incidentally touch upon the transfer of title or make a change in ownership.

For that matter, requiring the recording "at length" of any such instrument which affects title to real estate is often an over-kill approach and contrary to the general legislative intent reflected in the recent enactment of RSA 477:7-a, permitting recording of a short form notice of lease. With many types of documents the recording of a certified extract of a voluminous trust instrument or other similar document -- those portions specifically relating to title -- would seem to be all that is actually required. The understandable reluctance of parties to display to public view the business details and conditions of a commercial document, such as a lease, exists also with private type documents, such as family or inter vivos trusts and divorce decrees. Also the sheer volume of paperwork being recorded at registries, together with the problem of storage and retrieval, supports the concept of permitting recordation of abbreviated information.

For this reason, and to avoid potential litigation which might be caused by the present wording of RSA 477:3-a, where certain purchasers could avoid the effect of a court decree until said decree was "recorded" at the registry, changes are suggested to coordinate the wording of RSA 477:3-a with what we presume to have been the intent of the General Court.

Lastly, provision should be made for dealing with those situations where a party is absent from the state and cannot be compelled to execute a deed, such as a deserting spouse.

Passage of the Bill is recommended with the amendments as shown below:

#### **REVISION OF SENATE BILL 188**

1. Superior Court Order Transferring Property. Amend RSA 491 by inserting after section 23 the following new section:

491:24 Property Transfers; Order, Recording.

I. Any court order which requires the transfer of title to real estate, quiets title, settles a boundary line dispute, or otherwise substantially changes ownership to real estate shall require, wherever practicable, that a deed be executed to reflect such change and that the deed, or if no deed, a certified extract of that portion of the court order affecting title, be recorded with the registry of deeds in the county in which said real estate is located. In the absence or incompetence of a party, the court may appoint a guardian ad litem or commissioner to execute a deed in his stead.

II. Any court order which requires a change in the ownership of personal property subject to taxation under RSA 72:15-shall require that a bill of sale be executed to effect such transfer and that the bill of sale be recorded with the town clerk in the town in which the transferee resides.

2. Probate Court Order Transferring Property. Amend RSA 547 by inserting after section 3 the following new section:

547:3-a Property Transfers; Order, Recording.

1. Any court order which requires the transfer of title to real estate,

đì

quiets title, settles a boundary line dispute, or otherwise substantially changes ownership to real estate shall require; wherever practicable, that a deed be executed to reflect such change and that the deed, or if no deed, a certified extract of that portion of the court order afffecting fitle, be recorded with the registry of deeds in the county in which said real estate is located. In the absence or incompetence of a party, the court may appoint a guardian ad litem or commissioner to execute a deed in his stead.

II. Any court order which requires a change in the ownership of personal property subject to taxation under RSA 72:15 shall require that a bill of sale be executed to effect such transfer and that the bill of sale be recorded with the town clerk in the town in which the transferee resides; if the transferee is a nonresident, said bill of sale shall be recorded with the town clerk in the town where the personal property is located.

• III. Amend RSA 477:3-a (supp) by striking out said section and inserting in place thereof the following:

477:3-a Recording. Every deed, other instrument and court order which affects title to any interest in real estate, except probate records and tax liens which are by law exempt from recordation, shall be recorded at sufficient length to identify the property, its location, the parties involved, and the interest transferred or affected, in the registry of deeds for the county or counties in which the real estate lies and such deed, conveyance, court order or instrument shall not be effective as against bone fide purchasers for value, without notice, until so recorded.

3. Effective Date. This act shall take effect sixty days after its passage.

- 2

#### RULES OF THE DISTRICT AND MUNICIPAL COURTS ADOPTED

The Administrative Committee of District and Municipal Courts recommended to the Supreme Court that the Supreme Court adopt a series of rules for the district and municipal courts. These rules were in the area of General, Criminal, Civil, Landlord and Tenant, and Small Claims. The rules were adopted by the Supreme Court on May 27, 1975, and on February 3, 1976, for a one year period or until the rules were permanently adopted. The rules were permanently adopted November 19, 1976, effective January 15, 1977.

The Administrative Committee of District and Municipal Courts has a standing committee for the study and revision of these rules.

#### ATTORNEY FEES FOR REPRESENTING INDIGENT DEFENDANTS

By footnote to the budget, Laws 1975, Chapter 505, 1.01, 04, 04, 90, the Legislature passed a law which limits the attorney's fees for representing indigent defendants to the following schedule.

Preparation of case	e	\$10.00	an hour
For time in court		\$15.00	an hour
Minimum in any one	case	\$25.00	an hour

The 1975 general fund line item of \$242,000 for the payment of attorneys in indigent defendant cases was depleted on December 8, 1975.

The 1976 Special Session of the Legislature by Laws 1976, 19:5, appropriated an additional \$250,000 for the payment of attorneys representing indigent defendants for the balance of Fiscal Year 1976. \$277,000 is budgeted for Fiscal Year 1977.

# JUDICIAL STATISTICS

÷b.;

io,

ω. T

# TABLE 1

WORK OF THE SUPREME COURT FOR THE YEARS ENDING:

JULY 31, 1975	JULY 31, 1976
Total Cases Pending July 31, 1974238	Total Cases Pending July 31, 1975249
Appellate Cases filed or entered:From Superior Courts	Appellate Cases filed or entered: From Superior Courts
Total Cases Entered During Year	Total Cases Entered During Year273
Total Cases Disposed of During Year277	Total Cases Disposed of During Year320
Cases Remaining on Docket, July 31, 1975249	Cases Remaining on Docket, July 31, 1976202

## CRIMINAL CASEWORK OF THE SUPERIOR COURT, YEAR ENDING JULY 31, 1975

COUNTIES	Belknap	Carroll	Cheshire	Coos	Grafton	H111sborough	Merrimack	Rockingham	Strafford	Sullivan	TOTALS
Griminal Cases Pending July 31, 1974	000			0.5	<b>C</b> D	600	000	200	20		
Indictments	202	15	155 122	25 17	69 59	811	222 190	386 294	39 121	11	1,724
Appeals Informations	00	2	122	1/		23	190	294	121	9	1,694
Complaints for felonies. Indictments waived by respondents	<u> </u>	0	<b>.</b>	<u>^</u>	<b>.</b>	32	19		ň	Ļ	50 44
Complaints brought forward for further proceedings	14	ŏ	8	1	2	190	22	ñ	7	17	261
TOTALS	<u>14</u> 294	20	286	45	131	1656	450	682	167	42	3,773
Criminal Cases InsCityted or entered during year ending 7/31/75											
Indictments	299	206	129	49	208	1140	410	488	191	117	1 3.237
Appeals	145	66	166	49	93	605	213	450	396	2	2,185
Informations filed	19	1	32	23	38	76	58	49	49	13	358
Complaints for Felinies, Indictments waived by respondents	2	0	12	31	13	20	3	28	19		137
Cases brought forward for further proceedings	76	3	37	1	3	80	33	103	30	38	404
TOTANS	541	276	376	153	355	1921	717	1118	685	179	6,321
Criminal Cases Disposed of During Year ending 7/31/75						N				1.1	
Cases Tried by Jury	32	6	24	1	16	86	17	75	53	7	317
Cases Heard by Court, Jury Waived	96	1	9	10	21	101	28	97	34	7 .	404
Cases Heard on Pleas of Guilty or Nolo Contendre	291	203	150	75	131	807	244	455	339	116	2,811
Cases Nol Prossed	100	15	62	50	• 78	333	172	144	146	48	1,148
Cases otherwise disposed of during year	64	12	95	14	94	247	93	147	147	49	962
TOTALS	583	237	340	150	340	1574	554	918	719	227	5,642
Cases Pending at July 31, 1975	1.77	50	10/		99			100		0.5	
Indictments	174 54	53	184 124	35 12	44	940 821	288 300	408 448	18 103	25	2,224
Appeals Informations filed	54 14	0	124 0	12	44	821 10	300	448		8	1,921
Complaints for Felonies, Indictments waived by respondents	14	0	U &	0	U L	32	9	U 0	1	J J	34 41
Cases brought forward for further proceedings	10	ŏ	10	1		200	, 16	26	11	12	288
TOTALS	252	59	322	48	146	200	613	882	133	50	4,508

Ð

8

Same

						ųgno	<b>,</b> ¥	Ę	<del>u</del>		9
슬랫동안 전 것이 같아요. 여러 가슴 가슴 가슴 가슴 가슴 가슴 가슴 감독을 수 있다.	e	d	L P		ton	Y O	<b>Kerrima</b> ck	ckingha	trafford	an	5
COUNTIES	Belknap	carroll	Cheshir	m	Ľ.	4111sb	뷥	Ð	Ę	Sulliva	TOTALS
승규는 사람이 많은 것 같은 것	F	Ģ	ĩ	50 O D	Grafi	3	- <b>G</b> .	2	ů,		5
· · · · · · · · · · · · · · · · · · ·	<u> </u>	<u> </u>	<u> </u>	3	<u> </u>	=	<u> </u>	ĝ	ហ	លី	
1. Civil Actions Pending July 31, 1974:						1000	744	A+D1			0.101
Actions at Law	661 1	134 3	215 1	110 0	374	4270		2181 10	547 2	165	9,401
Probate Appeals Marital Cases	320	197	210	81	1	14 1422	427	752	277	0	36
Marital Cases brought forward for further orders	47	36	210 51	11	301 29	1424	143	241	72	-187	4,174 784
All other equitable actions and petitions	201	170	137	90	167	891	377	228	124	90	2.440
TOTALS	1230	540	614	292	872	6661	1695	3412	1022	497	16,835
2. Civil Actions entered during year ending July 31, 1975			·····								20,033
Actions at law	485	271	299	168	369	1884	693	1390	478	451	6,188
Probate appeals	1	2	1	Ō	2	5	3	5	Ō	Ö	19
Marital cases	287	169	S 411	179	340	1496	571	1205	623	309	5.590
Marital cases brought forward for further orders	153	61	222	28	165	937	263	1142	267	111	3,349
All other equitable actions and petitions	164	73	200	88	175	494	281	572	119	86	2.252
TOTALS	1090	576	1133	463	1851	4816	1811	4314	1487	657	17.398
3. Civil Actions disposed of during year ending July 31, 1975:	and the state	1999 - C. 1999 -		100							
Jury trials in actions at law	27	3	6	1	4	89	13	o 56	D 25	6	230
Jury trials in other cases	0	0	0	1	0	6	1	3	- 1	0	12
Actions at law tried by court	76	84	20	16	27	1.75	2	78	43	30	551
Contested marital cases heard during year	2	6	21	10	27	82	29	82	34	22	315
Uncontested marital cases heard during year	198	121	285	113	239	1079	414	809	380	214	3,852
Marital cases brought forward on orders made during year	94	24	232	26	132	743	273	927	225	95	2,771
All other equity cases heard during year	38	76	44	37	42	85	202	292	45	60	921
Marital cases dismissed without prejudice	84	21	73	40	76	262	172	110	128	52	1,018
Defaulted and continued for judgment	64	86	83	49	111	281	161	390	26	33	1,284
All other actions disposed of without hearing	<u>391</u> 974	70 491	307	<u>122</u> 415	321	1155 3957	384	1466 4213	488		4.837
TOTALS	974	491	1071	415	979	3957	1651	4213	1395	645	15.791
4. Civil actions pending on July 31, 1975:	703	162	216	133	399	4615	878	1853	603	140	9,702
Actions at law	103	104	0 770	133	1	4013	5	6 1022	003	ŤÖ	40
Probate appeals Marital cases ()	244	218	242	106	299	1757	383	956	310	193	4.708
Marital cases brought forward for further orders	156	33	41	100	33	258	133	456	81	112	1,316
All achie controls actions and patitions	241	209	177	88	212	871	456	219	119	63	2.675
All other equitable actions and petitions TOTALS	1346	625	676	340	944	7520	1855	3513	1114	508	18,441

. 9

#### Civil Casework of Superior Court Year Ending July 31, 1975 (continued)

والهيشي ومروا ليكرونك والمراجب

الأدرار الارتهادي الروار الاير ويوفقها وتعافرات ويعجب سيريونك الاربعانه استدعيت يقتر فعانك

0

8

	οταλί COUNITES	Belknap	Carroll	Cheshire	Coos	Grafton	Hillsborough	Merrimack	Rockingham	Strafford	Sullivan	TOTALS
5,	References to Auditors, Masters or Referees during Year	172	21	0	2		8	585	1045	42	164	2,039
6.	Pre-Trisl Conferences, cases in which held	48	12	45	12	29	313	• 89	270	131	60	1,009
7.	Actions brought under the Uniform Support Act (RSA 546) (a) Petitions initiated (b) Petitions responded to	21 13	21 20	16 33	24 15	13 24	86 104	25 48	48 85	59 47	35 19 Tota	348 408 1 756
8.	Court in Session During Year: Number of days on civil jury cases Number of days on criminal jury cases Number of days in session	25 52 173	21 37 99	8 42 124	6 2 33	15 33 140	95 82 828	32 51 148	168 187 . 500	44 102 228	5 16 65	419 605 2,338
من بروند من بروند								. • .		5 - 1 - 1 	Total	3,361

\* These figures only show the actual number of days a Justice was present in a Court House and presiding. They are not intended to indicate the amount of time spent by the Justices in fulfilling such requirements as the study of evidence and law prior to a decision, perfecting appeals to the Supreme Court, administrative work incident to Court and County. The Judicial Council estimates that Justice of the Superior Court is required to spend approximately the same amount of thme in the performance of such duties as he does in presiding.

## CRIMINAL CASEWORK OF THE SUPERIOR COURT, YEAR ENDING JULY 31, 1976

	COUNTIES	Belknap	Carroll	Cheshire	Coos	Grafton	<u>H411sborough</u>	Herrimack	Rocktugham	Strafford	Sullávan	TOTALS
1.	Criminal Cases Pending July 31, 1975 Indictments Appeals Informations Complaints for felonies, Indictments waived by respondents Complaints brought forward for further proceedings TOTALS	174 56 9 0 13 252	15 5 0 0 0 20	184 124 0 4 10 322	35 12 0 0 1 1 48	99 44 1 D 2 146	940 821 10 32 200 2,003	288 300 9 0 16 613	403 448 0 0 26 882	18 103 0 1 11 133	11 9 1 4 17 42	2,172 1,922 30 41 296 4,461
2.	Criminal Cases Instituted or entered during year ending 7/31/76 Indictments Appeals Informations filed Complaints for Felonies, Indictments waived by respondents Cases brought forward for further proceedings TOTALS	260 165 29 0 <u>41</u> 495	139 67 4 0 <u>6</u> 216	199 155 40 5 33 432	66 65 25 9 <u>3</u> 168	166 83 36 12 5 302	853 650 87 43 112 1,745	343 258 80 3 <u>54</u> 738	529 501 82 18 <u>194</u> 1,324	177 382 54 32 61 706	177 72 10 1 45 305	2,909 2,398 447 123 554 6,431
3.	Cases tried by Jury Cases heard by Court, Jury Waived Cases heard on pleas of Guilty or Nolo Contendre Cases Nol Prossed Cases otherwise disposed of during year TOTALS	33 12 170 113 104 432	4 5 189 15 8 221	30 20 146 82 112 398	9 8 78 45 45 185	22 4 144 111 36 314	105 20 786 309 365 1,585	34 6 256 255 109 660	89 46 550 172 181 1,038	52 18 354 100 159 683	1 18 112 39 85 255	379 165 2,785 1,241 1,204 5,771
4.	Gases Pending at July 31, 1976 Indictments Appeals Informations filed Complaints for Felonies, Indictments waived by respondents Gases brought forward for further proceedings TOTALS	213 67 18 0 17 315	14 1 0 0 0 15	231 109 0 16 356	25 5 1 0 1 31	81 51 0 2 0 134	1,376 539 4 5 239 2,163	255 401 17 0 23 693	572 534 0 0 57 1,163	32 110 3 2 9 156	42 27 0 23 92	2,841 1,844 43 9 439 5,118

4

 $\ddot{\mathbf{v}}$ 

 $\mathbb{O}$ 

3

à

CIVIL CASEWORK OF THE SUPERIOR COURT, YEAR ENDING JULY 31, 1976

						2000 C							
	COUNTIES	Belknap	Carroll	Cheshire	Coos	Grafton	HIIsborough	Merrimack	Rockingham	Strafford	Sullivan	TOTALS	
1.	Civil Actions Pending July 31, 1975					399	4,615	878	1,853	603	140	9,702	
	Actions at Law	703	162	216	133			0/0 5	1,055	1	- 0	40	
	Probate Appeals	2	3	0	0	1	19		956	310	193	4.708	
	Marital Cases	244	218	242	106	200	1,747	383		81	.90 192	1,294	
	Marital Cases brought forward for further orders	156	33	41	13	33	258	133	456		55		
	All other equitable actions and petitions	241	209	177	88	212	871	456	239	119	and the second second	2,667	
	TOTALS	1,346	625	676	340	944	7,520	1,855	3,513	1,114	428	18,361	
2.	Civil Actions Entered during Year cuding July 31, 1976				v.v.								
	Actions at Law	393	186	268	167	277	1,986	525	· 1,225	470	188	5,685	
	Probate Appeals	1	0	6	. 0	1	2	2	8	4	1	25	
	Marital Cases	292	167	420	215	368	1,658	631	1,244	576	270	5,841	
	Marital Cases Brought Forward for Further Orders	1.38	41	341	32	123	1,043	330	1,238	346	137	3,769	
	All Other Equitable Actions and Petitions	185	60	226	83_	180	602	257	641	122	82	2,438	
	TOTALS	1,009	454	1,261	497	949	5,291	1,745	4,356	1,518	678	17,758	
3.	Civil Actions Disposed of During Year Ending July 31, 1976	· · · · · · · · ·										·	
	Jury trials in actions at law	12	3	2	. 4.	. 9	72	19	42	32	3	198	
	Jury trials in other cases	0	0	Ö	Ó	<b>0</b>	0	2	. 2	05	0	4	
	Actions at law tried by court	67	69	29	6	21	191	42/	94	58	21	598	
	Contested marital cases heatd during year	7	7	29	14	0	105	254	94	17	. 5		
	Uncontested marital cases heard during year	227	149	328	131	275	1,331	411	969	385	200	4,406	
	Marital cases brought forward on orders made during year	134	29	319	21	151	542	28.5	1,164	249	95	/ 2,988	
	All other equity cases heard during year	28	85	79	56	127	166	· 2/5/3	335	67	56	1,237	
	Marital cases dismissed without prejudice	57	16	46	46	104	281	- 131	156	115	40	1,012	
	Defaulted and continued for judgment	55	95	63	24	70	265	102	299	38	23	1,034	
	All other actions disposed of without hearing	370	103	251	167	249	1,298	420	1,077	660	119	4,714	
	TOTAL	957	556	1.146	469	1,006	4,251	1,696	4,232	1.621	520	16,494	
4.	Civil actions pending on July 31, 1976												
••	Actions at law	751	181	264	172	364	4,475	918	1,862	546	164	9,997	
	Probate, appeals	3		4		2	21	4	1,002	540	104	48	
	Marital cases	295	213	259	118	288	1,629	438	912	285	0	4,437	
	Marital cases brought forward for further orders	63	45	63	11	5	1 828	147	550	74		1,989	
	All other equitable actions and petitions	286	84	201	67	228	1,307	397	303	102	203	3.054	
	TOTAL	1,398	523	791	368	887	8.560	1.904	3.637	1.011	596	19.675	
-			_							سيشغابة فعيب			·

-

#### CIVIL CASEWORK OF SUPERIOR COURT Year Ending July 31, 1976 (continued)

T.B

놂

Counties	Belknap	Carrol]	Cheshire	Çaos	Grafton	Hillsborough	Merrimack	Rockingham。	° Strafford	o Sulltvan	TOTALS
References to Auditors Masters or Referees during Year	192	22	3	1,1	4	27	644	1,692	26	154	2,775
Pre-Trial Conferences, Cases in Which Held	64	16	34	27	50	357	131	134	91	32	936
Action brought in under the Uniform Support Act (RSA 546) (a) Patitions initiated (b) Patitions responded to	11 23	32 40	25 36	16 12	25 49	120 118	22 34	76 95	66 49	13 30	406 486
Court in Session During Year: Number of days on civil jury cases Number of days on criminal jury cases Number of days in session	25 70 131	16 34 101	2 40 148	9 10 54	28 33 120	137 182 798	41 73 187	62 320 650	68 63 245	4 3 60	392 828 2,494

0

 $\langle T_{ij}^{(0)} \rangle$ 

These figures only show the actual number of days a Justice was present in a Court House and presiding. They are not intended to indicate the amount of time spent by the Justices in fifilling such requirements as the study of evidence and haw prior to a decision, perfecting appeals to the Supreme Court, administrative work incidental to Court and County. The Judicial Council estimates that Justice is the Superior Court is required to spend approximately the same amount of time in the performance of such ducies as he does in presiding.

WORK OF THE PROBATE COURTS FOR THE YEAR ENDING JUNE 30, 1975

 $\mathfrak{O}$ 

	Belknap	Carroll	Cheshire	sog	Grafton	Hfllsborough	Mertmack	Rockingham	Strafford	Sullivan	TOTALS	
New Files Openud	583	418	635	355	730	2330	820	1344	641	535	8391	
Adoptions Change of NameN Commaitments to the Laconia State School Gonservators Appointed: Guardians Appointed: a. Incompetents b. Minors Wills Allowed Administrations Allowed Yoluntary Administrations Marriage Waivers Granted Inherizance Tax Receipt Where No Administration of Estate	37 24 2 13 27 11 16 167 190 29 69 69	14 8 11 14 4 10 118 148 35 40 3	63 40 17 31 8 23 212 58 42 142 5	24 15 10 27 7 20 94 75 23 23 	71 21 14 28 12 16 187 254 47 85	269 112 11 47 81 37 44 762 211 155 643 643	83 44 21 35 20 15 251 102 87 163	169 66 23 52 20 32 277 191 134 350	79 30 14 27 9 18 247 48 57 120 4	43 36 11 22 7 15 137 131 23 74	852 396 13 181 344 135 209 2452 1408 632 632 1745 24	
Designation of Successor Custodian Under Uniform Gift To Minors Act Death Certificate Where No Administration of Estate Patitions To File and Record Authenticated Copy of Will Trustees Appointed Inquisitions	19 12 9	2 25 7 5	1 24 9 7	17 11 9 8	2 <u>3</u> 12 15	2 6 <u>25</u> 40 29	 34 17 17	39 43 22 20	6 1 8 19 9	42 16 12 7	8 108 228 159 126	
Accounts Allowed: a. Administrators & Executors b. Guardians & Conservators c. Trustees	359 169 108 82	390 188 91 111	540 268 124 148	281 163 75 43	490 278 102 110	1682 841 410 431	816 408 207 271	804 415 214 175	589 309 179 101	548 729 156 163	6499 3268 1666 1635	
Licenses Leauedt a, Goods and Chattels b, Stocks and Bonds c, Réal Estate d. Miscollaneous	149 49 35 59 6	222 32 45 42 103	162 28 78 56	101 28 39 29 5	204 39 67 71 27	560 91 271 196 . 2	273 70 101 102	321 71 140 110	205 41 99 60 5	119 16 18 27 58	2316 465 893 752 148	

0

 $e^{-\pi i}$ 

WORK OF THE PROBATE COURTS FOR THE YEAR ENDING JUNE 30, 1976

σ

					حنده ومعمودين							
			ų			rtough	y Y	ad a	Ę	g	-9 	,, <u>,,,,,,,,,,,,,,,,,,,,,,,,,,,,,,,,,,,</u>
	elknap	arroll	theshir	500	raftor	111sbc	lerrima	lock1ng	traffo	wl.U.s	SIVIO	
New Files Opened	601	416	603	333	732	2255	1018	1403	629	486	847B	
Adoptions	29 24	16 13	59 36	36	59 28	203	85 53	178 68	71	41 13	777 406	
Change of Names	20	**	14	••	14	43	27	27	19	12	20	
Conservators Appointed	13 24	11	19	5	25	106	58	76	38	17	381	
a. Incompetents	6 18	3 10	14 5	2 3	12 13	52 54	28 30	29 47	13 25	6 11	165 216	
Wills Allowed	168 193	116 142	204 81	93 76	192 240	205	346 134	343 151	213 46	132 139	2618 1407	
Voluntayr Administrations Marraige Waivers Granted	34 69	- 36 43	46 125	25 47	54 95	160 576	106 193	111 406	65 116	22 59	659 1729	
Inheritance Tax Receipt Where No Administration of Estate Designation of Successor Cuatodian Under Uniform Gift	o . ².	2	3	**	3	7	**	**	5	**	22	
To Minors Act	• • • •	2	••	19	ï	1	**	21	3	48	100	
Petitions To File and Record Authenticated Copy of Will Trustees Appointed	25 7	22 12	18 9	14 5	21 13	22 237	16 21	22 20	5 16	8 14	173	
Inquisitions	6	12	13	5	16	36	33	29	13	6	169	
Accounts Allowed:	373	387 186	462 213	273 159	485 300	1552 - 808	808 383	877 479	596 314	442 198	6254 3222	
b. Guardians & Coservators	95 - 44	75 126	125 123	72 42	90 95	360 384	176 249	212 186	162 120	117 127	1486 1546	
Licenses Issued:	144	237	142	107	254	560	300	367	252	252	2510	e e
a. Goods and Chattels	50 34	29 57	27 55	29 34	41. 77	98 313	87 93	86 153	58 124	21	526 970	
c. Real Estate	55	46 205	59 1	37	78 58	142	120	128	65	48 163	778	
	т. <b>Т</b>	- 3-	-	•	,	. ๑			-			

#### RECEIPTS AND EXPENDITURES OF THE DISTRICT COURTS

35

0

# January 1 to July 31, 1974

Total Criminal Cases	Total Cash on Hand 12/31/73	Total Fines Col- lected to 7/31/74	Total Bail For- feits to 7/31/74	Total Receipts (Columns 2,3,64)	Total Paid to State	Total Court Expenses	Paid for Witness Fees & Travel	Other Expenses	Paid to City of Town Treasurer	Balance on Hand 7/31/74	Total Disburge- ments to 7/31/74
Auburn 693	25.00	16,607.00	0	16,632.00	8017.73	540.05	473.83	692.50	6882.89	25.00	16.632.00
Berlin 661	l 0	16,305.00	100.00	16,405.00	6049.38	252.55	720.43	44.40	9338.24	0	16,405.00
Claremont 1579	2200.00	78,633.19	0	80,833.19	12,455.70	1406.12	1518.51	27094.00	27168.11	11190.75	80,833.19
Colebrook 408	9.00	15,028,00	70.00	15,107.00	4707.82	608.65	75.98	301.55	6600.00	2813.00	15,107.00
Concord 6068	0	122,908.84	300.00	123,208.84	49,087.00	3391.31	5703.27	1734.98	63292.28	0	123,208.84
Conway 1058	30.00	27,080.00	895.00	28,005.00	12,124.06	608.29	1928.83	0	13313.82	30.00	28,005.00
Derry 1052	1770.96	28,309.14	615.39	30,695.49	12,139.82	1489.39	4536.30	0	9500.00	3029.98	30,695.49
Dover 4762	100.00	55,999.45	0	56,099.45	18,372.03	704.82	2889.90	92.00	33940.70	100.00	56,099.45
Durham 1120	100.00	24,735.00	575.00	25,410.00	11,339.95	2246.98	1684,17	986.03	8000.00	1152,87	25,410.00
Exeter 825	0	21,792.00	50.00	21,842.00	11,220.14	547.13	569.81	402.38	9102.54	0	21,842.00
Franklin 1334	0	26,420.00	50.00	26,470.00	10,192.67	540.00	1290.87	1399.58	10900.00	2146.88	26,470.00
Goffstown 866	206,54	25,022.00	500.00	25,728.54	11,188.55	908.17	1581.66	145.00	9759.94	2145.22	25,728.54
Gorham 439	100000	6245.00	0	7245.00	1917.00	433.38	0	92.00	3802.62	1000.00	7245.00
Hampton © 2590	6601-57	88,415.66	2150.00	97,167.23	39,216.69	5025.72	3434.73	4450.00	42809.83	2230.26	97,167.23
Hanover 421	100.00	10,157.00	0	10,287.00	5034.31	890.46	708.81	162.25	3391.17	100.00	10,287.00
Haverhill 392	927.00	1,845.00	0	14,772.00	6737.20	293.45	58.26	251.20	6731.89	700.00	14,772.00
Henniker 561	976.20	14,765.00	100.00	15,841.20	5388.75	492.17	140.70	1100.00	7500.00	1219.58	15,841.20
Hillsborough 701	0	18,250,00	200.00	18,450.00	6806.00	22.00	483.84	1006.07	10132.09	0	18,450.00
Hooksett 944	112.49	24,852.00	630.00	25,594,49	13,472,00	596.66	1550.43	625.40	9350+00		25, 594.49
Jaffrey 829	0	20,844.00	0	20,844.00	9635.43	586.68	610.07	÷ 0	6200.15	3811.67	20,844.00
Keene 4197	1266.40	80,951,99	1630.00	83,848.39	29,832.19	2736.69	3143.31	0	40332.64	7803.56	83,848.39
Laconia 2919	0	92,828.94	4075.84	96,904.78	43,595.71	2291.85	3214.69	3350.38	44452.15	0	96,904.78
Laucaster 746	53,56	22,104.00	185.00	22,342.56	11,152.40	387.60	202.84	219.00	10327.16	53.56	22,342.56
Lebanon 1842	712.57	47,750.00	550.00	49,012.57	23,709.45	806.25	956.82	550.00	22000.00	990.05	49,012.57
Lincoln 342	9.00	13,225.00	0	13,234.00	3980.20	145.00	34.30	345.50	2695.30	6033.70	13,234.00
Littleton 567	8,116.20	15,155.00	° Q	23,271.20	8,668.20	1,667.05	847.50	345.27	8016.65	3726.53	23,271.20

RECEIPTS AND EXPENDITURES OF THE DISTRICT COURTS

January 1 to July 11, 1974

 $(\mathbf{0})$ 

		Total Criminat Cases	Total Cash on Hand 12/31/73	Total Fines Col- lected to 7/31/7	Total Ball For- feits to 7/31/74	Total Reteipts (Columns 2,3,64)	Total Faid to State	Total Court Expenses	Paid for Witness Fees and Travèl	Other Expenses	Paid to City or Trwn Treasurer	Balance on Hand 7/31/74	Total Disbuse- ments to 7/31/74	
	Manchester Merrimack Milford Nashua New London Newport Ossipee Peterborough Plaistow Plymouth Portsmouth Rochester Salem Samersworth Wolfeboro	11492 1820 1334 8877 572 948 670 777 1154 1374 2356 444 555	$\begin{array}{c} 0\\ 140.50\\ 150.00\\ 0\\ 0\\ 40.00\\ 0\\ 120.00\\ 0\\ 50.00\\ 1000.00\\ 1000.00\\ 99.03\\ 300.00\\ 58.82\\ 41.42 \end{array}$	214,557.35 49,374.30 32,537.00 187,761.65 15,435.00 19,216.00 14,545.50 12,895.00 19,270.91 38,848.00 41,815.00 64,932.37 15,326.80 14,816.00	19,924.00 0 5946.00 0 425.00 0 250.00 375.00 1905.00 1200.00 0	234,481,35 49,514,80 32,687,00 193,707.65 15,550.00 19,526.00 14,665.50 24,510.00 12,945.00 20,270.91 39,198.00 42,289.03 67,137.37 16,585.62 14,857.42	54,648.56 20,795.68 14,039.04 54,384.19 8363.00 8856.91 6364.00 5633.70 6064.12 7824.50 19,900.43 21,351.83 32,191.84 4179.72 6618.20	20583.52 3518.85 1188.66 24557.66 426.71 300.38 284.70 746.38 698.10 1313.22 1868.66 1535.89 3450.08 2774.53 785.11	18925.42 4264.94 2160.79 14471.51 77.20 1938.88 125.26 493.43 51.84 412.82 964.40 2158.83 2720.14 984.56 259.00	0 515.50 2533.08 0 269.70 470,44 0 136.85 887.72 0 160.54 0 0 961.70	140323.85 20048.00 10200.42 100294.29 6343.39 5000.00 4926.67 0 8832.65 12628.33 16800.00 28158.69 8400.00 4002.40	0 371.83 0 70.00 2959.39 2964.87 17636.49 5994.09 1000.00 3836.18 281.94 616.72 284.81 2231.01	234,481.35 49,514.80 32,687.00 193,707.65 15,550.00 19,526.00 14,665.50 24,510.00 12,945.00 20,270.00 39,198.00 42,289.03 67,137.37 16,585.62 14,816.00	
ť?	TOTAL	71,936	926,416.26 G	1,693,674.09 	43,086.23	1,763,176.58	647,256.10	93,650.87	88,368.88	51,325.02	791,498.86	91,076.95	1,763,176.58	

Đ

## RECEIPTS AND EXPENDITURES OF THE DISTRICT COURTS for the Period January 1, 1974 to July 31, 1974

	SMALL	CLAIMS	CIVIL	CASES
		Paid Town		Paid Town
]	Fees	Fees V or	Fees	Fees y of
COURT	) - 5	al Fe City	E LI	CI Te CI Te
	Total Fees Collected		Total Fees Collected	Total to Cit
Auburn	\$ 206.19	\$ 160.29	\$ 114.00	\$ 114.00
Berlin	0	Ö	0	0
Claremont	644,89	644.89	114.60	114.60
Colebrook	183.00	119.30	7.00	/ 7.00
Concord	0	751.98	0	0 268,50
Conway	247.50	247.50 91.34	268.50	524.05
Derry Dover	91.34 645.75	487.90	524.05 312.38	312.38
Durham	37.50	37.50	15.00	15.00
Exeter	405.71	306.26	411.00	411.00
Franklin	400.45	400.45	117.00	117.00
Goffstown	103.41	73.46	166.60	166.60
Gorham	38.50	25.50	20.80	20.80
Hampton	190.31	190.31	514.15	514.15
Hanover	119.53	119.53	48,50	48.50
Haverhill	156.84	156.84	9.00	9.00
Henniker	15.75	15.75	15.20	15.20
Hillsborough	137.78	137.78	88.10	88.10
Hooksett	74.50	74.50	118.20	118,20
Jaffrey	245.60	245.60	183.74	183.74
Keene	499.57	499.57	988.30	988.30
Laconia	1,626.00	1,389,95	645.00	645.00
Lancaster	0	0	18,09	18.09
Lebanon	307.45	245.10	110.00	110.00
Lincoln	20.25	20.25	5.00	5.00
Littleton	36.50	36.50	8.00	8.00
Manchester	1291.76	741.96	1977.00	1977.00
			1.	
			1	

•48

لمقط

#### RECEIPTS FOR EXPENDITURES OF THE DISTRICT COURTS FOR THE Period January 1, 1974 to July 31, 1974

Court	Total Fees Collected Total Fees Faid to City or Town	Total Fees Collected Total Fees Paid to City or Town
Nerrimack Milford Nashua New London Newport Ossipae Paterborough Plaistow Plaistow Plaistow Plaistow Plaistow Patesworth Rochester Somersworth Wolfaboro		$\begin{array}{c ccccccccccccccccccccccccccccccccccc$
TOTAL	\$ <del>11,609.79</del> \$9,111.84	\$10,512.83 \$8,563.71

Ŷ

'\$

C.

## STATISTICS OF WORK OF DISTRICT COURTS Period Jan. 1, 1974 to Juif 31, 1974

CRIMINAL CASES

TOTAL ALL CASES Griminal CITY Small Claime Givin	Violations Misdemeanors	Felonies - A Felonies - B	Respondent Pleads Not Guilty	Respondent Found Not Guilty	Cases Nol Prossed	Cases Appealed	
Auburn         833 Berlin         691 661           Berlin         868         661           Claremont         1989         1579           Colebrock         478         6087           Concord         6735         6087           Conway         1282         1058           Derry         1648         1212           Dover         5161         4762           Dúrham         1151         1120           Exeter         1121         825           Franklin         1621         1334           Goffstown         950         866           Gorham         472         439           Hampton         2781         2590           Hamover         498         421           Haverhill         487         392           Henniker         591         561           Hilsborough         789         701           Hooksett         1033         944           Jaffrey         1005         829           Keene         4970         4197           Laconia         3710         2919           Lancoln         346         327           Lincoln	$\begin{array}{c ccccccccccccccccccccccccccccccccccc$	$ \begin{array}{cccccccccccccccccccccccccccccccccccc$	59 162 431 40 915 81 192 2170 124 142 167 104 17 242 26 22 58 68 74 41 311 452 65 59 8 71 1480 242 218	10 31 61 6 91 16 44 55 19 14 39 17 1 59 4 1 14 39 17 1 59 4 1 14 39 14 39 14 39 14 39 15 14 39 14 15 16 16 16 16 16 16 16 16 16 16	19 32 99 23 60 39 52 63 46 29 78 56 10 115 36 10 115 36 13 29 46 28 16 124 134 20 59 6 51 981 69 61	16         12         4         291         14         19         27         36         18         23         4         2         39         4         6         7         17         8         16         36         43         6         8         2         8         16         36         43         6         35	

Ч<u>.</u>

## STATISTICS OF WORK OF DISTRICT COURTS for Period January 1, 1974 to July 31. 1974

CRIMINAL CASES (Continued)

 $\dot{Q}^{\varepsilon}$ 

TOTAL ALL CASES Criminal, Juvenile CITY Small Claime Civil	Total Criminal Cases	Violations	Misdemeanors	Felonies - A	Telonies - B	Respondent pleads Not Guilty	Respondent found Not Guilty	Cases Nol Prossed	Cases Appealed		¢
Nashud 11,035 New London 613 Newport 1,197 Ossipee 970 Peterborough 1,104 Plaistow 873 Plymouth 893 Portsmouth 1,530 Rochester 1,840 Salem 2,728 Somersworth 597 Wolfeboro 664	8,730 572 890 757 948 670 777 1,154 1,374 2,356 444 555	2,668 497 729 659 805 499 601 640 1,107 1,786 323 422	8,541 63 125 83 133 155 169 396 255 511 102 115	35 8 14 3 7 1 40 0 5 1 12	157 4 35 1 7 9 6 78 12 54 18 6	560 24 105 23 120 69 82 191 163 222 88 37	70 4 35 7 6 18 16 29 23 25 9 8	301 26 52 20 34 27 51 174 56 60 30 30 34	146 8 9 3 35 0 4 50 43 14 44 9		
TOTALS 84,788	55,640	49,969	15,699	336	1,747	9,685	1,397	3,319	1004		 بەكتىشە

Ø

#### STATISTICS ON WORK OF DISTRICT COURTS for the Period 1/1/74 to 7/31/74

성공을 통하는 것을 받는 것	r			J						TANOTOR	D AND TENAN	
		MOTOR VEHICLES	JUVENILE	s 		SMALL CLAI	MS			LANDLOR	D AND TENAN	1
COOTE) COSE TAULOS COSE	Drunkenness	tity or Town Motor Vehicle Violations State Motor Vehicle Violations	Neglect Children Neglect Children Delinquent Children Transferred to Superior Court	Small Claims Pending 12/31/73 Small Claims Futered	7/31/7 Tried 7/31/7	Small Claims Defaulted C Small Claims Settled	Small Claims Withdrawn or Dismissed	Landlord and Tenant Pending 12/31/73 Landlord and Tenant	ried	Ses	Cases Settled Landlord and Tenant Withdrawn or Dismissed	Cases Pending 7/31/74
<pre>     Berlin 1     Claremont 9     Colebrook 2     Concord 41     Conway      Derry 1     Dover 6     Durham      Exeter      Franklin 2     Goffatown 1     Goffatown 1     Goffatown 5     Hanover      Haverhill      Nenniker      Hillsborough      Hooksett      Jaffrey      Keene 100     Lacbmia 8     Lancaster      Lebanon      Incoln </pre>	69995514552114468	$\begin{array}{cccccccccccccccccccccccccccccccccccc$	$  \begin{array}{ccccccccccccccccccccccccccccccccccc$	0       1         3       3         5       3         0       1         0       2         0       2         0       2         0       2         0       1         3       3         0       1         17       0         6       6         0       1         17       0         0       1         17       0         0       1         0       1         0       1         0       1         0       1         0       1         0       1         0       1	$\begin{array}{cccccccccccccccccccccccccccccccccccc$	33         32           79         58           148         47           25         20           115         150           66         77           82         33           203         84           2         5           88         81           63         32           7         18           4         7           27         45           11         19           2         66           24         36           11         9           122         0           0         0           56         38           3         6           40         66	2 26 64 1 65 2 71 0 3 6 25 7 4 0 13 0 3 2 7 0 4 7 0 24 1 10	3 22 0 11 0 0 0 0 0 0 0 0 0 0 0 0 0 0 0 0 0	$\begin{array}{cccccccccccccccccccccccccccccccccccc$	1 4 0 4 1 11 2 0 4 3	0       0         0       0         0       0         0       0         2       1         2       1         2       0         0       0	

ង

#### STATISTICS ON WORK OF DISTRICT COURT .for the Period 1/1/74 to 7/31/74

		MOT VEH1	TOR LCLES	JU	VENILE	ş		1	SMALL (	CLAIMS				L	ANDLORD	AND 'I	ENANT			
COURT	CRIMINAL CASES (cont'd) Drunkenness	City or Town Motor Vehicle Violations	State Notor Vehicle Violatious	Neglected Children	Delinquest Children	Transferred to Superior Court	Small Claims Pending	Smail Claims Entered	Smail Claims fried	Small Claims Defaulted	Small Claims Settled	Small Claims Withdrawn or Dismissed	Landlord and Tenant Pending 12/31/74	Landlord and Tenant Entered	Cases Tried	Cases Defaulted	Cases Settled	Withdrawn or Di <del>smisse</del> d	Cases Pending 7/31/74	
Manchester Merrimack Milford Nashua New London Newport Ossipee Reterborough Plaistow Plymouth Portsmouth CRochester Salem Somersworth Wolfeboro	472 8 11 124 1 15 3 14 8 18 31 55 12 26 1	5,886 0 249 2,579 0 95 0 3 83 46 102 85 189 36 3	3,420 1,348 1,001 4,656 497 500 600 805 531 705 673 964 1,755 225 477	129 1 3 35 0 1 3 2 2 1 1 1 1 1 8 2 4 4	377 138 46 800 11 37 6 15 28 17 55 45 53 15 24	1 0 0 1 0 0 0 0 0 0 0 0 0 0 0 0 0 0 0	49 40 3 0 2 0 3 0 0 0 0 0 0 0 0 0 0 9 9	488 117 201 3/965 18 235 189 118 117 70 126 299 196 133 ~ 64	71 38 27 79 1 16 13 5 21 4 11 37 36 4 6	136 28 96 357 6 95 21 51 58 192 45 45 14	116 31 74 79 1 67 88 46 60 11 5 70 38 16 50	109 22 39 0 2 57 14 3 18 0 48 0 77 6 0	11 0 0 0 0 0 0 0 0 0 0 0 0 0 0 0 0 0 0	68 6 78 0 8 0 6 11 3 104 7 38 4 1	13 2 0 0 0 8 0 4 1 3 3 1 9 2 2 1	30 2 4 0 0 0 0 6 2 1 86 0 13 1 0	4 0 2 0 0 0 0 0 0 0 0 0 0 0 0 0 0 0 0 0	25 0 0 0 0 0 0 0 7 0 11 2 0	7 2 0 0 0 0 0 0 2 2 0 2 2 3 0 0	
	1,797	12,045	44,219	297	2,364	5	208	1,534	765	2,962	2,370	722	31	545	130	204	54	52	25	

#### DISPOSITION OF CIVIL CASES IN DISTRICT COURTS FOR THE PERIOD 1/1/74 to 7/31/74

ũ

CIVIL	L CASES	TYPES OF CIV	VIL CASES	6
Ctvil Cases Pending 12/31/73 12/31/73 Ctvil Cases Pending	thru asses asses asses thru thru thru	Damage to Persons or Froperty Contracts (nores-debts)	Appeals or Transfers to Superior Court Appeals or Transfers to Supreme Court	Cases Pending 8/11/74
Auburn         12         20           Berlin         0         3           Claremont         0         27           Colebrook         1         2           Condord         73         166           Conway         12         32	$\begin{array}{c ccccccccccccccccccccccccccccccccccc$	$\begin{array}{cccccccccccccccccccccccccccccccccccc$	0     0       0     0       0     0       0     0       1     -0       0     0       1     0       0     0       1     0       2     0       0     0	0 0 0 62 11 0 0 0 9 18 5 0 0 6 1 2 0 0 0 6 1 2 2 0 0 0 0 7 3 7 7 0 0 0 0 0 0 0 0 0 0 0 0 0

x

i N

## DISPOSITION OF CIVIL CASES IN DISTRICT COURTS FOR THE PERIOD 1/1/74 to 7/31/74

		CIVIL CA	SES							TY	PES OF CIVI	L CASES	)
COURT	Civil Cases Pending 12/31/73	Civil Cases Entered 1/1/74 thru 7/31/74	Civil Cases Tried	Civil Cases Defaulted	Civil Cases Settled	Civil Cases Withdrawn or Dismissed 1/1/74 thru 7/31/74	Damage to Persons to Property	Contracts Contracts Notes-debts	Appeals or Tranafers to Supreme Court		Appeals or Transfers to Superior Court	Cases Fending 8/1/74	
Manchester Merrimack Milford Nashua New London Newport Ossipes Peterborough Plaistow Plaistow Plaistow Plaistow Portsmouth Rochester Salem Somersworth Wolfeboro	87 16 10 35 4 0 0 3 13 3 5 0 30 11 3	432 43 55 426 12 26 15 15 45 25 80 71 83 11 16	53 8 6 127 0 3 2 17 4 7 3 21 9 5	200 17 18 193 6 18 15 8 19 3 50 30 30 43 9 9	73 29 7 6 4 1 0 4 10 17 15 36 6 9 0 3	70 3 5 9 3 4 0 4 3 0 10 2 30 1 1 0	58 11 17 30 1 3 0 5 9 21 11 5 9 6 4	374 40. 38 317 13 23 15 18 37 3 66 66 64 66 64 16 74	13 6 0 4 1 0 0 0 0 0 8 0 4 0 1		C O O O O O O O O O O O O O O O O O O O	123 2 19 88 3 0 0 0 9 4 3 0 10 3 2	e S
TOTAL	548	2,448	331	<u>9</u> 97	688	199	339	1,975	51		0	523	 •

ø

Q.

۲<sub>۲</sub>

# RECEIPTS AND EXPENDITURES OF THE DISTRICT COURT

8/1/74 to 12/31/74

ng and a contract to contract		L Lases	Hand	Collected	feits	4)	State	penses	ss Tees		Town	47/1E/21	ents to
<i>c</i> on			Total Cash on 7/31/74	Tocal Fines Co to 12/31/74	tal Bail For 12/31/74	Receipts ms 2,3 £	Paid to	Court Ex	or Witnes el	Expenses	to City or surer	Hand 12/	Disbarsen 174
0		TPINT		and the second second state of the second	Total to 12,	Total Rece (Columns 2	Total	Total	Paid for & Travel	Dther	Paid Trea	Bal.on	Total 2/31
Auburn Berlin Claremont	722 506 1,428		11,190.00	\$ 17,902,00 13,938,50 33,532,35	\$ 100.00 0 33,087.50	\$ 18,027.00 13,938.50 74,810.60	\$ 8,496.14 5,303.50 15,713.15	\$ 324.10 209.65 1,708.45 746.41	\$ 463.46 750.00 1,890.00 533.48	\$ 219.85 71.20 32,502.00 113.04	\$ 8,448.45 7,604.15 18,793.00 8,000.00	0	\$ 18,027.00 13,938.50 74,810.60 16,193.60
Colebrook Concord Conway	233 5,224 830		2,813.00 0 30.00	13,380.00 104,615.47 21,435.00	0 5,000.00 1,085.00	16,193.00 109,615.47 22,550.00	5,277.34 42,229.00 8,835.12	3,819.32 2,537.76	8,413.22 1,635.72	2,173.11 0 0	52,980.82 9,511.40 9,500.00	0 30.00	109,615.47 22,550.00 30,695.49
Derry Dever Durham	1,052 2,962 1,150		1,770.96 100.00 1,152.87	28,309,14 40,072,55 27,603,10	615.39 0 1,180.00	30,695.49 40,172.55 29,935.97	12,139.82 14,996.00 11,611.96	1,489.39 1,627.00 1,865.53	4,536.30 2,978.12 2,594.85	32.00 989.31	20,439.43 12,774.32	100.00	40,172.55 29,935.97 17,187.00
Exeter Franklin Goffstown	552 934 635		0, 2,146.88 2,145.22	16,937.00 20,943.00 18,379.00	250.00 350.00 0	17,187.00 23,438.88 20,524.22	8,148.00 8,097.80 7,027.30	609.35 380.00 966.19	960.00 2,497.35 1,900.20	106.25 766.52 59.94	10,481.24	0 0 89.35	23,438.88 20,524,22
Gorham Hampton Hanover	435 2,191 449		1,000.00 2,230.25 100.00	11,145.00 67,680.00 9,251.00	230.00 3,538.35 0	12,375.00 73,448.61 9,351.00	4,666.00 26,144.40 3,500.00	685.22 3,591.30 949.53	60.00 4,707.00 418.40	140.00 650.00 0	5.823.78 35:405.91 4,025.87	457.20	12,375,00 73,448,61 9,351,00
Haverhill Hapniker Hillsboroug	352 575 h 754		700.00 1,219.58 0	12,225.00 13,699.12 21,935.00	0 223.48 400.00	12,923.00 15,142.18 22,335.00	6,643.00 5,911.00 7,763.20	339.46 903.66 0	160.80 456.50 734.12	0 200.00 421.28	4,596.74 7,434.55 13,716.40	1,185.00 234.47 0	12,925.00 15,142,18 22,335.00
llooksett Jaffrey Kaend	991 1,630 3,500		0 3,811.67 7,803.56	21,218.00 19,837.96 57,508.00	410.00 0 920.00	21,628.00 23,649.63 66,231.56	8,905.30 9,838.00 20,566.40	1,681.79 210.00 1,230.48	1,107.35 209.00 5,873.90	595.27 577.43 0	8,950.00 12,814.42 37,479.45	388.29 0 1.081.33	21,628.00 23,649.63 66,231.56
Laconia Lancoster	2,042 564 1,182		0 53.56 991.05	60,028.13 12,420.56 27,401.00	1,590.00 120.00 200.00	61, 618.13 12,594.12 28,592.05	25,176.13 5,881.40 12,148.00	1,839.05 139.12 662.09	4,304.30 210.00 813.50	3,195.70 80.00 200.00		0 53.56 268.46	61,618.13 12,594,12 28,592.05
Lebanon Lincoln Littleton	285 465 7,519		6,033.70 3,726.53	12,417.00 13,672.00 137,342.49	0 12,314.00	18,450.70 17,398.53 149,656.49	4,881.00 7,655.35 33,854.68	186.25 1,513.83 16,309.50	218.95 747.99 17.604.05	156.38 0 0	12,997.12 7,481.36 81,888.26	31.00	18,450.70 17,398 53 149,656.49
Manchester		1	u 			2425020142			1				

ぎす

## RECEIPTS AND EXPENDITURES OF THE DISTRICT COURT

# 8/1/74 to 12/31/74

.

' COURT	Total Criminal Cases	Total Cash on Hand 7/31/74	Total Fines Collected to 12/31/74	Total Bail Forfeits to 12/31/74	Total Receipts Columns 2/3/64	Total Paid to State	Total Court Expenses	Paid for Wirness fees & Iravel	Other Expenses	Paid to City or Town Treasurer	Bal. on Hand 12/31/74	Total Disbursements to 2/31/74
Merrimack Milford Nashua New London Newport Ossipee Paterborough Piaistow Plymouth Portsmouth Rochester Salem Sometsworth Wolfeboro	1776 1153 6235 562 866 485 751 863 540 693 1003 2301 265 465	371.83 2,565.01 0 2,959.00 2,964.87 17,636.49 6,359.61 1,000.00 3,936.18 281.94 616.72 246.81 2,231.01	36,723,32 25,846.50 148,133,81 15,720.00 10,137.00 10,137.00 10,915.00 10,952.63 26,599.00 30,275.00 52,398.35 • 9,645.00 12,968.00	0 5,398.06 850.00 1,355.00 0 0 150.00 250.00 50.00 2,230.00 0 0	37,095.15 28,411.51 153,531.87 16,640,00 22,184,00 13,101.87 36,461.49 17,274,61 11,742.63 30,785.18 30,606.94 55,245.07 9,891.81 15,199.01	13,288.0010,843.1048,754.948,041.007,959.753,744.2012,297.934,988.004,429.6511,525.5014,604.0125,141.353,227.945,133.20	1,805.46 277.10 13,627.10 272.81 244.75 591.91 766.91 766.91 437.53 713.45 794.85 4,425.10 594.58 569.59	3,833.80 1,883.40 12,056.38 103.20 2,541.00 399.04 1,308.53 53.92 786.52 1,788.23 2,313.36 2,438.16 629.00 664.56	1,583,51 0 522.66 130.38 150.00 D 116.93 312,31 0 240.00 0 0	17,880,00 13,674.40 79,193.53 7,630,33 11,298.31 8,096,72 22,088.12 11,496.36 4,776.62 4,776.62 16,400.00 12,500.00 22,940.46 3,400.00 8,426,50	142.64 150.00 0 70.06 9.61 120.00 0 1,000.00 357.00 154.72 300.03 2,040.29 5.85	37,095.15 28,411.51 153,531.87 16,640.00 12,184.00 13,101.87 36,461.49 17,274.61 11,742.63 30,785.18 30,666.94 55,245.07 9,891.81 15,199.01
Totals	56,407	90,284.06	1,278,474.98	71,896.78	1,440,655.82	505,287.56	72,268.95	97,277.58	46,849.63	\$97,821.62	21,150.48	1,440,655.82

<u>୍</u>ଷ୍ଣ :

# RECEIPTS AND EXPENDITURES OF THE DISTRICT COURTS 8/1/74 to 12/31/74

		SMAL	L CLAINS	CIVIL	CASES					-	
		Total Fees Collected	Total Fees Paid to City or Town	Total Fees Collected	Total Fees Paid to City or Town				¢		
	Auburn Berlin Claremont Colebrook Concord Conway Derry Derry Dover Durham	\$ 86.80 257.00 428.31 86.75 259.00 282.00 91.34 443.25 35.00	\$ 70.15 257.00 428.31 40.90 1,377.41 282.00 91.34 334.90 35.00	\$ 104.00 94.48 118.15 20.50 1,271.77 136.00 524.05 281.00 20.00	\$ 104.00 94.48 118.15 20.50 1,940.58 136.00 524.05 281.00 20.00				Q 4		
	Exeter Franklin Goffstown Gorham Hampton Hanover Haverhill	233.61 412.48 70.99 31.75 184.28 162.00 64.00	169.06 412.48 41.96 21.00 184.28 162.00 64.00	336.20 232.00 76.80 6.00 358.65 54.90 15.00	336.20 232.00 76.80 6.00 358.65 54.90 15.00		4 <sup>3</sup>		;		
<b>N</b> 211	Nanniker Hillsborough Hooksett 20 Jaffrey Keene Laconia Lancaster Lebanon	43.50 107.86 105.25 91.88 1,396.62 795.00 88.00 260.15	43.50 107.86 105.25 91.88 1,367.77 676.85 10.00 260.15	25,00 38.60 84.20 149.66 1,254.40 527.00 7,80 112,00	25.00 38.60 84.20 149.66 1,128.59 527.00 7.80 112.00	а. 1			κ.		
	Lincoln Littleton	24.00	24.00 24.00	5.00	5.00			•			

 $\partial$ 

ł.

	SWALL	CLAINS	1	L CASES	e rice plantane plantane Trisco	<u>in airtin airtin airti</u>		<del>ia, ina si na st</del> i					<u>antinistiona</u>	
	Total Fees Collected	Total Fees Paid to City or Town	Total Fees Collected	Total Fees Paid to City or Town	9			943 	2	A	ų			
Manchester Marrimack Milford Naw London Newyort Ossipee Peterborough Plaistow Plymouth Portsmouth Rochester Salem Somersworth Wolfeboro	\$876.36 187.00 513.20 27.00 75.00 308.15 74.60 222.45 135.00 237.00 373.10 250.45 102.00 181.50	\$479.16 122.75 513.20 00 427.50 0 56.15 475.25 135.00 465.60 273.00 250.45 102.00 181.50	\$1,593.00 225.00 158.00 00 24.00 63.00 77.00 94.20 285.60 234.95 979.83 342.00 319.00 96.00 42.00	\$1,593.00 0 158\00 34.00 263.80 0 94.20 651.12 195.95 2,094.38 342.00 319.00 96.00 42.00		 <b>č</b>	t.							
TOTAL	9,627.63	10,181.61	10,386.74	0 <sup>.</sup>	<u>, , , , , , , , , , , , , , , , , , , </u>	 		<b></b>	Q 2 0	an an tha an	<u> </u>			
				( <u>)</u> 11		 	ه 					- inge tour it to	0 0	
		Ņ	Ũ		<b>N</b> :	а <b>*</b>						0		. 0

Willy .

. . . . . . . . .

- C

e 0

0

ñ

0

0

õ

0

a na seren en su seren de la carte de l

 $\leq 1$ 

Ŋ

 $\mathcal{P}$ 

 $^{\circ}$ 

. 59

0

Q

#### STATISTICS ON WORK OF DISTRICT COURTS for Period August 1, 1974 to December 31, 1974

COURT	TOTAL ALL <u>CASES</u> Criminal Juvenile Civil Small Claims	Total Criminal Car 8/31/74 to 12/31/7	Violations	Misdemeanors	<b>i</b>	felonies - B	Not Guilty Pleas	Found Not Guilty	Nol Prossed	Appealed	Ø
Auburn Berlin Claremont Colebrook Concord Dover Daver Davham Brater Frankin Gofham Hamyton Hanover Haverhill Henniker Hillsbarough Hooksetz Jaffrey Keene Laconia Lancaster	794 602 1,687 268 5,634 1,046 1,205 3,261 1,178 754 1,137 711 484 2,352 563 398 611 814 1,083 866 4,012 2,495 654	722 506 1,428 233 5,224 830 879 2,963 1,150 352 934 635 463 2,191 449 352 575 754 751 3,500 2,042 564	608 298 1,155 143 3,116 705 540 1,482 980 511 591 446 380 1,593 332 226 523 639 824 4 2,747 1,748 507	104 186 222 81 309 1,451 152 36 307 156 74 579 107 104 50 109 148 739 689 196 53	0 11 21 2 5 1 0 4 0 9 0 0 0 0 0 3 15 0 0 5 6 3 72 0	10 11 30 7 25 10 30 26 18 5 27 33 9 19 7 7 7 2 6 14 26 4	69 96 323 250 73 135 1,350 128 100 162 87 47 327 28 20 51 51 51 98 36 249 397 23	$ \begin{array}{c} 13\\ 21\\ 26\\ 7\\ 42\\ 13\\ 35\\ 16\\ 16\\ 6\\ 34\\ 9\\ 4\\ 65\\ 10\\ 5\\ 14\\ 7\\ 26\\ 4\\ 5\\ 3\\ 3\\ 3\\ 3\\ 3\\ 3\\ 3\\ 3\\ 3\\ 3\\ 3\\ 3\\ 3\\$	31 17 118 13 122 39 35 37 47 11 11 113 55 13 47 44 8 18 27 36 25 124 129 10	19 12 4 3 26 17 14 52 39 19 6 2 10 33 2 5 12 11 6 8 42 42 4	

التشترة

Q

 $\odot$ 

# STATISTICS ON WORK OF DISTRICT COURTS for Period August 1, 1974 to December 31, 1974

 $\mathcal{O}$ 

P

Court	TOTAL ALL CASES Criminal Juvenile Civil Small Claims	Total Criminal Cases 8/31/74 to 12/31/74	Violations	ki sdemeanor s	Felonies - A Felonies - B Not Guilty Pleas	Found Not Guilty	Nol. Prossed	Appealed	
Lebanon Littleton Mancheater Merrimack Milford Nashua New London Newport Øssipee Paterborugh Plaistow Plaistow Plaistow Plaistow Sontrawoth Rochester Salem Somersworth Wolfeboro	1,353 324 587 6,663 2,044 1,375 7,340 588 994 598 813 1,002 652 1,011 1,301 2,526 378 558	1,182 310 465 7,519 1,776 1,153 6,235 562 866 485 751 863 540 693 1,003 2,301 265 465	865 234 330 6,197 1,297 33 3513 675 383 645 758 391 395 778 1,755 183 . 306	286 76 113 1,140 420 232 6,100 42 147 92 95 96 142 259 199 494 64 154	$\begin{array}{c ccccccccccccccccccccccccccccccccccc$	$\begin{array}{c} 22 \\ 1 \\ 8 \\ 221 \\ 19 \\ 87 \\ 50 \\ 5 \\ 45 \\ 3 \\ 12 \\ 11 \\ 21 \\ 21 \\ 13 \\ 13 \\ 14 \\ 11 \\ 0 \\ 26 \end{array}$	31 4 45 751 63 41 210 9 56 23 58 27 41 71 71 56 8 42 33 38	3 4 53 53 30 100 2 11 4 24 4 9 17 48 29 9 9 17 48 29 9 9 9 9	с ()
TOTALS	64,149	54,616	36,379	18,802	295 -901 6,954	v <b>1,094</b> °	2,773	<b>793</b>	

Ċ

٠.

0

#### STATISTICS ON WORK OF DISTRICT COURTS for the period 8/1/74 to 12/31/74

CIVIL CASES

MOTOF VEHICI		SMALL CLAIMS CASES	LANDLORD AND TENANT CASES			
CRIMINAL CASES (Continued) Drunkenness Otty or Town Motor Vehicle Violations	Motor Vehicle Violations Neglected Children Delinguent Children Children's Cases Transferre to Superior Court	Small Claims Fending 7/31/74 Small Claims Entered 8/1/74 thru 12/31/74 Small Claims TRied Small Claims Defaulted Small Claims Settled Small Claims Nithdrawn or Biamissed B/1/74 thru 12/31/74	Landlord and Tenant Cases Fending 7/31/74 Eandlord and Tenant Cases Entered Landlord and Tenant Cases Tried Landlord and Tenant Cases Settled Cases Settled Landlord and Tenant Cases Settled tandlord and Tenant Cases Landlord and Tenant			
Berlin         15         45         2           Claremont         63         89         2           Calebrock         9         0         1           Concord         624         893         46           Conway         5         16         5           Derry         15         20         5           Dover         26         90         1           Durbam         9         22         8           Exater         2         16         4           Goffstoun         33         4         3           Hampton         44         72         1           Hanover         4         34         34           Huentker         2         6         2           Hillsborough         8         3         3	88         2         9         0           83         1         17         0           16         3         17         0           32         0         5         0           70         4         97         0           12         1         -5         1           15         1         35         0           75         12         23         0           92         0         8         0           66         7         21         0           64         1         30         0           52         2         29         0           67         4         27         0           97         0         15         0           57         2         6         0           67         4         27         0           97         0         13         0           12         3         7         0           13         0         0         5         0           08         5         21         0         7           08         5         21	$\begin{array}{c ccccccccccccccccccccccccccccccccccc$	$\begin{array}{cccccccccccccccccccccccccccccccccccc$			

Ň

# STATISTICS DN WORK OF DISTRICT COURTS (Continued) for the period 8/1/74 thru 12/31/74

CIVIL CASES

MOTER JUVENILE	CIVIL CASES		
VEUICLES CASES	SMALL CLAIMS CASES	LANDLORD AND TENANT CASES"	
Anno Cathrinki CASES (continued) Drunkenness City or Town Motor Vehicle Violations State Motor Vehicle Violations State Motor Vehicle Violations Betor Vehicle Violations Motor Vehicle Violations Delinquent Children Children's Cases Transferred to Superior Coutt	Small Claims Pending 7/31/74 Small Claims Entered 8/1/74 thru 12/31/74 Small Claims Tried Small Claims Defaulted Small Claims Settled Small Claims Settled Small Claims Withdrawn or Dismissed 8/1/74 thru 12/31/74	Landlord and Tenant Cases Fending 7/31/74 Cases Fending and Tenant Cases Entered Landlord and Tenant Cases Tried Landlord and Tenant Cases Defaulted Landlord and Tenant Cases Settled Landlord and Tenant Cases Settled Athdrawn or Dismissed Athdrawn or Dismissed Athdrawn dat Tenant	
Laconia         56         70         1102         8         70         0           Lancaster         6         3         558         4         4         0           Lepanon         5         14         959         0         19         0           Lincoln         1         17         159         0         4         0           Litcleton         9         5357         3         4         0           Marchmack         9         0         1288         3         121         0           Mifford         11         109         794         36         0         0           New London         0         0         513         0         4         0           Newport         15         101         503         4         53         0           Newport         15         101         503         4         53         0           Newport         15         101         503         4         53         0           Plaistow         1         61         540         3         12         0           Plymouth         11         33         472	$\begin{array}{cccccccccccccccccccccccccccccccccccc$	$\begin{array}{cccccccccccccccccccccccccccccccccccc$	
	405 4684 578 1966 1650 407	24 455 68 196 67 31 23	

0

٠<u>۵</u>

# DISPOSITION OF CIVIL CASES IN DISTRICT COURTS Period 8/1/74 thru 12/31/74

CIVIL CASES

TYPES OF CIVIL CASE

Civil Cases Fending	Damage to Persons or
7/31/74	Property
7/31/74	Contracts
Civil Cases Entered	(notes-debts)
8/1/74 thru 12/31/74	Appeals or transfers
Civil Cases Entered	to Superior Court
Civil Cases Defaulted	to Superior Court
Civil Cases Settled	to Superior Court
Civil Cases Settled	12/31/74
Auburn       14       19       5       6       4       6         Berlin       0       3       1       2       0       0         Clatemont:       0       26       9       11       6       0         Colcbrock       0       3       0       0       0       3         Concord       62       133       39       27       51       3         Conway       11       19       0       9       5       1         Derry       5       105       8       25       9       42         Dover       0       65       23       30       10       2         Dutham       0       5       1       2       0         Exeter       9       61       5       38       8       0         Franklin       18       55       13       37       4       8         Goffstown       5       14       1       6       4       1         Gortham       0       0       0       0       0       0         Hampton       0       5       12       38       4       8 <tr< td=""><td><math display="block">\begin{array}{cccccccccccccccccccccccccccccccccccc</math></td></tr<>	$\begin{array}{cccccccccccccccccccccccccccccccccccc$

## DISPOSITION OF CIVIL CASES IN DISTRICT COURTS Period 8/1/74 thru 12/31/74

<u>مراجع مراجع من المراجع المراجع</u>	CIVIL C	ASES					TYPES OF CIVIL CAS	-
COURT	Civil Cases Pending 7/31/74	Civil Cáses Entered 8/1/74 thru 12/31/74	Civil Cases Tried	Civil Cases Defaulted	Civil Cases Settled	Civil Cases Withdrawn or Dismissed	Damage to Tersons or Property Contracts (notes-debts) Appeals or transfers to Superior Court to Supreme Court	Civil Cases Pending 12/31/74
Manchester Merrimack Milford Neshua New London Newport Ossipee Peterborough Plaistow Plaistow Plaistow Plaistow Portshouth Rochester Salem Somersyorth Wolfeboro	123 2 19 17 3 0 0 0 9 4 3 0 10 3 2	351 23 33 300 5 15 17 16 38 20 68 68 68 58 21 10	32 4 2 85 0 4 1 1 14 3 7 10 8 3 2	178 9 20 95 1 7 9 6 12 2 38 25 24 9 7	49 6 2 51 4 3 2 4 6 16 10 28 4 1 2	40 0 3 29 0 1 0 2 0 7 5 2 3 2 2	$\begin{array}{cccccccccccccccccccccccccccccccccccc$	175 6 25 52 3 0 5 5 13 3 9 0 30 8 4
TOTAL	475	1,939	326	810	336	142	609 1,552 31 2	699

0

• 65

## RECEIPTS AND DISBURSEMENTS OF MTHE DISTRICT COURTS

January 1, 1975 to July 31, 1975

			199 199	<u> </u>			•		<u></u>					
	L/	Total Criminal Cases	Total Cash on Hand 1/1/75	Total Fines Collected to 7/31/	Total Bail For <del>.</del> feits to 7/31/75	Total Receipts (Columns 2,3,& 4)	Total Paid to State	Total Court Expen-	Paid for Witness Fees and Travel	Other Expenses	Paid to City or Town Treasurer	Balance on Hand 7/31/75	Total Disbursement to 7/31/75	· · ·
	Auburn Berlin Claremont Colebrook Concord Convay Derry Dover Durham Exeter Franklin Goffatown Gorham Hampton Hanover Haverhill Henniker Hillsboroug Hockaett Jaffrey Keene Lancaster Lebanon	1045 695 4532 3346 678 1521	$\begin{array}{c} 25.00\\ \theta\\ 4204.00\\ 1522.73\\ \theta\\ 30.00\\ \theta\\ 0\\ \theta\\ \theta\\ \theta\\ \theta\\ 89.35\\ 1000.00\\ 2950.00\\ 100.00\\ 100.00\\ 1185.00\\ 234.47\\ \theta\\ 388.29\\ \theta\\ 1241.33\\ \theta\\ 3385.29\\ \theta\\ 1241.33\\ \theta\\ 335.56\\ 268.46\\ 268$	18,466.00 17,980.00 50,209.00 14,752.00 137,593.73 20,365.00 41,686.90 59,868.30 31,977.27 24,170.00 28,692.00 21,843.00 8,595.00 100,367.91 10,064.75 13,035.00 19,465.00 13,840.00 26,939.00 17,374.00 75,818.00 96,398.35 15,277.30 39,220.00	$\begin{array}{c} \theta \\ 300.00 \\ 29,899.84 \\ 25.00 \\ 750.00 \\ 625.00 \\ 150.00 \\ \theta \\ 200.00 \\ \theta \\ 150.00 \\ \theta \\ 150.00 \\ \theta \\ 150.00 \\ \theta \\ 100.3350.00 \\ \theta \\ 0 \\ 1050.00 \\ \theta \\ 0 \\ 300.00 \\ 3350.00 \\ \theta \\ 0 \\ 0 \\ 0 \\ 0 \\ 0 \\ 0 \\ 0 \\ 0 \\$	18,491.00 18,280.00 84,312.84 16,299.73 138,343.73 21,020.00 41,836.90 60,068.30 32,277.27 24,170.00 22,082.35 9,644.00 105,667.91 10,164.75 14,245.00 19,699.47 13,840.00 28,377.29 17,374.00 77,359.33 99,734.35 15,655.86 39,488.46 10,1120	8,890.80 6,517.00 16,133.91 6,468.84 50,323.00 8,483.56 18,179.30 24,964.00 12,706.10 11,473.00 10,695.76 8,341.60 3,442.00 46,562.88 3,535.54 7,170.00 7,961.00 7,961.00 7328.50 25,671.10 40,728.53 7,761.40 18,373.00	1130.09 173.08 2357.29 1388.44 8195.53 2239.32 6165.29 1745.81 2570.00 838.60 1284.62 1393.85 898.62 5156.41 1165.55 373.03 943.87 384.30 1481.14 69.12 4506.14 4761.04 528.20 1021.55	452.16 1995.00 1920.00 959.76 10592.20 1411.92 3321.06 4222.00 2442.80 3037.92 2057.60 81.00 5141.76 286.00 300.00 1320.60 769.50 769.50 5038.10 300.00 1685.00 1685.00	9 828646.00 9 9 140.00 9 9 140.00 9 9 140.00 9 9 9 140.00 9 9 9 9 2491.12 9 9 9 9	3613.51 10494.92 24934.{%} 6000.00 8855.20 14067.35 28894.62 12000.00 10508.40 10234.17 8654.10 3722.38 45410.34 5147.66 5771.00 8000.00 7470.62 8850.00 7470.62 8850.00 7470.62 8850.00 7470.62 8850.00 7470.62 8850.00 7470.62 8850.00 7470.62 8850.00 7470.62 8850.00 7470.62 8850.00 7470.62 8850.00 7470.62 8850.00 7470.62 8850.00 7470.62 8850.00 7470.62 8850.00 7470.62 8850.00 7470.62 8850.00 7470.62 8850.00 7470.62 8850.00 7470.62 800.00 800.00 7470.62 800.00 800.00 7470.62 800.00 7470.62 800.00 7470.62 800.00 7470.62 740.00 7470.62 740.00 7470.62 740.00 7470.62 740.00 7470.62 70 700.000 700.000 700.00000000	$\begin{array}{c} 4404.84\\ \\ \\ \\ \\ \\ \\ \\ \\ \\ \\ \\ \\ \\ \\ \\ \\ \\ \\ $	18491.00 18280.00 84312.84 16299.73 138343.73 21020.00 41836.90 60068.30 32277.27 24170.00 28692.00 22692.35 9644.00 106667.91 10164.75 14245.00 19699.47 13840.00 28377.29 17374.00 77359.33 99734.35	
<b>.</b> -	Linceln Littleton Manchester Merrimack	602 857 12,272 2264	26.00 9 9 142.64	19,685.00 21,355.00 219,616.16 54,806.78	200.00 9 22,794,48 9	19,911.00 21,355.00 242,410.64 54,949.42	9,075.00 8,739.60 50,944.67 20,171.18	599.86 1724.57 29584.07 3746.64	214.50 1091.00 23227.89 3923.60	9 9 9	9527.14 6052.79 138654.01 27108.00	494.50 3747.04 <del>0</del> <del>0</del>	19911.00 21355.00 242410.64 54949.42	• •

265

Q

8

14

										· · · · · · · · · · · · · · · · · · ·		يسمأن وتستعيثه وتوجيت والعرب	
	Total Criminal Cases	Total Cash oh Hand 1/1/75	Total Fines Col- lected to 7/31/75	Total Bail For- feitures to 7/31/7	Total Receipts	Total Paid to Stat	Tótal Court Expanses	Raid for Witness Fees and Travel <	Other Expenses	Faid to City or Town Treasurer	Balance Cash on Hand, 7/31/75	Total Dispurse- ments to 7/31/75	
Hilford Nashua New London Newport Ossipee Peterboroug Plaistow Plymouth Portsmouth Rochester Salem Somersworth Wolfeboro	1035 1031 1633 1476 2648	θ 70.00 θ 120.00 θ	187728.37 31802.00 23724.00 14934.00 24828.00 15195.00	305.50 337.00 50.00 675.00 9 420.00 800.00 1500.00 2870.00 200.00 9	42,424.00 188,065.37 31,922.00 24,399.00 15,054,00 24,903.00 15,195.00 22,101.63 49,282.13 42,184.67 73,814.60 24,067.79 15,887,85	17,459.63 54,097.92 15,797.12 11,115.00 6,531.20 8,674.00 7,214.00 5,892.19 19,852.40 18,999.63 32,987.00 9,242.38 8,793.00	3181.45 23964.73 998.58 619.48 554.25 1995.65 1074.30 2896.54 1396.13 1781.84 3758.24 4138.72 2067.25	2435.61 14456.60 296.28 2542.00 451.85 1926.55 283.60 400.26 3238.20 3057.72 3621.72 3621.96	9 9 603.55 9 9 9 9 9 9 9 9 9 9 9 9 9 9 9 9 9 9	$\begin{array}{c} 16,562.48\\ 95,546.12\\ 14,760.02\\ 9,518.97\\ 5,797.16\\ 0\\ 11,912.64\\ 20,200.00\\ 18,000.00\\ 33,173.26\\ 9,200.00\\ 3,600.00\\ \end{array}$	2784.83 0 70.00 0 1719.54 12306.82 90.00 1000.00 4595.40 345.43 275.00 13.49 745.64	42,424,00 188,065,37 31,922.00 24,399.00 15,054.00 24,903.00 15,195.00 22,101,63 49,822.13 42,184.67 73,814.66 24,067.79 15;887.85	
TOTAL	73,925	. 17958.82	1,777,331.00	70761.82	1,866,051.64	676,852.07	135, 473.19	119,279.78	33,374.57	836674.96	64397-07	1,866,051.64	

*ر*بر

3

3 -

$ \begin{array}{c c c c c c c c c c c c c c c c c c c $	i and the second se			<u> </u>			
Auburn199.050167.009Berlin0000Claremont560.99560.99180.85Colebrook27.0013.059.009.00Cancord1,132.9009Conway592.45350.18372.60Derry781.700468.00100.00Dover582.75142.45931.27Purham45.0045.0064.95Exeter370.53271.59508.40Sockar370.33271.59508.40Gorham42.3637.8614.25Hampton233.55233.55385.25Hanpton233.55233.55385.25Hanpton233.55233.55385.25Hanovar164.90162.0021.00Haverhill230.00188.0026.00Haniker134.68134.6852.15Hanovar164.95943.001558.40Haniker134.68134.60Haverhill100.23110.23Haverhill1302.00166.70Jaffrey245.60243.00Laconia1302.00165.00Laconia1302.00193.50Hanovar27.35193.50Haverhill160.00Lincoln46.5046.50Lincoln41.40Hanovar96.00Lincoln46.50Haverhill100.01Haverhill1302.00Haverhill <th><b>(1)</b></th> <th>Fees collected to</th> <th></th> <th>Fees collected to</th> <th></th> <th></th> <th></th>	<b>(1)</b>	Fees collected to		Fees collected to			
Berlin         0 <th>÷ .</th> <th>199.05</th> <th>A</th> <th>167.00</th> <th>А</th> <th></th> <th></th>	÷ .	199.05	A	167.00	А		
Claremonit         560.99         560.99         180.85         180.85           Colebrook         27.00         13.05         9.00         9.00           Concord         1,132.90         0         552.00         9           Conway         592.45         350.18         372.60         372.60           Darry         781.70         0         4686.00         100.00           Dover         582.75         142.45         931.27         931.27           Durtham         45.00         45.00         64.95         64.95           Exeter         370.53         271.59         508.40         506.40           Franklin         393.83         393.83         372.00         372.00           Goffstown         161.50         108.50         237.40         237.40           Gorham         42.36         37.86         14.25         14.25           Imapton         233.55         233.55         385.25         385.25           Imarover         267.10         26.00         21.00           Hemiker         134.68         134.66         52.15         52.15           Hanover         264.00         144.00         162.00         165.00 </th <th></th> <th></th> <th></th> <th></th> <th></th> <th></th> <th>· · · · ·</th>							· · · · ·
Colabrok         27.00         13.05         9.00         9.00           Concord         1,132.90         θ         552.00         θ           Conway         592.45         350.18         372.60         372.60           Darry         781.70         θ         468.00         100.00           Dover         582.75         142.45         931.27         931.27           Dutham         45.00         45.00         64.95         64.95           Exater         370.53         271.59         508.40         508.40           Goffstown         161.50         108.50         237.40         237.40           Goffstown         161.50         108.50         237.40         237.40           Gorham         42.36         37.86         14.25         14.25           Hampton         233.55         233.55         385.25         385.25           Hanovar         267.10         267.10         21.00         21.00           Henkert         134.66         134.68         52.15         52.15           Hilborough         110.23         110.23         78.60         78.60           Hokesett         144.00         162.00         162.00         <							
Gencord         1,122.90         0         552,00         9           Conway         592,45         350,18         372.60         372.60           Derry         781.70         0         468.00         100.00           Dover         582.75         142.45         931.27         931.27           Durbham         45.00         45.00         66.95         64.95           Exator         370,53         271.59         508.40         508.40           Ocffatown         161.50         108.50         237.40         237.40           Goffatown         233.55         385.25         385.25         385.25           Nampton         233.55         233.55         385.25         385.25           Namovar         267.10         21.00         21.00         100.00           Henriker         134.68         134.68         52.15         52.15           Hanovar         267.10         245.60         162.00         162.00           Henriker         134.68         134.68         52.15         52.15           Hillsborough         110.23         110.23         78.60         78.60           Hooksect         144.00         144.00         158.40 <th></th> <th></th> <th></th> <th></th> <th></th> <th></th> <th></th>							
Convey $592.45$ $350.18$ $372.60$ $372.60$ Darry $781.70$ $\theta$ $468.00$ $100.00$ Dover $582.75$ $142.45$ $931.27$ $931.27$ Durham $45.00$ $45.00$ $66.95$ $64.95$ Exator $370.53$ $271.59$ $508.40$ $508.40$ Franklin $393.83$ $393.83$ $372.00$ Goffstown $161.50$ $108.50$ $237.40$ $237.40$ Goffstown $23.55$ $233.55$ $385.25$ $14.25$ Nampton $233.55$ $233.55$ $385.25$ $385.25$ Nanovar $267.10$ $267.10$ $21.00$ $21.00$ Haverhill $230.00$ $188.00$ $26.00$ $21.00$ Hentker $134.68$ $134.68$ $52.15$ $52.15$ Natorugh $110.23$ $110.23$ $78.60$ $78.60$ Hoksett $144.00$ $142.00$ $162.00$ $162.00$ Jaffrey $245.60$ $245.60$ $183.74$ $183.74$ Laccaia $1302.00$ $1106.70$ $561.00$ $32.30$ Labanon $277.35$ $193.50$ $194.00$ $140.54$ Laccaia $1302.00$ $46.50$ $16.00$ $16.00$ Lincoln $41.40$ $41.40$ $11.00$ $11.00$ Manchaster $59.60$ $65.17$ $4033.02$ $4033.02$ Merrimack $480.00$ $374.30$ $265.00$ $9$ Mathua $6$ $9$ $9$ $9$			A .				
Darry         781.70         θ         468.00         100.00           Dover         582.75         142.45         931.27         931.27           Dutham         45.00         45.00         66.95         66.95           Exater         370.53         271.59         508.40         508.40           Franklin         393.83         392.83         372.00         372.00           Goffstown         161.50         108.50         237.40         237.40           Gorham         42.36         37.86         14.25         14.25           Hampton         233.55         233.55         385.25         385.25           Hanover         267.10         267.10         21.00         21.00           Hentker         134.68         134.63         52.15         52.15           Hillsborough         110.23         110.23         78.60         78.60           Hooksett         144.00         162.00         162.00         162.00           Jaffrey         245.60         245.60         183.74         183.74           Leconia         1302.00         1106.70         561.00         561.00           Laconia         1302.00         6.50         32.30			350.18				
Dover         582.75         142.45         931.27         931.27           Dutham         45.00         45.00         66.95         64.95           Exator         370.53         271.59         508.40         508.40           Franklin         393.83         393.83         372.00         372.00           Goffstown         161.50         108.50         237.40         237.40           Gorham         42.36         37.86         14.25         14.25           Hampton         233.55         233.55         385.25         385.25           Nanovar         267.10         26.00         21.00           Havethill         230.00         188.00         26.00         21.00           Havethill         230.00         188.00         26.00         21.00           Havethill         230.00         188.00         26.00         100           Havethill         230.00         144.00         162.00         162.00           Hanover         124.68         134.68         52.15         52.15           Hillsborugh         110.23         110.23         78.60         76.60           Hooksett         144.00         144.00         162.00							
Dutham         45.00         45.00         64.95         64.95           Exator         370.53         271.59         508.40         508.40           Franklin         393.83         393.83         372.00         372.00           Goffstown         161.50         108.50         237.40         237.40           Gorham         42.36         37.86         14.25         14.25           Namovar         267.10         267.10         21.00         21.00           Haverill         230.00         188.00         26.00         21.00           Haverill         230.00         188.00         26.00         21.00           Henniker         134.68         134.68         52.15         52.15           Hillsborough         110.23         12.00         162.00         162.00           Jaffrey         245.60         245.60         183.74         183.74           Keane         1164.95         943.00         158.40         1410.54           Laconia         1302.00         1106.70         561.00         32.30           Labanon         277.35         193.50         194.00         194.00           Lincoin         41.40         41.40 <td< th=""><th></th><th></th><th></th><th></th><th></th><th></th><th></th></td<>							
Exater         370.53         271.59         508.40         508.40           Franklin         393.83         393.83         372.00         372.00           Goffstown         161.50         108.50         237.40         237.40           Gornam         42.36         37.86         14.25         14.25           Nampton         233.55         233.55         385.25         385.25           Namover         267.10         267.10         21.00         21.00           Haverhill         230.00         188.00         26.00         21.00           Hentker         134.66         134.66         52.15         52.15           Hillsborough         110.23         110.23         78.60         78.60           Hooksett         144.00         162.00         162.00         162.00           Jaffrey         245.60         245.60         183.74         183.74           Laconia         1302.00         1106.70         561.00         561.00           Laconia         1302.00         1106.70         561.00         194.00           Labanon         277.35         193.50         194.00         194.00           Luncoln         41.40         41.40							
Franklin       393.83       393.83       372.00       372.00         Goffstown       161.50       100.50       237.40       237.40         Gorham       42.36       37.86       14.25       14.25         Hampton       233.55       233.55       385.25       385.25         Hanovar       267.10       267.10       21.00         Haverhill       230.00       188.00       26.00       21.00         Henniker       134.66       134.68       52.15       52.15         Hillsborough       110.23       110.23       78.60       78.60         Hokseatt       144.00       162.00       162.00       162.00         Jaffrey       245.60       245.60       158.40       1410.54         Laconia       1302.00       1106.70       561.00       52.30         Labanon       277.35       193.50       194.00       194.00       144.00         Lincoln       46.50       46.50       <							
Goffstown         161.50         108.50         237.40         217.40           Gorham         42.36         37.86         14.25         14.25           Hampton         233.55         233.55         385.25         385.25           Hanover         267.10         267.10         21.00           Haverhill         230.00         188.00         26.00         21.00           Henniker         134.66         134.66         52.15         52.15           Hillsborough         110.23         110.23         78.60         78.60           Hoksett         144.00         162.00         162.00         162.00           Jaffrey         245.60         245.60         183.74         183.74           Keene         1164.95         943.00         158.40         1410.54           Laconia         1302.00         1106.70         561.00         561.00           Laconia         1302.00         6.50         32.30         32.30           Laconia         1302.00         146.50         16.00         16.00           Laconia         1302.00         46.50         16.00         16.00           Laconia         1245.57         685.17         4033.02							
Gorham         42.36         37.86         14.25         14.25           Nampton         233.55         233.55         385.25         385.25         385.25           Namover         267.10         267.10         21.00         21.00           Naverhill         230.00         188.00         26.00         21.00           Naverhill         230.00         188.00         26.00         21.00           Naverhill         230.00         188.00         26.00         21.00           Hantker         134.68         134.66         52.15         52.15           Hillsborough         110.23         110.23         78.60         78.60           Nocksett         144.00         144.00         162.00         162.00           Jaffrey         245.60         245.60         183.74         183.74           Keene         1164.95         943.00         1588.40         1410.54           Laconia         1302.00         1106.70         561.00         561.00           Laconia         1302.00         6.50         32.30         32.30           Labanon         277.35         193.50         194.00         194.00           Lucoln         41.40							
Hampton       233.55       233.55       385.25       385.25         Hanovar       267.10       267.10       21.00       21.00         Haverhill       230.00       188.00       26.00       21.00         Haverhill       134.68       134.68       52.15       52.15         Hillsborough       110.23       110.23       78.60       78.60         Hocksett       144.00       162.00       162.00       162.00         Jaffrey       245.60       245.60       183.74       183.74         Keene       1164.95       943.00       1558.40       1410.54         Laccnia       1302.00       1106.70       561.00       561.00         Laccnia       1302.00       1106.70       561.00       194.00         Luconia       46.50       46.50       16.00       194.00         Lubanon       277.35       193.50       194.00       194.00         Lincoln       46.50       46.50       16.00       16.00         Littleton       41.40       41.40       11.00       11.00         Manchester       1245.57       685.17       4033.02       4033.02         Mertimack       480.00       374.30							
Hanover       267.10       267.10       21.00       21.00         Haverhill       230.00       188.00       26.00       21.00         Henniker       134.68       134.68       52.15       52.15         Hillsborough       110.23       110.23       78.60       78.60         Hooksett       144.00       144.00       162.00       162.00         Jaffrey       245.60       245.60       183.74       183.74         Laconia       1302.00       1106.70       561.00       561.00         Laconia       1302.00       1106.70       561.00       194.00         Lancaster       59.80       6.50       32.30       32.30         Lucoin       41.40       41.40       11.00       194.00         Lincoln       45.50       46.50       16.00       16.00         Littleton       41.40       41.40       11.00       11.00         Marrimack       480.00       374.30       265.00       6         Milford       907.73       9       321.90       -0         Mathua       9       9       9       9       -0			000 CE				r"
Haverhill       230.00       188.00       26.00       21.00         Henniker       134.68       134.68       52.15       52.15         Hillsborough       110.23       110.23       78.60       78.60         Hooksatt       144.00       144.00       162.00       162.00         Jaffrey       245.60       245.60       183.74       183.74         Keene       1164.95       943.00       1558.40       1410.54         Laconia       1302.00       1106.70       561.00       561.00         Lancaster       59.80       6.50       32.30       32.30         Lubanon       277.35       193.50       194.00       164.00         Lincoln       46.50       46.50       16.00       16.00         Littleton       41.40       11.00       11.00         Marchaster       1245.57       685.17       403.02       4033.02         Marchaster       1245.57       685.17       4033.02       4033.02         Marchaster       907.73       9       321.90       -0         Mathaua       9       9       9       9       9							
Henniker       134,68       134,68       52,15       52,15         Hillsborough       110.23       110.23       78,60       78,60         Hocksett       144,00       162,00       162,00       162,00         Jaffrey       245,60       245,60       183,74       183,74         Keane       1164,95       943,00       1558,40       1410.54         Laconia       1302,00       1106,70       561,00       52,30         Laconia       59,80       6,50       32,30       32,30         Lobanon       277,35       193,50       194,00       194,00         Lincoin       46,50       46,50       16,00       16,00         Manchester       1245,57       685,17       4033,02       4033,02         Marrimack       480,00       374,30       265,00       0         Milford       907,73       9       321,90       -0         Mashua       0       0       0       0       0							
Hillsborough       110.23       110.23       78.60       78.60         Hooksett       144.00       144.00       162.00       162.00         Jaffrey       245.60       245.60       183.74       183.74         Laconia       1302.00       1106.70       561.00       561.00         Laconia       1302.00       1106.70       561.00       561.00         Lancaster       59.80       6.50       32.30       32.30         Lubanon       277.35       193.50       194.00       140.00         Lincoln       46.50       46.50       16.00       16.00         Littlaton       41.40       41.40       11.00       11.00         Marchester       1245.57       685.17       403.02       403.02         Martimack       480.00       374.30       265.00       6         Milford       907.73       9       321.90       -0         Mashua       0       0       0       0       0							
Hooksatt       144.00       144.00       162.00       162.00         Jaffrey       245.60       245.60       183.74       183.74         Keene       1164.95       943.00       1558.40       1410.54         Laconia       1302.00       1106.70       561.00       561.00         Lacaster       59.80       6.50       32.30       32.30         Lobanon       277.35       193.50       194.00       194.00         Lincoln       46.50       46.50       16.00       16.00         Littleton       41.40       41.40       11.00       100         Marchaster       122.57       685.17       403.02       4033.02         Merrimack       480.00       374.30       265.00       0         Mathesta       0       0       0       0							
Jaffrey     245:60     245:60     183.74     183.74       Kcene     1164.95     943.00     1558.40     1410.54       Laconia     1302.00     1106.70     561.00     561.00       Laceaster     59.80     6.50     32.30     32.30       Lebanon     277.35     193.50     194.00     194.00       Lincoln     46.50     46.50     16.00     16.00       Manchester     1245.57     685.17     4033.02     4033.02       Merrimack     480.00     374.30     265.00     6       Milford     907.73     9     321.90     -0       Mashua     0     0     0     0							
Keene         1164,95         943.00         1558.40         1410.54           Laconia         1302.00         1106.70         561.00         561.00           Lancaster         59.80         6.50         32.30         32.30           Løbanon         277.35         193.50         194.00         194.00           Lincoln         46.50         46.50         16.00         16.00           Littleton         41.40         41.40         11.00         11.00           Marchester         1245.57         685.17         4033.02         4033.02           Merrimack         480.00         374.30         265.00         6           Mathwa         0         0         0         0					183.74		
Laconia         1302.00         1106.70         561.00         561.00           Lancaster         59.80         6.50         32.30         32.30           Labanon         277.35         193.50         194.00         194.00           Lincoln         46.50         46.50         16.00         16.00           Littleton         41.40         41.40         11.00         100           Manchester         1245.57         685.17         4033.02         4033.02           Merrimack         480.00         374.30         265.00         0           Mathasta         0         0         0         0							
Lancaster         59.80         6.50         32.30         32.30           Løbanon         277.35         193.50         194.00         194,00           Lincoln         46.50         46.50         16.00         16.00           Litclaton         41.40         41.40         11.00         11.00           Manchester         1245.57         685.17         4033.02         4033.02           Merrimack         480.00         374.30         265.00         0           Milford         907.73         0         321.90         -0           Nashua         0         0         0         0         0							
Lebanon         277.35         193.50         194.00         194.00           Lincoln         46.50         46.50         16.00         16.00           Littlaton         41.40         41.40         11.00         11.00           Manchaster         1245.57         685.17         4033.02         4033.02           Marrimack         480.00         374.30         265.00         θ           Milford         907.73         θ         321.90         -0           Mashua         θ         θ         θ         θ	Lancaster	59.80					
Lincoln         46.50         46.50         16.00         16.00           Littlaton         41.40         41.40         11.00         11.00           Manchester         1245.57         685.17         4033.02         4033.02           Merrimack         480.00         374.30         265.00         θ           Milford         907.73         θ         321.90         -0           Mashaua         θ         θ         θ         θ						. •	
Littlaton         41.40         41.40         11.00         11.00           Manchastar         1245.57         685.17         4033.02         4033.02           Marrimack         480.00         374.30         265.00         0           Milford         907.73         0         321.90         -0           Nashua         0         0         0         0							1. A.
Manchester         1245.57         685.17         4033.02         4033.02           Merrimack         480.00         374.30         265.00         θ           Milford         907.73         θ         321.90         -0           Mathua         θ         θ         θ         θ	Littleton						1.e
Merrimock         480.00         374.30         265.00         0           Milford         907.73         9         321.90         -0           Nashua         0         0         0         0	Manchester	1245.57	685.17				
Milford 907.73 0 321.90 0 Kashua 0 0 0 0					8		
Nashua 9 9 9 9					-0	4	
					. <b>e</b>		
		42.00	42.00	50.60	50.60		
1 , $1$ ,	· · · ·					•	
				K.			

1ŝ

衝

## RECEIPTS AND DISBURSEMENTS OF DISTRICT COURTS JANUARY 1, 1975 to JULY 31, 1975 SMALL CLAIMS AND CIVIL CASES

.8

 $\sim$ 

		SMALL CLAIMS Fees collected to 7/31/75	Fees paid to City or Town to 7/31/75	CIVIL CASES Fees collected to 7/31/75	Fees paid to City or Town to 7/31/75			
e C	Newport Ossipee Peterboro Plaistow Plymouth Portsmouth Rochester Salem Somarsworth Wolfeboro	192,00 457,10 94,00 432,60 183,75 508,65 560,00 440,10 147,00 207,00	192.00 0 9 183.75 9 440.10 147.00 9	192.70 133.00 54.00 367.70 419.50 1646.02 410.30 625.00 42.00 155.10	$ \begin{array}{c} 192.70\\ \theta\\ 9\\ 367.70\\ 419.50\\ \theta\\ 625.00\\ 42.00\\ 155.10\\ \end{array} $			
	TOTAL	12,532.33	7648.53	15,875.00	11,804.92	υ.	 	

()

 $\mathfrak{I}_G$ 

- 25

. 69

ø

¢13				CRIMINA	L CASES						v	MOTOR EHICLES	
COURT	TOTAL ALL CASES Criminal Juvenile Small Cloims Civil	Total Criminal Cases	Violations	Misdemeanors	Felonies – Å	Felonies - B	Respondent Fleads Not Guilty	Respondent Found Not Guilty	Cases Nol Prossed	Cases Appealed	Drunkenness City or Town	Violations M.V. State Violations Motor Vehicles	
Auburn Berlin Glaremont Colebrook Concord Derry Dover Durham Exeter Franklin Coifstown Gorham Hamyton Hamyton Hanover Haverhill Henniker Hillsboroug Hooksett Jaffrey Keène Lancaster Lobanon Littleton Manchester Hiriord	919 690 2254 542 8052 1222 2218 2895 1262 1218 1702 114(1 491 3588 747 419 908 1968 3704 761 1753 624 747 13,869 2,658 2,046	761 539 1920 465 7338 858 1379 2332 1223 927 1398 1022 452 3277 591 313 871 529 1038 751 1117 3019 678 1521 602 576 12,266 2,264 1,570	628 231 1485 336 5244 580 844 0 1018 653 1042 806 378 2505 428 229 749 431 832 739 119 2187 639 1066 456 391 10,479 51	124 283 386 131 2000 263 475 2882 188 259 337 184 59 739 141 79 114 95 179 114 95 179 4 4 900 731 29 432 151 1522 469 215	5 2 10 0 15 4 17 10 - 2 5 0 0 0 17 1 0 0 9 4 40 2 1 9 0 19 0 39	3 39 8 79 11 43 40 17 13 31 5 14 8 3 35 5 14 8 3 18 22 4 61 8 22 4 15 265 0 13	92 138 458 76 210 61 259 110 154 129 231 127 21 302 30 14 64 32 95 36 266 373 64 90 21 85 1707 262 164	18 31 57 12 52 16 62 12 26 52 24 5 24 8 4 21 3 17 4 31 62 21 3 17 4 31 26 52 24 21 26 52 21 26 52 20 21 20 20 20 20 20 20 20 20 20 20	33 34 241 37 209 57 115 78 65 43 109 54 14 188 38 6 30 30 30 30 50 50 25 105 113 42 47 5 62 1149 79 33	2 73 1 9 54 92 21 21 21 21 8 0 56 5 3 8 6 75 1 6 6 75 1 6 6 4 4 14 2 8 8 8 8 6 4 4 14 2 8 8 8 8 6 7 5 1 9 2 30 21 21 21 21 21 21 21 21 21 21 21 21 21	$\begin{array}{cccccccccccccccccccccccccccccccccccc$	10         661           28         259           10         979           3         344           44         200           10         622           82         703           50         1882           16         1008           6         774           11         932           25         769           9         342           84         2340           52         376           82         340           52         721           12         378           25         761           28         389           0         673           50         2849           34         129           34         1299           34         1299           34         1299           18         546           7         390           34         3521           25         561           93         3521           25         1561	
70			1								1		

STATISTICS ON WORK OF DISTRICT COURTS FOR PERIOD JANUARY 1, 1975 to JULY 31, 1975

## STATISTICS ON WORK OF DISTRICT COURTS PERIOD JANUARY 1, 1975 to JULY 31, 1975 (Continued)

ッ

	a			CRIMINAL CAS	3S				0	MOTOR VEHICLES
TOTAL ALL Criminal Juvenile Small Cla: Civil	ter l	Violations	Misdemors	reionies - A	Felories – B	Respondent Pleads Not Guilty	Respondent Found Not Guilty	Cases NoI Prossed	Cases Appealed Drunkenness	City of Toon Violations M.V. State Violations Botor Vehicles
Nashua 7197 New London 1259 Newport 435 Ossipet 908 Petersborough 1087 Plaistow 1289 PJymouth 1183 Portsmouth 2211 Rochester 3097 Salem 3086 Somersworth 902 Wolfeboro 6 694	5214 1216 252 1024 1035 1031 1633 1476 2631 759 570	3830 1138 55 620 845 795 851 1106 1179 1991 22 285	1218 73 164 89 1.62 204 160 477 275 589 106 266	8 0 4 9 9 9 3 1 0 5 4 10	158 5 29 12 15 27 17 49 22 46 17 9	732 22 171 24 124 10 53 168 207 319 54 79	84 7 74 5 17 29 19 35 27 15 8 27	415 17 43 17 66 0 60 39 151 74 73 42 70	123 243 1 0 10 7 2 0 45 15 18 1 4 50 33 30 77 32 28 16 26 35 36 8	817 2872 0 1138 100 647 23 645 38 840 60 840 15 767 129 996 126 933 186 1786 61 514 3 401
83,465	69,109	47,853	17,401	343	1,206	7,734	1,325	4,158	1.147 1.340	11,248 45,621

## STATISTICS ON WORK OF DISTRICT COURTS for Period January 1, 1975 to July 31, 1975

 $\odot$ 

han an air an air an an air an	JUVENILES	SMALL CLAIMS	LANDLORD AND TENANT
COURT	Meglected Children Belinquent Children Delinquent Children to Superior Court PINS (Persons in need	pervision) Claims Pendin L, 1975 Ed, Jan. 1 to 31., 1975 Claims Tried Claims Tried claims defeul	or dismissed thorsed or dismissed July 31, 1975 Small Claims Fending Landlord and Tenant Pending 12/31/76 31, 1975 31, 1975 31, 1975 Defaulted Settled Withdrawn or Dismissed Withdrawn or Dismissed
Auburn Berlin Claremont Colebrook Concord Conway Derry Dover Durham Exeter Franklin Goffstown Oorham Hamyton Hanover Haverhill Henniker Hillsborough Hooksett Jaffrey Keena Laconia Laconia Lancaster Littlaton	$ \begin{array}{cccccccccccccccccccccccccccccccccccc$	$ \begin{array}{cccccccccccccccccccccccccccccccccccc$	$\begin{array}{cccccccccccccccccccccccccccccccccccc$

0

17

C

 $\odot$ 

## STATISTICS ON WORK OF DISTRICT COURTS For Period January 1, 1975 to July 31, 1975

		ا <b>ر</b>	UVENILES			<u></u>	نىر مىرىيىيىتى ئىرىمەر مىرىيىيىتى		SMALL	CLAIMS		_/			LAN	DLORD A	ND TEN	ant	
	COURT	Neglected Children	Delfnquent Children	Delinquent Children to Superior Court	PINS (persons in need of supervision	U Small Claims Pending 1/1/75	Small Claims Entered 1/1/75 to 7/31/75	Small Claims Tried	Small Claims - Default Juógment	Small Claims Settled	Small Claims Withdrawn or Dismissed	Swall Ciaims Fending July 31, 1975	Landlord and Tenant Fending 12/31/74	Entered 1/1/75 to July 31, 1975	Cases Tried 1/1/75 to 7/31/75	Defaulted	Settled	Withdrayn or Dismissed	Pending July 31, 1975
0	Manchester J Nerrimack Milford Nashua New London Newport Ossipee Peterborough Plaistow Plymouth Portsmouth Rochester Salem Somersworth Wolfeborg	128 0 1 15 0 2 0 3 2 12 0 8 3 0	411 95 47 163 7 22 5 25 25 28 53 59 67 29 25	4 0 0 0 0 0 0 1 0 1 1 0 0 0	0 0 2 47 0 0 0 0 0 0 0 0 0 0 0 0 0 0 0 0 0 0	64 0 45 100 0 24 4 1 0 24 1 0 2 5	473 185 349 1,334 28 128 150 38 150 81 184 275 217 98 69	88 25 45 149 9 10 48 3 29 16 25 55 53 19 7	168 80 146 538 9 52 35 12 34 14 60 148 54 40 7	101 52 97 307 9 35 39 18 63 41 10 72 48 36 58	89 25 54 3 1 9 20 9 24 5 85 0 63 8 0	91 3 7 231 0 9 32 24 1 5 8 0 0 2 2 2	9 0 0 0 0 0 1 0 0 0 0 0 0 0 0 0 0 0 0	79 4 7 0 0 2 10 2 213 11 55 8 1	21 1 0 0 0 0 0 0 5 0 4 2 14 0 0	42 3 5 39 0 0 0 0 2 5 5 0	9 0 2 1 0 1 2 1 1 2 1 1 2 1 1 2 1 1 2 1 1 2 1 1 2 1 1 2 1 0 0 1 2 1 0 0 1 2 1 0 0 1 2 1 0 0 1 2 1 0 0 1 2 1 0 0 1 2 1 0 0 1 2 1 0 0 1 1 1 1	8 0 35 0 0 1 1 39 0 14 0	8 0 9 0 0 0 0 0 0 0 0 0 0 0 0 0 0 0 0 0
· · · · · · · · · · · · · · · · · · ·	TOTAL	306	1,845	14	72	463	7,846	1,094	3,158	2,172	787	835	25	669	103	331	89	121	41

 $^{\circ}$ 

£

**•** 🗄

Ö

ිමා

O

2 6

 $\dot{o}$ 

0

ß

## DISPOSITION OF CIVIL CASES IN DISTRICT COURTS January 1, 1975 to July 31, 1975

o a Court	Civil Cases Fending 12/31/74	Civil Cases Entered Jan. 1 to July 31, 1975	Civil Cases Trieû Jan. 1, to July 31, 1975	Civil Cases Defaulted	Ø Civil Cases Settled	Civil Cases Withdrawn or Dismissed	Damáge to Persons or Property	Contracts (Notes, Debts)	Appealed or Transferred to Superior Court	Appealed or Transferred to Supreme Court	Pending 7/31/75
Auburn Berlin Claremont Colebrook Concord Conway Derry Dover Durham Exeter Franklin Goffsbown Gorham Hampton Hampton Hanover Hilverhill Henniker Hillsborough	14 0 19 57 0 16 0 0 15 11 6 0 4 3 6 0 4 3 6 0 4 3 6 0 4 3 6 0 0 0 0 15 15 15 15 15 15 15 15 15 15	36 6 28 180 50 379 259 18 92 79 31 3 56 7 6 9 9 18 226	5 4 3 35 16 50 100 " 11 9 9 16 6 1 4 1 2 2 1 3	8 0 13 11 57 17 19 155 0 60 60 60 14 0 23 2 2 0 0 6 0 10	3 2 15 14 54 3 40 4 4 7 5 10 0 9 3 3 1 0 0 9 3 1 1 0 1 3 10	1 0 0 6 0 105 0 3 10 6 0 1 20 2 1 0 1	7 3 2 0 63 0 26 10 10 8 8 10 3 1 8 8 0 3 0 4 5	28 3 34 0 117 46 74 70 3 84 75 28 2 45 0 2 2 45 0 2 9 14 4 8 8	1 1 0 0 0 0 0 0 0 1 2 2 2 0 0 3 0 3 0 1 0 0 0 0 0 0 0 0 0 0 0 0 0		0 0 0 0 0 0 0 0 0 0 0 0 0 0 0 0 0 0 0
Jaffrey Keene Laconia Lacester Lebanon Lincoln Littleton	0 64 98 0 0 0	21 252 187 * 6 49 1 15	3 8 16 12 6 9 0 8	10 B 137 93 2' 25 0 0	4 41 15 4 15 1 4	0 1 2 2 2 0 0 0 2	5 18 7 3 4 21 0 , 3	18 3 186 122 6 28 1 11	u 0 1 1 0 0 0 0		0 0 120 163 0 0 0 0 0

15

D

5

## DISPOSITION OF CIVIL CASES IN DISTRICT COURTS January 1, 1975 to July 31, 1975

	CIV	IL CÁSES					$\langle $		TYPE OF CIVIL	CASE		TYPE OF CIVIL CASE				
COURT	Civil Cases Pending 12/31/74	Civil Cases Entered Jan. 1 to July 31, 1975	Civil Cases Tried Jan. 1 to July 31, 1975	Civil Cases Defaulted	Civil Cases Settled	Civil Cases Withdrawn or Dismissed	Damage to Persons of Property	Contracts (Notes, Debts)	Appealed or Transferred to Superior Court	Appealed or Transferred to Supreme Court	Pending 7/31/75					
Manchester	175	512	28	211 26	79	37	39	473	7.	1	Ő					
Merrimack	0	54	8	26	6	6	3	51	ņ	0	D A					
Milford	26	72	19	19	10	8	8	54	9 <b>9</b> - 19 - 19	0	Š,					
Nashuz	0	364	170	189	72	27	24	341 7	1	Ŭ	V A					
New London	3	8	0	5 13	4	U E	U S	29	C 0	Ŭ	, v					
Newport	ų	33 29		13		1	1 3	27	0	U A	ň					
Ossipee Peterborough	5	29 18	6	12	4	7	3	14	Ň	ŏ	ň					
Plaistow	13	65	16	21	13	5	- F	48	2	ů 2	ň					
Plymouth	ĩi	39	ĩĩ	10	2	Ó	1	40	ĩ	្រី	ě č					
Portsmouth		115	20	69	16	19	12	112	6	Õ	ŏ					
Rochester	ó	275	55	148	72	0	10	41	. n <b>1</b>	Ō	Ó					
Salem	29	108	19	42	16	20	11	96	0	0	O					
Somersworth	8	5	2	3	1	6	4	. 8	a 0 2	0	Ö					
Volfeboro	1	29	4	7	7	3	1	29	1	0	0	6				
TOTAL	603	3,576	703	1,590	467	348	.354	2,352	44	6	319					

5.1

.75

## August 1, 1975 - July 31, 1976

.

CRIMINAL CASES

	July 31, 1975 FINES COLLECTED TO July 31, 1976 BALL FORFEITURES TO July 31, 1976	TOTAL RECEIPTS	TOTAL AMOUNT FOR EXPENSE OF COURT MITNESS FEES AND TRAVEL	AMOUNT PAID TO GUTY OR TOWN TREASURER TREASURER CASH ON HAND CASH ON HAND 31, 1976	TOTAL DISBURSEMENTS
Berlin         1122:         741           Claremont         3436         2710         11,           Colebrook         827         628         1,           Concord         11,858         10,025.         1,           Concord         11,858         10,025.         1,           Derry         4201         3280         6,           Dovarc         5782         4789         1,           Durham         2048         1926         2,           Exeter         2445         1826         1,           Franklin         3363         2904         3,           Goffatown         1682         1447         1,           Gorham         1260         1143         1,           Hawpton         6532         5956         3,           Hanover         1165         991         1,           Haverhill         1035         603         2,           Henniker         1578         1507         2,           Hakerhillsborough         1423         1182         1,           Jaffrey         2073         1788         1,           Keene         9034         7132         1,	$\begin{array}{c ccccccccccccccccccccccccccccccccccc$	47,451.55 21,281.36 101,026.33 42,745.79	$\begin{array}{cccccccccccccccccccccccccccccccccccc$	$\begin{array}{cccccc} 25,473.04 \\ 25,473.04 \\ 11,419.96 \\ 9 \\ 56,371.10 \\ 3,756.57 \\ 4,700.0 \\ 514.66 \\ 86,137.88 \\ 0 \\ 18,047.36 \\ 30.00 \\ 44,860.99 \\ 221.10 \\ 63,257.28 \\ 230.00 \\ 18,950.42 \\ 1,949.93 \\ 230.00 \\ 18,950.42 \\ 1,949.93 \\ 19,932.52 \\ 0 \\ 31,964.47 \\ 9 \\ 14,817.64 \\ 2,801.51 \\ 1,282.17 \\ 1,000.00 \\ 7,173.44 \\ 100.00 \\ 15,700.9 \\ 15,700.0 \\ 48,953 \\ 15,636.19 \\ 0 \\ 15,700.0 \\ 7,75.26 \\ 788,73 \\ 72,241.62 \\ 9 \\ 13,395.90 \\ 53.56 \\ 9 \\ 599.57 \\ 21,104.98 \\ 599.57 \\ 21,104.98 \\ 2,323.99 \\ 15,323.99 \\ 15,323.99 \\ 18,2506 \\ 599.57 \\ 21,104.98 \\ 2,323.92 \\ 9 \\ 323.29 \\ 2,323.92 \\ 323.29 \\ 163,871.62 \\ 0 \end{array}$	

ō.

## RECEIPTS AND DISBURSEMENTS OF THE DISTRICT COURT

August 1, 1975-July 31, 1976 CRIMINAL CASES

COURT	TOTAL NUMBER OF <u>ALL</u> CASES ENTERED	TOTAL NURBER OF CRIMENAL CASES	CASH ON HAND July 31, 1976	FINES COLLECTED TO July 31, 1976	BAIL FORFEITURES TO July 31, 1576	TOTAL RECEIPTS	FINES AND FORFEITURES PAID TO STATE	TOTAL AMOUNT FOR EXPENSE OF COURT	HITNESS FEES AND TRAVEL	ANOUNT PAID TO CITY OR TOWN TREASURER	CASH ON HAND. JULY 31, 1976	TOTAL DISBURSEMENTS
Nilford Nashua New London Newport Ossipee Peterborough Plaistow Plymouth Portsmouth Rochester Salem Somersworth Wolfebore	4423 2965 21,927 1675 2383 1497 2153 1931 1962 5358 3284 5693 2064 1339	2315 2315 16,578 1487 1906 1219 1934 1553 1544 4395 2513 4637 1739 1042	711.88 2,784,83 0 0 1,685.54 14,107.87 90.00 1,000.00 4,735.00 345.43 275.00 1,013.49 900.74	96,378.40 62,199,28 347,333,52 41,075.00 41,632.00 23,055.00 26,863.00 29,048.30 131,226.50 69,774.00 113,034.50 36,051.65 32,381.43	0 200,00 1,110,00 490.00 650.00 0 250.00 9 125.00 600.00 720,00 8,918.11 200.00 0	97, 990, 28 66, 009, 83 348, 445, 52 41, 635, 00 42, 282, 00 24, 740, 54, 68, 952, 87 26, 953, 00 30, 173, 30 136, 561, 50 70, 839, 43 122, 227, 61 37, 265, 14 33, 282, 17	13,695.00	8,058.21 5,894.44 56,290.14 3,791.70 2,524.38 975.09 2,534.37 3,227.17 2,997.24 4,633.45 10,292.57 6,986.62 3,077.28	8,639,60 7,115,88 22,288,00 1,532,05 3,025,80 1,054,80 1,054,80 7,054,80 7,153,80 7,153,80 5,503,33 5,558,88 3,984,00 1,535,30	40,049.00 25,098.05 173,967.09 16,389.06 18,687.70 13,244.65 9,270.56 14,949.79 4,542.94 26,200.00 50,467.60 9,198.69 12,380,00	758.78 100.00 0 550.00 5,724.95 4.69 634.35 11,520.52 422.83 300.00 2,479.20 2,000.79	97,090.28 66,009.83 348,445,52 45,635,00 42,282,00 24,740,54 68,952,87 26,953,00 30,173,30 136,545,50 70,839,43 122,227,61 37,265,14 33,828,17
<u>. a</u>	166,263	137,873	81,241.14	3,184,343.4	79,911.25	8,345,495,83	0 1,291,028.93	276,285.87	230,920.84	1,496,268.1	á 50,992.03	3,345,495.83
· · · · ·											6	

3.

Ľ,

RECEIPTS AND DISBURSEMENTS - DISTRICT COURTS - SMALL CLAIMS AND CIVIL CASES

August 1, 1975 - July 31, 1976

	SMALL CLAIMS	CIVIL CASES	
COURT	FEES COLLECTED TO 7/31/76 FEES PAID TO CUTY OR TOWN to 7/31/76	T/31/76 7/31/76 7/31/76 FEES PAID TO CITY OR TOWN TO 7/31/76	
Auburn Berlin Claremont Colebrook Concord Conway Derry Dover Durham Exeter Franklin Goffstown Gorham Hanover Haverhill Henniker Halbeorough. Hooksett Jaffrey Keene Laconia Lancaster Lebanon Lincoln Lincoln Littlgton Manchester	$\begin{array}{cccccccccccccccccccccccccccccccccccc$	99.05 406.00 0 134.00 99.05 99.05 406.00 0 134.00 134.00	

1.  $Q_{2}$ 

RECEIPTS AND DISBURSEMENTS - DISTRICT COURTS - SMALL CLAINS AND CIVIL CASES

G.

а.

خصفن

C.

6

3

August 1, 1975 - July 31, 1976

the second s	· · · · · · · · · · · · · · · · · · ·				
	SMALL C	LAIMS	CIVIL	CASES	
COURT	FEES COLLECTED TO 7/31/76	FEES PAID TO CITY OR TOWN to 7/31/76	FEES COLLECTED TO 7/31/76	FLES PAID TO CITY OR TOWN to 7/31/76	
Merrimack Milford Nashua New London Newport Ossipee Peterborough Plaistow Plymouth Portsmouth Portsmouth Rochester	513.73 1,273.50 8,096.05 223.50 568.00 723.80 322.00 407.84 576.00 1,087.58 1,261.43	513.73 844.58 8,096.05 223.50 568.00 9 1.89.25 571.11 576.00 1,064.88 924.90	521.27 592.05 4,320.55 109.70 251.20 223.00 120.00 563.86 640,00 2,073.00 724.05	$521.27$ 530.35 4,320.55 109.80 251.20 $\theta$ 61.00 563.86 640.00 3,426.80 724.05	
Salem Somersworth Wolfeboro TOTALS	867,95 337,28 439,00 41,100,60	867.95 337.28 220.50 34,425.99	891.00 163.80 96.00 29,184.74	891.00 163.80 96.00 30,005.56	

.19

DISTRICT COURT CRIMINAL CASES - August 1, 1975 to July 31, 1976

COURT	TOTAL NUMBER OF CRIMINAL CASES	SNOTATOTA	MISDEMEANORS	CLASS B FELONIES	class A Felontes	PLEAS PLEAS	FOUND NOT	NOL PROSSED	APFEALED	DRUNKENNESS	MOTOR VEHICLE CLIT OR TOWN	HOTOR VEHICLE STATE
Auburn O Berlin Claremont Concord Conwey Derry Dover Durham Exeter Franklin Goffatown Gorham Hampton Hanpton Hanerhill Nenuiker Hilsborough Hooksett Jaffrey Keene Laconia Laconia Laconia Lingoln Littleton	'1947 741 2710 628 10025 1834 3280 4789 1928 1826 2904 1447 1143 5956 991 803 1507 1182 1943 1507 1182 1943 1788 7132 5381 1026 3067 539 1558 23,011	1649 385 2003 404 8129 1424 2308 4000 1583 1416 2303 1136 832 4508 743 659 1347 986 1478 743 659 1347 986 1478 78 5598 2869 948 2286 426 1019 (18,430	259 327 602 186 1730 368 803 688 301 349 539 255 267 1408 229 125 150 184 390 1688 1345 1678 67 716 107 435 3171	19 19 83 36 140 25 80 91 40 52 41 0 22 38 5 13 10 9 9 48 12 176 158 12 176 158 12 356	5 10 15 2 26 5 44 10 4 9 21 56 0 2 14 5 0 2 14 5 0 3 14 2 5 6 4 2 5 0 2 113	199 209 860 135 560 102 241 260 432 215 75 700 33 27 105 95 183 266 380 861 104 113 21 289 3,366	31 52 120 21 70 27 100 28 40 11 96 26 9 81 5 15 20 10 22 93 60 53 27 21 4 29 951	64 41 373 57 140 60 188 106 98 75 240 103 21 371 58 15 61 73 141 126 312 295 65 73 13 189 2,004	30 29 36 9 90 19 82 141 66 37 50 16 18 94 9 5 30 22 28 32 99 95 56 6 28 4 28 219-	0 37 88 42 368 13 53 53 19 22 78 6 21 111 13 9 4 14 11 25 140 340 12 24 3 23 633	44 35 152 9 925 119 68 28 25 40 8 18 165 44 124 20 18 43 12 858 207 39 2514 15 0 0 11,896	1658 368 2033 289 7800 1415 2043 4291 1471 1581 1968 1164 778 4373 595 670 1315 899 1264 1423 4209 2763 991 131 317 1202 6,950

- 5

DIS RICT COURT CRIMINAL CASES - AUGUST 1, 1975 to JULY 31, 1976

COURT	TOTAL NUMBER OF CELMINAL CASES	SNOITATIONS	MISDEREANORS	CLASS B FELONIES	CLASS A FELONIES	NOT GUILITY PLEAS	FOUND NOT	NoL. PROSSED	APPEALED	DRUNKENNESS	MOTOR VEHICLE CITY OR TOWN	HOTOR VEHICLES STATE
Merrimack Milford Nashua New London Newport Oosipee Peterborough Plaistow Plaistow Plaistow Plymouth Portsmouth Rochester Salem Somersworth Wolfetbro	3925 2315 16578 1,487 1,906 1,219 1,934 1,553 1,544 4,395 2,513 4,637 1,739 1,042	177 1,748 14,372 1,305 46 1,067 1,528 1,143 1,261 3,414 2,122 3,558 965 570	629 488 1,955 159 259 144 329 333 258 883 367 55 358 447	40 25 236 17 41 6 37 69 22 73 19 93 33 12	0 7 15 6 7 2 10 8 3 25 5 16 10 10	372 370 1,200 75 166 70 145 210 105 367 319 699 179 92	53 140 51 19 55 9 11 35 20 63 51 38 35 29	142 73 609 26 36 25 98 90 79 269 97 269 97 140 132 92	60 65 208 4 8 18 63 12 15 82 • 96 82 61 32	11 14 396 1 27 12 20 3 15 79 77 30 54 0 11	203 202 6,295 0 134 47 61 50 684 240 287 148 14	2836 1753 7681 1302 1374 995 1686 1052 1153 2907 1676 3054 849 896
	y 137,873	102,221	25,931	2,351	569 🖔	14,942	2, 576	7,270	2,198	2,914	23,607	85,558
ø	0			<b>o</b>							•	

1

.

15

Sugar Co

0

•8

٠, ر

e

a e

## STATISTICS ON WORK OF DISTRICT COURTS August 1, 1975 to July 31, 1976

COURT	COURT JUVENILE CASES				SMAL	L CLAIMS				LANDLORD AND TENANT CASES							
COURS	NEGLECTED CHILDREN DEL INQUENT	CHILDREN DELINQUENT CHILDREN TRANSFERED TO SUPERIOR COURT FINS	SMALL CLAIMS PENDING 8/1/75	ENTERED	TRIED	DEFAULT JUDGHENT	SETTLED	WITHDRAWN OR	PENDING 7/31/75	L&T CASES PENDING 8/1/75	ENTERED	IK ED	DEFAULT JUDGHENT	GETTLED	WITHDRAWN OR DISKISSED	L&T CASES PENDING 7/31/7	
<ul> <li>Auburn Berlin Claremont Colebrook Concord Conway Darry Dover Durham Exeter Franklin Goffstöwn Gorham Hamover Hano</li></ul>	4 21 10 3 21 22 2 2 5 7 1 6 4 4 1 0 7 12 15 0 10 10 10 12 26 11 28 22 28 28 28 28 28 28 28 28 28 28 28 28 28 28 28 28 28 28 2	$\begin{array}{cccccccccccccccccccccccccccccccccccc$	4 0 11 7 9 138 0 1 1 0 7 7 1 5 4 4 21 0 0 5 4 4 21 0 0 15 5 4 21 0 0 0 0 0 0 0 0 9 1	136 303 522 178 551 55 55 399 269 104 78 250 121 197 36 160 98 201 1,251 584 77 257 12 154 1,785	25 4 4 120 83 72 184 15 162 25 14 1 23 19 4 1 23 19 4 4 5 3 29 41 114 66 41 1 14 66 41 19 9	58 132 355 65 567 235 301 7 145 219 46 126 29 94 13 84 26 29 94 13 84 26 145 712 241 36 104 6 13 721	41 131 128 9283 456 128 254 16 29 12 35 35 27 66 66 108 12 37 23 185 185 142 77 101 4 60 264	16 36 70 161 9 18 12 55 7 7 8 0 61 7 7 2 6 4 19 0 0 138 124 0 3 3 332	0 0 0 27 236 0 7 9 6 15 5 24 3 10 0 47 5 15 190 146 0 13 0 9 9 369	3 0 0 0 0 0 0 0 0 0 0 0 0 0 0 0 0 0 0 0	10 4 23 0 96 10 112 30 1 12 30 1 34 4 5 0 4 9 1 3 1 2 13 8 63 20 7 22 0 10 218	1 0 11 0 21 15 0 5 1 1 0 5 1 1 0 5 1 1 0 5 1 1 0 5 1 1 0 5 1 2 2 5 0 0 3 4 4 28 3 2 5 0 6 644	5 3 8 0 30 6 45 12 1 2 2 1 12 2 5 0 0 0 0 0 5 4 4 25 12 2 8 0 0 107	3 0 42 4 9 2 0 5 1 3 0 6 2 4 0 9 6 3 8 0 0 3 3 6	3 1 0 0 15 1 1 0 0 0 0 0 0 0 0 0 0 0 0 0	1 0 0 21 0 2 0 0 0 0 0 0 0 0 0 0 0 0 0 0	

65.1

:3

## STATISTICS ON WORK OF DISTRICT COURTS (Continued) August 1, 1975 to July 31, 1976

Ø	JUVENILE CASES	SMALL CLAIMS	C'
COURT	NEGLECTED CHILDREN DELINGUENT CHILDREN CHILDREN CHILDREN TERRED TO SUPERIOR COURT PINS	SMALL CLAINS FERDING 8/1/75 ENTERD TRIED JUDGHENT JUDGHENT JUDGHENT SETTLED KITHDRAWN OR DISHLSEED SHALL CLAINS	EANDLOSU/TERMAT PENDING 8/11/75 ENTERD DEFAULT JUDGHEAT DEFAULT JUDGHEAT SETTLED SETTLED TANDLORD/TEMAT LANDLORD/TEMAT
Merrimack Milford Nashua New London Newport Ossiped Peterborough Plaistow Plymouth Portsmouth Rochester Salen Somersworth Wolfeboro	$ \begin{array}{c ccccccccccccccccccccccccccccccccccc$	$ \begin{array}{c ccccccccccccccccccccccccccccccccccc$	$ \begin{array}{c ccccccccccccccccccccccccccccccccccc$
	427 4315 62 464	772 17,610 2,161 7,918 4,615 1,707 2,001	42 1393 436 579 207 172 42
8	4		

	ан. 1919 — 1919 — 1919 — 1919 — 1919 — 1919 — 1919 — 1919 — 1919 — 1919 — 1919 — 1919 — 1919 — 1919 — 1919 — 1919 —		August 1, 1975 to July 31, 1976							CIVIL CASES	DIVIDED BY TYPE	
4						5					•	· · ·
	COURT	CIVIL CASES Pending 8/11/75	CASES ENTERED	CASES TRIED	DEFAULT JUDGMENT	CASES SETTLED 8/1/75 to /31/76	WITHDRAWN OR DISMISSED	CASES PENDING 7/31/76	PERSON OR PROPERTY	CONTRACTS, NOTE ETC.	CASES APPEALED TO SUPERIOR COUR	CASES APPEALED TO SUPREME COURT
	Auburn Borlin Claremont Colebrook Concord Conway Dover Durhum Exeter Franklin Goffstown Gorham Hampton Hanover Haverhill Henniker Hillsborough Hooksett Jaffrey Keene Laconia Lancaster Lebanon Lintelton Manchester	33         0         2         0         85         0         15         30         2         12         7         13         2         13         2         7         7         120         98         0         0         0         4         332	39 13 49 1 369 81 152 105 28 103 89 55 3 103 89 55 3 139 14 10 9 50 28 33 56 200 "10 38 688	4 0 39 1 268 7 22 50 3 14 15 4 2 21 3 5 4 4 4 12 81 81 28 11 24 0 7 48	13 9 8 0 46 49 51 60 5 5 43 59 17 0 58 2 1 4 31 4 26 213 134 2 63 0 12 390	11 3 4 0 130 18 27 22 5 24 11 13 1 27 7 1 2 4 8 38 85 32 11 22 0 10 125	1 1 0 0 10 7 13 3 12 0 8 0 15 4 0 15 4 1 6 1 0 1 85	$ \begin{array}{c} 43\\ 0\\ 0\\ 0\\ 0\\ 0\\ 48\\ 300\\ 14\\ 12\\ 16\\ 20\\ 2\\ 21\\ 5\\ 5\\ 12\\ 15\\ 8\\ 91\\ 103\\ 0\\ 0\\ 0\\ 12\\ 372 \end{array} $	15 2 12 148 0 129 63 4 9 12 8 2 18 5 0 0 0 4 29 18 13 8 24 0 4 87	24 12 38 0 296 81 23 100 12 94 73 47 1 121 10 19 9 50 24 10 19 9 50 24 10 28 203 22 86 0 26 601	0 0 1 0 5 2 1 6 0 1 1 0 9 9 9 0 0 1 1 0 0 0 0 0 0 0 0 0	0 0 0 0 0 1 0 0 0 0 0 0 0 0 0 0 0 0 0 0

门藏

STATISTICS OF THE DISTRICT COURTS

12

1)

STATISTICS OF THE DISTRICT COURTS

6

A

0

nd and the

э

्रः म

1

\*83

ð.

്ര

50

145

6

a

з,

0

36

. 6

*i* 

÷

Ð

## 

	н 1	CIVIL CASES	0 . 2		in 1945 har ann an Anna		, , , , , , , , , , , , , , , , , , ,		CIVIL CASES	DIVIDED BY TY	PE	•
COURT	CIVIL CASES Pending 8/1/75	CASES ENTERED	CASES TRIED	DEFAULT	CASES SETTLED 8/1/75 to 7/31/7	WITHDRAWN OR DISHTSSED	CASES PENDING 8/1/76	PERSON OR Proderty	CONTRACTS, NOTES	CASES APPEALED TO SUPERIOR COUR	CASES APPEALED TO SUFRENC COURT	
Marrimack Milford Nashua New London Newport Ossipee Paterborough Plariatow Plariatow Plariatow Plariatow Rochestor Salem Somirsworth Wolfeboro	8 9 5 3 9 3 5 19 27 0 0 9 39 1 9	90 83 674 17 43 17 13 87 94 147 121 156 26 24	14 12 230 1 12 0 4 7 16 17 53 25 25 2 8	30 45 329 7 23 6 5 37 34 92 28 70 12 15	16 10 144 4 6 7 2 16 51 24 30 20 20 2 6	5 15 36 2 2 0 3 5 0 14 10 18 1 1	23 10 188 3 9 2 2 20 0 9 60 10 3	6 12 42 6 8 0 2 13 10 19 15 24 11 15	82 68 561 17 35 17 11 74 109 138 84 132 26 17	2 1 4 9 0 1 2 4 9 2 4 9 1	0 1 0 0 0 0 0 0 0 0 0 0 0 0 0 0 0 0 0 0	Ö
	969 🤇 🍣	4,367	1,082	2,027	975	296	1,184	792	3,794	91	<i>]</i> ] 6	
с. 		1. 1.							. <b>*</b> 1. 1. 1. 1. 1. 1. 1. 1. 1. 1. 1. 1. 1. 1			

ίt.

÷ii

o'''

.



# CONTINUED 10F2

## RECEIPTS AND EXPENDITURES OF THE MUNICIPAL COURTS

	÷	<u>Ř</u>	ECEIPTS						DISBURS	EMENTS		
	Criminal Cases Disposed of	Total Cash on Hand 12/31/73	Total Fines Collected to 7/31/74	Total Bail Forfeitures to 7/31/74	Total Receipts	Fines and Forfeitures Paid to State	Total Court Expenses	Paid for Witness Fees and Travel	Other Expenses	Town Treasurer		Total Disbursemen to 7/31/74
Alton Bethlehem Bristol Canman Epping Farmington Greenville Hinsdale Loudon Meredith Worthumberlar Pelham Pittsfield Rollinsford Rye Whitefield Wilton	257 71 416 116 375 396 307 220 356 400 356 400 322 266 187 100 223 128 271 270	$\begin{array}{c} \$ \ 100.00 \\ 0 \\ 41.39 \\ 280.65 \\ 257.76 \\ 0 \\ 0 \\ 2021.00 \\ 410.57 \\ 957.01 \\ 16.00 \\ 252.90 \\ 0 \\ 0 \\ 264.95 \\ 101.69 \\ 100.00 \\ 400.00 \end{array}$	\$4115.00 2041.66 9843.00 2815.00 8250.45 5756.91 7479.00 5622.00 7477.00 14037.46 7599.17 5110.00 4788.10 3520,00 5051.00 2953.00 6014.90 5719.00	\$ 0 60.00 25.00 0 0 479.00 400.00 258.00 0 0 75.00 180.00 672.00 992.00	\$4215.00 2101,66 9909.39 3097.65 8508.21 5756.91 7479.00 8122.00 7887.57 15394.47 7867.57 15394.47 7862.90 4788.10 3520.00 5390.95 3234.69 6786.90 7111.00	\$1356.04 735.70 4063.60 1235.00 4512.00 2644.15 1979.98 3058.00 2298.00 5817.74 4222.20 1327.86 2054.40 1986.00 2084.50 1426.40 3343.56 2919.53	\$ 283.65 0 142.50 170.09 592.10 319.75 160.26 203.15 207.00 714.21 284.72 169.39 98.12 18.10 338.52 37.93 347.60 355.03	\$ 0 65.00 64.65 90.00 104.11 659.98 503.27 75.00 116.37 226.26 76.04 50.40 71.50 144.21 171.88 27.00 231.17 732.34	160.60 0 618.72 177.70 0 1126.49 0 0 0 0 0 0 0 0 0 0 0 0 0	1100.30 3900.00	2414,71 200.66 1037.14 112.86 100.00 0 2513.35 5066.20 2312.35 331.04 3373.37 0 254.79 2796.05 478.36 100.00 3104.10	3097.65 8508.21 5756.91 7479.00 8356.00 7887.57
TOTAL	4581	5121.14	108,192.65	3,143.00	116,456,79	46,903.66	4,442.12	3,409,18	• 3,893.62	33,614.23	24,194.98	116,456.79

1

for the Period 1/1/74 to 7/31/74

## STATISTICS ON WORK OF MUNICIPAL COURTS for Period January 1, 1974 to July 31, 1974

CRIMINAL

5

87

Total Cases	Criminal Cases	Violations	Misdemeanors	Felonies A - B	Not Guilty Pleas	Found Not Guilty	No1 Prosmed	Appealed	
Alton         265           Bethlehem         72           Bristol         427           Canaan         119           Epping         423           Farmington         418           Greenville         317           Hinsdale         236           Loudon         363           Meredith         324           Pelham         279           Pittsfield         190           Rolinsford         113           Rye         236           Whitefield         134           Witton         285	257 71 416 115 375 396 307 222 356 400 203 222 266 179 100 223 128 271	209 63 351 8 320 27 239 31 307 301 157 183 253 140 91 194 109 237	47 7 65 107 44 364 66 190 35 99 46 39 7 38 7 38 7 38 7 28 16 30	0 0 0 0 0 11 0 5 0 1 14 0 0 0 0 0 0 0 0 0 0 0 0 0 1 14 0 0 0 0 0 0 0 1 14 0 0 0 0 1 1 14 0 0 0 0 1 1 1 1 0 2 0 1 1 1 0 2 0 1 1 1 0 2 0 1 1 1 0 2 0 1 1 1 1 0 2 0 1 1 1 1 0 2 0 1 1 1 1 0 0 1 1 1 1 0 0 1 1 1 0 0 1 1 1 0 0 1 1 1 0 0 1 1 1 0 0 0 1 1 1 1 0 0 0 1 1 1 1 0 0 0 0 0 0 0 0 0 0 0 0 0	34 8 57 18 47 88 74 19 13 34 35 14 13 15 13 29 39 17	17 0 11 23 13 0 4 13 6 5 1 2 6 1 1	22 1 3 25 15 6 16 7 2 18 3 5 6 3 9	L 2 10 6 11 3 0 1 5 5 2 0 2 4 3 0 2	
4633	4507	3220	1235	18 33	567	123	157	59	<u> </u>

## STATISTICS ON WORK OF MUNICIPAL COURT for Period January 1, 1974 to July 31, 1974

	and the state of the second												dhi
Court	Drunkenness Cases	Motor Vehicle - City	Motor Vehicle-State	Juveniles -Neglected	Juveniles-Deliquent	Juvenile-transferred to Superior Court	Small Claims Pending 1/1/74	Small Claims Entered 1/1/74 thru 7/31/74	Small Claims Tried	Small Claims- Defaulted	Small Claims- Settled	Small Claims - Dismissed or Withdrawn	)
Alton Bethlehem Bristol Canaan Epping Farmington Greenville Hinsdale Loudon Meredith Newmarket Northumberland Pittefield Rollinsford Rya Whitefield Wilton	1 0 6 1 4 28 3 5 2 6 3 5 2 5 1 1 4 1 4 1 4 1 4 1 4 1 5 2 6 3 5 2 6 3 5 2 6 3 5 2 6 3 5 2 6 3 5 2 6 3 5 2 6 3 5 2 6 3 5 2 6 3 5 2 6 3 5 2 6 3 5 2 6 3 5 2 6 3 5 2 6 3 5 2 6 3 5 2 5 1 4 4 1 4 1 4 1 5 2 6 3 5 2 5 1 4 4 1 1 4 1 1 4 1 1 1 1 1 1 1 1 1 1 1 1 1	11 0 24 3 16 5 41 5 3 109 25 8 13 35 2 11 6 0	210 62 322 58 310 247 198 254 304 302 135 184 34 126 88 194 73 236	0 0 3 0 1 0 0 3 0 0 3 0 0 0 1 0 0 0	3 0 4 3 0 9 7 0 7 0 7 10 1 3 12 2 7 3 3 5	0 0 0 0 0 0 0 0 0 0 0 0 0 0 0 0 0 0 0	0 0 0 0 0 0 0 0 0 0 0 0 0 0 0 0 0 0 0	5 1 8 48 11 3 0 0 42 14 9 2 42 14 9 2 42 14 9 3 17	0 0 4 8 1 0 0 34 0 0 22 2 0 0 0 22	0 0 1 3 10 9 1 0 0 11 7 6 8 0 2 2 2 0 1	0 1 4 1 9 1 2 0 0 18 1 3 13 6 4 3 9	1 0 2 0 0 0 0 5 1 0 2 0 0 0 0 5 5	
	78	317	3,348	8	79	0	6	230	73	61	78	37	

θ.

۰<u>00</u>

## RECEIPTS AND EXPENDITURES OF THE MUNICIPAL COURTS for Period 8/1/74 chru 12/31/74

COURT	Criminal Cases Disposed of	Total Cash on Hand 8/1/74	Total Files Collected to 12/31/74	Total Bail Forfeitures to 12/31/74	Total Receipts to 12/31/74	Fines and Forfeitures Paid to State	Total Court Expenses	Paid for Utness Fees and Travel	Other Expenses	Paid to City of Town Iteasurer	Cash on Hand 12/31/74	Total Disbursements to 12/31/74
Alton Bethlehem Brigtol Cangan Epping Farmington Greenville Hinsdale Loudon Meredith Newmarket Northumberland Polham Pittsfield Rollinsford Rye Whitefield Wilton	171 68 215 115 150 107 100 138 433 285 150 183 285 150 183 281 230, 257 119 201	$\begin{array}{c} 2,414,71\\ 200.66\\ 1,037.14\\ 112.86\\ 0\\ 0\\ 2,515.35\\ 5,066.20\\ 2,312.35\\ 3,104.10\\ 331.04\\ 3,373.37\\ 0\\ 254.79\\ 2,796.05\\ 480.36\\ 100.00\\ \end{array}$	3,930.00 1,458.34 5,808.00 3,580.00 7,809.81 10,481.52 2,477.00 1,799.65 3,275.00 18,368.20 4,479.00 6,722.27 4,891.73 5,678.35 5,830.00 6,118.00 2,050.00 5,453.10	0 45,00 300.00 1.50 0 0 25.00 0 0 0 0 0 0 0 0 0 0 0 0 0 0 0 0 0 0	6,344.71 1,699.00 7,145.14 3,694.36 7,909.81 10,681.52 2,477.00 4,315.00 8,339.20 20,705.55 7,583.10 7,055.31 8,267.10 5,678.35 6,084.79 8,914.05 2,609.10	1,705,71 525,50 2,370.00 1,859.00 2,420.82 3,011.00 739.60 746.00 841.00 7,981.00 1,705.20 3,487.80 2,487.80 2,487.60 2,762.00 2,762.00 983.00 2,561.00	$\begin{array}{c} 545.82\\ 0\\ 140.00\\ 250.00\\ 51.67\\ 241.70\\ 257.91\\ 486.00\\ 40.00\\ 2.979.00\\ 452.36\\ 113.50\\ 1.352.18\\ 111.15\\ 284.65\\ 229.96\\ 39.26\\ 394.59\end{array}$	0 46.40 0 123.00 258.80 735.00 453.00 119.00 467.00 915.00 113.00 0 227.10 468.50 507.00 60.00 0	125.99 0 413.68 39.99 175.00 2,799.00 0 350.00 1.30 200.00 30.00 90.48 0 185.90 0 0	3,867.90 783.10 4,200.00 1,171.00 4,429,84 3,694.82 1,026.49 982.00 7,842.49 4,210.54 3,307.01 3,655.98 3,416.70 2,969.39 5,000,00 3,042.51	100.00344.0021.46250.45573.6802,089.00489.20924.76100.000315.300315.300.35395.0998.10100.00	6,344 J1 1,699.00 7,14514 3,694.36 7,909.81 10,481.52 2,477.00 4,315.00 8,339.20 20,515.55 7,583.10 7,053.31 8,267.10 5,678.35 6,084.79 8,914.05 2,680.36 6,098.10
TOTALS	3,475	24,198.98	100,209.97	1,061.50	125,470.45	40,669.48	7,970.67	4,506.80	4,921.34	61,600.77	5,801.39	125,470.45
، <b>bo</b>			<del>م</del> ت						•** •**		•	

.8

## STATISTICS ON WORK OF MUNICIPAL COURTS for Period August 1, 1974 to December 31, 1974

CRIMINAL

Court	Total Cases	Criminal Cases	Violations	H1sdemeanors	relonies A	Felonies B	े Not Guilty Pleas	رت Found Not Guilty	Nol Prossed	Appealed			
Alton Bethlehem Bristol Conaan Epping Farmington Ggeenville Hinadale Loudon Meredith Newmatkat Northumberland Petham Pittefield Roliinsford Rye Whitefield Wilton	181 68 222 122 277 161 110 138 452 213 158 192 284 241 257 130 214	171 68 215 116 272 150 107 98 138 433 150 183 150 183 272 230 257 119 201	141 46 192 7 260 13 82 18 19 353 154 116 174 219 180 208 99 177	25 20 23 101 8 134 25 80 14 80 39 34 52 43 43 45 19 22	4 0 0 0 0 0 5 0 0 0 0 0 0 0 0 0 1 1	1 2 0 8 3 0 0 0 0 0 0 0 0 0 0 0 0 0 0 0 0 1 7 3 1 1	28 15 20 15 23 24 32 18 10 33 36 7 10 18 22 53 15 17	9 0 2 5 5 9 2 0 2 0 2 3 5 3 10 5 1	12 1 2 19 5 3 3 3 8 10 10 0 7 3 17 21 6 3	0 10 2 7 5 4 4 1 0 8 8 1 1 5 16 10 1 4			
	3,520	3,373	2,558	770	12	33	396	73	133	87			

## STATISTICS ON WORK OF MUNICIPAL COURTS Period August 1, 1974 to December 31, 1974

COURT	Drunkenness Cases	Motor Vehicle - City	Motor Vehicle - State	Juveniles - Neglected	Juveníles - Delínquent	Juveniles - transferre to Superior Court	Small Claims Pending 8/1/74	Small Claims Entered 8/1/74 to 12/31/74	Small Claims Tried	Small Claims - Defaulted	Smail Claims Settled	Small Claims Dismissed or Withdraw	1	
Aiton Bethlehem Bristol Canaan Epping Farmington Greenviize Hinsdala Loudon Meredith Newmarket Northumberland Pelham Pittsfield Rollinsford Rye Whitefield Wilton	2 2 1 2 5 12 3 1 1 8 0 0 0 1 0 2 2 2 1	5 0 15 0 27 5 4 20 21 0 16 24 4 15 6 2	120 42 178 00 201 92 78 80 117 353 136 135 3 3 185 176 156 82 174	0020100402100000000	0 0 1 2 4 7 2 7 0 9 1 1 1 3 9 4 5 3	00600000000000000000000000000000000000	4 0 0 0 0 0 0 0 0 0 0 0 0 0 0 0 0 0 0 0	10 0 3 6 0 4 1 0 0 27 37 7 37 7 37 9 2 4 2 21	1 0 1 3 0 1 0 0 0 15 0 0 21 1 0 1 0 4	1 3 2 0 2 0 0 12 11 5 5 3 2 3 1 3	6 0 1 1 0 1 1 0 18 25 2 11 5 0 0 5 5	0 0 0 0 0 0 0 0 0 0 0 0 0 0 0 0 0 0 0		
·····	43	246	2,318	10	69	0	9	170	47	53	81	18		

÷ (0)

## RECEIPTS AND EXPENDITURES OF THE MUNICIPAL COURTS

January 1, 1975 through July 31, 1975

:		Criminal Cases Disposed Of	Total Cash on Hand 1/1/75	Total Fines Collected to 7/31/75	Total Bail Forfeitures to 7/31/75	Receipts	Fines and Forfeitures Paid to State	Totsl Court Expenses	Paid for Witness Fees and Travel	Other Expenses	Paid to City or Town Treasure	Cash on Hand 7/31/75	Total Disbursement to 7/31/75	
	Alton Bethlohem Bristol Canaan Epping Farmington Greenville Hinsdale Loudon Meredith Newmarket Northumberland Felham Fittsfield Rollinsford Rya Whitsfield Wilton	176 148 452 131 447 154 175 357 532 270 187 281 380 275 201 195 436	$100.00 \\ 152.10 \\ 21.46 \\ 250.45 \\ 573.68 \\ 0 \\ 0 \\ 2.089.00 \\ 489.20 \\ 234.00 \\ 100.00 \\ 0 \\ 0 \\ 311.90 \\ 0 \\ .35 \\ 395.09 \\ 108.10 \\ 597.50 \\ 0 \\ \end{array}$	3,415,00 4,302.66 14,288,50 2,922.16 12,265.00 5,198.06 6,761.50 17,100.00 4,920.00 7,442.76 5,913.30 7,950,75 8,080.00 4,845.00 4,845.00 12,447.50	0 110.00 9 9 25.00 9 8 9 8 9 20.00 9 9 400.00 9 9 400.00 9	3,515.00 4,564.76 14,309.96 3,172.61 12,838.68 5,480.00 7,287.06 7,287.06 7,287.06 7,287.06 7,250.70 1,324.00 5,020.00 7,462.76 6,225.20 7,950.75 8,080.35 5,240.09 4,968.10 13,045.00	2,222.69 4,886.50 1,023.20 7,051.33 2,401.00 984.60 1,730.44 2,393.60 9,307.00 1,204.70 4,243.20 2,426.00 2,967.60 3,638.80 2,997.00 2,309.00	57.25 0 3,007.35 115.06 642.22 484.25 243,32 2535.57 440.23 2,109.30 453.93 575.59 636.75 230.84 522.78 476.02 120.00 1,187.92	243.50 35.00 97.20 180.00 825.00 735.00 270.00 2093.00 73.20 410.00 1120.80 180.00 180.00 160.10 707.40 725.00 120.00 309.00	0 0 9 9 9 9 9 9 9 17.60 9 9 9 180.00	0 1874.60 4700.00 1025.00 3200.00 1859.75 2014.08 1548.05 3600.00 4707.20 0 2000.00 2552.30 4592.21 1000.00 9 1900.00 4335.47	$\begin{array}{c} 1,745.25\\ 432.47\\ 1618.61\\ 829.55\\ 1120.13\\ \theta\\ \theta\\ 1380.00\\ 743.67\\ 800.50\\ 2240.57\\ 446.37\\ 552.15\\ \theta\\ 2211.37\\ 2242.07\\ 519.10\\ 819.63\\ \end{array}$	3,515.00 4,564.76 14,309.96 3,172.61 12,838.68 5,480.00 3,512.00 7,287.06 7,250.70 17,334.00 5,020.000 7,462.76 6,225.20 7,950.75 8,080.35 5,5240.09 4,968.10 13,045.00	
		5064	5,422.83	131,279.19	555.00	137,257.02	58,568.96	11,838.38	7,842,20	197.60	40,908.66	17,901.24	137,257.02	

## STATISTICS ON WORK OF MUNICIPAL COURTS

January 1, 1976 through July 31, 1975

	Total Criminal Cases	Violations	Misdemeanors		onies - B	Not Guilty Pleas	Found Not Guilty	Nol Prossed	Appealed	Drunk	Motor ( City	chicle State	•
Alton Bethlehem Bristol Canaan Epping Farmington Greenville Hinsdale Loudon Meredith Newmarket Northumberlan Pelham Pittsfield Rojlinsford Rye Whitefield Wilton	176 148 452 131 447 267 154 171 357 559 270 4 187 281 380 275 201 195 436	152 124 416 18 414 24 91 161 357 462 198 149 251 332 228 155 137 395	24 15 36 112 26 228 13 13 13 0 9 97 71 38 23 41 43 46 52 33	0 5 9 9 9 9 9 9 9 9 9 9 9 9 9 9 9 2 2 9 9 9 2 2 9 9 9 2 2 9	0 4 9 1 5 9 1 9 1 9 5 5 4 9 5 5 4 9 6 6	22 5 37 27 56 70 30 15 17 36 46 17 22 14 55 39 26 32	9 9 2 7 4 14 7 2 3 1 13 2 10 9 9 7 1 4	6 3 5 19 13 9 18 9 11 17 16 6 12 3 30 14 15 9	4 1 11 5 12 6 7 1 0 16 4 1 2 22 22 2 3 9	3 0 13 10 1 19 3 4 2 2 1 0 8 2 0 0 7 0 7 0	4 0 40 3 26 8 13 2 97 51 6 19 15 4 8 11 θ	154 125 313 56 388 154 78 154 462 163 146 203 137 227 163 125 395	***
	5117	4064	911	13	53	566	95	216	107	127	310	3754	•

 $\mathcal{O}$ 

0

- 23

## STATISTICS ON WORK OF MUNICIPAL COURTS

January 1, 1975 through July 31, 1975

	JUVENILE	Delinquent .	Trans, to Superior Ct.	<u>SMALL CL</u> Pending		Tried	Default	Settled	Withdrawn/ Dismissed	e .	
Alton	0	0	0	6	2	1	0	4	3		 in succession of the second
Bethlehem		ň	õ	ň	ō	ō	õ	Ó	à		
Bristol	i ă	ĭ	Å		16	2	3	11	0		
Canaan	lĭ	2	ě	i ě	ĩž	3	3	6	ě		
Bppics	1. i	6	Ĩ	ē	19	3	3	ê	13		
Fare gton	9	13	0	e e	17	2	10	5	0		
Greenville	6	16	0	e e	5	2	1	ĩ	1		
linsdale	1 0	0	Ð	6	0	9	9	6	0		
Loudon	0	0	0	0	1	0	0	0	1		
Meredith	1. i.	26	0	6	37	31	26	6	5		
Newmarket	θ.	θ	9	9	21	3	u	3	4		
Northumberland	· 0	0	9	9	32	2	1	9	0		
Pelham	0	11	6	1	27	12	6	8	2		
Pittsfield	1. 1	4	0	8	20	2	6	8	θ.		
Rollinsford	÷ 0	8	6	9	8	8	6	8	0		
Rya	0	5	θ		10	2	2	6	0		
WhiteEleld	2	7	<del>Q</del>	6	4	Ð	0	4	0		
Wilton	0	11		θ	16	4	11	4			 
	6	102	1	1	245	77	73	83	36		

B.

## RECEIPTS AND DISBURSEMENTS - MUNICIPAL COURTS

## AUguat 1, 1975 - July 31, 1976

## CRIMINAL CASES

					V							
COURT	TOTAL CASES Aug. 1, 1975 thru July 31, 1976	TOTAL NUMBER OF CRIMINAL CASES	CASH ON HAND July 31, 1975	FINES COLLECTED TO JULY 31, 1976	BAIL FORFEITURES TO JULY 31, 1976	TOTAL RECEIPTS	FINES AND FORFELTURES PAID TO STATE	TOTAL AMOUNT FOR EXPENSE OF COURT	MITNESS FEES AND TRAVEL	AMOUNT FAID TO CIIT OR TONN TREASURER	CASH ON HAND July 31, 1976	TOTAL DISBURSEMENTS
Alton Bethlehem Bristol Canaan Epping Farmington Greenville Hinedale Loudon Meredith Nerkat Northumberiand Felham Pittsfield Rye Whitefield Wilton	134 199 726 334 830 399 339 332 332 1016 456 380 564 813 341 360 665	125 198 691 305 845 331 + 312 308 314 873 399 338 423 694 321 327 640	$\begin{array}{c} 100,00\\ 1,463,34\\ 1,618,61\\ 832,35\\ 160,15\\ 0\\ 2,162,00\\ 1,020,70\\ 3,583,55\\ 2,190,57\\ 628,97\\ 862,68\\ 370,22\\ 2,442,07\\ 519,10\\ 100,00\\ \end{array}$	2,640.00 5,738.34 15,610.59 7,160.00 20,874.61 8,099.85 9,679.00 6,401.00 7,093.60 32,491.69 8,621.00 11,332.21 9,772.24 13,669.30 9,880.00 8,012.00 20,089.00	0 83.34 50.00 0 0 0 0 0 0 0 0 0 0 0 0 0 0 0 0 0	2,740.00 7,285.02 17,279.60 7,992.35 9,679.00 8,163.00 8,114.30 36,075.24 10,811.57 11,961.18 10,634.92 12,322.07 8,806.10 20,189.00	1,224,00 2,873,24 5,064,30 3,325,00 9,148,00 3,549,01 2,692,20 3,404,00 1,904,00 5,384,20 4,070,40 5,240,80 5,100,00 3,705,00 9,986,12	104.00 0 2,051.46 600.83 1,171.39 1,43%.23 1,43%.23 1,43%.23 1,43%.24 822.42 460.00 4,110.63 1,235.12 629.35 861.21 498.98 539.47 237.96 2,853.7 2	30.00 85.00 390.00 375.00 445.00 216.84 111.60 660.00 1.725.00 388.00 46.80 96.93 480.00 105.00 991.92	0 1,339.00 8,700.00 3,139.00 8,500.00 2,383.61 5,737.04 4,150.00 14,446.53 5,020.17 4,520.98 4,485.10 7,563.53 4,520.00 3,998.00 6,257.17	1,382.00 2,987.78 1,073.84 552.52 1,126.97 0 1,380.00 383.90 2,231.08 927.28 338.65 1,171.02 639.78 1,682.60 760.14 100.00	2,740.00 7,285.02 17,279.60 7,992.35 21,034.76 8,099.85 9,679.00 8,563.00 8,114.30 36,075.24 10,811.57 11,961.18 10,634.92 14,040.02 12,322.07 8,806.10 20,189.00
	8,211	7,464	18,054.31	197,165.33	408.34	215,627.98	ø 85,342.07	18,213.99	7,870.49	87,463.87	16,737.56	215,627.98

 $\bigcirc$ 

A

0

ũ,

## CRIMINAL CASES - MUNICIPAL COURTS OF NEW HAMPSHIRE August 1, 1975 to July 31, 1976

COURT	VIOLATI ORS	HISDEHEANOES	CLASS B FELONIES	class a felonies	NOT GUILTY PLEAS	FOUND NOT GUILIT	UISSORT TON	APPEALED	DRUNKENNESS	MOTOR VEHICLE VICIATIONS, TOWN OR CITY	MOTOR VEHICLE VIOLATIONS, STATE	
ALTON BETHLEHEH BRISTOL CANAAN EPPING FARMINGTON GREENVILLE HINSDALE LOUDON MÉREDITH NUFHARKET NORTHUMBERLAND PELHAM PITISFIELD RYE WHITEFIELD WILTON	109 171 652 59 706 46 243 308 314 715 291 254 366 561 230 290 574	20 25 39 226 124 301 66 0 145 106 78 35 128 85 35 84	1 1 0 7 5 4 2 0 0 0 2 3 22 4 6 2 1	4 1 0 0 1 0 0 0 0 1 0 0 2 0 0	13 15 63 40 111 89 30 11 47 104 6 29 44 41 36 44	4 2 15 11 7 20 5 4 4 0 14 6 4 5 10 3 11	6 1 6 31 42 18 3 12 52 26 7 33 6 22 4 20	0 1 13 6 9 16 15 2 2 11 19 1 0 14 6 2 4	3 0 18 6 0 16 5 6 4 31 4 4 3 1 21 3 1 21 3	3 4 200 11 100 141 18 6 0 83 73 12 39 38 22 15 0	96 164 491 165 500 194 225 302 275 728 218 280 280 280 261 251 210 619	
	5,889	1,497	70	9	762	125	328	121	125	765	5,554	

. છ

• •	JUVEN	ILE CA	SES	-		SMAL	L CLA	IMS			[		LANDI	LORD	AND	TENAN	T		 an arran di kuna kar karanan kapi da senangan di kakan k
COURT	NECLECTED CHILDREN DELINQUENT CHILDREN	DELINQUENT CHILDREN TRANS, TO SUFERIOR CT.	CASES OF P.L.N.S (Persons in need of Supervision)	SMALL CLAIMS PENDING 8/1/75	SMALL CLAIMS ENTERED	SMALL CLAIMS TRIED	DEFAULT JUDCHENT	DALL CLAINS SHILD LINKS	SMALL CLAINS WITHDRAWN OR DISMISSED	SHALL CLAIMS PENDING 7/31/76	LANDLORD AND TERANT PERDICE 8/1/75	LANDLORD AND TENANT ENTERED	LANDLORD AND TENANT TRIED	L&T DEFAULT JUDCHENT	L&T SETTED	LET WITHDRAWS OR DISMISSED	LANDLORD AND TENANT PENDING 7/31/76		 <u>оно на селото селото се </u>
ALTON BETHLEHEM DRISTOL CANAAN EPPING FARMINGTON GREENVILLE HINSDALE LOUDON MEREDITH NEWARKET NORTHUNDERLAND PILHAM PITSFIELD RYE WHITEFIELD WILTON	0 11 0 0 11 0 11 0 11 0 11 0 11 12 0 17 3 12 0 9 12 0 7 0 12 0 7 0 12 0 13 0 12 0 13 0 12 0 13 0 9 195		4 0 0 4 0 0 13 0 0 2 2 0 0 0 2 2 0 0 0 2 2 5	1 0 0 0 0 0 0 0 0 0 0 0 0 0 0 0 0 0 0 0	8 14 18 11 24 10 0 7 84 45 37 127 114 127 114 19 549	2 0 13 4 3 2 0 45 3 8 45 3 8 45 2 0 1 2 0 129	1 0 10 5 4 18 3 0 1 21 19 28 45 54 45 54 29 224	4 11 18 3 6 5 0 3 16 22 1 31 25 8 3 1 158	2 0 3 0 0 0 0 0 3 2 1 0 5 6 0 1 2 2 3 5	0 0 0 0 0 0 0 0 0 0 0 0 0 0 0 0 0 0 0		0 0 0 0 0 0 0 0 0 0 0 0 0 0 0 0 0 0 0			000000000000000000000000000000000000000	000000000000000000000000000000000000000		C V	

 $\mathbf{C}$ 

MUNICIPAL COURT CASES August 1, 1975 to July 31, 1976

3 ~

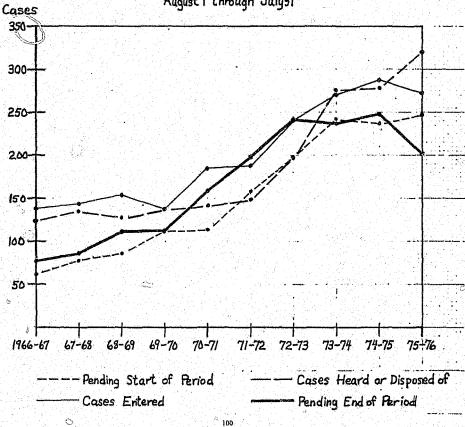
м. М	Salary of	Salary of	Salary of	Salary	
	Justice	Spec. Justice	Clerk	Assoc.Justic	e Deputy
	\$	\$	\$	Ş	\$
Auburn	6,500	1,950	3,900		
Berlin	6,500	1,950	3,900		
Claremont	12,200	3,660	7,320		
Colebrook	3,700	1,110	2,220		
Concord	22,400	6,720	13,400		
Conway	8,000	2,400	4,800		
Derry	9,500	2,850	5,700		
Dover	12,500	3,750	7,500		
Durham	8,300	2,490	4,980		
Exeter	7,700	2,310	4,620		•
Franklin	10,250	3,075	6,150		
Goffstown	7,400	2,220	4,440		
Gorham	3,300	990	1,980		
Hampton	15,350	4,065	9,210		
Hanover	3,700	1,110	2,220		
Haverhill '	4,100	1,230	2,460		
Henniker	4,900	1,470	2,940		
Hillsborough	6,800	2,040	4,080		
Hooksett	8,000	2,400	4,800		
Jaffrey	7,400	2,220	4,440		
Keene	18,350	5,505	11,010		
Laconia	15,200	4,560	9,120		
Lancaster	6,100	1,830	3,660		
Lebanon	11,300	3,390	6,780		
Lincoln	4,900	1,470	2,940		
Littleon	4,500	1,350	2,700		
Manchester	24,000	7,200	18,000	23,000	5
Merrimack	11,750	3,525	7,050	,	
Milford	10,250	3,075	6,150		
Nashua *	24,000	7,200	14,400	23,000	
Nashua Deputy				,	13,800
New London	4,900	1,470	2,940		
Newport	9,200	2,760	5,520		
Ossipce	6,500	1,950	3,900		
Peterborough	9,500	2,850	5,700	•	
Plaistow	8,600	2,580	5,160		
Plymouth	7,700	2,310	4,620		
Portsmouth	10,590	3,165	6,330		
Rochester	10,700	3,210	6,420		
Salem	12,500	3,750	7,500		
Somersworth	5,700	1 710	3,420		
Wolfeboro	5,300	1,590	3,180		
4	3,500	2,000	~,		

## AND CLERKS OF COURT (DISTRICT COURT) (RSA 502-A:6) for 1975

## SALARIES OF JUSTICES, SPECIAL JUSTICES AND CLERKS OF DISTRICT COURT FOR THE YEAR 1976, BASED ON RSA 502-A:6

	Salary of Justice	Salary of Spec, Justice	Salary of Clerk	Salary of Deputy
Auburn	\$7,400	\$2,220	4,440	and the second se
Berlin	5,700	1,710	3,420	and the second se
Claremont	11,750	3,525	7,050	1
Colebrook	3,700	1,110	2,220	· // · · · · · · · · · · · · · · · · ·
Concord	26,150	7,845	15,690	Ale a
Conway	8,900	2,670	5,340	i,
Derry	10,700	3,210	6,420	ζ <sup>α</sup>
Dover	14,750	4,425	8,850	
Durham	9,500	2,850	5,700	
Exeter	7,700	2,310	4,620	
Franklin	10,250	3,075	6.150	
Goffstown	7,700	2,310	4,620	
Gorham	4,500	1,350	2,700	1. C2
Hampton	14,750	4,425	8,850	
Hanover	5,700	1,710	3,420	
Haverhill	4,100	1,230	2,460	· · · · · · · · · · · · · · · · · · ·
Henniker	6,800	2.040	4,080	
Hillsborough	6,500	1.950	3,900	
Hooksett	8,900	2,670	5,340	
Jaffrey	7,400	2,220	4,440	
Keene	25.000	7,500	15,000	•
Laconia	15,650	4,695	9,390	
Lancaster	6,500	1,950	3,900	
Lebanon	10,550	3,165	6,330	
Lincoln	4,500	1,350	2,700	
Littleton	7,400	2,220	4,440	
Manchester	30,000	9,000	22,500	29,700
Merrimack	12,800	3,840	7,680	
Milford	11,000	3,300	6,600	
Nashua*	30,000	9,000	18,000	29,700
Nashua Deputy		.,		17,820
New London	7,700	2,310	4,620	
Newport	8,600	2,580	5,160	
Ossipee	6,800	2,040	4,080	
Peterborough	8,900	2,670	5,340	· ·
Plaistow	8,900	2,670	5,340	
Plymouth	7,700	2,310	4,620	5 A
Portsmouth	10,700	3,210	6,420	
Rochester	10,550	3,165	6,330	
Salem	14,000	4,200	8,400	
Somersworth	5,700	1,710	3,420	
Wolfeborough	5,700	1,710	3,420	ά. 0
	-			

99

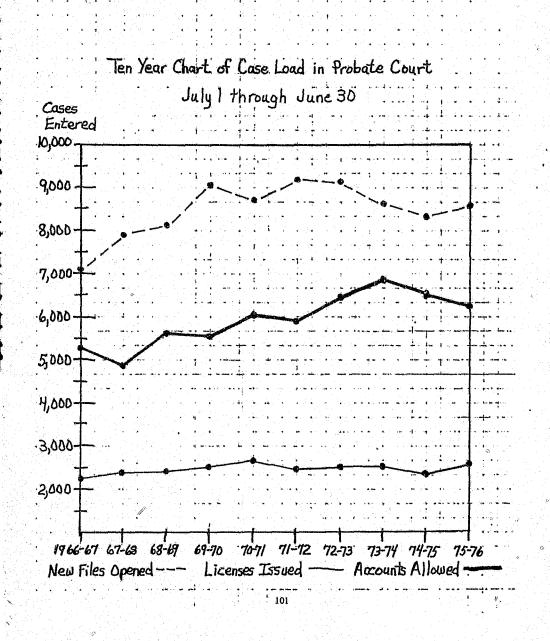


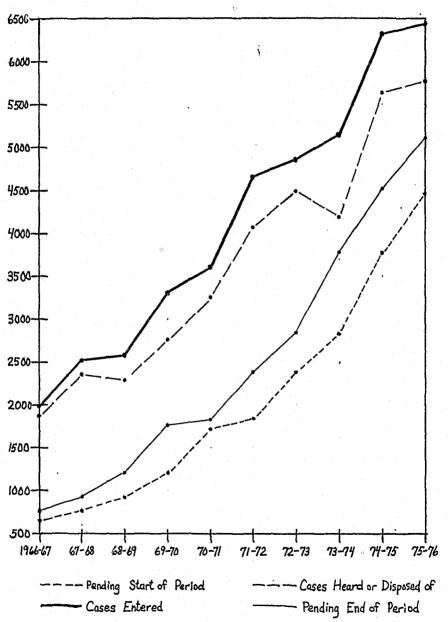
 $\Omega$ 

5

.Ten Year Chart of Case Load in Supreme Court August 1 through July31

Q





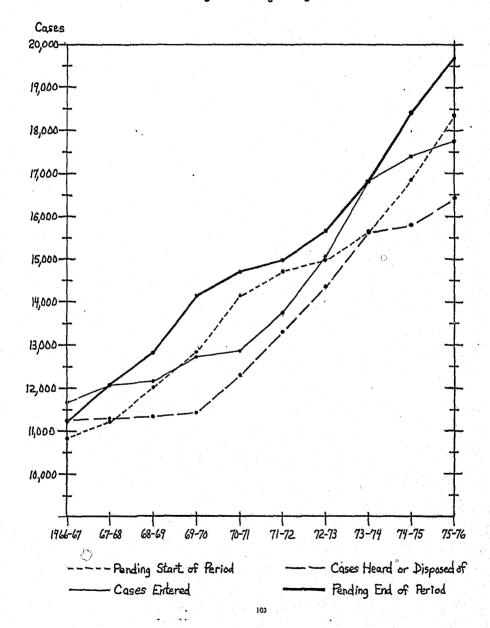
Ten Year Chart of Criminal Case Load in Superior Court August 1 through July 31

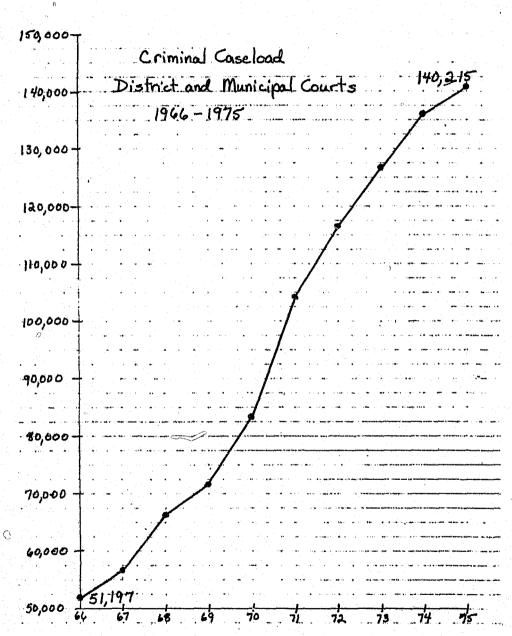
 $\langle \cdot \rangle$ 

102

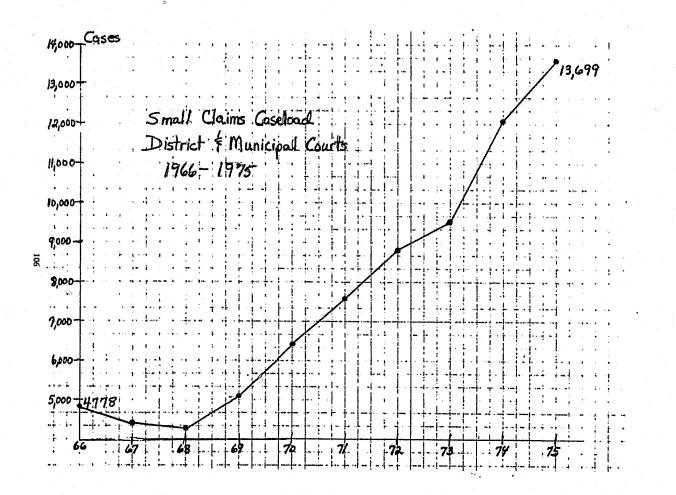
¢,

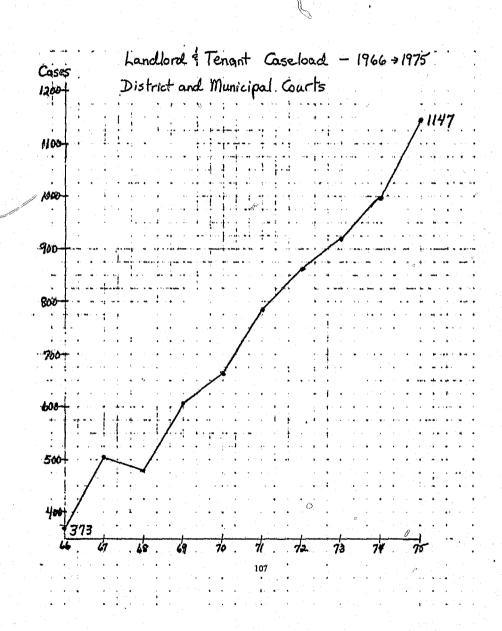
## Ten Year Chart of Civil Case Load in Superior Court August 1 through July 31

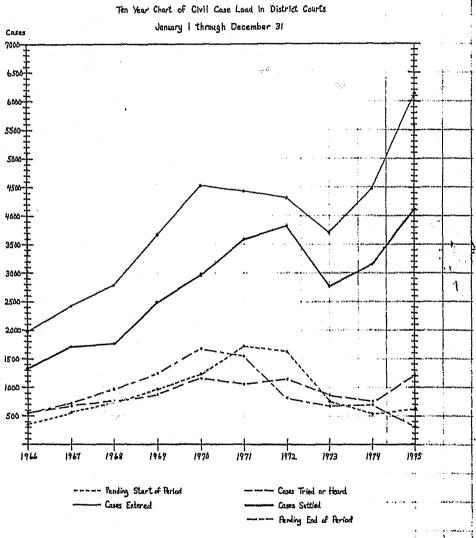




Mb. 6 <sup>7</sup> Gase 1100 11		• •	•••		J.w	- iua	U e	Se lo	od.	4	Vist C	ā. Ā.	2	Шш	licip	at d	5	) N		• .•
	No.	of G	Se		•	•	•		996	1	SLE				÷.		. <b>.</b> .	nnin m Eine		
		2000	•	•	;	•			•	•	•	к Т.		×	•		•	•	•	• •
		300	* : * : * :	4.				• •	•	• •	•	• •••	• • • • •	<	· ·		:	•••		
	<u>а</u>	100				•								/				•		
	- <b></b>	1400	•	• •				•	•	•			<u> </u>			•	•		•	•
		1200		•••	. 4	•••						•		•	/			•		• • •
	•	-qósk	در از اندا ۱۰۰۰ از	••••••	• •		• • •	· • •	•	н й. <del>и</del> - ни	• •	• •	~	••		2027	• • •	• •	1. 	- 1
		3800-			•••		 	•	. •	•			• •			5	:	• ••• ,	•	<b>6</b> -7
39440 30000 30000 30000 11901 31800 11901 31800 11901 318000 31800 318000 318000 3180000000000		3100	• •		•			• •	• •	•••••	,	5	• •	•		• · •		• •	•	• •
	105	-00%	•		•	•		•		•	•							و مەر بەر	•	• •
	••••	3200	• •	- •				• •	•			• •	• •		• • • •	•	1.10 A	•	•	•.••
	. r	3000			. •	•		•	. <b>4</b> 			ы	 	•				•	•	
130 130 130 130 130 130 130 130 130 130		2800-			• •	•	· · · ·		\.		 	۰۰ ۰۰	· • • •	••••	با	• •	• • • •		 	
	v	Stato -	•	•	•		\	•	•	•	•	`	• • •	· • ·		••	الية. ويعتقدون		•	<b>.</b>
1300-	* <b>C)</b> *	- Office	• •	•				• •	•• •	•	- 15 - 1	 		· · · •		• •	و بید بید غ وید بید غ	• • • • •	• •	•••••
100 100 100 100 100 100 100 100 100 100	े <b>गर</b> ्ग े	8	••	•	2	•	•••	•	। ्व	• •	• •		• + ++	•••• •••	•	**********	• •	••••		•. •
	•	200	1201-	. \	•	• •		۲۲. ۱۹۰۰ میں ۱۹۰۰ میں	• •	•••	••••		. 4 40.	• •	••••••• ••				• · •	• •
	•••	- J	<b>T</b> 3		+3	· [ 7		-+#	72		-8	+*	-	42	+*		•••• •••		- -	1
	٠					• • • •			<b>.</b>	• • •	<u>k</u>	? -	• ••	 2		* * · 4	1	44 4	· •	• •
	•	•	••••••••••••••••••••••••••••••••••••••		•			بر بر بد اب	ية • • • • •	-	سينية و أساليان أ				** 194		بر و دولو		11 - 14	٠







.

