ANNUAL STATISTICAL REPORT OF THE

1

COLORADO JUDICIARY

JULY 1, 1977 TO JUNE 30, 1978



Office of the State Court Administrator



Judicial Department

COLORADO STATE JUDICIAL BUILDING TWO EAST FOURTEENTH AVENUE DENVER. COLORADO 60203 (303) 861-1111

JAMES D. THOMAS STATE COURT ADMINISTRATOR

E. KEITH STOTT, JR. DEFUTY STATE COURT ADMINISTRATOR

September 22, 1978

Honorable Edward E. Pringle, Chief Justice Honorable Paul V. Hodges, Associate Justice Honorable Donald E. Kelley, Associate Justice Honorable James K. Groves, Associate Justice Honorable Robert B. Lee, Associate Justice Honorable William H. Erickson, Associate Justice Honorable Jim R. Carrigan, Associate Justice

Gentlemen:

It is my pleasure to transmit herewith the Annual Statistical Report of the Colorado Judiciary for the 1977-78 fiscal year. The report covers the work of the Supreme Court, Court of Appeals, district courts, county courts, probation departments, and community corrections. In addition, the report contains a description of the major developments during the year and a brief analysis of judicial department expenditures.

Special recognition in the preparation of this report should be given to the Research and Development Division of this office and to the many district administrators, probation officers, and court clerks who provided the initial information from which the compilations and analyses contained herein were derived.

Sincerely,

1. Imman /

James D. Thomas State Court Administrator

r''' - cz DE TAS

NRV (1.5. 1978)

Acqueinons

ANNUAL STATISTICAL REPORT

OF THE

COLORADO JUDICIARY

July 1, 1977 to

June 30, 1978

Office of the State Court Administrator Two East Fourteenth Avenue Denver, Colorado 80203

Edward E. Pringle Chief Justice Colorado Supreme Court

1.2

James D. Thomas State Court Administrator



The Annual Statistical Report of the Colorado Judiciary for the 1977-78 fiscal year is respectfully dedicated to Chief Justice Edward E. Pringle. Chief Justice Pringle has been executive head of the state court system since 1970, and is stepping down as Chief Justice October 1, 1978, pending his retirement from the court in 1979. Under his leadership, the Colorado court system has been recognized as one of the best in the nation, characterized by innovative and vibrant programs, and quality of administration.

Chief Justice Pringle's distinguished career has enhanced the image of the Colorado court system and generated inspiration for all who work within it. His activities have included chairmanship of the National Conference of Chief Justices, presidency of the National Center for State Courts, and chairmanship of the Board of Directors of the American Judicature Society. Recognition of Chief Justice Pringle's accomplishments has earned him many coveted awards which have brought honor to Colorado.

From The Faces of Justice by Sybille Bedford, we enumerate the qualities so necessary in search of the perfect judge: "Humanity; common sense; humility; a sense of the law; imagination; a sense of humour; some experience of life; an ability to absorb the unexpected," and affectionately apply them to Chief Justice Edward E. Pringle.

TABLE OF CONTENTS

9. #63

SUMMARY OF ACTIVITY IN THE COLORADO JUDICIARY	vií
THE COLORADO JUDICIAL SYSTEM	3
THE APPELLATE COURTS	41
THE SUPREME COURT	49
THE COURT OF APPEALS	63
THE DISTRICT COURTS	75
THE WATER COURTS	123
THE COUNTY COURTS	135
COMMUNITY BASED SENTENCES	171

-i-

LIST OF TABLES, MAPS AND CHARTS

À

•

Map of Judicial Districts	9
Organizational Chart	10
Judicial Department Accrued Revenue to the	
State, FY 1977-78	35
Judicial Department Expenditures, FY 1971-72 - FY 1977-78	36
Distribution of Judicial Department	
Expenditures, FY 1977-78	37
Table I.	
Caseload of the Colorado Appellate Courts, FY 1964-65 - FY 1977-78	43
Table II.	
Percentage of Appeals to District Court Terminations, FY 1971-72 - FY 1977-78	44
Table III.	
Average Number of Filings per Appellate	
Judge, FY 1964-65 - FY 1977-78	45
Table IV.	
Average Number of Terminations per	5
Appellate Judge, FY 1969-70 - FY 1977-78 Table V.	S D
Caseload of the Supreme Court,	
FY 1964-65 - FY 1977-78	55
Table VI.	
Distribution of Case Filings in the	
Supreme Court, FY 1969-70 - FY 1977-78	56
Table VII.	50
Appeals Terminated by the Supreme Court by	
Type of Termination, FY 1964-65 - FY 1977-78	56
Table VIII.	
Average Number of Written Opinions Per	
Supreme Court Justice, FY 1964-65 - FY 1977-78	57
Table IX.	
Distribution of Cases Pending in the Supreme	
Court the Last Day of Fiscal Year,	
FY 1964-65 - FY 1977-78	57
Table X.	
Distribution of Cases at Issue or Awaiting	
Decision on Certiorari Acceptance on Final	50
Day of the Fiscal Year, FY 1970-71 - FY 1977-78	58
Table XI. Distribution Bu Tupo of Cose Filed in the	
Distribution By Type of Case Filed in the Supreme Court, FY 1974-75 - FY 1977-78	50
Table XII.	59
Caseloads in the Court of Appeals,	
FY 1969-70 - FY 1977-78	69

Table XIII.	
Distribution of Case Filings in the Court of Appeals, FY 1969-70 - FY 1977-78 Table XIV.	69
Distribution of Case Terminations in the Court of Appeals, FY 1969-70 - FY 1977-78	70
Table XV. Distribution of Court of Appeals Cases the Final Day of the Fiscal Year, FY 1977-78	71
Table XVI. Distribution of Cases Pending in the Court	,
of Appeals the Last Day of the Fiscal Year, FY 1969-70 - FY 1977-78	71
Table XVII. District Court Caseload, FY 1974-75 - FY 1977-78	85
Table XVIII. District Court Filings and Percentage Increase, FY 1974-75 - FY 1977-78, By District	86
Table XIX. Average New Filings, Caseloads, and Termina-	
tions Per Judge (and Referee) for FY 1977 and FY 1978	87
Table XX. Domestic Relations Caseflow in the District Courts by District and County, FY 1977-78	88
Table XXI. Civil Caseflow in the District Courts by District and County, FY 1977-78	90
Table XXII. Probate Caseflow in the District Courts by District and County, FY 1977-78	92
Table XXIII.	
Juvenile Caseflow in the District Courts by District and County, FY 1977-78 Table XXIV.	94
Mental Health Caseflow in the District Courts by District and County, FY 1977-78	96
Table XXV. Criminal Caseflow in the District Courts by District and County, FY 1977-78	98
Table XXVI. Total Caseflow in the District Courts by District and County, FY 1977-78	100
Table XXVII.	
Domestic Relations Filings by Type of Case, Fy 1977-78 Table XXVIII.	102
Civil Case Filings by Type of Case, FY 1977-78	104

.

Table XXIX.	160
Probate Filings by Type of Case, FY 1977-78	106
Table XXX. Juvenile Case Filings by Type of Case,	
FY 1977-78	108
Table XXXI.	100
Mental Health Filings by Type of Case,	
FY 1977-78	110
Table XXXII.	~~0
Criminal Offense Filings by Type of Offense,	
FY 1977-78	112
Table XXXIII.	
Offense and Non-Offense Filings Plus Total	
Criminal Filings, FY 1977-78	114
Map of Water Districts	127
Table XXXIV.	
Caseload of the Water Courts,	
FY 1974-75 - FY 1977-78	129
Table XXXV.	
Filings in Colorado Water Courts,	
FY 1970-71 - FY 1977-78, Under the Water	
Right Determination and Administration	
Act of 1969	130
Table XXXVI.	
Water Filings and Post Judgment Actions by	
Type of Case, FY 1977-78	131
Table XXXVII.	
Number of Filings and Number of New Claims in Colorado Water Courts, FY 1974-75 - 1977-78	131
Table XXXVIII.	121
County Court Workload, FY 1971-72 - FY 1977-78	143
Table XXXIX.	T42
Civil Caseflow in the County Courts by	
District and County, FY 1977-78	144
Table XL.	
Civil Small Claims Caseflow in the County	
Courts by District and County, FY 1977-78	146
Table XLI.	
Traffic Caseflow in the County Courts by	
District and County, FY 1977-78	148
Table XLII.	
Misdemeanor Caseflow in the County Courts	
by District and County, FY 1977-78	150
Table XLIII.	
Total Caseload in the County Courts by	
District and County, FY 1977-78	152
Table XLIV.	
Felony Preliminaries in the County Court by Type, FY 1976-77	154
NY TYRE' TY TOIO-11	T04

Table XLV.	
Total County Court Workload Including Felony	
Preliminaries, by District and County, FY 1977-78	150
Table XLVI.	156
County Court Filings and Percent Change,	
Fy 1973-74 - FY 1977-78	158
Table XLVII.	
Court Trials and Jury Trials in the County	
Courts, by District and County, FY 1977-78	160
Table XLVIII.	
Number and Percent Distribution of County	
Court Civil Case Filings - By Money Amount,	
FY 1977-78 Table XLIX.	162
Number and Percent Distribution of County	
Court Small Claims Filings - By Money Amount,	
FY 1977-78	164
Table L.	704
Civil Filings in the County Court,	
FY 1973-74 TO FY 1977-78	166
Table LI.	
Traffic Violations Bureau (TVB) Terminations	
In the County Courts by District and County,	
February 1, 1978 - June 30, 1978	167
Table LII.	
Number and Percent Distribution of Felony	
Complaints Disposed of in County Court, FY 1977-78	168
Table LIII.	100
Probation Department Supervision and	
Investigation Caseloads - State Totals -	
FY 1974-75 TO FY 1977-78	181
Table LIV.	
Probation Department Supervision Caseloads	
By District - FY 1977-78	182
Table LV.	
Adult Probation Department Investigations	
By District - FY 1977-78	183
Table LVI.	
Juvenile Probation Department Investigations	100
By District - FY 1977-78	183
Table LVII. Community Corrections Number of Offenders	
Served - FY 1977-78	187
Perven - it tall-lo	

.

I

с,

•

SUMMARY OF ACTIVITY IN THE COLORADO JUDICIARY FY 1977-78

Coloradoans turned to the courts in increasing numbers this year for adjudication and resolution of issues ranging from money disputes to criminal matters to constitutional questions. Civil cases were predominately responsible for caseload increases throughout the system. Complex water cases flowed through the courts, affecting both district court and Supreme Court workload. Public Utilities Commission rulings were challenged in the district courts and Supreme Court as well. The county courts are dealing with an increasing number of civil cases as a result of the jurisdictional change and the establishment of the small claims divisions.

Even with the caseload increases, the courts exerted every effort to close cases swiftly and justly.

The Supreme Court this year increased dramatically the number of cases it was able to close. The justices achieved a remarkable total of 322 written opinions, an average of almost one per week per justice. Even with the 16 percent increase in new filings, the court was able to maintain its schedule of hearing cases within 60 days and to decrease the number of pending cases.

A brief respite was provided the Court of Appeals this year, as the number of new filings stabilized. With the addition of the two staff attorneys hired in August of 1977, the court was able to terminate 83 more cases this year than last.

Despite the slight decrease in criminal and juvenile filings in the district courts, the increases in the other case types meant an overall increase of 3.8 percent. This is a reversal of the downward trend of the past two years, due in large part to increases in civil and domestic relations cases which previously had been declining or stabilizing.

The dramatic increase in new filings in the water courts was due to the hundreds of cases filed by the United States government which claim water rights in the national forests and on other federal land in Colorado.

-vii-

The fiscal year saw a general filing increase in all county court case types, with civil small claims cases showing remarkable growth.

Following last year's brief respite, there was a major increase in the number of adults and juveniles placed on probation this year. In addition, more than 500 adult criminal offenders were served in FY 1977-78 through court-ordered, front-end diversion community corrections programs.

The following detailed description of the Colorado Judiciary and its activities and accomplishments during FY 1977-78 is an indication that in Colorado, citizens can be proud of their effective and responsive judicial system.

THE JUDICIAL SYSTEM

- / •/


ð

/

ž

Ŋ

9



THE HISTORY OF THE COLORADO JUDICIAL SYSTEM

The Early Days

While eastern states were developing their judicial systems copied from the English (or, as in Louisiana, the French), on the western land that would someday become the state of Colorado, the only law that existed was Indian law. By 1859, the lure of gold had brought so many people westward that a meeting was called in Auraria, on or near the present site of Denver, to "establish security and to prevent and punish crime." Among the first officials elected was a probate judge.

By the next year, there were three law-making bodies claiming authority and producing a multiplicity of courts. The confusion and uncertainty of jurisdiction was such in Denver, as well as in the more sparsely settled mountain areas, that the settlers had little respect for the courts and preferred to take legal matters into their own hands. The law actually resided in the Miners' courts, established to settle disputes among the men mining for gold; the Peoples' courts, temporarily organized when a suspect in an especially serious crime had been caught; and the Justice of the Peace courts, which had been authorized by the territorial legislature to deal with the outcomes of brawls and violent arguments of a rough and independent people.

Colorado mining legislation and common law evolved from the informal barroom and supply store courtrooms of the mining districts, and were incorporated in the civil and criminal codes enacted by the first territorial legislature.

The judicial article for the Colorado Territory, created in 1861, became the model for the judicial article of the Constitution, framed during the winter of 1875-76. In writing the article, the original committee followed the pattern of many of the states which were admitted to statehood between the termination of the Civil War and 1890.

-3-

These states, including Colorado, did not follow the English pattern of separate courts of law and equity that caused jurisdictional problems for the older eastern states.

Increasingly, the pioneer bench and bar gained more and more respect from the citizenry, and the old unauthorized courts died out. By the time the territory became a state, the population was ready to accept and use a formalized court structure.

The New State of Colorado

The Constitution provided for three levels of trial courts: district, county, and justices of the peace. It also allowed the General Assembly to create criminal courts in counties that had a population over 15,000 and municipal or police magistrate courts for cities and towns.

Five judicial districts, an expansion from three during territorial days, were drawn.

The Supreme Court was given appellate jurisdiction only, except that it could issue original and remedial writs. It was also given "general superintending control over all inferior courts" as prescribed by law.

The district courts were given original jurisdiction in all civil and criminal cases. They were also to determine the rights, duties, and liabilities of railroads, telegraph, or toll road companies or corporations.

County courts had original jurisdiction in probate matters and such other civil and criminal jurisdiction as provided by law, except that the money amount was limited to \$2,000 or less. The justice of the peace courts were limited to a money amount of \$300 or less and could not hear cases involving real property.

At the first session of the General Assembly, which convened November 1, 1876, enabling legislation was passed to carry out the intent of the framers of the Constitution's judicial article. Thus, one hundred years after the adoption of the Declaration of Independence, the spirit of its concerns for an independent judiciary and courts responsive to the people's needs were carried forth in the Constitution and statutes of the new state of Colorado.

The Courts from 1876 to 1978

The Court System

The outward appearance of the courts changed dramatically as, at first, the lawyers and judges traveled on horseback from court to court, and the bench was a soapbox covered with a sheepskin, while the bar was a board laid across boxes. Soon the vast plains and mountain ranges were dotted with each county's pride: the courthouse, with its high-ceilinged courtrooms and decorative hardwood floors and trim.

The court system remained relatively stable from 1876 to 1959, characterized only by the addition of specialized courts that reflected population growth and changing social mores. In the mid 1950's, dissatisfaction with undue delays and stories of abuses in the justice of the peace courts resulted in the General Assembly studying the situation through its research arm, the Legislative Council. This study led to an examination of all aspects of Colorado's judicial system by another Legislative Council committee assisted by an advisory committee composed of members of the bench and bar.

As a result of this study, a constitutional amendment was proposed and adopted in 1962, providing for a major reorganization of the judicial system. Justice of the peace courts were abolished. Probate, mental health, and juvenile jurisdictions were transferred from the county courts to the district courts, except in the City and County of Denver, where separate juvenile and probate courts were retained. The old county court system was abolished and replaced by a new county court system, which became the court of limited jurisdiction.

In 1966, another constitutional amendment was adopted providing for the merit selection of judges and a Judicial Qualifications Commission. The Chief Justice became the executive head of the system. In 1970, the state assumed responsibility for funding the courts, except for facilities.

The Appellate Courts

A constant problem through the years has been a mounting appellate caseload. In 1887, a commissioner plan

was tried but failed, and in 1891 a Court of Appeals was established. By 1905, the court was abolished, and the Supreme Court enlarged from three to seven justices. In 1911, the General Assembly again created a temporary Court of Appeals to assist with the backlog and abolished it in 1915. Procedural and jurisdictional methods were employed after that to control the caseload until, in 1970, a Court of Appeals was again created.

The Trial Courts

The District Courts

The history of the district courts is a story of a constant struggle to keep current with growing caseloads as increasing numbers of people came to Colorado. Given original civil and criminal jurisdiction, these trial courts of the state changed little in structure and concept, but increased substantially in judges and employees in the effort to keep up with litigation.

At the time Colorado became a state, there was a population of 194,100 and three district judges. By 1958, there were at least 1.5 million more people residing in the state, and 36 district judges were attempting to handle the resulting litigation. At the end of fiscal year 1977-78, there were 105 district judges serving a total state population estimated to be more than 2.5 million.

Frequent alterations of the districts were necessary because of the creation of new counties. When a new county was carved out of an old one, it was "attached" to the old one for judicial purposes, meaning that the cases were to be held in the old county's seat, until a new courthouse could be built in the new county's seat. Much juggling of counties from district to district was done, some of it as much for political purposes as for equalizing of caseloads. The three districts in territorial days changed to five in 1877. Since 1965 there have been 22 separate judicial districts, each composed of from one to seven counties.

After 1913, with the birth of Alamosa, the 63rd county, reassignments of counties from one district to another happened less frequently. Instead, the number of judges within large districts was increased, and attempts to relieve their burden were made through the creation of specialized courts. Some of these were abolished, but the Denver Juvenile Court, established in 1903, was incorporated into the court reorganization of 1962, along with a new court, Denver Probate Court.

The County Courts

The original probate courts, essential in the early settlement days, because the bequeathing of property and the title to land was so often in dispute, were expanded to county courts by the time Colorado gained statehood. Although of limited jurisdiction, they were considered an important institution in county government.

When the first Territorial Assembly met, 17 counties were created, and among the most important were those which contained large mining communities, such as Gilpin and Lake. By the time statehood was achieved, there were 26 counties, and the first General Assembly created three more.

From 1876 to 1889, new counties were created at every biennial session of the General Assembly. Eight more were added in the next 12 years, the most controversial being the separation of the City and County of Denver from Arapahoe County through the passage of a constitutional amendment in 1902. By 1913, the state added its 63rd county, and so it remains today.

One county court per county is set by the Constitution, and, until 1965, there was a constitutional limitation of one judge per county court. With the creation of the new county court in the 1962 amendment, multiple county judges in each county were permitted as provided by law. Consequently, the number of county judges has grown from 26 to 110 during this century, some of them part-time, with 16 on the Denver County Court bench.

The jurisdiction of the county courts changed gradually through the years. The Constitution provided them with original probate jurisdiction and allowed the General Assembly to add such civil and criminal jurisdiction as desired. For more than 80 years, the statutory limit in civil jurisdiction, which included domestic relations cases, was \$2,000 or less, insuring a significant number of civil cases in the county courts.

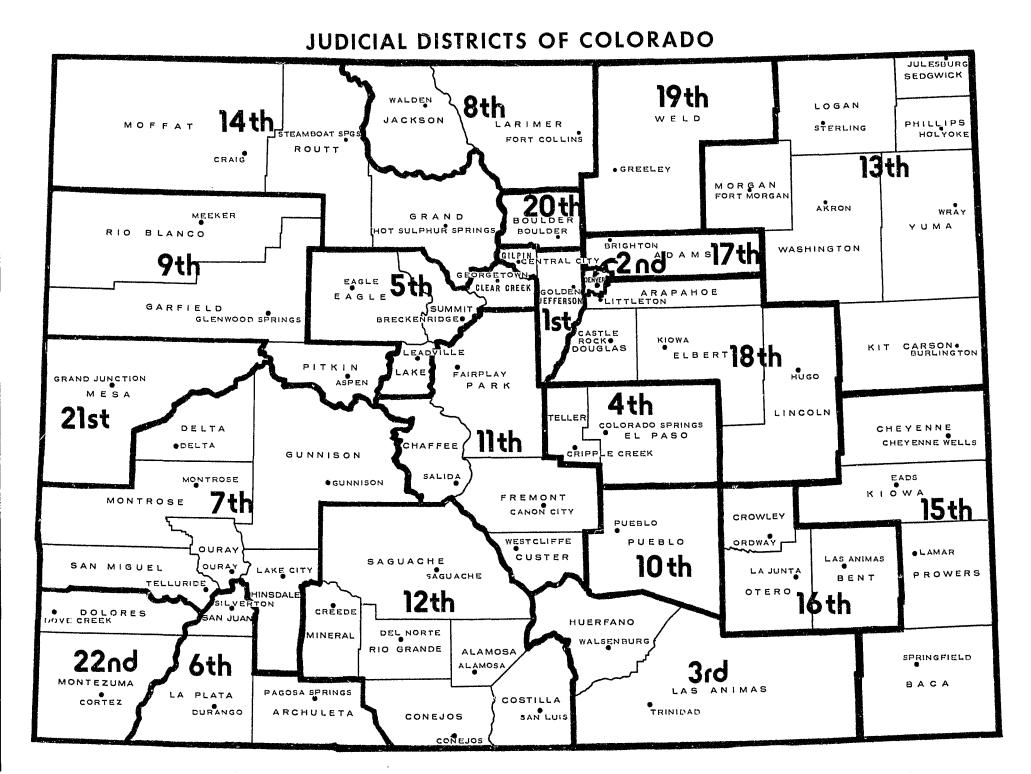
By 1958, the county court caseload was distributed in the following manner: 32 percent probate, 30 percent juvenile, 18 percent civil, 10 percent mental incompetency, five percent misdemeanors, and five percent domestic relations.

The distribution remained substantially that way until 1965, when the 1962 constitutional amendment was implemented. At that time, the county court changed from a predominantly civil court to a predominantly criminal court, primarily because it assumed the traffic court caseload previously heard by justices of the peace.

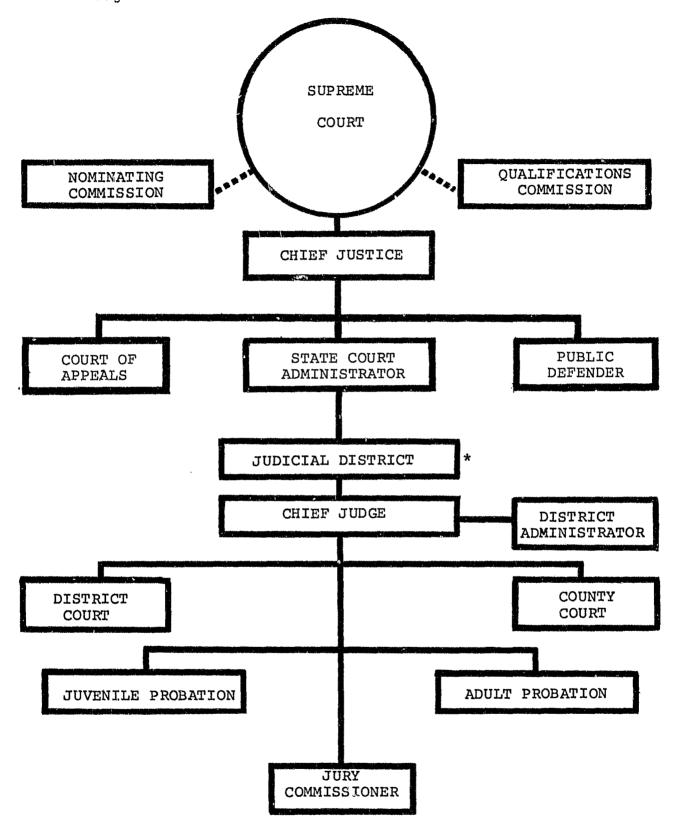
The Colorado Courts in the Future

The courts have progressed dramatically during the 100 years from 1876 to the present. In some places, steel and concrete courthouses have replaced brick and wood; the automobile, and even light planes occasionally take judges on roughly the same circuit their predecessors traveled by horse and buggy; videotape, electronic recorders, and computers are only the beginning of technology within the courts. In Colorado, citizens can be proud of their efforts in court reorganization and in providing for judicial merit selection, thus setting the framework for an effective and responsive judicial system.

The unification of the Colorado judicial system has become an accomplished fact. In many respects, it is a model for other states in their efforts to create efficient and fair judicial systems. To meet the challenges of the judicial role in a rapidly changing society, judicial reorganization alone is not sufficient. Rather, future expectations of the judicial system must be analyzed, and long-range objectives and priorities must be defined. In 1976, a Judicial Planning Committee was appointed by the Chief Justice and staff was hired. During FY 1976-77, the Committee identified needs and priorities of the judicial system in the areas of adjudication, administration, and public education. A five-year plan was developed which will provide the framework for the continued improvement of the Colorado court process. • •.



Organizational Chart of the Colorado Judicial System



* This chart is representational. There are 22 judicial districts.

DESCRIPTION OF THE COLORADO JUDICIAL SYSTEM

The Colorado court system consists of the Supreme Court, an intermediate Court of Appeals, district courts, county courts, and municipal courts. A special probate court and juvenile court exist in the City and County of Denver, along with a separate superior court.

The state judicial system was reorganized as a result of a constitutional amendment adopted in 1962, A second constitutional amendment approved in 1966 changed the method of selecting and removing judges and strengthened judicial administration.

Constitutional Amendments

1962 Amendment

The 1962 amendment took effect in January, 1965, and was implemented by legislation adopted in 1964. Under this amendment and the implementing legislation, justice of the peace courts were eliminated and replaced by a new minor court system - the county court. The county court as it existed prior to the amendment was eliminated, and juvenile, probate, and mental health jurisdiction was transferred to the district court, except in the City and County of Denver. In the City and County of Denver, separate juvenile and probate courts were created.

The 1962 amendment also clarified the appellate jurisdiction, supervisory and administrative authority, and rule-making powers of the Colorado Supreme Court.

1966 Amendment

The 1966 amendment changed the method of selecting and removing Supreme Court justices, district judges, and county judges and provided a mandatory retirement age of 72. Previously, these justices and judges were elected on partisan ballots. Vacancies are now filled by appointments, and judges run for retention in office on noncompetitive ballots. In addition, the 1966 amendment created a Judicial Qualifications Commission with authority to recommend to the Supreme Court the removal or retirement of a justice or judge of a court of record because of willful misconduct, willful or persistent failure to perform his duties, intemperance, or permanent disability which would prevent him from carrying out his duties. Previously, a judge could be removed only by impeachment.

The Court Structure

Authority of Chief Justice

The 1966 amendment specified that the Chief Justice is the executive head of the court system and gave him constitutional authority to assign active judges to judicial duties in jurisdictions other than their own and to assign retired judges to temporary judicial duty. It vested the Chief Justice with the power to appoint the chief judge in each judicial district and to delineate the authority to be exercised by the chief judges. The Chief Justice is selected by the court and serves at the pleasure of the majority of the court, but has no specified term.

State Court Administrator's Office

Effective January 1, 1970, the State of Colorado assumed the full responsibility for funding all courts of record, including juvenile and adult probation, and juvenile detention,¹ other than the Denver County Court and municipal courts. Also, at that time, a statewide public defender system was initiated and became funded by the state.

¹Juvenile detention became the responsibility of the Division of Youth Services, Department of Institutions, on July 1, 1973.

In accordance with the 1966 amendment, the court administrator is a constitutional position. The Supreme Court appoints the State Court Administrator and such other personnel as it deems necessary to aid in the administration of the courts.

A separate court personnel system was established by the Supreme Court rule, and budgeting, fiscal administration, planning, research and statistics capabilities, data processing, and the development of a capital improvement program are the responsibility of the State Court Administrator, subject to the approval of the Chief Justice.

The staff of the State Court Administrator's office lends guidance, training, specialized expertise, and coordination to the districts.

Supreme Court

The Colorado Supreme Court is composed of seven justices who serve 10-year terms. The number of justices may be increased to nine upon request of the court and concurrence of two-thirds of the members of each house of the General Assembly. Justices of the Supreme Court must be qualified electors of the state and licensed to practice law in this state for at least five years prior to their appointment.

The Supreme Court has both appellate and original jurisdiction. The latter is restricted to original and remedial writs as may be provided by rule of court with authority to hear and determine the same.

Appellate review by the Supreme Court of final judgments of the district courts, the Denver Probate Court, and the Denver Juvenile Court is a matter of right; however, the constitution does not prescribe the method of appellate review. The Supreme Court has initial appellate jurisdiction over: 1) cases in which the constitutionality of a statute, a municipal charter provision, or an ordinance is in question; 2) cases concerned with decisions or actions of the Public Utilities Commission; 3) writs of habeas corpus; 4) water cases involving priorities or adjudications; and 5) summary proceedings initiated under Title 1, C.R.S. 1973, as amended (Election Code). The Supreme Court also has certiorari review over appeals which lie initially to the Court of Appeals. County court appeals lie first to the district court (or the Denver Superior Court in appeals from the Denver County Court). Further review by the Supreme Court may be had only upon a writ of certiorari issued in the discretion of the Supreme Court.

The judicial article of the constitution also requires the Supreme Court to give its opinion upon important questions upon solemn occasions when required by the Governor, the Senate, or the House of Representatives.

The Supreme Court may sit en banc or in departments, but the court must sit en bank to hear any case involving the United States or Colorado constitutions. When the court sits in departments, each department has the full power and authority of the court in the determination of causes, issuance of writs, and the exercise of all powers, subject to the general control of the court en banc. Any decisions by a department of the Supreme Court must be concurred in by three members.

In addition, the Supreme Court promulgates rules governing practice and procedure in civil and criminal cases and governing the administration of all courts. The only exception to this authority is that the General Assembly may provide by statute simplified procedure in county courts for claims not exceeding five hundred dollars and in the trial of misdemeanors.

Court of Appeals

The Court of Appeals is composed of ten judges who serve eight-year terms and who must have the same qualifications as Supreme Court justices. The Court of Appeals sits in divisions of three judges each to hear and determine all matters before the court. The chief judge, who is appointed by the Chief Justice, assigns the judges to the three divisions and rotates these assignments from time to time. Besides handling administrative duties, the chief judge provides backup coverage for all of the divisions by substituting during vacations, illnesses, and disqualifications. The divisions of the Court of Appeals are located in Denver, but a division may sit in any county seat to hear oral argument.

The Court of Appeals has initial appellate jurisdiction over appeals from final judgments of the district courts and the Denver Probate, Juvenile, and Superior Courts, except for those matters which lie directly to the Supreme Court. The Court of Appeals also has initial jurisdiction over appeals from awards or actions of the Industrial Commission in workmen's compensation and unemployment compensation cases and appeals regarding charters for new state banks granted or denied by the Banking Board.

The Court of Appeals has jurisdiction to review actions of the state boards of medical examiners and dental examiners in refusing to grant, or in revoking or suspending a license, or in placing a holder of a license on probation. The Court of Appeals does not have any original jurisdiction as such, but has the authority to issue any writs, directives, orders, and mandates necessary to the determination of cases within its jurisdiction.

Appeals from decisions of the Court of Appeals lie to the Supreme Court by writ of certiorari. In addition, the Court of Appeals may certify a case to the Supreme Court prior to final determination under certain circumstances; the Supreme Court may refuse to accept cases so referred. The Supreme Court may also order the Court of Appeals to certify any case before the Court of Appeals to the Supreme Court for final determination.

District Court

The district court is Colorado's trial court of general jurisdiction. It has original jurisdiction in domestic relations, civil, juvenile, probate, mental health, and criminal cases, except in the City and County of Denver, where probate and mental health matters are heard by the Probate Court and all juvenile matters by the Juvenile Court.

Judges appointed to the district court bench are appointed to the judicial district and serve in any or all of the counties within that district, subject to the approval of the chief judge of that district. There are 100 judges serving in 22 judicial districts, not including the 5 judges in the specialized courts in Denver.

District court judges must be qualified electors of the district in which they are appointed to serve and must have been licensed to practice law in Colorado for five years prior to their appointment.

Any increase or decrease in the number of district judges and any change in judicial district boundaries require approval of two-thirds of the members of each house of the General Assembly, except that the office of a district judge may not be abolished until completion of the term for which he was elected or appointed. No judicial district may comprise more than seven counties.

Except in the City and County of Denver where the appellate court is Denver Superior Court, district courts have appellate jurisdiction over all final judgments in county court. The district court reviews such cases on the record, except that, in its discretion, it may remand the case for a new trial with such instructions as it may deem necessary, or it may direct that the case be tried de novo before the district court. If a municipal court is a court of record, appeals lie to the district court in the same manner as county court appeals.

Water Court

The Water Right Determination and Administration Act of 1969 set up seven water divisions in the state and established in each the position of water judge.

The Supreme Court selects the water judge for each division from among the judges of the district courts of the district situated entirely or partly within the division. Additional judges may be designated by the Supreme Court. The water judges have jurisdiction in the determination of water rights, uses and administration of water, and all other water matters within the jurisdiction.

'n

Denver Probate Court

As indicated in the previous section, the Probate Court of the City and County of Denver has exclusive jurisdiction within the city and county over all matters of probate and the adjudication of the mentally ill. The Denver Probate Court has one judge, but the number may be increased as provided by law. The judge or judges of the Denver Probate Court must have the same qualifications, serve the same length of time, and are subject to the same requirements for appointment and retention in office as are district judges.

Denver Juvenile Court

The Juvenile Court of the City and County of Denver, as indicated earlier, has exclusive jurisdiction over juvenile matters arising in the city and county. These include the following proceedings: delinquency, children in need of supervision, dependency and neglect, relinquishment, adoption, and paternity and support. The Denver Juvenile Court has three judges, and the number may be increased as provided by law. The judges of the Denver Juvenile Court must have the same qualifications, serve the same length of time, and are subject to the same requirements for appointment and retention in office as are district judges.

Denver Superior Court

The Superior Court of the City and County of Denver was created by statute. Its original jurisdiction is concurrent with the district court in civil actions where the amount involved is not less than \$1,000 nor more than \$5,000. The Denver Superior Court also has appellate jurisdiction over cases appealed from the county court of the City and County of Denver. The Denver Superior Court has one judge who must have the same qualifications, serve the same length of time, and is subject to the same requirements for appointment and retention in office as are district judges.

County Court

The county court is a court of limited jurisdiction, as provided by law. It has concurrent original jurisdiction with the district court in civil actions (including torts) in which the debt, damage, or the value of the personal property claimed does not exceed \$1,000. This jurisdiction does not include cases involving the boundaries of or title to real property. It also has concurrent original jurisdiction with the district court in petitions for change of name; in cases of forcible detainer or unlawful detainer, if the value of the monthly rental or the total damages claimed is less than \$1,000; and in requiring peace bonds pursuant to 16-13-401, C.R.S. 1973. Legislation adopted in the 1976 session established a division of the county court designated as the small claims court, effective October 1, 1976, on a three-year trial basis. Parties may file civil actions in which the debt, damage, tort, injury, or value of personal property does not exceed \$500. Neither party may be represented by an attorney, and the judge or referee hearing the dispute shall not be bound by formal rules or statutes of procedure other than those adopted by the Supreme Court specifically for the small claims court. Evening and Saturday sessions are encouraged by the statute.

The county court has concurrent original jurisdiction with the district court over misdemeanors and in the issuance of warrants, conduct of preliminary examination, issuance of bind over orders, and the admission to bail in felonies and misdemeanors.

The county court also has appellate jurisdiction over municipal court judgments, if the municipal court is not a court of record. The case is then tried de novo in the county court. Qualified lawyer county court judges may serve as substitute district court judges in their own districts if so appointed by the chief judge, or may serve outside their districts if so appointed by the Chief Justice.

Judicial Qualifications. County judges serve four-year terms, and their qualifications are set by statute. Counties are classified for this purpose. In Class A and B counties, county judges are required to be attorneys, licensed to practice in Colorado, and must serve full time. These counties include: Denver (City and County), Adams, Arapahoe, Boulder, Clear Creek, Douglas, El Paso, Jefferson, La Plata, Larimer, Mesa, Pueblo, and Weld.

In all other counties, designated as Class C and D, county juges are not required to be lawyers, but must be high school graduates. If they are attorneys, licensed to practice in Colorado, they may engage in the practice of law in courts other than the county court.

Those county judges who are not attorneys are required to attend an institute on the duties and functions of the county court held under the supervision of the Supreme Court, unless attendance is waived by the Supreme Court. At the present time, 22 of the 110 county judges (including 16 Denver County judges) are not attorneys, and these judges hear less than eight percent of the cases heard in county court. Number of Judges. The number of county judges is set by statute, except in the City and County of Denver, where the number of judges is determined by local ordinance.

The statutes also provide for associate, special associate, and assistant county judges. Those judges are appointed in the same manner and must have the same qualifications as county judges. The special designations refer to the amount of service and remuneration. A special associate county judge receives a salary equal to three-fourths of that of the county judge; an associate, one-half; and an assistant, one-fourth. The statutes authorize a special associate county judge in Garfield County; associate county judges in Montrose, Morgan, and Rio Blanco counties; and assistant county judges in Eagle, Larimer, and Moffat counties.

Municipal Court

Municipal court jurisdiction is limited to municipal ordinance violations. The Colorado Constitution authorizes municipal courts in home rule cities, and charter and ordinances provisions governing the operation of these courts supersede the statutes except as to rules of procedure promulgated by the Supreme Court, the right to trial by jury, appellate procedure, and the method of compensating judges. The statute provides for the creation of municipal courts in statutory towns and cities and governs their operation.

The law provides for the appointment of a presiding municipal judge and such other judges as may be needed for a fixed term of not less than two years. A county judge in a Class C or D county is eligible for appointment as a municipal judge. The law specifies that a lawyer be appointed whenever this is feasible in the opinion of the governing body; otherwise, the municipal judge must have a high school education. It should be noted that the selection, tenure, and removal provisions discussed below do not apply to municipal judges in either home rule or statutory municipalities. The municipal judges must be paid a salary (on an annual basis), and payment of any compensation or fees based on the number of cases handled or heard is prohibited. Provision is included for the appointment of a municipal court clerk by the presiding municipal judge, except that in smaller cities and towns the judge may serve as clerk as well.

Judicial Selection, Tenure, and Removal

Nominating Commissions

All new Supreme Court Justices, Court of Appeals Judges, district court judges, and county judges are appointed initially for a two-year term and then run on their record for retention in office at the next general election.

Appointments to the Supreme Court and to the Court of Appeals are made by the Governor from a list of three names submitted by the Supreme Court Nominating Commission. Appointment to either the district or county bench is made by the Governor from a list of two or three names submitted by the nominating commission of the judicial district in which the vacancy occurs.

The Supreme Court Nominating Commission is composed of eleven members plus the Chief Justice, who serves as non-voting chairman. Two members, one attorney and one non-attorney, are appointed from each congressional district, with the eleventh member, a non-attorney, appointed from the state at large.

The 22 judicial district nominating commissions are composed of seven members each, four non-lawyers, and three attorneys. A justice of the Supreme Court presides over each of the district nominating commissions as non-voting chairman.

Appointments. Appointments to the nominating commissions are for staggered six-year terms. No more than a majority of each commission can be members of the same political party. The non-attorney members are appointed by the Governor, and the attorney members are appointed by majority action of the Governor, Chief Justice, and Attorney General. No voting member of a nominating commission may hold any elective and salaried United States office, state public office, or any elective political party office.

No voting member of any nominating commission may be appointed to succeed himself. No lawyer member of the Supreme Court Nominating Commission is eligible for appointment to the Supreme Court or the Court of Appeals while serving on the Commission and for three years thereafter. No lawyer member of a district nominating commission is eligible for appointment to judicial office in that district while he is on the commission and for one year thereafter. Retention in Office. A justice or judge who desires to remain in office for another term must file a notice to this effect with the Secretary of State no sooner than six months and no later than three months before the general election prior to the expiration of his current term. He then runs on a noncompetitive ballot on the question of whether he should be retained in office. If the majority of the votes cast are affirmative, the justice or judge is retained for another term.

2. 1.

Commission on Judicial Qualifications

In addition to mandatory retirement for age (72) or failure to receive a majority of affirmative votes in a retention election, there are three ways in which a justice or judge of a court of record may be removed. First, in the appropriate circumstances, the impeachment process may be used. Second, the Supreme Court must remove a justice or judge convicted of a felony or any other offense involving a crime of moral turpitude.

Third, a justice or judge may be removed by the Supreme Court upon recommendation of the Commission on Judicial Qualifications. The Commission on Judicial Qualifications may recommend removal of a justice or judge for willful misconduct in office, willful or persistent failure to perform his duties, or intemperance. It may recommend retirement if a justice or judge has a disability which is or is likely to become permanent and which interferes with the performance of his duties.

Prior to making a recommendation to the Supreme Court on the removal or retirement of a justice or judge, the commission must hold an investigation and order a hearing before it or request the Supreme Court to appoint three special masters to hear the matter, take evidence, and report thereon to the commission. The Supreme Court is not bound by the commission's recommendations and, in reviewing the proceedings on the law and facts, may permit the introduction of additional evidence.

All papers filed with and proceedings before the Commission on Judicial Qualifications or special masters are confidential, and the testimony presented is privileged. When the record is filed in the Supreme Court, it remains privileged but is no longer confidential.

The Commission on Judicial Qualifications consists of nine members appointed for four-year terms. Three members are district judges, and two are county judges, all of whom are appointed by the Chief Justice. Two are lawyers who are not justices or judges and who have been licensed to practice in this state for at least ten years. They are appointed by majority action of the Governor, Chief Justice, and the Attorney General. The remaining two members are non-lawyers and are appointed by the Governor.

Community-Based Sentences

Probation

Historically, probation has been a means of holding a prison sentence in abeyance and allowing an offender to remain in the community, subject to conditions imposed by the court. The offender serves his sentence in the community, supervised by a probation officer, rather than in a correctional institution. This sentencing approach has evolved into the concept of placing a defendant on formal probation as a sentence in and of itself.

The offender is sentenced to a probationary period during which he must fulfill certain conditions, under the supervision of a probation officer. If he successfully completes this period, his involvement with the courts is ended. If he does not, the conditions of probation could be modified or his probationary status could be revoked and the offender imprisoned.

In addition to formal probation, courts have two other options for adult offenders: deferred prosecution or deferred judgment. In deferred prosecution, the court, with the consent of the defendant and the prosecution, defers trial or entry of plea for a period not to exceed two years and places the offender under supervision of a probation officer. If the offender successfully completes the supervision period, the charge is dismissed with prejudice. If he is unsuccessful, the offender may be tried for the offense originally charged. Under deferred judgment, a plea of guilty is entered, and the offender is placed under supervision for a period not to exceed two years. If he successfully completes the supervision period, the plea is withdrawn, and the case is dismissed with prejudice. If not, the offender could be sentenced according to the guilty plea he previously entered.

Juvenile probationers who have had a petition sustained and have been adjudicated a delinquent or a child in need of supervision (CHINS) are placed on formal probation for a period not to exceed two years. In addition to formal probation, juvenile offenders can be placed on a continued petition, informal adjustment, or unofficial probation. Continued petition means that the juvenile has admitted or been found to have comitted an offense (the allegation has been sustained), but the juvenile has not been adjudicated. The juvenile is placed under the supervision of the probation department for a period not to exceed six months, with one six-month extension permitted. Informal adjustment refers to a case in which a petition has not been filed with the court. By signing a consent form, the juvenile admits to the offense and voluntarily agrees to place himself under the supervision of the probation department for a period not to exceed six months. Unofficial counseling occurs when a petition has not been filed with the court, and the juvenile agrees that there is a problem, consenting to a period of counseling by the probation officer.

By statute, the judge (or judges) of the district court of each judicial district appoints probation staff to serve as officers of the court. Each district administers its own program in accordance with the criminal and juvenile statutes and rules. Responsibility for funding such personnel and programs rests with the state, through the State Court Administrator's office.

Community Corrections

Legislation enacted in 1976 broadened the sentencing alternatives available to district court judges, enabling them to use residential and non-residential community corrections programs for non-violent, first time adult offenders who might have otherwise been sentenced to a state correctional facility. In FY 1977-78, seven or eight of every ten offenders placed in a community corrections program would have been sent to the penitentiary or the reformatory if the program had not been available.

The Judicial Department is authorized to reimburse local units of government and private agencies for providing community correctional programs, at a rate of \$15.50 per day for residential services and \$5.00 a day for non-residential services. The facilities must meet standards established and approved by the particular judicial district involved and the Judicial Department. This legislation provides sentencing judges and probation officers with a meaningful alternative for offenders who do not require incarceration in a secure facility, but who do require a more structured program than probation provides.

The community corrections administrative function was transferred, effective July 1, 1978, to the Department of Corrections.

The Public Defender System

Effective January 1, 1970, a statewide public defender system was established and financed entirely at the state level. The state public defender is appointed by the Supreme Court for a five-year term. He is required to have the same qualifications as a district judge.

Subject to the approval of the Supreme Court, the state public defender appoints a chief deputy, assistant defender, investigators, and other personnel. The state public defender also establishes regional offices, which may cover more than one judicial district.

The state public defender represents indigent persons charged with felonies or misdemeanors. He also may represent juveniles in delinquency and CHINS (Children in Need of Supervision) proceedings and may serve as guardian ad litem in mental health cases.

Although the public defender is responsible to the Supreme Court, great care is taken to keep the court system and the public defender system separate to avoid conflict of interest.

ACTIVITY IN THE COLORADO JUDICIAL SYSTEM IN FY 1977-78

Judicial Planning Committee

The Judicial Planning Committee, representative of all levels of the judicial system, was appointed by the Chief Justice in January of 1977. The purpose of the committee is to prepare an annual comprehensive plan for the Colorado judicial system. In addition, the committee reviews federal grant applications from the courts.

In June, 1978, the committee approved the FY 1978-79 comprehensive plan. The priorities identified by the committee include public information and education, staff development, improved methods for determination of needs, improved communication, and better use of technology. Implementation of programs to address the priorities will be scheduled over a five year period, with the committee monitoring and evaluating each program.

Legislation Affecting the Judicial System

In even-numbered years, the Colorado General Assembly may consider only financial matters and items placed on the legislative agenda by the Governor within ten days after the session convenes. Despite the so-called "short" session, there were a number of bills introduced in 1978 that were of consequence to the judiciary. Judges received salary increases, but considerably less than those recommended by the Colorado State Official Compensation Commission. Enacted legislation of most significance to the judicial branch is described below.

Changes in Criminal Statutes

An exceedingly complex revision of the criminal portions of the open records law, H.B. 1070, was passed after much debate and several amendments. The new legislation provides for the limitation of dissemination of arrest and court records of felons seven years and of misdemeanants five years after the completion of incarceration or supervision. Defendants whose cases have been dismissed or who have been acquitted may have their records sealed or inspection limited. The bill includes detailed procedures for advising defendants of these rights and for implementation of the provisions of the legislation.

Changes in Juvenile Statutes

Senate Bill 101, which becomes effective July 1, 1979, redefined CHINS (Children in Need of Supervision) as "Children Needing Oversight" and expanded the definition to include runaway youth. The legislation provides that children needing oversight and dependent and neglected children cannot be committed to the Department of Institutions and runaway children cannot be detained more than 48 hours. A further provision is the requirement that the Department of Social Services develop a plan for shelter care and other services necessary for implementation of the legislation.

Presumptive Sentencing

H.B. 1589, the presumptive sentencing act of 1977, which was vetoed by the Governor after the close of the 1977 legislative session, was reinstated by the Supreme Court. A special session was called to delay the effective date, which will now be April 1, 1979. In the interim, a joint judiciary committee is studying sentencing procedure, classification of felonies, and related issues.

Judicial Salaries

Judicial salary increases provided the following compensation schedule, effective January 1, 1979:

Supreme Court Chief Justice	\$48,400
Supreme Court Justices	45,600
Court of Appeals Chief Judge	42,300
Court of Appeals Judges	41,500
District Court Judges	38,350
County Court Judges (A & B counties)	32,800

In counties where judges are not required to be full time, they received increases from \$300 to \$1,800 per year, depending on the size of the county.

Other Acts of Interest to the Courts

Amendments to the domestic abuse law were passed to give the county court concurrent jurisdiction with the district court to issue restraining orders to prevent assaults in family settings. Community corrections legislation included increasing the per day maximum reimbursement amount paid by the state and transferring the program to the Department of Corrections effective July 1, 1978.

Appellate Court Activity

The General Assembly, in the spring of 1976, funded the use of an automated data processing system for the publication and printing of the Colorado Reports and the Court of Appeals Reports. The Legislative Drafting Office made available both their expertise and equipment for the implementation of this project. The training period and initial data input were completed by June, 1977.

This process will reduce the length of time between announcement of opinions and their publication in bound volumes. The volumes will contain approximately 125 cases, compared to the previous 90 cases per volume, and will be into the hands of lawyers within 14 to 16 weeks after the last case in the volume is decided. This will be accomplished at a cost approximately equal to that paid under the 1973 printing contract for a volume containing 35 fewer cases. The earlier publication of opinions is made possible through the ability to use a type-composing machine for the setting of type for publication.

The appropriations bill that provided funding for FY 1977-78 authorized two data entry operators in the apellate courts to enter and modify textual material. Potential research benefits will also be available through a computer program that allows searching for legal concepts by key words which reference the Colorado statutes, the Colorado Constitution, and the Colorado Supreme Court and Court of Appeals cases.

Court Administration

Automated Data Processing

For years, the Automated Data Processing (ADP) unit of the State Court Administrator's office has been responsible for providing operational and managerial information for judicial administration at the state level, as well as for the courts. The current administrative management systems include statistics, payroll, fiscal, and budget.

The automated data processing system links the computer to terminals in several of the larger courts. For the district courts, this on-line system permits the direct entry of data and processing of records for civil, criminal, domestic relations, alimony and support, juven ile, and juvenile probation cases. The on-line systems are operational in Adams, Denver, Boulder, Jefferson, Pueblo, El Paso, Weld, and Larimer district courts. Although all systems are available, due to the renovation of court facilities and relocation problems, only the criminal module is operational in Arapahoe District Court. This year, the on-line criminal module was implemented in El Paso and Pueblo county courts, and in Denver County Court, under contract with the City of Denver. The remainder of the district courts and probation departments are continuing to forward data on written forms to the computer center for entry into the system by batch processing.

Together the batch and on-line processing provide the data for systems covering such diverse activities as: reports on the current status of cases, various types of court and probation statistics, financial management (registry accounting, court accounting, state vouchering, budget, and responsibility reporting), payroll, accounting for alimony and support payments, and attorney registration. Through contracts, Denver County Court (criminal, civil, and general sessions) and Attorney General systems are also operating.

Additional administrative programs include management of the jury selection process for the state and maintenance of the voter registration lists for the Secretary of State. The jury program produces a new jury wheel annually, pursuant to statutory requirements. The system randomly selects jurors upon the request of the jury commissioners, notifies and pays jurors, and provides a juror social summary for attorneys. External users also benefit from the automated system. Access to the status of criminal, juvenile, and domestic relations cases has been made available to the district attorneys, at their cost, in Denver, El Paso, and Jefferson counties. Tapes containing criminal disposition information from Jefferson District Court are provided to the Colorado Bureau of Investigations to support its offender-based criminal systems, and provision has been made for the Denver City Police to access Denver County Court criminal files.

In 1977, Governor Lamm approved an ADP Master Plan for the State which called for the creation of a number of task forces to make recommendations regarding widely dispersed data processing activities throughout all three branches of state government. An "Administration of Justice Task Force" is studying data processing activities and equipment in the Judicial Department, the Legislative Drafting Office, the Department of Law, the Department of Corrections, the Department of Institutions, and the Colorado Bureau of Investigations. This task force is examining various alternatives for possible consolidation of equipment. Its report and recommendations are expected late in 1978.

Juvenile Justice Coordination

In July, under the direction of the juvenile justice coordinator, a training session was held for judges and referees on recent changes in the Colorado Children's Code. Assisted by members of the bar, the participants dealt with the new statutes on child abuse reporting, paternity, termination of parental rights, adoption, and sentencing of juveniles. The session was well received and was repeated in January.

The Colorado Council of Juvenile Court Judges met in September at the annual judicial conference. Members had a chance to explore possible solutions to recurrent problems in child treatment and placement with the directors of the Department of Social Services and Division of Youth Services.

In January, the Governor convened an interdisciplinary Juvenile Justice Conference to consider how best to work with children in the juvenile justice system who have not committed criminal acts. This issue, known generally as "deinstitutionalization of status offenders", continues to be a major concern of federal funding sources for juvenile programs. Partly as a result of the conference, the General Assembly enacted Senate Bill 101 aimed at separating status offenders from delinquents in some parts of the juvenile justice system.

During the 1978 legislative session, the coordinator was involved with numerous issues surrounding residential child care facilities. The use and increasing costs of this type of child care promise to be an issue of concern for all three branches of government in future years.

County Court Simplified Case Processing

Standard Case Processing System. Sixty-five county and associate county courts completed a year and a half under a uniform simplified case processing system. This system eliminated the use of all "docket" type books in favor of a pre-printed, multi-part register of actions/ index card form. Two county courts implemented a computer-assisted case processing system.

Standard Case Numbering. Of the 72 county and associate county courts, 64 have fully implemented a standard case numbering system. The remaining eight courts have begun implementation, with full conversion set for January 1, 1979.

Simplified Statistical System. All 72 courts began testing a simplified data collection and reporting system in March, 1978, with full implementation scheduled for July 1, 1978. The system is manual, with each court supplying figures to the administrative office on a monthly basis.

District Court Simplified Case Processing

Standard Case Processing System. Fifty-four district courts completed two full years under a uniform simplified case processing system. This system eliminated the use of all "docket" type books. The remaining ten courts use a computer-assisted case processing system.

Standard Case Numbering. The standard case numbering system was fully implemented in 23 courts on January 1, 1978.

Judicial Education

An advisory committee on judicial education was appointed in November, 1977, by the Chief Justice for the purpose of developing a comprehensive plan for an in-state educational program for judges and court personnel. The three-member committee, composed of a supreme court justice, a court of appeals judge, and a member of the State Court Administrator's staff, is now in the process of seeking technical assistance funds to assist in the development of an organizational structure and a programming plan for an in-state training program.

During the year, nine district judges, five county judges, and one district administrator attended the National College of the State Judiciary in Reno, Nevada. One juvenile judge attended the meeting of the National Council of Juvenile Court Judges in Reno. Two court of appeals judges attended appellate judges' seminars. A juvenile judges' workshop was also held under the sponsorship of the Judicial Department.

District Administrator Training

The Court Management Assistance Program, a grant sponsored by the Law Enforcement Assistance Administration (LEAA), this year provided technicial assistance through sponsoring attendance at an Institute for Court Management session entitled "Management for Justice System Supervisors".

Four district administrators attended the week-long management seminar in Keystone, Colorado. The program covered management-leadership styles, management by objectives, work rules, complaints-grievances, and performance plans.

Probation Department Developments

Probation Research and Evaluation. During its final year, the probation research and evaluation unit, funded by LEAA, continued to concentrate on developing probation programs, conducting baseline research, and refining the required statistical and budget documents. The unit prepared and published the FY 1976-77 Survey Report of Colorado Probation. This report describes the structure, processes, and work of the probation departments. In addition, the report contains a description of the major developments during the year and a brief statistical description of probationers.

In response to the need for a better caseload management system and a stronger budget document, the research and evaluation unit produced an implementation plan which could provide the basis for development of a weighted caseload system for Colorado adult probation cases. The design is based on Colorado probationer profiles and predictability studies, as well as an extensive survey of the literature.

Volunteer and Purchase of Service Programs. Four volunteer programs, one each in the 9th, 12th, 18th, and 19th districts, continued receiving LEAA grant funds for their programs this year. Volunteer recruiting and training materials were developed by volunteer coordinators for use statewide.

The same grant provided monies for three purchase of service agreements: learning disabilities diagnosis for clients of Denver Juvenile Court; antabuse monitoring and alcohol treatment for adult clients of the 17th Judicial District Probation Department; and mental health evaluations for juvenile clients of the 19th District Probation Department. Each of these programs has been integrated into the probation department on a permanent basis.

Alcohol Evaluation Grant. A grant from the Division of Highway Safety continued to fund a professional position and a secretary in each of the three suburban districts - the lst, 17th, and 18th - to work with those persons arrested for alcohol-related traffic offenses. The alcohol evaluators provide the probation departments with specialized expertise in the areas of identifying defendents with alcohol problems, making recommendations for treatment, and providing the necessary monitoring and support services following referral to an appropriate rehabilitative program. During FY 1977-78, this program was expanded to include the 4th District (Colorado Springs) and the 10th District (Pueblo).

Comprehensive Training Program. Orientation, in-service, management/supervisory, and team building training are currently being provided to all line and supervisory probation personnel by the probation staff development director, with the assistance of LEAA program monles. As of July 1, 1977, probation officers at the I and II levels are required to attend a specified number of hours of training to be eligible for promotion. An accreditation procedure for this training was developed in consultation with probation officers.

Orientation training, required of all new probation officers, was standardized this year following input from probation staff. The format consists of two days of training, followed by a one day session six weeks later.

A new and innovative way of dealing with supervisor-probation officer relationships was explored in a three-day management/supervisory training workshop.

Drug and alcohol abuse, assertiveness training for women, and volunteer programs in probation were some of the topics addressed in the in-service programs this year.

Team building was a successful effort this year, providing workshops to assist probation department staffs in developing common goals and effective ways of working together as a unit.

Under the sponsorship of this project, 24 probation staff members attended training provided by agencies other than the Judicial Department this year. .

ì

Ĵ

. 36.

di seri di

JUDICIAL DEPARTMENT ACCRUED REVENUE TO THE STATE - FY 1977-78

Accrued Revenue to the General Fund

The Judicial Department collects revenue from a variety of sources composed essentially of three types fees, fines, and services, such as the \$1 tax per civil case filed and the \$1 tax for each case affecting vital statistics (birth certificates, adoption, change of name, domestic relations, etc.). Cash received is transmitted to the state's general fund.

Tax - Civil Cases	\$120,280
Tax - Vital Statistics	27,896
Copy Work, Certifications, etc.	244,123
Water Case Filings	147,740
Civil Docket Fees	2,283,785
Probate Fees	199,026
Water Case Mailings	6,815
Judgment Fees	2,742
Jury Fees	151,978
Criminal Fees, Court Costs, Bond Forfeits	1,471,498
Probation Fees	180,842
Partial Attorney Fee Paid by Indigent	48,338
Felony, Misdemeanor Fines	772,378
Game, Fish and Parks (50%)	29,076
Miscellaneous Fees	142,518
Unclaimed Funds	17,888
Small Claims Court Fees	75,566
Bad Debt Expense	(20, 438)
Collection Service Fees	(3,950)
TOTAL	\$5,898,101
TOTAL	\$5,898,101

Accrued Revenue to the Highway Users Fund

Traffic Fines and Forfeits	\$2,215,233
D.U.I Outside City Limits	640,457
D.U.I Inside City Limits (50%)	300,628
Bad Debt Expense	(9,299)
Collection Service Fees	(6,151)
TOTAL	\$3,140,868


Accrued Revenue to the Game, Fish and Parks Funds

	and Parks (50%) Service Fees		\$31,473 (190)
0011000100		TOTAL	\$31,283
	GRANE	TOTAL	\$9,070,252

JUDICIAL DEPARTMENT EXPENDITURES FY 1971-72 THROUGH FY 1977-78

	TOTAL GENERAL FUND EXPENDITURES	JUDICIAL SYSTEM EXPENDITURES FROM THE GENERAL FUND ^a	% OF JUDICIAL TO GENERAL FUND EXPENDITURE
FY 1971-72	\$447,242,508	\$17,093,633	3.82
FY 1972-73	\$509,074,634	\$18,895,926	3.71
FY 1973-74	\$700,389,391	\$20,753,573	2.96
FY 1974-75	\$774,281,729	\$23,985,106	3.10
FY 1975-76	\$863,041,322	\$26,787,411	3.10
FY 1976-77	\$874,528,000	\$31,273,172	3.58
FY 1977-78	\$948,316,000 ^b	\$34,534,408	3.64

^aDoes not include Public Defender or Judicial/Heritage Complex maintenance. ^bEstimated.



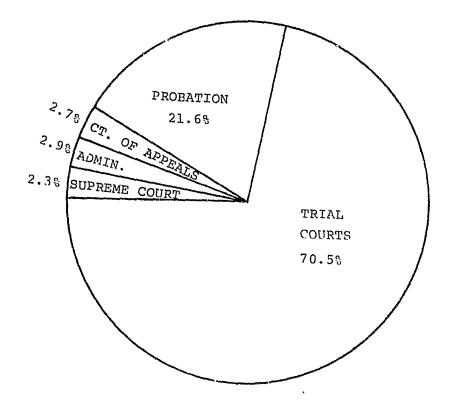
-1

-36-

DISTRIBUTION OF JUDICIAL DEPARTMENT EXPENDITURES FOR FY 1977-78

5

na a s



DISTRIBUTION OF JUDICIAL DEPARIMENT EXPENDITURES FOR FY 1977-78

	STATE GENERAL FUND	AUGMENTING FUNDS	TOTAL FUNDS
SUPRIME COURT	\$814,293	\$	\$814,293
COURT OF APPEALS Administration Printing opinions of both appellate courts	911,161 55,526	239	911,400 55,526
TRIAL COUR'IS Direct Services ADP Services	23,413,343 1,364,765	136,910 124,858	23,550,253 1,489,623
PROBATION	7,173,471	506,092	7,679,563
ADMINISTRATION	801,849	219,580	1,021,429
JUDI CIAL DEPARIMENT EXPENDITURES	\$34,534,408	\$987,679	\$35,522,087
JUDICIAL/HERITAGE COMPLEX MAINTENANCE (not included above)	\$163,725	ություն արդի գողություններին ու ույնտերին։	\$163,725
	STATE GENERAL FUND	AUGMENTING FUNDS	'IOTAI. FUNDS
PUBLIC DEFENDER (not. included above)	\$2,939,167	\$106,148	\$3,045,315

Ï N

THE APPELLATE COURTS

....

e.

.e

de .

THE APPELLATE COURTS

Historical Background

The highest court in the state of Colorado has a history of struggling to keep up with burgeoning caseloads. Barely eleven years after Colorado's admission to the Union, commissioners were appointed to assist the three-justice Supreme Court in handling the appellate load. A Court of Appeals was established in 1891 and went out of existence in 1905, when the Supreme Court was enlarged to seven members. From 1911 to 1915, a Court of Appeals again assisted the Supreme Court.

In the early 1960's, the growing backlog came to the attention of the General Assembly. A Legislative Council study was completed in 1968, which investigated the possibility of alleviating the problem by creating a permanent intermediate appellate court. In 1969, legislation was adopted creating the Colorado Court of Appeals, effective January 1, 1970, to handle the majority of civil appeals.

In the first two years of its existence, the Court of Appeals managed to dispose of all of the civil backlog transferred from the Supreme Court, as well as keeping current on its incoming civil caseload.

This made it possible for the Supreme Court to concentrate on the criminal backlog, and the justices were able to make dramatic inroads on the problem. The court reduced the time it took for criminal cases to clear the court from a 1970 average of 27.2 months to a 1973 average of 15 months, and it was hearing civil cases within 60 days from issue to oral argument.

The continued heavy increase in appeals in both courts meant that the appellate judges were expending all their energy trying to keep current, and no further headway was being made on the elimination of the criminal backlog. Consequently, the 1974 session of the General Assembly was asked to enlarge the Court of Appeals, along with granting appellate criminal jurisdiction to that court. This bill was passed, effective July 1, 1974, creating four new judgeships for the Court of Appeals to aid in achieving the goal of speedy appellate justice. The strategy designed to effect an impact on the time appellate cases take in Colorado was only partially successful the first year. The transfer of criminal jurisdiction to the Court of Appeals gave the Supreme Court the opportunity to dispose of more cases than ever before, including a high number of written opinions. As of June, 1975, the criminal docket, representing the backlog, was cut to 98 cases.

The Court of Appeals, on the other hand, was so overwhelmed with an unprecedented increase in civil and criminal appeals that the addition of the four new judges only prevented a crisis situation from developing. The court ended the year with a severe backlog problem.

By FY 1975-76, the Supreme Court had eliminated its original criminal backlog, but the Court of Appeals had built up a sizeable backlog of its own. Despite the increased number of terminations in FY 1975-76 and FY 1976-77, the additional number of new filings resulted in an appellate backlog of over 1,200 cases by June, 1977.

Activity in FY 1977-78

As is clearly shown in Table I, although the appellate caseload is continuing to grow, the concerted efforts on the part of the justices to close cases expeditiously has resulted in a narrowing of the gap between filings and terminations. The 18.3 percent increase in terminations this year, from 1539 to 1821, includes 96 additional written opinions. This reflects substantial increases in the number of written opinions by both of the appellate courts.

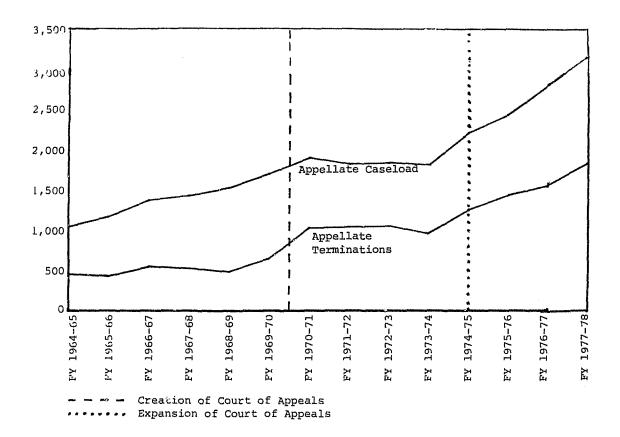
Despite these achievements, the combined efforts of the appellate court justices have not fully resolved the pressures of a growing caseload. The Supreme Court was able to make inroads on its backlog this year, but the Court of Appeals is faced with a pending count of over 1,000 cases. This is the result of major increases in total appellate filings year after year, with 120 new filings this fiscal year.

TABLE I. CASELOAD OF THE COLORADO APPELLATE COURTS, FY 1964-65 TO FY 1977-78

FISCAL YEAR	CASES PENDINC JULY 1	APPEALS FILED	'IOTAL CASELOAD	APPEALS TERMINATED	CASES PENDING JUNE 30
Supreme Cour	<u>ct</u>				
1964-65 1965-66 1966-67 1967-68 1968-69	565 602 746 844 899	484 581 640 574 620	1049 1183 1386 1418 1519	447 437 542 519 496	602 746 844 899 1023
Supreme Cour Court of Ap					
1969–70 1970–71 1971–72 1972–73 1973–74 1974–75 1975–76 1976–77 1977–78	1023 1055 887 778 783 838 958 1017 1258	677 845 926 1051 1022 1370 1480 1780 1900	1700 1900 1813 1829 1805 2208 2438 2797 3158	645 1013 1035 1046 967 1250 1421a 1539 1821	1055 887 778 783 838 958 1017 1258 1337

^aOne FY 1975-76 Court of Appeals opinion was withdrawn in FY 1976-77.

Y



-43-

FISCAL YEAR	TOTAL DISTRICT COURT TERMINA- TIONS ²	TOTAL CASES APPEALED ³	PERCENT APPEALS TO TERMINA- TIONS	DISTRICT COURT CIVIL TERMINA- TIONS ⁴	CIVIL APPEALS ⁵	PERCENT CIVIL APPEALS TO TERMINA- TIONS	DISTRICT COURT CRIMINAL TERMINA- TIONS	CRIMINAL APPEALS ⁵	PERCENT CRIMINAL APPEALS TO TERMINA- TIONS
1971-72	88,373	880	1.0	25,736	409	1.6	10,777	176	1.6
1972-73	88,525	970	1.1	27,341	446	1.6	8,874	230	2.6
1973-74	94,519	967	1.0	30,748	451	1.5	9,905	220	2.2
1974-75	109,197	1,334	1.2	39,297	593	1.5	11,998	326	2.7
1975-76	131,461	1,395	1.1	41,145	642	1.6	13,760	334	2.4
1976-77	118,984	1,615	1.4	40,932	714	1.7	13,880	405	2.9
1977-78	115,154	1,818	1.6	33,939	771	2.3	15,837	411	2.6

TABLE II. PERCENTAGE OF APPEALS TO DISTRICT COURT TERMINATIONS, FY 1971-72 TO FY 1977-78

¹Includes terminations and post judgment terminations.
²Includes water and Denver Probate cases.
³Does not include Industrial Commission cases, but does include Petitions in Certiorari. ⁴Includes water cases. ⁵Does not include any other civil or criminal matters handled in the two

appellate courts.

.

.

· · · ·

.

TABLE III. AVERAGE NUMBER OF FILINGS PER APPELLATE JUDGE, FY 1964-65 TO FY 1977-78

FISCAL YEAR	NUMBER JUDGES	NUMBER FILINGS	NO. FILINGS PER JUDGE
1964-65	7	484	69.1
1965-66 1966-67	7 7	581 640	83.0 91.4
1967-68	7	574	82.0
1968-69	7	620	88.6
1969–70	10	677	67.7
1970-71	13	845	65.0
1971-72	1.3	926	71.2
1972-73	13	1051	80.8
1973-74	13	1022	78.6
1974-75	17	1370	80.6
1975-76	17	1480	87.1
1976–77	17	1780	104.7
1977-78	17	1900	111.8

TABLE IV. AVERAGE NUMBER OF TERMINATIONS PER APPELLATE JUDGE, FY 1969-70 TO FY 1977-78

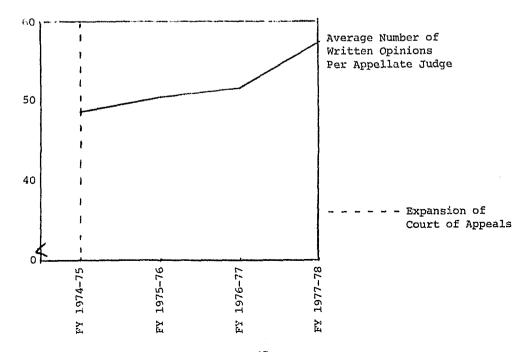
FISCAL YEAR	NUMBER JUDGES ^a	NO. WRITTEN OPINIONS	AVERAGE PER JUDGE	TOTAL TERM.	AVERAGE NO. TERM./JUDGE
1969-70 1970-71 1971-72 1972-73 1973-74 1974-75 1975-76 1976-77 1977-78	10.00 13.00 13.00 13.00 16.67 ^b 17.00 17.00 17.00	369 736 720 648 640 810 853 878¢ 974 ^d	36.9 56.6 55.4 49.8 49.2 48.6 50.2 51.6 57.3	645 1013 1035 1046 967 1250 1421 1539 1821	64.5 77.9 79.6 80.5 74.4 75.0 83.6 90.5 107.1
1977-78	T1.00	974~	57.3	1821	107.1

^aBoth Chief Judges are counted as full time, although each spends considerable time on administrative duties. ^bNot figured as 17 because the four new judges served only ll

months out of the year.

CIncludes 148 Court of Appeals memorandum opinions.

dIncludes 98 Court of Appeals memorandum opinions.



Į,

THE SUPREME COURT


THE SUPREME COURT

Chief Justice

Edward E. Pringle

Associate Justices

Jim R. Carrigan William H. Erickson James K. Groves Paul V. Hodges Donald E. Kelley Robert B. Lee



THE SUPREME COURT

Historical Background

The Colorado Supreme Court was in a difficult position in the late 1960's. A steady increase in filings created an immense backlog of cases, which grew larger, even though the average number of written opinions per justice was well above the national standards and among the top three or four states in the country. Consequently, in 1970, the Colorado Court of Appeals was created by statute to handle almost all civil appeals.

In June, 1971, all of the civil backlog had been transferred, and the Supreme Court was able to concentrate on the criminal backlog. At that time, all cases before the Supreme Court were taking an average of 15 months: 12 months from issue to oral argument and three months from argument to opinion. This was already a dramatic drop from the average of 27.2 months cases had taken to clear the court prior to the creation of the Court of Appeals.

By June, 1973, the Supreme Court had reached one of its goals: civil cases within its jurisdiction were heard within 60 days from issue to oral argument. It had cut down the criminal backlog and reached the point where average criminal case time was about ten and a half months from issue to disposition: eight to nine months from issue to oral argument and another 75 days or so from oral argument to written opinion. The extra effort by the justices to eliminate backlog problems appeared to be working at first. As time went on, the court found it could make little further headway in eliminating criminal backlog or reducing the time in which cases were decided. The Continued heavy filing of appeals in the court allowed no hiatus in which to reduce the backlog, and the jurisdictional limitation (no criminal cases), plus its own full caseload, prevented the Court of Appeals from taking a large number of transfers.

The Supreme Court realized that, without help, it would not be able to achieve the stated goal of moving civil and criminal cases from issue to oral argument within 60 days, so it asked the 1974 session of the General Assembly to enlarge the Court of Appeals both in size and jurisdiction, and that request was granted. Four new judgeships for the Court of Appeals were authorized, along with the granting of appellate criminal jurisdiction to that court.

In FY 1974-75, with the bulk of the criminal cases being filed in the Court of Appeals and the flow of criminal petitions in certiorari not beginning until the second half of the fiscal year, the Supreme Court had a brief respite in which to work on the criminal backlog. This it did, whittling the number of criminal cases yet to be decided from 300 to 98 by the end of the year.

In FY 1975-76, the Supreme Court reached its primary goal of diposition of the original backlog, i.e., all cases filed prior to the granting of criminal jurisdiction to the Court of Appeals. The court was not able to achieve its secondary goal, however, of hearing all cases 60 days from issue.

The Supreme Court began FY 1976-77 with its original backlog eliminated, and was therefore able to concentrate on maintaining currency. That year, the court was able to hear most cases 60 days from issue, achieving the goal it had set for itself.

Activity in FY 1977-78

Beyond maintaining its ability to hear cases 60 days from issue, the Supreme Court this year increased dramatically the number of cases it was able to close. The court showed a 26.8 percent increase in terminations, from 704 to 893. This was due to a record number of dispositions without opinion, a gain of 37.2 percent over the previous year, together with a 13 percent increase in written opinions. The justices achieved a remarkable total of 322 written opinions, an average of almost one per week per justice.

Even as the justices managed to close more cases, the caseload continued to grow. The number of appeals increased from 735 to 854, over 16 percent. Original proceedings account for 251 of those cases and reflect a 5.5 percent increase over the previous year. Petitions in certiorari increased a substantial 24.3 percent, to 353. Petitions in certiorari now account for over 40 percent of the case filings. Beyond the numeric growth in cases, the Supreme Court Justices have found a marked increase in the complexity of the appeals. Specifically, water cases and appeals of Public Utilities Commission rulings require specialized expertise and necessitate thorough research and review. Moreover, cases challenging the constitutionality of statutes and ordinances, with their complex and far-reaching implications, are becoming more and more prevalent on the Supreme Court docket. An increase in the number of high priority cases, including three interrogatories from the Governor and the Legislature, placed additional demands on the court.

The justices are called upon to devote more and more time to administrative functions; for example, they serve on judicial nominating commissions, consider Grievance Committee recommendations, and hold hearings on proposed revisions to the rules of civil and criminal procedure.

Even with these responsibilities and the 16 percent increase in new filings, the court was able to maintain its schedule of hearing cases within 60 days and to decrease the pending number from 374 to 335.


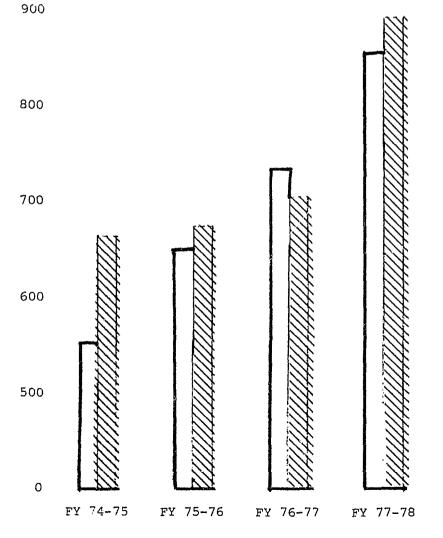


TABLE V. CASELOAD OF THE SUPREME COURT, FY 1964-65 TO FY 1977-78

FISCAL YEAR	CASES PENDING JULY 1	APPEALS FILED	TOTAL CASELOAD	APPEALS TERMINATED	CASES PENDING JUNE 30
1964-65	565	484	1049	447	602
1965-66	602	581	1183	437	746
1966-67	746	640	1386	542	844
1967-68	844	574	1418	519	899
1968–69	899	620	1519	496	1023
1969-70	1023	568	1591	484a	847
1970-71	847	544	1391	581b	511
1971-72	511	517	1028	605	423
1972-73	423	606	1029	602	427
1973-74	427	611	1038	559	479
1974-75	479	553	1032	666	366
1975-76	366	651	1017	674	343
1976-77	343	735	1078	704	374
1977-78	374	854	1228	893	335

^aIn addition, 260 backlog cases were transferred to the Court of Appeals.

^bIn addition, 299 backlog cases were transferred to the Court of Appeals.





Filings Terminations

TABLE VI. DISTRIBUTION OF CASE FILINGS IN THE SUPREME COURT, FY 1969-70 TO FY 1977-78

FISCAL YEAR	DIRECT FILINGS	TRANSFERS FROM COURT OF APPEALS	REOPENED CASES	TOTAL FILINGS
1969-70	564	4	0	568
1970-71	528	16	0	544
1971-72	508	9 .	0	517
1972-73	582	20	4	606
1973-74	575	30	6	611
1974-75	517	33	3	553
1975-76	569	81	1	651
1976–77	658	75	2	735
1977-78	784	66	4	854

X

ç

5 B - 89

VII. APPEALS TERMINATED BY THE SUPREME COURT BY TYPE OF TERMINATION, FY 1954-65 TO FY 1977-78

FISCAL YFAR	DISPOSED OF BY WRITTEN OPINION	DISPOSED OF WITHOUT OPINION	TRANSFERRED TO COURT OF APPEALS	TOTAL TERMS.	% OF WRITTEN OPINIONS TO DISPOSITIONS
1964–65	254	193		447	56.8
1965-66	251	186		437	57.4
1966-67	325	217		542	60.0
1967-68	321	198		519	61.8
1968-69	299	197		496	60.3
1969-70	230	254	260	744	47.5
1970-71	346	235	299	880	59.6
1971-72	352	245	8	605	59.0
1972-73	291	308	3	602	48.6
1973-74	303	253	3	559	54.5
1974-75	343	315	8	666	52.1
1975–76	293	377	4	674	43.7
1976-77	285	411	8	704	40.9
1977-78	322	564	7	893	36.3

-56-

TABLE VIII. AVERAGE NUMBER OF WRITTEN OPINIONS PER SUPREME COURT JUSTICE, FY 1964-65 TO FY 1977-78

FISCAL YEAR	NUMBER OF WRITTEN OPINIONS BY JUSTICES ¹	AVERAGE NUMBER OF WRITTEN OPINIONS PER JUSTICE
1964-65	254	36.3
1965-66	251	35.9
1966-67	315	45.0
1967–68	305	43.6
1968–69	274	39.1
1969-70	225	32.1
1970-71	314	44.9
1971-72	319	45.6
1972-73	291	41.6
1973-74	303	43.3
1974-75	343	49.0
1975-76	293	41.9
1976-77	285	40.7
1977-78	322	46.0

¹ Opinions written by visiting judges in FY 1966-67 - 1971-72 not included.

0

TABLE IX. DISTRIBUTION OF CASES FENDING IN THE SUPREME COURT THE LAST DAY OF FISCAL YEAR, FY 1964-65 TO FY 1977-78

FISCAL YEAR	CASES AT ISSUE OR AWAITING DECISION ON CERTIORARI ACCEPTANCE	CASES NOT YET AT ISSUE	TOTAL PENDING	PERCENT AT ISSUE TO TOTAL
1964-65	379	223	602	63.0
1965-66	477	269	746	63.9
1966-67	474	370	844	56.2
1967–68	565	334	899	62.8
1968-69	643	380	1023	62,9
1969-70	562	285	847	66.4
1970-71	337	174	511	65.9
1971-72	278	145	423	65.7
1972-73	194	233	427	45.4
1973-74	230	249	479	48.0
1974-75	304	62	366	83.1
1975-76	282	61	343	82.2
1976-77	295	79	374	78.9
1977-78	244	91	335	72.8

TABLE X.	DISTR	IBUTION C	OF CASE	ES AT	ISSUE	OR AW	AITING I	DECISION
ON CERT	IORARI	ACCEPTAN	ICE ON	FINĀL	DAY	OF THE	FISCAL	YEAR,
		FY 19	70-71	TO FY	1977	-78 -		

	70-71	71-72	72–73	73-74	74–75	75–76	76–77	77–78
Cases at issue awaiting oral argument	134	124	87	97	125	59	32	30
Cases orally argued await- ing opinion	131	45	28	40	30	54	47	48
Reopened cases	2	2	, 3	4	4	4	4	б
Cases submitted without oral argument	21	19	17	28	43	28	43	34
Rehearing cases	2	0	0	2	0	0	0	0
Certiorari cases at various pend- ing stages	29	55	44	51.	86	124	114	106
Decisions announced awaiting action on rehearing	18	33	15	8	16	13	20	14
Decisions announced awaiting formal closing	0	0	0	0	0	0	33	5
Reld in abeyance	0	0	0	0	0	0	2	1
TOTAL Cases	337	278	194	230	304	282	295	244

-58-

TABLE XI. DISTRIBUTION BY TYPE OF CASE FILED IN THE SUPREME COURT, FY 1974-75 TO FY 1977-78

1

J	FY 74-75	FY 75-76	FY 76-77	FY 77-78
Criminal Appeals	48	75	84	99
Original Proceedings	194	188	238	251
Petitions in Certiorari	198	274	284	353
Civil Appeals (including water cases, P. U. C. decisions and constitu-	50		00	62
tional questions)	58	76	80	63
Interlocutories	32	16	21	26
Statutory Review	1	0	1	0
Habeas Corpus	17	19	19	26
Bail Reduction	1	0	0	l
Interrogatories	1	2	1	3
Reopened Cases	3	1	2	4
Rules 21.1	0	0	2	0
Attorney Registration Suspension	0	0	1	0
Request for Stay Pending App	eal O	0	2	0
Original Proceedings (in Discipline)	0	0	0	28
TOTAL Filings	553	651	735	854


Ŋ

THE COURT OF APPEALS

/`

A

ð



THE COURT OF APPEALS

Ľ

Chief Judge

Harry S. Silverstein, Jr.

Associate Judges

Norman E. Berman Ralph H. Coyte David W. Enoch Aurel M. Kelly Charles D. Pierce Edwin G. Ruland Donald P. Smith, Jr. Alan L. Sternberg Edwin P. Van Cise



THE COURT OF APPEALS

Historical Background

The Colorado Court of Appeals was created on January 1, 1970, by statute, to expedite the increasing appellate workload caused by a constant rise in the number of appeals from courts of general jurisdiction (district courts). From that time through FY 1973-74, there were six judges, who sat in two rotating divisions of three judges each. They heard appeals in civil, juvenile, probate, and domestic relations matters. They also reviewed Industrial Commission decisions on workmen's or unemployment compensation and, beginning in 1973, decisions of the state Banking Board concerning the granting or denial of bank charters.

The 1974 General Assembly expanded the court's jurisdiction to include criminal appeals from the district court and increased the number of judges from six to ten. The Court of Appeals was also given responsibility for reviewing actions of the state boards of medical and dental examiners that year. The court sits in three rotating divisions of three judges each, with the chief judge acting as backup for all the divisions by substituting during vacations, illnesses, and disqualifications. Thus, all three divisions operate continuously, handling an equal share of civil, criminal, and administrative review cases.

The primary goal for which the Court of Appeals was created, i.e., that of clearing up the Supreme Court's civil backlog, while hearing new civil cases on a timely basis, was achieved in FY 1971-72. It was accomplished through an intensive two-year program and extraordinary efforts on the part of the judges. The court continued to keep up with large civil and administrative reviews, never permitting a backlog. All Industrial Commission and juvenile cases, which are required by statute to be advanced on the docket, were heard within 45 days, and civil cases were decided in five to seven months from issue date.

That excellent record was diminished in FY 1974-75, when the court was deluged with an almost 100 percent increase in total filings over the previous year. In addition to the criminal filings resulting from the expansion of the court's jurisdiction to include such appeals, civil filings increased a dramatic 38.9 percent. At the end of that year, the court faced a backlog for the first time in its brief history.

Interim measures, including limiting oral argument time and writing memorandum opinions, were implemented by the court in FY 1975-76 in an attempt to deal with the mounting backlog. Although these changes resulted in an increase in terminations, the backlog continued to grow.

The 1977 General Assembly funded a unit of two staff attorneys to check new filings for compliance with the law, to recommend disposition by memorandum opinion, and to do the necessary preliminary analysis to expedite the work of the judges in their writing of abbreviated opinions.

In still another effort to reduce the backlog, the Court of Appeals instituted the routine use of the pre-argument conference for civil cases. This informal meeting among the attorneys and the judge is held to determine if the issues can be limited, if oral argument time can be limited, or if agreement can be reached without formal argument.

Despite these efforts, the court ended FY 1976-77 with 884 pending cases.

Activity in FY 1977-78

A brief respite was provided the Court of Appeals judges this year, as the number of new filings stabilized. There were 1,119 appeals filed this year, compared to 1,128 last year. With the addition of the two staff attorneys hired in August of 1977, the court was able to terminate 83 more cases this year than last.

The Court of Appeals is continuing the use of the pre-argument conference procedure for civil cases. Beyond helping improve the termination rate, this program reduces the issues on appeal, enhances the court's ability to limit oral argument to the germane issues, and improves the relationship between the appellate bench and the bar by allowing informal discussions. As a result of the pre-argument program, the dismissal rate has increased from 18 percent to 25 percent, and the limitation or waiver of oral argument has gone up to about 30 percent. Despite these efforts, the the number of pending cases continued to grow. Furthermore, of the pending cases, the number that have not yet reached at issue status has increased by 76 percent during the past two fiscal years. The court determined that one solution to the backlog problem would be to decrease the amount of time it takes a new appeal to reach at issue status. Cases not yet at issue refers to cases in which the requisite number of briefs have not been submitted. Without this vital information, the case cannot come before the court for review and determination.

With this in mind, on April 6, 1978, the Supreme Court adopted a Court of Appeals Accelerated Docket Procedure for civil appeals, to be effective May 1, 1978. The accelerated procedure is an experimental program developed with the cooperation of the National Center for State Courts and the financial assistance of the Law Enforcement Assistance Administration. The purpose of the expedited process is to resolve appeals in a short period of time without the use of a transcript whenever possible. The time periods for various steps in the appeal process are shortened, preparation of the record is simplified, and counsel are permitted to rely upon briefs filed with the trial court in resolving the appellate issues.

The advantage to litigants under this procedure is that the appeal time is reduced, and the cost of the appeal in both transcript expenditures and attorneys' fees should be sharply reduced. The benefits to the court system consist of a very simplified procedure for preparation of the record on appeal, records of substantially reduced size, and a preparation of more thorough briefs for the trial court on legal issues.

It is too early to evaluate the effectiveness of this procedure; its acceptance, however, is an indication of the court's efforts to deal with a mounting caseload and backlog in an innovative and efficient fashion. 1 2

S.C.S.P

1. C.

TABLE XII. CASELOADS IN THE COURT OF APPEALS, FY 1969-70 TO FY 1977-78

	69-70a	70-71	71–72	72–73	73–74	7475	75–76	76–77	77–78
Cases Pending	0	208	376	355	356	359	592	574	884
New Cases ^b	373	616	426	468	444	858	915	L O	1119
TOTAL Caseload	373	824	802	823	800	1217	1507	1802	2003
Terminations	165	448	447	467	441	625	833C	918	1001
Cases Pending	208	376	355	356	359	592	674	884	1002

TABLE XIII. DISTRIBUTION OF CASE FILINGS^D IN THE COURT OF APPEALS, FY 1969-70 TO FY 1977-78

	6970a	70-71	71–72	72–73	73-74	74-75	75–76	76–77	77–78
Civil Appeals ^d Transferred from	93	279	363	390	386	536	566	634	715
Supreme Court	260	299	8	3	3	3	3	6	3
Industrial Comm.	20	38	55	75	55	36	85	165	82
Criminal Appeals Transferred						278	259	321	315
from Supreme Court						5	2	2	4
TOTAL Cases Rec'd	373	616	426	468	444	858	915	1128	1119

^aSince the Court opened January 1, 1970, FY 1969-70 figures are for six months. ^bIncludes reopened cases and cases remanded from the U.S. and the Colorado Supreme Courts.

One FY 1975-76 opinion was withdrawn in FY 1976-77.

ويتها فالته بالبرب فتبله بالندو فتبته لأمير والبرد كالبية فالباد فلتنا

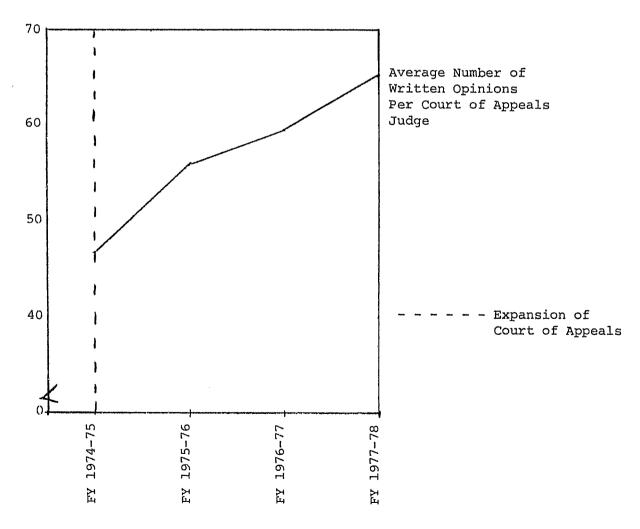
dIncludes appeals from the district courts and the Banking Board.

жà.

TABLE XIV. DISTRIBUTION OF CASE TERMINATIONS IN THE COURT OF APPEALS, FY 1969-70 TO FY 1977-78

	69-70a	70-71	71-72	72–73	73–74	74–75	75–76	76–77	77–78
Closed by written opinion Closed by	139	390	368	357	337	467	559b	445	554
memo. opinion								148	98C
Closed without	20	40	70	00	-	105			
opinion Transferred to	22	42	70	90	74	125	193	250	283
Supreme Court TOTAL Cases	4	16	9	20	30	33	81	75	66
Terminated	165	448	447	467	441	625	833b	918	1001

^aSince the Court opened January 1, 1970, FY 1969-70 figures are for six months. ^bOne FY 1975-76 opinion was withdrawn in FY 1976-77. ^CDiscontinued December 8, 1977.



-70-

TABLE XV. DISTRIBUTION OF COURT OF APPEALS CASES THE FINAL DAY OF THE FISCAL YEAR, FY 1977-78

Cases at issue awaiting oral argument Criminal appeals Civil appeals Industrial Commission appeals TOTAL	31 93 <u>10</u> 134
Cases orally argued awaiting opinion Criminal appeals Civil appeals Industrial Commission appeals TOTAL	13 57 39 109
Cases submitted without oral argument	18
TOTAL cases at issue TOTAL cases not yet at issue TOTAL cases open	261a 741 1002a

a47 cases not included: opinions written but awaiting action on rehearing.

TABLE XVI. DISTRIBUTION OF CASES PENDING IN THE COURT OF APPEALS THE LAST DAY OF THE FISCAL YEAR, FY 1969-70 TO FY 1977-78

FISCAL YEAR	CASES AT ISSUE ¹	CASES NOT YET AT ISSUE	TOTAL PENDING ^a	PERCENT AT ISSUE TO TOTAL
1969-70	119	89	208	57.2
1970-71	240	136	376	63.8
1971-72	183	172	355	51.5
1972-73	148	208	356	41.6
1973-74	175	184	359	48.7
1974-75	169	423	592	28.5
1975-76	252	421	673 ^b	37.4
1976-77	257	627	884	29.1
1977-78	261	741	1002	26.0

^aCases in which opinions were written but were awaiting action on rehearing were not included.

^bOne FY 1975-76 opinion was withdrawn in FY 1976-77, changing the pending count to 674.

2

.

-


THE DISTRICT COURTS

8

Þ

6

\$ 1 .



THE DISTRICT COURTS

٩

ľ

ļ

District	Judge
One	Daniel J. Shannon, Chief Judge Ronald J. Hardesty Joseph P. Lewis George G. Priest Michael C. Villanol Anthony F. Vollack Robert K. Willison Winston W. Wolvington
Τwo	Joseph N. Lilly, Chief Judge Gilbert A. Alexander Susan Graham Barnes John Brooks, Jr. Roger Cisneros ² James C. Flanigan Clifton A. Flowers Robert P. Fullerton Mitchel B. Johns Robert T. Kingsley Howard M. Kirshbaum Alvin D. Lichtenstein ³ George N. McNamara Leonard P. Plank Joseph R. Quinn Harold D. Reed Luis D. Rovira Henry E. Santo Daniel B. Sparr ⁴ Zita L. Weinshienk
Denver Juvenile	Orrelle R. Weeks, Presiding Judge Morris E. Cole Jon L. Lawritson
Denver Superior	Charles E. Bennett
Denver Probate	James R. Wade ⁵
lAppointed 10/1/77 2Appointed 1/1/78 3Replaced Charles Gold ⁴ Replaced Edward J. By ⁵ Replaced Stewart A. S	
	-75-

.

-75-

District	Judge
Three	Albert J. Tomsic, Chief Judge Dean C. Mabry
Four	Robert W. Johnson, Chief Judge Bernard R. Baker William M. Calvert Donald E. Campbell Joe A. Cannon John F. Gallagher George M. Gibson Richard V. Hall ⁶ Hunter D. Hardeman William E. Rhodes
Five	Vasco G. Seavy, Jr., Chief Judge William L. Jones
Six	William S. Eakes, Chief Judge Frederic B. Emigh
Seven	Jerry D. Lincoln, Chief Judge Fred Calhoun
Eight	J. Robert Miller, Chief Judge Conrad L. Ball John A. Price John-David Sullivan
Nine	George E. Lohr, Chief Judge Judson E. DeVilbiss Gavin D. Litwiller
Ten	Matt J. Kikel, Chief Judge Donald F. Abram Philip J. Cabibi Thomas F. Phelps Richard D. Robb Jack F. Seavy
Eleven	Max C. Wilson, Chief Judge Howard E. Purdy

- 1

2

3

¢4

6Replaced the late Patrick M. Hinton 6/17/78

District	Judge
Twelve	Whitford W. Myers, Chief Judge Robert W. Ogburn
Thirteen	Dean Johnson, Chief Judge Waino Johnson James R. Leh ⁷ Francis L. Shallenberger
Fourteen	Claus J. Hume, Chief Judge John J. Wilkinson ⁸
Fifteen	Robert F. Sanderson, Chief Judge John C. Statler
Sixteen	Lawrence Thulemeyer, Chief Judge Lewis T. Babcock
Seventeen	Jean J. Jacobucci, Chief Judge Dorothy E. Binder Harlan Bockman Abraham Bowling James J. Delaney Oyer G. Leary
Eighteen	Marvin W. Foote, Chief Judge John P. Gatelylo Richard D. Greene Richard L. Kaylorll Robert F. Kelley George B. Lee, Jr. William B. Naugle Marcus O. Shivers, Jr.
Nineteen	Donald A. Carpenter, Chief Judge Hugh H. Arnold Robert A. Behrman Jonathan W. Hays
Twenty	Rex H. Scott, Chief Judge Richard W. Dana Horace B. Holmes William D. Neighbors Murray Richtel ¹²

7Replaced the late Earl A. Wolvington 11/15/77 8Replaced Don Lorenz 2/1/78 9Appointed 1/1/78 10Replaced the late Philip G. Gregg 8/12/77 11Appointed 7/6/77 12Appointed 8/16/77

-77-

2.4

CONTINUED 10F3

Judge

/

District James J. Carter, Chief Judge Charles A. Buss¹³ William M. Ela Twenty-one Willard W. Rusk, Jr., Chief Judge Twenty-two

13Appointed 7/1/77

THE DISTRICT COURTS1

Historical Overview

Historically, the increases in total cases filed in the district court appear to be related to population growth on a statewide basis. From 1960 to 1970, the state experienced a 25.8 percent population increase and a district court filing increase of approximately 26.1 percent.

As population continued to grow in the 1970's, so did district court new cases. Population alone, however, cannot account for the caseload expansion during this decade. During the first five years following the last census, Colorado experienced a 15.0 percent increase in population, making it one of the fastest-growing states in the nation. During approximately the same time period, there was a 31.8 percent increase in new district court filings. Court activity outdistanced population growth considerably because of three other key factors: the economic situation, the crime rate, and legislative changes.

During FY 1975-76 and FY 1976-77, the population, the economy, and the crime rate all appear to have stabilized, meaning a reversal in the prior years' increases; figures for those two fiscal years show a downward trend in the number of new filings. The increase in number of residents in Colorado increased only 2.7 percent in those two years (FY 1974-75 to FY 1976-77), compared to the 6.7 percent increase of the prior two-year period (FY 1972-73 to FY 1974-75). The financial picture has improved since the recession of 1974, with its attendant inflation. According to the FBI, the reported crime rate per 100,000 people in Colorado is up only 1.6 percent, compared to the previous year's increase of 8.3 percent.

In addition, a number of bills were passed by the General Assembly in the last several sessions which directly or indirectly serve to reduce the pressure on district courts. The most noticeable was a change in the civil jurisdiction of county courts, causing an 18.3 percent decrease in civil filings in

¹See page 117 for footnotes.

FY 1975-76 in the district courts. Also affecting the district courts was the passage of a new probate code, a mental health act, and funding for projects to divert first-time offenders from the formal criminal and juvenile justice systems.

District Court Activity in FY 1977-78

Although new juvenile cases dropped 1.4 percent and criminal cases went down 2.2 percent in FY 1977-78, the increases in the other case types meant an overall increase of 3.8 percent. This is a reversal of the downward trend of the past two years, due in large part to increases in civil and domestic relations cases which previously had been declining or stabilizing.

District court filings changed in the following amounts this year.

<u>Case Type</u>	Percent Increase
Domestic Relations Civil	4.28 6.88
Probate	12.18
Juvenile	-1.48
Mental Health	13.18
Criminal	-2.2%

Almost 30 percent of the district court caseload is now composed of civil cases, with about another 30 percent being domestic relations cases. These two case types may be extremely time-consuming due to the possibility of many additional court appearances to resolve supplemental matters.

A change has been made in the method of reporting district court terminations this year which affects comparability with previous years' termination figures. Prior to FY 1977-78 terminations included both original termination orders and post judgment terminations. This year, post judgment terminations are reported separately, and will continue to be reported as a separate activity in the future.

Domestic Relations

The number of domestic relations filings grew by slightly over 4 percent this year. Dissolution of marriage filings began moving upward again, after last year's unexpected decline. Reciprocal non-support filings increased by six percent again this year. This is probably related to the federal government's financial encouragement of state prosecution of non-support cases.

For the second year in a row, domestic relations filings in general and dissolution of marriage filings in particular decreased in Denver and Pueblo. In contrast, new domestic relations filings increased by over 11 percent in Arapahoe and Mesa, and between 5 and 10 percent in Adams, Jefferson, and Weld.

Post judgment court actions, including decisions and reconsiderations concerning support payments, custody and visitation rights, and property settlements, continue to represent a large part of the domestic relations caseload.

Civil

F r the first time since the change in county court civil jurisdiction from \$500 to \$1000, which went into effect October 1, 1975, the number of civil cases filed in the district courts increased. Almost all of the suburban counties were faced with larger district court civil caseloads this year than last, probably related to the economic uncertainty and continuing inflation.

In increasing numbers this year, Coloradoans petitioned the courts to review activities of the Public Utilities Commission and other administrative or regulatory agencies. The number of appeals of county court decisions also increased substantially this year.

The number of civil terminations was down this year for the first time since FY 1972-73. Coupled with the increase in filings, the civil pending count was higher at the end of the year than at the beginning.

Probate

For the first time since enactment of the Colorado Probate Code in July, 1974, the number of probate filings increased--and did so by an amazing 12.1 percent. Evidently, while many attorneys originally chose informal, unsupervised administration at the time of filing, by the end of the proceedings they turned to the courts for resolution. Interestingly, the trend is statewide; almost every district in the state experienced an increase in probate filings this year. The larger courts naturally showed greater gains.

Juvenile

The caseflow in the juvenile courts this year remained relatively stable, with a 1.4 percent decrease in filings. Despite this slight decrease in filings, juvenile cases now represent 16.3 percent of the courts' caseload, compared to 14.8 percent last year.

The upward movement in dependency and neglect actions, noticed for the past three years, was repeated. The 12.4 percent increase in these filings appears to be a result of more public interest and governmental agency attention to incidents of child neglect and abuse. The child protection teams, established in most counties in the state, are probably affecting the number of court filings of this type.

Statewide, delinquency petitions increased by 1.1 percent, a significant gain when viewed against the 9.8 percent decrease in delinquency filings in Denver. The population stabilization in the metropolitan center, as well as Denver's continuing efforts to divert juvenile offenders from the court process are some reasons for the reduction. Of even greater impact on the delinquency filing situation in Denver is the new case screening program in the district attorney's office.

Mental Health

The 13.1 percent increase in mental health filings this year is due almost entirely to significant increases in the counties of Denver and Pueblo, each of which experienced over 30 percent growth in this case type.

The distribution of mental health filings changed in that 43.1 percent of the filings this year involved certifications for short-term treatment in contrast to 35.8 percent last year.

Despite the fact that mental health terminations nearly kept up with new filings, the pending count grew by almost 100 additional cases.

It must be understood that none of these figures represent the number of people receiving treatment, only those that involve court action.

Criminal

At first glance, the slight decrease in criminal court filings this year over FY 1976-77 appears encouraging. The distribution of filings, however, indicates that there has been no slowdown in the number of informations filed for offenses directed against persons. The 278 fewer criminal offense filings this year were due to a drop of 267 drug and narcotic offense filings. Of concern to the public is the rise in the number of offenses against the person, up from 1797 last year to 1868 this year.

There were over 19 percent fewer criminal cases filed in Pueblo and Adams counties this year. Denver District experienced an almost 12 percent decrease. A new project in the Denver District Attorney's office involving case screening was one reason for the reduction in criminal filings in that county. Arapahoe, on the other hand, had a 27 percent increase, or 221 additional criminal filings.

With the slight decrease in criminal filings and post judgment actions and the slight increase in the combination of terminations and post judgment terminations, judges were able to reduce the number of criminal cases pending in the courts by 812 cases or 6.5 percent.



	FY 74-75 ^b	FY 75-76 ^b	FY 76-77b	FY 77-78
DOMESTIC RELATIONS Cases Pending July 1 New Cases Filed Post Judgment Actions TOTAL Caseload Cases Terminated Post Judgment Terminations Cases Pending June 30	22,823 28,300 3,904 55,027 30,439 24,588	24,588 30,361 7,619 62,568 44,728 17,840	17,840 30,406 8,914 57,160 37,310 19,850	19,850 31,677 7,713 59,240 27,720 8,398 23,122
CIVIL ^C Cases Pending July 1 New Cases Filed Post Judgment Actions TOTAL Caseload Cases Terminated Post Judgment Terminations Cases Pending June 30	22,171 34,073 7,390 63,634 34,251 29,383	29,383 27,843 7,992 65,218 37,393 27,825	27,825 25,771 9,465 63,061 38,218 24,843	24,843 27,523 7,111 59,477 24,080 7,896 27,501
PROBATEd Cases Pending July 1 New Cases Filed Post Judgment Actions TOTAL Caseload Cases Terminated Post Judgment Terminations Cases Pending June 30	10,397 4,678 227 15,302 4,944 10,358	18,722 6,015 282 25,019 5,966 19,053	19,053 5,862 551f 25,466 6,261 19,205	$ \begin{array}{r} 19,205 \\ 6,570 \\ 697 \\ 26,472 \\ 5,504 \\ 529 \\ 20,439 \\ \end{array} $
JUVENILE Cases Pending July 1 New Cases Filed Post Judgment Actions TOTAL Caseload Cases Terminated Post Judgment Terminations Cases Pending June 30	7,135 16,061 5,737 28,933 20,138 8,795	8,795 16,405 6,433 31,633 24,015 7,616	7,618 16,777 <u>6,060</u> 30,455 18,891 11,564	11,564 16,550 <u>6,317</u> 34,431 13,751 <u>6,642</u> 14,038
MENTAL HEALTH ^d Cases Pending July 1 New Cases Filed Post Judgment Actions TOTAL Caseload Cases Terminated Post Judgment Terminations Cases Pending June 30	313 1,586 68 1,967 1,392 575	731e 1,674 249 2,654 1,847 807	807 1,931 539 3,277 2,108 1,169	1,169 2,183 750 4,102 2,120 714 1,268
CRIMINAL Cases Pending July 1 New Cases Filed Post Judgment Actions TOTAL Caseload Cases Terminated Post Judgment Terminations Cases Pending June 30	7,460 11,947 2,622 22,029 11,998 10,031	10,031 11,641 2,693 24,365 13,760 10,605	10,605 11,661 4,029 26,295 13,880 12,415	12,415 11,404 3,621 27,440 9,296 6,541 11,603
TOTAL ^d Cases Pending July 1 New Cases Filed Post Judgment Actions TOTAL CaseLoad Cases Terminated Post Judgment Terminations Cases Pending June 30	70,299 96,645 19,948 186,892 103,162 83,730	92,250 ^e 93,939 25,268 211,457 127,709 83,748	83,748 92,408 29,558f 205,714 116,668 89,046	89,046 95,907 26,209 211,162 82,471 30,720 97,971

#

.

i.

a C

.

^aAll district courts plus Denver Superior, Denver Juvenile, and Denver Probate.
 ^bTerminations and post judgment terminations are combined.
 ^CDoes not include water cases.
 ^dBeginning in FY 1975-76, figures include cases from Denver Probate Court, not reported previously. This affects comparability with district court totals from previous years.
 ^ePending figure includes pending cases from Denver Probate Court, not reported previously.

previously. fIncludes only nine months in Denver Probate Court due to data processing failure.

				LE XVII					
DISTRICT									
FY	1974-7	75 -	FΥ	1977-7	78,	BY	DISTR	RICT	

DISTRICT	1974-75	1975-76	1976-77	1977-78	Percent Increase 76-77- 77-78	Percent Increase 74-75- 77-78
1 2	8,403b	8,556	9,001	9,913	10.1	17.9
District	20,846	19,107	16,618	15,896	-4.3	-23.7
Superior	4,035	2,551	1,883	2,065	9.7	-48.8
Juvenile	4,533	4,234	3,901	3,794	-2.7	-16.3
Probate	1,463	1,739	1,798	2,087	16.1	42.7
3	767	824	719	806	12.1	5.1
4	12,228	11,550	11,511	11,937	3.7	-2.4
5	1,350b	1,244	1,219	1,495	22.6	10.7
6	931	914	1,072	1,211	12.9	30.1
7	1,383	1,365	1,417	1,688	19.1	22.0
8	3,496	3,434	3,510	3,453	-1.6	-1.2
9	1,247	1,277	1,169	1,323	13.2	6.1
10	4,732	4,365	4,497	4,370	-2.8	-7.7
11	1,257	1,341	1,631	1,921	17.8	52.8
12	929	1,049	1,170	1,343	14.8	44.6
13	1,976	2,009	1,784	2,116	18.6	7.1
14	1,031	1,050	1,076	1,226	13.9	18.9
15	756	728	690	824	19.4	9.0
16	1,123	956	974	1,006	3.3	-10.4
17	7,341	7,230	7,658	7,444	-2.8	1.4
18	7,387	7,181	7,644	8,507	11.3	15.2
19	3,426	3,363	3,219	3,367	4.6	-1.7
20	4,781	4,940	5,204	4,759	-8.6	5
21	2,156	2,419	2,539	2,782	9.6	29.0
22	531	513	504	574	13.9	8.1
STATE TOTAL	98,108	93,939	92,408	95,907	3.8	-2.2

`<u>/___</u>

^aWater cases not included ^bClear Creek County filings have been subtracted from District One totals and added to District Five totals for FY 1974-75 to improve comparability.

-86-

1

, ' . . .

TABLE XIX. AVERAGE NEW FILINGS, CASELOADS, AND TERMINATIONS^a PER JUDGE (AND REFEREE) FOR FY 1977 AND FY 1978*

	NEW F	NEW FILINGS		CASELOAD		TERMINATIONS ^b		S & REFEREESC
DISTRICT	FY '77	FY '78	FY '77	FY '78	FY '77	FY '78	FY '77	FY '78
1 2	1125.1	1016.7	2150.6	1940.1	888.3	837.0	8.00	9.75
District	820.6	739.4	2038.7	1815.8	745.1	621.5	20,25	21.50
Superior	1883.0	2065.0	7908.0	4827.0	2181.0	1784.0	1.00	1.00
Juvenile	780.2	758.8	1523.2	1822.4	504.4	545.0	5.00	5.00
Probate	1798.0	2087.0	11068.0d	11310.0	2178.0	2098.0	1.00	1.00
3	359.5	403.0	1110.5	1139.0	359.0	357.0	2.00	2.00
4	959.3	994.8	1682.7	1976.4	866.8	900.8	12.00	12.00
5	609.5	747.5	1375.5	1613.5	499.5	673.5	2.00	2.00
6 7	536.0	605.5	1141.0	1195.5	463.5	551.0	2.00	2.00
	708.5	844.0	1474.0	1624.0	599.0	715.5	2.00	2.00
. 8	877.5	863.3	1739.3	1792.0	709.5	713.3	4.00	4.00
-87-10	389.7	441.0	924.0	1032.0	279.3	215.3	3.00	3.00
	749.5	728.3	1497.5	1524.8	665.5	677.5	6.00	6.00
11	815.5	960.5	1553.5	1712.5	711.5	856.5	2.00	2.00
12	585.0	671.5	1226.0	1379.5	493.0	637.5	2.00	2.00
13	446.0	529.0	992.8	1080.8	414.3	489.3	4.00	4.00
14	538.0	613.0	1042.5	1240.5	426.5	610.5	2.00	2.00
15	345.0	412.0	871.5	1000.0	319.0	345.0	2.00	2.00
16	487.0	503.0	945.0	1001.5	420.0	494.0	2.00	2.00
17	1094.0	992.5	2153.6	2036.1	946.4	870.7	7.00	7.50
18	1092.0	1063.4	2224.4	2092.0	939.3	922.9	7.00	8.00
19	804.8	841.8	1588.0	1763.0	596.8	606.5	4.00	4.00
20	1040.8	827.7	2099.8	1836.9	846.0	716.5	5.00	5.75
21	1269.5	927.3	2822.5	2038.7	1073.0	841.7	2.00	3.00
22	504.0	574.0	976.0	956.0	502.0	544.0	1.00	1.00
TOTAL	853.7	837.6	1900.4d	1844.2	737.6	720.3	108.25	114.50
PERCENT CH.	ANGE -1	9	-3	.0	-2	.3		

*See page 117 for footnotes.

PENDING POST JUDGMENT TOTAL DISTRICT NEW POST JUDGMENT PENDING AND COUNTY 7-1-77 FILINGS ACTIONS CASELOAD TERMINATIONS TERMINATIONS 6-30-78 1ST Gilpin Jefferson TOTAL 2ND Denver District 3RD 257 Huer fano 113 Las Animas TOTAL 4TH El Paso Teller TOTAL STH Clear Creek Eagle Lake Summit TOTAL бTH Archuleta La Plata San Juan TOTAL 7тн Delta Gunnison Hinsdale Montrose Ouray San Miguel TOTAL 8тн Jackson Larimer TOTAL 9тн Garfield Pitkin Rio Blanco TOTAL 10TH Pueblo llth

TABLE XX. DOMESTIC RELATIONS CASEFLOW IN THE DISTRICT COURTS BY DISTRICT AND COUNTY - FY 1977-78

ŝ

-88-

Ũ

З

51.

Ó

Chaffee

Fremont

TOTAL

Custer

Park

TABLE XX. (Continued)

Ĭ

.

4)2

4

Í

DISTRICT AND COUNTY	PENDING 7-1-77	NEW FILINGS	POST JUDGMENT ACTIONS	TOTAL CASELOAD	TERMINATIONS	POST JUDGMENT TERMINATIONS	PENDING 6-30-78
12TH							
Alamosa	90	210	44	344	204	42	98
Conejos	17	23	8	48	23	11	14
Costilla	б	15	O D	21	14	1	6
Mineral	2	4		6	6	0	Ö
Rio Grande	44	1.03	17	164	98	24	42
Saguache	15	27	5	47	26	7	14
TOTAL	174	382	74	630	371	85	174
13TH							
Kit Carson	23	41	2	66	36	8	22
Logan	64	192	29	285	181	18	86
Morgan	102	246	. 7	355 65	250	8	97
Phillips	19 12	45 19	1 2	33	45 11	1	19
Sedgwick	20	31	4	55	34	3 9	19 12
Washington Yuma	31	58	7	96	52	6	38
ruma							
TOTAL	271	632	52	955	609	53	293
14TH							
Grand	39	79	o ·	118	. 75	5	38
Moffat	153	163	18	304	185	45	74
Routt	74	139	4	217	142	5	70
TOTAL	236	381	22	639	402	55	182
15TH							
Baca	37	36	25	98	55	12	31
Cheyenne	7	14	1	22	14	0	8
Kiowa	4	5	ō		3	2	4
Prowers	62	142	23	227	112	19	96
TOTAL	110	197	49	356	184	33	139
16TH	00	21	0		00	•	~ ~
Bent	20	31	0	51 22	28	1	22
Crowley	4 155	18 234	0 33	422	18 253	0 31	4 138
Otero	100	434		444	433	21	130
TOTAL	179	283	33	495	299	32	164
17TH							
Adams	1549	2755	1025	5329	2463	11.14	1752
	2010	5,55		0010		nda ola ola "B	.,
18TH							
Arapahoe	1699	3002	169	4870	2852	420	1598
Douglas	48	100	11	168	100	12	56
Elbert	20	23	18	61	28	15	18
Lincoln	12	46	4	62	36	4	22
TOTAL	1779	3180	202	5161	3016	451	1694
19TH							
Weld	607	950	213	1770	790	243	737
20TH			•				
Boulder	1498	2054	441	3993	1663	438	1892
21ST		1000		01 70	074		<u> </u>
Mesa	645	1026	507	2178	974	545	659
22ND							
Dolores	6	20	1	27	15	3	9
Montezuma	78	217	14	309	215	r5 2	82
A CHE WO M MINU							
TOTAL	84	237	15	336	230	15	91
STATE TOTAL	19850	31677	7713	59240	27720	8398	23122

.

TABLE XXI. CIVIL¹ CASEFLOW IN THE DISTRICT COURTS BY DISTRICT AND COUNTY - FY 1977-78

.

•

1ST Jefferson 2034 2332 699 5125 1992 775 2356 TOTAL 2063 2425 702 5190 2023 777 2390 Denverse light ict 7698 73808 2391 17957 6777 2971 2412 TOTAL 9745 9268 2511 17957 3465 10588 Denverse light ict 769 7288 2391 4612 17763 4953 4112 TOTAL 9745 9268 3516 22529 8475 3466 10588 Total 176 152 33 363 158 42 163 Total 178 2574 497 4652 2157 610 1905 Total 1651 2468 4944 4633 222 163 265 Stangle 232 230 35 554 229 164 261 Total 697 78 2	DISTRICT AND COUNTY	PENDING 7-1-77	NEW FILINGS	POST JUDGMENT ACTIONS	TOTAL CASELOAD	TERMINATIONS	Post Judgment Terminations	PEMDING 5~30-78
je fi zer son 2034 2392 699 5125 1992 775 2359 TOTAL 2063 2425 702 5190 2023 777 2290 ND Denvor Siburict 7698 7280 2311 6770 4951 2412 TOTAL 9745 9269 3516 22529 8475 3466 10586 ND Envor Siburict 178 152 33 363 158 42 163 NOTAL 178 152 33 363 158 42 163 TOTAL 178 152 33 363 158 42 163 TOTAL 181 2468 494 4613 2222 627 1964 TT 193 252 230 39 544 713 25 655 TOTAL 181 9 161 777 19 95 197 198 197 TOTAL 697	lst							
AND Denvors District 100 110 <th110< th=""> 110 110</th110<>	Gilpin Jefferson							
Denver District 7698 7288 2931 17917 6770 2971 8176 TOTAL 9745 9268 3516 22529 8475 3466 10588 JRD Huerfano 126 92 28 246 113 40 93 TOTAL 170 152 33 363 158 42 163 ATH 128 92 28 246 113 40 93 TOTAL 1791 2374 487 4652 2157 610 1905 TOTAL 1851 2468 494 4613 2222 627 1964 STM 128 81 9 181 777 19 85 Clear Creek 91 81 9 181 777 19 85 Gandan 7 26 0 33 16 71 15 Gandan 7 26 1370 <	TOTAL	2063	2425	702	5190	2023	777	2390
ND Huer fano 126 60 5 117 45 2 70 TOTEL 178 152 33 363 158 42 163 TOTEL 178 152 33 363 158 42 163 TOTEL 178 152 33 363 158 42 163 TOTEL 1851 2468 494 4613 2222 627 1964 STH Clear Creek 91 61 39 154 239 104 261 Lake 52 23 39 554 223 104 261 Lake 53 154 239 104 261 265 TOTAL 697 592 81 1370 499 164 707 TOTAL 697 592 81 1370 499 164 707 TOTAL 253 403 76 734 370 86	Denver District							
Pitor fano 152 52 60 5 117 45 2 70 TOTAL 178 152 33 363 158 42 163 4TH R1 Paro 1791 2374 467 161 85 17 1905 TOTAL 1851 2466 494 4613 2222 627 1964 5TH Corac 91 81 9 181 77 19 85 12810 9 181 9 181 74 15 626 12810 253 230 39 54 229 104 261 12810 253 190 28 441 19 26 296 TOTAL 697 592 81 1370 499 164 707 140 73 70 86 51 137 31 134 151 197 26 0 33	TOTAL	9745	9268	3516	22529	8475	3466	10588
Link Link <thlink< th=""> Link Link <thl< td=""><td>Huerfano</td><td></td><td></td><td></td><td></td><td></td><td></td><td></td></thl<></thlink<>	Huerfano							
Pl Paso 1791 2374 487 161 85 17 510 TOTAL 1851 2468 494 4813 2222 627 1964 STH 325 230 39 594 77 161 87 79 1964 StH 325 230 39 594 74 15 65 Summit 223 190 23 154 74 15 65 Summit 233 190 24 441 119 26 296 TOTAL 697 592 61 1370 499 164 707 GUH 409 78 2 129 60 2 67 Jack 197 299 76 572 294 84 194 San Juan 7 26 0 3 12 79 14 83 194 Balton 197 299 76 184 93 12 79 14 12 79 14 12	TOTAL	178	152	33	363	158	42	163
STH Clear Creek 91 325 58910 81 59 9 359 154 177 74 199 26 85 261 296 TOTAL 697 592 81 1370 499 164 707 Gunait 197 299 76 572 294 84 194 26 TOTAL 697 592 81 1370 499 164 707 5m Juan 7 26 0 572 294 84 194 gan Juan 7 26 734 370 86 278 7H 9 98 7 185 98 12 79 Gunnicon 92 88 5185 88 14 83 Hinsdale 10 10 8 28 12 4 12 Montrose 114 911 31 336 147 35 154 Juackson 11 0 22 9 1 12 <	El Paso							
Clear Creek 91 81 9 181 77 19 85 Baglo 58 91 5 154 74 15 651 Summit 223 190 28 1137 499 164 707 677 697 592 81 1370 499 164 707 678 497 2 129 60 2 67 La Plata 197 299 76 572 294 84 194 San Juan 7 26 0 33 16 0 17 TOTAL 253 403 78 734 370 86 278 7# 9 14 93 12 79 144 83 91 13 366 147 35 154 9 14 13 36 147 35 154 9 149 5 5 <	TOTAL	1851	2468	494	481.3	2222	627	1964
Grin And And <td>Clear Creek Eagle Lake</td> <td>325 58</td> <td>230 91</td> <td>39 5</td> <td>594 154</td> <td>229 74</td> <td>104 15</td> <td>261 65</td>	Clear Creek Eagle Lake	325 58	230 91	39 5	594 154	229 74	104 15	261 65
Archuleta 49 78 2 129 60 2 67 La Plata 197 26 0 33 16 0 17 TOTAL 253 403 78 734 370 86 278 7H 78 99 7 184 93 12 79 Gunnison 92 88 5 185 88 14 83 Hinedale 10 10 8 28 12 4 12 Quray 22 27 0 49 27 3 19 TOTAL 399 496 57 952 425 71 456 6TH 33 10 10 6 1841 779 247 815 Garkson 11 11 0 22 9 1 12 14 Jackson 11 977 216 1841 779 247 815 TOTAL 399 496 57 952 425 0 <	TOTAL	697	592	81	1370	499	164	707
7TH 78 99 7 184 93 12 79 Gunnison 92 88 5 185 88 14 83 Hinsdale 10 10 8 28 12 4 12 Montrose 114 191 31 336 147 35 154 Ouray 22 27 0 49 27 3 19 San Miguel 63 81 6 170 58 3 109 TOTAL 399 496 57 952 425 71 456 BTH	Archuleta La Plata San Juan	197 7	299 26	76 0	572 33	294 16	84 0	194 17
Delta 78 99 7 184 93 12 79 Gunnison 92 88 5 185 88 14 83 Hinsdale 10 10 8 28 12 4 12 Montrose 114 191 31 336 147 35 154 Ouray 22 27 0 49 27 3 19 San Miguel 83 81 6 170 58 3 109 TOTAL 399 496 57 952 425 71 456 BTH 11 0 22 9 1 12 15 Jackson 11 11 0 22 9 1 15 TOTAL 659 988 216 1863 788 248 827 9TH Garfield 261 213 18 492 151 0 341	TOTAL	253	403	78	734	370	86	278
BTH Jackson 11 11 0 22 9 1 12 Larimer 648 977 216 1841 779 247 815 TOTAL 659 988 216 1863 788 248 827 9TH Garfield 261 213 18 492 151 0 341 Pitkin 360 248 0 608 0 0 608 Rio Blanco 54 55 5 114 49 6 1008 1OTH Pueblo 553 854 392 1799 745 465 589 11TH Chaffee 93 106 8 207 112 9 86 Custer 17 17 2 36 15 0 21 Fremont 152 380 25 557 259 35 263 Park 42 88 9 139 55 10	Delta Gunnison Hinsdale Montrose Ouray	92 10 114 22	88 10 191 27	5 8 31 0	185 28 336 49	88 12 147 27	14 4 35 3	83 12 154 19
Jackson11110229112Larimer6489772161841779247815TOTAL65998821618637882488279TH261213184921510341Pitkin360248060800608Rio Blanco5455511449659TOTAL6755162312142006100810TH553854392179974546558911THChaffee931068207112986Custer171723615021Fremont1523802555725935263Park42889139551074TOTAL3045914493944154444		399	496	57	952	425	71	456
9TH Garfield 261 213 18 492 151 0 341 Pitkin 360 248 0 608 0 0 608 Rio Blanco 54 55 5 114 49 6 59 TOTAL 675 516 23 1214 200 6 1008 10TH Pueblo 553 854 392 1799 745 465 589 11TH Chaffee 93 106 8 207 112 9 86 Custer 17 17 2 36 15 0 21 Fremont 152 380 25 557 259 35 263 Park 42 88 9 139 55 10 74 TOTAL 304 591 44 939 441 54 444	Jackson							
Garfield Pitkin261 360 360 54213 248 5518 608 608 55492 608 114151 0 0 608 4990 608 608 59TOTAL675516 51623 231214 1214200 2006 6100810TH Pueblo553 553854 854392 3921799 1799745 745465 46558911TH Chaffee Custer Fremont Park93 42106 88 258 207 557 557 259 557 259 557 259 355 10086 21 74TOTAL30459144 44939 44154444	TOTAL	659	988	216	1863	788	248	827
10TH Pueblo553854392179974546558911TH Chaffee931068207112986Custer171723615021Fremont1523802555725935263Park42889139551074	Garfield Pitkin	360	248	0	608	0	0	608
Pueblo 553 854 392 1799 745 465 589 llTH Chaffee 93 106 8 207 112 9 86 Custer 17 17 2 36 15 0 21 Fremont 152 380 25 557 259 35 263 Park 42 88 9 139 55 10 74 TOTAL 304 591 44 939 441 54 444	TOTAL	675	516	23	1214	200	6	1008
Chaffee 93 106 8 207 112 9 86 Custer 17 17 2 36 15 0 21 Fremont 152 380 25 557 259 35 263 Park 42 88 9 139 55 10 74 TOTAL 304 591 44 939 441 54 444		553	854	392	1799	745	465	589
	Chaffee Custer Fremont Park	17 152 42	17 380 88	2 25 9	36 557 139	15 259 55	0 35 10	21 263
1 Water cases not included.			. 591	44	939	441	54	444

¹ Water cases not included.

۲.

4

TABLE XXI, (Continued)

>

49

I

DISTRICT AND COUNTY	PENDING 7-1-77	NEW FILINGS	POST JUDGMENT ACTIONS	TOTAL CASELOAD	TERMINATIONS	POST JUDGMENT TERMINATIONS	PENDING 6-30-78
12TH Alamosa Conejos Costilla Mineral Rio Grande Saguache	88 35 25 9 61 47	138 56 25 8 109 28	23 4 0 23 8	249 95 50 17 193 83	128 47 21 10 81 32	24 6 0 0 11 10	97 42 29 7 101 41
TOTAL	265	364	58	687	319	51	317
l3TH Kit Carson Logan Morgan Phillips Sedgwick Washington Yuma	37 97 133 43 20 31 174	42 142 189 37 12 37 110	1 15 16 2 2 11 8	80 254 338 82 34 79 292	44 126 183 19 12 36 69	2 12 38 1 3 11 16	34 116 117 62 19 32 207
TOTAL	535	569	55	1159	489	83	587
l4TH Grand Moffat Routt	91 91 253	114 118 170	11 14 0	216 223 423	97 106 209	0 18 1	119 99 213
TOTAL	435	402	25	862	412	19	431
15TH Baca Cheyenne Kiowa Prowers	85 20 17 71	59 20 8 148	21 0 0 8	165 40 25 227	57 10 9 99	14 1 1 8	94 29 15 120
TOTAL	193	235	29	457	175	24	258
l6TH Bent Crowley Otero TOTAL	24 20 112 156	23 5 105 133	3 2 5 10	50 27 222 299	23 16 115 154	0 3 3 6	27 8 104 139
1011.L.						-	
Adams	1470	1989	508	3967	1663	713	1591
l8TH Arapahoe Douglas Elbert Lincoln	1598 182 34 14	1917 181 40 17	204 13 20 1	3719 376 94 32	1577 173 45 18	258 25 23 0	1884 178 26 14
TOTAL	1828	2155	238	4221	1813	306	2102
19TH Weld	823	661	55	1539	581	117	841
20TH Boulder	1325	1451	190	2966	1404	234	1328
21ST Mesa	353	629	289	1271	543	308	420
22ND Dolores Montezuma	10 73	11 171	0 18	21 262	13 168	2 27	6 67
TOTAL	83	182	18	283	181	29	73
STATE TOTAL	24843	27523	7111	59477	24080	7896	27501

TABLE XXII. PROBATE CASEFLOW IN THE DISTRICT COURTS BY DISTRICT AND COUNTY - FY 1977-78

•

Ņ

ĺ

6

\ •

.

-12

.

.

DISTRICT AND COUNTY	PENDING 7-1-77	NEW FILINGS	POST JUDGMENT ACTIONS	TOTAL CASELOAD	TERMINATIONS	POST JUDGMENT TERMINATIONS	PENDING 6-30-78
lST Gilpin Jefferson	15 1305	5 569	0 17	20 1891	4 324	0 42	16 1525
TOTAL	1320	574	17	1911	328	42	1541
2ND Denver	8224	1686	286	10195	1571	205	8420
3RD Huerfano Las Animas	58 357	28 49	0 7	86 413	13 27	0 0	73 386
TOTAL	415	77	7	499	40	0	459
4TH El Paso Teller	1328 24	622 17	34 0	1984 41	507 4	35 0	1442 37
TOTAL	1352	639	34	2025	, 511	35	1479
5TH Clear Creek Eagle Lake Summit	81 57 39 40	15 27 31 13	2 1 1 1	98 85 71 54	9 26 34 3	0 1 3 0	89 58 34 51
TOTAL	217	86	5	308	72	4	232
6TH Archuleta La Plata San Juan	22 200 6	8 71 4	0 4 1	30 275 11	1 71 6	0 5 0	29 199 5
TOTAL	228	83	5	316	78	5	233
7TH Delta Gunnison Hinsdale Montrose Ouray San Miguel	151 63 6 158 16 34	72 30 377 8 7	9 1 0 6 0 1	232 94 9 241 24 42	60 16 1 41 8 5	0 5 0 33 2 0	172 73 8 167 14 37
TOTAL	428	197	17	642	131	40	471
8TH Jackson Larimer	9 562	10 213	0 17	19 792	3 212	0 0	16 580
TOTAL	571	223	17	811	215	0	596
9TH Garfield Pitkin Rio Blanco	168 96 41	59 24 23	5 4 6	232 124 70	38 4 17	0 0 6	194 120 47
TOTAL	305	106	15	426	59	6	361
10TH Pueblo	521	375	42	938	329	16	593
llTH Chaffee Custer Fremont Park	141 16 177 33	56 10 81 19	5 0 15 0	202 26 273 52	31 10 66 8	2 2 17 1	169 14 190 43
TOTAL	367	166	20	553	115	22	416

-92-

TABLE XXII. (Continued)

١.

•

C L

 $\langle \cdot \rangle$

DISTRICT AND COUNTY	PENDING 7-1-77	NEW FILINGS	POST JUDGMENT ACTIONS	TOTAL CASELOAD	TERMINATIONS	POST JUDGMENT TERMINATIONS	PENDING 6-30-78
12TH Alamosa Conejos	87 43	35 32	0 0	122 75	50 39	3 1	69 35
Costilla	16	15	1	32	5	0	27
Mineral Rio Grande	5 60	3 33	0 1	8 94	1 27	0 2	7 65
Saguache	99	17	i	117	65	11	41
TOTAL	310	135	3	448	187	17	244
13TH Kit Carson	79	34	7	120	32	٥	0.0
Logan	169	73	1	243	52 72	0 2	88 169
Morgan	151	79	7	237	75	ธี	156
Phillips	46	35	5	86	38	0	48
Sedgwick	37 153	13 35	1 2	51 190	8 66	1	42
Washington Yuma	126	47	3	176	17	12 0	112 159
TOTAL	761	316	26	1103	308	21	774
14TH							
Grand	35	15	1	51	16	0	35
Moffat Routt	127 93	47 33	2 5	176 131	41 33	13 0	122 98
TOTAL	255	95	8	358	90	13	255
15TH							
Baca	255	34	11	300	20	1	279
Cheyenne	26	22	0	48	12	1	35
Kiowa Prowers	49 155	27 57	0 8	76 220	15 64	1 0	60 156
TOTAL	485	140	19	644	111	3	530
16TH Bent	65	29	2	96	32	10	54
Crowley	29	17	0	46	12	1	33
Otero	153	80	3	236	49	2	185
TOTAL	247	126	5	378	93	13	.72
17TH	200	060	•		A A A		
Adams	399	260	9	668	215	0	453
18TH	704	253	10	1070	202		
Arapahoe Douglas	704 73	351 34	15 3	1070 110	323 23	30 7	717 80
Elbert	48	15	ĩ	64	14	4	46
Lincoln	59	37	2	98	47	2	49
TOTAL	884	437	21	1342	407	43	892
19TH Weld	555	272	39	866	218	0	648
20TH							
Boulder	822	319	74	1215	222	0	993
21ST Mesa	425	186	25	636	149	23	464
22ND							
Dolores Montezuma	19 95	12 60	1 2	32 157	9 46	2 19	21 92
TOTAL	114	72	3	189	55	21	113
STATE TOTAL	19205	6570	697	26472	5504	529	20439

TABLE XXIII. JUVENILE CASEFLOW IN THE DISTRICT COURTS BY DISTRICT AND COUNTY - FY 1977-78

DISTRICT AND COUNTY	PENDING 7-1-77	NEW FILINGS	POST JUDGMENT ACTIONS	TOTAL CASELOAD	TERMINATIONS	POST JUDGMENT TERMINATIONS	PENDING 6-30-78
lST Gilpin Jefferson	13 748	30 1983	4 222	47 2953	29 1499	3 356	15 1098
TOTAL	761	2013	226	3000	1528	359	1113
2ND Denver Juvenile	4233	3794	1085	9112	2725	792	5595
3RD Huerfano Las Animas	28 401	59 157	12 15	99 573	49 123	12 0	38 450
TOTAL	429	216	27	672	172	12	488
4TH El Paso Teller	922 25	1825 25	571 4	3318 54	1568 34	696 7	1054 13
TOTAL	947	1850	575	3372	1602	703	1067
5TH Clear Creek Eagle Lake Summit	22 10 41 34	26 47 85 36	6 9 24 14	54 66 150 84	24 31 91 31	4 12 32 14	26 23 27 39
TOTAL	107	194	53	354	177	62	115
6TH Archuleta La Plata San Juan	14 63 5	13 100 2	11 26 0	38 189 7	7 95 4	2 24 1	29 70 2
TOTAL	82	115	37	234	106	27	101
7TH Delta Gunnison Hinsdale Montrose Ouray San Miguel	43 10 0 58 6 13	75 17 0 88 11 3	14 1 0 21 0 0	132 28 0 167 17 16	49 19 0 81 4 4	13 0 26 0 0	70 9 60 13 12
TOTAL	130	194	36	360	157	39	164
8TH Jackson Larimer	4 87	7 295	0 70	11 452	3 248	1 127	7 77
Total: 9th	91	302	70	463	251	128	84
Garfield Pitkin Rio Blanco	51 23 9	52 18 16	30 0 4	133 41 29	44 0 1.3	35 1 3	54 40 13
TOTAL	83	86	34	203	57	39	107
lOTH Pueblo	674	1122	538	2334	1045	652	637
llTH Chaffee Custer Fremont Park	41 1 44 1	78 3 234 2	17 0 109 0	136 4 387 3	57 3 327 0	16 0 29 1	63 1 31 2
TOTAL	87	317	126	530	387	46	97

-94-

TABLE XXIII. (Continued)

e

A

•

.

DISTRICT AND COUNTY	PENDING 7-1-77	NEW FILINGS	POST JUDGMENT ACTIONS	TOTAL CASELOAD	TERMINATIONS	POST JUDGMENT TERMINATIONS	.'ENDING 6-30-78
l2TH Alamosa Conejos Costilla Mineral Rio Grande Saguache	42 55 11 0 87 35	89 37 11 3 126 32	44 16 0 45 13	175 108 22 3 258 80	84 56 2 77 32	47 10 1 0 35 12	44 42 15 1 146 36
TOTAL	230	298	118	646	257	105	284
13TH Kit Carson Logan Morgan Phillips Sedgwick Washington Yuma	12 40 64 2 11 24 16	18 111 160 7 4 36 28	0 33 66 0 0 0 3	30 184 290 9 15 60 47	24 98 156 5 5 46 25	0 32 66 0 1 6 3	. 54 58 4 9 8 19
TOTAL	169	364	102	635	359	108	168
l4TH Grand Moffat Routt	20 41 19	42 73 62	5 26 11	67 140 92	43 46 59	3 22 11	21 72 22
TOTAL	80	177	42	299	148	36	115
15TH Ba∷a Ch≩yenne Kiowa Prowers	20 7 1 71	8 6 0 105	14 0 0 32	42 13 1 208	12 3 1 100	0 0 26	30 10 0 82
TOTAL	99	119	46	264	116	26	122
l6TH Bent Crowley Otero TOTAL	28 4 57 89	35 39 166 240	5 3 51 59	68 46 274 388	45 28 145 218	7 2 50 59	16 16 79 111
17TH Adams	1196	1758	889	3843	1568	979	1296
18TH Arapahoe Douglas Elbert Lincoln	578 42 18 7	1322 120 30 12	1458 55 18 7	3358 217 65 26	1305 93 25 17	1481 53 19 9	572 65 22 0
TOTAL	645	1484	1538	3667	1440	1568	659
19TH Weld	534	775	70	1379	344	193	842
20TH Boulder	553	459	195	1206	436	223	547
21ST Mesa	314	625	447	1386	613	472	301
22ND Dolores Montezuma	1 31	2 46	0 4	3 81	1 44	0 14	2 23
TOTAL	32	48	4	84	45	14	25
STATE TOTAL	11564	16550	6317	34431	13751	6642	14038

-95-

.

÷.

TABLE XXIV. MENTAL HEALTH CASEFLOW IN THE DISTRICT COURTS BY DISTRICT AND COUNTY - FY 1977-78

÷

DISTRICT AND COUNTY	PENDING 7-1-77	NEW FILINGS	POST JUDGMENT ACTIONS	TOTAL CASELOAD	TERMINATIONS	POST JUDGMENT TERMINATIONS	PENDING 6-30-78
lst							
Gilpin Jefferson	1 108	0 134	0 10	1	1	0	0
Jerrerson	T00	134	10	252	94	5	153
TOTAL	109	134	10	253	95	5	153
2ND Denver Probat	e 288	401	425	1114	527	276	311
3RD							
Huerfano Las Animas	14 18	13 49	0 1	27 68	10 46	0 6	17
TOTAL	32	62	1.	95	56		16
		•4		55	50	6	33
4TH El Paso	90	471	72	633			
Teller	4	0	0	4	439 0	61 0	133 4
TOTAL	94	471	72	637	439	61	137
C may							107
5TH Clear Creek	3	0	0	3	0	0	-
Eagle	8	7	1	16	5	0 7	3 4
Lake Summit	3 0	13	2	18	14	3	4 1 3
Summite	U	4	0	4	1	0	3
TOTAL	14	24	3	41	20	10	11
6TH	•	•	_				
Archuleta La Plata	2 4	2 21	0 0	4 25	1	0	3
San Juan	ō	Ő	0	25	19 0	0 0	6 0
TOTAL	6	23	0	29	20	0	9
7 TH						-	-
Delta	2	13	2	17	8	2	7
Gunnison	1	7	0	8	5	Ő	7 3
Hinsdale Montrose	0 10	0 20	0	0	0	0	3 0
Ouray	ÎÛ	0	0	30 0	22 0	4 0	4
San Miguel	0	0	Ō	ŏ	õ	0	0
TOTAL	13	40	2	55	35	6	14
8 TH						-	
Jackson	2	0	0	2	l	0	l
Larimer	14	38	1	53	39	3	11
TOTAL	16	38	1	55	40	3	12
Этн							
Garfield	46	6	2	54	5	4	45
Pitkin Rio Blanco	13 1	1	0	14	1	Ō	13
RIO BIANCO	т	4	0	5	2	0	3
TOTAL	60	11	2	73	8	4	61
loth							
Pueblo	172	359	51	582	323	59	200
llth							
Chaffee Custer	4 0	7	0	11	7	0	4
Fremont	11	0 13	0 0	0 24	0	0	0
Park	Ō	Õ	0	24	18 0	2 0	4 0
TOTAL	15	20	0	35	25	2	8
							-

-96-

TABLE XXIV. (Continued)

.

[]

1

DISTRICT AND COUNTY	PENDING 7-1-77	NEW FILINGS	POST JUDGMENT ACTIONS	TOTAL CASELOAD	TERMINATIONS	POST JUDGMENT TERMINATIONS	PENDING 6-30-78
l2TH Alamosa Conejos Costilla Mineral Rio Grande Saguache	3 2 0 1 8 7	20 7 5 0 14 4	4 2 1 0 1 0	27 11 6 1 23 11	16 5 3 0 15 7	5 3 1 3 4	6 3 2 0 5 0
TOTAL	21	50	8	79	46	17	16
13TH Kit Carson Logan Morgan Phillips Sedgwick Washington Yuma	4 2 5 2 0 1 0	2 9 13 1 1 1	1 0 4 0 0 0 0	7 11 22 3 1 2 1	4 8 16 1 1 2 0	2 0 5 0 0 0 0	1 3 1 2 0 0 1
TOTAL	14	28	5	47	32	7	8
14TH Grand Moffat Routt	0 9 4	1 10 1	0 0 0	1 19 5	1 9 5	0 5 0	0 5 0
TOTAL	13	12	0	25	15	5	5
15TH Baca Cheyenne Kiowa Prowers	0 0 1 3	11 3 0 14	0 0 0 1	11 3 1 18	9 3 0 10	0 0 0 1	2 0 1 7
TOTAL	4	28	1	33	22	l	10
16TH Bent Crowley Otero TOTAL	64 0 5 69	63 2 27 92	4 0 0 4	131 2 32 165	61 2 21 84	48 0 0 48	22 0 11 33
17TH Adams	24	70	20	114	66	24	24
18TH Arapahoe Douglas Elbert Lincoln	38 3 5 1	111 3 4 1	116 1 2 0	265 7 11 2	89 6 4 2	134 0 7 0	42 1 0 0
TOTAL	47	119	119	285	101	141	43
19TH Weld	12	30	0	42	32	3	7
20TH Boulder	107	96	8	211	68	5	138
21ST Mesa	34	71	18	123	66	31	26
22ND Dolores Monteguma	0 5	0 4	0 0	0 9	0 0	0 0	0 9
TOTAL	5	4	0	9	0	0	9
STATE TOTAL	1169	2183	750	4102	2120	714	1268

TABLE XXV. CRIMINAL CASEFLOW IN THE DISTRICT COURTS BY DISTRICT AND COUNTY - FY 1977-78

.

DISTRICT AND COUNTY	PENDING 7-1-77	NEW Filings	Post Judgment Actions	TOTAL CASELOAD	TERMS.	POST JUDGMENT TERMS.	PENDING 6-30-78
lST Gilpin Jefferson	11 578	10 857	4 195	25 1630	7 642	6 324	12 664
TOTAL	589	867	199	1655	649	330	676
2ND Denver Distri Denver Superi		2338 85	1073 2	7638 215	1879 79	3162 2	2597 134
TOTAL	4355	2423	1075	7853	1958	3164	2731
3RD Huerfano Las Animas	48 108	38 92	14 19	100 219	36 88	15 10	49 121
TOTAL	156	130	33	319	124	25	170
4TH El Paso Teller	1.872 57	2286 40	841 20	4999 117	2200 47	900 20	1899 50
TOTAL	1929	2326	861	5116	2247	920	1949
5TH Clear Creek Eagle Lake Summit	32 38 38 60	49 40 52 36	7 15 19 7	88 93 109 103	58 36 38 23	9 25 25 7	21 32 46 73
TOTAL	168	177	48	393	155	66	172
6TH Archuleta La Plata San Juan	24 125 5	26 166 0	2 73 0	52 364 5	12 153 2	4 59 0	36 152 3
TOTAL	154	192	75	421	167	63	191
7TH Delta Gunnison Hinsdale Montrose Ouray San Miguel	18 5 2 34 6 5	35 4 5 43 12 3	13 0 3 11 3 3	66 9 10 88 21 11	19 5 38 11 2	15 0 4 10 0 2	32 4 3 40 10 7
TOTAL	70	102	33	205	78	31	96
8TH Jackson Larimer	11 959	8 634	0 216	19 1809	7 464	1 327	11 1018
TOTAL	970	642	216	1828	471	328	1029
9TH Garfield Pitkin Rio Blanco	64 71 8	52 49 17	16 1 0	132 121 25	47 0 15	17 0 0	68 121 10
TOTAL	143	118	17	278	62	17	199
10TH Pueblo	429	406	192	1027	414	214	399
llTH Chaffee Custer Fremont Park	81 8 57 6	76 1 137 11	18 2 19 0	175 11 213 17	81 7 82 8	19 2 20 1	75 2 111 8
TOTAL	152	225	39	416	178	42	196

-98-

TABLE XXV. (Continued)

.

7

DISTRICT AND COUNTY	PENDING 7-1-77	NEW FILINGS	Post Judgment Actions	TOTAL CASELOAD	TERMS.	POST JUDGMENT TERMS •	PENDING 6-30-78
12TH Alamosa Conejos Costilla Mineral Rio Grande Saguache	30 19 21 1 34 6	45 11 6 2 34 16	23 8 1 0 10 2	98 38 28 3 78 24	48 12 9 0 15 11	24 6 1 0 8 3	26 20 18 3 55 10
TOTAL	111	114	44	269	95	42	132
13TH Kit Carson Logan Morgan Phillips Sedgwick Washington Yuma	24 39 90 9 6 9 8	23 43 116 10 3 9 3	0 1 22 0 1 8 0	47 83 228 19 10 26 11	18 28 97 6 1 9 1	0 4 32 4 2 10 1	29 51 99 7 7 9
TOTAL	185	207	32	424	160	53	211
l4TH Grand Moffat Routt	26 55 38	64 40 55	7 7 6	97 102 99	58 41 55	6 10 7	33 51 37
TOTAL	119	159	20	298	154	23	121
15TH Baca Cheyenne Kiowa Prowers	36 4 4 35	24 12 4 65	41 0 0 21	101 16 8 121	27 3 4 48	7 0 0 19	67 13 4 54
TOTAL	79	105	62	246	82	26	138
l6TH Bent Crowley Otero TOTAL	23 10 78 111	14 3 115 132	3 0 32 35	40 13 225 278	15 7 118 140	6 1 34 41	19 5 73 97
101.111 17TH				2.0	140	- 1	21
Adams	511	612	227	1350	555	288	507
18TH Arapahoe Douglas Elbert Lincoln	794 49 6 20	1038 71 8 15	38 8 4 9	1870 128 18 44	527 55 7 17	344 18 3 9	999 55 8 18
TOTAL	869	1132	59	2060	606	374	1080
19TH Weld	673	679	104	1456	461	215	780
20TH Boulder	490	380	101	971	327	12/	517
21ST Mesa	129	245	148	522	180	143	199
22ND Dolores Montezuma	0 23	1 30	0 1	1 54	1 32	0 9	0 13
TOTAL	23	31	l	55	33	9	13
STATE TOTAL	12415	11404	3621	27440	9296	6541	11603

-99-

TABLE XXVI. TOTAL CASEFLOW^a IN THE DISTRICT COURTS BY DISTRICT AND COUNTY - FY 1977-78

DISTRICT AND COUNTY	PENDING 7-1-77	NEW FILINGS	POST JUDGMENT ACTIONS	TOTAL CASELOAD	TERMINA''IONS	POST JUDGMENT TERMINATIONS	PENDING 6-30-78
lST Gilpin Jefferson	88 6585	90 9223	12 2318	190 18726	05 8076	11 2874	94 7776
T ATC T	6673	J 93.3	2330	18916	8161	2885	7870
2ND Denver District Denver Superior Denver Juvenile Denver Probate	2175	15896 2065 3794 2087	5907 587 1085 711	39039 4827 9112 11310	13363 1784 2725 2098	7925 497 792 481	17751 2546 5595 8731
3RD Huerfano Las Animas	$\begin{array}{c} 216 \\ 1093 \end{array}$	239 567	47 116	502 1776	204 510	29 102	269 1164
TOTAL	1309	906	163	2278	714	131	1433
4TH El Paso Teller	8635 207	14715 222	2904 34	23254 463	10593 217	3267 52	9394 194
TOTAL	8842	11937	2938	23717	10810	3319	9588
5TH Clear Cteek Eagle Lake Summit	267 552 227 448	242 472 401 080	30 84 62 62	539 1108 690 890	233 475 368 271	47 182 100 56	259 451 222 563
TOTAL	1494	1495	238	3227	1347	385	1495
6TH Archuleta La Plata San Juan	134 697 30	170 991 50	18 299 2	322 1987 82	108 947 47	10 276 3	204 764 32
TOTAL	861	1211	319	2391	1102	289	1000
7TH Delta Gunnison Hinsdale Montroso Ouray San Miguel	381 220 22 501 62 163	516 219 23 735 75 129	62 8 14 101 3 18	959 438 59 1337 140 315	452 197 20 600 66 96	62 19 12 145 9 12	• 445 222 27 592 65 207
TOTAL	1.354	1688	206	3248	1431	259	1558
8TH Jackson Larimer	49 2811	54 3399	0 855	103 7065	37 2816	12 1073	54 3176
TOTAL	2860	3453	855	7168	2853	1085	3230
9TH Garfield Pitkin Rio Blanco	765 724 150	647 505 171	113 6 15	1525 1235 336	484 13 149	91 1 15	950 1221 172
TOTAL	1639	1323	134	3096	646	107	2343
10TH Pueblo	3189	4370	1590	9149	4065	1844	3240
llTH Chaffee Custer Fremont Park	447 46 631 100	523 36 1227 135	71 4 196 9	1041 86 2054 244	479 41 1108 85	69 4 121 13	493 41 825 146
TOTAL	1224	1921	280	3425	1713	207	1505

.

^aIncludes all district courts and Denver Juvenile, Denver Superior, and Denver Probate. Water cases not included.

TABLE XXVI. (Continued)

,

.

DISTRICT AND COUNTY	PENDING 7-1-77	NEW FILINGS	POST JUDGMENT ACTIONS	TOTAL CASELOAD	TERMINATIONS	POST JUDGMENT TERMINATIONS	PENDING 6-30-78
12TH Alamosa	340	537	138	1015	520	145	340
Conejos	171	166	38	375	182	37	156
Costilla	79	77	3	159	58	4	97
Mineral	18	20	0	38	19	1	18
Rio Granda	294	419	97	810	313	83	414
Saguache	209	124	29	362	1.73	47	142
TOTAL	1111	1343	305	2759	1275	317	1167
13TH Kit Carson	179	160	11	350	158	12	180
Logan	411	570	79	1060	513	68	479
Morgan	545	803	122	1470	777	155	538
Phillips	121	135		264	114	105 6	144
Sedgwick	86	52	6	144	38	10	96
Washington	238	149	25	412	193	48	171
Yuma	255	247	21	623	164	26	433
TOTAL	1935	2116	272	4323	1957	325	2041
l4TH							
Grand	211	315	24	550	290	14	246
Moffat	446	451	67	964	428	113	423
Routt	481	460	26	967	503	24	440
TOTAL	1138	1226	117	2481	1221	151	1109
15TH							
Baca	433	172	112	717	180	34	503
Cheyenne	64	77	1 0	142	45	2	95
Kiowa	76	44	93	120 1021	32	4 73	84
Prowers	397	531		1021	433		515
TOTAL	970	824	206	2000	690	113	1197
16TH	224	195	17	436	204	72	160
Bent	67	84	5	156	83	7	66
Crowley Otero	560	727	124	1411	701	120	590
TOTAL	851	1006	146	2003	988	199	816
17TH							
Adams	5149	7444	2678	15271	6530	3118	5623
18 TH							
Arapahoe	5411	7741	200	15152	6673	2667	5812
Douglas	397	518	91	1006	450	121	435
Elbert	131	120	63	314	123	71	120
Lincoln	113	128	23	264	137	24	103
TOTAL	6052	8507	2177	16736	7383	2883	6470
19TH	2004		403	7050	9496		2055
Weld	3204	3367	481	7052	2426	771	3855
20TH							
Boulder	4794	4759	1009	10562	4120	1027	5415
21ST	1900	2782	1434	6116	2525	1522	2069
Mesa	T200	6106	1494	0110	4343	1344	2003
22ND			-		*		
Dolores	36	46	2	84	39	7	38
Montezuma	305	528	39	872	505	81	286
TOTAL	341	574	41	956	544	88	324
STATE TOTAL	89046	95907	26209	211162	82471	30720	97971

-101-

TABLE XXVII. DOMESTIC RELATIONS FILINGS BY TYPE OF CASE - FY 1977-78*

35

-

DISTRICT AND COUNTY	DISSOLUTION OF MARRIAGEL	LEGAL SEPARA- TION ²	INVALIDITY OF MARRIAGE ³	CHILD CUSTODY ⁴	RECIPROCAL INTER-STATE	NON-SUPPORT ⁵ INTRA-STATE	MISC.6	TOTAL
1ST Gilpin Jefferson	6 3056	0 69	0 19	0 30	4 635	2 59	0 20	12 3888
TOTAL	3062	69	19	30	639	61	20	3900
2ND Denver	4688	100	28	8	1357	54	35	6270
3RD Huerfano Las Animas	27 84	0 1	0 1	1	8 29	5 10	0 2	41 128
TOTAL	111	1	l	2	37	15	2	1.69
4TH El Paso Teller	2821 25	93 1	15 0	35 0	1080 19	68 1	25 0	4137 46
TOTAL	2846	94	15	35	1099	69	25	4183
5TH Clear Creek Eagle Lake Summit	44 80 88 83	0 0 0 1	0 0 2 0	ບ 0 0 1	23 31 28 14	3 10 5 2	1 0 6 0	71 121 129 101
TOTAL	295	1	2	l	96	20	7	422
6TH Archuleta La Plata San Juan	31 231 11	1 7 0	0 0 0	0 8 0	8 66 3	3 21 3	0 1 1	43 334 18
TOTAL	273	8	0	8	77	27	2	395
7TH Delta Gunnison Hinsdale Montrose Ouray San Miguel	146 49 1 197 9 20	4 0 0 1 0		9 0 1 0 0	44 11 3 93 3 9	18 4 1 24 4 5	1 0 0 1 0 0	222 64 5 316 17 35
TOTAL	422	5	l	10	163	56	2	659
8TH Jackson Larimer	14 966	1 9	0 1	0 5	3 207	0 43	0 11	18 1242
TOTAL	980	10	l	5	210	43	11	1260
9TH Garfield Pitkin Rio Blanco	180 129 43	1 1 0	0 0 3	0 0 0	58 33 6	19 2 4	7 0 0	265 165 56
TOTAL	352	2	3	0	97	25	7	486
10TH Pueblo	983	10	5	7	215	34	0	1254
llTH Chaffee Custer Fremont Park	135 3 267 15	0 0 0	1 0 0 0	3 0 1 0	37 0 80 0	24 2 34 0	6 0 0	200 5 382 15
TOTAL	420	0	1	4	117	60	0	602

*See page 117 for footnotes.

-102-

.

TABLE XXVII. (Continued)

,

N. Co

DISTRICT AND COUNTY	DISSOLUTION OF MARRIAGEL	legal Separa- Tion ²	INVALIDITY OF MARRIAGE ³	CHILD CUSTODY ⁴	RECIPROCAL INTER-STATE	NON-SUPPORT 5 INTRA-STATE	MISC.6	TOTAL
12TH Alamosa Conejos Costilla Mineral Rio Grande Saguache	183 14 2 4 47 10	1 0 0 0 0 0	1 0 0 0 0 0	3 0 0 1 0	16 5 8 0 46 14	6 3 5 0 6 3	0 1 0 3 0	210 23 15 4 103 27
TOTAL	260	1	l	4	89	23	4	382
13TH Kit Carson Logan Morgan Phillips Sedgwick Washington Yuma	28 112 160 32 15 27 38	0 4 3 0 0 0 0	0 3 1 0 2 1	2 0 0 0 0	9 55 66 10 1 2 7	2 17 16 3 9 0 5	0 0 0 0 7	41 192 246 45 19 31 58
TOTAL	412	7	7	3	150	46	7	632
14TH Grand Moffat Routt	50 90 110	0 0 2	0 1 0	1 2 0	18 52 18	9 14 5	1 4 4	79 163 139
TOTAL	250	2	l	3	88	28	9	381
15TH Baca Cheyenne Kiowa Prowers	31 12 4 114	0 1 0 2	0 0 0 0	0 0 0	4 1 23	1 0 0 3	0 0 0	36 14 5 142
TOTAL	161	3	0	ວ	29	4	0	197
l6TH Bent Crowley Otero	20 12 174	0 0 4	0 0 2	1 0 2	7 6 38	3 0 12	0 0 2	31 18 234
TOTAL	206	4	2	3	51	15	2	283
17TH Adams	1996	21	11	19	631	40	37	2755
18TH Arapahoe Douglas Elbert Lincoln	2364 84 11 31	97 3 0 1	16 0 0 0	17 0 0 0	471 17 8 8	25 5 2 6	12 0 2 0	3002 109 23 46
TOTAL	2490	101	16	17	504	38	14	3180
19TH Weld	751	11	7	9	136	30	6	950
20TH Boulder	1604	38	13	15	252	28	104	2054
21ST Mesa	735	5	. 3	6	207	67	3	1026
22ND Dolores Montezuma	14 160	0 0	0 2	0 5	4 37	1 13	1 0	20 217
TOTAL	174	0	2	5	41	14	ı	237
STATE TOTAL	23471	493	139	194	6285	797	298	31677
PERCENT DISTRIBUTION OF TOTAL	74.1	1.6	.4	, 6	19.9	2.5	. 9	100.0

TABLE XXVIII. CIVIL CASE FILING BY TYPE OF CASE - FY 1977-78*

, e ¹

Ì

. . .

- (

,

			IGENCE	-						
DISTRICT & COUNTY	-PERSONAL MOTOR VEHICLE1	INJURY- OTHER	PROPERTY DAMAGE	WRONGFUL DEATH	REAL AND PERSONAL PROPERTY ²	ADMIN. REVIEW AND LOCAL GOVT.3	MONEY DEMANDS	COUNTY COURT APPEALS	MISC.4	TOTAL ⁵
lST Gilpin Jefferson	0 155	0 95	0 55	0 11	14 349	1 90	10 1324	0 17	8 296	33 2392
TOTAL	155	95	55	11	363	91	1334	17	304	2425
2ND District Superior	560 3	389 6	179 139	31 0	1198 24	190 11	3720 1706	0 0	1021 91	7288 1980
TOTAL	563	395	318	31	1222	201	5426	0	1112	9268
3RD Huerfano Las Animas	1 0	0 3	2 1	0 0	28 27	0 1	15 38	1 0	13 22	60 92
total	1	3	3	0	55	l	53	l	35	152
4TH El Paso Teller	132 0	97 0	63 2	9 0	542 46	25 0	1225 34	18 0	263 12	2374 94
TOTAL	132	97	65	9	588	25	1259	18	275	2468
5TH Clear Creek Eagle Lake Summit	0 2 0 7	1 10 6 5	1 1 3 5	0 2 2 0	26 60 41 42	5 3 2 9	35 107 30 88	0 3 0 1	13 42 7 33	81 230 91 190
TOTAL	9	22	10	4	169	19	260	4	95	592
6TH Archuleta La Plata San Juan	1 2 0	0 4 1	0 6 0	0 1 0	49 138 19	2 4 0	18 96 3	0 1 0	8 47 3	78 299 26
TOTAL	3	5	6	l	206	6	117	1	58	403
7TH Delta Gunnison Hinsdale Montrose Ouray San Miguel	1 C O O O	1 0 3 0 1	5 2 0 2 0 0	0 0 0 0 0 0	35 9 5 26 11 37	0 0 1 11 0 1	45 58 2 129 11 30	0 1 0 1 1 0	12 17 2 19 4 12	99 88 10 191 27 81
TOTAL	3	5	9	0	123	13	275	3	66	496
8TH Jackson Larimer	0 49	0 34	0 20	0 3	4 143	0 54	7 532	0 6	0 136	11 977
TOTAL	49	34	20	3	147	54	539	6	136	988
9TH Garfield Pitkin Rio Blanco	2 10 0	3 8 1	9 1 0	0 3 0	45 39 28	3 3 1	117 128 15	2 3 0	32 53 10	213 248 55
TOTAL	12	12	10	3	112	7	260	5	95	516
10TH Pueblo	76	51	32	9	158	12	442	6	68	854
llTH Chaffee Custer Fremont Park	3 0 5 0	2 0 12 1	2 0 1 1	1 0 7 0	37 12 80 53	1 0 49 1	31 4 107 22	0 0 1 0	29 1 118 10	106 17 380 88
TOTAL	8	15	4	8	182	51	164	l	158	591
* See page 1	18 for for	tnotes								

* See page 118 for footnotes.

TABLE XXVIII. (Continued)

9.0

Ì

		NEGL	IGENCE							
DISTRICT & COUNTY	-PERSONAL MOTOR VEHICLE1	INJURY- OTHER	PROPERTY DAMAGE	WRONGFUL DEATH	REAL AND PERSONAL PROPERTY ²	ADMIN. REVIEW AND LOCAL GOVT. ³	MONEY DEMANDS	COUNTY COURT APPEALS	MISC.4	TOTAL ⁵
1.2TH										
Alamosa	5	0	3	0	46	3	61	0	20	138
Conejos	1	l	2	0	19	Ō	23	ĭ	ĩğ	56
Costilla	0	0	0	0	13	0	7	0	5	25
Mineral	0	1	0	0	3	0	2	0	2	8
Rio Grande Saguache	0	3 0	4 1	0 1	23 11	59	0	0	20	109
Sayuacite	-	-				1	7	0	7	28
T DTAL	6	5	10	1	115	63	100	1	63	364
Kit Carson	1	1	2	0	6	2	24	0	6	42
Logan	4	1	4	2	21	ō	92	ĩ	17	142
Morgan	9	5	5	1	20	12	111	2	24	189
Phillips	2	1	1	0	9	0	18	0	6	37
Sedgwick	0	1	1	0	1	0	5	0	4	12
Washington	0 1	0 1	2 1	0 2	10	0	12	0	13	37
Yuma					18	0	48	0	39	110
TOTAL	17	10	16	5	85	14	310	3	109	569
14TH Grand	5	4	3	0	27	0	50	1	24	114
Moffat	ĩ	Ö	õ	õ	26	8	72	0	24 11	114
Routt	5	1	ì	õ	50	2	77	3	31	170
TOTAL	11	5	4	0	103	10	199	4	66	402
15TH	_	_	_							
Baca	3	1	3	0	18	1	24	0	9	59
Cheyenne	0 0	0	ე 0	1	11	0	5	0	3	20
Kiowa Prowers	0	. 0 6	3	0 1	4 29	0 3	4	0	0	8
Plowels	Ū	U	5	T	49	3	91	0	15	148
TOTAL	3	7	6	2	62	4	124	0	27	235
l6TH Bent	1	0	1	0	0	0			•	
Crowley	0	Ö	0 0	0	9 0	0	11	0	1	23
Otero	6	5	3	0	24	3	5 51	0 0	0 13	5 105
	-								23	
TOTAL	7	5	4	0	33	3	67	0	14	133
17TH										
Adams	141	93	53	12	232	0	841	8	609	1989
18TH										
Arapahoe	159	88	66	9	307	3	904	9	372	1917
Douglas	2	6	2	0	62	9	52	2	46	181
Elbert	2 1	0	0 0	0	24	0	7	0	7	40
Lincoln	T	0	U	0	5	0	8	0	3	17
TOTAL	164	94	68	9	398	12	971	11	428	2155
19TH Weld	30	20	31	2	106	15	318	3	136	661
20TH										
Boulder	98	67	57	5	233	68	697	18	208	1451
21ST										
Mesa	7	28	19	0	144	15	340	4	72	629
22ND			•	•	-	-				
Dolores	0	0	0	0	6	õ	3	1	1	11
Montezuma	0	1	3	0	91	1	48	0	27	171
TOTAL	0	1	3	0	97	1	51	7	28	182
STATE TOTAL	1494	1069	803	115	4933	685	14147	115	4162	27523
PERCENT DISTRIBUTIO	N	• •					_			
OF TOTAL	5.5	3.9	2.9	.4	17.9	2.5	51.4	.4	15.1	100.0

TABLE XXIX. PROBATE FILINGS BY TYPE OF CASE - FY 1977-78*

j.

¥.

DISTRICT AND COUNTY I	NTESTATES	TESTATES	GUARDIANSHIPSl	CONSERVATORSHIPS	SMALL ESTATES	MISC.2	TOTAL
lst		_					
Gilpin Jefferson	2 109	1 283	0 39	0 117	0 14	2 7	5 569
TOTAL	111	284	39	117	14	9	574
2ND Denver Probate	298	901	59	135	14	279	1686
3RD Huerfano	8	14	0	3	0	3	28
Las Animas	16	25	4	2	0	2	49
TOTAL	24	39	4	5	ο	5	77
4TH El Paso	95	327	33	1.06	25	. 36	622
Teller	4	7	0	1	4	1	17
TOTAL	99	334	33	107	29	37	639
5TH Clear Creek	5	5	1	0	l	3	15
Eagle	8	15	0	2	0	2	27
Lake Summit	3 4	5 4	0 2	0 1	11 0	12 2	31 13
TOTAL	20	29	3	3	12	19	86
6TH Archuleta	1	б	0	0	•		0
La Plata	23	27	1	0 4	0 9	1 7	8 71
San Juan	3	0	0	0	0	1	4
TOTAL	27	33	l	4	9	9	83
7TH Delta	18	25	4	11	0	14	70
Gunnison	12	9	1	l	1	6	72 30
Hinsdale Montrose	0 25	3 30	0 9	0 7	0 0	0 6	3 77
Ouray	1	7	0	0	0	0	8
San Miguel	2	2	1	l	0	1	7
TOTAL	58	76	15	20	1	27	197
8TH Jackson	1	9	•		_	_	
Larimer	43	142	0 2	0 25	0 0	0 1	10 213
TOTAL	44	151	2	25	0	1	223
9тн	10		-				
Garfield Pitkin	18 2	29 16	3 0	5 1	1 2	3 3	59
Rio Blanco	7	13	Ő	2	Õ	1	24 23
TOTAL	27	58	3	8	3	7	106
10TH Pueblo	87	159	55	60	6	8	375
llTH Chaffer				_			
Chaffee Custer	13 2	25 5	6 0	5 1	0	7 2	56 10
Fremont	17	50	4	5	Ō	5	81
Park	5	11	0	2	0	1	19
TOTAL	37	91	10	13	0	15	166

*See page 118 for footnotes.

TABLE XXIX. (Continued)

Ì

R

DISTRICT AND COUNTY	INTESTATES	TESTATES	GUARDIANSHIPSl	CONSERVATORSHIPS	SMALL ESTATES	MISC. ²	TOTAL
l2TH Alamosa Conejos Costilla Mineral Rio Grande Saguache	6 5 7 0 10 6	19 4 3 2 15 7	2 1 2 0 2 0	6 2 1 1 2	0 19 0 0 0 0	2 1 2 0 5 2	35 32 15 3 33 17
TOTAL	34	50	7	13	19	12	135
l3TH Kit Carson Logan Morgan Phillips Sedgwick Washington Yuma	12 22 15 12 4 11 20	18 43 42 13 6 21 17	0 9 1 0 1 2	0 4 7 3 1 0 1	1 1 0 0 0 0	3 3 5 6 2 7	34 73 79 35 13 35 47
TOTAL	96	160	13	16	3	28	316
14TH Grand Moffat Routt	6 12 5	7 25 18	0 0 3	1 4 4	0 1 0	1 5 3	15 47 33
TOTAL	23	50	3	9	l	9	95
15TH Baca Cheyenne Kiowa Prowers	13 9 12 17	20 10 12 29	1 0 1 6	0 0 2 4	0 0 0 0	0 3 0 1	34 22 27 57
TOTAL	51	71	8	6	0	4	140
l6TH Bent Crowley Otero	9 4 23	10 6 36	1 0 5	4 0 11	0 0 0	5 7 5	29 17 80
TOTAL	36	52	6	15	0	17	126
17TH Adams	58	108	21	40	33	0	260
18TH Arapahoe Douglas Elbert Lincoln	65 5 3 3	186 13 7 23	10 3 4 1	67 2 0 4	15 10 1 6	8 1 0 0	351 34 15 37
TOTAL	76	229	18	73	32	9	437
19TH Weld	45	138	8	26	34	21	272
20TH Boulder	39	154	14	49	46	17	319
21ST Mesa	59	97	6	22	1	1	186
22ND Dolores Montezuma	7 22	5 26	0 2	0 5	0 2	0 3	12 60
TOTAL	29	31	2	5	2	3	72
STATE TOTAL	1378	3295	330	771	259	537	6570
PERCENT DISTRIBUTION OF TOTAL	N 21.0	50,2	5.0	11.7	3.9	8.2	100.0

TABLE XXX. JUVENILE CASE FILINGS BY TYPE OF CASE 1 - Fy 1977-78 *

.

DISTRICT AND COUNTY	DELIN- QUENCY PETITIONS	CHINS PETI- TIONS ²	DEPENDENCY, NEGLECT PETITIONS ³	RELINQUISH- MENTS	ADOPTIONS	PATERNITY & SUPPORT ⁴	MISC.5	TOTAL
lST Gilpin Jefferson	23 1261	1 93	5 95	0 4 4	1 242	0 186	0 62	30 1983
TOTAL	1284	94	100	44	243	186	62	2013
2ND Denver Juveni	le 1140.	57	479	164	295	1659	0	3794
3RD Huerfano Las Animas	22 62	3 13	4 21	0 1	1 17	27 39	2 4	59 157
TOTAL	84	16	25	1	18	66	6	216
4TH El Paso Teller	534 0	125 2	466 17	81 0	292 4	311 1	16 1	1825 25
TOTAL	534	127	483	81	296	312	17	1850
5TH Clear Creek Eagle Lake Summit	1.0 24 32 16	1 1 16 6	5 8 12 1	0 1 0 1	7 9 5 7	2 1 8 0	1 3 12 5	26 47 85 36
TOTAL	82	24	26	2	28	11	21	194
6TH Archuleta La Plata San Juan	2 29 0	2 6 0	2 8 2	0 5 0	0 23 0	6 29 0	1 0 0	13 100 2
TOTAL	31	8	12	5	23	35	l	115
7TH Delta Gunnison Hinsdale Montrose Ouray San Miguel	18 3 0 27 1 0	9 0 12 4 0	0 1 0 11 6 2	1 3 0 5 0 0	18 9 0 17 0 1	26 0 12 0 0	3 1 0 4 0 0	75 17 0 88 11 3
TOTAL	49	25	20	9	45	38	8	194
8TH Jackson Larimer	0 104	0 24	4 26	0 9	2 73	0 51	1 8	7 295
TOTAL	104	24	30	9	75	51	9	302
9TH Garfield Pitkin Rio Blanco	15 16 4	0 0 0	5 0 0	2 0 3	22 2 7	1 0 0	7 0 2	52 18 16
TOTAL	35	0	5	5	31	1	9	86
10TH Pueblo	439	97	121	28	76	326	35	1122
llTH Chaffee Custer Fremont Park	38 1 72 1	2 0 44 0	8 0 27 0	3 0 2 0	6 1 11 1	16 0 49 0	5 1 29 0	78 3 234 2
TOTAL	112	46	35	5	19	65	35	317
*500 0000 110	for forback	~ ~						

*See page 118 for footnotes.

TABLE XXX. (Continued)

1

DISTRICT AND COUNTY	delin- Quency Petitions	CHINS PETI - TIONS ²	DEPENDENCY, NEGLECT PETITIONS ³	REI, INQUISH- MENTS	ADOPTIONS	PATERNITY & SUPPORT ⁴	MISC.5	TOTAL
l2TH Alamosa Conejos Costilla Mineral Rio Grande Saguache	10 10 0 1 50 8	7 6 3 0 8 0	9 2 0 0 6 0	6 2 0 0 2 L	12 2 0 2 1 2	31 13 7 0 46 21	14 2 1 0 13 0	89 37 11 3 126 32
TOTAL	79	24	17	11	19	118	30	298
l3TH Kit Carson Logan Morgan Phillips Sedgwick Washington Yuma	1 30 40 0 0 1 0	0 7 0 0 0 0 0	3 33 40 2 1 11 13	0 5 1 0 3	11 13 15 4 2 8 6	2 20 51 0 0 15 5	1 3 8 0 1 1 1	18 111 160 7 4 36 28
TOTAL	72	7	103	15	59	<u>93</u>	15	364
l4TH Grand Moffat Routt	30 12 33	3 6 1	2 7 11	0 1 3	5 14 8	1 6 5	1 27 1	42 73 62
TOTAL	75	10	20	4	27	12	29	177
l5TH Baca Cheyenne Kiowa Prowers	2 0 0 29	0 2 0 3	0 0 0 30	1 4 0 2	5 0 0 14	0 0 0 20	0 0 7	8 6 0 105
TOTAL	31	5	30	7	19	20	7	119
l6TH Bent Crowley Otero	7 26 77	0 2 5	6 4 13	0 0 2	7 1 15	15 6 47	0 0 7	35 39 166
TOTAL	110	7	23	2	23	68	7	240
17TH Adams	584	103	354	12	237	437	31	1758
18TH Arapahoe Douglas Elbert Lincoln	466 68 13 5	107 6 0 1	91 2 1 0	38 2 0 0	171 15 7 3	218 11 3 2	231 16 6 1	⊥322 120 30 12
TOTAL	552	114	94	40	196	234	254	1484
19TH Weld	310	32	92	12	105 '	224	0	775
20TH Boulder	226	37	60	15	116	4	1	459
21ST Mesa	318	65	61	13	77	76	15	625
22ND Dolores Montezuma	1 19	0 2	0 1	0 1	1 11	0 10	0 2	2 46
TOTAL	20	2	l	1	. 12	10	2	48
STATE TOTAL	6271	924	2191	485	2039	4046	594	16550
PERCENT DISTRIBUTION OF TOTAL	37.9	5.6	13.2	2.9	12.3	24.5	3.6	100.0

TABLE XXXI. MENTAL HEALTH FILINGS BY TYPE OF CASE - FY 1977-78*

,

DISTRICT	MENTAL	ILLNESS- SHORT	LONG	DEVELOPMENTALLY DISABLED	ALCOHOLISM		
AND COUNTY	EVALUATION	SHORT TERM ²	LONG TERM ³	ADMISSIONS ⁴	ALCOHOLISM COMMITMENTS ⁵	MISC.6	TOTAL
lST Gilpin Jefferson	0 34	0 72	0	0 16	0 9	0	0 134
TOTAL	34	72	0	16	9	3	134
2ND Denver Probate	1.17	252	1	0	25	6	401
3RD Huerfano Las Animas	12 37	0 4	1 0	0 0	0 1	0 7	13 49
TOTAL	49	4	1	0	1	7	62
4TH El Paso Teller	371 0	2 , 0	1 0	0 0	94 0	3 0	471 0
TOTAL	371	2	l	0	94	3	471
5TH Clear Creek Eagle Lake Summit	0 0 9 0	0 7 4 4	0 0 0 0	0 0 0 0	0	0 0 0 0	0 7 13 4
TOTAL	9	15	0	0	0	0	24
6TH Archuleta La Plata San Juan	0 13 0	0 5 0	0 0 0	0 0 0	2 3 0	0 0 0	2 21 0
TOTAL	13	5		0	5	0	23
7TH Delta Gunnison Hinsdale Montrose Ouray San Miguel	5 0 2 0 0	4 7 0 17 0 0	0 224 0 0 0 0 0	0 0 0 0 0 0	2 0 1 0 0	2 0 0 0 0 0	1.3 7 0 20 0 0
TOTAL	7	28	0	0	3	2	40
8TH Jackson Larimer	0 7	0 24	0 0	0 0	0 4	0 3	0 38
TOTAL	7	24	0	0	4	3	38
9TH Garfield Pitkin Rio Blanco	0 0 0	5 1 1	0 0 0	0 0 0	1 0 3	0 0 0	6 1 4
TOTAL	0	7	0	0	4	0	11
lOTH Pueblo	105	185	21	1	44	3	359
llTH Chaffee Custer Fremont Park	1 0 1 0	5 0 12 0	0 0 0 0	0 0 0 0	1 0 0 0	0 0 0 0	7 0 13 0
TOTAL	2	17	0	0	1	0	20

*See page 118 for footnotes.

-110-

TABLE XXXI. (Continued)

DISTRICT	MENTAL	ILLNESS- SHORT TERM ²	LONG	DEVELOPMENTALLY	ALCOHOLISM	6	
AND COUNTY	EVALUATION	TERM ²	TERM ³	ADMISSIONS ⁴	COMMITMENTS ⁵	MISC.6	TOTAL
l2TH Alamosa Conejos Costilla Mineral Rio Grande Saguache	0 2 1 0 6 0	15 4 0 6 4	0 0 0 0 0 0	0 0 0 0 0 0	5 1 0 1 0	0 0 0 1 0	20 7 5 0 14 4
TOTAL	9	33	0	0	7	1	50
13TH Kit Carson Logan Morgan Phillips Sedgwick Washington Yuma	0 9 1 1 1 0	2 7 3 0 0 0 1	0 0 0 0 0 0	0 0 0 0 0 0 0 0	0 0 1 0 0 0 0 0	0 2 0 0 0 0 0	2 9 13 1 1 1
TOTAL	12	13	0	0	1	2	28
l4TH Grand Moffat Routt	1 4 1	0 3 0	0 1 0	0 0 0	0 2 0	0 0 0	1 10 1
LATOT	6	3	1	0	2	0	12
15TH Baca Cheyenne Kiowa Prowers	11 0 0 0	0 3 0 12	0 0 0	0 0 0 0	0 0 0 2	0 0 0 0	11 3 0 14
TOTAL	11	15	0	0	2	0	28
l6TH Bent Crowley Otero	11 0 3	46 2 23	1. 0 0	0 0 0	3 0 1	2 0 0	63 2 27
TOTAL	14	71	1.	0	4	2	92
17TH Adams	22	34	0	0	12	2	70
18TH Arapahoe Douglas Elbert Lincoln	94 0 0 0	13 2 4 0	0 0 0 0	0 0 0 0	3 1 0 1	1 0 0 0	111 3 4 1
TOTAL	94	19	0	0	5	1	119
19TH Weld	0	30	0	0	0	0	30
20TH Boulder	21	71	0	0	4	0	96
21ST Mesa	11	41	6	0	13	0	71
22ND Dolores Montezuma	0 3	0 1	0 0	0 0	0 0	0 0	0 4
TOTAL	3	1	0	0	0	0	4
STATE TOTAL	917	942	32	17	240	35	2183
PERCENT DISTRIBUTION OF TOTAL	42.0	43.1	1.5	. 8	11.0	1.6	100.0

.

j.

.

TABLE XXXII. CRIMINAL OFFENSE FILINGS BY TYPE OF OFFENSE - FY 1977-78*

ľ

DISTRICT AND COUNTY	OFFENSES AGAINST THE PERSON ¹	OFFENSES AGAINST PROPERTY2	OFFENSES INVOLVING FRAUD ³	OFFENSES INVOLVING GOVERNMENTAL OPERATIONS ⁴	DRUG AND NARCOTIC OFFENSES	MISC. ⁵ OFFENSES	TOTAL OFFENSE FILINGS
lST Gilpin Jefferson	6 109	2 462	0 39	0 20	0 71	1 107	9 808
TOTAL	115	464	39	20	71.	108	817
2ND Denver Dist.	289	1282	180	4	236	174	2165
3RD Huerfano Las Animas	8 33	14 29	5 7	6 3	0 4	3 12	36 88
TOTAL	41	43	12	9	4	15	124
4TH El Paso Teller	500 0	1109 28	211 3	30 2	126 0	220 3	2196 36
TOTAL	500	1137	· 214	32	126	223	2232
5TH Clear Creek Eagle Lake Summit	3 7 12 9	19 25 23 11	5 2 2 1	2 1 0 0	6 2 3 1	10 1 5 3	45 38 45 25
TOTAL	31	78	10	3	12	19	153
6TH Archuleta La Plata San Juan	4 30 0	14 70 0	3 15 0	1 4 0	0 11 0	4 25 0	26 155 0
TOTAL	34	84	18	5	11	29	181
7TH Delta Gunnison Hinsdale Montrose Ouray San Miguel	7 0 4 6 7 0	20 2 0 23 0 1	2 1 0 2 0 0	2 0 4 1 0	0 0 1 0 1	3 0 1 4 3 0	34 3 5 40 11 2
TOTAL	24	46	5	7	2	11	95
8TH Jackson Larimer	0 105	2 318	1 66	3 19	0 39	2 64	8 611
TOTAL	105	320	67	22	39	66	619
9TH Garfield Pitkin Rio Blanco	7 2 3	20 16 5	6 10 2	5 1 2	3 3 0	0 7 1	41 39 13
TOTAL	12	41	18	8	6	8	93
10TH Pueblo	54	202	35	17	13	69	390
llTH Chaffee Custer Fremont Park	7 0 24 2	17 1 28 1	8 0 11 0	14 0 32 0	7 0 16 1	12 0 17 3	65 1 128 7
TOTAL	33	47	19	46	24	32	201

*See page 119 for footnotes.

٠

:

-112-

Z

DISTRICT AND COUNTY	OFFENSES AGAINST THE PERSONL	OFFENSES AGAINST PROPERTY ²	OFFENSES INVOLVING FRAUD ³	OFFENSES INVOLVING GOVERNMENTAL OPERATIONS ⁴	DRUG AND NARCOTIC OFFENSES	MISC. ⁵ OFFENSES	TOTAL OFFENSE FILINGS
l2TH Alamosa Conejos Costilla Mineral Rio Grande Saguache	6 2 1 1 2	19 6 4 1 21 8	2 0 0 1 2	9 0 0 1 1	0 0 0 0 0	8 0 1 0 4 2	44 8 6 28 15
TOTAL	13	59	5	11	0	15	103
l3TH Kit Carson Logan Morgan Phillips Sedgwick Washington Yuma	4 12 1 2 0 0	15 23 58 8 0 6 0	2 5 0 0 0 0	2 0 2 0 0 0 0	0 3 0 0 0 0	0 9 0 0 0 0	23 40 89 2 6 0
TOTAL	23	110	8	4	6	18	169
14TH Grand Moffat Routt	9 6 11	31 16 17	1 0 1	1 1 2	3 1 4	16 4 11	61 28 46
TOTAL	26	64	2	4	8	31	135
15TH Baca Cheyenne Kiowa Prowers	3 2 1 11	17 3 2 30	2 3 1 7	0 2 0 2	0 0 0 6	0 1 0 2	22 11 4 58
TOTAL	17	52	13	4	6	3	95
l6TH Bent Crowley Otero	4 1 25	5 2 54	0 0 8	0 0 2	0 0 0	3 0 8	12 3 97
TOTAL	30	61	8	2	0	11	112
17TH Adams	81	281	13	8	46	142	571
18TH Arapahoe Douglas Elbert Lincoln	160 16 1 1	504 23 5 3	98 5 0 3	3 2 0 0	64 1 0 0	175 12 1 4	1004 59 7 11
TOTAL	178	535	106	5	65	192	1081
19TH Weld	143	330	27	20	54	84	658
20TH Boulder	78	204	18	4	18	26	348
21ST Mesa	36	125	19	12	19	20	231
22ND Dolores Montezuma	0 5	1 15	0 4	0 0	0 1	0 5	1 30
TOTAL	5	16	4	0	1	5	31
STATE TOTAL	1868	5581	840	247	767	1301	10604
PERCENT DISTRIBUTION OF TOTAL	17.6	52.6	7.9	2.3	7.3	12.3	100.0

TABLE XXXIII. OFFENSE AND NON-OFFENSE FILINGS PLUS TOTAL CRIMINAL FILINGS - FY 1977-78*

1

DISTRICT AND COUNTY	TOTAL OFFENSE FILINGS	MUNICIPAL AND COUNTY COURT APPEALS	OTHER NON- OFFENSE FILINGS ¹	TOTAL CRIMINAL FILINGS
lST Gilpin Jefferson	9 808	0 34	1 15	10 857
TOTAL	817	34	16	867
2ND Denver District Denver Superior	2165 0	0 84	173 1	2338 85
TOTAL	2165	84	174	2423
3RD Huerfano Las Animas	36 88	2 4	0 0	38 92
TOTAL	124	6	0	130
4TH El Paso Teller	2196 36	21 0	69 4	2286 40
TOTAL	2232	21	73	2326
5TH Clear Creek Eagle Lake Summit	45 38 45 25	4 1 5 4	0 1 2 7	49 40 52 36
TOTAL	153	14	10	177
6TH Archuleta La Plata San Juan	26 155 0	0 6 0	0 5 0	26 166 0
TOTAL	181	б	5	192
7TH Delta Gunnison Hinsdale Montrose Ouray San Miguel	34 3 5 40 11 2	1 0 0 1 1	0 0 3 0 0	35 4 5 43 12 3
TOTAL	95	4	3	102
8TH Jackson Larimer	8 611	0 23	0 0	8 634
TOTAL	619	23	0	642
9TH Garfield Pitkin Rio Blanco	41 39 13	7 4 4	4 6 0	52 49 17
TOTAL	93	15	10	118
10TH Pueblo	390	16	0	406
llTH Chaffee Custer Fremont Park	65 1 128 7	3 0 7 0	8 0 2 4	76 1 137 11
TOTAL	201	10	14	225

*See page 119 for footnotes.

E

DISTRICT AND COUNTY	TOTAL OFFENSE FILINGS	MUNICIPAL AND COUNTY COURT APPEALS	OTHER NON- OFFENSE FILINGS ¹	TOTAL CRIMINAL FILINGS
l2TH Alamosa Conejos Costilla Mineral Rio Grande Saguache	44 8 6 2 28 15	1 2 0 0 6 1	0 1 0 0 0 0	45 11 6 2 34 16
TOTAL	103	10	1	114
13TH Kit Carson Logan Morgan Phillips Sedgwick Washington Yuma	23 40 89 9 2 6 0	0 3 6 1 1 2 0	0 0 21 0 0 1 3	23 43 116 10 3 9 3
TOTAL	169	13	25	207
14TN Granô Moffat Routt	61 28 46	2 3 5	1 9 4	64 40 55
TOTAL	135	10	14	159
15TH Baca Cheyenne Kiowa Prowers	22 11 4 58	1 1 0 1	1 0 0 6	24 12 4 65
TOTAL	95	3	7	105
l6TH Bent Crowley Otero	12 3 97	0 0 4	2 0 14	14 3 115
TOTAL	112	4	16	132
17TH Adams	571	41	0	e 13
l8TH Arapahoe Douglas Elbert Lincoln	1004 59 7 11	26 10 0 1	8 2 1 3	1038 71 8 15
TOTAL	1081	37	14	1132
l9тн Weld	658	12	9	679
20TH Boulder	348	26	6	380
21ST Mesa	231	10	4	245
22ND Dolores Montezuma	1 30	0 0	0 0	1 30
TOTAL	31	0	0	31
STATE TOTAL	10604	399	401	11404
PERCENT DISTRIBUTION OF TOTAL	93.0	3.5	3.5	100.0

N. • 1 .0ľ 11

•

Footnotes for

THE DISTRICT COURTS

Page 79

¹Prior to FY 1975-76, Denver Probate Court had not been included in the automated data processing system. The court's entire caseload is included from FY 1975-76 on; this affects comparability with district court totals from previous years.

Water court figures are not included in these district court totals, but are compiled separately in the Water Court section of this report.

Table XIX. Average New Filings, Caseloads, and Terminations per Judge (and Referee) for FY 1977 and 1978

^aFigures do not include water cases or water referees. ^bPrior to FY 1977-78, terminations included both original termination orders and post judgment terminations. This year, post judgment terminations were excluded from both the FY 1976-77 and FY 1977-78 figures.

^CFractions represent judges appointed during the fiscal year. ^dIncludes only nine months of Denver Probate Court's post judgment actions due to data processing failure.

> Table XXVII. Domestic Relations Filings by Type of Case - FY 1977-78

¹Prior to January 1, 1972, known as Divorce.
²Prior to January 1, 1972, known as Separate Maintenance.
³Prior to January 1, 1972, known as Annulment.
⁴Separate petitions for custody proceedings, not to be confused with custody hearings within dissolution actions.
⁵Petitions under the Uniform Reciprocal Support Act.
⁶Includes determination of status and other miscellaneous cases.

-117-

TABLE XXVIII. Civil Case Filings by Type of Case - FY 1977-78

¹Includes related property damage.
²Includes quiet Titles, Condemnations, Replevins, Foreclosures, Mechanics' Liens, etc.
³Includes reviews of Workmen's and Unemployment Compensation, P. U. C. and other administrative or regulatory agencies, cases involving city and county government, etc.
⁴Includes Habeas Corpus, Mandamus and other Remedial Writs, Injunctions, etc.
⁵Does not include water cases filed in water courts.

> Table XXIX. Probate Filings by Type of Case - FY 1977-78

¹Includes both juvenile and adult guardianships. ²Includes foreign wills, separate trusteeships, etc.

> Table XXX. Juvenile Case Filings by Type of Case - FY 1977-78

¹Does not include Informal Adjustment cases handled by the probation department and not by the court. ²Children in Need of Supervision petitions. ³Includes Child Abuse cases. ⁴Includes Paternity only, Support only, and Paternity and Support cases. ⁵Includes Guardianships, Contributing to Delinquency, Requests for Marriage, etc.

> Table XXXI. Mental Health Filings by Type of Case - FY 1977-78

lPetition for Evaluation. 2Certification for Short-term Treatment. 3Petitions for Long-term Treatment. 4Includes Short and Long-term Treatment Admission. 5Petition for Involuntary Commitment of Alcoholic. 6Includes Other, Petition for Sterilization, and Objection to Admission or Retention.

Table XXXII. Criminal Offense Filings by Type of Offense - FY 1977-78


¹Includes murder, manslaughter, assault, rape, etc.
²Includes arson, burglary, theft, robbery, etc.
³Includes forgery, fraud by credit card, bad checks, etc.
⁴Includes escape and offenses relating to custody, bribery and corrupt influences, perjury, and other Article 8 offenses.
⁵Includes offenses involving the Family Relation; Offenses Relating to Morals; Offenses Against Public Peace, Order and Decency; Criminal Non-Support, etc.

> Table XXXIII. Offense and Non-Offense Filings Plus Total Criminal Filings - FY 1977-78

¹Includes extraditions, revocations, parole and release from commitment hearings, etc.

• .

THE WATER COURTS



THE WATER COURTS

Water Division

Judge

One	Donald A. Carpenter
TWO	John C. Statler
Three	Robert W. Ogburn
Four	Fred Calhoun
Five	George E. Lohr
Six	Claus Hume
Seven	William S. Eakes

1Replaced Don Lorenz 1/23/78

'.<u>...</u>

•

THE WATER COURTS

Historical Background

Colorado's system of separate water courts appears to be unique among the 50 states. In 1969 the General Assembly passed the Water Rights Determination and Administration Act of 1969, with the intention of accomplishing the following objectives: 1) consolidating some 60 water districts then in existence; 2) reducing the prohibitive cost of having a water right established; 3) simplifying the legal process so that an attorney might not be necessary; 4) allowing old and abandoned water claims to be stricken; and 5) by 1974, providing a master tabulation of all water and conditional rights, so that the public is aware of who has priority.

To accomplish this, the act set up seven water divisions according to drainage patterns of the rivers in the state and assigned a water engineer and designated the location of a water court in each division to investigate and rule on all water matters in that district. The water judges are appointed by the Supreme Court from among the district court judges. The water judges and the water records of the seven divisions are located in the following cities and counties:

Division 1	Greeley	Y	Weld County
Division 2	Pueblo		Pueblo County
Division 3	Alamosa	a	Alamosa County
Division 4	Montro	se	Montrose County
Division 5	Glenwoo	od Springs	Garfield County
Division 6	Steamba	oat Springs	Routt County
Division 7	Durango	D	La Plata County

One of the sections of the law provided that to assure priority of right to underground wells, owners must file a claim to that right before July 1, 1971. This was later extended to July 1, 1972. At the end of FY 1971-72, Coloradoans had submitted nearly 17,000 applications, representing over 40,000 claims, for determination of water rights.

After recovering from the shock of a deluge of last-minute applications, water courts began the business

of handling a monumental task. It was quickly apparent that a single judge in each division would be unable to make inroads on the pending caseload, so water referees were added to the court staffs.

In addition, although the new filings dropped dramatically as expected, a steady number of applications continued to be filed monthly. Some procrastinators and claimants in newly developed areas made up the bulk of these.

In 1973, the General Assembly changed findings of reasonable diligence from a biennial to a quadrennial requirement and provided for a tabulation of water rights by the water engineer in each division, with provisions for protests to be filed in the courts. The deadlines originally provided in the statutes proved difficult to meet, and the 1975 General Assembly recognized the difficulty by allowing for another tabulation to be prepared in 1978. Objections must be filed with the division engineer by July 1, 1980, and protests of his decision must be filed in the water court by January 1, 1982.


Filings during fiscal years 1973-74 through 1976-77 maintained a relatively constant rate. The pending caseload was reduced each year. The number of water filings is misleading, however, as an application may represent many claims, each of which must be examined and settled. In FY 1976-77, diligence filings and post judgment actions started to appear, as more conditional water rights became due for review.

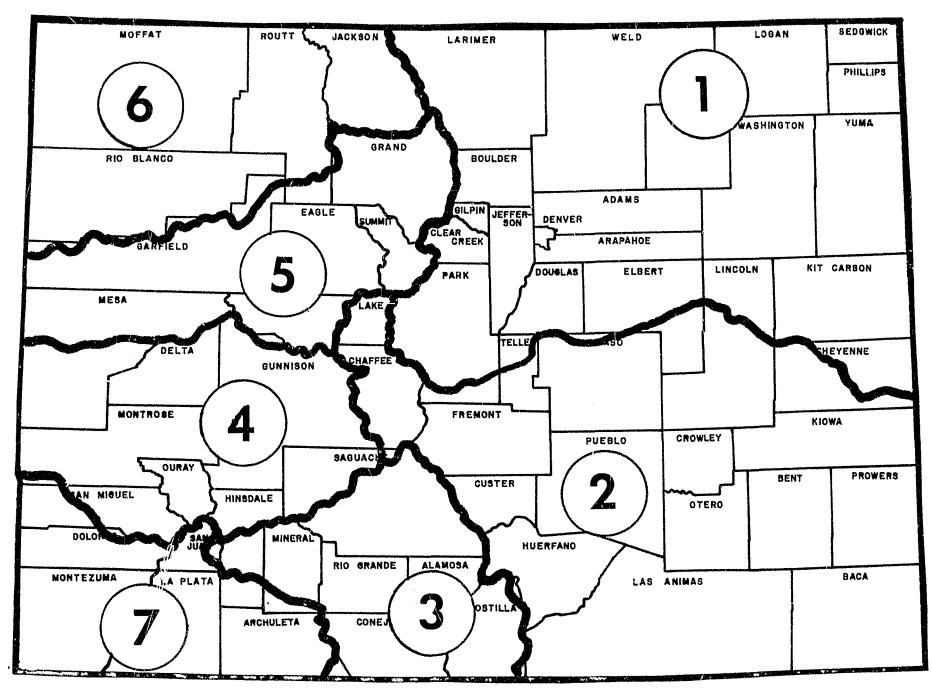
Water Court Activity in FY 1977-78

The dramatic increase in new filings, almost double last year's number in three of the seven water divisions, was caused primarily by the flood of cases filed by the United States government. The United States has filed hundreds of complex cases which claim water rights in the national forests and on other federal land in Colorado.

Beyond the 43.2 percent increase in filings there was a 36.6 percent increase in the number of claims to be adjudicated. Plans for augmentation were a major reason for this increase.

All of this activity resulted in a growth in the number of pending water cases for the first time since FY 1971-72.





WATER DISTRICTS of COLORADO

-127-

.

.

.

P

Ĩ

Î

• •

i

Diversion Diversion <thdiversion< th=""> Diversion <thdiversion< th=""> Diversion <thdiversion< th=""> <thdiversion< th=""> <thdiv< th=""><th></th><th>FY 74-75ª</th><th>FY 75-76^a</th><th>FY 76-77^a</th><th>FY 77-78</th></thdiv<></thdiversion<></thdiversion<></thdiversion<></thdiversion<>		FY 74-75ª	FY 75-76 ^a	FY 76-77 ^a	FY 77-78
New Chase Filed 225 329 333 433 49 Derit Judgment Actions 13 33 43 49 Derit Judgment Actions 1,213 34 49 1,945 Derit Judgment Person 3,134 1,611 1,111 1,945 Derit Judgment Person 3,134 1,685 1,141 1,511 Derit Judgment Person 3,134 1,685 1,141 1,511 Derit Judgment Actions 1,23 30 33 16 Mee Cases File 1,44 212 217 256 Derit Judgment Actions 1,173 346 530 482 Cane Tendinated 1,69 266 332 211 Post Judgment Terninations 62 11 172 234 Cane Tending June 30 2,424 1,403 058 576 Cane Tending June 30 1,403 630 374 94 Derit Judgment Terninations 2,615 1,55 933 968	DIVISTON ONE Cases Pending July 1	3,985	3,134	1,885	1,181
CTAL CaseLoad 4,283 3,486 2,291 1,936 Comes Torminated 1,149 1,611 1,111 352 Post Judgment Terminations 3,134 1,885 1,101 1,511 Division Terminations 1,113 204 203 108 Camer Fonding June 20 3,134 1,485 1,101 1,511 Division Terminations 12 203 203 108 Canse Termination 12 30 203 108 Post Judgment Aerions 12 30 203 108 Canse Termination 14 212 217 203 203 Post Judgment Termination 204 141 172 1753 1753 Post Judgment Termination 203 141 172 1753 1753 Post Judgment Termination 203 141 172 1753 1753 Post Judgment Termination 203 141 172 1753 1753 Post Judgment Aerions <td< td=""><td>New Cases Filed</td><td>285</td><td></td><td>363</td><td></td></td<>	New Cases Filed	285		363	
Cancer Termineted 1,149 1,611 1,110 33 Cancer Pending June 30 3,134 1,085 1,141 1,511 DIVISION TWO 148 212 217 266 Cancer Pending Jung 1 1,113 104 280 198 New Cancer Film 149 212 217 266 Cancer Termineted 1,13 304 30 31 217 Cancer Pendin: Attring 1,13 304 320 211 223 Cancer Pendin: Termineticary Cancer Pendin: June 30 304 280 199 239 DIVISION THR.P Cancer Pendin: June 30 304 280 199 239 DIVISION THR.P Cancer Pendin: June 30 1,403 659 576 212 Cancer Pendin: June 30 1,403 659 576 234 141 172 171 194 Post Judgment: Actions 1,12 297 213 203 134 133 233 135					
Post Judgment Terminations J.134 L.885 L.181 L.511 DIVISION TWO Camer Pending June 30 J.134 L.885 L.181 L.511 DIVISION TWO Camer Termination 1.913 304 280 199 Pest Judgment Actions 1.2 30 3.3 165 TOTAL Colocial L.173 546 530 482 Cance Terminated 669 266 3312 211 Past Judgment Terminations 669 266 332 211 Cance Terminated 669 265 332 211 Division Terminations 2.2 1.403 658 576 Cance Termination 2.3 41 1.2 1.3 1.3 TOTAL Conclusing Termination 2.3 41 1.2 1.3 1.3 Cance Termination 2.3 4.1 1.2 2.3 1.3 Cance Termination 2.3 4.1 1.2 2.3 1.3 Cance Termination 2.1 2.3 <td></td> <td></td> <td></td> <td></td> <td>• • •</td>					• • •
Division Two Division	Post Judgment Terminations		·		
Clain: Fending July 1 1,013 304 280 198 Post Judgment Actions 12 30 31 15 Post Judgment Actions 12 30 31 16 Post Judgment Actions 12 30 31 16 Post Judgment Torninstions 669 266 332 211 Division: Torninstions 00 280 199 239 Division: Torninstions 2,424 1,403 656 576 Camer Fending July 1 2,424 1,403 659 576 Camer Fending Juny 1 2,424 1,403 659 576 Camer Fending Juny 1 2,424 1,403 659 576 Camer Fending Juny 1 2,423 1,33 23 234 Camer Fending Juny 1 2,423 1,403 658 576 542 Division Post Judgment Terninstions 1,403 658 576 542 Division Post Judgment Terninstions 1,403 658 576 542 Division Post Judgment Terninstions 1,403 658 576	Cases Pending June 30	3,134	1,885	1,181	1,511
Clain: Fending July 1 1.013 304 280 199 Post Judgment Actions 12 30 31 16 Post Judgment Actions 12 30 31 16 Post Judgment Actions 12 30 31 16 Post Judgment Terrinstion; 266 322 211 Caner Fendin; June 30 304 280 199 243 Division: Terrinstion; 2.424 1.403 656 352 211 Caner Fendin; Juny 1 2.424 1.403 656 376 343 Caner Fendin; Juny 1 2.424 1.403 656 377 343 Caner Fendin; Juny 1 2.423 1.33 233 234 343 Caner Fendin; Juny 1 2.423 1.433 233 234 343 Caner Fendin; Juny 1 2.423 1.433 233 234 343 Caner Fendin; Juny 1 120 2.13 203 233 234 Caner Fendin; Juny 1 120 2.14 137 234 231 203 C	DIVISION TWO				
Prote L2 30 3: 16 TOTAL CaseLoad 1/13 546 530 482 Canor Terminated 869 266 332 211 Post Judgment Terminations 22 22 221 Canor Pendin: June 30 304 280 139 249 Division Terminations 22 11 23 234 Canor Pendin: June 30 2.415 1.555 333 960 Canor Pending July 1 2.424 1.403 658 576 Canor Pending June 30 1.403 658 576 343 TOTAL Canchert Actions 62 11 23 234 TOTAL Canchert Schwart 2.403 638 576 343 Total Valgenet Terminations 1.403 658 576 343 Total Canchert Schwart 447 74 72 31 Total Canchert Schwart 447 74 72 31 Total Schong Terminations 1.403 638 <td>Cases Pending July 1</td> <td></td> <td></td> <td></td> <td>198</td>	Cases Pending July 1				198
TornA: Constrainable 1,1/3 346 530 462 Conson Terminable 869 266 332 211 Post Judgment Termination; 304 260 139 249 Division Termination; 304 260 139 249 Division Termination; 129 141 172 170 Post Judgment Actions 62 11 23 234 TOTAL Castlovi 2,415 1,555 633 986 Cance Terminated 1,212 997 277 134 Total Castlovi 2,415 1,555 633 986 Cance Terminated 1,212 997 277 134 Post Judgment Terminations 7403 658 576 342 Divisition Mark Terminations 1,403 658 576 342 Divisition Mark Terminations 1,403 651 576 644 Divisition Mark Terminations 140 138 211 300					
Channes Terminsted 669 265 332 211 Consert Terminsted 304 280 199 249 DIVISION THR:D 22 141 172 173 Camer Pendin; June 30 24 141 172 173 Division Pendin; July 1 2.424 1.403 658 576 Camer Pendin; July 1 2.413 1.23 234 Division Pendin; July 1 2.413 897 277 194 Past Judgment Terminations 1.403 658 576 542 JULISION FOUR 2.403 239 213 203 Camer Pending July 1 1.00 2.36 291 203 JULISION FOUR 2.30 2.36 291 203 Camer Pending July 1 1.00 2.39 213 203 JULISION FOUR 1.403 636 291 303 Division Pending July 1 1.00 2.34 733 234 Dost Judgment Terminations 1.47 <t< td=""><td></td><td></td><td></td><td></td><td></td></t<>					
Case: Pendin: June 30 304 280 199 249 Division Pendin; July 2,424 1,403 659 576 New Cases Filed 129 141 172 173 Post Judgment: Actions 62 11 23 234 Tornainaped 1,212 897 277 193 Post Judgment: Terminaped 1,212 897 277 193 Post Judgment: Terminaped 1,212 897 277 193 Post Judgment: Terminaped 1,212 897 277 193 Post Judgment Actions 1,403 658 576 542 Post Judgment Actions 149 501 576 614 Case: Promoting: July 1 400 316 473 524 Post Judgment Actions 32 16 433 534 394 Case: Post Judgment Actions 32 16 433 354					
Division THR.B Canon Pendin July 1 2,424 1,403 658 576 New Causes Filed 129 141 172 179 Post Judgment Actions 62 11 23 244 TOTAE Cauched 2,615 1,535 d53 966 Cause Tenninations 1,212 897 277 134 Past Judgment Actions 2,413 203 203 203 Past Judgment Actions 1,403 658 576 542 Past Judgment Actions 147 74 72 81 Post Judgment Actions 447 74 72 81 TOTAL Caulual Lias 140 501 576 614 Cause Tenins, and 910 218 203 303 Post Judgment Tenins, and 910 218 203 303 Cause Tenins, and 910 216 473 524 Cause Tenins, and 910 316 473 524 Cause Tenins, and 313 416 473 524 New Cause Filed 579 <t< td=""><td></td><td></td><td>6 (1)</td><td></td><td></td></t<>			6 (1)		
Chance Pendin July 1 2,424 1,403 658 576 Now Chanes Filed 129 141 172 175 Post Judgment Actions 62 11 23 234 TOTAL Callelad 2,615 1,555 363 986 Canon Terminated 1,212 897 277 134 Past Judgment Terninations 730 239 213 203 New Canser Filed 182 160 231 230 TOTAL Calload 1,130 501 576 514 Canon Pending July 1 120 239 213 203 New Canser Filed 182 100 210 213 203 New Canser Filed 123 213 203 300 130 203 300 Canon Pending June 30 239 213 203 300 133 203 300 Post Judgment Terninations 32 16 4 30 13 224 676	Cases Pending June 30	304	280	199	249
New Causes Filed 129 141 172 173 Post Judgment Actions 62 11 23 234 YORAL Callord 2,615 1,555 453 986 Cases Terminated 1,312 897 277 194 Past Judgment Terminations 1,403 658 576 542 States Pending June 30 1,403 658 576 542 States Pending June 30 1,403 658 576 544 States Pending June 30 1,403 239 213 203 States Pending June 30 1,403 239 213 203 States Pending June 30 447 74 72 81 Post Judgment Actions 447 74 72 81 Cates Pending June 3 413 203 306 234 Post Judgment Actions 910 239 213 231 Cates Pending June 3 239 213 203 306 Cates Pending June 3	DIVISION THREE				
Prior Tudyment Test Test Test Test Test Test Test Test					
TOTAL Carelist 2,615 1,535 463 966 Care Terminaced 1,212 897 277 194 Past Judgment Terminations 1,403 658 576 342 State Pending June 30 1,403 658 576 342 State Pending June 30 1,403 658 576 342 State Pending June 30 1,403 658 576 342 State Pending July 1 120 239 213 203 New Cases Filed 1,443 501 576 614 Post Judgment Actions 447 74 72 81 Case Pending June 30 239 213 203 368 DIVISION STW					
Caser: Terminated 1,212 097 217 134 Post Judgment Terminations 1,403 658 576 342 Division: Pending June 30 140 239 213 203 Post Judgment Terminations 447 74 72 81 Post Judgment Terminations 114 70 75 614 Case: Terminations 910 298 373 234 Case: Terminations 910 298 373 234 Case: Terminations 910 298 373 234 Case: Terminations 92 16 473 52 * New Cases Filo-3 392 16 473 52 * New Cases Filo-3 393 318 473 522 675 Division SIX 200 755 1,039 316 473 522					
"date : Pending June 30 1,403 658 576 542 "iffiing June 30 1,403 658 576 542 "iffiing June 30 1,403 658 576 542 "iffiing June 30 120 239 213 203 "post Judgment Actiona 447 74 72 81 "post Judgment Terminations 910 238 373 334 Case: Pending June 30 239 213 203 368 DtVISion FTW " " 13 203 368 DtVISion FTW " " " 13 203 368 DtVISion FTW " " " " 13 203 368 DtVISion FTW " " " " " 13 13 13 14 365 16 473 52 ' 676 163 13 13 13 13 13 13 13 13 13 13 13 13 13 14 30 14 30 14 30	Cases Terminated	1,312	897	277	
11/1310N FOUR 230 239 213 203 Case: Pending July 1 120 341 186 291 330 Post: Judgment Actions 447 74 72 81 Case: Ferminoted 10 298 373 234 Case: Ferminoted 10 298 373 234 Case: Ferminoted 10 298 373 234 Case: Fending July 1 400 316 473 527 New Cases Filed 343 347 233 351 'oat Judgment Actions 52 675 1,030 1,030 'arear Free mateb 543 347 233 351 'oat Judgment Actions 10 30 303 303 'arear Free mateb 10 30 303 322 675 DiVIsion S		1 402	659	676	
Calcer Ponding July 1 120 239 213 203 New Cancer Pilod 382 166 291 330 Post Judgment Actions 447 74 72 81 TOTAL Canchoad 1,149 501 576 514 Cabe: Torminated 910 298 373 234 Post Judgment Terminations 0 239 213 203 366 Case: Pending July 1 400 315 473 52; 6 Case: Pending July 1 400 315 473 52; 7 Case: Pending July 1 400 315 473 52; 7 Case: Pending July 1 400 316 473 52; 7 Case: Pending July 1 400 316 473 52; 676 New Cases Pilod 51 63 317 233 353 353 Case: Pending July 1 206 159 153 134 9 'age: Terminated 154 170 1.3 305 1.4 0 Case	1394 Penaing June 30	1,403	860	270	342
New Charles Filed 182 188 291 930 Post Judgment Actions 447 74 72 81 Constructed 910 298 373 234 Cases Terminated 910 298 373 234 Cases Terminated 910 298 373 234 Cases Tending June 30 239 213 203 363 DIVISION FIVE ' ' 123 203 363 DIVISION FIVE ' ' ' 123 203 363 DIVISION FIVE ' ' ' ' 123 233		14.5			6 b b
Prof. Judgment Actions 447 74 72 91 TOTAL Caseboad 1,149 501 576 514 Case: Terminated 910 298 373 234 Post: Judgment Terminations 0 239 213 203 368 DIVISION FIVE ' - - - - Case: Pending July 1 400 316 473 52 ! - Case: Pending July 1 400 316 473 52 ! - Case: Pending July 1 400 316 473 52 ! - - Case: Pending July 1 400 316 473 52 ! - - - Case: Pending July 1 400 316 473 52 ! - <td></td> <td></td> <td></td> <td></td> <td></td>					
Chois Terminated 910 298 373 234 Post Judgment Terminations 239 213 203 356 DIVISION FIVE * * * * Cases Pending July 1 400 316 473 52? New Cases Filed 379 466* 276 473 TOTAL Caseload 651 820 755 1.030 TOTAL Caseload 651 820 755 1.030 'aces Terminated 543 347 233 353 'oott Judgment Terminations 318 473 522 676 DIVISION SIX ************************************					
Post Judgment Terminations 13 Case: Pending, June 30 239 213 203 366 DIVISION FIVE ' ' ' 13 203 366 DIVISION FIVE ' ' ' 400 316 473 52 ! New Cases Filed 379 466' 278 473 52 ! 473 Yougment Actions 32 16 4 30 403 473 52 ! Yougment Actions 32 16 4 30 13 347 233 353 14 Cases Freminated 543 347 233 353 14 153 14 154 170 153 14 154 170 153 134 14 0 0 14 0 0 14 0 0 14 0 0 14 0 0 14 0 0 14 0 0 14 0 0 14 0 0 15 13 14 0 0 14 0 14 <td></td> <td></td> <td></td> <td></td> <td></td>					
Cases Pending July 1 400 315 203 368 DIVISION FIVE ' ' ' Cases Pending July 1 400 315 473 52 ! New Cases Filed 379 466 278 473 Post Judgment Actions 32 16 4 30 TOTAL Casloud 551 620 755 1,033 'ages Terminated 543 347 233 353 'oat Judgment Terminations 2 676 676 DIVISION SIX Cases Pending July 1 206 159 153 134 Cases Pending July 1 206 159 303 40 0 'OTAL Caseload 370 359 32.2 409 0 Cases Terminated 211 206 138 87 Post Judgment Perminations 0 153 164 402 DIVISION SEVEN 114 115 102 226 Cases Tending July 1 114 115 102 226 New Cases Filed 131 114		910	298	373	
DIVISION FIVE 400 316 473 52 ! Cages Pending July 1 379 486 276 473 Prost Judgment Actions 32 16 4 30 TOTAL Cassload 851 820 755 1,030 Tages Terminated 543 347 233 353 Yout Judgment Terminations 1 1 233 353 Cases Pending June 3 318 473 522 676 DIVISION SIX 1 206 159 153 134 Cases Pending July 1 206 159 153 134 Yew Cases Filed 10 30 4 0 TOTAL Caseload 370 359 32.2 409 Cases Terminated 211 206 138 87 Post Judgment Actions 10 30 4 0 Cases Fending June 30 159 153 184 402 DIVISION SEVEN 10 159 50 50 Todgment Actions 22 10 159 <		538	213	203	
Cases Pending July 1 400 316 473 52? New Cases Filed 379 486 276 473 root Judgment Actions 32 16 4 30 races Perminated 543 347 233 353 root Judgment Terminations 1 206 159 153 184 Cases Pending July 1 206 159 153 184 0 "OTAL Caseload 370 359 32.2 489 Cases Terminated 211 206 138 87 Post udgment Actions 10 30 .4 0 Cases Terminated 211 206 138 87 Post udgment Actions 22 10 159 50 Cases Pending July 1 114 115 102 226 Nwe Case Filed 131 114			¢.		
New Cases Piled 379 486 278 473 Post Judgment Actions 32 16 4 30 TOTAL Caseload 851 820 755 1,031 "ages Terminated 543 347 233 353 "ost Judgment Terminations 1 1 233 353 Cases Pending June 3 318 473 522 676 DIVISION SIX		200	314	475	(* P) +
105t Judgment Actions 32 16 4 30 TOTAL Caseloud 601 820 755 1,030 Tages Terminated 543 347 233 353 Total Judgment Terminations 1 1 1 1 Cases Pending June 3 318 473 522 676 DIVISION SIX					
Cases Terminated 543 347 233 353 Cases Pending June 3 318 473 522 676 DIV1310N SIX					
Post Judgment Terminations 1 Cases Pending June 3 318 473 522 675 DIVISION SIX Cases Pending July 1 206 159 153 134 Yew Class Filed 154 170 1-5 305 Prost udgment Actions 10 30 .4 0 OTAL Caseload 370 359 32.1 489 Cases Terminated 211 206 138 87 Post Judgment Terminations 0 .4 0 0 Cases Pending June 30 159 153 184 402 DIVISION SEVEN 0 0 .4 0 0 Cases Pending July 1 114 115 102 226 New Clases Filed 131 114 216 13 Post Judgment Actions 22 10 159 50 "OTAL Caseload 267 239 477 41 Cases Terminated 152 137 251 105 Post Judgment Terminations 59 59 59 226					
Cases Pending June 3 318 473 522 676 DIVISION SIX Cases Pending July 1 206 159 153 134 Vew Close Filed 154 170 1-3 305 Post udgment Actions 10 30 4 0 VOTAL Caseload 370 359 32.2 489 Cases Terminated 211 206 138 87 Post udgment Terminations 159 153 104 402 DIVISION SEVEN 0 159 153 104 402 DIVISION SEVEN 0 159 153 104 402 DIVISION SEVEN 0 159 50 50 "OTAL Caseload 267 239 477 41. Cases Terminated 152 137 251 105 Post Judgment Terminations 22 137 251 105 Cases Pending July 1 4,462 5,672 3,764 3,090 Cases Pending July 1 4,462 5,672 3,764 3,090 Cases Filed </td <td></td> <td>043</td> <td>347</td> <td>433</td> <td>.39.3</td>		043	347	433	.39.3
Cases Pending July 1 206 159 153 134 New Cuses Filed 154 170 153 305 Post udgment Actions 10 30 .4 0 .OTAL Caseload 370 359 322 489 Cases Terminated 211 206 138 87 Post Judgment Terminations 0 0 0 0 Cases Pending June 30 159 153 184 402 DIVISION SEVEN 0 0 226 236 Nuw Cases Filed 131 114 216 135 Post Judgment Actions 22 10 159 50 "OTAL Caseload 267 239 477 41 Cases Terminated 152 137 251 105 Post Judgment Terminations 59 50 59 59 Cases Pending June 30 115 102 226 247 'TOTAL - 59 50 59 59 Cases Pending June 30 115 102 226 247<		318	473	522	675
Cases Pending July 1 206 159 153 134 New Cuses Filed 154 170 153 305 Post udgment Actions 10 30 .4 0 .OTAL Caseload 370 359 322 489 Cases Terminated 211 206 138 87 Post Judgment Terminations 0 0 0 0 Cases Pending June 30 159 153 184 402 DIVISION SEVEN 0 0 226 236 Nuw Cases Filed 131 114 216 135 Post Judgment Actions 22 10 159 50 "OTAL Caseload 267 239 477 41 Cases Terminated 152 137 251 105 Post Judgment Terminations 59 50 59 59 Cases Pending June 30 115 102 226 247 'TOTAL - 59 50 59 59 Cases Pending June 30 115 102 226 247<	NIVESION STY				
New Croses Filed 154 170 1-5 305 Post udgment Actions 10 30 .4 0 NOTAL Caseload 370 359 322 489 Cases Terminated 211 206 138 87 Post Judgment Terminations 0 0 0 0 Cases Tending June 30 159 153 184 402 DIVISION SEVEN 0 0 0 226 226 New Croses Filed 131 114 216 135 0 Post Judgment Actions 22 10 159 50 "OTAL Caseload 267 239 477 41 Cases Terminated 152 137 251 105 Post Judgment Terminations 59 50 59 59 Cases Pending June 30 115 102 226 247 Post Judgment Actions 648 204 358 460 Post Judgment Actions 648 204 358 460 TOTAL Cases Pending July 1 4,		206	159	153	134
OTAL Caseload 370 359 322 489 Cases Terminated 211 206 138 87 Post Judgment Terminations 0 0 0 0 Cases Pending June 30 159 153 184 402 DIVISION SEVEN 0 159 153 184 402 DIVISION SEVEN 0 159 50 50 YOTAL CaseLoad 267 239 477 41 Cases Terminated 152 137 251 105 YOTAL CaseLoad 267 239 477 41 Cases Terminated 152 137 251 105 Post Judgment Terminations 59 50 59 50 Cases Pending June 30 115 102 226 247 Cases Pending June 30 115 102 226 247 Cases Pending July 1 4,462 5,672 3,764 3,090 New Cases Filed 1,608 1,640					
Cases Terminated 211 206 138 87 Post Judgment Terminations 0 0 0 0 Cases Pending June 30 159 153 184 402 DIVISION SEVEN 0 226 226 135 184 402 DIVISION SEVEN 0 131 114 216 135 136 135 Now Cases Filed 131 114 216 135 136 135 Post Judgment Actions 22 10 159 50 50 50 "OTAL Caseload 267 239 477 41 14 152 137 251 105 Post Judgment Terminations 59 50 59 50 59 50 Cases Pending June 30 115 102 226 247 59 Cases Pending July 1 3,462 5,672 3,764 3,090 New Cases Filed 1,608 1,640 1,682 2,408 Post Judgment Actions 648 204 358 460 TOTAL Caseload </td <td></td> <td></td> <td></td> <td>.:4</td> <td></td>				.:4	
Post Judgment Terminations 0 Chies Pending June 30 159 153 184 402 DIVISION SEVEN Chies Filed 114 115 102 226 Now Chies Filed 131 114 216 135 Post Judgment Actions 22 10 159 50 "OTAL Caseload 267 239 477 41 Cases Terminated 152 137 251 105 Post Judgment Terminations 59 50 59 Cases Pending July 1 8,462 5,672 3,764 3,090 Mew Cases Filed 1,608 1,640 1,682 2,408 Post Judgment Actions 648 204 358 460 TOTAL Gaseload 10,718 7,516 5,804 5,958 Caseload 10,718 7,516 5,804 5,958 460 TOTAL Caseload 10,718 7,516 5,804 5,958 460 Total Caseload 10,718 7,516 5,804 5,958 460 Total Caseload					
DIVISION SEVEN Chief Pending July 1 114 115 102 226 Now Chees Filed 131 114 216 135 Post Judgment Actions 22 10 159 50 "OTAL Caseload 267 239 477 414 Clises Terminated 152 137 251 105 Post Judgment Terminations 59 50 59 Cases Pending July 1 3,462 5,672 3,764 3,090 New Clises Filed 4,608 1,640 1,682 2,408 Post Judgment Actions 648 204 358 460 TOTAL Caseload 10,718 7,516 5,804 5,958 Cases Terminated 5,046 3,752 2,714 1,536 Post Judgment Terminations 648 204 358 460 TOTAL Caseload 10,718 7,516 5,804 5,958 Cases Terminated 5,046 3,752 2,714 1,536 Post Judgment Terminations 427 546 547 <td></td> <td></td> <td></td> <td></td> <td>0</td>					0
Cise: Pending July 1 114 115 102 226 Nuw Cises Filed 131 114 216 135 Post Judgment Actions 22 10 159 50 "OTAL Caseload 267 239 477 41 Cises Terminated 152 137 251 105 Post Judgment Terminations 59 59 59 59 Cases Pending June 30 115 102 226 247 "OTAL Cases Filed 1,608 1,640 1,682 2,408 Vest Judgment Actions 648 204 358 460 "TOTAL Caseload 10,718 7,516 5,804 5,958 Cases Terminated 5,046 3,752 2,714 1,536 Post Judgment Terminations 648 2,714 1,536 427	Cases Pending June 30	159	153	184	402
New Cases Filed 131 114 216 135 Post Judgment Actions 22 10 159 50 "OTAL Caseload 267 239 477 41 Cases Terminated 152 137 251 105 Post Judgment Terminations 59 59 59 Cases Pending June 30 115 102 226 247 "OTAL Cases Pending July 1 3,462 5,672 3,764 3,090 New Cases Filed 1,608 1,640 1,682 2,408 Post Judgment Actions 648 204 358 460 TOTAL Caseload 10,718 7,516 5,804 5,958 Cases Terminated 5,046 3,752 2,714 1,536 Post Judgment Terminations 427 427 427					
Post Judgment Actions 22 10 159 50 "OTAL Caseload 267 239 477 41 t Cises Terminated 152 137 251 105 Post Judgment Terminations 59 59 59 Cases Pending June 30 115 102 226 247 "TOTAL Cases Pending July 1 3,462 5,672 3,764 3,090 New Cises Filed 1,608 1,640 1,682 2,400 Post Judgment Actions 648 204 358 460 TOTAL Caseload 10,718 7,516 5,804 5,958 Cases Terminated 5,046 3,752 2,714 1,536 Post Judgment Terminations 427 427 427					
TOTAL Caseload 267 239 477 41. Cises Terminated 152 137 251 105 Post Judgment Terminations 50 50 50 Cases Pending June 30 115 102 226 247 TOTAL Cases Pending July 1 4,462 5,672 3,764 3,090 New Cises Filed 1,608 1,640 1,682 2,408 Post Judgment Actions 648 204 358 460 TOTAL Caseload 10,718 7,516 5,804 5,958 Cases Terminated 5,046 3,752 2,714 1,536 Post Judgment Terminations 427 408 427					
Post Judgment Terminations 50 Cases Pending June 30 115 102 226 247 "OTAL Cases Pending July 1 0,462 5,672 3,764 3,090 New Cases Filed 1,608 1,640 1,682 2,408 Post Judgment Actions 648 204 358 460 TOTAL Caseload 10,718 7,516 5,804 5,958 Cases Terminated 5,046 3,752 2,714 1,536 Post Judgment Terminations 427 427 427					
Cases Pending June 30 115 102 226 247 "OTAL Cases Pending July 1 3,462 5,672 3,764 3,090 New Cases Filed 1,608 1,640 1,682 2,408 Post Judgment Actions 648 204 358 460 TOTAL Caseload 10,718 7,516 5,804 5,958 Cases Terminated 5,046 3,752 2,714 1,536	Cises Terminated	152	137	251	
'TOTAL 11,462 5,672 3,764 3,090 Cases Pending July 1 11,462 5,672 3,764 3,090 New Cases Filed 1,608 1,640 1,682 2,408 Post Judgment Actions 648 204 358 460 TOTAL Caseload 10,718 7,516 5,804 5,958 Cases Terminated 5,046 3,752 2,714 1,536 Post Judgment Terminations 427 427		116	102	226	
Cases Pending July 1 0,462 5,672 3,764 3,090 New Cases Filed 1,608 1,640 1,682 2,408 Post Judgment Actions 648 204 358 460 TOTAL Caseload 10,718 7,516 5,804 5,958 Cases Terminated 5,046 3,752 2,714 1,536 Post Judgment Terminations 427 427 427	cases renoting june of	773	106	669	641
New Cases Filed 1,608 1,640 1,682 2,408 Post Judgment Actions 648 204 358 460 TOTAL Caseload 10,718 7,516 5,804 5,958 Cases Terminated 5,046 3,752 2,714 1,536 Post Judgment Terminations 427		1 469	5 679	3 7 6 A	2 000
Post Judgment Actions 648 204 358 460 TOTAL Caseload 10,718 7,516 5,804 5,958 Cases Terminated 5,046 3,752 2,714 1,536 Post Judgment Terminations 427					
Cases Terminated 5,046 3,752 2,714 1,536 Post Judgment Terminations 427		648	204	358	460
Post Judgment Terminations 427					5,958
		5,040	3,132	<i>4</i> ,714	
		5,872	3,764	3,090	

a Terminations and post judgment terminations are combined.

WATER DIVISION	1970-71	1971-72	1972-73	1973-74	1974-75	1975-76	1976-77	1977-78
1	1133	5645	492	297	285	329	363	716
2	258	3251	543	156	148	212	217	268
3	160	2422	582	110	129	141	172	176
4	138	886	687	441	382	188	291	330
5	181	1148	501	420	379	486	278	478
6	31	213	275	176	154	170	145	305
7	133	498	207	167	131	114	216	135
TOTAL	2034	14063	3287	1767	1608	1640	1682	2408
PERCENT CHANGE	+135.1	+591.4	-76.6	-46.2	-9.0	+2.0	+2.6	+43.2

TABLE XXXV. FILINGS IN COLORADO WATER COURTS, FY 1970-71 TO FY 1977-78, UNDER THE WATER RIGHT DETERMINATION AND ADMINISTRATION ACT OF 1969

	WATER ADJ	UDICATIONS	DILIGENCE	FINDINGS_	REVIEW	PETITIONS	OT	HER
DIVISION	FILINGS	POST JUDGMENT ACTIONS	FILINGS	POST JUDGMENT ACTIONS	FILINGS	POST JUDGMENT ACTIONS	FILINGS	POST JUDGMENT ACTIONS
· 1	691	48	9	1.	1	0	15	0
2	158	15	107	1	1	0	2	Ō
3	172	234	0	0	0	0	4 .	0
4	316	79	14	2	0	0	0	0
5	395	27	56	0	0	0	27	1
6	304	0	0	0	1	0	0	0
7	135	11	0	38	0	0	0	1
TOTAL	2171	414	186	44	3	0	48	2

TABLE XXXVI. WATER FILINGS AND POST JUDGMENT ACTIONS BY TYPE OF CASE, FY 1977-78

•


TABLE XXXVII. NUMBER OF FILINGS AND NUMBER OF NEW CLAIMS IN COLORADO WATER COURTS, FY 1974-75 THROUGH FY 1976-77

	FY 197	4-75	FY 197	5-76	FY 197	6-77	FY 197	7-78
DIVISION	FILINGS	CLAIMS	FILINGS	CLAIMS	FILINGS	CLAIMS	FILINGS	CLAIMS
l	285	4121	329	885	363	1782	716	1,579
2	148	366	212	908	217	825	268	1,483
3	129	207	141	231	172	367	176	1,126
4	382	889	188	215	291	395	330	681
5	379	622	486	317	278	603	478	789
6	154	164	170	259	145	296	305	368
7	131	170	114	249	215	291	135	201
TOTAL	1608	6539	1640	3064	1682	4559	2408	6,227



THE COUNTY COURTS

÷.



.

District	County	Judge
One	Gilpin	Andrew J. Krodshen*
	Jefferson	E. A. Howard Baker, Jr. Kim H. Goldberger Francis C. Jackson ¹ Joseph E. Maker James D. Zimmerman
Τwo	Denver	Edward E. Carelli** Theodore H. Chrysler Robert H. Close** Robert B. Crew, Jr. Dan D. Diamond** Irving Ettenberg Anthony F. Greco Raymond Dean Jones** Samuel M. Kirbens George A. Manerbino Karen S. Metzger** Gregory A. Mueller John F. Sanchez Edward A. Simons James D. Urso L. Paul Weadick**
Three	Huerfano	Floyd K. Murr
	Las Animas	Robert G. Bailey
Four	El Paso	Richard V. Hall Marilyn C. Martin David D. Parrish ² Matt M. Railey ³ Jack L. Roeser Richard C. Webster
	Teller	Margaret Tekavee*
Five	Clear Creek	George R. Gaubatz
	Eagle	Roland L. Gerard* James B. O'Toole+*
	Lake	Joseph A. Fattor
	Summit	Leon R. Hetherington
lReplaced Leona 2Replaced the 1 3Appointed 1/	rd L. Beal 12/23/77 ate James F. Quine, Jr. 1/78	2/14/78
* Non-attorney + Assistant Co ** These six ju	unty Judge dges in Denver County Co	ourt handle municipal

** These six judges in Denver County Court handle municipal ordinances only and thus their caseloads are not reflected in our statistics.

District	County	Judge
Six	Archuleta La Plata San Juan	Bert E. Hyde* David W. Duncan Cynthia K. S. Francisco*
Seven	Delta Gunnison Hinsdale Montrose Ouray San Miguel	Robert A. Brown John M. Levin Calvin Fisher* Gordon N. Barrett#* Richard J. Brown Philip F. Icke Mary Ellen Inama*
Eight	Jackson Larimer	John A. Lustig Don Leland Nelson ⁴ Ronald L. Schultz William E. Smoke John G. Phipps+
Nine	Garfield Pitkin Rio Blanco	Thomas W. Ossola Stephen L. Carter# John A. F. Wendt, Jr. Keich F. Dunbar* Roberta L. Hoff#*
Ten	Pueblo	Gordon R. Cooper Eugene T. Halaas, Jr. John R. Tracey
Eleven	Chaffee Custer Fremont Park	Mack Witty Whitney B. Sullivan* Wallace Lundquist Stanley J. Mayhew
Twelve	Alamosa Conejos Costilla Mineral Rio Grande Saguache	Jean Paul Jones Susan I. Broyles* Henry Leo Lobato* Robert M. Wardell* Gordon H. Rowe, Jr. Michael H. Trujillo

⁴Appointed 1/1/78

* Non-attorney
+ Assistant County Judge
Associate County Judge

District	County	Judge
Thirteen	Kit Carson	J. Curt Penny, Jr.
	Logan	Baxter W. Arnold
	Morgan	Edgar H. Brandenburg Jack A. Murphy# ⁵
	Phillips	Carl J. Absmeier
	Sedgwick	Hulbert E. Reichelt
	Washington	Royal C. Donnen
	Yuma	Kent J. Fennie
Fourteen	Grand	R. Gordon Hoffman*
	Moffat	Hubert J. Mathers* Joann K. Neal+*
	Routt	Roger D. Borland
Fifteen	Baca	Warren E. Schmidt
	Cheyenne	Earl T. Hogan*
	Kiowa	Keith E. Wissel*
	Prowers	John J. Lefferdink
Sixteen	Bent	Oakley Wade
	Crowley	William T. Jones*
	Otero	George Lee Strain
Seventeen	Adams	Thomas R. Ensor ⁶ Maurine Hallock John F. Horan Michael A. Obermeyer ⁷ Howard J. Otis

5 Replaced Linda D. Donnelly 6/14/78 Replaced Dorothy E. Binder 3/8/78 7Appointed 7/18/77

* Nonattorney
+ Assistant County Judge
Associate County Judge

Ň

۵.

.

District	County	Judge
Eighteen	Arapahoe	Richard B. Cossaboom Thomas C. Levi ⁸ Chris G. Rallis Ralph C. Taylor ⁹
	Douglas	Richard D. Turelli
	Elbert	Lawrence A. Wright, Jr. ¹⁰
	Lincoln	G. E. Foster*
Nineteen	Weld	Alvin A. Borg, Jr. Scott Clugston Willis K. Kulp
Twenty	Boulder	Martin I. Steinberg David R. Torke Marsha B. Yeager
Twenty-one	Mesa	Vance O. Kilmer Harold P. Moss
Twenty-two	Dolores Montezuma	W. Paul Spitzer* George R. Armstrong

I

./

Art.

⁸Replaced B. Paul Lee 3/14/78 ⁹Replaced John P. Gately 11/1/77 10_{Replaced Merle H. Adams 7/9/77}

* Nonattorney

THE COUNTY COURTS1

Historical Overview

In the seven-year period from FY 1969-70 through FY 1975-76, the work of Colorado's county courts more than doubled. There were large increases in every case category, with traffic cases constituting the bulk of the courts' work. The large growth in Colorado's permanent and tourist population, the expansion of highways, and the rise in the number of ski and summer resorts contributed to a 68 percent increase in traffic filings over that time.

When misdemeanors and felony preliminaries are added to traffic cases (which are considered criminal matters), county courts are primarily criminal courts. Felony preliminaries are steps in the felony process which may be handled at the county court level. They include advisements, felony complaints, and preliminary hearings, and although few in number compared to traffic, they can be serious and time-consuming matters.

The predominance of traffic cases in county courts lessened as a result of legislation passed in 1975 which increased significantly the number of violations for which traffic penalty assessment notices can be issued. Penalty assessment notices--traffic fines which can be paid by mail--now may be issued in nearly all but the most serious traffic offenses. This resulted in a 4.7 percent drop in traffic filings in FY 1975-76.

At the same time that the General Assembly was alleviating the traffic caseload burden, it adopted legislation which had the effect of augmenting the civil caseload in the county court. The change in the civil jurisdiction of the county court from \$500 to \$1,000, effective October, 1975, was a major cause of the 26.2 percent increase in civil filings in FY 1975-76.

¹ Unless noted, statistics do not include Denver County Court. The changing pattern in case distribution--the leveling of the traffic caseload and the growth in civil cases--that was apparent in FY 1975-76 continued in FY 1976-77. While the increase in total new filings was modest, there was a large increase in civil filings, much of it due to small claims cases. The small claims division was created in October, 1976, to provide a forum for settlement of claims under \$500 for persons not wishing to engage an attorney.

County Court Activity in FY 1977-78

Fiscal year 1977-78 saw a general filing increase in all case types, with an overall increase of 5.1 percent. Civil small claims cases showed remarkable growth. Terminations were up 5.9 percent over last year. The speedy small claims disposition process, in which judgment is normally entered on the first court appearance, contributed to the increase in county court terminations.

County court filings increased in the following amounts this year:

<u>Case Type</u>	Percent Increase
Civil Small Claims ¹ Traffic Misdemeanor	.7% 17.4% 4.5% 4.8%
Felony	4.0%

Civil/Small Claims

Regular civil filings stabilized this year, with only a .7 percent increase. However, in the small claims courts, completing their first full year of operation, 7,955 cases were filed. The small claims court appears to be serving its intended purpose, that of providing a forum for minor money disputes without the need for counsel. Judges and referees heard 1,843 cases in night and Saturday sessions of the small claims courts, almost double the

¹ October 1, 1975 - June 30, 1976 compared to October 1, 1976 - June 30, 1977. If 12 months of this fiscal year are compared to nine months of last fiscal year, the increase is an astounding 53.5 percent.

number heard last year. Of those, 44 percent (or 810 cases) were heard in Jefferson County.

Although combined civil/small claims terminations were greater than last year, the case backlog did increase due to the growth in new cases filed.

Traffic

The Supreme Court adopted rules of procedure, effective January 10, 1978, governing traffic violations bureaus, pursuant to requirements of legislation enacted in 1977. Under these rules, certain types and classes of offenses no longer require a court appearance. If the defendant pleads guilty to the offense, whilves the right to trial, and meets all other requirements, the matter may be handled over the counter or by mail by the clerk of court.

Including Denver County Court, a total of 1,420 cases were processed through traffic violations bureaus in . their five months of operation. This represents 2.3 percent of the total traffic cases closed in the five month period. El Paso County Court processed 607 cases through the traffic violations bureau or slightly over 40 percent of the state total.

The traffic violations bureau diverts only the minor cases, leaving the more serious traffic violations to be handled by the judge.

Misdemeanor/Felony

Misdemeanors increased 4.8 percent and felony preliminaries increased 4.0 percent this year. In general, the large and medium size courts accounted for the filing increase. Felony workload varies considerably with local court and district attorney practice, and thus cannot be validly compared on a court by court basis.

Explanatory Note to County Court Tables

The county court figures are supplied by the clerks of the courts using a monthly manual reporting system. The Denver County court, although not a part of the state-funded court system, supplied figures which are included in some of the tables.




TABLE XXXVIII. COUNTY COURT¹ WORKLOAD FY 1971-72 TO FY 1977-78

••

CIVIL	FY 71-72	FY 72-73	FY 73-74	FY 74-75	FY 75-76	FY 76-77	FY 77-78
Cases Pending July 1 New Cases Filed Total Caseload Cases Terminated Cases Pending June 30	4,190 13,995 18,185 13,933 4,252	4,252 15,815 20,067 14,697 5,370	5,370 19,256 24,626 18,188 6,438	6,438 24,281 30,719 22,471 8,248	8,248 30,643 38,891 30,196 8,695	8,695 32,268 40,963 31,477 9,486	9,486 32,508 41,994 30,691 11,303
SMALL CLAIMS ² Cases Pending July l New Cases Filed Total Caseload Cases Terminated Cases Pending June 30						0 5181 5181 3857 1324	1324 7955 9279 6987 2292
TRAFFIC Cases Pending July l New Cases Filed Total Caseload Cases Terminated Cases Pending June 30	15,668 96,250 111,918 91,791 20,127	20,127 118,430 138,557 113,040 25,517	25,517 126,472 151,989 121,716 30,273	30,273 139,311 169,584 133,602 35,982	35,982 132,768 168,750 133,991 34,759	34,759 138,792 173,551 132,132 41,419	41,419 144,990 186,409 140,912 45,497
CRIMINAL ³ Cases Pending July l New Cases Filed Total Caseload Cases Terminated Cases Pending June 30	5,767 19,895 25,662 20,350 5,312	5,312 25,522 30,834 23,646 7,188	7,188 29,983 37,171 28,141 9,030	9,030 34,164 43,194 32,172 11,022	11,022 35,139 46,161 34,935 11,226	11,226 35,871 47,097 34,889 12,208	12,208 37,507 49,715 35,728 13,987
TOTAL Cases Pending July 1 New Cases Filed Total Caseload Cases Terminated Cases Pending June 30	25,625 130,140 155,765 126,074 29,691	29,691 159,767 189,458 151,383 38,075	38,075 175,711 213,786 168,045 45,741	45,741 197,756 243,497 188,245 55,252	55,252 198,550 253,802 199,122 54,680	54,680 212,112 266,792 202,355 64,437	64,437 222,960 287,397 214,318 73,079

¹All County Courts with the excertion of Denver County Court. ²Since the Small Claims division was created October 1, 1976, FY 1976-77 figures are for nine months.

³Includes Misdemeanors and Felony Preliminaries.

-143-

TABLE XXXIX. CIVIL¹ CASEFLOW IN THE COUNTY COURTS BY DISTRICT AND COUNTY - FY 1977-78

2 **3**

DISTRICT AND COUNTY	PENDING JULY 1, 1977	NEW FILINGS	TOTAL CASELOAD	TERMINATIONS	PENDING JUNE 30, 1978
lST Gilpin Jefferson	10 942	13 4411	23 5353	9 4380	14 973
TOTAL	952	4424	5376	4389	987
2ND Denver	1985	21543	23528	21235	2293
3RD Huerfano Las Animas	57 211	68 140	125 351	60 103	65 248
TOTAL	268	208	476	163	313
4 T H					
El Paso Teller	994 9	3924 46	4918 55	3716 47	1202 8
TOTAL	1003	3970	4973	3763	1210
5TH Clear Creek Eagle(Eagle) Eagle(Basalt) Eagle(Minturn)	15 96 9	25 131 18 0	40 227 27 0	27 165 12 0	13 62 15 0
Lake	25	207	232	194	38
Summit	68	191	259	164	95
TOTAL 6TH	213	572	785	562	223
Archuleta La Plata San Juan	32 119 1	52 312 10	84 431 11	38 289 11	46 142 0
TOTAL	152	374	526	338	188
7TH Delta Gunnison Hinsdale Montrose(Montrose) Montrose(Nucla) Ouray San Miguel	103 81 0 40 0 19 4	180 205 5 198 60 17 29	283 286 5 238 60 36 33	235 208 3 195 59 17 14	48 78 2 43 1 19 19
TOTAL	247	694	941	731	210
8TH Jackson Larimer County ²	1 425	3 1442	4 1867	0 1418	4 449
TOTAL	426	1445	1871	1418	453
9TH Garfield(Glenwood) Garfield(Rifle) Pitkin Rio Blanco(Meeker) Rio Blanco(Rangel) TOTAL	19 87) 19	109 108 101 20 45 383	148 127 188 39 68	100 97 90 17 28	48 30 98 22 40
10TAL	101	203	570	332	238
Pueblo	395	2520	2915	2370	545
llTH Chaffee Custer Fremont Park	42 3 55 4	94 0 141 9	136 3 196 13	114 2 88	22 1 108
TOTAL	104	244	13 348	5 209	8 139

¹Small Claims cases not included. ²Includes Fort Collins, Estes Park, and Loveland courts.

TABLE XXXIX. (CONTINUED)

DISTRICT AND COUNTY	PENDING JULY 1, 1977	NEW FILINGS	TOTAL CASELOAD	TERMINATIONS	PENDING JUNE 30, 1978
12TH Alamosa Conejos Costilla Mineral Rio Grande Saguache	33 24 6 0 24 14	113 95 6 0 67 22	146 119 12 0 91 36	121 99 8 0 70 29	25 20 4 0 21 7
TOTAL	101	303	404	327	77
13TH Kit Carson Logan Morgan(Ft. Morgan) Morgan(Brush) Phillips Sedgwick Washington Yuma	17 55 136 7 8 4 5 10	115 35 300 19 11 3 30 88	132 90 436 26 19 7 35 98	99 65 311 15 15 4 20 77	33 25 125 11 4 3 15 21
TOTAL	242	601	843	606	237
14TH Grand Moffat(Craig) Moffat(Dinosaur) Routt	56 202 0 103	115 315 4 131	171 517 4 234	89 311 2 115	82 206 2 119
TOTAL	361	565	926	517	409
15TH Baca Cheyenne Kiowa Prowers	30 8 6 102	31 6 4 178	61 14 10 280	47 0 9 137	14 14 1 143
TOTAL	146	219	365	193	172
l6TH Bent Crowley Otero	15 7 72	22 15 195	37 22 267	29 18 180	8 4 87
TOTAL	94	232	326	227	99
17TH Adams	1192	5792	6984	5069	1915
18TH Arapahoe (Littleton) Arapahoe (Aurora) Douglas Elbort Lincoln	794 279 52 17 40	2703 1111 115 25 60	3497 1390 167 42 100	2842 741 120 23 70	655 649 47 19 30
TOTAL	1182	4014	5196	3796	1400
19TH Weld	733	1630	2363	1615	748
20TH Boulder	606	2142	2748	2221	527
21ST Mesa	857	2070	2927	1733	1194
22ND Dolores Montezuma	1 24	3 103	4 127	1 111	3 16
TOTAL	25	106	131	112	19
STATE TOTAL WITHOUT DENVER	9486	32508	41994	30691	11303
STATE TOTAL WITH DEN	VER 11471	54051	65522	51926	13596

1Small Claims cases not included,

•

TABLE XL.	CIVIL SMALL	CLAIMS C	CASEFLOW IN	THE COUNTY	COURTS
	BY DISTRI	CT AND CO	DUNTY - FY	1977-78	

/

9

.

DISTRICT AND COUNTY	PENDING JULY 1, 1977	NEW FILINGS	TOTAL CASELOAD	TERMINATIONS	PENDING JUNE 30, 1978
lST Gilpin Jefferson	1 210	8 1105	9 1315	6 885	3 430
TOTAL	211	1113	1324	891	433
2ND Denver	186	2339	2525	2202	323
3RD Huerfano Las Animas	4	17 29	21 33	12 28	9 5
TOTAL	8	46	54	40	14
4тн	-				
El Paso Teller	135 3	1193 11	1328 14	1030 14	298 0
TOTAL	138	1204	1342	1044	298
5TH Clear Creek Eagle(Eagle) Eagle(Basalt) Eagle(Minturn)	3 11 0 0	28 86 16 0	31 97 16 0	30 62 6 0 58	1 35 10 0
Lake Summit	3 24	68 110	71 134	101	13 33
TOTAL	41	308	349	257	92
6TH Archuleta La Plata San Juan	1 7 2	13 112 17	14 119 19	9 105 16	5 14 3
TOTAL	10	142	152	130	22
7TH Delta Gunnison Hinsdale Montrose(Montrose) Montrose(Nucla) Ouray San Miguel	13 5 0 9 0 1 13	41 49 5 78 4 8 21	54 54 5 87 4 9 34	49 40 5 77 3 9 25	5 14 0 10 1 0 9
TOTAL	41	206	247	208	39
8TH Jackson Larimer County ^l	4 114	17 469	21 583	17 414	4 169
TOTAL	118	486	604	431	173
9TH Garfield (Glenwood) Garfield (Rifle) Pitkin Rio Blanco (Meeker) Rio Blanco (Rangely)	35 11 33 1 0	87 29 148 24 10	122 40 181 25 10	93 39 136 20 6	29 1 45 5 4
TOTAL	80	298	378	294	84
lOTH Pueblo	33	319	352	279	73
llTH Chaffee Custer Fremont Park	2 2 6 0	30 11 116 9	32 13 122 9	31 7 70 7	1 6 52 2
TOTAL	10	166	176	115	61

¹ Includes Fort Collins, Estes Park, and Loveland courts.

TABLE XL. (CONTINUED)

l

. . .

-- 1

DISTRICT AND COUNTY	PENDING JULY 1, 1977	NEW FILINGS	TOTAL CASELOAD	TERMINATIONS	PENDING JUNE 30, 1978
l2TH Alamosa Conejos Costilla Mineral Rio Grande Saguache	32 4 0 5 6	68 50 2 5 34 13	100 54 5 39 19	72 40 2 3 26 16	28 14 0 2 13 3
TOTAL	47	172	219	159	60
l3TH Kit Carson Logan Morgan(Ft. Morgan) Morgan(Brush) Phillips Sedgwick Washington Yuma	0 19 4 1 2 2 0 2	2 74 47 14 20 8 13 20	2 93 51 15 22 10 13 22	1 76 31 11 18 8 12 13	1 17 20 4 4 2 1 9
TOTAL	30	198	228	170	58
l4TH Grand Moffat(Craig) Moffat(Dinosaur) Routt	1 3 0 10	6 27 4 60	7 30 4 70	7 20 4 44	0 10 0 26
TOTAL	14	97	111	75	36
15TH Baca Cheyenne Kiowa Prowers	3 0 1 2	38 3 0 41	41 3 1 43	32 2 1 28	9 1 0 15
TOTAL	6	82	88	63	25
l6TH Bent Crowley Otero	3 0 23	15 8 159	18 8 182	16 8 127	2 0 55
TOTAL 17TH Adams	26 104	182 683	208 787	151 594	57 193
l8TH Arapahoe(Littleton) Arapahoe(Aurora) Douglas Elbert Lincoln	83 42 14 2 2	539 334 78 18 23	622 376 92 20 25	533 334 83 17 20	39 42 9 3 5
TOTAL	143	992	1135	987	148
19TH Weld	47	328	375	295	80
20TH Boulder	170	730	900	665	235
21ST Mesa	40	158	198	98	100
22ND Dolores Montezuma	0 7	7 38	7 45	7 34	0 11
TOTAL	7	45	52	41	11
STATE TOTAL WITHOUT DENVER	1324	7955	9279	6987	2292
STATE TOTAL WITH DE	NVER 1510	10294	11804	9189	2615

14.

TABLE XLI. TRAFFIC CASEFLOW IN THE COUNTY COURTS BY DISTRICT AND COUNTY - FY 1977-78

2

ļ

ľ

```

| DISTRICT<br>AND COUNTY                    | PENDING<br>JULY 1, 1977 | NEW<br>FILINGS | TOTAL<br>CASELOAD | TERMINATIONS | PENDING<br>JUNE 30, 1978 |
|-------------------------------------------|-------------------------|----------------|-------------------|--------------|--------------------------|
| lST<br>Gilpin<br>Jefferson                | 118<br>2333             | 654<br>13228   | 772<br>15561      | 604<br>14119 | 158<br>1442              |
| TOTAL                                     | 2451                    | 13882          | 16333             | 14723        | 1610                     |
| 2ND<br>Denver                             | 2343                    | 8113           | 10456             | 7767         | 2689                     |
| 3RD<br>Huerfano<br>Las Animas             | 265<br>581              | 1066<br>1343   | 1351<br>2130      | 1035<br>1438 | 316<br>692               |
| TOTAL                                     | 846                     | 2635           | 3481              | 2473         | 1008                     |
| 4 TH                                      | 010                     | 203.7          | 0101              | 4.113        | 1008                     |
| El Paso<br>Teller                         | 4576<br>68              | 14405<br>427   | 18981<br>495      | 14904<br>423 | 4077<br>72               |
| TOTAL                                     | 4644                    | 14832          | 19476             | 15327        | 4149                     |
| 5TH                                       | 1241                    | 2242           | 4 E D A           | 2466         |                          |
| Clear Creek<br>Eagle(Eagle)               | 713                     | 3343<br>1522   | 4584<br>2235      | 3466<br>1227 | 1118<br>1008             |
| Eagle (Basalt)                            | 46                      | 164            | 210               | 157          | 53                       |
| Eagle (Minturn)                           | 7                       | 68             | 75                | 39           | 36                       |
| Lake                                      | 95                      | 867            | 962               | 884          | 78                       |
| Summit                                    | 588                     | 2331           | 2919              | 2186         | 733                      |
| TOTAL                                     | 2690                    | 8295           | 10985             | 7959         | 3026                     |
| 6TH<br>Archuleta                          | 108                     | 375            | 40.7              | 20.0         | ~ ~                      |
| La Plata                                  | 640                     | 1992           | 483<br>2632       | 392<br>1655  | 91<br>977                |
| San Juan                                  | 10                      | 25             | 35                | 28           | 7                        |
|                                           |                         |                |                   |              | •                        |
| TOTAL                                     | 758                     | 2392           | 31.50             | 2075         | 1075                     |
| 7тн                                       |                         |                |                   |              |                          |
| Delta                                     | 269                     | 1124           | 1393              | 1198         | 195                      |
| Gunnison                                  | 299                     | 1247           | 1546              | 1027         | 519                      |
| Hinsdale                                  | 3                       | 30             | 33                | 28           | 5                        |
| Montrose (Montrose)                       | 302<br>35               | 1272           | 1574              | 1268         | 306                      |
| Montrose(Nucla)<br>Ouray                  | 35                      | 290<br>219     | 325<br>253        | 239          | 86                       |
| San Miguel                                | 29                      | 212            | 255               | 201<br>213   | 52                       |
| bun niguer                                | 49                      | 27.7           | 44 L              | 213          | 28                       |
| TOTAL<br>8TH                              | 971                     | 4394           | 5365              | 4174         | 1191                     |
| Jackson                                   | 30                      | 130            | 160               | 111          | 49                       |
| Larimer County <sup>1</sup>               | 2314                    | 8324           | 10638             | 7987         | 2651                     |
| TOTAL                                     | 2344                    | 8454           | 10798             | 8098         | 2700                     |
| 9 <b>T</b> H                              |                         |                |                   |              |                          |
| Garfield(Glenwood)                        | 341                     | 1102           | 1443              | 1051         | 392                      |
| Garfield(Rifle)                           | 97                      | 626            | 723               | 578          | 145                      |
| Pitkin                                    | 214                     | 815            | 1029              | 920          | 109                      |
| Rio Blanco(Meeker)<br>Rio Blanco(Rangely) | 39<br>23                | 297            | 336               | 245          | 91                       |
|                                           |                         | 291            | 314               | 263          | 51                       |
| TOTAL                                     | 714                     | 3131           | 3845              | 3057         | 788                      |
| lOTH<br>Pueblo                            | 2323                    | 6716           | 9039              | 6991         | 2048                     |
| 11TH<br>Chaffee                           | 00-                     |                |                   |              |                          |
| Chaffee<br>Custer                         | 237                     | 1531           | 1768              | 1.245        | 523                      |
| Fremont                                   | 2<br>340                | 44<br>1578     | 46<br>1918        | 43           | 3                        |
| Park                                      | 270                     | 996            | 1266              | 1413         | 505                      |
|                                           | <i>6.1</i> U            | 330            | 1400              | 966          | 300                      |
| TOTAL                                     | 849                     | 4149           | 4998              | 3667         | 1331                     |

<sup>1</sup> Includes Fort Collins, Estes Park, and Loveland courts.

•

I

| (CONTINUED) |  |
|-------------|--|
|-------------|--|

.

| DISTRICT<br>AND COUNTY J                                                                                 | PENDING<br>ULY 1, 1977                             | NEW<br>FILINGS                                         | TOTAL<br>CASELOAD                                      | TERMINATIONS                                          | PENDING<br>JUNE 30, 1978                           |
|----------------------------------------------------------------------------------------------------------|----------------------------------------------------|--------------------------------------------------------|--------------------------------------------------------|-------------------------------------------------------|----------------------------------------------------|
| 12TH<br>Alamosa<br>Conejos<br>Costilla<br>Mineral<br>Rio Grande                                          | 234<br>193<br>63<br>57<br>192                      | 1058<br>732<br>566<br>136<br>864                       | 1292<br>925<br>629<br>193<br>1056                      | 1021<br>715<br>533<br>148<br>767                      | 271<br>210<br>96<br>45<br>289                      |
| Saguache<br>TOTAL                                                                                        | 46<br>785                                          | 474<br>3830                                            | 520<br>4615                                            | 421<br>3605                                           | 99<br>1010                                         |
| 13TH                                                                                                     | 705                                                | 2020                                                   | 4013                                                   | 2002                                                  | 1010                                               |
| Kit Carson<br>Logan<br>Morgan(Ft. Morgan)<br>Morgan(Brush)<br>Phillips<br>Sedgwick<br>Washington<br>Yuma | 170<br>356<br>457<br>159<br>31<br>150<br>85<br>152 | 715<br>2458<br>2036<br>762<br>109<br>728<br>278<br>655 | 885<br>2814<br>2493<br>921<br>140<br>878<br>363<br>807 | 647<br>2312<br>1899<br>692<br>92<br>636<br>267<br>632 | 238<br>502<br>594<br>229<br>48<br>242<br>96<br>175 |
| TOTAL                                                                                                    | 1560                                               | 7741                                                   | 9301                                                   | 7177                                                  | 2124                                               |
| 14TH<br>Grand<br>Moffat (Craig)<br>Moffat (Dinosaur)<br>Routt                                            | 259<br>192<br>10<br>240                            | 969<br>1089<br>131<br>1069                             | 1228<br>1281<br>141<br>1309                            | 882<br>847<br>110<br>994                              | 346<br>434<br>31<br>315                            |
| TOTAL                                                                                                    | 701                                                | 3258                                                   | 3959                                                   | 2833                                                  | 1126                                               |
| 15TH<br>Baca<br>Cheyenne<br>Kiowa<br>Prowers                                                             | 89<br>86<br>103<br>268                             | 245<br>261<br>319<br>913                               | 334<br>347<br>422<br>1181                              | 251<br>219<br>295<br>1048                             | 83<br>128<br>127<br>133                            |
| TOTAL                                                                                                    | 546                                                | 1738                                                   | 2284                                                   | 1813                                                  | 471                                                |
| l6TH<br>Bent<br>Crowley<br>Otero                                                                         | 100<br>28<br>436                                   | 417<br>221<br>1830                                     | 517<br>249<br>2266                                     | 393<br>199<br>1594                                    | 124<br>50<br>672                                   |
| TOTAL                                                                                                    | 564                                                | 2468                                                   | 3032                                                   | 2186                                                  | 846                                                |
| 17TH<br>Adams                                                                                            | 5882                                               | 13595                                                  | 19477                                                  | 13880                                                 | 5597                                               |
| 18TH<br>Arapahoe (Littleton)<br>Arapahoe (Aurora)<br>Douglas<br>Elbert<br>Lincoln                        | 1599<br>1772<br>1816<br>126<br>146                 | 6555<br>5767<br>5746<br>516<br>840                     | 8154<br>7539<br>7562<br>642<br>986                     | 6185<br>5104<br>5572<br>496<br>848                    | 1969<br>2435<br>1990<br>146<br>138                 |
| TOTAL                                                                                                    | 5459                                               | 19424                                                  | 24883                                                  | 18205                                                 | 6678                                               |
| 19TH<br>Weld                                                                                             | 2420                                               | 8715                                                   | 11135                                                  | 8299                                                  | 2836                                               |
| 20TH<br>Boulder                                                                                          | 3934                                               | 10009                                                  | 13943                                                  | 9165                                                  | 4778                                               |
| 21ST<br>Mesa                                                                                             | 829                                                | 4094                                                   | 4923                                                   | 4035                                                  | 888                                                |
| 22ND<br>Dolores<br>Montezuma                                                                             | 7<br>142                                           | 104<br>1134                                            | 111<br>1276                                            | 80<br>1090                                            | 31<br>186                                          |
| TOTAL                                                                                                    | 149                                                | 1238                                                   | 1387                                                   | 1170                                                  | 217                                                |
| STATE TOTAL<br>WITHOUT DENVER                                                                            | 41419                                              | 144990                                                 | 186409                                                 | 140912                                                | 45497                                              |
| STATE TOTAL WITH DENVE                                                                                   | R 43762                                            | 153103                                                 | 196865                                                 | 148679                                                | 48186                                              |

#### TABLE XLII. MISDEMEANOR CASEFLOW IN THE COUNTY COURTS BY DISTRICT AND COUNTY - FY 1977-78

| DISTRICT<br>AND COUNTY        | PENDING<br>JULY 1, 1977 | NEW<br>FILINGS | TOTAL<br>CASELOAD | TERMINATIONS | PENDING<br>JUNE 30, 1978 |
|-------------------------------|-------------------------|----------------|-------------------|--------------|--------------------------|
| lST<br>Gilpin<br>Jefferson    | 68<br>400               | 151<br>2751    | 219<br>3151       | 130<br>2405  | 89<br>746                |
| TOTAL                         | 468                     | 2902           | 3370              | 2535         | 835                      |
| 2ND<br>Denver                 | 276                     | 1733           | 2009              | 1712         | 297                      |
| 3RD<br>Huerfano<br>Las Animas | 46<br>136               | 99<br>293      | 145<br>429        | 77<br>247    | 68<br>182                |
| TOTAL                         | 182                     | 392            | 574               | 324          | 250                      |
| 4TH                           |                         | J.) 4          | 374               | 344          | 250                      |
| El Paso<br>Teller             | 3385<br>23              | 5291<br>111    | 8576<br>134       | 4770<br>100  | 3806<br>34               |
| TOTAL.                        | 3308                    | 5402           | 8710              | 4870         | 3840                     |
| STH Charles                   | 0.5 5                   |                |                   |              |                          |
| Clear Creek<br>Eagle(Eagle)   | 237<br>29               | 212<br>182     | 449<br>211        | 357<br>134   | 92<br>77                 |
| Eagle (Basalt)                | 5                       | 39             | 44                | 42           | 2                        |
| Eagle (Minturn)               | 18                      | 29             | 47                | 15           | 32                       |
| Lake                          | 21                      | 207            | 228               | 191          | 37                       |
| Summit                        | 62                      | 324            | 386               | 279          | 107                      |
| total.<br>6th                 | 372                     | 993            | 1365              | 1018         | 347                      |
| Archuleta                     | 16                      | 39             | 55                | 44           | 11                       |
| La Plata                      | 84                      | 215            | 299               | 132          | 167                      |
| San Juan                      | 1                       | 5              | 6                 | 5            | i                        |
| TOTAL                         | 101                     | 259            | 360               | 181          | 179                      |
| 7TH                           |                         |                |                   |              |                          |
| Delta                         | 6                       | 77             | 83                | 69           | 14                       |
| Gunnison                      | 52                      | 222            | 274               | 173          | 101                      |
| Hinsdale                      | 0                       | 8              | 8                 | 6            | 2                        |
| Montrose (Montrose)           | 52                      | 204            | 256               | 163          | 93                       |
| Montrose(Nucla)<br>Ouray      | 1<br>20                 | 28<br>12       | 29<br>32          | 17           | 12                       |
| San Miguel                    | 25                      | 24             | 49                | 24<br>7      | 8<br>42                  |
| TOTAL                         |                         |                |                   |              |                          |
|                               | 156                     | 575            | 731               | 459          | 272                      |
| 8TH<br>Jackson                | 15                      | 33             | 48                | ~~           | ••                       |
| Larimer County <sup>1</sup>   | 822                     | 1964           | 2786              | 37<br>1747   | 11<br>1039               |
| TOTAL                         | 837                     | 1997           | 2834              | 1784         | 1050                     |
| 9TH                           |                         |                |                   |              |                          |
| Garfield(Glenwood)            | 52                      | 113            | 165               | 106          | 59                       |
| Garfield (Rifle)              | 20                      | 122            | 142               | 114          | 28                       |
| Pitkin                        | 88                      | 190            | 278               | 187          | 91                       |
| Rio Blanco (Meeker)           | 9                       | 78             | 87                | 73           | 14                       |
| Rio Blanco(Rangely)           | 11                      | 41             | 52                | 36           | 16                       |
| TOTAL                         | 180                     | 544            | 724               | 516          | 208                      |
| lOTH<br>Pueblo                | 543                     | 1124           | 1677              | 0.5.5        |                          |
|                               | 243                     | 1130           | 1673              | 935          | 738                      |
| llTH<br>Chaffee               | 21                      | 300            | 100               | 1            |                          |
| Custer                        | 6                       | 157<br>24      | 178<br>30         | 102<br>21    | 76                       |
| Fremont                       | 15Ž                     | 287            | 439               | 256          | 9<br>183                 |
| Park                          | 63                      | 156            | 219               | 134          | 85                       |
| TOTAL                         | 242                     | 624            | 866               | 513          | 353                      |
|                               |                         |                |                   |              |                          |

<sup>1</sup> Includes Fort Collins, Estes Park, and Loveland courts.

#### TABLE XLII. (CONTINUED)

Ē

| DISTRICT<br>AND COUNTY                                                                                             | PENDING<br>JULY 1, 1977                   | NEW<br>FILINGS                                 | TOTAL<br>CASELOAD                                | TERMINATIONS                                   | PENDING<br>JUNE 30, 1978                    |
|--------------------------------------------------------------------------------------------------------------------|-------------------------------------------|------------------------------------------------|--------------------------------------------------|------------------------------------------------|---------------------------------------------|
| 12TH<br>Alamosa<br>Conejos<br>Costilla<br>Mineral<br>Rio Grande<br>Saguache                                        | 91<br>26<br>12<br>2<br>42<br>5            | 202<br>76<br>77<br>10<br>75<br>55              | 293<br>102<br>89<br>12<br>117<br>60              | 196<br>91<br>80<br>10<br>67<br>43              | 97<br>11<br>9<br>2<br>50<br>17              |
| TOTAL                                                                                                              | 178                                       | 495                                            | 673                                              | 487                                            | 186                                         |
| l3TH<br>Kit Carson<br>Logan<br>Morgan (Ft. Morgan)<br>Morgan (Brush)<br>Phillips<br>Sedgwick<br>Washington<br>Yuma | 36<br>47<br>59<br>13<br>1<br>17<br>8<br>8 | 78<br>147<br>252<br>99<br>20<br>16<br>13<br>68 | 114<br>194<br>311<br>112<br>21<br>33<br>21<br>76 | 72<br>149<br>187<br>80<br>12<br>18<br>17<br>51 | 42<br>45<br>124<br>32<br>9<br>15<br>4<br>25 |
| TOTAL                                                                                                              | 189                                       | 693                                            | 882                                              | 586                                            | 296                                         |
| l4TH<br>Crand<br>Moffat (Craig)<br>Moffat (Dinosaur)<br>Routt                                                      | 95<br>22<br>0<br>55                       | 181<br>185<br>8<br>199                         | 276<br>207<br>8<br>254                           | 185<br>128<br>4<br>214                         | 91<br>79<br>4<br>40                         |
| TOTAL                                                                                                              | 172                                       | 573                                            | 745                                              | 531                                            | 214                                         |
| 15TH<br>Baca<br>Cheyenne<br>Kiowa<br>Prowers                                                                       | 15<br>43<br>2<br>22                       | 41<br>20<br>7<br>69                            | 56<br>63<br>9<br>91                              | 27<br>16<br>7<br>49                            | 29<br>47<br>2<br>42                         |
| TOTAL                                                                                                              | 82                                        | 137                                            | 219                                              | 99                                             | 120                                         |
| 16TH<br>Bent<br>Crowley<br>Otero                                                                                   | 7<br>5<br>48                              | 17<br>34<br>268                                | 24<br>39<br>316                                  | 20<br>30<br>215                                | 4<br>9<br>101                               |
| TOTAL                                                                                                              | 60                                        | 319                                            | 379                                              | 265                                            | 114                                         |
| 17TH<br>Adams                                                                                                      | 1722                                      | 1366                                           | 3088                                             | 1864                                           | 1224                                        |
| 18TH<br>Arapahoe(Littleton)<br>Arapahoe(Aurora)<br>Douglas<br>Elbert<br>Lincoln                                    | 437<br>680<br>144<br>5<br>22              | 1278<br>1337<br>241<br>22<br>49                | 1715<br>2017<br>385<br>27<br>71                  | 1201<br>1286<br>258<br>17<br>55                | 514<br>731<br>127<br>10<br>16               |
| TOTAL                                                                                                              | 1288                                      | 2927                                           | 4215                                             | 2817                                           | 1398                                        |
| 19тн<br>Weld                                                                                                       | 737                                       | 1261                                           | 1.998                                            | 1074                                           | 924                                         |
| 20TH<br>Boulder                                                                                                    | 1175                                      | 1793                                           | 2968                                             | 1865                                           | 1103                                        |
| 21ST<br>Mesa                                                                                                       | 174                                       | 783                                            | 957                                              | 672                                            | 285                                         |
| 22ND<br>Dolores<br>Montezuma                                                                                       | 1<br>41                                   | 16<br>159                                      | 17<br>200                                        | 14<br>152                                      | 3<br>48                                     |
| TOTAL                                                                                                              | 42                                        | 175                                            | 217                                              | 166                                            | 51                                          |
| STATE TOTAL<br>WITHOUT DENVER                                                                                      | 12208                                     | 25340                                          | 37548                                            | 23561                                          | 13987                                       |
| STATE TOTAL WITH DEN                                                                                               | IVER 12484                                | 27073                                          | 39557                                            | 25273                                          | 14284                                       |

.

## TABLE XLIII. TOTAL CASELOAD<sup>1</sup> IN THE COUNTY COURTS BY DISTRICT AND COUNTY - FY 1977-78

-26

P

| DISTRICT<br>AND COUNTY                    | PENDING<br>JULY 1, 1977 | NEW<br>FILINGS | TOTAL<br>CASELOAD | TERMINATIONS | PENDING<br>JUNE 30, 1978 |
|-------------------------------------------|-------------------------|----------------|-------------------|--------------|--------------------------|
| lST<br>Gilpin<br>Jefferson                | 197<br>3885             | 826<br>21495   | 1023<br>25380     | 749<br>21789 | 274<br>3591              |
| TOTAL                                     | 4082                    | 22321          | 26403             | 22538        | 3865                     |
| 2ND<br>Denver                             | 4790                    | 33728          | 38518             | 32916        | 5602                     |
| 3RD<br>Huerfano<br>Las Animas             | 372<br>932              | 1270<br>2011   | 1642<br>2943      | 1184<br>1816 | 458<br>1127              |
| TOTAL                                     | 1304                    | 3281           | 4585              | 3000         | 1585                     |
| 4TH                                       | 0000                    | 24012          | 22002             | 04400        |                          |
| El Paso<br>Teller                         | 8990<br>103             | 24813<br>595   | 33803<br>698      | 24420<br>584 | 9383<br>114              |
| Total                                     | 9093                    | 25408          | 34501             | 25004        | 9497                     |
| 5TH<br>Clear Creek                        | 1496                    | 3608           | 5104              | 3880         | 1224                     |
| Eagle(Eagle)                              | 849                     | 1921           | 2770              | 1588         | 1182                     |
| Eagle (Basalt)<br>Eagle (Minturn)         | 60<br>25                | 237<br>97      | 297<br>122        | 217<br>54    | 80<br>68                 |
| Lake                                      | 144                     | 1349           | 1493              | 1327         | 166                      |
| Summit                                    | 742                     | 2956           | 3698              | 2730         | 968                      |
| TOTAL                                     | 3316                    | 10168          | 13484             | 9796         | 3688                     |
| бтн                                       |                         | 480            | 484               |              |                          |
| Archuleta<br>La Plata                     | 157<br>850              | 479<br>2631    | 636<br>3481       | 483<br>2181  | 153<br>1300              |
| San Juan                                  | 14                      | 57             | 71                | 60           | 11                       |
| TOTAL                                     | 1021                    | 3167           | 4188              | 2724         | 1464                     |
| 7TH                                       |                         |                |                   |              |                          |
| Delta                                     | 391                     | 1422           | 1813              | 1551         | 262                      |
| Gunnison                                  | 437                     | 1723           | 2160              | 1448         | 712                      |
| Hinsdale                                  | 3                       | 48             | 51                | 43           | 8                        |
| Montrose (Montrose)<br>Montrose (Nucla)   | 403<br>36               | 1752<br>382    | 2155<br>418       | 1703<br>318  | 452<br>100               |
| Ouray                                     | 74                      | 256            | 330               | 251          | 79                       |
| San Miguel                                | 71                      | 286            | 357               | 259          | 98                       |
| TOTAL                                     | 1415                    | 5869           | 7284              | 5573         | 1711                     |
| 8тн                                       |                         |                |                   |              |                          |
| Jackson<br>Larimer County <sup>2</sup>    | 50<br>3675              | 183<br>12199   | 233<br>15874      | 165<br>11566 | 68<br>4308               |
| TOTAL                                     | 3725                    | 12382          | 16107             | 11731        | 4376                     |
| 9тн                                       |                         |                | 20207             | ****         | 4370                     |
| Garfield(Glenwood)                        | 467                     | 1411           | 1878              | 1350         | 528                      |
| Garfield(Rifle)                           | 147                     | 885            | 1032              | 828          | 204                      |
| Pitkin                                    | 422                     | 1254           | 1676              | 1333         | 343                      |
| Rio Blanco(Meeker)<br>Rio Blanco(Rangely) | 68<br>57                | 419<br>387     | 487<br>444        | 355<br>333   | 132<br>111               |
| uro preudo(ucuiger])                      |                         |                | 344               | 222          | ىلە بىلە بىلە<br>م       |
| TOTAL<br>10TH                             | 1161                    | 4356           | 5517              | 4199         | 1.318                    |
| Pueblo                                    | 3294                    | 10685          | 13979             | 10575        | 3404                     |
| llTH<br>Chaffee                           | 302                     | 1812           | <b>11</b>         | 1400         | ~ ~ n                    |
| Custer                                    | 13                      | 79             | 2114<br>92        | 1492<br>73   | 622<br>19                |
| Fremont                                   | 553                     | 2122           | 2675              | 1827         | 848                      |
| Park                                      | 337                     | 1170           | 1507              | 1112         | 395                      |
| TOTAL                                     | 1205                    | 5183           | 6388              | 4504         | 1884                     |

1 Total caseload includes total of Civil, Small Claims Civil, Traffic, and Misdemeanor cases. 2 Includes Fort Collins, Estes Park, and Loveland courts.

1

| DISTRICT<br>AND COUNTY                                                                                           | PENDING<br>JUNY 1, 1977                            | NEW<br>FILINGS                                         | TOTAL<br>CASELOAD                                         | TERMINATIONS                                           | PENDING<br>JUNE 30, 1978                            |
|------------------------------------------------------------------------------------------------------------------|----------------------------------------------------|--------------------------------------------------------|-----------------------------------------------------------|--------------------------------------------------------|-----------------------------------------------------|
| 1279<br>Alamosa<br>Conejos<br>Costilla<br>Mineral<br>Rio Grande<br>Saguache                                      | 390<br>247<br>81<br>59<br>263<br>71                | 1441.<br>953<br>651<br>151<br>1040<br>564              | 1831<br>1200<br>732<br>210<br>1303<br>635                 | 1410<br>945<br>623<br>161<br>930<br>509                | 421<br>255<br>109<br>49<br>373<br>126               |
| TOTAL                                                                                                            | 1111                                               | 4800                                                   | 5911                                                      | 4578                                                   | 1333                                                |
| 13TH<br>Kit Carson<br>Logan<br>Morgan(Ft. Morgan)<br>Morgan(Brush)<br>Phillips<br>Sedgwick<br>Washington<br>Yuma | 223<br>477<br>656<br>180<br>42<br>173<br>98<br>172 | 910<br>2714<br>2635<br>894<br>160<br>755<br>334<br>831 | 1133<br>3191<br>3291<br>1074<br>202<br>928<br>432<br>1003 | 819<br>2602<br>2428<br>798<br>137<br>666<br>316<br>773 | 314<br>589<br>863<br>276<br>65<br>262<br>116<br>230 |
| TOTAL                                                                                                            | 2021                                               | 9233                                                   | 11254                                                     | 8539                                                   | 2715                                                |
| 14TH<br>Grand<br>Moffat(Craiy)<br>Moffat(Dinosaur)<br>Routt                                                      | 411<br>419<br>10<br>408                            | 1271<br>1616<br>147<br>1459                            | 1682<br>2035<br>157<br>1867                               | 1163<br>1306<br>120<br>1367                            | 519<br>729<br>37<br>500                             |
| TOTAL                                                                                                            | 1248                                               | 4493                                                   | 5741                                                      | 3956                                                   | 1785                                                |
| 15TH<br>Baca<br>Cheyenne<br>Kiowa<br>Prowers                                                                     | 137<br>137<br>112<br>394                           | 355<br>290<br>330<br>1201                              | 492<br>427<br>442<br>1595                                 | 357<br>237<br>312<br>1262                              | 135<br>190<br>130<br>333                            |
| TOTAL                                                                                                            | 780                                                | 2176                                                   | 2956                                                      | 2168                                                   | 788                                                 |
| l6TH<br>Bent<br>Crowley<br>Otero                                                                                 | 125<br>40<br>579                                   | 471<br>278<br>2452                                     | 596<br>318<br>3031                                        | 458<br>255<br>2115                                     | 138<br>63<br>916                                    |
| TOTAL                                                                                                            | 744                                                | 3201                                                   | 3945                                                      | 2828                                                   | 1117                                                |
| 17TH<br>Adams                                                                                                    | 8900                                               | 21436                                                  | 30336                                                     | 21407                                                  | 8929                                                |
| 13TH<br>Arapahoe (Littleton)<br>Arapahoe (Aurora)<br>Douglas<br>Blbert<br>Lincoln                                | 2913<br>2773<br>2026<br>150<br>210                 | 11075<br>8549<br>6180<br>581<br>972                    | 13988<br>11322<br>8206<br>731<br>1182                     | 10761<br>7465<br>6033<br>557<br>993                    | 3227<br>3857<br>2173<br>178<br>189                  |
| TOTAL                                                                                                            | 8072                                               | 27357                                                  | 35429                                                     | 25805                                                  | 9624                                                |
| 19TH<br>Weld                                                                                                     | 3937                                               | 11934                                                  | 15871                                                     | 11283                                                  | 4588                                                |
| 20TH<br>Boulder                                                                                                  | 5885                                               | 14674                                                  | 20559                                                     | 13916                                                  | 6643                                                |
| 21ST<br>Mesa                                                                                                     | 1900                                               | 7105                                                   | 9005                                                      | 6538                                                   | 2467                                                |
| 22ND<br>Dolores<br>Montezuma                                                                                     | 9<br>214                                           | 130<br>1434                                            | 139<br>1648                                               | 102<br>1387                                            | 37<br>261                                           |
| TOTAL                                                                                                            | 223                                                | 1564                                                   | 1787                                                      | 1489                                                   | 298                                                 |
| STATE TOTAL<br>WITHOUT DENVER                                                                                    | 64437                                              | 210793                                                 | 275230                                                    | 202151                                                 | 73079                                               |
| STATE TOTAL WITH DEN                                                                                             | VER 69227                                          | 244521                                                 | 313748                                                    | 235067                                                 | 78681                                               |

 $^{1}\ensuremath{\text{Total}}$  caseload includes total of Civil, Small Claims, Traffic, and Misdemeanor cases.

### TABLE XLIV. FELONY PRELIMINARIES IN THE COUNTY COURT BY TYPE - FY 1977-78

4

, A

1. a'

je.

5

Ĺ

| DISTRICT<br>AND COUNTY                                                                                         | FELONY ADVISEMENTS<br>(NO COMPLAINTS LODGED) | FELONY COMPLAINTS<br>LODGED          | PRELIMINARY<br>HEARINGS           | TOTAL FELONY<br>PRELIMINARIES           |
|----------------------------------------------------------------------------------------------------------------|----------------------------------------------|--------------------------------------|-----------------------------------|-----------------------------------------|
| lST<br>Gilpin<br>Jefferson                                                                                     | 4<br>493                                     | 18<br>1808                           | 5<br>302                          | 27<br>2603                              |
| TOTAL                                                                                                          | 497                                          | 1826                                 | 307                               | 2630                                    |
| 2ND<br>Denver                                                                                                  | 0                                            | 2527                                 | 1311                              | 3838                                    |
| 3RD<br>Huerfano<br>Las Animas                                                                                  | 0<br>0                                       | 0<br>0                               | 0<br>0                            | 0                                       |
| TOTAL                                                                                                          | 0                                            | 0                                    | 0                                 | 0                                       |
| 4TH                                                                                                            |                                              |                                      |                                   |                                         |
| El Paso<br>Teller                                                                                              | 1819<br>24                                   | 0<br>0                               | 34<br>0                           | 1853<br>24                              |
| TOTAL                                                                                                          | 1843                                         | 0                                    | 34                                | 1877                                    |
| 5TH<br>Clear Creek<br>Eagle (Eagle)<br>Eagle (Basalt)<br>Eagle (Minturn)<br>Lake<br>Summit                     | 0<br>26<br>4<br>3<br>18<br>5                 | 92<br>65<br>7<br>11<br>68            | 7<br>9<br>2<br>6<br>23            | 99<br>100<br>13<br>20<br>109            |
| TOTAL                                                                                                          | 56                                           | 122                                  | 16                                | 143                                     |
| бтн                                                                                                            | 50                                           | 365                                  | 63                                | 484                                     |
| Archuleta<br>La Plata<br>San Juan                                                                              | 0<br>13<br>0                                 | 0<br>7<br>0                          | 0<br>1<br>0                       | 0<br>21<br>0                            |
| TOTAL                                                                                                          | 13                                           | 7                                    | 1                                 | 21                                      |
| 7TH<br>Delta<br>Gınnison<br>Hinsdale<br>Montrose (Montrose<br>Montrose (Nucla)<br>Ouray<br>San Miguel<br>TOTAL | 10<br>0<br>5                                 | 66<br>44<br>3<br>71<br>20<br>4<br>13 | 29<br>1<br>0<br>15<br>8<br>9<br>1 | 152<br>54<br>6<br>144<br>38<br>13<br>19 |
| 8TH                                                                                                            | 142                                          | 221                                  | 63                                | 426                                     |
| Jackson<br>Larimer County 1                                                                                    | 2<br>483                                     | 7<br>8                               | 4<br>0                            | 13<br>491                               |
| to pal                                                                                                         | 485                                          | 15                                   | 4                                 | 504                                     |
| 9TH<br>Garfield (Glenwood<br>Garfield (Rifle)<br>Pitkin<br>Rio Blanco (Meeken<br>Rio Blanco (Rangel            | 1<br>32<br>3                                 | 0<br>2<br>32<br>10<br>15             | 0<br>0<br>1<br>9<br>. 1           | 2<br>3<br>65<br>22<br>21                |
| TOTAL                                                                                                          | <b>4 S</b>                                   | 59                                   | 11                                | 116                                     |
| l0TH<br>Pueblo                                                                                                 | 626                                          | 550                                  | 233                               | 1409                                    |
| llTH<br>Chaffee<br>Custer<br>Fremont<br>Park                                                                   | . 34<br>0<br>16<br>15                        | 2<br>5<br>60<br>20                   | 0<br>1<br>40<br>6                 | 36<br>6<br>125<br>41                    |
| TOTAL                                                                                                          | 65                                           | 87                                   | 47                                | 199                                     |

1 Include Fort Collins, Estes Park, and Loveland courts.

,

-154-

#### TABLE XLIV. (Continued)

.

•

| DISTRICT<br>AND COUNTY (                | FELONY ADVISEMENTS<br>(NO COMPLAINTS LODGED) | FELONY COMPLAINTS<br>LODGED | PRELIMINARY<br>HEARINGS | TOTAL FELONY<br>PRELIMINARIES |
|-----------------------------------------|----------------------------------------------|-----------------------------|-------------------------|-------------------------------|
| 12TH<br>Alamosa                         | 16                                           | 51                          | 33                      | 100                           |
| Conejos                                 | 12                                           | 22                          | 13                      | 47                            |
| Costilla                                | 2                                            | 9                           | 1                       | 12                            |
| Mineral                                 | 1                                            | 7                           | 3                       | 11                            |
| Rio Grande                              | 29                                           | 58                          | 19                      | 106                           |
| Saguache                                | 9                                            | 28                          | 20                      | 57                            |
| TOTAL                                   | 69                                           | 175                         | 89                      | 333                           |
| 13тн                                    |                                              |                             |                         |                               |
| Kít Carson                              | 16                                           | 12                          | 0                       | 28                            |
| Logan                                   | 34                                           | 5                           | 0                       | 39                            |
| Morgan (Ft. Morgan                      | n) 9                                         | 0                           | 0                       | 9                             |
| Morgan (Brush)                          | 0                                            | 0<br>6                      | 0                       | 0                             |
| Phillips                                | Ô                                            | 6                           | 5                       | 11                            |
| Sedgwick                                | 2                                            | 4                           | 0                       | 6                             |
| Washington                              | 1                                            | 3                           | 0                       | 4                             |
| Yuma                                    | 6                                            | 0                           | 1                       | 7                             |
| TOTAL                                   | 68                                           | 30                          | 6                       | 104                           |
| 14TH                                    |                                              | 50                          | Ŭ                       | 104                           |
| Grand                                   | 17                                           | 76                          | <u>ت</u>                | 112                           |
| Moffat (Craig)                          | 21                                           | 45                          | 22                      | 88                            |
| Moffat (Dinosaur)                       | 0                                            | 0                           | Ó                       | 0                             |
| Routt                                   | 45                                           | 65                          | 29                      | 139                           |
| TOTAL                                   | 83                                           | 186                         | 70                      | 339                           |
| IOIAL                                   | 55                                           | 200                         | 70                      | 100                           |
| 15TH                                    |                                              |                             |                         |                               |
| Baca                                    | 10                                           | Ô                           | 0                       | 10                            |
| Cheyenne                                | 3                                            | 2                           | 0                       | 5                             |
| Kiowa                                   | 0                                            | 0                           | 0                       | 0                             |
| Prowers                                 | 2                                            | 2                           | 0                       | 4                             |
| TOTAL                                   | 15                                           | 4                           | 0                       | 19                            |
| 16TH                                    | •                                            |                             | -                       | <u>^</u>                      |
| Bent                                    | 0                                            | 0                           | 0                       | 0                             |
| Crowley                                 | 0                                            | 0                           | 0                       | 0                             |
| Otero                                   | 0                                            | 0                           | 0                       | 0                             |
| TOTAL                                   | 0                                            | 0                           | 0                       | 0                             |
| 17TH                                    |                                              |                             |                         |                               |
| Adams                                   | 199                                          | 932                         | 261                     | 1392                          |
| 18TH                                    | 279                                          | 5                           | 0                       | 283                           |
| Arapahoe (Littletc<br>Arapahoe (Aurora) | on) 278<br>311                               | . 1                         | 0                       | 312                           |
|                                         |                                              | Ŭ Ū                         | -                       |                               |
| Douglas<br>Elbert                       | 44<br>5                                      | 9                           | 0 4                     | 44<br>18                      |
| Lincoln                                 | 2                                            | 13                          | 3                       | 18                            |
|                                         | -<br>640                                     | 28                          | 7                       | 675                           |
| TOTAL                                   | 040                                          | 28                          | 1                       | 675                           |
| 19тн<br>Моl <i>д</i>                    | <i>د</i> ۲۸                                  | 0                           | 0                       | 113                           |
| Weld                                    | 413                                          | U                           | U                       | 413                           |
| 20тн                                    |                                              |                             |                         | . <u>.</u>                    |
| Boulder                                 | 477                                          | 100                         | 37                      | 614                           |
| 21ST                                    |                                              |                             |                         |                               |
| Mesa                                    | 163                                          | 266                         | 82                      | 511                           |
| 00100                                   |                                              |                             |                         |                               |
| 22ND .                                  | â                                            | 0                           | 0                       | 0                             |
| Dolores                                 | 0                                            | 0                           | 0                       |                               |
| Montezuma                               | 25                                           | 58                          | 18                      | 101                           |
| TOTAL                                   | 25                                           | 58                          | 18                      | 101                           |
|                                         |                                              |                             |                         |                               |
| STATE IOTAL<br>WITHOUT DENVER           | 5925                                         | 4909                        | 1333                    | 12167                         |
| WITHOUT DENVER                          |                                              |                             |                         |                               |
| STATE TOTAL WITH I                      | DENVER 5925                                  | 7436                        | 2644                    | 16005                         |
|                                         |                                              |                             |                         |                               |

## WABLE MIN. - FTG \_ COUNTY COURT COURT COUNTY - FY 1977-78

, D

Ì

1

.

| DISTRICT<br>AND COUNTY                                                                               | PTNEING<br>JULY 1, 1977                        | NEW<br>FILINGS                                  | FOTAL<br>CASELOAD                               | TERMINATIONS                                    | PENDING<br>JUNE 30, 1978                  |
|------------------------------------------------------------------------------------------------------|------------------------------------------------|-------------------------------------------------|-------------------------------------------------|-------------------------------------------------|-------------------------------------------|
| lST<br>Gilpin<br>Jefferson                                                                           | 197<br>388:                                    | 853<br>24098                                    | 1050<br>27983                                   | 776<br>24392                                    | 274<br>3593                               |
| TOTAL                                                                                                | 41 12                                          | 24901                                           | 29033                                           | 25168                                           | 3865                                      |
| 2ND<br>Denves                                                                                        | 8 <b>75</b> 6                                  | 37566                                           | 42356                                           | 36754                                           | 5602                                      |
| 5kD<br>Huorfapo<br>Las animas                                                                        | 371<br>932                                     | 1270<br>2011                                    | 1642<br>2943                                    | 1184<br>1816                                    | 458<br>1127                               |
| TOTAL                                                                                                | 1304                                           | 3381                                            | 4585                                            | 3000                                            | 1585                                      |
| 4TH<br>El Pasc<br>Teller                                                                             | 8990<br>10:                                    | 26666<br>619                                    | 35656<br>722                                    | 26273<br>608                                    | 9383<br>114                               |
| TC'12 L                                                                                              | 9090                                           | 27235                                           | 36378                                           | 26881                                           | 9497                                      |
| 5W:<br>Clear Crees<br>Eagle (Eagle)<br>Eagle (Basalt)<br>Eagle (Minturn)<br>Lake<br>Surmit           | 1496<br>849<br>50<br>05<br>144<br>142          | 3707<br>2021<br>250<br>117<br>1458<br>3099      | 52J3<br>2370<br>310<br>142<br>1602<br>3841      | 3979<br>1688<br>230<br>74<br>1436<br>2873       | 1224<br>1182<br>30<br>68<br>166<br>968    |
| TOTAI.                                                                                               | 331.                                           | 16652                                           | 13968                                           | 10280                                           | 3688                                      |
| GTH<br>Archulesa<br>La Plava<br>San Juan                                                             | 15;<br>850<br>14                               | 475<br>2652<br>57                               | 636<br>3502<br>71                               | 483<br>2202<br>60                               | 153<br>1300<br>11                         |
| T.O.L                                                                                                | 1021                                           | 3138                                            | 4209                                            | 2745                                            | 1464                                      |
| 7TH<br>Delta<br>Gunnison<br>Hinsdale<br>Montrose (Montros<br>Mortrose (Nucla)<br>Ouray<br>San Migue! | 39<br>4<br>(0)<br>(0)<br>7<br>*<br>7<br>*<br>7 | 1574<br>1777<br>54<br>1896<br>420<br>269<br>305 | 1965<br>2214<br>57<br>2299<br>455<br>343<br>376 | 1703<br>1502<br>49<br>1847<br>356<br>264<br>273 | 262<br>712<br>8<br>452<br>100<br>79<br>98 |
| TOTAL                                                                                                | 1425                                           | 6295                                            | 7710                                            | 5999                                            | 1711                                      |
| 8TA<br>Jaokson<br>Larimer County <sup>1</sup>                                                        | 36                                             | 196<br>12690                                    | 246<br>16365                                    | 178<br>12057                                    | 68<br>4308                                |
| TOTAL,                                                                                               | 3725                                           | 12836                                           | 16611                                           | 12235                                           | 4376                                      |
| 97H<br>Garfield (Glonwoo<br>Garfield (Rifle)<br>Pitkin<br>Rio Blanco (Meeka<br>Rio Blanco (Ranga     | 14'<br>422<br>er) 69                           | 1413<br>888<br>1319 ·<br>441<br>411             | 1880<br>1035<br>1741<br>509<br>468              | 1352<br>831<br>1398<br>377<br>357               | 528<br>204<br>343<br>132<br>111           |
| TOTAL                                                                                                | 1161                                           | 4472                                            | 5633                                            | 4315                                            | 1318                                      |
| 10TH<br>Pueblo                                                                                       | 3294                                           | 12094                                           | 15388                                           | 11984                                           | 3404                                      |
| llTH<br>Chaffee<br>Custer<br>Fremont<br>Park                                                         | 302<br>13<br>553<br>337                        | 1348<br>85<br>2238<br>2211                      | 2150<br>98<br>2791<br>1548                      | 1528<br>79<br>1943<br>1153                      | 622<br>19<br>848<br>395                   |
| TOTAL                                                                                                | 1205                                           | 5382                                            | 6537                                            | 4703                                            | 1884                                      |

<sup>1</sup>Includes Fort Collins, Estes Park, and Loveland courts.

| DISTRICT<br>AND COUNTY J                                                                                          | PENDING<br>JULY 1, 1977                               | NEW<br>FILINGS                                         | TOTAL<br>CASELOAD                                         | TERMINATIONS                                           | PENDING<br>JUNE 30, 1978                            |
|-------------------------------------------------------------------------------------------------------------------|-------------------------------------------------------|--------------------------------------------------------|-----------------------------------------------------------|--------------------------------------------------------|-----------------------------------------------------|
| 12TH<br>Alamosa<br>Conejos<br>Cos∵illa<br>Mineral<br>Rio Grande<br>Saguache                                       | 390<br>247<br>81<br>59<br>263<br>71                   | 1541<br>1000<br>663<br>162<br>1146<br>621              | 1931<br>1247<br>744<br>221<br>1409<br>692                 | 1510<br>992<br>635<br>172<br>1036<br>566               | 421<br>255<br>109<br>49<br>373<br>126               |
| TOTAL                                                                                                             | 1111                                                  | 5133                                                   | 6244                                                      | 4911                                                   | 1333                                                |
| l3TH<br>Kit Carson<br>Logan<br>Morgan (Ft. Morgar<br>MOrgan (Brush)<br>Phillips<br>Sedgwick<br>Washington<br>Yuma | 223<br>477<br>1) 656<br>180<br>42<br>173<br>98<br>172 | 938<br>2753<br>2644<br>894<br>171<br>761<br>338<br>838 | 1161<br>3230<br>3300<br>1074<br>213<br>934<br>436<br>1010 | 847<br>2641<br>2437<br>798<br>148<br>672<br>320<br>780 | 314<br>589<br>863<br>276<br>65<br>262<br>116<br>230 |
| TOTAL                                                                                                             | 2021                                                  | 9337                                                   | 11358                                                     | 8643                                                   | 2715                                                |
| l4TH<br>Grand<br>Moffat (Craig)<br>Moffat (Dinosaur)<br>Routt                                                     | 411<br>419<br>10<br>408                               | 1383<br>1704<br>147<br>1598                            | 1794<br>2123<br>157<br>2006                               | 1275<br>1394<br>120<br>1506                            | 519<br>729<br>37<br>500                             |
| TOTAL                                                                                                             | 1248                                                  | 4832                                                   | 6080                                                      | 4295                                                   | 1785                                                |
| 15TH<br>Baca<br>Cheyenne<br>Kiowa<br>Prowers<br>TOTAL                                                             | 137<br>137<br>112<br>394<br>780                       | 365<br>295<br>330<br>1205<br>2195                      | 502<br>432<br>442<br>1599<br>2975                         | 367<br>242<br>312<br>1266<br>2187                      | 135<br>190<br>130<br>333<br>788                     |
| 16TH                                                                                                              | 700                                                   | 5 C L S                                                | 2775                                                      | 2107                                                   | 700                                                 |
| Bent<br>Crowley<br>Otero                                                                                          | 125<br>40<br>579                                      | 471<br>278<br>2452                                     | 596<br>318<br>3031                                        | 458<br>255<br>2115                                     | 138<br>63<br>916                                    |
| TOTAL                                                                                                             | 744                                                   | 3201                                                   | 3945                                                      | 2828                                                   | 1117                                                |
| 17TH<br>Adams                                                                                                     | 8900                                                  | 22828                                                  | 31728                                                     | 22799                                                  | 8929                                                |
| 18TH<br>Arapahoe (Littletc<br>Arapahoe (Aurora)<br>Douglas<br>Elbert<br>Lincoln                                   | on) 2913<br>2773<br>2026<br>150<br>210                | 11358<br>8861<br>6224<br>599<br>990                    | 14271<br>11634<br>8250<br>749<br>1200                     | 11044<br>7777<br>6077<br>571<br>1011                   | 3227<br>3857<br>2173<br>178<br>189                  |
| TOTAL                                                                                                             | 8072                                                  | 28032                                                  | 36104                                                     | 26480                                                  | 9624                                                |
| l9TH<br>Weld                                                                                                      | 3937                                                  | 12347                                                  | 16284                                                     | 11696                                                  | 4588                                                |
| 20TH<br>Boulder                                                                                                   | 5885                                                  | 15288                                                  | 21173                                                     | 14530                                                  | 6643                                                |
| 21ST<br>Mesa                                                                                                      | . 1900                                                | 7616                                                   | 9516                                                      | 7049                                                   | 2467                                                |
| 22ND<br>Dolores<br>Montezuma                                                                                      | 9<br>214                                              | 130<br>1535                                            | 139<br>1749                                               | 102<br>1488                                            | 37<br>261                                           |
| TOTAL                                                                                                             | 223                                                   | 1665                                                   | 1888                                                      | 1590                                                   | 298                                                 |
| STATE TOTAL<br>WITHOUT DENVER                                                                                     | 64437                                                 | 222960                                                 | 287397                                                    | 214318                                                 | 73079                                               |
| STATE TOTAL<br>WITH DENVER                                                                                        | 69227                                                 | 260526                                                 | 329753                                                    | 251072                                                 | 78681                                               |

TABLE XLVI. COUNTY COURT FILINGS<sup>1</sup> AND PERCENT CHANGE, FY 1973-74 TO FY 1977-78

| DISTRICT<br>AND COUNTY | FY 1973-74   | FY 1974-75   | FY 1975-76   | FY 1976-77 <sup>3</sup> | FY 1977-78 <sup>4</sup> | PERCEN'<br>76-77-<br>77-78 | F CHANGE<br>73-74-<br>77-78 |
|------------------------|--------------|--------------|--------------|-------------------------|-------------------------|----------------------------|-----------------------------|
| 187                    |              |              |              |                         |                         |                            |                             |
| Gilpin<br>Jefferson    | 465<br>19113 | 737<br>22203 | 626<br>20903 | 665<br>22910            | 853<br>24098            | 28.3<br>5.2                | 83.4<br>26.1                |
| TOTAL <sup>2</sup>     | 19578        | 22940        | 21529        | 23575                   | 24951                   | 5.8                        | 27.4                        |
| 3RD                    | 1051         | 1010         |              | 1100                    |                         |                            |                             |
| Huerfano<br>Las Animas | 1071<br>1863 | 1312<br>1820 | 1152<br>1936 | 1188<br>1879            | 1270<br>2011            | 6.9<br>7.0                 | 18.6<br>7.9                 |
| TOTAL                  | 2934         | 3132         | 3088         | 3067                    | 3281                    | 7.0                        | 11.8                        |
| 4TH<br>El Paso         | 21230        | 23401        | 25166        | 0 A 7 7 A               | 26666                   |                            | 05 6                        |
| Teller                 | 372          | 513          | 25166<br>536 | 24774<br>549            | 26666<br>619            | 7.6<br>12.8                | 25.6<br>66.4                |
| TOTAL                  | 21602        | 23914        | 25702        | 25323                   | 27285                   | 7.7                        | 26.3                        |
| 5TH<br>Clear Creek     | 3160         | 4585         | 4263         | 4261                    | 3707                    | 12 0                       | 17 2                        |
| Eagle                  | 1531         | 4585<br>2197 | 2021         | 2164                    | 2388                    | -13.0<br>10.4              | 17.3<br>56.0                |
| Lake                   | 962          | 1343         | 1289         | 1483                    | 1458                    | -1.7                       | 51.6                        |
| Summit                 | 2517         | 2594         | 2329         | 2854                    | 3099                    | 8.6                        | 23.1                        |
| TOTAL <sup>2</sup>     | 8170         | 10719        | 9892         | 10762                   | 10652                   | -1.0                       | 30.4                        |
| 6TH                    | 200          | 100          |              |                         |                         |                            |                             |
| Archuleta<br>La Plata  | 386<br>2456  | 486<br>3074  | 447<br>3094  | 580<br>3011             | 479<br>2652             | -17.4                      | 24.1                        |
| San Juan               | 135          | 91           | 65           | 70                      | 2652                    | -11.9<br>-18.6             | 8.0<br>-57.8                |
| TOTAL                  | 2977         | 3651         | 3606         | 3661                    | 3188                    | -12.9                      | 7.1                         |
| 7тн                    |              |              |              |                         |                         |                            |                             |
| Delta                  | 1089         | 1252         | 1353         | 1402                    | 1574                    | 12.3                       | 44.5                        |
| Gunnison<br>Hinsdale   | 1340<br>7    | 1518<br>16   | 1437<br>24   | 1361<br>23              | 1777<br>54              | 30.6<br>134.8              | 32.6<br>671.4               |
| Montrose               | 1753         | 1977         | 2119         | 2097                    | 2316                    | 10.4                       | 32.1                        |
| Ouray                  | 268          | 283          | 283          | 280                     | 269                     | -3.9                       | .4                          |
| San Miguel             | 271          | 322          | 411          | 351                     | 305                     | -13.1                      | 12.5                        |
| TOTAL                  | 4728         | 5368         | 5627         | 5514                    | 6295                    | 14.2                       | 33,1                        |
| 8mH<br>Taalaas         | 3.0.4        |              |              |                         |                         |                            | _                           |
| Jackson<br>Larimer     | 194<br>9738  | 170<br>9811  | 160<br>10384 | 228<br>10922            | 196<br>12690            | -14.0<br>16.2              | 1.0                         |
| TOTAL                  | 9932         | 9981         | 10544        | 11150                   | 12886                   | 15.6                       | 30.3<br>29.7                |
|                        |              |              | 20011        | 11190                   | 11000                   | 13.0                       | 43.1                        |
| 9TH<br>Garfield        | 1287         | 1511         | 1826         | 2089                    | 2301                    | 10.1                       | 70.0                        |
| Pitkin                 | 1354         | 1155         | 1050         | 1213                    | 1319                    | 10.1<br>8.7                | 78.8<br>-2.6                |
| Rio Blanco             | 481          | 585          | 529          | 542                     | 852                     | 57.2                       | 77.1                        |
| TOTAL                  | 3122         | 3251         | 3405         | 3844                    | 4472                    | 16.3                       | 43.2                        |
| 10TH                   |              |              |              |                         |                         |                            |                             |
| Pueblo                 | 11669        | 13212        | 12883        | 14128                   | 12094                   | -14.4                      | 3.6                         |
| 11TH<br>Chaffee        | 1966         | 1590         |              |                         |                         | <u> </u>                   |                             |
| Chaffee<br>Custer      | 1355<br>76   | 1578<br>54   | 1824<br>75   | 1814                    | 1848                    | 1.9                        | 36.4                        |
| Fremont                | 2155         | 2225         | 2388         | 94<br>2261              | 85<br>2238              | -9.6<br>-1.0               | 11.8<br>3.9                 |
| Park                   | 661          | 888          | 779          | 1000                    | 1211                    | 21.1                       | 83.2                        |
| TOTAL                  | 4247         | 4745         | 5066         | 5169                    | 5382                    | 4.1                        | 26.7                        |

I Includes Felony Preliminaries.
Clear Creek County filings have been subtracted from District One totals and added to District Five totals for FY 1973-74 and FY 1974-75 to improve comparability.
Includes Small Claims for nine months.
Includes Small Claims for entire fiscal year.

TABLE XLVI. (Continued)

| DISTRICT                      |            |            |            |                         |                         | PERCENT<br>76-77- | CHANGE<br>73-74- |
|-------------------------------|------------|------------|------------|-------------------------|-------------------------|-------------------|------------------|
| AND COUNTY                    | FY 1973-74 | FY 1974-75 | FY 1975-76 | FY 1976-77 <sup>3</sup> | FY 1977-78 <sup>4</sup> | 77-78             | 77-78            |
| 12TH<br>Alamosa               | 1619       | 1803       | 1581       | 1615                    | 1541                    | -4.6              | -4.8             |
| Conejos                       | 906        | 985        | 994        | 933                     | 1000                    | 7.2               | 10.4             |
| Costilla                      | 480        | 514        | 586        | 787                     | 663                     | -15.8             | 38.1             |
| Mineral                       | 143        | 135        | 114        | 151                     | 162                     | 7.3               | 13.3             |
| Rio Grande                    | 1162       | 1440       | 1360       | 1113                    | 1146                    | 3.0               | -1.4             |
| Saguache                      | 311        | 316        | 436        | 577                     | 621                     | 7.6               | 99.7             |
| TOTAL                         | 4621       | 5193       | 5071       | 5176                    | 5133                    | 8                 | 11.1             |
| 13TH<br>Kit Carson            | 626        | 792        | 821        | 835                     | 938                     | 12.3              | 49.8             |
| Logan                         | 2729       | 2620       | 2380       | 2403                    | 2753                    | 14.6              | .9               |
| Morgan                        | 2784       | 3055       | 2824       | 3576                    | 3538                    | -1.1              | 27.1             |
| Phillips                      | 116        | 174        | 153        | 174                     | 171                     | -1.7              | 47.4             |
| Sedgwick                      | 448        | 670        | 792        | 701                     | 761                     | 8.6               | 69.9             |
| Washington                    | 374        | 365        | 430        | 347                     | 338                     | -2.6              | ~9.6             |
|                               | 504        | 468        | 521        | 712                     | 838                     | 17.7              |                  |
| Yuma                          |            |            |            |                         |                         |                   | 66.3             |
| TOTAL                         | . 7581     | 8144       | 7921       | 8748                    | 9337                    | 6.7               | 23.2             |
| 14TH                          |            |            | 1100       |                         | 100-                    |                   |                  |
| Grand                         | 1184       | 1309       | 1190       | 1,282                   | 1383                    | 7.9               | 16.8             |
| Moffat                        | 889        | 1225       | 1502       | 1526                    | 1851                    | 21.3              | 108.2            |
| Routt                         | 1568       | 1706       | 1543       | 1738                    | 1598                    | -8.1              | 1.9              |
| TOTAL                         | 3641       | 4240       | 4235       | 4546                    | 4832                    | 6.3               | 32.7             |
| 15TH                          |            |            |            |                         |                         |                   |                  |
| Baca                          | 293        | 431        | 477        | 439                     | 365                     | -16.9             | 24.6             |
| Cheyenne                      | 338        | 274        | 304        | 260                     | 295                     | 13.5              | -12.7            |
| Kiowa                         | 214        | 266        | 266        | 352                     | 330                     | -6.2              | 54.2             |
| Prowers                       | 1103       | 1302       | 1358       | 1346                    | 1205                    | -10.5             | 9.2              |
| TOTAL                         | 1948       | 2273       | 2405       | 2397                    | 2195                    | -8,4              | 12.7             |
| 16TH                          |            |            |            |                         |                         |                   |                  |
| Bent                          | 381        | 470        | 458        | 441                     | 471                     | 6.8               | 23.6             |
| Crowley                       | 225        | 203        | 246        | 179                     | 278                     | 55.3              | 23.6             |
| Otero                         | 1735       | 2061       | 2219       | 2214                    | 2452                    | 10.7              | 41.3             |
| TOTAL                         | 2341       | 2734       | 2923       | 2834                    | 3201                    | 12,9              | 36.7             |
| 17TH<br>Adams                 | 15805      | 19924      | 20333      | 21801                   | 22828                   | 4.7               | 44.4             |
| 10 117                        |            |            |            |                         |                         |                   |                  |
| 18 TH                         | 14236      | 15776      | 16646      | 18670                   | 20219                   | 8.3               | 42.0             |
| Arapahoe                      |            | 5942       | 5652       | 6277                    | 6224                    | 8                 | 23.2             |
| Douglas                       | 5050       | 5942       | 572        | 612                     | 599                     | -2.1              | 24.3             |
| Elbert<br>Lincoln             | 482<br>559 | 594        | 757        | 956                     | 990                     | 3.6               | 77.1             |
|                               |            |            |            |                         | 00000                   |                   |                  |
| TOTAL                         | 20327      | 22908      | 23627      | 26515                   | 28032                   | 5.7               | 37.9             |
| 19TH<br>Weld                  | 11788      | 11741      | 11363      | 11190                   | 12347                   | 10.3              | 4.7              |
| 20TH                          |            |            |            |                         |                         |                   |                  |
| Boulder                       | 13125      | 13473      | 12777      | 14045                   | 15288                   | 8.9               | 16.5             |
| 21ST                          | 1005       |            | 4030       | ~~~~                    |                         | 0 F               | 77 4             |
| Mesa                          | 4391       | 4749       | 4910       | 6956                    | 7616                    | 9.5               | 73.4             |
| 22ND                          |            |            |            |                         |                         |                   |                  |
| Dolores                       | 105        | 140        | 206        | 169                     | 130                     | -23.1             | 23.8             |
| Montezuma                     | 1079       | 1324       | 1437       | 1542                    | 1535                    | 5                 | 42.3             |
| TOTAL                         | 1184       | 1464       | 1643       | 1711                    | 1665                    | -2.7              | 40.6             |
| STATE TOTAL<br>WITHOUT DENVER | 175711     | 197756     | 198550     | 212112                  | 222960                  | 5.1               | 26.9             |
|                               |            |            |            |                         | • •                     |                   |                  |

,

þ

•

4

Includes Felony Preliminaries. Includes Small Claims for nine months. Includes Small Claims for entire fiscal year.

## TABLE XLVII. COURT TRIALS AND JURY TRIALS IN THE COUNTY COURT BY DISTRICT AND COUNTY - FY 1977-78

.

it. -i -i-

ĥ

1¢

X

| DISTRICT<br>AND COUNTY                     | CIV<br>CT <sup>1</sup> | IL<br>JT <sup>1</sup> | SMALL CLAIMS<br>CT <sup>1</sup> | TRAFI<br>CT <sup>1</sup> | JT1      | MISDEME<br>CT <sup>1</sup> | ANOR<br>JT1 | TOTA<br>CT <sup>1</sup> | L<br>JTl |
|--------------------------------------------|------------------------|-----------------------|---------------------------------|--------------------------|----------|----------------------------|-------------|-------------------------|----------|
| lST<br>Gilpin                              | З                      | 0                     | 2                               | 3                        | 1        | 2                          | 0           | 10                      | 1        |
| Jefferson                                  | 257                    | 5                     | 363                             | 78                       | 47       | 17                         | 9           | 715                     | 61       |
| TOTAL,                                     | 260                    | 5                     | 365                             | 81                       | 48       | 19                         | 9           | 725                     | 62       |
| 2ND<br>Denver                              | 1666                   | 13                    | 884                             | 119                      | 175      | 111                        | 64          | 2780                    | 252      |
| 3RD<br>Huerfano<br>Las Animas              | 36<br>14               | 6<br>0                | 3<br>5                          | 158<br>70                | 3<br>1   | 37<br>22                   | 0           | 234<br>111              | 9<br>5   |
| TOTAL                                      | 50                     | 6                     | 8                               | 228                      | 4        | 59                         | 4           | 345                     | 14       |
| 4TH                                        |                        |                       |                                 | _                        |          |                            |             | _                       |          |
| El Paso<br>Teller                          | 324 <sup>2</sup><br>4  | 6<br>0                | 492 <sup>2</sup><br>2           | 928 <sup>2</sup><br>32   | 40<br>10 | 436 <sup>2</sup><br>12     | 23<br>0     | 2180 <sup>2</sup><br>50 | 69<br>10 |
| TOTAL                                      | 328                    | 6                     | 494                             | 960                      | 50       | 448                        | 23          | 2230                    | 79       |
| 5TH<br>Clear Creek                         | 9                      | 0                     | 10                              | 24                       | 0        | 2                          | l           | 45                      | 1        |
| Eagle (Eagle)<br>Eagle (Basalt)            | 17<br>5                | 0<br>0                | 10<br>1                         | 81<br>32                 | ]        | 26<br>15                   | 0           | 134                     | 1        |
| Bagle (Minturn)                            | õ                      | õ                     | 0                               | 32                       | 0<br>0   | 15                         | 0           | 53<br>11                | 0<br>0   |
| Lake<br>Summit                             | 35<br>8                | 0                     | 35<br>26                        | 130<br>95                | 3        | 39                         | 4           | 239                     | 7        |
|                                            | -                      | -                     |                                 | 95                       | 5        | 2                          | 3           | 131                     | 8        |
| TOTAL<br>6TH                               | 74                     | 0                     | 82                              | 370                      | 9        | 87                         | 8           | 613                     | 17       |
| Archuleta                                  | 3                      | 0                     | 4                               | 38                       | 0        | 11                         | 0           | 56                      | 0        |
| La Plata                                   | 46                     | 0                     | 44                              | 152                      | 11       | 6                          | 3           | 248                     | 14       |
| San Juan                                   | 2                      | 0                     | 5                               | 5                        | 0        | 1                          | 0           | 13                      | 0        |
| TOTAL<br>7th                               | 51                     | 0                     | 53                              | 195                      | 11       | 18                         | 3           | 317                     | 14       |
| Delta                                      | 24                     | 0                     | 25                              | 195                      | 7        | 10                         | 1           | 254                     | 8        |
| Gunnison                                   | 7                      | 0                     | 9                               | 29                       | í        | 2                          | ō           | 47                      | 1        |
| Hinsdale                                   | 2                      | 0                     | 0                               | 4                        | 0        | 0                          | 0           | 6                       | 0        |
| Montrose (Montrose)<br>Montrose (Nucla)    | 27                     | 0<br>0                | 10                              | 174                      | 12       | 6                          | 2           | 217                     | 14       |
| Ouray                                      | 8                      | ŏ                     | 1<br>4                          | 109<br>44                | 3<br>4   | 11<br>3                    | 0           | 123<br>59               | 3<br>4   |
| San Miguel                                 | 8                      | ŏ                     | 5                               | 32                       | 2        | õ                          | 2           | 45                      | 4        |
| TOTAL                                      | 78                     | 0                     | 54                              | 587                      | 29       | 32                         | 5           | 751                     | 34       |
| 8TH<br>Jackson                             | 0                      | 0                     | 2                               | ••                       | _        |                            | _           |                         | _        |
| Larimer County <sup>3</sup>                | 110                    | 1                     | 3<br>123                        | 11<br>363                | 7<br>24  | 3<br>94                    | 0<br>11     | 17<br>690               | 7<br>36  |
| TOTAL                                      | 110                    | 1                     | 126                             | 374                      | 31       | 97                         | 11          | 707                     | 43       |
| 9TH<br>Garfield (Glenwood)                 | 28                     | 1                     | 32                              | 50                       |          | 0                          | •           | 110                     |          |
| Garfield (Rifle)                           | 6                      | Ō                     | 32<br>8                         | 31                       | 11       | 2<br>10                    | 1<br>1      | 112<br>55               | 13<br>2  |
| Pitkin                                     | 63                     | 0                     | 65                              | 229                      | 5        | 26                         | ō           | 383                     | ŝ        |
| Rio Blanco (Meeker)<br>Rio Blanco (Rangely | ) 3<br>7) 2            | 0                     | 5<br>0                          | 18<br>15                 | 1<br>1   | 5<br>1                     | 3<br>0      | 31                      | 4        |
| TOTAL                                      | 102                    | 1                     | 110                             |                          |          |                            |             | 1.8                     | 1        |
|                                            |                        | ч.                    | TTO                             | 343                      | 19       | 44                         | 5           | 599                     | 25       |
| 10TH<br>Pueblo                             | 85                     | 3                     | 182                             | 159                      | 40       | 20                         | 14          | 446                     | 57       |
| 11TH                                       |                        | -                     |                                 |                          | _        |                            |             |                         |          |
| Chaffee<br>Custer                          | 33<br>1                | 0<br>0                | 30                              | 180                      | 10       | 13                         | 0           | 256                     | 10       |
| Fremont                                    | 13                     | 0                     | 5<br>27                         | 3<br>88                  | 0<br>13  | 1<br>17                    | 0<br>4      | 10<br>145               | 0<br>17  |
| Park                                       | 9                      | ŏ                     | 7                               | 415                      | 5        | 37                         | 4           | 468                     | 5        |
| TOTAL                                      | 56                     | 0                     | 69                              | 686                      | 28       | 68                         | 4           | 879                     | 32       |

------

,

1 CT = Number of court trials. JT = Number of jury trials. 2 Estimate based on last quarter or fiscal year 3 Includes Fort Collins, Estes Park, and Loveland courts.

TABLE XLVII. (Continued)

4

: . |

a, 1

۰.

.

st

J.

| DISTRICT<br>AND COUNTY                                                                                               | CT1                                 | VIL<br>JT <sup>1</sup>               | SMALL CLAIMS<br>CT <sup>1</sup>        | TRAF<br>CT <sup>1</sup>                          | FIC<br>JT <sup>1</sup>               | MISDEM<br>CT <sup>1</sup>                 | EANOR<br>JT <sup>1</sup>             | TOT<br>CT <sup>1</sup>                            | AL<br>JT1                             |
|----------------------------------------------------------------------------------------------------------------------|-------------------------------------|--------------------------------------|----------------------------------------|--------------------------------------------------|--------------------------------------|-------------------------------------------|--------------------------------------|---------------------------------------------------|---------------------------------------|
| l2TH<br>Alamosa<br>Conejos<br>Costilla<br>Mineral<br>Rio Grande<br>Saguache                                          | 15<br>32<br>2<br>0<br>7<br>7        |                                      | 21<br>20<br>2<br>0<br>9<br>9           | 88<br>174<br>122<br>22<br>72<br>55               | 2<br>4<br>0<br>5<br>3                | 15<br>25<br>37<br>1<br>11<br>14           | 3<br>2<br>0<br>5<br>2                | 139<br>251<br>163<br>23<br>99<br>85               | 5<br>6<br>0<br>10<br>5                |
| TOTAL                                                                                                                | 63                                  | 0                                    | 61                                     | 533                                              | 14                                   | 103                                       | 12                                   | 760                                               | 26                                    |
| 13TH<br>Kit Carson<br>Logan<br>Morgan (Ft. Morgan)<br>Morgan (Brush)<br>Phillips -<br>Sedgwick<br>Washington<br>Yuma | 1<br>24<br>14<br>7<br>14<br>3<br>31 | 0<br>0<br>0<br>0<br>0<br>0<br>0<br>0 | 1<br>50<br>7<br>3<br>10<br>3<br>6<br>9 | 55<br>344<br>226<br>156<br>43<br>85<br>67<br>143 | 0<br>9<br>3<br>0<br>2<br>1<br>1<br>2 | 3<br>29<br>49<br>10<br>9<br>12<br>9<br>23 | 0<br>2<br>1<br>0<br>1<br>0<br>0<br>0 | 60<br>447<br>296<br>176<br>76<br>103<br>85<br>206 | 0<br>11<br>4<br>0<br>3<br>1<br>1<br>2 |
| TOTAL                                                                                                                | 97                                  | 0                                    | 89                                     | 1119                                             | 18                                   | 144                                       | 4                                    | 1449                                              | 22                                    |
| l4TH<br>Grand<br>Moffat (Craiy)<br>Moffat (Dinosaur)<br>Routt                                                        | 15<br>47<br>2<br>23                 | 0<br>1<br>0<br>0                     | 5<br>15<br>3<br>23                     | 53<br>85<br>3<br>85                              | 5<br>8<br>0<br>10                    | 10<br>5<br>1<br>18                        | 0<br>1<br>3<br>3                     | 83<br>152<br>9<br>149                             | 5<br>10<br>0<br>13                    |
| TOTAL                                                                                                                | 87                                  | l                                    | 46                                     | 226                                              | 23                                   | 34                                        | 4                                    | 393                                               | 28                                    |
| 15TH<br>Baca<br>Cheyenne<br>Kiowa<br>Prowers                                                                         | 2<br>0<br>2<br>10                   | 0<br>0<br>0<br>0                     | 5<br>2<br>0<br>15                      | 29<br>26<br>32<br>70                             | 1<br>2<br>2<br>17                    | 5<br>5<br>3<br>6                          | 3<br>0<br>0<br>2                     | 41<br>33<br>37<br>101                             | 4<br>2<br>2<br>19                     |
| TOTAL                                                                                                                | 14                                  | 0                                    | 22                                     | 157                                              | 22                                   | 19                                        | 5                                    | 212                                               | 27                                    |
| l6TH<br>Bent<br>Crowley<br>Otero                                                                                     | 1<br>1<br>21                        | 0<br>0<br>0                          | 5<br>5<br>34                           | 64<br>27<br>179                                  | 0<br>0<br>5                          | 3<br>6<br>10                              | 0<br>0<br>3                          | 73<br>39<br>244                                   | 0<br>0<br>8                           |
| TOTAL                                                                                                                | 23                                  | 0                                    | 44                                     | 270                                              | 5                                    | 19                                        | 3                                    | 356                                               | 8                                     |
| 17TH<br>Adams                                                                                                        | 162                                 | 4                                    | 117                                    | 337                                              | 75                                   | 46                                        | 24                                   | 662                                               | 103                                   |
| 18TH<br>Arapahoe (Littletor<br>Arapahoe (Aurora)<br>Douglas<br>Elbert<br>Lincoln                                     | 1) 169<br>73<br>34<br>9<br>5        | 1<br>0<br>0<br>0                     | 115<br>100<br>26<br>7<br>6             | 93<br>63<br>154<br>35<br>36                      | 34<br>27<br>23<br>3<br>4             | 13<br>19<br>8<br>0<br>3                   | 9<br>7<br>0<br>0                     | 390<br>255<br>222<br>51<br>50                     | 44<br>35<br>23<br>3<br>4              |
| TOTAL                                                                                                                | 290                                 | 2                                    | 254                                    | 381                                              | 91                                   | 43                                        | 16                                   | 968                                               | 109                                   |
| 19TH<br>Weld                                                                                                         | 1.09                                | 2                                    | 151                                    | 355                                              | . 18                                 | 20                                        | 5                                    | 635                                               | 25                                    |
| 20TH<br>Boulder                                                                                                      | 292                                 | 3                                    | 199                                    | 386                                              | 19                                   | 27                                        | 11                                   | 904                                               | 33                                    |
| 21ST<br>Mesa                                                                                                         | 1.81                                | 0                                    | 25                                     | 374                                              | 18                                   | 83                                        | 6                                    | 663                                               | 24                                    |
| 22ND<br>Dolores<br>Montezuma                                                                                         | 2<br>11                             | 0<br>0                               | 8<br>8                                 | 29<br>73                                         | 3<br>4                               | 6<br>7                                    | 0<br>2                               | 45<br>99                                          | 3<br>6                                |
| TOTAL                                                                                                                | 13                                  | 0                                    | 16                                     | 102                                              | 7                                    | 13                                        | 2                                    | 144                                               | 9                                     |
| STATE TOTAL<br>WITHOUT DENVER                                                                                        | 2525                                | 34                                   | 2567                                   | 8223                                             | 579                                  | 1443                                      | 178                                  | 14758                                             | 791                                   |
| STATE TOTAL<br>WITH DENVER                                                                                           | 4191                                | 47                                   | 3451                                   | 8342                                             | 754                                  | 1554                                      | 242                                  | 17538                                             | 1043                                  |

- 161 -

#### TABLE XLVIII. NUMBER AND PERCENT DISTRIBUTION OF COUNTY COURT CIVIL<sup>1</sup> CASE FILINGS - BY MONEY AMOUNT FY 1977-78

.

9

1

1

| DISTRICT                                                                | UNDER                              | \$500                                        | \$500 TO                      | \$1,000                                      | NONMONE                       | CASES                                      | TO                                 | TAL                                                |
|-------------------------------------------------------------------------|------------------------------------|----------------------------------------------|-------------------------------|----------------------------------------------|-------------------------------|--------------------------------------------|------------------------------------|----------------------------------------------------|
| AND COUNTY                                                              | No.                                | <u> </u>                                     | No.                           |                                              | No.                           |                                            | No.                                | · <u> </u>                                         |
| lST<br>Gilpin<br>Jefferson                                              | 2<br>3386                          | 15.4<br>76.8                                 | 4<br>799                      | 30.8<br>18.1                                 | 7<br>226                      | 53.8<br>5.1                                | 13<br>4411                         | 100.0                                              |
| TOTAL.                                                                  | 3388                               | 76.6                                         | 803                           | 18.2                                         | 233                           | 5.3                                        | 4424                               | 100.0                                              |
| 2ND<br>Denver                                                           | 8002                               | 37.1                                         | 12903                         | 59.9                                         | 638                           | 3                                          | 21543                              | 100.0                                              |
| 3RD<br>Huerfano<br>Las Animas                                           | 51<br>99                           | 75<br>70.7                                   | 16<br>34                      | 23.5<br>24.3                                 | 1<br>7                        | 1.5<br>5                                   | 68<br>140                          | 100.0<br>100.0                                     |
| TOTAL                                                                   | 150                                | 72.1                                         | 50                            | 24.0                                         | 8                             | 3.8                                        | 208                                | 100.0                                              |
| 4TH<br>El Paso<br>Teller                                                | 2414<br>31                         | 61.5<br>67.4                                 | 1239<br>6                     | 31.6<br>13.0                                 | 271<br>9                      | 6.9<br>19.6                                | 3924<br>46                         | 100.0<br>100.0                                     |
| TOTAL                                                                   | 2445                               | 61.6                                         | 1245                          | 31.4                                         | 280                           | 7.1                                        | 3970                               | 100.0                                              |
| 5TH<br>Clear Creek<br>Eagle<br>Lake<br>Summit                           | 13<br>66<br>152<br>139             | 52.0<br>44.3<br>73.4<br>72.8                 | 8<br>62<br>34<br>33           | 32.0<br>41.6<br>16.4<br>17.3                 | 4<br>21<br>21<br>19           | 16.0<br>14.1<br>10.1<br>9.9                | 25<br>149<br>207<br>191            | 100.0<br>100.0<br>100.0<br>100.0                   |
| TOTAL                                                                   | 370                                | 64.7                                         | 137                           | 24.0                                         | 65                            | 11.4                                       | 572                                | 100.0                                              |
| 6TH<br>Archuleta<br>5a Plata<br>San Juan                                | 34<br>183<br>6                     | 65.4<br>58.7<br>60                           | 18<br>98<br>2                 | 34.6<br>31.4<br>20.0                         | 0<br>31<br>2                  | 0<br>9.9<br>20.0                           | 52<br>312<br>10                    | 100.0<br>100.0<br>100.0                            |
| TOTAL                                                                   | 223                                | 59.6                                         | 118                           | 31.6                                         | 33                            | 8.8                                        | 374                                | 100.0                                              |
| 7TH<br>Delta<br>Gunnison<br>Hinsdale<br>Montrose<br>Ouray<br>San Miguel | 106<br>170<br>1<br>182<br>12<br>21 | 58.9<br>82.9<br>20.0<br>70.5<br>70.6<br>72.4 | 48<br>25<br>3<br>65<br>2<br>3 | 26.7<br>12.2<br>60.0<br>25.2<br>11.8<br>10.3 | 26<br>10<br>1<br>11<br>3<br>5 | 14.4<br>4.9<br>20.0<br>4.3<br>17.6<br>17.2 | 180<br>205<br>5<br>258<br>17<br>29 | 100.0<br>100.0<br>100.0<br>100.0<br>100.0<br>100.0 |
| TOTAL                                                                   | 492                                | 70.9                                         | 146                           | 21.0                                         | 56                            | 8.1                                        | 694                                | 1.00.0                                             |
| 8TH<br>Jackson<br>Larimer                                               | 1<br>1019                          | 33.3<br>70.7                                 | 2<br>336                      | 66.7<br>23.3                                 | 0<br>87                       | 0<br>6.0                                   | 3<br>1442                          | 100.0                                              |
| TOTAL                                                                   | 1020                               | 70.6                                         | 338                           | 23.4                                         | 87                            | 6.0                                        | 1445                               | 100.0                                              |
| 9TH<br>Garfield<br>Pitkin<br>Rio Blanco                                 | 105<br>22<br>49                    | 48.4<br>21.8<br>75.4                         | 82<br>59<br>11                | 37.8<br>58.4<br>16.9                         | 30<br>20<br>5                 | 13.8<br>19.8<br>7.7                        | 217<br>101<br>65                   | 100.0<br>100.0<br>100.0                            |
| TOTAL                                                                   | 176                                | 46.0                                         | 152                           | 39.7                                         | 55                            | 14.4                                       | 383                                | 100.0                                              |
| 10TH<br>Pueblo                                                          | 1874                               | 74.4                                         | 566                           | 22.5                                         | 80                            | 3.2                                        | 2520                               | 100.0                                              |
| llTH<br>Chaffee<br>Custer<br>Fremont<br>Park                            | 65<br>0<br>87<br>3                 | 69.1<br>0<br>61.7<br>33.3                    | 20<br>0<br>38<br>4            | 21.3<br>0<br>27.0<br>44.4                    | 9<br>0<br>16<br>2             | 9.6<br>0<br>11.3<br>22.2                   | 94<br>0<br>141<br>9                | 100.0<br>0.0<br>100.0<br>100.0                     |
| TOTAL                                                                   | 155                                | 63,5                                         | 62                            | 25.4                                         | 27                            | 11.1                                       | 244                                | 100.0                                              |
| 1                                                                       |                                    |                                              |                               |                                              |                               |                                            |                                    |                                                    |

1 Small Claims Not Included.

٠

-162-

#### TABLE XLVIII. (Continued)

.

| DISTRICT<br>AND COUNTY                                                              | UNDER                                 | \$500<br><u>*</u>                                    | \$500 TO<br><u>No.</u>                | \$1,000                                           | NONMONEY                        | CASES                                         | TO                                      | TAL                                                         |
|-------------------------------------------------------------------------------------|---------------------------------------|------------------------------------------------------|---------------------------------------|---------------------------------------------------|---------------------------------|-----------------------------------------------|-----------------------------------------|-------------------------------------------------------------|
| l2TH<br>Alamosa<br>Conejos<br>Costilla<br>Mineral<br>Rio Grande<br>Saguache         | 72<br>70<br>5<br>0<br>40<br>16        | 63.7<br>73.7<br>83.3<br>0<br>59.7<br>72.7            | 33<br>19<br>1<br>0<br>22<br>5         | 29.2<br>20.0<br>16.7<br>0<br>32.8<br>22.7         | 8<br>6<br>0<br>5<br>1           | 7.1<br>6.3<br>0<br>7.5<br>4.5                 | 113<br>95<br>6<br>0<br>67<br>22         | 100.0<br>100.0<br>100.0<br>100.0<br>100.0<br>100.0          |
| TOTAL                                                                               | 203                                   | 67.0                                                 | 80                                    | 26.4                                              | 20                              | 6.6                                           | 303                                     | 100.0                                                       |
| 13TH<br>Kit Carson<br>Logan<br>Morgan<br>Phillips<br>Sedgwick<br>Washington<br>Yuma | 88<br>13<br>187<br>6<br>1<br>15<br>55 | 76.5<br>37.1<br>58.6<br>54.5<br>33.3<br>50.0<br>62.5 | 26<br>16<br>125<br>5<br>0<br>10<br>29 | 22.6<br>45.7<br>39.2<br>45.5<br>0<br>33.3<br>33.0 | 1<br>6<br>7<br>0<br>2<br>5<br>4 | .9<br>17.1<br>2.2<br>0<br>66.7<br>16.7<br>4.5 | 115<br>35<br>319<br>11<br>3<br>30<br>88 | 100.0<br>100.0<br>100.0<br>100.0<br>100.0<br>100.0<br>100.0 |
| TOTAL                                                                               | 365                                   | 60.7                                                 | 211                                   | 35.1                                              | 25                              | 4.2                                           | 601                                     | 100.0                                                       |
| l4TH<br>Grand<br>Moffat<br>Routt                                                    | 86<br>240<br>79                       | 74.8<br>75.2<br>60.3                                 | 27<br>65<br>44                        | 23.5<br>20.4<br>33.6                              | 2<br>14<br>8                    | 1.7<br>4.4<br>6.1                             | 115<br>319<br>131                       | 100.0<br>100.0<br>100.0                                     |
| TOTAL                                                                               | 405                                   | 71.7                                                 | 136                                   | 24.1                                              | 24                              | 4.2                                           | 565                                     | 100.0                                                       |
| 15TH<br>Baca<br>Cheyenne<br>Kiowa<br>Prowers                                        | 19<br>5<br>4<br>122<br>150            | 61.3<br>83.3<br>100.0<br>68.5<br>68.5                | 11<br>1<br>0<br>44<br>56              | 35.5<br>16.7<br>0<br>24.7<br>25.6                 | 1<br>0<br>0<br>12               | 3.2<br>0<br>6.7                               | 31<br>6<br>4<br>178                     | 100.0<br>100.0<br>100.0<br>100.0                            |
| TOTAL<br>16TH                                                                       | 720                                   | 00.5                                                 | 20                                    | 25.0                                              | 13                              | 5.9                                           | 219                                     | 100.0                                                       |
| Bent<br>Crowley<br>Otero                                                            | 17<br>9<br>126                        | 77.3<br>60.0<br>64.6                                 | 3<br>5<br>54                          | 13.6<br>33.3<br>27.7                              | 2<br>1<br>15                    | 9.1<br>6.7<br>7.7                             | 22<br>15<br>195                         | 100.0<br>100.0<br>100.0                                     |
| TOTAL                                                                               | 152                                   | 65.5                                                 | 62                                    | 26.7                                              | 18                              | 7.8                                           | 232                                     | 100.0                                                       |
| 17TH<br>Adams                                                                       | 5298                                  | 91.5                                                 | 372                                   | 6.4                                               | 122                             | 2.1                                           | 5792                                    | 100.0                                                       |
| 18TH<br>Arapahoe<br>Douglas<br>Elbert<br>Lincoln                                    | 2388<br>52<br>12<br>22                | 62.6<br>45.2<br>48.0<br>36.7                         | 844<br>36<br>5<br>8                   | 22.1<br>31.3<br>20.0<br>13.3                      | 582<br>27<br>8<br>30            | 15.3<br>23.5<br>32.0<br>50.0                  | 3814<br>115<br>25<br>60                 | 100.0<br>100.0<br>100.0<br>100.0                            |
| TOTAL                                                                               | 2474                                  | 61.6                                                 | 893                                   | 22.2                                              | 647                             | 16.1                                          | 4014                                    | 100.0                                                       |
| 19TH<br>Weld                                                                        | 1136                                  | 69.7                                                 | 417                                   | 25.6                                              | 77                              | 4.7                                           | 1630                                    | 100.0                                                       |
| 20TH<br>Boulder                                                                     | 1050                                  | 49.0                                                 | 480                                   | 22.4                                              | 612                             | 28.6                                          | 2142                                    | 100.0                                                       |
| 21ST<br>Mesa                                                                        | 1564                                  | 75.6                                                 | 406                                   | 19.6                                              | 100                             | 4.8                                           | 2070                                    | 100.0                                                       |
| 22ND<br>Dolores<br>Montezuma                                                        | 3<br>64                               | 100.0                                                | 0<br>30                               | 0<br>29.1                                         | 0<br>9                          | 0 8.8                                         | 3<br>103                                | 100.0                                                       |
| TOTAL                                                                               | 67                                    | 63.2                                                 | 30                                    | 28.3                                              | 9                               | 8.5                                           | 106                                     | 100.0                                                       |
| STATE TOTAL<br>WITHOUT DENVER                                                       | 23157                                 | 71.2                                                 | 6760                                  | 20.8                                              | 2591                            | 8.0                                           | 32508                                   | 100.0                                                       |
| STATE TOTAL<br>WITH DENVER                                                          | 31159                                 | 57.6                                                 | 19663                                 | 36.4                                              | 3229                            | 6.0                                           | 54051                                   | 100.0                                                       |

#### TABLE XLIX. NUMBER AND PERCENT DISTRIBUTION OF COUNTY COURT SMALL CLAIMS FILINGS - BY MONEY AMOUNT FY 1977-78

.

| DISTRICT<br>AND COUNTY        | UNDEF    | \$ \$100<br><u>*</u> | \$100 TO<br><u>No.</u> | \$300<br>8   | \$301 TC | \$500<br>8   | T(<br>No.  | DTAL           |
|-------------------------------|----------|----------------------|------------------------|--------------|----------|--------------|------------|----------------|
| lst                           |          |                      |                        |              |          |              |            |                |
| Gilpin<br>Jefferson           | 2<br>193 | 25.0<br>17.5         | 5<br>485               | 62.5<br>43.9 | 1<br>427 | 12.5<br>38.6 | 8<br>1105  | 100.0<br>100.0 |
| TOTAL                         | 195      | 17.5                 | 490                    | 44.0         | 428      | 38.5         | 1113       | 100.0          |
| 2ND<br>Denver                 | 747      | 31.9                 | 1182                   | 50,5         | 410      | 17.5         | 2339       | 100.0          |
| 3RD<br>Huerfano<br>Las Animas | 6<br>11  | 35.3<br>37.9         | 7<br>14                | 41.2<br>48.3 | 4        | 23.5<br>13.8 | 17<br>29   | 100.0          |
| TOTAL                         | 17       | 37.0                 | 21                     | 45.7         | 8        | 17.4         | 46         | 100.0          |
| 4 TH                          |          |                      |                        |              |          |              |            |                |
| El Paso<br>Teller             | 278<br>0 | 23.3<br>0            | 506<br>6               | 42.4<br>54.5 | 409<br>5 | 34.3<br>45.5 | 1193<br>11 | 100.0          |
| TOTAL                         | 278      | 23.1                 | 512                    | 42.5         | 414      | 34.4         | 1204       | 100.0          |
| 5тн                           |          |                      |                        |              |          |              |            |                |
| Clear Creek                   | 7        | 25.0                 | 15                     | 53.6         | 6        | 21.4         | 28         | 100.0          |
| Eagle                         | 16       | 15.7                 | 45                     | 44.1         | 41       | 40.2         | 102        | 100.0          |
| Lake<br>Summit                | 23<br>25 | 33.8<br>22.7         | 23                     | 33.8         | 22       | 32.4         | 68         | 100.0          |
| Dumitic                       | 2,5      | 44 · I               | 41                     | 37.3         | 44       | 40.0         | 110        | 100.0          |
| TOTAL                         | 71       | 23.1                 | 124                    | 40.3         | 113      | 36.7         | 308        | 100.0          |
| 6TH<br>Archuleta              | 5        | 30 F                 |                        | 26.2         |          |              |            |                |
| La Plata                      | 23       | 38.5<br>20.5         | 4<br>57                | 30.8<br>50.9 | 4        | 30.8         | 13         | 100.0          |
| San Juan                      | 8        | 47.1                 | 7                      | 41.2         | 32<br>2  | 28.6         | 112<br>17  | 100.0<br>100.0 |
| TOTAL                         | 36       | 25.4                 | 68                     | 47.9         | 38       | 26.8         | 142        | 100.0          |
| 7 (51)                        |          |                      |                        |              |          |              | 272        | 10010          |
| 7TH<br>Delta                  | 15       | 36.6                 |                        | <b></b>      |          |              |            |                |
| Gunnison                      | 20       | 40.8                 | 14<br>22               | 34.1<br>44.9 | 12       | 29.3         | 41         | 100.0          |
| Hinsdale                      | ĩ        | 60.0                 | 2                      | 40.0         | 7<br>0   | 14.3<br>0    | 49<br>5    | 100.0          |
| Montrose                      | 21       | 25.6                 | 42                     | 51.2         | 19       | 23.2         | 82         | 100.0<br>100.0 |
| Ouray                         | 0        | 0                    | 5                      | 62.5         | 3        | 37.5         | 8          | 100.0          |
| San Miguel                    | 3        | 14.3                 | 14                     | 66.7         | 4        | 19.0         | 21         | 100.0          |
| TOTAL                         | 62       | 30.1                 | 99                     | 48.1         | 45       | 21.8         | 206        | 100.0          |
| 8 TH                          |          |                      |                        |              |          |              |            |                |
| Jackson                       | 8        | 47.1                 | 7                      | 41.2         | 2        | 11.8         | 17         | 100.0          |
| Larimer                       | 131      | 27.9                 | 171                    | 36.5         | 167      | 35.6         | 469        | 100.0          |
| TOTAL                         | 139      | 28.6                 | 178                    | 36.6         | 169      | 34.8         | 486        | 100.0          |
| 9тн                           |          |                      |                        |              |          |              |            |                |
| Garfield                      | 30       | 25.9                 | 49                     | 42.2         | 37       | 31.9         | 116        | 100.0          |
| Pitkin<br>Die Blance          | 35       | 23.6                 | 68                     | 45.9         | 45       | 30.4         | 148        | 100.0          |
| Rio Blanco                    | 9        | 26.5                 | 14                     | 41.2         | 11       | 32.4         | 34         | 100.0          |
| TOTAL                         | 74       | 24.8                 | 131                    | 44.0         | 93       | 31.2         | 298        | 100.0          |
| 10TH<br>Pueblo                | 67       | 21.0                 | 137                    | 42.9         | 115      | 36.1         | 319        | 100.0          |
| 11TH                          |          |                      |                        |              |          |              |            |                |
| Chaffee                       | 7        | 23.3                 | 17                     | 56.7         | 6        | 20.0         | 30         | 100.0          |
| Custer                        | 5        | 45.5                 | 2                      | 18.2         | 4        | 36.4         | 11         | 100.0          |
| Fremont                       | 47       | 40.5                 | 44                     | 37.9         | 25       | 21.6         | 116        | 100.0          |
| Park                          | 2        | 22.2                 | 4                      | 44.4         | 3        | 33.3         | 9          | 100.0          |
| TOTAL                         | 61       | 36.7                 | 67                     | 40.4         | 38       | 22,9         | 166        | 100.0          |

.

#### TABLE XLIX. (Continued)

. v.

a.

ببر ہ

| DISTRICT                                                                            |                                    | \$100                                               | \$100 TO                               |                                                      | \$301 TO                          |                                                      | T(                                   | DTAL                                                        |
|-------------------------------------------------------------------------------------|------------------------------------|-----------------------------------------------------|----------------------------------------|------------------------------------------------------|-----------------------------------|------------------------------------------------------|--------------------------------------|-------------------------------------------------------------|
| AND COUNTY                                                                          | No.                                | <u> </u>                                            | No.                                    | <u></u>                                              | No.                               |                                                      | No.                                  | 8                                                           |
| l2TH<br>Alamosa<br>Conejos<br>Costilla<br>Mineral<br>Rio Grande<br>Saguache         | 27<br>10<br>0<br>1<br>7<br>5       | 39.7<br>20.0<br>00.0<br>20.0<br>20.6<br>38.5        | 27<br>26<br>2<br>3<br>17<br>5          | 39.7<br>52.0<br>100.0<br>60.0<br>50.0<br>38.5        | 14<br>14<br>0<br>1<br>10<br>3     | 20.6<br>28.0<br>0.0<br>20.0<br>29.4<br>23.1          | 68<br>50<br>2<br>5<br>34<br>13       | 100.0<br>100.0<br>100.0<br>100.0<br>100.0<br>100.0          |
| TOTAL                                                                               | 50                                 | 29.1                                                | 80                                     | 46.5                                                 | 42                                | 24.4                                                 | 172                                  | 100.0                                                       |
| l3TH<br>Kit Carson<br>Logan<br>Morgan<br>Phillips<br>Sedgwick<br>Washington<br>Yuma | 0<br>13<br>25<br>11<br>2<br>4<br>6 | 0.0<br>17.6<br>41.0<br>55.0<br>25.0<br>30.8<br>30.0 | 1<br>34<br>20<br>5<br>5<br>5<br>5<br>6 | 50.0<br>45.9<br>32.8<br>25.0<br>62.5<br>38.5<br>30.0 | 1<br>27<br>16<br>4<br>1<br>4<br>8 | 50.0<br>36.5<br>26.2<br>20.0<br>12.5<br>30.8<br>40.0 | 2<br>74<br>61<br>20<br>8<br>13<br>20 | 100.0<br>100.0<br>100.0<br>100.0<br>100.0<br>100.0<br>100.0 |
| TOTAL                                                                               | 61                                 | 30.8                                                | 76                                     | 38.4                                                 | 61                                | 30.8                                                 | 198                                  | 100.0                                                       |
| l4TH<br>Grand<br>Moffat<br>Routt                                                    | 2<br>5<br>15                       | 33.3<br>16.1<br>25.0                                | 3<br>15<br>29                          | 50.0<br>48.4<br>48.3                                 | 1<br>11<br>16                     | 16.7<br>35.5<br>26.7                                 | 6<br>31<br>60                        | 100.0<br>100.0<br>100.0                                     |
| TOTAL                                                                               | 22                                 | 22.7                                                | 47                                     | 48.5                                                 | 28                                | 28.9                                                 | 97                                   | 100.0                                                       |
| 15TH<br>Baca<br>Cheyenne<br>Kiowa<br>Prowers                                        | 7<br>3<br>0<br>9                   | 18.4<br>100.0<br>0.0<br>22.0                        | 14<br>0<br>0<br>18                     | 36.8<br>0.0<br>0.0<br>43.9                           | 17<br>0<br>0<br>14                | 44.7<br>0.0<br>0.0<br>34.1                           | 38<br>3<br>0<br>41                   | 100.0<br>100.0<br>0.0<br>100.0                              |
| TOTAL                                                                               | 19                                 | 23.2                                                | 32                                     | 39.0                                                 | 31                                | 37.8                                                 | 82                                   | 100.0                                                       |
| l6TH<br>Bent<br>Crowley<br>Otero                                                    | 3<br>3<br>53                       | 20.0<br>37.5<br>33.3                                | 9<br>2<br>66                           | 60.0<br>25.0<br>41.5                                 | 3<br>3<br>40                      | 20.0<br>37.5<br>25.2                                 | 15<br>8<br>159                       | 100.0<br>100.0<br>100.0                                     |
| TOTAL                                                                               | 59                                 | 32.4                                                | 77                                     | 42.3                                                 | 46                                | 25.3                                                 | 182                                  | 100.0                                                       |
| 17TH<br>Adams                                                                       | 131                                | 19.2                                                | 281                                    | 41.1                                                 | 271                               | 39.7                                                 | 683                                  | 100.0                                                       |
| 18TH<br>Arapahoe<br>Douglas<br>Elbert<br>Lincoln                                    | 195<br>13<br>2<br>5                | 22.3<br>16.7<br>11.1<br>21.7                        | 362<br>30<br>9<br>11                   | 41.5<br>38.5<br>50.0<br>47.8                         | 316<br>35<br>7<br>7               | 36.2<br>44.9<br>38.9<br>30.4                         | 873<br>78<br>18<br>23                | 100.0<br>100.0<br>100.0<br>100.0                            |
| TOTAL                                                                               | 215                                | 21.7                                                | 412                                    | 41.5                                                 | 365                               | 36.8                                                 | 992                                  | 100.0                                                       |
| 19тн<br>Weld                                                                        | 94                                 | 28.7                                                | 128                                    | 39.0                                                 | 106                               | 32.3                                                 | 328                                  | 100.0                                                       |
| 20TH<br>Boulder                                                                     | 159                                | 21.8                                                | 298                                    | 40.8                                                 | 273                               | 37.4                                                 | 730                                  | 100.0                                                       |
| 21ST<br>Mesa                                                                        | 28                                 | 17.7                                                | 80                                     | 50.6                                                 | 50                                | 31.6                                                 | 158                                  | 100.0                                                       |
| 22ND<br>Dolores<br>Montezuma                                                        | 1<br>14                            | 14.3<br>36.8                                        | 4<br>13                                | 57.1<br>34.2                                         | 2<br>11                           | 28.6<br>28.9                                         | 7<br>38                              | 100.0                                                       |
| TOTAL                                                                               | 15                                 | 33.3                                                | 17                                     | 37.8                                                 | 13                                | 28.9                                                 | 45                                   | 100.0                                                       |
| STATE TOTAL<br>WITHOUT DENVER                                                       | 1853                               | 23.3                                                | 3355                                   | 42.2                                                 | 2747                              | 34.5                                                 | 7955                                 | 100.0                                                       |
| STATE TOTAL<br>WITH DENVER                                                          | 2600                               | 25.3                                                | 4537                                   | 44.1                                                 | 3157                              | 30.6                                                 | 10294                                | 100.0                                                       |



# CONTINUED 20F3

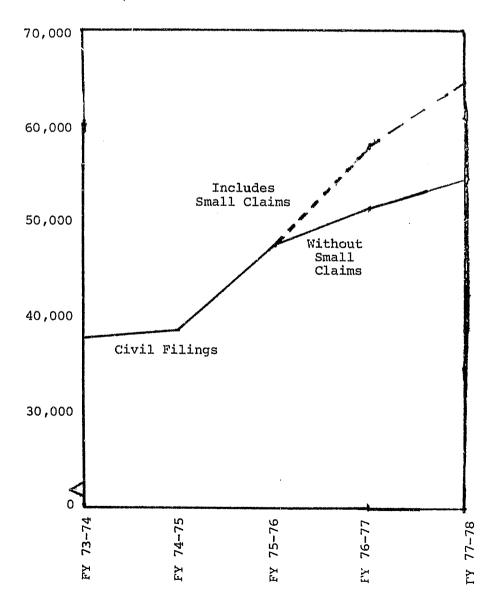
## TABLE L. CIVIL FILINGS IN THE COUNTY COURT<sup>1</sup> FY 1973-74 TO FY 1977-78

|                                                      | CIVIL<br>FILINGS           | PERCENT<br>INCREASE |
|------------------------------------------------------|----------------------------|---------------------|
| FY 1973-74<br>FY 1974-75<br>FY 1975-76<br>FY 1976-77 | 37,924<br>38,809<br>47,617 | 2.3<br>22.7         |
| CIVIL<br>CIVIL AND SMALL CLAIMS                      | 51,354<br>57,921           | 7.8<br>21.6         |
| FY 1977-78<br>CIVIL<br>CIVIL AND SMALL CLAIMS        | 54,051<br>64,345           | 5.3<br>11.1         |

**5** ,

#### 1

Includes Denver,



-166-

#### TABLE LI. TRAFFIC VIOLATIONS BUREAU (TVB) TERMINATIONS IN THE COUNTY COURTS BY DISTRICT AND COUNTY FEBRUARY 1, 1978 - JUNE 30, 1978

.

| DISTRICT<br>AND COUNTY | TVB<br>TERMINATIONS | DISTRICT<br>AND COUNTY | TVB<br>TERMINATIONS | DISTRICT<br>AND COUNTY | TVB<br>TERMINATIONS |
|------------------------|---------------------|------------------------|---------------------|------------------------|---------------------|
| lst                    |                     | 8TH                    |                     | 3.4 mm                 |                     |
| Gilpin                 | 2                   | Jackson                | 3                   | 14TH                   |                     |
| Jefferson              | 3                   | Larimer                | 3<br>10             | Grand                  | 0                   |
| Derreraou              | J                   | Latimer                | 10                  | Moffat                 | 36                  |
|                        |                     |                        |                     | Routt                  | 3                   |
| TOTAL                  | 5                   | TOTAL                  | 13                  |                        | 20                  |
| 2ND                    |                     | Этн                    |                     | TOTAL                  | 39                  |
| Denver                 | 213                 | Garfield               | 27                  | 15 TH                  |                     |
| Denvey                 | 110                 | Pitkin                 | 0                   | Baca                   | 2                   |
| 3RD                    |                     | Rio Blanco             | 27                  |                        | 3                   |
| Huerfano               | 0                   | KIO BIANCO             | 41                  | Cheyenne               | 0                   |
| Las Animas             | 19                  | momb r                 | F 4                 | Kiowa                  | 0                   |
| Las Antinas            | 19                  | TOTAL                  | 54                  | Prowers                | 0                   |
| TOTAL                  | 19                  | 10TH                   |                     | momer                  |                     |
| IOIUN                  | 10                  | Pueblo                 | 0                   | TOTAL                  | 3                   |
| 4 TH                   |                     | PUEDTO                 | 0                   | 1.6 mm                 |                     |
| El Paso                | 607                 | 11 mm                  |                     | leth                   |                     |
|                        | 607                 | 11TH                   | -                   | Bent                   | 1.                  |
| Teller                 | 3                   | Chaffee                | 7                   | Crowley                | 1                   |
|                        | <u> </u>            | Custer                 | 0                   | Otero                  | 1                   |
| TOTAL                  | 610                 | Fremont                | 4                   |                        |                     |
|                        |                     | Park                   | 23                  | TOTAL                  | 3                   |
| STH                    |                     |                        |                     |                        |                     |
| Clear Creek            | 4                   | TOTAL                  | 34                  | 17TH                   |                     |
| Eagle                  | Û                   |                        |                     |                        |                     |
| Lake                   | C                   | 12TH                   |                     | Adams                  | 0                   |
| Summit                 | 0                   | Alamosa                | 0                   |                        | C C                 |
|                        |                     | Conejos                | 11                  | 18TH                   |                     |
| TOTAL                  | 4                   | Costilla               | 1                   | Arapahoe               | 49                  |
|                        |                     | Mineral                | ō                   | Douglas                | 32                  |
| бтн                    |                     | Rio Grande             | 5                   | Elbert                 | 0                   |
| Archuleta              | 1                   | Saguache               | 2                   | Lincoln                | 2                   |
| La Plata               | 19                  | bagaache               | 4                   | FIRCOTI                | 2                   |
| San Juan               | õ                   | TOTAL                  | 19                  | TOTAL                  | 83                  |
| buil buuli             | 4                   | IOIRU                  | 15                  | TOTAL                  | 63                  |
| TOTAL                  | 20                  | 13TH                   |                     | 19TH                   |                     |
| 101111                 |                     | Kit Carson             | 0                   | Weld                   | 0                   |
| 7тн                    |                     | Logan                  | 6                   | Mera                   | U                   |
| Delta                  | 13                  |                        | 51                  | 20                     |                     |
| Gunnison               | 15                  | Morgan                 | 0                   | 20 TH                  |                     |
| Hinsdale               | 0                   | Phillips               |                     | Boulder                | 62                  |
|                        | 57                  | Sedgwick               | 0                   |                        |                     |
| Montrose               |                     | Washington             | 4                   | 21ST                   |                     |
| Ouray                  | 0                   | Yuma                   | 0                   | Mesa                   | 69                  |
| San Miguel             | 1                   |                        | 4.5                 |                        |                     |
|                        | ~-                  | TOTAL                  | 61                  | 22ND                   |                     |
| TOTAL                  | 86                  |                        |                     | Dolores                | 0                   |
|                        |                     |                        |                     | Montezuma              | 23                  |
|                        |                     |                        |                     |                        |                     |
|                        |                     |                        |                     | TOTAL                  | 23                  |
|                        |                     |                        |                     |                        |                     |
|                        |                     |                        |                     |                        |                     |

STATE TOTAL

ç. .

1

|                | NUMBER TVB   | TOTAL TRAFFIC             | <pre>% TVB TO</pre> |
|----------------|--------------|---------------------------|---------------------|
|                | TERMINATIONS | TERMINATIONS <sup>1</sup> | TRAFFIC             |
| WITHOUT DENVER | 1207         | 58713                     | 2.06                |
| WITH DENVER    | 1420         | 61949                     | 2.29                |

1 Annual figure prorated to five months.

# TABLE LII. NUMBER AND PERCENT DISTRIBUTION OF FELONY COMPLAINTS DISPOSED OF IN COUNTY COURT<sup>1</sup> - FY 1977-78

|                     |                                                                                              | NUMBER OF<br>DEFENDANTS | PERCENT<br>DISTRIBUTION<br>WITHIN<br>CATEGORY | PERCENT DIS-<br>TRIBUTION OF<br>DISPOSITIONS<br>AT PRELIMINARY<br>HEARINGS | PERCENT DIS-<br>TRIBUTION OF<br>DISPOSITIONS<br>WITHOUT<br>PRELIMINARY<br>HEARINGS | PERCENT<br>DISTRIBUTION<br>OF TOTAL<br>DISPOSITIONS |
|---------------------|----------------------------------------------------------------------------------------------|-------------------------|-----------------------------------------------|----------------------------------------------------------------------------|------------------------------------------------------------------------------------|-----------------------------------------------------|
|                     | Dismissals<br>At Preliminary Hearing<br>W/Out Preliminary Hearing<br>TOTAL                   | 351<br>1863<br>2214     | 15.9<br>84.1<br>100.0                         | 13.6                                                                       | 37.3                                                                               | 29.2                                                |
| <b>1</b> ( <b>1</b> | Reductions to a Misdemeanor<br>At Preliminary Hearing<br>W/Out Preliminary Hearing<br>TOTAL  | 136<br>727<br>863       | 15.8<br>84.2<br>100.0                         | 5.3                                                                        | 14.6                                                                               | 11.4                                                |
| •                   | Elindovers to District Court<br>At Preliminary Hearing<br>W/Out Preliminary Hearing<br>TOTAL | 2095<br>2402<br>4497    | 46.6<br>53.4<br>100.0                         | 81.1                                                                       | 48.1                                                                               | 59.4                                                |
|                     | Total Felony Dispositions<br>At Preliminary Hearing<br>W/Out Preliminary Hearing<br>TOTAL    | 2582<br>4992<br>7574    | 34.1<br>65.9<br>100.0                         | 100.0                                                                      | 100.0                                                                              | 100.0                                               |


<sup>1</sup> Includes Denver.

-168-

# **COMMUNITY BASED SENTENCES**

0.

...



#### PROBATION

#### Historical Background

Since 1970 when the state assumed funding responsibility for probation services through the Judicial Department, Colorado has had at least one full-time professional probation officer in every judicial district in the state. The variation in departments is wide: there are a number of rural districts which have two or three officers covering large distances and handling both juvenile and adult probationers, and four districts of two to six counties with just one officer. Most large urban areas have a single department with officers assigned to either the juvenile or adult division, while two have separate adult and juvenile departments.

Despite the variance in number of officers, size of district, and departmental administrative organization, probation officers across the state are generally responsible for handling intake and investigations, caseload supervision, overseeing restitution and fine payments, and crisis intervention. Unfortunately, the public is often unaware of the multiplicity of duties which probation officers perform.

The basic task of the probationer is to complete successfully a set term of probation without violating the conditions of probation or committing another offense. The task of the probation officer is to aid the probationer, using all available resources to accomplish this objective. Since the resources throughout the state vary, the probation officer must be flexible and constantly aware of new programs which might prove useful.

#### Probation Department Activity in FY 1977-78

At one time, community based rehabilitation for law violators was located in only one place, the probation department of the local court. Increasingly, as various communities become aware of and involved in the correction process, projects have been developed to divert first-time and low risk offenders from, or expand the resources of, the traditional criminal justice process. Most of these have been developed as a result of probation department initiative or with the cooperation of probation officers, but are under the authority of the police department, sheriff, district attorney, mental health agencies, a non-profit organization, service clubs, the county commissioners, or the State Department of Institutions. The availability of these programs within a community, as well as the attitudes of local police, the district attorney, the judiciary and the public affect the size of probation caseloads. Consequently, the caseload totals should not be interpreted as a measure of either juvenile delinquency or criminal activity within geographic areas.

The figures are, however, an index of the high numbers of people who have been referred to the court and placed under the supervision of a probation officer. Also shown are the number of investigations made by officers during the fiscal year.

Following last year's brief respite, there was a major increase in the number of adults and juveniles placed on probation this year. With close to a 20 percent increase in new adult probationers, only the fact that officers were able to terminate over 25 percent more cases this year than last kept the situation manageable. The increase in the number of juveniles placed on probation is not as dramatic, but still a substantial 12 percent. Once again, the 18.5 percent increase in terminations enabled the officers to handle the caseload pressures. As of June 30, 1978, there were 12,080 adults and 4,986 juveniles on probation in Colorado.

Although the total number of investigations written by adult and juvenile probation officers remained stable this year, 425 additional adult pre-sentence investigations and 245 additional juvenile pre-disposition investigations were required. Adult pre-sentence and juvenile pre-disposition reports are those which involve detailed investigation into the offender's past history and present status with a recommendation to the judge as to the best method of rehabilitation. These are among the most time-consuming of the vairous types of investigations handled.

#### The Probation Process

At a time when community based rehabilitation of offenders is receiving growing publicity and support, it is useful to remember that court supervised probation was one of the first efforts in this direction. Probation staffs have been active in developing a variety of community based programs to help them in their efforts to meet client needs. Many of these programs have provided the basis for the more extensive community correction programs now being implemented in the state.

A major responsibility of probation officers is to develop contacts with community resources and mobilize these resources to provide services that are beyond the scope of the probation officer. This approach assures that the expertise and talents of community members and professionals are made available to probation clients.

The following description of the probation processes is not intended to be either inclusive or detailed. Rather, it is an indication of how probation officers are meeting the challenge of providing for the needs of their clients through the use of community resources.

#### The Diversion Process

Probation is designed to keep an early offender out of the institutional setting to provide him with a better opportunity to become a productive, law-abiding citizen. Recent correctional trends advocate diverting the offender, not only from the institution, but from the court process. Indications are that the deeper an offender becomes involved in the criminal justice process, the harder it becomes for him to later function appropriately in the community. For this reason, probation officers in many districts are cooperating with other involved agencies to provide positive alternatives to prosecution.

#### The Investigative Process

A probation officer's job begins much earlier in the criminal justice process than many people realize. Adult probation officers investigate whether defendants in jail are eligible for personal recognizance bonding. They conduct pre-sentence investigations and write reports for the judge regarding applicants for probation or deferred prosecution and sentence. In addition, they may make domestic relations and custody investigations. Juvenile probation officers in many departments make a recommendation to the district attorney as to whether a case should be handled formally or informally. Probation officers investigate delinquency cases and write pre-disposition reports for the court. In some districts, they also handle the investigation of CHINS (Children in Need of Supervision) cases. They also may investigate dependency and child abuse allegations, support cases, and custody cases.

#### The Supervision Process

Despite the growing number of diversion programs across the state, probation officers' caseloads continue to increase. One development affecting the workload of probation officers has been the increased use of deferred prosecution and deferred sentencing in adult cases which permits the defendant to continue living and working in the community under supervision. If he completes a probation period successfully, the charge is dismissed.

#### Program Development

Probation officers frequently develop supplemental programs to fulfill their responsibilities to the courts, community, and clients. These programs are sometimes administered by probation staff, but, for the most part, the staff plays a major role in developing a program in the community. An example of this is the development of Workout, Ltd. in Colorado Springs. Juvenile probation staff identified two related needs: 1) job development services for juveniles to enable them to earn money for themselves and for restitution payments, and 2) assistance in determining the amount of restitution. A board of directors was formed, a non-profit corporation organized, and funding sought. Workout, Ltd. now conducts all restitution investigations, monitors payments, and provides job placement and development services for juvenile probation clients. Probation staff of the Fourth District Juvenile Probation Department continue to play a major role in this program as members of the Workout board of directors. Another example of this approach to program development is the establishment of Arapahoe Court Volunteers, Inc. Probation staff initiated the program through an LEAA grant and now serve on its board of directors.

Although limited by funding levels, some probation departments have been able to initiate programs through purchase of service contracts. For example, in Greeley the capability for performing mental health evaluations of juveniles was limited. The Weld County Mental Health Center had the expertise, but did not have the necessary financial resources. Through an LEAA grant, the probation department was able to contract with the Center to provide this service. Funding was continued following evaluation of the program. Another example is the establishment of an alcohol treatment and antabuse monitoring program for adults through an agreement between the Adams County Probation Department and Washington House.

Some programs are administered directly by probation department staff. In Denver, the Mountain Parks Work Project provides an alternative in those adult cases where the granting of probation is in question. An offender may be placed on the Mountain Parks Work Project for a specified period, usually 90 to 120 days. During that time, the person lives at the Denver County Jail and works in the Denver Mountain Parks. At the end of the placement, the individual is returned to court and a decision, based on his behavior while on the work project, is made regarding the granting of probation. Probation staff is responsible for monitoring those persons placed on the work project, submitting reports to the court, and making dispositional recommendations.

In almost all areas of the state, probation departments, in conjunction with jail staff, have developed work release programs. An individual may be required to serve part or all of his probation sentence in a work release program. In this case, the offender lives at the jail and is allowed to maintain his employment in the community. Payments for family support, restitution, and other obligations are monitored by probation officers.

In many departments, recreational programs have been established and operated by probation officers. In the 10th District, recreational and crafts programs are available to probation clients. In Colorado Springs, Project Sojourn, organized by the juvenile probation department, provides opportunities for outdoor recreational activities to probation clients.

Through a grant from the Division of Highway Safety, alcohol evaluation specialists are part of probation staff in the lst, 4th, 10th, 17th, and 18th districts. In cases in which alcohol use was evident at the time of the offense or in which the defendant evidences serious prior alcohol use, the specialists conduct evaluations regarding alcohol involvement, develop treatment plans, make recommendations to the court, and monitor treatment placements and agencies.

In five districts, the 2nd, 4th, 10th, 17th, and 18th, probation staff are involved in providing the court with bonding information and recommendations at the time of first advisement. Although structures differ, all programs interview persons within hours of arrest. Using a point system based on social information, the eligibility for release on a personal recognizance bond is determined. Upon being granted a PR bond, probation staff may supervise the defendant, make appropriate referrals to treatment agencies, or merely inform the client of upcoming court dates. These programs have had the effect of lowering jail populations, reducing the dependency upon cash bonding, and reducing the failure to appear rate.

#### Inter-Agency Cooperation

Most persons placed on probation are clients of a variety of community agencies, such as mental health centers, social services departments, and school systems. Accordingly, probation officers are becoming more involved in joint community agencies' efforts. Through the Comprehensive Staff Development Program, probation officers and other professionals in human services agencies have been provided training in the Community Resource Management Team (CRMT) concept. This concept is based on the premise that human services should be delivered in a coordinated fashion. The CRMT attempts to provide effective services to individual clients while working to provide improved treatment through coordination of efforts. The means for doing this are periodic meetings of the team to discuss shared problems and needs and to establish inter-agency service delivery policies.

Similar to the Community Resource Management Teams are inter-agency groups whose purposes are to provide services in specific areas. Examples include juvenile diversion teams, crisis intervention teams, and youth services bureaus. These teams meet periodically to assess client needs and make treatment recommendations. These groups have been organized in almost every area of the state.

#### Noncompensated Staff

#### Volunteer Programs

Volunteer programs have been an integral part of Colorado probation since before the state assumed funding for courts and probation departments in 1970. These programs have developed over a period of fifteen years and have been organized to meet the needs of the individual departments which they serve. The programs in urban departments are administered by at least one full-time volunteer coordinator, while in rural areas a part-time coordinator is usually responsible for program administration. All volunteer coordinators are directly answerable to the local probation department administrators; the programs in the 18th District and Denver Juvenile Court, however, function as non-profit corporations, and receive direction from community boards of directors.

These programs vary in their degree of specialization and use of volunteers. Most programs provide volunteers to work with probation clients on a one-to-one basis for an extended period of time. This has been the traditional role of volunteers in probation. The volunteer is expected to spend a certain amount of time assisting the probationer to resolve problems which may confront him or simply serve as a role model and friend. The programs serving the 1st, 9th, and 12th districts are examples of this approach. In other programs, volunteers provide specific services such as tutoring, transportation, and job development. Juvenile Offenders in Need, Inc. (JOIN), in Denver Juvenile Court, is an example of a program using this approach. It should be noted that most programs use a combination of both approaches; the examples given refer to the principle use of volunteers.

All programs require that volunteers receive orientation training before being assigned to a client. This training usually covers court organization, probation functions, and use of community resources. The volunteer is asked to make a commitment to the program for a minimum period of time, usually six months to a year. Periodic in-service training dealing with topics such as drug use, counseling techniques, and communication skills are required.

In order to improve the administration of these programs, volunteer program administrators have organized themselves into a coordinating committee to explore and resolve common concerns. This group is revising the program development and training manuals, developing audiovisual aids for recruiting and training volunteers, and defining training needs for volunteer coordinators.

#### Student Interns

Reflecting the continuing trend of academic interest in the criminal justice field, an increasing number of students are serving internships in probation departments. Interns are usually students majoring in sociology, psychology, criminal justice, vocational rehabilitation, and human services. The specific duties of an intern are based on probation staff requests and academic requirements of the student. Duties have included research projects, handling investigations, providing specialized treatment for probationers, and assisting administrators.

As is the case with volunteers, student interns are asked to make a minimum time commitment, usually a full academic year. In most departments, training and coordination are provided through the volunteer program. Student evaluations and grades are usually determined by probation department staff and field placement counselors.

#### Restitution

Restitution to victims, while not a specific program, has traditionally been a condition of probation. In nearly every case where personal loss has occurred, the amount of that loss is determined and payment ordered as a condition of the probationary term. In most cases, the probation department determines loss amount and makes an appropriate recommendation to the court at the time of sentencing. Recently, the district attorney's offices have assumed the responsibility of determining loss in some districts.

One of the most compelling arguments for placing an offender on probation is that he can continue to be employed, thus saving the taxpayer the cost of maintaining him and his dependents, in addition to compensating his victim.

The probation departments are responsible for overseeing payments and notifying the State Court Administrator's Office of the amount received and distributed.

Restitution for property crimes is relatively simple to assess, while damage caused by crimes against society is difficult to determine and to assess a monetary value. There is growing interest in the concept of "service restitution", i.e., a period of court-ordered service to the community. A person convicted of driving under the influence of alcohol might be required to work in a hospital emergency room; a person convicted of welfare fraud might be ordered to work at a welfare day-care center, or a person who possesses a specific skill might be required to use that skill in the payment of "service restitution". This concept is being used in both juvenile and adult cases on a limited basis in some jurisdictions. The Denver Adult Probation Department is operating a pilot program to evaluate the feasibility of negotiating agreements for non-monetary restitution between victims and offenders who are financially unable to make restitution payments. This program, funded by an LEAA grant, is an experiment, designed to determine if such contracts meet the needs of victims and offenders and provide an acceptable alternative for offenders who cannot afford to make cash payments.

#### Judicial Department Supportive Services

. .

While probation districts throughout the state may vary in their programs and processes in accordance with local community needs and resources, they do function under the umbrella of the State Judicial Department.

Some of the supportive services provided by the Judicial Department include training programs, grant administration, management analyses, budget consultation, evaluation, and centralized data collection.

. •

#### TABLE LIII. PROBATION DEPARTMENT SUPERVISION AND INVESTIGATION CASELOADS - STATE TOTALS FY 1974-75 TO FY 1977-78

|   |                        | FY 74-75 | FY 75-76 | FY 76-77 | FY 77-78            | PERCEN:<br>76-77-<br>77-78 | F CHANGE<br>74-75-<br>77-78 |
|---|------------------------|----------|----------|----------|---------------------|----------------------------|-----------------------------|
|   | ADULT                  |          |          |          |                     |                            |                             |
|   | On Supervision July 1  | 6,893    | 8,281    | 8,779    | 10,498a             | 19.6                       | 52.3                        |
|   | New Cases              | 7,659    | 8,482    | 8,380    | 10,025              | 19.6                       | 30.9                        |
|   | Total Caseload         | 14,552   | 16,763   | 17,159   | 20,523              | 19.6                       | 41.0                        |
|   | Terminations           | 6,271    | 7,984    | 6,588    | 8,443               | 28.2                       | 34.6                        |
|   | On Supervision June 30 | 8,281    | 8,779    | 10,571   | 12,080              | 14.3                       | 45.9                        |
|   | Total Investigations   | 13,421   | 14,559   | 14,491   | 14,535              | .3                         | 8.3                         |
| 4 | JUVENILE               |          |          |          |                     |                            |                             |
| í | On Supervision July 1  | 3,846    | 4,306    | 4,489a   | 4,861               | 8.3                        | 26.4                        |
|   | New Cases              | 5,038    | 5,111    | 4,864    | 5,449               | 12.0                       | 8.2                         |
|   | Total Caseload         | 8,884    | 9,417    | 9,353    | 10,310              | 10.2                       | 16.1                        |
|   | Terminations           | 4,578    | 4,894    | 4,492    | 5,324               | 18.5                       | 16.3                        |
|   | On Supervision June 30 | 4,306    | 4,523    | 4,861    | 4,986               | 2.6                        | 15.8                        |
|   | Total Investigations   | 16,283   | 19,630   | 19,913   | 19,856              | 3                          | 21.9                        |
|   | TOTAL                  |          |          |          |                     |                            |                             |
|   | On Supervision July 1  | 10,739   | 12,587   | 13,268ª  | 15,359 <sup>a</sup> | 15.8                       | 43.0                        |
|   | New Cases              | 12,697   | 13,593   | 13,244   | 15,474              | 16.8                       | 21.9                        |
|   | Total Caseload         | 23,436   | 26,180   | 26,512   | 30,833              | 16.3                       | 31.6                        |
|   | Terminations           | 10,849   | 12,878   | 11,080   | 13,767              | 24.3                       | 26.9                        |
|   | On Supervision June 30 | 12,587   | 13,302   | 15,432   | 17,066              | 10.6                       | 35.6                        |
|   | Total Investigations   | 29,704   | 34,189   | 34,404   | 34,391              | • 0                        | 15.8                        |

<sup>a</sup> Revised pending figure.

ו 18] 1

### TABLE LIV. PROBATION DEPARTMENT SUPERVISION CASELOADS BY DISTRICT - FY 1977-78

|                                                                                    | lst<br>Adult J                                                                                                 | Juv.                            | 2n<br>Adult                     | d<br>Juv.                          | 3r<br>Adult                     | d<br>Juv.                       | 4t<br>Adult                             | h<br>Juv.                       | 5t<br>Adult                         | h<br>Juv.                            | 6t<br>Adult                        | h<br>Juv.                       |
|------------------------------------------------------------------------------------|----------------------------------------------------------------------------------------------------------------|---------------------------------|---------------------------------|------------------------------------|---------------------------------|---------------------------------|-----------------------------------------|---------------------------------|-------------------------------------|--------------------------------------|------------------------------------|---------------------------------|
| On Suprvsn. 7/1<br>New Cases<br>Total Caseload<br>Terminations<br>On Suprvsn. 6/30 | 1050 8<br>2015 16<br>922 7                                                                                     | 371<br>532<br>787               | 2181<br>4439                    | 1135<br>999<br>2134<br>1267<br>867 | 87<br>63<br>150<br>62<br>88     | 16<br>31<br>47<br>22<br>25      | 1423<br>1319<br>2742<br>1185<br>1557    | 430<br>349<br>779<br>418<br>361 | 70<br>90<br>160<br>76<br>84         | 26<br>49<br>75<br>29<br>46           | 143<br>72<br>215<br>65<br>150      | 61<br>44<br>105<br>42<br>63     |
|                                                                                    | 7th                                                                                                            |                                 | 8th                             |                                    | 9th                             |                                 | 10th                                    |                                 | llth                                |                                      | 12t                                | h                               |
| N                                                                                  | الجريبة المحجر وجريات ومعرفي ويريبي ويستجد والقات فتحجز                                                        | Juv.                            | Adult                           | Juv.                               | Adult                           | Juv.                            | Adult                                   | Juv.                            | Adult                               | Juv.                                 | Adult                              | Juv.                            |
| On Suprvsn. 7/1<br>New Cases<br>Total Caseload<br>Terminations<br>On Suprvsn. 6/30 | 119<br>116<br>235<br>101<br>134                                                                                | 22<br>42<br>64<br>30<br>34      | 267<br>158<br>425<br>131<br>294 | 240<br>247<br>487<br>168<br>319    | 194<br>181<br>375<br>190<br>185 | 33<br>45<br>78<br>39<br>39      | a<br>1039<br>791<br>1830<br>753<br>1077 | 356<br>542<br>898<br>500<br>398 | 140<br>153<br>293<br>150<br>143     | 158<br>233<br>391<br>218<br>173      | 181<br>171<br>352<br>152<br>200    | 57<br>91<br>148<br>60<br>88     |
|                                                                                    | 13th                                                                                                           |                                 | 14th                            | 1                                  | 15th                            |                                 | 16th                                    |                                 | 17th                                |                                      | 18t                                | h                               |
|                                                                                    |                                                                                                                | Juv.                            | Adult                           | Juv.                               | Adult                           | Juv.                            | Adult                                   | Juv.                            | Adult                               | Juv.                                 | Adult                              | Juv.                            |
| On Suprvsn. 7/l<br>New Cases<br>Total Caseload<br>Terminations<br>On Suprvsn. 6/30 | 108<br>93<br>201 1<br>80<br>121                                                                                | 57<br>58<br>115<br>51<br>64     | 64<br>86<br>150<br>67<br>83     | 63<br>59<br>122<br>75<br>47        | 56<br>46<br>102<br>32<br>70     | 42<br>77<br>119<br>78<br>41     | 96<br>80<br>176<br>82<br>94             | 41<br>61<br>102<br>55<br>47     | 1085<br>1011<br>2096<br>841<br>1255 | 593<br>530<br>1123<br>519<br>604     | 916<br>1188<br>2104<br>687<br>1417 | 274<br>421<br>695<br>253<br>442 |
|                                                                                    | 19th                                                                                                           |                                 | 20th                            | 1                                  | 21st                            |                                 | 22nd                                    |                                 | Stat                                | e                                    |                                    |                                 |
|                                                                                    | test and the second | Juv.                            | Adult                           | Juv.                               | Adult                           | Juv.                            | Adult                                   | Juv.                            | Adult                               | Juv.                                 |                                    |                                 |
| On Suprvsn. 7/1<br>New Cases<br>Total Caseload<br>Terminations<br>On Suprvsn. 6/30 | 571 1<br>1155 2<br>347 1                                                                                       | 106<br>141<br>247<br>142<br>105 | 438<br>307<br>745<br>354<br>391 | 148<br>222<br>370<br>215<br>155    | 220<br>255<br>475<br>161<br>314 | 205<br>290<br>495<br>308<br>187 | 45<br>43<br>88<br>54<br>34              | 37<br>47<br>84<br>48<br>36      | 10025<br>20523 1<br>8443            | 4861<br>5449<br>0310<br>5324<br>4986 |                                    |                                 |

<sup>a</sup> Revised pending figure.

-182-

#### TABLE LV. ADULT PROBATION DEPARTMENT INVESTIGATIONS BY DISTRICT - FY 1977-78

|                           | lst  | 2nd  | 3rd  | 4th  | 5th      | 6th  | 7th  | 8th  | 9th  | 10th | llth | 12th |
|---------------------------|------|------|------|------|----------|------|------|------|------|------|------|------|
| PR Bond                   | 0    | 2404 | I    | 1479 | <u> </u> | 0    | 0    | 0    | 0    | 418  | 2    | 0    |
| County Court Pre-Sembence | 679  | 37   | 11   | 869  | 41       | 35   | 29   | 3    | 122  | 509  | 48   | 106  |
| District Ct. Pre-Sentence | 387  | 944  | 24   | 700  | 54       | 61   | 49   | 123  | 56   | 162  | 58   | 35   |
| Deferred Pros./Def. Sent. | 4    | 725  | 1    | 269  | 4        | 2    | 0    | 0    | 10   | 0    | 94   | 4    |
| Other                     | 0    | 165  | 4    | 27   | 9        | 2    | 0    | 9    | 3    | 26   | 39   | 9    |
| Total Investigations      | 1070 | 4275 | 41   | 3344 | 109      | 100  | 78   | 135  | 191  | 1115 | 241  | 154  |
|                           | 13th | 14th | 15th | 16th | 17th     | 18th | 19th | 20th | 21st | 22nd | Stat |      |
| PR Bond                   | 2    | 0    | 1    | 0    | 60       | 0    | 25   |      | 1    | 0    | 439  | 4    |
| County Court Pre-Sentence | 11   | 10   | 0    | 9    | 617      | 507  | 319  | 113  | 86   | 7    | 416  | 8    |
| District Ct. Pre-Sentence | 42   | 56   | 12   | 23   | 247      | 267  | 202  | 118  | 76   | 21   | 371  | 7    |
| Deferred Pros./Def. Sent. | 20   | 40   | 10   | 20   | 202      | 1.0  | 86   | 77   | 74   | 4    | 165  | 6    |
| Other                     | 11   | 14   | 0    | 2    | 109      | 129  | 8    | 14   | 5    | 15   | 60   | 0    |
| Total Investigations      | 86   | 120  | 23   | 54   | 1235     | 913  | 640  | 322  | 242  | 47   | 1453 | ~    |

#### TABLE LVI. JUVENIE PROBATION DEFARTMENT INVESTIGATIONS BY DISTRICT - FY 1977-78

| -183- | Preliminary<br>Intake<br>Social Summary (Pre-Dispo.)<br>Detention<br>Other<br>Total Investigations | lst<br>1441<br>0<br>377<br>0<br>0<br>1818 | 2nd<br>698<br>927<br>841<br>4750<br>825<br>8041 | 3rd<br>0<br>13<br>9<br>1<br>9<br>38         | 4th<br>25<br>328<br>8<br>733<br>1335        | 5th<br>30<br>20<br>56                            | 6th<br>7<br>27<br>8<br>5<br>22<br>69               | 7th<br>0<br>39<br>2<br>0<br>41                        | 8th<br>0<br>191<br>0<br>48<br>0<br>239         | 9th<br>0<br>32<br>0<br>2<br>34             | 10th<br>0<br>880<br>95<br>0<br>0<br>975  | <u>11th</u><br>69<br>292<br>70<br>30<br>83<br>544             | 12th<br>103<br>15<br>24<br>23<br>22<br>187 |
|-------|----------------------------------------------------------------------------------------------------|-------------------------------------------|-------------------------------------------------|---------------------------------------------|---------------------------------------------|--------------------------------------------------|----------------------------------------------------|-------------------------------------------------------|------------------------------------------------|--------------------------------------------|------------------------------------------|---------------------------------------------------------------|--------------------------------------------|
|       | Preliminary<br>Intake<br>Social Summary (Pre-Dispo.)<br>Detention<br>Other<br>Total Investigations | 13th<br>15<br>6<br>24<br>0<br>6<br>51     | <u>14th</u><br>0<br>32<br>4<br>9<br>45          | <u>15th</u><br>2<br>61<br>4<br>5<br>1<br>73 | <u>16th</u><br>9<br>0<br>51<br>0<br>0<br>60 | 17th<br>192<br>231<br>460<br>476<br>1400<br>2759 | <u>18th</u><br>105<br>400<br>166<br>0<br>17<br>688 | <u>19th</u><br>928<br>133<br>105<br>104<br>33<br>1303 | 20th<br>209<br>487<br>111<br>201<br>26<br>1034 | 21st<br>2<br>139<br>145<br>41<br>26<br>353 | 22nd<br>23<br>34<br>31<br>7<br>18<br>113 | <u>State</u><br>4044<br>3873<br>2982<br>5705<br>3252<br>19856 |                                            |

-183-



#### COMMUNITY CORRECTIONS

#### Historical Background

The 1976 General Assembly passed the Community Correctional Facilities and Programs Act, Senate Bill 4, to replace the state's first Community Corrections Act, Senate Bill 55, which was enacted in 1974.

The prime purpose of Senate Bill 4 is to divert adult offenders from state correctional facilities. The bill stipulates that a local community corrections governing board may be established to monitor the operations of local programs, and all of the counties which have community corrections programs have local governing boards. A significant departure from past state policy regarding the placement of sentenced adult offenders is that a local community corrections board may reject the placement of any offender in its local program. This change is consistent with the state's overall interest in reducing costly institutional commitments without increasing the risk to local public safety.

> Community Corrections Activity in FY 1977-1978

More than 500 adult criminal offenders were served in FY 1977-78 through court-ordered, front-end diversion community corrections programs.

Community corrections in Colorado is still in the developmental stage. Preliminary research findings, however, are encouraging. Of the clients served, 56 percent have gained employment and only 4 percent incurred technical violations during their involvement in the various programs.

The community corrections unit administered by the Judicial Department until July 1, 1978, has been transferred to the Department of Corrections. In the two year period in which the Judicial Department administered the appropriations for community corrections, the sentencing courts used this sentencing alternative extensively; referrals even had to be curtailed in the last quarter of the fiscal year for financial reasons.

The transfer of administration of the program to the Department of Corrections will not impair the ability of individual districts, sentencing courts, or probation staff to be involved in the state-wide effort. Contracts will be developed through the chief judge of the participating judicial district, as has been the case during the past two years.

#### TABLE LVII. COMMUNITY CORRECTIONS NUMBER OF OFFENDERS SERVED FY 1977-78

| County           | Program                     | Number of Offenders |
|------------------|-----------------------------|---------------------|
| Adams            | Loft House                  | 70                  |
| Boulder          | Empathy House               | 28                  |
| Colorado Springs | Adult Forensics             | 50                  |
| Denver           | Phase I, County Jail        | 165a                |
| Denver           | Walden C. T. C.             | 30                  |
| Denver           | Emerson House               | 92                  |
| Denver           | Williams Street Center      | 70                  |
| Durango          | Hilltop House               | 18                  |
| Jefferson        | Responsibility Center       | 18p                 |
| Larimer          | Community Corrections Progr | am 91               |
| Pueblo           | Our House                   | 35                  |
|                  | TOTAL                       | 667°                |

- <sup>a</sup> Most of the 165 were served by the three other Denver programs; Phase I is functioning primarily as a screening, diagnostic, and placement service.
- <sup>b</sup> Became operational in late March, 1978.
- <sup>C</sup> Includes 165 clients at Phase I. Of the other 502, about 100 were served on a non-residential basis, most of them in Larimer County.

• • .

