

CRIME PREVENTION MANUAL State of Indiana



prepared by ndiana Crime Prevention Office



CRIME PREVENTION OFFICE Indiana State Police 100 North Senate Avenue Indianapolis, Indiana 46204

(317) 633-5945

Otis R. Bowen, MD Governor State of Indiana

James T. Smith Chairman Indiana Criminal Juatice Commission

John T. Shettle Superintendent Indiana State Police

Lt. Colonel Richard Rambo Assistant Superintendent Indiana State Police Crime Prevention Director

Sergeant Ken Hollingsworth Indiana State Police Crime Prevention Coordinator

CRIME PREVENTION STEERING COMMITTEE:

Sergeant Larry Harrell Chairman Elkhart City Police Department

Detective/Sergeant John Bellon Deputy Chairman (North) Highland Police Department

Officer Edward Davis Deputy Chairman (South) New Albany Police Department

Sergeant Larry Dembinski Recording Secretary Indiana State Police

1st/Sergeant John Aikman Indiana State Police

Sergeant James Grindle Indiana State Police

Detective Daniel Schuricht Fort Wayne Police Department

Lieutenant Warren H. Swartz Elkhart County Sheriffs' Department

Chief Donald Tharp Tell City Police Department

Sergeant Alvin Wolfe Columbus Police Department

Sergeant Joel Wolvos South Bend Police Department

PREFACE

This manual was prepared with resources made available under a grant from L.E.A.A.

Those responsible for its completion include:

The Insurance Institute of Indiana Mr. Frank Cornelius

Indiana State Police Superintendent John T. Shettle Colonel Richard Rambo Sergeant Ken Hollingsworth

Joe Newman Advertising, Inc.

The Participating Law Enforcement Agencies

National Crime Prevention Institute

JUL 6 1979

ACQUISITIONS

I

INTRODUCTION

For a crime to take place, three elements must be present: desire, ability, and opportunity. It is important to remember that all three must be in existence at the same time. It is not sufficient for a person to have the ability and opportunity to commit theft is he does not also have the desire. Similarly, if he has the desire and ability without the opportuniy, no theft can occur.

Then, if it is society's intent to reduce the occurrence of crime, it is incumbent upon it to remove one or more of the "necessary but not sufficient" elements. As the public has recently talked about crime prevention, it has generally referred to efforts aimed at "reducing the motive of the potential offender." These may include plans for raising the minimum income level of all families, rehabilitating known offenders, or educating youth to a higher degree of social responsibility. It is felt that there are enough other works on these subjects for the reader to consider.

To a large extent, ability is a function of opportunity. An unsophisticated burglar may have the ability to commit a burglary if the opportunity includes an unlocked door. However, reducing the opportunity by locking the door may then surpass his ability to enter. As ability and opportunity are related, they will be discussed in the context of opportunity.

This leaves us with "reducing the opportunity to commit crimes." It is the main subject area for what follows. This fits in well with the definition of crime prevention we have selected. "Prevention of crime is defined as the anticipation, recognition, and appraisal of a crime risk and action taken to reduce or eliminate that risk." Focus is placed upon action that can be taken before a crime occurs.

We are fully aware of what appears to be another request made upon already overburdened law enforcement agencies. However, it is the intent of this document to show these agencies how they and their communities can combine efforts before-the-fact to reduce these burdens. In the Selected Programs section we outline the structure and function of those efforts that appear to have made these reductions. A summary of past progress of these programs is also included.

One of the major purposes of this work is to serve as a resource document for the Local Law Enforcement Agency.

The description of selected programs recommended for implementation on the local level comprises the second primary purpose of this manual. These recommendations, found in the third section, are based upon the expertise of the law enforcement officials who served on the Advisory Committee.

The last major objective is the listing of legislative recommendations that go beyond the scope of authority vested in City Councils and County Commissioners. These call for such things as the adjustment in our criminal justice system. Again, these recommendations are based upon the knowledge of the Advisory Committee.

One important qualifier should be placed upon this document. It is based upon what is known in 1977. Major new developments are taking place at least every month just in Indiana. While we feel this resource document provides a base of information, those people concerned with preventing crime should be constantly aware of new training programs, changes in existing programs, and development of new approaches.

TABLE OF CONTENTS

7

Page
PREFACE
INTRODUCTION
TABLE OF CONTENTS
AN OVERVIEW
"Indiana Crime Prevention Program"
GUIDELINES FOR COMMUNITY CRIME PREVENTION COMMITTEES 3
SELECTED CRIME PREVENTION PROGRAMS
CRIME PREVENTION UNIT
PHYSICAL PLANNING
CRIME TRAP/OPERATION IDENTIFICATION
NEIGHBORHOOD ALERT
COMMUNITY RADIO WATCH
FINANCIAL INSTITUTION BUNCO PREVENTION
BICYCLE SECURITY
COMMERCIAL ROBBERY PREVENTION,
VACATION PREMISES CHECKS
COPIES OF MATERIAL REQUEST FORMS
HOW TO APPLY FOR LOCAL FUNDING THROUGH L.E.A.A. FOR CRIME PREVENTION PROGRAMS
LISTING OF PARTICIPATING AGENCIES IN THE INDIANA CRIME PREVENTION PROGRAM

"Indiana Crime Prevention Program" -- AN OVERVIEW

The "Indiana Crime Prevention Program" - funded through L.E.A.A. is a unique project in that it involves, as participating agencies, 212 Indiana law enforcment organizations and the communities they represent. Unlike all other "State" crime prevention programs in which the state law enforcement agency dictates program formation and policy, Indiana's program is a "partnership of effort" on the part of all participants. Each and every agency has an equal voice in program development and implementation. A Law Enforcement "Steering Committee" has been established whose members act as spokesmen for the whole. The Committee acts as a catalyst and provides a positive sense of direction in the formation and adoption of viable crime prevention projects within the framework of the "program." It has also gone a long way in establishing a positive sense of solidarity between and among the various levels of law enforcement jurisdictions involved. All members of said "Committee" are graduates of the National Crime Prevention Institute in Louisville, Kentucky.

The "Indiana Crime Prevention Program" is being organized and coordinated by the Indiana State Police Department through its Crime Prevention Office. The I.S.P. will coordinate the various activities, act as resource center and as the delivery system for all materials used by the participating agencies. The actual program implementation occurs at the local level through participating Town, City, and County law enforcement agencies. It is their "program" to offer to their communities as they see fit. Many private organizations, both business and industry and civic and service club, are involved with the policing agencies in offering the pro-active crime prevention services to their citizenry. The involvement of citizen groups is a very vital part of the "program." It has been suggested that each participating community establish a "Crime Prevention Committee" to assist their law enforcement agency in this endeavor. Crime Prevention is not just the duty of the police but of the community as a whole. It is a matter of shared responsibility.

The major objective of the "program" is to reduce the incidence of crime throughout the State. The goals set up to obtain the objective are: (1) Increase the awareness of citizens to the crime problem in the communities; (2) Carry out a citizen education and training program on preventing specific types of personal and property crimes; (3) To involve organized adult and youth groups in crime prevention activities; and to improve crime prevention capabilities through legislative changes and community planning.

1

In summation, the Indiana Crime Prevention Program is essentially a program designed to provide a service to the citizens of Indiana, developing community awareness to the crime problem with the objective of reducing crimes against persons and property. It is a program designed to be implemented on the local level with assistance and support from state government.

Remember - Indiana's Number One Crime Fighter is YOU!

GUIDELINES FOR COMMUNITY CRIME PREVENTION COMMITTEES

- I. Each local Crime Prevention Committee would be under supervision of the State CPC, headquartered in Indianapolis. Reports would be sent to headquarters every month on local CPC activities.
- II. Each local Crime Prevention Committee would consist of 8-10 members, 7 minimum, their positions and responsibilities listed below:
 - A. <u>Chairman</u> Oversee others; see that committee functions properly.
 - B. <u>Communications (media) Relations</u> Would take care of all publicity for CPC activities, upcoming and past, on the local level.
 - C. <u>Scheduling Director</u> Keep calendar of events dealing with <u>CPC</u> for all local groups (civic, church, school); set up CPC talks, speeches, interviews, etc.
 - D. <u>High School Student Representative</u> Peer connection with children and teenagers and CPC; could help direct publicity, literature, etc.
 - E. <u>Business Representative</u> Keep other businessmen informed of safety tips for their businesses; report input from this area; *e*ct as liaison for this portion of the community.
 - F. <u>Police Officer</u> Direct line of communication from the law enforcement office and the people in the community.
 - G. <u>Comptroller</u> Reports to CPC headquarters with form sheet (see attached sample) to record activities of the CPC.
- III. Additional suggestions to add to the committee member listing would be representatives from any other local crime safety group (i.e., Neighborhood Watch) for further cooperation with the CPC, and perhaps a clergyman as a listed member in some capacity, or just as an input and output source from that community aspect.
 - A. Also, the position of comptroller could be assigned to any one of the other positions instead of being a separate position.
 - B. A chairman should be elected from among the committee members, but it need not be any specific member.

- IV. Comptroller reports should be turned into headquarters by the first of the month; therefore, monthly CPC meetings should take place about the last of the preceding month.
- V. Year-end evaluation should be conducted by the community on the CPC to determine whether the Committee has brought about any significant improvement to the community.
 - A. Evaluation should be conducted by the community, but the exact direction from which it should come can possibly be decided upon by the community leaders.

$\underline{S} \underline{A} \underline{M} \underline{P} \underline{L} \underline{E}$

Community:

Name of Comptroller:

Date:

1. Progress report of preceding month:

2. Tentative schedule of events for upcoming month:

3. Any special events or occurrences, awards, relating to crime and prevention of crime which can be directly related to the efforts of the Crime Prevention Program and local crime prevention committee:

SELECTED CRIME PREVENTION PROGRAMS

Research and evaluation indicate that the following crime prevention programs have merit and can be implemented in local communities. Each program is described in enough detail so that it may be implemented with a minimum amount of research. Local officials are encouraged, however, to look at as many other existing programs as their resources will permit. As was stated earlier, this is a rapidly advancing field. New developments may include improvements on the listed programs and implementation of entirely new approaches.

All of these programs involve cooperation between law enforcement agencies and the community. The basic assumption underlying each of these selected programs is that the police alone do not have nearly enough resources to solve America's crime problems. As more and more people moved to the cities in the 20th Century, they abdicated most of their responsibilities for the maintenance of public order. The more impersonal urban environment fostered an attitude of nonparticipation in the proglems of even close neighbors. This left the police alone to face the brunt of an increasing crime rate.

It would be inaccurate to think of these selected programs as being designed to alter only police procedures to move them closer to the community. Rather, the intent is to bring the police and community together in an anti-crime effort. Only by mobilizing all of the available resources can a problem of the magnitude be successfully attacked.

Program administrators should feel free to modify the procedures to fit local conditions. Similarly, consideration should be given to combining several of the programs. For instance, if the Neighborhood Alert Program is implemented, C.T./Operation Identification and Residential Security Inspection could be integrated with little additional expense. This would contribute to a comprehensive crime prevention effort.

Our findings indicate that the success of any program is predicated on the commitment of the leadership and the involvement of the members of that organization.

5

CRIME PREVENTION UNIT

(Although this is not a crime prevention program in and of itself, it is the basis for implementation of the suggestions which follow.)

Special Statement of Need

Many police agencies are currnetly undertaking at least limited crime prevention programs. These most frequently take the form of public speaking available on request, marking pens available for citizens' use, or phamphlet distribution. Unfortunately, relatively few departments implement multiple programs designed to achieve before-the-fact prevention.

What is lacking is a unit within the agency that can initiate and coordinate a varied selection of crime prevention programs. Officers would be able to receive specialized training. Such training would expose them to new programs that can often be run with only minimal costs. Officers would be available to work with community groups to implement combined approaches to crime prevention. Their continuing assignment would provide the momentum necessary for the continuation of these programs.

This is not to say that this unit is to have sole responsibility for all crime prevention activities. Just the opposite should be the case. Each officer on the department should assume portions of this effort as a regular part of his duties. The crime prevention unit should communicate to other officers ways in which they can ehlp prevent crimes, but then it is the officers' responsibility to carry out those suggestions.

Purpose

To deter and reduce the incidence of crime by means of communityrelated programs administered by a specially trained unit within the law enforcement agency.

Past Results

Several agencies have formed crime prevention units. They have been successful in establishing numerous crime prevention programs. The results of these individual programs are found with the subsequent discussions of each program.

Recommended Implementing Procedure

The success of a crime prevention unit calls for top administrative leadership. Program directors should be exposed to specialized crime prevention training. Until such time as a school is established, it is recommended that program administrators consider having key officers attend the National Crime Prevention Institute. Request for information and applications should be sent to:

National Crime Prevention Institute Louisville, Kentucky 40222

The unit's efforts will involve working with citizens to implement joint approaches to before-the-fact crime prevention. This may involve working with individuals, neighborhood groups, business associations, civic clubs, etc. As programs are started, the unit is responsible for maintaining community interest. Officers should remember that citizens who volunteer their time are doing just that -- volunteering. It is unreasonable to expect that interested citizens will have the time to do the staff work necessary to continue such programs. Members of the unit should constantly concentrate upon involving new citizens and developing new approaches.

The bulk of their work will involve implementing the programs described later in this manual. Manpower requirements will, of course, vary depending upon such things as:

- 1. Size of police agency
- 2. Community population
- 3. Nature and extent of crime problem
- 4. Geography

Administrators should be aware that crime prevention efforts can be successful only with complete agency support. Liaison should be maintained with the department's statistical and community relations units. Close liaison should also be established with the patrol division. It is necessary that the beat officers be aware of the objectives and activities of the unit.

Possible Problem Areas

If the units are evaluated only on a short-term basis, their true impact will not be measured. Therefore, the results should be evaluated on a long-term basis.

7

PHYSICAL PLANNING

Purpose

To prevent crime by involving law enforcement personnel in community development planning.

Past Results

Few departments have been involved in community planning for a long enough period to allow an accurate evaluation of long-term impact. However, departments have prevented the types of construction that in the past have generated unusually heavy police service workloads. Also, they have sensitized county planning department staffs to the securtly needs that should be met when they prepare general plans and are asked to approve building plans.

Recommended Implementing Procedures

Police departments should make a commitment to work with the local planning department. In departments having a Crime Prevention Unit, this responsibility would logically fall within their preview. Personnel responsible for the carrying out of this function should receive training in crime prevention planning. Until an Indiana school is established, it is recommended that assigned officers attend the National Crime Prevention Institute, Louisville, Kentucky. The officers should be involved in the review of such things as general plans, specific development plans, major commercial building plans, and large multiple-family residential building plans. Their comments relative to public safety and security requirements should be included as a part of the planning department's evaluation of these plans. As this review process progresses, the officer should communicate the police needs to the planning staff men so that their reviews can be upgraded.

Possible Problem Area

Police departments may initiate this type of program expecting quick results in terms of crime reduction. However, the true impact of this effort will not be apparent for many years.

Costs

Ť

The salary of the assigned officer is assumed as a part of the general budget of the department.

CRIME TRAP/OPERATION IDENTIFICATION

Purposes

- 1. To deter burglars from entering an establishment by displaying the fact that all major items on the premises are clearly marked with a traceable identification number.
- 2. To reduce the turnover of stolen property from burglars to fences by showing the fences that such property is easily identifiable.
- 3. To provide an easy method of proving that such properties are not the belongings of suspected burglars, thus aiding in the conviction of suspects.
- 4. To enable the return of recovered property to the rightful owners.

Procedure for Implementation

The recommended implementation procedure is for each property owner wishing to participate in the program to purchase a \$1 kit containing the invisible marking pen and required forms, as well as two window decals stating that property within is marked for identification (the decals to be provided after goods are marked).

In order to inform property owners of the availability of such kits, it is recommended that newspapers, television and radio broadcasts publicize the program (through individual stories as well as paid advertising). Then, it is recommended that local community groups offer to "canvas" their neighborhoods, enrolling as many homeowners, apartment dwellers and commercial property owners as possible. Once the properties are marked, the provider of the kits then delivers the bright yellow decals to be affixed at points of entry.

Continued publicity of the program is necessary to remind residents of its availability and encourage community group participation. The program's funding is provided by Indiana's insurance industry, which pays for advertising and arranges presentations on the program for interested organizations.

Marking Property and Completing Entry

All instructions and materials required for joining the program are included in the kit.

The first step is to properly mark the items a burglar would most likely take, as well as any items the owner may feel are "irreplaceable." Using the capital letters "IN" followed by the social security number of the owner, carefully mark all valuables with the pen. The pen writes with an invisible fluid ink that dries and remains undetected to the naked eye, showing up only under the rays of an ultra-violet light. If property is stolen, then recovered, the police can detect ownership by "uncovering" the identification number through the use of a small, portable ultra-violet lamp, which emits a black light. The marking pen will mark on almost anything except the finest china and crystal. Even washable and dry-clean items may be marked, but the numbers must be reapplied after several cleanings.

After marking the items, the property owner then lists all the marked valuables on the Inventory form provided in the kit. The Inventory form (ref. #3(should be kept "out of sight" -- with a trusted friend or at the office -- in order to prevent anyone entering the home from discovering a "shopping list" of all the valuables and, more importantly, that the remaining items in the home are not marked for identification. A copy of the inventory should also be sent to the owner's insurance agency for his records.

Next, the property owner fills out the blue register card provided in the kit (ref. #2). This card is sent to the state police office which enters the identification number onto a computer network so that the owner's address, etc., can be located if and when it is needed to return property.

Past Results

Ś

It has been shown that seldom, if ever, has a home been burglarized when there are Crime TRAP/Operation Identification decals displayed in the windows saying that property within is marked for ready identification. Several convicted burglars have been quoted as saying that there are two things which will deter them from entering a home: a large barking dog or a decal in the window saying that property within is marked for identification.

Several unique incidents have occurred in recent months.

A two-county burglary ring was broken up, after police were able to properly identify some stolen goods. Two suspects in the case had claimed ownership of the confiscated property. However, after being shown under a black light that several identification markings were visible, the suspects admited to entering the victim's premises on two occasions and removing her property (marked with the CT/OI utensils). The suspects also admitted to various other break-ins in the area. The four other suspects were later implicated in another county. Police searched a home in that county and uncovered several stolen items, which, when scanned with a black light, showed the markings of the true owners. Evidence ultimately resulted in seven arrests, and local sherriff's deputies told reporters: "Crime Trap/Operation Identification really works!" In Marion County, residents of an entire block purchased CT/OI kits and displayed their decals, with the exception of one woman who did not purchase a kit. In time, she became the victim of a burglary. None of the other houses on the block were burglarized, and the woman very shortly received a gift from her concerned neighbors--her very own Crime Trap/Operation Identification kit.

A man accused of stealing soybeans from a Tipton farmer was found guilty. Two men were charged with breaking into a grain bin and stealing soybeans. The men were further charged with selling the soybeans at a Summittville grain elevator. Contained within the beans sold to the elevator were numerous confetti-like markings. The police were able to ascertain from these markings that the beans belonged to the Tipton farmer. They verified with the farmer that his beans had, indeed, been stolen, and this was "proof positive" against the accused bean filchers.

Possible Problem Areas

- 1. Apathy among property owners is the biggest threat to the success of this program. If property owners continue to be responsive, however, it is forseeable that continued good results will show up in the years ahead.
- 2. Owners may neglect to mark items purchased after they have joined the progam. Once the initial markings take place, it is essential that updates to the inventories be made and the items marked.

Costs

It is not intended that anyone make a profit from this program, as it is solely for the protection of residents' private property. Therefore, the costs of membership are kept at the cost of the materials within the kit. No organization should be permitted to sell the kits at a profit. All administrative costs are picked up by the insurance industry in Indiana. These costs are minimal as well, depending mostly on community volunteer groups for implementation.

Recommended Forms

- 1. Letter of instruction (ref. #1)
- 2. Blue Registration Card (ref. #2)
- 3. Inventory Sheet (ref. #3)
- 4. Warning Decals (ref. #4)
- 5. Membership credentials (ref. #5)

WHY SHOULD YOU PARTICIPATE IN THE CRIME T.R.A.P./OPERATION IDENTIFICATION PROGRAM?


It has been proven that thieves are hesitant to take items that can be readily identified. Therefore, law enforcement agencies, the insurance industry, and concerned citizens are working together to help put the thief out of business.

To discourage the theft of items of value from vo other locations, you are encouraged to identify your propmber or some other uniform number. Our property is now listed and identified as recommended for urer's serial num-There are r hor by using a file "invisible" ink ost appropriate Identification number ilest plete the enirn them to agency and Name, Last your valu-This number is the same as appears on my driver's license. (to be completed by police agency) Street Telephoneed into the Policerk by either your local lawng in your safety deposit box or somewhere other than Agency ORI ... or tornado you don't want your only list destroyed). You might У _ uplicate copy to a relative, trusted friend or insurance agent. CC

Upon completion of the form you will be given a Crime T.R.A.P./Operation Identification decal. We suggest that you affix it to a conspicuous place on a window or door of your home.

Your participation in this crime prevention program is appreciated by the Indiana State **Police**, local police agencies, and the insurance industry.





NAME, LAST	FIRST	MI	STREET	CITY	ZIP
n	· · · · · · · · · · · · · · · · · · ·				
TELEPHONE NO.					
ID NUMBER USED			AGENCYORI		

CRIME T.R.A.P./OPERATION IDENTIFICATION VALUABLES INVENTORY

Suggested items to be marked: antiques, appliances, auto accessories, binoculars, bicycles, boats, cameras, farm machinery, jewelry, musical instruments, office equipment, paintings and fine art objects, photographic equipment, power tools, radios, record players, sporting equipment, stereo equipment, tape recorders, televisions.

		-		WHERE MARKED WITH	METHOD OF MARKING SOCIAL SECURITY NUMBER:				
RTICLE MANUFACTURER		SERIAL NO.	MODEL	SOCIAL SECURITY NUMBER?	ENGRAVED	INVISIBLE INK	OTHER	OTHER IMPORTANT INFORMATION	
								1	
.							t in t		
	-								
							i.		
					a de la composición de la comp				
			· · ·						
					-				
			· · ·						
••••••••••••••••••••••••••••••••••••••				• •					
1									
			-						
				8					
		•							

BRINK'S SECURITY MARKING SYSTEM INVISIBLE NON-DEFACING MARKER

Here are the essentials of this security system.

Before marking, prepare a form or use the form provided in the property identification kit. Record any serial number on the article, mark your social security number on the item and indicate where you have marked the article.

On all porous surfaces this ink is considered permanent and waterproof. On nonporous surfaces, it is best to mark where the surface is dull and rough and least likely to be handled, because it is possible that the ink can be willfully rubbed off.

Police departments have the proper equipment to make this ink visible, thus identifying the article as yours.

Some black lights you have in your home will reveal your mark. Show this system to your friends.

The marker has more than enough ink to identify every article in your home. You may check your ink supply and determine that the marker is marking properly by writing on paper.

Since the mark is non-defacing you can use it on art objects, paintings, antiques, gloves, clothing and leather goods. In addition, mark hidden areas such as inside the glove compartment of your automobile or underneath the seat of a bicycle.

Remember, all articles should be marked in concealed or hard-to-detect areas.

After completing your inventory and marking all your valuables, take your inventory list and the identification number you used, to your insurance agent where you will receive two points-of-entry decals.

tiller Che (11)?	CERTIFICA	TE OF MEMBER	SHIP
membership	nember of Crime T entitles supporting		hereby becomes a Identification, Inc. This the privileges given to all entification, Inc.
heater	1	1.	up C. Quelino

RESIDENTIAL, COMMERCIAL AND INDUSTRIAL

SECURITY INSPECTIONS

Purpose

To prevent burglaries by providing owners, operators and residents with recommendations for making their businesses and homes more secure. These recommendations are based upon detailed inspections of the merchants' and residents' existing security precautions.

Past Results

Lack of available data precludes us from making an evaluation of this program at this time.

Recommended Implementing Procedure

Residential security inspections may be performed by sworn or non-sworn police personnel. One agency has had considerable success using Community Service Officers. Another has used reserve officers with good results. There are three minimum requirements in selecting personnel. They would all have passed the department's regular background investigation. Each of them should project enough of a positive image so that residents will allow them to inspect their homes and will be likely to implement the security tecommendations they make. The last requirement is that they receive adequate training in making these inspect-Project directors should consider sending the supervisor ions. (a sworn officer) to the four-week Crime Prevention Theory and Practice Course put on by the National Crime Prevention Institute, Louisville, Kentucky. This officer can then provide in-service training to the para-professionals. The potential losses from commercial and industrial locations are sufficiently higher than those from residences that additional expertise may be required. The lead officer should receive the best available training so that he can transfer it to his subordinates.

If a Crime Prevention Unit exists, it is suggested that staff responsible for residential, commercial and industrial security inspections be placed within it. If no such unit exists, the staff may be a part of the Administrative Services or Field Operations Divisions.

The preferred implementing procedure is to first establish target areas within the jurisdiction. Merchants and residents of these areas should be notified of the inspections at least one week in advance. This notification should include the date and time of the visit and a detailed explanation of the service. If no one is home at the time of the visit, a card should be left explaining that the inspectors were there. It should also include a telephone number that can be called to schedule another visit. The inspectors themselves should look at the type and quality of locks, door frames, window frames, hinges, etc. Interior and exterior lighting should be examined. A list of deficiencies and recommended corrective actions should be left with the merchant or resident.

As a part of the overall evaluation, the department should follow up with subsequent inspections to determine what percentage of the recommendations were carried out. In order to accomplish this, the department should retain a copy of the list of deficiencies.

As recommendations are made to remedy security deficiencies, it is necessary to keep in mind that the cost of the security devices will have to be borne by the merchant or resident. For that reason, it is unwise to make recommendations for the purchase or installation of devices that are so costly as to be beyond the means of the individual or firm. For average-priced homes, it is probably unrealistic to recommend devices that will cost more than \$100 installed. Of course, homes containing very expensive items and commercial establishments will probably have higher requirements.

At the time of the security inspection there can also be an explanation of other available programs, e.g., Crime TRAP/Operation Identification.

Another approach to selecting targets for inspections is to offer the service to persons reporting burglaries. It is likely that these people will be more motivated to institute measures which might prevent a recurrence. Other groups that may be more receptive to the idea of security inspections include neighbors of the burglary victims and citizens who call into the department • wishing to have their homes checked while they are away on vacation.

Possible Problem Areas

- 1. Residents may not have the tools or expertise to install security hardware.
- 2. Low-income residents may not be able to afford even minimal security devices.

It is possible that some lock companies will provide quality locks at cost for bona fide low-income residents, e.g., Social Security recipients. Installation might be provided for these peoples free of cost by service clubs.

Costs

Salaries will be paid for out of the department's budget. If Community Service Officers are to perform inspections, this cost would be reduced. Costs of security equipment are assumed by the citizens.

Recommended Forms and Literature

- 1. Crime Fighter's Kit
- 2. Security Check form (recommended form attached)

Recommended Form #2

Security Check

BUILDING TYPE: Res	idence	Apartment	Store	Other	
HINGED DOORS		RECOMMENDATIONS			
MAIN ENTRANCE	GFP				
SIDE DOOR	GFP				
BACK DOOR	GFP				
BASEMENT DOOR	GFP				
OTHER DOOR ()GPP				
OTHER DOOR ()GFP				
SLIDING DOOR (IS)	GFP				
SLIDING DOOR (OS)	GFP				
WINDOWS					
DOUBLE HUNG	GFP				
] SLIDING	GFP				
CASEMENT	GFP				
LOUVER	GFP				
OTHER () G F P				
LIGHTING	GFP				
] Shrubbery	GFP				
JALARM SYSTEM	GFP				
[MISC. OPENING ()				
REMARKS:					

. .

•

NEIGHBORHOOD ALERT

Purposes

- 1. To increase the cooperation between citizen and law enforcement in protecting their own and their neighbors' property.
- 2. To prevent the occurrence of crimes against persons and property in participating neighborhoods.
- 3. To increase the apprehension rate for crimes against persons and property in participating neighborhoods.

Past Results

In the Indianapolis and Marion County areas which have implemented Neighborhood Alert, along with other special prevention and enforcement programs, reports indicate a 17.7 percent decrease in residential burglaries.

Recommended Implementing Procedure

Crime Prevention Officers should solicit residents to participate in the program. This solicitation may be done by general advertising, random selection of homes, contacts through service groups, or contacts with crime victims.

As soon as the program is explained to the selected neighbor, he should be instructed to invite all of his neighbors to an evening meeting. The suggested lead time for this meeting is one to two weeks. At the time of the meeting the selected resident should again give a brief statement of the purpose of the meeting and then introduce the department's representative.

This representative may be a Crime Prevention Officer. If the department is operating a Basic Car Plan, the representative can be the officer assigned to that neighborhood. If that is the preference, he should receive in-service training from the Crime Prevention Officer.

Once he is introduced, the officer should deliver a prepared presentation covering the following areas: the nature and extent of crime; the roles of police and citizens in preventing crime; and general and specific crime prevention techniques. At this time the emphasis should be placed upon mutual reliance for the observation and reporting of unusual activities.

Follow-up meeting should be held at least once every other month. At this time there can be a discussion of new crime techniques and crime trends surrounding that neighborhood. Other programs, such as Crime TRAP/Operation Identification and Residential Security Inspection, could be explained and promoted. Residents may also wish to inform their neighbors of their vacation schedules at this time. As new residents move into the neighborhood, they should be invited to participate so that the program will become an ongoing activity.

Possible Problem Areas

- 1. The general apathy of the public may be hard to overcome.
- 2. Unless the department keeps its level of interest in the project high, public interest will not be maintained.

Costs

Salaries of participating officers to be paid for out of the department's budget.

Recommended Literature

See following pages.

HOW TO DISCOURAGE

BURGLARS AND PROWLERS

WHEN AWAY FOR AN EXTENDED TIME

- 1. Lock all doors and windows.
- 2. Arrange with a neighbor to care for your lawn, including picking up advertising leaflets, etc.
- 3. Stop all newspapers and mail deliveries.
- 4. Prepare an automatic timer for lights and radio or request
- · a neighbor's assistance in maintaining them.
- 5. Notify Police on departure and again on return.

WHEN LEAVING FOR A SHORT PERIOD OF TIME

- 1. Lock all doors and windows.
- 2. Leave a radio playing.
- 3. If night, keep windows covered and the front and rear porch light on. Also, keep two interior lights on; one preferably a bathroom light.
- 4. Do not place keys under mats, in flower pots or other "secret" places,

WHEN AT HOME

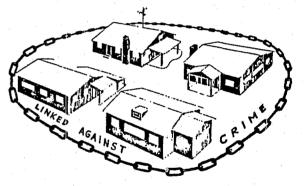
- 1. Keep outside doors locked.
- 2. Maintain good door and window locks.
- 3. Install a door peephole or an observation window.
- 4. Never admit strangers into your home. Have salesmen identify themselves. Notify Police immediately if a stranger comes to your house and asks for someone who doesn't live there.

A RESIDENCE WHICH PRESENTS A LIVED-IN APPEARANCE IS A DETERRENT TO BURGLARS



PRESENTED AS A PUBLIC SERVICE BY INDEPENDENT INSURANCE AGENTS ASSOCIATION FREMONT - NEWARK - UNION CITY ELECTRICAL CONTRACTORS ALAMEDA COUNTY NEWARK POLICE ASSOCIATION

NEWARK NEIGHBORHOOD ALERT PROGRAM



A WAY TO PREVENT CRIME THROUGH AWARENESS



WHAT IS NEWARK NEIGHBORHOOD ALERT?

Newark Neighborhood Alert is a program sponsored by the Newark Police Department under the direction of the Tactical Enforcement & Prevention Unit and operated by residents. Its purpose is to create an alert neighborhood by teaching simple crime prevention steps. More than 400 burglaries were committed in Newark last year with a total loss of over \$100,000. Police solved 22 percent of these crimes. This means approximately 300 burglaries went unsolved due to inadequate investigative leads. In most crimes there are unsuspecting witnesses, unsuspecting because they are not familiar with people and places around them. We need help from the citizens of Newark. Neighborhood Alert will enable you to become familiar with your neighborhood. For example, by knowing who works days, which cars belong where, recognizing people who belong in the area and those who don't. The above basic knowledge and a few other precautions would prevent most crimes that occur in our city. More criminals would be apprehended, more stolen goods recovered, if people took the time to properly secure their homes, report suspicious persons, record serial numbers on valuable property (Operation Identification), or jut down license numbers of cars or trucks cruising suspiciously around the neighborhood. When you start a Neighborhood Alert group, you will find yourself getting to know your neighbors better. That is what Neighborhood Alert hopes to do - to provide a way for neighbor to help neighbor and keep an eye on each other's property and possessions. Once begun, Neighborhood Alert groups can be a source of all aspects of crime prevention and community related information.

HOW DO YOU START A NEIGHBORHOOD ALERT GROUP

It is easy to set up a Neighborhood Alert group. All you have to do is contact your neighbors and arrange a date, place and time for a first meeting. Then call the Tactical Enforcement and Prevention Unit of the Newark Police Department, 793-1400, and they will arrange for a Newark Police Officer to be at the meeting and talk with your Neighborhood Alert group. Once a Neighborhood Alert group is organized, each member should have a map showing the name, address and telephone number of each home or apartment in the area. This helps members give adequate information when they are reporting suspicious activity in the neighborhood to the Police.



A NEWARK POLICE OFFICER MEETS WITH A GROUP OF CONCERNED CITIZENS WHO WISH TO JOIN NEIGHBORHOOD ALERT

HELP! YOUR NEIGHBORHOOD

NEEDS YOU

It is not financially possible to maintain a Police Officer on every street, nor is it practical. It is our job to apprehend criminals and it is your job to help prevent crime by practicing intelligent, preventive measures. The occurrences of crime will begin to drop when we all start working together. The Neighborhood Alert program has proved to be an effective weapon against crime in many other cities and it can be as effective in Newark. It's your choice $-g^{p^+}$ involved with Neighborhood Alert. BE A NEIGHBORHOOD ALERT VOLUNTEER

FOR INFORMATION AND ASSISTANCE PLEASE FEEL FREE TO CALL THE TACTICAL ENFORCEMENT AND PREVENTION UNIT OF THE **NEWARK POLICE DEPARTMENT** 793-1400 OR CUT OUT AND MAIL THIS PAGE TO ATTN. T.E.P. UNIT -**NEWARK POLICE DEPT.** 37101 NEWARK BLVD. NEWARK, CAL. ZIP 94560

NAME_____

ADDRESS _____

PHONE _____

WOULD YOU BE WILLING TO BECOME A GROUP LEADER?

PROTECT YOUR HOME! AWARENESS

The fourth step is awareness. The locks, lights and other protection devices are of no value unless you use them. There are a number of other precautions you can take to discourage burglars. (1) Don't leave keys in your mailbox or under doormats. They are the first places burglars look. (2) Single women should not use "Miss" or first names on mailboxes. This tells a stranger that a lone, single woman lives at the residence. Use initials and last name only. (3) Don't leave notes on outside doors to advertise that no one is home. (4) List the serial numbers of all appliances, firearms, credit cards and other items of value. This will help the police recover your stolen items and simplify insurance claims. (5) When a stranger comes to your door and represents himself with a company, always ask for identification. (6) When going on vacation, notify the Police Department and request your home be placed on the Vacation House list. Your home will be given extra patrol checks during your absence. Ask a trusted neighbor to check your premises periodically and return the favor when he goes on vacation. Stop all deliveries. (7) Make sure your home numbers are clearly displayed, both at night time and during the day. This will assist the police in responding to an urgent call. (8) Report any suspicious activity to the Police Department, Remember, you don't have to give your name to the police; however, it is helpful. The Police are working for you, but we need you to help us complete our task. (9) If you do become the victim of a burglary, don't touch anything. Call the Police Department at 793-1400, Remember, the Police are on your side and will make every effort possible to prevent burglaries; however, this is not possible without your help. Only you can lock your doors and windows and light your premises. It is the Police Department's job to apprehend burglars and suspicious persons. It is your job to make your home and neighborhood less desirable for the burglar. We want to make Newark a safer place to live and less attractive to the criminal. Won't you please help?

For further information and assistance on burglary prevention, locks and lighting, please call the Newark Police Department at 793-1400 and request a home security check. A member of the Department's burglary prevention team will be more than happy to come to your home and assist you and answer your questions.

HOW SECURE IS YOUR HOME

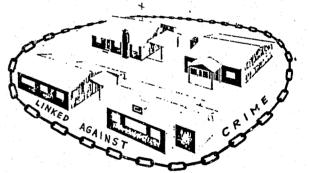
CALL THE THE NEWARK POLICE DEPARTMENT FOR A HOME SECURITY CHECK 793-1400

> PRESENTED AS A PUBLIC SERVICE BY INDEPENDENT INSURANCE AGENTS ASSOCIATION FREMONT - NEWARK - UNION CITY

ELECTRICAL CONTRACTORS

NEWARK POLICE ASSOCIATION

WITH YOUR HELP NEWARK POLICE DEPARTMENT CAN PREVENT HOME BURGLARY




HOW WELL IS YOUR HOME PROTECTED AGAINST THEFT?



IS YOUR HOME SAFE FROM BURGLARS?

HELP PREVENT HOME BURGLARIES

Your home is one of your most valuable possessions and yet it is usually the most poorly protected one. Burglary is a serious problem in Newark. Last year more than 400 burglaries were committed in our City, with a total loss of over \$100,000. Only 22 per cent of these crimes were solved, which means approximately 300 burglaries went unsolved. Something can be done and must be done to prevent burglaries. The key is simply making your nome and neighborhood less attractive to burglars. There are four basic elements of home protection to remember; locks, lights, alarms, and awareness.



LOCKS

The best lock is a dead-bolt lock. Inexpensive locks of this type can be purchased for most wood and aluminum-framed doors and windows. They can be installed by you or a locksmith at a relatively low cost. Locks are of no value unless you use them. Always keep windows and doors locked when leaving your home. In approximately one-half of all residential burglaries in Newark, the burglar enters the home through an unlocked door or window. In numerous cases, a person leaves his home for "just a minute" and neglects to lock up before leaving. Upon return the discovers he has been the victim of a burglary.




Another step is to have proper lighting. Most of the homes in Newark already have adequate lighting in the front, rear and side yards. However, people must remember to turn these lights on. It costs only two cents to light one 40-watt and one 100-watt bulb for ten hours. When you leave your home for the evening, leave at least two lights on inside your home. Leave the front porch light and rear lights on. That way it really looks as though someone is home. If you are going to be gone for an extended period of time you may want to purchase an automatic timer. This device turns lights on and off automatically and is available at a relatively low cost.

2 CENTS 40 W. 100 W.

FOR 10 HOURS

DISCOURAGE BURGLARS AND PROWLERS ...



ALARMS

The third step a person can take to prevent burglary is installing an alarm system. This method of prevention is recommended only if you have been burglarized repeatedly or you have large sums of money within your home. You can purchase anything from a simple switch to protect one entrance to more sophisticated systems. These items range in cost from a few dollars to about a thousand dollars. The most common alarm now in use is the family dog a loud bark. This will deter many burglars.

COMMUNITY RADIO WATCH

Purposes

- 1. To prevent the occurrence of crimes and incidents by increasing the eyes and ears of law enforcement.
- 2. To assist the response capability to community safety needs.

Past Progress

This would be a new type of program for Indiana, and no data is available at this time.

Recommended Implementing Procedure

Operators of two-way radios within the jurisdiction should be contacted. This may be done by obtaining a list of "ham" operators from the Federal Communications Commission, by contacting companies and governmental agencies known to use these radios, by placing notices in retail establishments selling this type of equipment, and by general advertising. After explaining the program to them, they should be asked to participate.

If they agree, the police officer should carefully outline the desired participation. Two items are especially important. First, the officer should explain what types of incidents are to be reported. Overenthused citizens could easily flood the department with reports of minor problems. Circumstances to be reported should include all crimes of violence, serious property crimes, fires, and injury accidents. Departments may also wish to include such things as generally suspicious acts and unusual occurrences, e.g., faulty traffic lights, fallen trees, etc.

Once one of the above-listed circumstances is observed, the citizen should radio in with a brief description of the event and the specific location. It is crucial that, with usual criminal acts, citizens be requested to end their involvement at this point. It should be stressed that the law enforcement agency is responsible for the apprehension of suspects. This program is not designed to transform untrained citizens into professional police officers.

For this effort to be successful, police effort must not end with the agreement by citizens to participate. Unless interest is maintained, this participation will decrease to less than a trickle. The best observed method for maintaining interest is to mail monthly newsletters to all participants. This newsletter should include descriptions of cases wherein Radio Alert information was of use. Citizens whose information was of exceptional use can be given personal Certificates of Appreciation by the head of the law enforcement agency. If the department feels it would be beneficial, the Crime Prevention Officer can hold bimonthly meetings with participating citizens to inform them of past progress and new crime trends.

Possible Problem Areas

- 1. Unless citizens are adequately briefed, they may report too many minor infractions.
- 2. Unless citizens are adequately briefed, they may become over-involved and interfere with the police in the performance of their duties.

Costs

The salary of the assigned officer is assumed as a part of the general budget of the department.

Recommended Pamphlet

Community Radio Watch Driver's Booklet.



YOUR ROLE IN THE COMMUNITY RADIO WATCH PROGRAM

DRIVER'S BOOKLET

HERE'S WHAT YOU DO

Observe

- <u>Street Crimes</u> Assaults, robberies
- Fires Buildings, vehicles, brush
- Accidents Automobiles, people, animals
- Suspicious Acts Gang activities, 'characters'
- Unusual Occurrences Faulty traffic light, flooded viaduct, power lines down, fallen tree

Report

- Use your two-way radio promptly.
- Call your report into your office with
- a brief description of the event and
- the specific location.

As the driver of a vehicle equipped with two-way radio, you mave about your community more in your daily work than the average critizen. This means you have more exposure to suspicious ach and unusual occurrences that endanger the life and property of your fellow man.

Because you are constantly moving about the community, you have an unique opportunity to be a good citizen. You can make an important contribution to your police department that will make your city a better place to live and work. This involves using your two-way radio to report the suspicious and unusual whenever you observe it. (Your office will relay your report to the police by telephone.)

You must confine your participation in this program to observing and reporting. You must also remember that rapid communication is essential if the police are to handle successfully emergency situations.

HERE'S WHAT YOU <u>DO NOT</u> DO

- Do not attempt to apprehend anyone committing a crime
- . Do not try to be a "hero"
- Do not arrest anyone (the police are authorized to do that)

It's a fact: The crime rate in the United States is growing six times faster than the population.

BE A GOOD CITIZEN HELP YOUR FELLOW MAN

"Law Enforcement and Public Safety are not the exclusive concern of Police Officers, but are a proper concern for ALL members of the community."

HERE'S HOW TO REPORT

whoustice to your dispatcher that wis is a "Community Radio Watch" what. Then report as follows:

FOR A STREET CRIME

Armed Robbery Assoult

Give brief description of the event and se pecific location.

FOR GENERAL USE

Faulty Traffic Light Flooded Viaduct Power Line Down Fallen Tree Gang Fight

Give brief description of the event and the specific location.

FOR AN ACCIDENT

Automobile Person Animal

Give brief description of the event and the specific location.

IF AN AMBULANCE IS NEEDED

Give brief description of the event and the specific location.

FOR A FIRE

Building Vehicle Brush

Give brief description of the event and the specific location.

Here's an example of how you might report a gang fight.

This is a Community Radio Watch report. A gang fight in progress at Grace and Racine streets. Fifteen to twenty combatants involved.

WHY A COMMUNITY RADIO WATCH

FBI Director, J, Edgar Hoover supplies us with part of the answer, with these grim statistics:

- A burglary occurs every 28 seconds
- . A car theft every minute
- An aggravated assault every 3 minutes
 - · A robbery every 5 minutes
- A forcible rape every 26 minutes

In muth, crime is one of the nation's greatest domestic problems,

SO WHO CARES?

Business and Industry Care — Making and selling crime fighting equipment to law enforcement agencies isn't enough in the eyes of some communications equipment manufacturers. They go a step further because they want to be good corporate citizens and do their part to help solve some of the country's most pressing problems. (Helping your fellow man hasn't gone out of style, has it?)

HOW ABOUT YOU?

As a member of your community's Radia Watch program, you can contribute importantly to a feeling of security which comes from the maintenance of law and order. Everyone wins — you, your community and your country.

Use your two-way radio to report the supicious and unussal to your office.

- STREET CRIMES Assoults, robberies
- FIRES Buildings, vehicles, bush
- ACCIDENTS Automobiles, people, animals
- SUSPICIOUS ACTS Gang activities, 'characters
- UNUSUAL OCCURRENCES Faulty traffic light,
- Dividional Occonstructs radity startic right, flooded viaduct, power lines down, fallen tree

Observe and Report - That's all there is to it.



Participating Member of Community Radio Watch

FINANCIAL INSTITUTION BUNCO PREVENTION

Purpose

To prevent the occurrence of financial institution bunco. Recommended Implementing Procedure

All financial institution customers who make cash withdrawals of \$250 or more are given an information sheet describing common bunco operations. It is assumed that, if the withdrawal is being made for the purpose of giving cash to a confidence man, this information will alert the citizen to the problem.

Possible Problem Areas


None.

Costs

Costs of printing to be paid for by the financial institutions. There are no other costs.

Recommended Literature

- 1. The Sweet-Talk Crimes
- 2. Are You About to Be Swindled?



Always get identification from people using a credit card or writing you a check.

The Confidence Game-the only way to win is to stop it


"Confidence men" are among the most inventive and persuasive criminals—it's a shame they don't put their ingenuity to honest use. Their stock in trade is tricking people into making cash withdrawals from bank accounts. They may represent themselves as bank security officers attempting to stop an embezzler, or promise to share a large "find" of money with you if you'll put up a "good faith" deposit. Sometimes they offer merchandise at ridiculously low prices, then take your cash payment and skip town without delivering the goods.

Whatever the scheme, when a stranger offers you a deal that sounds "too good to be true," chances are it probably is. Before you give your hard-earned money to anyone, it's wise to invest a dime in a call to the Oakland Police.

They've heard just about every get-rich-quick scheme there is, and can see to it that swindlers get what's coming to them—while you keep what's rightfully yours.



When a stranger offers you an unusual chance to get rich quick, it's wise to call the police. They'll help you keep your money-and see to it swindlers wind up in jail.



The Sweet-Talk Crimes: Credit Card Fraud Bad Check Passing Confidence Games



Este folleto en español sobre prevención de fréudes con tarjetes de crédito, chéques y otros lo puedan obtener, llamando al: 273-3068 e 273-3/327

Your credit cards are valuable – to you, and to criminals

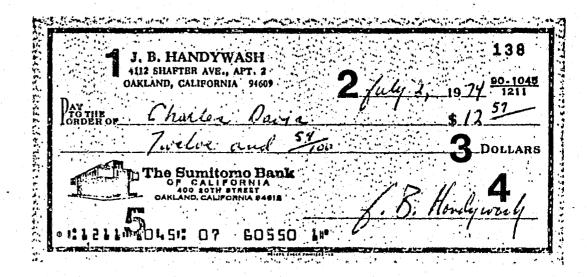
The credit card: honored at department stores, discount houses, gas stations, restaurants—almost anywhere. To you, it's as good as cash. To a criminal, it's better than cash.

The thief who steals your credit card has committed an "open end" theft—he can use your card to obtain money and goods until he is caught. Many credit card thieves call their victims and pretend to be honest citizens who have found a "lost wallet." They assure the owner of the credit cards that the lost cards will be mailed back to him, thus getting additional time to charge purchases to an unreported stolen credit card.

Credit card thieves figure they've got one week to use a stolen credit card safely. If they've stolen a bank credit card their usual first step is to attempt to borrow the maximum amount of cash that can be loaned on the card. After that, they charge merchandise, and often pawn it for more cash. Frequently, the credit card thief's final trick is to buy airline tickets with the stolen card, then resell them at the airport for half price. Often these criminals save the last ticket for themselves, and wing off to Hawaii, Puerto Rico, or the Bahamas—on someone else's good credit. There's even a black market for stolen credit cards they're often sold for as much as \$100 to \$150.

Who pays when a thief uses your credit?

That depends. A new federal law says a credit card holder cannot be liable for more than \$50 in fraudulent charges per credit card—provided the credit card issuer is notified within a reasonable time. What is a reasonable time? The law doesn't say—but the Oakland Police recommend that you notify the credit card issuer immediately—first by telephone, then in byriting, with a telegram or registered latter. Then, call the Oakland Police to report the theft and its circumstances. It's also wise to notify your insurance compeny—many homeowner's policies cover losses from fraudulent credit card use.



How you can curb credit card crimes The basic rule is careful and sensible use of your credit cards. If you follow these suggestions, you'll be making it harder for criminals to take advantage of your good credit:

- Keep credit cards on your person when you're traveling—don't leave them in a jacket hanging in a public place, or in a locker or hotel room.
- Don't carry more credit cards than you need.
- Keep a record of all your credit card numbers so you can report stolen cards by number.
- Never keep credit cards in your car.
- Destroy unwanted credit cards by cutting.
- Never lend a credit card to anyone.
- Report credit card loss or theft immediately.

Using your credit card

More and more merchants are requesting identification from credit card users—and it's a good idea. Don't be offended if you're asked for identification along with your credit card—it's for your protection. When you use a credit card, be sure you get a copy of the invoice—unscrupulous merchants or clerks can alter the invoice after you leave the store, and charge you with more than the amount of purchase. Finally, be sure your card is returned after each purchase.

Look for the following on checks:

I. Prin	led	náme,	address	
and	tel	ephone	number	
			(Check	
			makes's	
driv	er's i	license)		

- 3. Amount
- A. Maker's signature (compare spelling with printed name)
- 5. Bank account number
- 2. Date (post-dated checks aren't criminal matters -checking the date is your only protection)

Exercise extreme caution before honoring a bank counter check or out-oftown check.

Checks aren't money until the bank honors them

Bad check passers and confidence artists are a special breed: while other criminals usually do their work when no one is around, these operators base their hope for success on face-to-face meetings with their victims,

"Paperhangers"—writers of bad checks—prey on merchants or individuals selling automobiles or other goods through classified advertising. They exchange a worthless check for whatever merchandise they want —and frequently write the check for more than the amount of purchase to obtain cash as well as merchandise. There are a number of steps you can take to see that a check is in order, but it is wise to remember that until a check clears the bank, it is just paper. If you don't know the writer of a check, observe extreme caution and limit the amounts of checks you eccept to small sums.

Are You About To Be Swindled?



Are You About To Be Swindled?

IS THIS BANK WITHDRAWAL BECAUSE:

... You were contacted by a man representing himself of a "Bank Investigator" or "FBI Agent?" Has he asked you to withdraw money from your bank to help in the investigation of an internal bank theft?

... you witnessed the finding of a large amount of money: Were you asked to withdraw your money to be held as an act of "good faith?"



IF 50, THIS MAY BE A SWINDLE! PLEASE CONTACT THE SAN JOSE POLICE DE-FARTMENT IMMEDIATELY.

IF YOU SUSPECT YOU ARE ABOUT TO BE SWINDLED OR ARE A VICTIM OF A SWINDLE, CALL...

.: POLICE DEPARTMENT

BICYCLE SECURITY

Purposes

- 1. To prevent the occurrence of bicycle thefts.
- 2. To increase the apprehension rate of bicycle thieves.
- 3. To increase the rate of bicycles and returned to their legal owners.

Recommended Implementing Procedure

The local legislative body should pass an ordinance requiring all bicycles owned by residents of the jurisdiction to be licensed. The licensing period should be for more than one and less than five years. If a licensing fee is to be charged, it should be low enough not to discourage voluntary compliance. Funds generated from fees might be used to defray costs of the program or earmarked for construction or marking of bicycle lanes.

Non-sworn personnel should be designated to perform the registration and licensing. Logical candidates would be local firemen. They are located at convenient points throughout the jurisdiction. The nature of their work provides times when they could perform the minimal amount of work required. Lastly, they almost always enjoy a favorable relationship with the youth of the community.

As bicycles are presented for licensing, they should be inspected for existing frame numbers. If they exist and are readable, they can serve as the identifying number. If they do not exist, the licenser should stamp an identifying numer of the crank hanger (area on the frame to which the pedals are attached). This number should be prefaced with the capital letters "IN" (NCIC's designation for Indiana). If the frame number has been obliterated, it is recommended that the matter be referred to the local law enforcement agency.

After the bicyle has been registered, a bright, highly visible sticker should be placed upon it. It is suggested that this be of similar material to the Department of Motor Vehicles license-renewal tags. These are fairly difficult to remove and re-use.

As this time literature should also be given to the owner which explains activities he should perform to reduce the likelihood that his bicycle will be stolen. This would include a discussion of the need for locking his bicycle and a description of adequate chains and locks. The local jurisdiction may wish to supplement this with other material relating to safe riding.

The next step is to have regular patrol officers on the alert for bicycles not displaying the licensing tag. Special attention should be given to the multi-speed bicyles. The last step is to provide each licensing station (firehouse) with lists of already-licensed bicyles. This should be updated at <u>least</u> monthly and preferably weekly or biweekly. Larger jurisdictions may have to provide this information in the form of computer printouts. This listing allows licensers to quickly determine if the bicycle has previously been licensed. If it has been, the matter should be investigated to determine whether the bicycle is in the possession of its rightful owner.

Another possible approach is to enact a local ordinance requiring shopping centers, recreational facilities, schools, governmental agencies, etc., to provide stationary bicycle racks. These racks should be designed to provide secure anchoring spots for heavy-duty chains and locks.

Consideration should be given towards regulating the resale of bicycles.

Possible Problem Areas

- 1. If the licensing fees are set too high, there will be reluctance to participate on the part of the general public.
- 2. Unless patrol officers make it a regular part of their duties to look for bicycle licences, the entire program will quickly degenerate.
- 3. Unless adequate community preparation is done, community members may feel this is to be an unnecessary enforcement effort.

Costs

Supplies such as license tags, registration forms, and numberpunching sets can be paid for from the department's general budget or from license fee income. The costs of salaries for personnel doing part-time licensing can be absorbed by the licenser's department. The time spent by patrol officers looking for unlicensed bicycles can be absorbed as a part of the regular patrol budget. Any costs for construction of secure bicycle racks would be borne by the shopping center, school, governmental agency, etc.

Recommended Pamphlets

YOUR BICYCLE - Safety and Security


A BICYCLE SAFETY TEST FOR YOU

KAI	DATE		
IN	TRUCTIONS: Read each question carofully and check the right answ	MT.	
	UPLE: Do bioyales have two wheels?	You	No
			······
1.	Shall a bicycle rider obey traffic signals?	Yes	No
2.	Shall a bicycle rider obey stop signs?	Yes	No
3.	Shall a bicycle rider use the arm signals?	Yes	No
. 4.	Do you signal for a left turn by holding the left hand and arm straight up?	Yes	No
5.	Shall a bicycle be equipped with a headlight and a red tail light or reflector when ridden at night?	Yes	No
6.	Should you wear light colored clothing when riding at night?	Yes	No
7.	Shall a bicycle be ridden on the left hand side of the street facing traffic?	Yes.	No
6.	Must riding bicycles in groups should you ride single file?	Yes	No
9.	Shall a bicycle be ridden near the right hand edge of the road?	Тоя	No
10.	If you can skid your rear wheel on loose dirt, but not on the pavement, are your brakes good enough?	Yes	Но
n.	åre loose handlebars dangerous?	Yes	No
12.	Is it safe for two people to ride on a bicycle which is equipped with only one seat?	Yes	No
13.	Is it necessary to have brakes on a bicycle?	Yes	No
14.	Does a good bicycle rider weave in and out between parked cars?	Yes	Ho
15.	Is it safe for experienced riders to take both hands off the bandlebars?	Yes	No
16.	Should you dismount and walk across streets with heavy traffic?	Yes	No
17.	Should a bicycle be locked when it is parked?	Yes	No
18.	Is a horn or a bell necessary on a bicysle?	Тев	No
19.	Should your bicycle be licensed?	Yes	No
20.	Is it alright to pass a car at an intersection if it is uniting for a red light?	Yes	No

I. Yes 2. Yes 3. Yes 4. No 5. Yes 6. Yes 7. No 8. Yes 9. Yes 10. No 11. Yes 12. No 13. Yes 14. No 15. No 16. Yes 17. Yes 0

18. Yes 19. Yes 20. No

YOUR BICYCLE Safety and Security

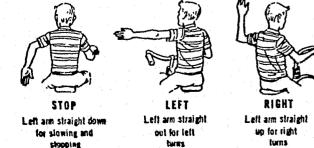


SAFETY RULES YOU SHOULD KNOW AND FOLLOW

- 1. Keep your bicycle in good mechanical condition (tires. chain, brakes, etc.)
- 2. Obey all traffic rules and signs-always give proper hand signals.
- 3. Walk your bike across busy Intersections.
- 4. Always ride with the traffic -- as close as possible to the right side of the road.
- 5. Be sure the roadway is clear before entering.
- 6. Always ride single file and watch for opening car doors.
- 7. Most bicycles are built to carry one person -YOUI and you alone.
- 2. If you must ride your bike at night be sure your heaflight and rear reflector are in good working order.
- 9. Select the safest route to your destination and use it. Avoid busy streets and intersections.
- 10. Yield right of way to pedestrians,

BE SURE YOU USE THESE HAND SIGNALS WHEN YOU CHANGE

DIRECTIONS





BICYCLE SECURITY

LAST YEAR OVER 60,000 BICYCLES WERE STOLEN IN LOS ANGELES COUNTY

PROTECT YOUR BIKE !!!

You don't leave your car unlocked so treat your bicycle the same way. Use an approved chain and padlock whenever you are not on the seat! Lock it to the garage with a 3/8" × 6" eve screw fastened into a stud. The eve screw should be at least 3 feet above the floor, because this makes using a pry bar much more difficult.

Whenever you lock your bike in a public place, chain it to a secure rack or stanchion through the frame and a wheel. Keep the chain as high above the ground as the bike will allow. This reduces the leverage for a pry bar or bolt cutter attack.

2. MINIMUM STANDARD FOR APPROVED CHAIN:

Must be of at least 9/32" hardened steel alloy. The link must be of continuous welded construction. Lighter chain or chain with open links simply will not withstand bolt cutting attacks. Don't give your bicycle away. Using anything less will invite its theft. of your bike.

3. PADLOCKS: There are many padlocks on the market from which to choose. Do not be guilty of economizing on a padlock that will not give you the protection you need. The most common assault on a padlock is with a large bolt cutter or pry bar. The following description, which you can take to the locksmith or hardware store, is the minimum standard for an exterior padlock:

- . Hardened steel, 9/32" shackle. (Naturally, heavier shackles offer additional security.)
- . Double locking mechanism-heel and toe.
- . Five-pin tumbler.
- . A key retaining feature, whenever possible. This prevents your removing the key until you have locked the padlock.
- 4. Register your bicycle with your local law enforcement agency.
- 5. Record the serial number of your bicycle and keep it in a safe place.



WAY

-98-

YIELD RIGHT ØF

1.

COMMERCIAL ROBBERY PREVENTION

Purposes

1. To prevent the occurrence of commercial robberies.

2. To increase the apprehension rate for robbers.

Recommended Implementing Procedure

The department's planning and research division or crime analysis unit should work with the robbery detail to identify commercial establishments having high robbery risks. These would probably include banks, convenience food stores, cleaning establishments, etc. Members of the Crime Prevention Unit and/or the robbery detail should then arrange appointments with the proprietors. The meeting should involve the store owner as well as the key staff.

The visit should start with an explanation of the program, including steps to be taken should a robbery occur. Then the officer should inspect the premises to determine what steps the proprietor can take to minimize the robbery risk. This may include suggestions as to proper lighting, increased interior visibility, cash-on-hand policies. This inspection could easily be combined with a burglary prevention inspection conducted at the same time.

Another approach to selecting targets is to offer the service to merchants reporting robberies. It is likely that these people will be more motivated to institute measures which might prevent a recurrence.

Possible Problem Areas

- 1. Merchants may be unable to afford minimum security protection.
- 2. Store employees may not fully carry out anti-robbery procedures agreed to by their employers.

Costs

Salaries of participating officers are paid for out of the department's budget. Cost of pamphlets may be assumed by local merchant groups. Expenses relating to implementation of anti-robbery recommendations would be borne by the merchants themselves.

Recommended Pamphlets

- 1. What Did the Robber Look Like?
- 2. Will You Be His Next Customer?



THE TRAVELERS INSURANCE COMPANIES Hartford, Connecticut

WHAT DID THE ROBBER LOOK LIKE 2

hat's one of the first things the police will want to know if you are ever held up.

And, amazing as it may seem, they usually get as many differing and even **conflicting** reports as there are witnesses to the robbery.

Here are a few simple rules to follow that can be an invaluable help to the police:

Stay Calm—The calmer you are the less chance the robber will become excited and dangerous. The calmer you are, the more chance you will be able to get a reasonably complete and accurate description.

Be Systematic—Look the robber over from head to foot. Mentally note as many details as you can. Compare him with yourself. Is he taller, shorter, heavier, older . . . and so on.

Watch The Robber's Hands—If he's not wearing gloves, anything he touches might yield valuable fingerprints later.

Don't Compare Notes With Your Fellow Workers—This more often leads to confusion than it does clarification. Let the investigating officers "average" all the descriptions . . . they're trained for it.

Den't Trust Your Memory Too Long—Write down everything you know as soon as possible after the robbery. Keep this brochure nearby at all times . . . It can help you outline details vital to the police.


a service of The Travelers Insurance Companies Hartford, Connecticut

DESCRIPTION SHEET

Complete the form below as soon after a robbery as you can; then give it to the police.

MAT (color, siyle, condition)	GLOVES
	TROUSERS
HAIR (color, thick, thin, straight, curly, hair part, style of	₩ SOCKS
combing)	SHOES
\	Other Miscellaneous Information and Remarks
EYES (close or far set, color, small or large)	ROBBER'S SEX
	0 AGE
EARS (small or large, close to head or extended)	HEIGHT
NOSE (small, large, broad, narrow, long, short)	WEIGHT
	O PHYSICAL CHARACTERISTICS (describe whether slight or heavy build, scars, marks, manner of walking, tattoos, mustache, nervous, calm, etc.)
CHIN (square, broad, long, narrow)	o 411
COMPLEXION (light, dark, ruddy, pale etc.)	WEAPONS AND EQUIPMENT (note whether pistol, revolver, rifle, shotgun, knife etc. were used by robber)
SHIRT	REMARKS (note here anything that the robber may have said, his accent, whether he used any names, his
THE OF SCARF	movements, etc.)
COAT or JACKET	
——————————————————————————————————————	
\mathcal{M}	SUBMITTED BY

IS YOUR LIFE WORTH MORE THAN YOUR MONEY?



Seems like an unncessary question, doesn't it? Sadly enough, persons will take such risks. Some turn out to be losers. Robbery has become a more commonly committed offense in recent years. Criminals are bolder and their use of deadly weapons has increased.

In the event you may become the victim of a holdup, would you know what to do?

ROBBERY prevention

Do not keep large amounts of cash in the register. Extra money should be placed in a locked safe or deposited in a bank. Do not store cash in a cigar hex under the counter. Even the amateur heldup men know enough to look there. If possible, have a couple of bills in the cash drawer that you retain permanently and keep a record of the serial numbers. This can aid identification greatly in case your property is recovered.

A television set or a radio playing in the back room suggests that someone else may be present. Do not clutter windows with signs and displays that block viewing from the street. Keep the premises well lighted.

Persons acting as bank messengers should ---

- Travel back and forth to the bank with someone else.
- Vary the route and not always go at a scheduled time.
- Discuss only business with the tellers. The next person in line may be getting familiar with your routine.
- Never approach a racht depository while anyone else is there. Wait until they leave. In the event suspicious appearing persons remain, call the police so the reasons for their behavior may be determined.

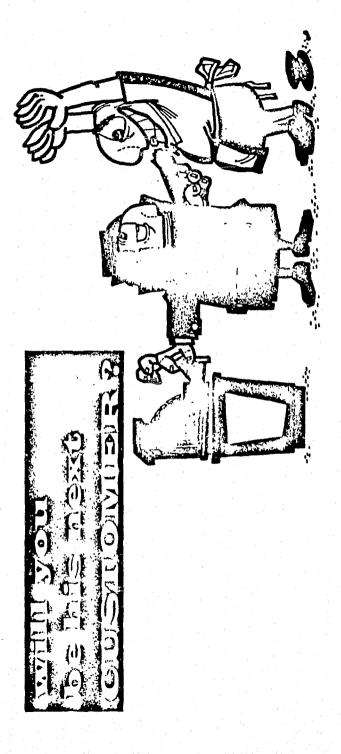
Do not set off a holdup alarm for a forgery or petty crime. This device is intended for a specific purpose. Police units respond to these alarms under emergency conditions and they should not be endangered unless the extra risk is justified.

Alarm switches should be placed at more than ore location. All employees should be familiar with their use and locations. Alarms should be examined periodically to insure they are functioning properly.

Be careful of the answers you give to questions asked by strangers when they show an interest in the hours of operation, number of employees, or alarm systems.

If suspicious persons loiter around your place of business notify the police. Be particularly alert at opening and closing times or during other than regular hours when someone seeks admission.

When reporting for work in the morning, one employee should enter and inspect the premises. After giving him sufficient time to do this, another employee can telephone and by prearranged signal, the inside employee can indicate conditions are normal. Should the situation be irregular, he could vary the reply without arousing the suspicions of any intruders and the police can be summoned.



IF YOU ARE HELD UP...

remember to...

Remain calm. Robbers usually are excited and may be provoked easily or might be under the influence of drugs.

Avoid defending yourself with a firearm when you are already facing a weapon. The odds would be against you.



Take a good look at the suspects. Notice any details which will aid you to describe them and their mannerisms. When trying to determine age, height, weight, and appearance make comparisons between them and yourself or people you know.

Memorize peculiarities such as tattoos, scars, and prominent physical features.

Note type and color of clothing worn, but keep in mind that clothes may be changed so try to concentrate on physical characteristics.

Be able to describe size, type, and color of guns or other weapons that are used.

Watch to see whether they touch anything so you can preserve it for evidence.

Observe direction in which suspects leave. Obtain description of any vehicles they enter and write down the license number. Save this for the police.

AFTER THE ROBBERS LEAVE...

Notify the police IMMEDIATELY! Tell them you have been held up and be prepared to report . . .

Location of the robbery. Be certain you give the exact address and the office or room number when necessary.

Description of the suspect.

License number and description of vehicles used and any other occupants.

Direction taken.

the doors until the arrival of the police. . Preserve any items the suspects might have touched. Prevent anyone from going into areas where the robbers may have been.

Do not touch anything yourself and lock

125

Remember at the time of your call, the police will have only the information you give them—be accurate. Save any note that may have been used and do not handle it unnecessarily or allow others to handle it. Direct your employees not to discuss the crime among themselves or with other witnesses until they have been interviewed by the police. If there is a delay, suggest they make notes while the information is still fresh.

WHEN THE POLICE ARRIVE...

Answer their questions and tell them only what YOU know. If an estimate is necessary to supply an answer, tell them you are estimating.

Do not exaggerate your experience or when describing what has been stolen.

Cooperate with the detectives assigned to the case by --

Making yourself available for interview.

Not being reluctant to identify the right suspects.

Attending showups of suspects.

Testifying in court when called upon to do so.

While this cooperation might not always result in recovery of your losses, you may be able to prevent other persons from becoming victims. Wouldn't you expect someone else to do the same for you?

VACATION PREMISES CHECKS

Purposes

- 1. To identify prime burglary targets.
- 2. To deter burglaries by checks of vacant residences.
- 3. To increase the burglary clearance rates by decreasing the time between offense and detection.

Past Results

There is no firm statistical evaluation of this type of program. However, departments that have implemented it feel it has a positive effect.

Recommended Implementing Procedure

Citizens should be encouraged to inform the local law enforcement agency whenever they are leaving on vacation. This encouragement can be transmitted through general advertising, presentations at civic groups, literature left at travel agencies, etc.

As citizens call in to report their vacation plans, a summary of appropriate security measures is related to them. This would include such things as stopping mail, newspaper and milk deliveries, using a light timer, requesting neighbors to watch for suspicious circumstances, etc.

The actual checks can be performed by reserved officers. In the unlikely event any of these personnel would come upon a burglary in progress, it would be their responsibility to notify regular patrol units.

Costs

It is possible that reserve officers could perform this work at no cost.

Recommended Forms

- 1. Letter to citizen
- 2. Vacation House Check Forms

Dear

This is to inform you that your name has been taken off our house check list. We hope that upon your return you found everything in order; but if not, please contact us immediately. Due to the increasing number of families on our house check list and insufficient manpower, we were unable to check your home every day, but we did check your home as often as possible.

In the future, if you are again leaving for an extended period, do not hesitate to phone use for this service.

Assuring you of our cooperation at all times,

Very truly yours,

(Signed)

(Name) (Title)

Recommended Form #2

VACATION HOUSE CHECK FORM

RECEIVED BY:_____

DATE/TIME:_____

HOUSE CHECK TO BEGIN: _____ DATE OF RETURN: _____

RESPONSIBLE PERSON/ADDRESS/TEL:

Yes	No	▙▖▖▖▃▝▝▌▝▝▖▖▖▖▖▖▖▖▖▖▖▖▖▖▖▖▖▖▖▖▖▖▖▖▖▖▖▖▖▖	Yes	No	
		POOL IN YARD ?			NEWSPAPER STOPPED ?
		PETS IN YARD ?	[MAIL STOPPED ?
		REAR YARD LOCKED ?			GARDNER/MAID ON PROPERTY ?
		ANY BROKEN WINDOWS/SCREENS ?			DAY/
		where/	-	1	ANYONE TO BE ON PROPERTY ?
		CARS IN GARAGE/DRIVEWAY ?			NAME/
		LICENSE #			
		MISC.			LIGHTS ON INSIDE ?
					TIME/

ADDITIONAL INFORMATION:

(OFFICERS' CHECKS) REMARKS

Off. Date Time .

ADDRESS:

TELEPHONE:

NAME :_____


COPIES OF MATERIAL REQUEST FORMS

Developed and printed by the Indiana State Police under a grant from the Office of Criminal Justice Programs.



EMERGENCY NUMBERS

State Police					
City Police					
Sheriff	,			·	
Fire Dept.					1
Ambulance					
Hospital	,				
			· · · ·	 	



Civic Awareness

Crime Prevention Programs



PLACE STAMP HERE

Brochure No. 1



Who is Indiana's Number One Crime Fighter? You. You can do more to prevent crime than anyong else. Most crime prevention techniques are simple to perform, and they are effective. We of the Crime Prevention Section are very eager to meet with groups of 20 or more to discuss problems of security, and to introduce various crime prevention techniques to concerned citizens. You may have some specific problems for which we can offer some help.

Listed in this brochure are some of the most popular topics of discussion concerning crime prevention and security. Our Crime Prevention Section can easily put together a program for your meeting on one of these topics, or any other subject your group may be interested in. In many cases we will have slide shows, films and demonstrations. You can be sure we'll do our best to equip you with the best suggestions for crime prevention. Panel discussions and guest speakers are also available. We hope you'll give us a call soon!

FOR SENIOR CITIZENS

Tailored specifically for senior citizens, relating to crime prevention in the home, on the street, and protection against con artists and their games. Our objective is to make senior citizens less vulnerable to the crimes most commonly committed against them.

FOR THE BUSINESS OWNER

Methods of safeguarding your business against internal and external theft and robbery are discussed. How to hire employees, how to protect your business with security systems, and crime prevention tips for employee safety are featured. Discussion is centered around techniques for the prevention of burglary in the home. Security systems, locks, and methods of self-protection for family members are offered for audiences of all ages.

FOR THE HOMEOWNER

FOR WOMEN

Crimes against women are presented. Facts about rape, rapists, and how to prevent becoming a victim are offered, along with tips on self protection if attacked. All ages.

FOR EABYSITTING

Includes tips for the babysitter, the hiring of babysitters, and tips for the parents of babysitters. An excellent program for teenagers as well as parents.

TO OBTAIN A SPEAKER OR CRIME PREVENTION PROGRAM FOR YOUR MEETING

Simply complete the attached form, or address a special letter of request to the Indiana Crime Prevention Office, 100 North Senate, Indianapolis, Indiana 46204. Because of the large number of meetings attended by our officers, groups should consist of at least 20 persons.


Two week notice is requested. Please be sure to include the date, time and place of the meeting. Identify the topic you wish to discuss. Keep in mind the possibility of slide-tape, and film shows, and demonstrations. Finally, please give us an estimate of the number and ages of the people expected to attend. Your request will be acknowledged as soon as possible.

	CUT ALONG THIS LINE TO MAIL		
Date:			
Yes, I am interested in obtaining a program on Crin	me Prevention for our meeting on	(date)	_ , at(time)
We are interested in the following topic(s):			
□ Homeowner □ Women □ Senio	r Citizens 🛛 🗆 Business Owner	🗆 Baby	/sitting
Please contact me so that we may arrange a pro	gram.		
NAME			
CLUB OR BUSINESS	and the second sec		
ADDRESS		· · · · · · · · · · · · · · · · · · ·	
HOME PHONE	BUSINESS PHONE		
NUMBER OF PERSONS TO ATTEND	AGES		



ONE LAST THOUGHT

The tips listed here are just the basic things everyone should know about crime prevention in the home. As you begin to practice these, you will discover some of your own methods of safeguarding. Always keep in mind that many crimes are crimes of opportunity. If you can eliminate the opportunity, you might eliminate the crime. Each time you leave your home, pretend you are a burglar and go over all possible clues that would tempt a would-be burglar into your home. Make crime prevention a habit. It's a necessary habit, and even more important, IT WORKS!





Crime Prevention Tips Homeowner



Congratulations! You've already taken the first important step in protecting your home and family against residential burglary by picking up this brochure. THE DESIRE TO LEARN MORE ABOUT CRIME PREVENTION TECHNIQUES IS SOMETHING LAW ENFORCEMENT HAS LITTLE CONTROL OVER. Now that you've made the first step, all you have to do is follow the steps and tips outlined here, and you've begun to be INDIANA'S NUMBER ONE CRIME FIGHTER!

REQUEST A HOME SECURITY SURVEY

Contact your law enforcement agency and arrange to have an officer come to your home and perform a free security survey. He will be able to assist you in evaluating your present home security and recommend areas that may be improved upon to protect your family and home.

UNDERSTANDING HOW A BURGLAR WORKS

First, a burglar won't take many chances. He is an opportunist who seeks out the easiest and safest homes. If he sees a home with no lights on, drapes open, newspapers stacked on the front porch, and mail in the mailbox, he knows his chances are pretty good for a successful burglary. On the other hand, closed drapes, lights on, and well trimmed lawn and shrubbery are signs that he'd better not try. Let's face it, it's easier for him to go up the block to find an easier target than take a chance on a well protected home.

AT HOME

- Install good locks on all doors, windows, storage sheds and garage. If you need professional advice, call a locksmith or your local law enforcement agency. ALWAYS USE YOUR LOCKS.
- Keep an inventory of valuables so you will know immediately if anything is missing. Include photographs of jewels and serial numbers of other costly items.
- Check door hinges so no pins can be removed from outside. All door moldings should fit tightly.
- Remove all obstructions in your yard that could conceal someone breaking into your home.
- Keep lights burning in the evening, especially if you are alone.
- Dogs are sometimes a good warning system.

WHILE AWAY FROM HOME

- Purchase a timer to switch lights on and off automatically.
- Arrange to have mail, milk and newspaper deliveries discontinued or taken care of by a responsible neighbor while away for an extended period of time.
- Inform neighbor or local police of your travel plans so that special attention will be paid to your home.
- Have someone take care of your lawn while away.
- Don't discuss your travel plans in public places. Don't advertise for trouble.
- Don't keep extra keys in the mailbox, under the doormat, or other well-known places. Keep car locked. Never keep keys in your car.

STRANGERS WHO CALL

- Teach your children to be cautious about speaking to strangers.
- Never give personal information over the phone to strangers.
- Require identification from all strangers who appear at your front door, as well as those soliciting over the phone. This includes repairmen, deliverymen, mailmen and salesmen.
- Be suspicious of unrecognized persons in your neighborhood. If you have reason to wonder, call the police and report a description of the person or their vehicle. Include license plate number if possible.




IF YOU ARE ATTACKED

Because every sexual assault is different, there are no rules that are ideal for every situation. Only you can judge what will work best. However, there are a number of ways to protect yourself. • Struggling— It may scare him off, but it may work against you by wearing you out and arousing your attacker. Struggling may make sense, but only if you are sure he is alone and has no weapons. Be sure you are prepared to really hurt him if you decide to fight. And if your natural reaction is to fight, make sure you know how. Take a class in self-defense. • Weapons— You probably carry "weapons" in your purse, the first thing you drop if grabbed. Even if you can get your hands on your comb, keys, nail file, remember that these things can easily be used against you. Fingernails are most effective. • Running— This will work only if you are sure you can get to safety. • Screaming— This may scare him off, but it also may make him more violent. If you are sure help is within hearing distance, scream loud and long! • Stalling— If you think you can buy some time to think, stalling may be a good tactic. Try to get him to talk. Tell him you have VD. Tell him he doesn't want to hurt anyone. • If you think your life is in real danger, use any defense you can think of. Scream, run, fight back—do anything you think might save your life.

IF YOU ARE RAPED

If persuasion and resistance do not work, concentrate on your attacker's identity . . . age, race, height, weight, unusue' facial scars, clothing, and color of hair. If raped, don't feel ashamed or responsible. Report the crime immediately. Call the police. Do not bathe, shower or douche. Don't throw away or launder the clothes you are wearing.
 Be alert and aware. Try to be calm. Be prepared to cooperate fully with the police. Questions concerning the attack must be asked in detail in order to have as much information as possible. Your objective is the arrest of your attacker. A rapist who is successful once will try to rape again, unless apprehended.





Crime Prevention Tips
Women



Rape is the most serious, frightening and violent of all crimes against women. It is a crime of opportunity. If you eliminate the opportunity, you can avoid the crime. There are simple, practical precautions you can take to reduce your chances of being raped. To protect your body, use your head.



WHO IS A RAPIST?

He could be just about anybody. He may pretend to be a deliveryman, repairman or salesman. He can also be a blind date, a casual acquaintance, or someone you meet at a party or a bar. Rapists come from all walks of life and ethnic backgrounds. Half of all reported rapes were committed by a male under 25 years old. Three out of every five rapists are married, leading normal sex lives. You just can't recognize a rapist, so it's important to be able to recognize potentially dangerous situations.



AT HOME

- Always have house keys in hand when you leave your car to enter your home.
- Have locks changed when moving into a new apartment. Install deadbolt locks, chains, and if possible, peepholes in doors. If you rent, insist on good locks.
- Keep doors and windows locked even if you leave home for just a few minutes.
- Keep draperles closed at night.
- Don't give anyone personal information over the phone or let it be known that you are alone. Hang up immediately on obscene callers. Never reveal your phone number to a wrong-number caller.
- Demand Identification from any stranger at your door. If you have doubts, call his employer for verification.
- Don't allow a stranger in to use your phone. Leave them outside and make the call for them.
- If you live alone, list only your last name and initials in phone directories and on mail boxes.
- Leave lights on at night, even when you are away from home. If alone, keep a radio or television turned on.



ON THE STREET

- Try to let someone know where you're going and when you expect to be home.
- Don't walk alone, especially at night.
- Walk near the curb, away from buildings, dark doorways, and shrubbery where someone may be hiding.
- Do not remain passive if anyone touches you offensively. Attract attention.
- After dark, carry a flashlight.
- If taking public transportation, try to sit up front near the driver.
- Carry a whistle with you. If you feel threatened, or you may be in a dangerous situation, blow the whistle.
- If you must walk home regularly after dark, vary your route.

IN YOUR CAR

- When leaving a building to get to your car, have keys ready to use. Lock your doors when safely inside your car.
 If you leave a car after dark, always try to leave in a group or with an escort.
- Check the back seat before getting into your car. Be sure car is empty.
- Keep valuables and purses out of sight.
- Never leave car keys in the ignition, even if you are parked for only a short time.
- If you think you are being followed, drive to a nearby police or fire station, hospital emergency entrance or well-lit, allnight business establishment and call for help.
- If you know you are being followed, keep honking your horn and blinking your lights. Attract attention. As long as your car is operable, stay in it and keep the motor running.
- Never pick up a hitchhiker—of either sex.
- Don't stop to help a motorist in trouble. Drive to the nearest phone and call for help for him.
- Always park in a well-lit area, and travel on main roads when possible. Don't travel at night when you know you have car
 problems or are low on gas.
- If you have car trouble, raise your hood and go back into your car and lock yourself in. If another motorist offers help, roll down your window slightly and ask him to call police or repair truck for you. Don't get out of your car until identified help arrives.
- Always try to park in a garage or lot with an attendant. If you must leave your car keys with the attendant, have a separate keyring. Take other keys with you.



ON THE STREET

Travel and shop with companions whenever possible during the daytime as well as at night. Remember—there is greater safety in numbers.

When carrying a pocketbook, keep your car keys and cash in garment pockets or hidden elsewhere on your person. Do not carry anything of great value in your pocketbook.


When walking, and especially when shopping, hold your pocketbook at all times, close to your

person. Do not let it dangle freely. Be sure it is always shut tight.

In the theatre or when dining, keep your pocketbook on your lap. Do not place it on the floor, or on another seat, or on the back of a chair.

Take only necessary items when going out. Leave charge cards at home unless you intend to use them. Carry only the cash needed, not more. Keep all personal papers in a safe place at home or in a safe deposit box at your bank.

If your pocketbook is snatched, let it go. Don't fight for it. Anything in it worth fighting for shouldn't be there in the first place.





Crime Prevention Tips
Senior Citizen



Crimes against senior citizens are most certainly crimes of opportunity. Criminals prey on senior citizens like vultures, exploiting age and vulnerability. Listed in this booklet are some crime prevention tips which if heeded, can lessen the chances of Indiana's Senior Citizens becoming victims to these malicious acts most commonly committed against them. If you would like further information, or a free security survey of your home, call your local law enforcement agency. They will be glad to assist you. Who is Indiana's Number One Crime Fighter? You—the Senior Citizen.



AT HOME

Equip your door with a deadbolt or dropbolt lock. The lock should also have a highly pickresistant cylinder protected by a guard plate.

The peephole should be of the wide-angle type which gives a fuller view of the outside area.

Do not open your door to a visitor until you are sure of the identity of your caller.

Always double lock your door when leaving, even to put out trash, pick up mail or walk your dog.

Do not leave housekey under the doormat, in the mailbox or in any other area near the door.

The over-65 group has the highest number of pedestrian fatalities; the 45-64 age group has the second highest. It is therefore very important for the older person to observe basic safety rules.

WHEN WALKIE

Never cross against the light.

CONFIDENCE GAMES

"Con artists" are smooth-talking criminals who aim to take your money through trickery and deceit. They can be men or women working alone or in pairs or groups. They may stop you on the street or call on the phone or come to your door. They may pretend to be repairmen, building inspectors, salesmen, or neighbors. Any stranger at all could be suspect.

You can avoid becoming a victim if you follow these suggestions.

Beware of friendly strangers offering goods or services at low rates.

Beware of friendly strangers who tell you they found money and want to share it with you.

Be suspicious of telephone calls from persons

If on returning you find your door open or tampered with, do not enter. Leave immediately and notify the police.

If you lose your keys or they are stolen, replace the lock cylinders immediately.

Be sure that all windows to your nouse or apartment are installed with good locks. Always keep windows locked.

If awakened at night by an intruder. lie still. try not to panic, and at first opportunity call the police.

Don't give information away freely to a stranger over the telephone. Always require some type of identification—especially if the caller is soliciting for a "worthy cause."

Cross at the corner, never between parked vehicles or in the middle of the block. Stay within crosswalk.

Watch for cars turning into crosswalk. Before crossing, make certain all cars have stopped.

Never assume the driver will see you or be able to stop in time. Your safety is your responsibility!

claiming to be bank officials who ask you to withdraw money from your account **for any reason**. Remember—banks always communicate in writing on business transactions.

Be alert to any scheme that involves removing your savings or other valuables from safekeeping and turning them over to **anyone**.

Be suspicious of fortune tellers, "readers," "advisors," etc. If you are asked to turn money or valuables over to anyone, call the police.

Be a good neighbor. Don't hesitate to notify police of any suspicious circumstances. Be alert.

REMEMBER— "Con artists" are usually very convincing with their story and will usually arouse your interest. Don't give in without thorough questioning. Call your Better Business Bureau, or call your law enforcement agency. **RARELY CAN YOU GET SOMETHING FOR NOTHING.**



- Maintain serial number record of equipment and merchandise.
- Call your local law enforcement agency and ask about joining Operation Identification.
- Know your endorser or secure proper identification if you cash checks. Record identification number on checks and stamp for deposit immediately.
- Check references of new employees very carefully! Always require a personal interview before hiring.
- Empty cash register at night and leave open to prevent unnecessary damage.
- Alert employees and neighbors to report suspicious persons and happenings, noting physical descriptions and license number if car is involved.
- Always notify police promptly if you have any reason at all to suspect a problem. The more information they have, the better they can perform their job for you and your community.
- Position your safe or vault in clear view, and secure it to the floor. Change combination often, and trust
 only authorized personnel with key or combination.



ADEQUATE

ALARMS

- Alarm system needs vary with size and type of business. Make sure you have the right one for your situation. Hire a reputable company to install your system.
- Check and test power source regularly. Conceal and protect operating unit.
- Brief employees on the correct operation of the system, and allow trusted and authorized employees only with keys to the alarm system.





Crime Prevention Tips Business Owner



AS A LEADER IN THE COMMUNITY

When you take the first step toward crime prevention, you accept a very important civic responsibility. As businesses in a community unite in the war against crime in Indiana, your actions will ultimately influence the citizens of your community to follow your strong lead. Crime prevention techniques for the business owner are not difficult to implement. Take to heart the tips listed here, and then have pride in the fact that YOU ARE INDIANA'S NUMBER ONE CRIME FIGHTER!

LIGHT THE NIGHT

Lighting helps fight crime. There is no secret about it. When lights go on, crime goes down. Every citizen can help protect his home. neighborhood and community by leaving existing lights turned on, inside and outside, all night at home and business.

Electric timers are an excellent way of lighting your business at night. If you decide to leave just one or two lights burning, don't use the same lights every night. Vary your lighting choices often, to discourage burglars who have your business under observation.

The following locations are ideal for using automatic timers or photo-electric cells to control lights:

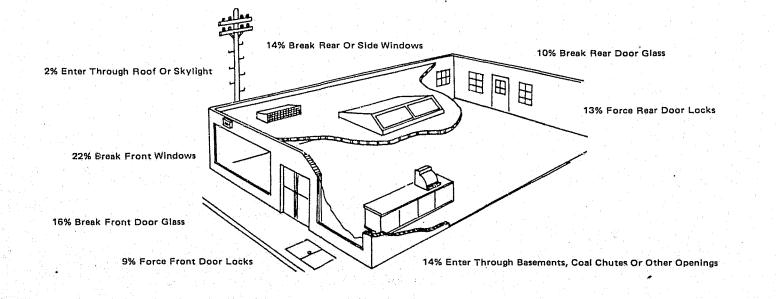
- Yard lights
- Roof Overhang
- Adjustable floodlights
- Entrances-front, back and sides
- Parking areas and walkways
- Loading docks
- Building interiors and exteriors
- Work and storage areas

REMEMBER! THE COST TO LEAVE LIGHTS TURNED ON AT NIGHT IS VERY LOW WHEN YOU CONSIDER THE AMOUNT OF PROTECTION AND SAFETY THEY PROVIDE!




DOORS, WINDOWS AND OTHER MEANS OF ENTRY

- Install pin tumbler locks. If door has breakable glass, wire mesh screening may be installed.
- Use sturdy doors. Attach sheet steel to both sides of rear and basement doors.
- Select door frames and hinges which cannot be pried off.
- Lock steel bars and other protective door barriers when leaving.
- Substitute glass with brick for side and rear windows, if ventilation is not a factor.
- Avoid displays which obstruct view into establishment.
- Make certain that no entry is possible from fire escape.
- Lock skylights from inside. Use metal mesh wiring wherever possible.
- Shield all possible openings against criminal entry, including sewers, loading docks, elevators, framework, and window transoms.



NOTE: If light next to phone is turned off, simply dial "O" for Operator-she'll help you.

Where Baby's Parents Will Be:	Family Doctor:				
(1) Phone	Dr				
Address Name of People or Place They Will Visit:	(1) Name				
(2) Phone	Address & Phone				
Address	(2) Name Address & Phone				





× 1 8

Crime Prevention Tips **Baby-Sitting**



Responsibility is the key word when discussing baby-sitting. For the parents, the baby sitter, and the parents of the baby sitter, responsibility should never be taken lightly. Too many accidents have occurred simply because the right persons were not informed as to the do's and don'ts of baby-sitting.

HIRING A GOOD BABY SITTER

- Is he/she a mature, responsible and honest person?
- Is he/she experienced?
- Is he/she intelligent and understanding?
- Does he/she have references?
- Does he/she possess a good sense of humor, the ability to command respect, and seem to enjoy children?
- Is he/she a friend, acquaintance or total stranger? (Never hire a stranger without having a good reference).

Entrusting the care of your child to another person requires great care and consideration. Because baby sitters are usually teenagers, there are some qualities that must be readily apparent to insure the best and safest situation. In choosing a baby sitter, consider the following questions:

WHEN YOU'RE ASKED TO SERVE AS BABY SITTER...

Be businesslike. Be ready to state clearly:

- Day you're available.
- Hours you may work.
- Experience you've had (infant, six-year-old, etc.)
- Pay you consider fair.

GET THE INFORMATION ...

Get specific information. Save time and prevent misunderstandings later by jotting down details:

- Parents' name, address and phone number (business phone number if necessary).
- Number of children and ages.
- Escort and transportation that will be provided to and from job. Even if you live only a few doors away, escort is desirable.

BE CAUTIOUS...

Be cautious. Don't accept if you don't know person calling. Ask who recommended you . . . then check back. If in doubt about person calling, ask your parents (they may want to call Police).

BE PREPARED...

Be prepared for job. Prior to first job with a family, plan for advance visit:

- To get acquainted with child.
- To learn about duties and arrangements.

WHEN YOU GO ON THE JOB

Leave note for your parents. Tell them:

- Name, address and phone number of child's parents.
- Time expected home.

ON ARRIVAL ...

On arrival at child's home, get complete instructions from parents — insist on specific details:

- 1. Places where parents can be reached. Get phone numbers, names and addresses of people parents will visit.
- 2. Name and phone number of family doctor; perhaps also trusted neighbor or friend.
- 3. Instructions for handling incoming phone calls. Have pencil and paper at phone.
- Information about locking doors and windows; light to be left burning.
- 5. Action to take if doorbell rings.
- 6. Bedtime rules for baby . . . for older children.
- 7. Special instructions (diapers, baby's bottle, bedtime snacks, children's use of TV or radio, "lights out," etc.)

SAFETY AND GOOD MANNERS...

When baby's parents leave, you are in charge. Below are some responsibilities you should know about:

Guard against strangers

- Check and lock all doors and windows.
- Do not unlock door for anyone except in emergencies.
- Be suspicious about strange noises, a face at window, a phone call that worries you—
- If baby sitting outdoors, never talk to strangers. If someone annoys you, walk away.

Be ready in case of fire

- First get baby and other children out of house or apartment, then
- Call Fire Department . . . from neighbor's phone, if necessary.
- Know where fire extinguisher is.

Guard against accidents

- Pick up toys left on stairs . . . in hall or other passageway.
- Be alert to possible child hazards (medicines in bathrooms, dangerous utensils in kitchen, electrical outlets).
- Check frequently on children's play. Watch out for mischief if suddenly very quiet!
- Do not operate appliances or equipment, unless permission was given by parents.

Remember you're a guest!

- Take food only if you have permission. Eat moderately . . . wash dishes you've used.
- Don't "explore." Don't open closets or drawers or read personal letters left open to view.
- Don't allow friends to visit you while baby-sitting.
- Avoid making personal phone calls. Keep phone available for incoming calls from baby's parents.

When parents return

- When baby's parents return, report any unusual happenings.
- Accept escort to your home as planned; however, if a parent is to drive you home but appears to be intoxicated, insist on calling your own parents to make other arrangements.

HOW TO APPLY FOR LOCAL FUNDING THROUGH L.E.A.A. FOR CRIME PREVENTION PROGRAMS

.

ŀ

Þ

COMMUNITY ANTI-CRIME FUNDS NOW AVAILABLE

Effective June 14, 1977 the Law Enforcement Assistance Administration adopted guidelines for the Community Anti-Crime Program. The program exists "to assist" community organizations, neighborhood groups and individual citizens in becoming actively involved in activities designed to prevent crime, reduce the fear of crime and improve the administration of justice.

NCPLEUPLINE

The 15 million dollar program is designed to accommodate newly forming community and neighborhood level anti-crime groups as well as existing community improvement groups that wish to expand their activitles to include crime prevention efforts.

All applicants must be non-governmental, incorporated, not-for-profit community organizations. These "umbrella" groups will funnel funds to neighborhood groups. Priority will be given to efforts that reinforce each other as well as current community programming. Newly forming neighborhood groups may join together in a consortium under the sponsorship of an established community level organization.

Approximately 75 grants ranging from \$25,000 (or less) to \$250,000 will be awarded, without a matching requirement, to grantees not currently funded by other LEAA programs. Applications will be considered under three grant deadlines; August 31, 1977; October 31, 1977; and December 31, 1977. Applications denied under one deadline cannot be reconsidered during a subsequent grant period.

Although criminal justice agencies are not eligible recipients of these grant monies, the guidelines require that applicants "consult" with local criminal justice agencies regarding proposed activities.

NCPI strongly urges police executives and crime prevention officers to assist appropriate local organizations in the development of rational, coherent programs that will complement and supplement on-going crime prevention programming.


For further information and a copy of the guidelines contact:

James Emmett Hagerty, Program Manager Community Anti-Crime Program Law Enforcement Assistance Administration U. S. Department of Justice Turbington, D. C. 20531

(202) 376-3550

National Crime Prevention Institute School of Police Administration

University of Louisville, Shelby Campus 800-626-3550 Louisville, Kentucky 40222



ADVANCE FOR RELEASE 6:30 A.M., (EDT) MONDAY, JULY 18, 1977

The Law Enforcement Assistance Administration today released guidelines for a new program to stimulate citizen action against crime.

The program was authorized by the Crime Control Act of 1976 and \$15 million has been allocated for the new effort.

The program's focus will be on crime control and prevention activities at the neighborhood level ranging from citizen patrols to youth counseling to escort services for the elderly.

Grants ranging from \$25,000 to \$250,000 will be awarded by LEAA to an estimated 100 non-profit community and neighborhood organizations around the country. Those groups, in turn, will involve small neighborhood groups and residents in various anticrime programs.

James M. H. Gregg, LEAA acting administrator, said LEAA hopes to reduce the fear of crime as well as to reduce neighborhood crime and vandalism.

"Fear paralyzes some neighborhoods," Mr. Gregg said. "When people are afraid to go out on the street and scay virtually penned up in their homes or apartments, that in itself makes an area unsafe.

(MORE)

"We are committed to working with the citizens of this country to turn that around. Citizen involvement may be the single most important key to reducing crime in America."

Mr. Gregg said the guidelines are being distributed to appropriate organizations.

LEAA will accept applications under three deadline dates in 1977: August 31, October 31 and December 31. Awards will be made on a competitive basis during each of the three submission periods. Grants will be for periods of 12 to 18 months.

Information on the program may be obtained from: Community Anti-Crime Program, Law Enforcement Assistance Administration, 633 Indiana Avenue, N.W., Washington, D.C. 20531.



- 2 -

LISTING OF PARTICIPATING AGENCIES IN THE INDIANA CRIME PREVENTION PROGRAM

. 4

\$

0

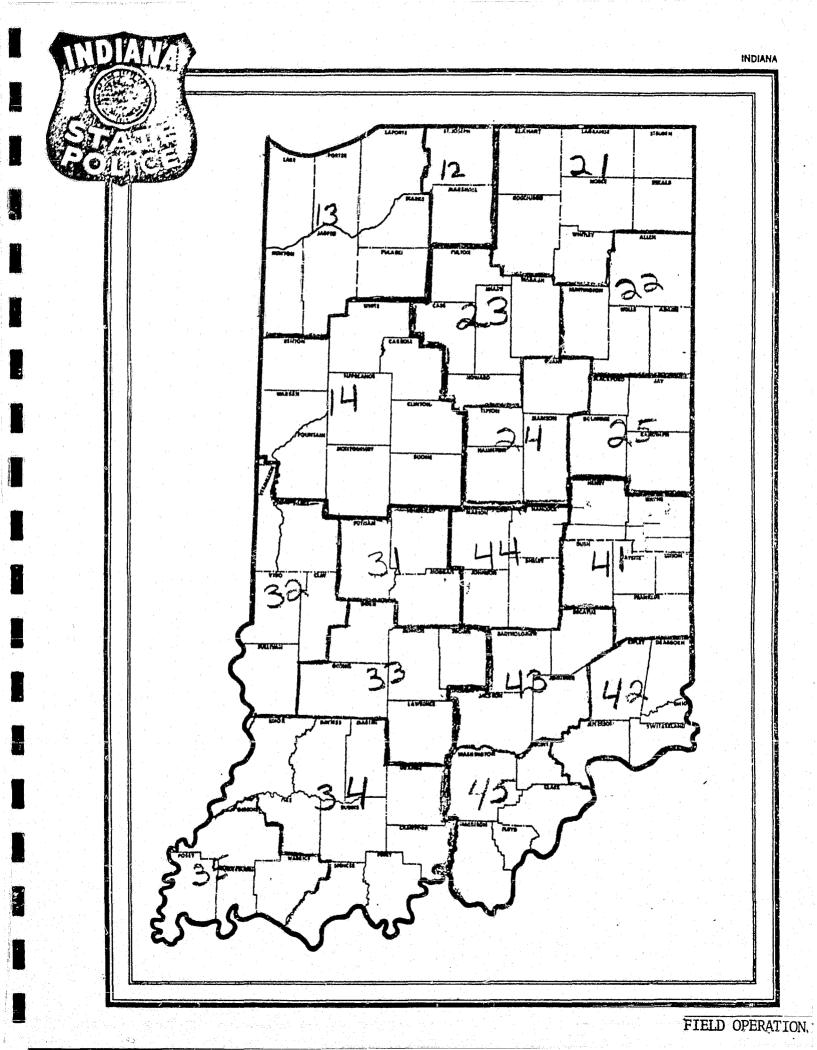
Quality

. . .

. A. . . .

". J

 $\langle \rangle$



DISTRICT #12 - SOUTH BEND

Assistant Chief Quinte Squadroni Mishawaka Police Department Mishawaka, Indiana 46544

Sergeant Joel Wolvos South Bend Police Department South Bend, Indiana 46601

Lt. Joseph P. Molnar St. Joseph County Police Department South Bend, Indiana 46601

Captain Norman Long Marshall County Sheriff Department Plymouth, Indiana 46563

4

DISTRICT #13 - LOWELL

Corporal Richard Serbin Chesteron Police Department 790 Broadway Chesterton, Indiana, 46304

Chief Henry A. Dalka Francesville Police Department Box #616 Francesville, Indiana 47946

Chief Deputy James Arnold La Porte County Sheriff's Dept. 813 State Street La Porte, Indiana 46350

Corporal Greg Arndt La Porte Police Dept. La Porte, Indiana 46350

Captain Larry Pennell Porter County Sheriff's Police 157 Franklin Street Valparaiso, Indiana 46383

Officer Charles W. Heimberg Portage Police Department 2963-P. Irving Street Portage, Indiana 46368

Sergeant Russel Traphagen Pulaski County Sheriff's Dept. Winamac, Indiana 46996

Officer Terry L. Gilliland Rensselaer Police Dept. Rensselaer, Indiana 47978

Deputy Marc Bussell Starke County Sheriff's Dept. 108 N. Pearl Street Knox, Indiana 46534

Officer M. L. Reed Valparaiso Police Department Valparaiso, Indiana 46383

Winamac Police Department Chief Clarence Toweson 120 W. Main Street Winamac, Indiana 46996 Sergeant Mike Kulakowski Michigan City Police Dept, Michigan City, Indiana 46360

Lieutenant Charles Thompson Dyer Police Department Dyer, Indiana 47311

Detective John Bellon Highland Police Department Highland, Indiana 46332

Corporal Lance Burris Hobart Police Department Hobart, Indiana 46342

Officer Thomas Felder/ Sergeant John J. Crisan Lowell Police Department Lowell, Indiana 46356

Sergeant James Poling Merrillville Police Department 13 West 73rd Avenue Merrillville, Indiana 46410

Detective Mike Abbot Munster Police Department Munster, Indiana 46321

Sergeant James D. Fisher Cedar Lake Police Department Cedar Lake, Indiana 46303

DISTRICT #14 - LAFAYETTE

Chief Deputy Robert L. Payne Clinton County Sheriff's Dept. Frankfort, Indiana 46041

Officer Larry D. Pinnell Delphi Police Department Civic Building Delphi, Indiana 46923

Sheriff Robert C. Peevler Fountain County Sheriff's Dept. Covington, Indiana 47932

Officer Harold Woodruff/Major Harry Major Frankfort Police Department Frankfort, Indiana 46041

Deputy James Brown Montgomergy County Sheriff Dept. Crawfordsville, Indiana 47933

Deputy Loran Wilkie Warren County Sheriff Dept. Williamsport, Indiana 47933

DISTRICT #21 - LIGONIER

Officer Kenneth B. Ham Angola Police Dept. Angola, Indiana 46703

Captain Dewayne Stemen Auburn Police Department Auburn, Indiana 46706

Paul Bolinger Avilla Police Department Avilla, Indiana 46710

Chief Gary Ryman Bristol Police Department Bristol, Indiana 46507

Chief William F. Fowler Butler Police Department Butler, Indiana 46721

Chief James L. Horne Churubusco Police Dept. Churubusco, Indiana 46723

Sergeant John Ells Dekalb County Police Auburn, Indiana 46706

Lieutenant Warren H. Swartz Elkhart County Sheriff Dept. Elkhart, Indiana 46514

Sergeant Larry Harrell Elkhart Police Department Elkhart, Indiana 46514

Chief Harold E. Werkheiser Garrett Police Department Garrett, Indiana 46738

Lt. Bobbie L. McGill Goshen Police Department Goshen, Indiana 46526

Sergeant Stan Holderman Kosciusko County Sheriff's Dept. Warsaw, Indiana 46580

Officer J. M. Hartman Ligonier Police Dept. Ligonier, Indiana 46767

Sheriff Donald L. Pilz La Grange County Sheriff's Dept. La Grange, Indiana 46761 Chief Lowell D. Miller Middlebury Police Department Middlebury, Indiana 46540

Dep. Town Marshall Robin R. Loucks Millersburg Police Department Millersburg, Indiana 46543

Captain Don Miller Nappanee Police Department Nappanee, Indiana 46550

Deputy Charles McClement Noble County Sheriff's Dept. Albion, Indiana 46701

Chief William G. Forker Rome City Police Department Rome City, Indiana 46784

Officer Mike K. Penrod Silver Lake Police Department Silver Lake, Indiana 46982

Captain L. M. McClelland Steuben County Sheriff's Dept. Angola, Indiana 46703

Officer Joseph Thornburg Syracuse Police Dept. Syracuse, Indiana 46567

Chief A. F. Haggard Topeka Police Department Topeka, Indiana 46571

Chief Odis L. Garrett Wakarusa Police Department Wakarusa, Indiana 46573

Lt. Aden Moore Warsaw Police Department Warsaw, Indiana 46580

Officer Billy Vallance Waterloo Police Department Waterloo, Indiana 46793

Deputy H. Taulbe Whitley County Sheriff's Dept. Columbia City, Indiana 46725

DISTRICT #22 - FORT WAYNE

Sheriff Harold E. August Adams County Sheriff Dept. Decatur, Indiana 47633

Deputy Bob Adams Allen County Police Dept. Allen County Courthouse Fort Wayne, Indiana 46802

Chief Cecil R. Williams Andrews Police Department Andrews, Indiana 46702

Chief Louis Cabral Berne Police Department Berne, Indiana 46711

Chief Jack E. Fuller Bluffton Police Department 204 East Market Street Bluffton, Indiana 46714

Chief Grover Odle Decatur Police Department 521 North Third Street Decatur, Indiana 46733

Detective Dan Schuricht Fort Wayne Police Dept. #1 Main Street Fort Wayne, Indiana 46802

Chief Darrol Smitley Geneva Police Department Geneva, Indiana 46740

Sheriff Dale Rudicel Huntington County Sheriff Courthouse Huntington, Indiana 46750

Chief Russell R. Tuesch Huntington Police Dept. Cherry at Market Huntington, Indiana 46750

Chief Clyde R. Sprowl Markle Police Department Markle, Indiana 46770 Chief Robert Ladig New Haven Police Department 428 Broadway New Haven, Indiana 46774

Chief Ron Werling Ossian Police Department Ossian, Indiana 46777

Chief Harold Crow Roanoke Police Department Roanoke, Indiana 46783

Chief Alvin Todd Warren Police Department Warren, Indiana 46792

Sheriff Paul Gerwig Wells County Sheriff Department Wells County Courthouse Bluffton, Indiana 46741

DISTRICT #23 - PERU

Sheriff Mike Long Cass County Sheriff Department Logansport, Indiana 46947

Sheriff Robert Newgent Fulton County Sheriff's Department Rochester, Indiana 46975

Chief Pat Rozzi Logansport Police Department Logansport, Indiana 46947

Sheriff John Rusie Miami County Sheriff's Department Peru, Indiana 46970

Officer William McNeely North Manchester Police Department North Manchester, Indiana 46962

Chief Richard Blair Peru Police Department Peru, Indiana 46970

Chief Roy Calvert Rochester Police Department Rochester, Indiana 46975

Captain Larry L. Rice Wabash County Sheriff Department Wabash, Indiana 46992

Sergeant Charles Smith Wabash Police Department Wabash, Indiana 46992

DISTRICT #24 - PENDLETON

Sergeant Donald J. Clark Anderson Police Department Anderson, Indiana 46011

Captain Roger Towner Elwood Police Department Elwood, Indiana 46036

Chief James Harmon Fairmount Police Department Fairmount, Indiana 46928

Deputy James Shroyer Grant County Sheriff Department Marion, Indiana 46952

Lieutenant Steve Sell Hamilton County Sheriff Department Noblesville, Indiana 46060

Officer Ronald R. Brown Jonesboro Police Department 919 South Main Jonesboro, Indiana 46938

Sergeant Morton Ogden Tipton Police Department Tipton, Indiana 46072

Officer Ken Lambertson Alexandria Police Department-Alexandria, Indiana 46001

Carmel Police Department Lieutenant Steven J. Babb Carmel, Indiana 46032

Chief Kenneth Ellis Gas City Police Department Gas City, Indiana 46933

Assistant Chief James H. Perkins Marion Police Department Marion, Indiana 46952

Sergeant Crafton M. Bays Noblesville Police Department Noblesville, Indiana 46060

DISTRICT #25 - REDKEY

Sheriff Howard R. McCollum Blackford County Sheriff Department Hartford City, Indiana 47348

Sergeant Jerry E. Golden Delaware County Sheriff Department Muncie, Indiana 47302

Chief Robert Pyle/Sgt. Billy D. Meacham Dunkirk Police Department Dunkirk, Indiana 47336

Chief Richard D. Hamilton Hartford City Police Department Hartford City, Indiana 47348

Sheriff Gerald R. Kirby Jay County Sheriff Department Portland, Indiana 47371

Chief Garth L. LeMaster Portland Police Department Portland, Indiana 47371

Lieutenant Leroy Hahn Muncie Police Department Muncie, Indiana 47302

Deputy Dick Johnson Randolph County Sheriff Department Winchester, Indiana 47394

Chief Richard Addington Union City Police Department Union City, Indiana 47390

Sergeant Robert T. Jones Winchester Police Department Winchester, Indiana 47394

DISTRICT #31 - PUTNAMVILLE

Lieutenant Dave Galloway Brownsburg Police Department Brownsburg, Indiana 46112

Officer John S. Cox Danville Police Department Danville, Indiana 46122

Chief Larry Rogers Greencastle Police Department Greencastle, Indiana 46135

Officer Terry Weddle Martinsville Police Department Martinsville, Indiana 46151

Chief Harold Martin Mooresville Police Department Mooresville, Indiana 46158

Sergeant Brinker Plainfield Police Department Plainfield, Indiana 46168

DISTRICT #32 - TERRE HAUTE

Officer Michael Biggs Brazil Police Department 604 North Walnut Brazil, Indiana 47834

Deputy Nathaniel M. Overman Clay County Sheriff Department 120 South Alabama Street Brazil, Indiana 47834

Sergeant Michael L. Guinn Clinton Police Department 259 Vine Street Clinton, Indiana 47842

Deputy Allan Barnes Parke County Sheriff Department Parke County Jail Rockville, Indiana 47872

Officer Don Pruner Rockville Police Department South Jefferson Street Rockville, Indiana 47872

Chief Deputy Ray King Sullivan County Sheriff's Office Sullivan County Jail 31 East Washington Sullivan, Indiana 47882

Captain Frank Hoffman Terre Haute Police Department City Hall - 17 Harding Avenue Terre Haute, Indiana 47807

Sergeant Kenneth Waterman Sullivan Police Department Sullivan City Hall Sullivan, Indiana 47882

Chief Deputy Edward Fisher/Deputy Ted G. Melvin Vigo County Sheriff Department 34 Ohio Street Terre Haute, Indiana 47807

Officer James Milton West Terre Haute Police Department 500 National Avenue West Terre Haute, Indiana 47885

CONTINUED 10F2

DISTRICT #33 - BLOOMINGTON

Captain Richard Post Bloomington Police Department 122¹/₂ South Walnut Street Bloomington, Indiana 47401

Chief Donal Kuster Ellettsville Police Department Ellettsville, Indiana 47429

Deputy Jerry L. Sullivan Greene County Sheriff Department Bloomfield, Indiana 47424

Officer Michael R. Poole Jasonville Police Department Jasonville, Indiana 47438

Sheriff Farrell Robbins Lawrence County Sheriff Department Bedford, Indiana 47421

Chief Phil Tincher Mitchell Police Department Mitchell, Indiana 47446

Chief Charles Elkins Oolitic Police Department Oolitic, Indiana 47451

DISTRICT #34 - JASPER

Chief David Blair Cannelton Police Department 451 Webb Street Cannelton, Indiana 47520

Sheriff Estel Eastridge Crawford County Sheriff Department South Court Street English, Indiana 47118

Leroy Musgrave Town Marshall Dale Police Department Dale, Indiana 47523

Sheriff Everett Beasley Daviess County Sheriff 301 East Walnut Street Washington, Indiana 47501

Sheriff Hilary Hochgesang Dubois County Sheriff Department Jasper, Indiana 47546

Assistant Chief Dewey E. Lewis French Lick Police Department French Lick, Indiana 47432

Sergeant Richard Rasche Jasper Police Department Jasper, Indiana 47546

Deputy Terry W. Kepler Knox County Sheriff Department Vincennes, Indiana 47591

Sergeant Joe Gee Loogootee Police Department West Main Street Loogootee, Indiana 47553

Chief Ray Sims Odon Police Department Town Hall Odon, Indiana 47562

Sheriff Clarence Switzer Orange County Sheriff Department Paoli, Indiana 47454

Officer Wendell McFarland Orleans Police Department Orleans, Indiana 47452 Officer James T. Smith Paoli Police Department Paoli, Indiana 47454

Sheriff Cletue Voges Perry County Sheriff Dept. 119 South 7th Street Cannelton, Indiana 47520

Officer William Walker Petersburg Police Department Petersburg, Indiana 47567

Chief Charles Schourds Rockport Police Department Rockport, Indiana 47635

Sheriff William Rininger Spencer County Sheriff Dept. 201 North Main Street Rockport, Indiana 47635

Chief Donald R. Tharp Tell City Police Department City Hall Building Tell City, Indiana 47586

Officer Gary Williams Washington Police Department Washington, Indiana 47501

Officer Clayton R. Main West Baden Police Department Town Office Building West Baden, Indiana 47469

DISTRICT #35 - EVANSVILLE

Lieutenant Donald R. Gore Boonville Police Department Boonville, Indiana 47601

Captain John Conley/George Ballard Gibson County Sheriff Princeton, Indiana 47570

Sergeant Clarence C. Shepard Evansville Police Department Evansville, Indiana 47708

Chief Wilford Clark Mt. Vernon Police Department Mt. Vernon, Indiana 47620

Chief Richard B. Meinert/Officer John R. Davis Newburgh Police Department Newburgh, Indiana 47630

Chief Bob Bigham Oakland City Police Department Oakland City, Indiana 47650

Sheriff William Cox/Chief Deputy Carl Dick Posey County Sheriff Department Mt. Vernon, Indiana 47620

Officer Bob E. Loveless Princeton Police Department Princeton, Indiana 47570

Sergeant Gary Kassel Vanderburgh County Sheriff Department Evansville, Indiana 47708

Sheriff William Goings Warrick County Sheriff Department Boonville, Indiana 47601

DISTRICT #41 - CONNERSVILLE

Officer John Siebert Brookville Police Department 632 Main Brookville, Indiana 47012

Officer Manus Boyer Cambridge City Police Department Cambridge City, Indiana 47327

Chief Tom Williams Centerville Police Department City Building Centerville, Indiana 47330

Assistant Chief Richard C. O'Neal Connersville Police Department 122 West 4th Connersville, Indiana

Sheriff Max Huffman Fayette County Sheriff Department Connersville, Indiana 47331

Sergeant Fred Gabbard Franklin County Sheriff Dept. Brookville, Indiana 47012

Officer Scott L. Higinbotham Hagerstown Police Department Hagerstown, Indiana 47346

Major Allen R. Strange Henry County Sheriff Department New Castle, Indiana 47362

Chief Arnold Butler Knightstown Police Department Knightstown, Indiana 46148

Sergeant Guy F. Shock/Sergeant Steve Sheets Middletown Police Department Middletown, Indiana 47356

Chief Robert P. Dick/Assistant Chief Ray Young New Castle Police Department 227 North Main Street New Castle, Indiana 47362

Chief Charles Chris/Officer Dennis Rice Richmond Police Department Richmond, Indiana 47374

Assistant Chief Ron Cameron Rushville Police Department 136 East 3rd Street Rushville, Indiana 46173

Chief Deputy David E. Clevenger Rush County Sheriff Department 141 East Street Rushville, Indiana 46173

Sheriff George Boggs Union County Sheriff Department Liberty, Indiana 47353

Sheriff John O. Caty Wayne County Sheriff Department Richmond, Indiana 47374

DISTRICT #42 - VERSAILLES

Chief William D. McCartney Aurora Police Department Aurora, Indiana 47001

Chief W. H. Dramann Batesville Police Department Batesville, Indiana 47006

Sheriff James B. Wismann Dearborn County Sheriff Dept. Lawrenceburg, Indiana 47025

Chief Cletus Reynolds Dillsboro Police Department Dillsboro, Indiana 47018

Chief John L. Minger Greendale Police Department Greendale, Indiana 47025

Chief Edward Burton Hanover Police Department Hanover, Indiana 47243

Sheriff A. B. Alexander Jefferson County Sheriff Dept. Madison, Indiana 47250

Chief R. L. Cunningham Lawrenceburg Police Department Lawrenceburg, Indiana 47025

Officer Marvin E. Smith Madison Police Department Madison, Indiana 47250

Chief Dennis Ryker Milan Police Department Milan, Indiana 47031

Sheriff R. Stanley McClain Ripley County Sheriff Department Versailles, Indiana 47042

Chief Richard T. Powell Rising Sun Police Department Rising Sun, Indiana 47040

Sheriff Ralph E. Brown Switzerland County Sheriff Department Vevay, Indiana 47043

Chief Raymond Ottis Vevay Police Department Vevay, Indiana 47043

DISTRICT #43 - Seymour

Deputy Mike Coy/Detective Sergeant Stanley W. Frankie Bartholomew County Sheriff Department Columbus, Indiana 47201

Sergeant Alvin Wolfe Columbus Police Department Columbus, Indiana 47201

Captain Paul Ponsler/Officer Allen Barnett Greensburg Police Department Greensburg, Indiana 47240

Sheriff Larry Snyder Decatur County Sheriff Department Greensburg, Indiana 47240

Sheriff Allen Harbaugh Jackson County Sheriff Department Brownstown, Indiana 47220

Deputy Jerry Shepard Jennings County Sheriff Department Vernon, Indiana 47482

Officer Phil Owens North Vernon Police Department North Vernon, Indiana 47265

Chief Ronald L. Thomas Seymour Police Department Seymour, Indiana 47274

DISTRICT #44 - INDIANAPOLIS

Lieutenant William Bartholomew Beech Grove Police Department Beech Grove, Indiana 46107

Officer Robert Cummings Franklin Police Department Franklin, Indiana 46131

Chief Charles R. Glidewell Greenfield Police Department Greenfield, Indiana 46140

Officer Edwin Stephens Greenwood Police Department Greenwood, Indiana 46142

Sheriff Malcolm Grass Hancock County Sheriff Department Greenfield, Indiana 46140

Johnson County Sheriff Department Deputy Tom Pritchard Franklin, Indiana 46131

Officer Steve Davis Lawrence Police Department Lawrence, Indiana 46226

Corporal James R. Koch Marion County Sheriff Department Indianapolis, Indiana 46206

Officer Robert M. Nolley Shelbyville Police Department Shelbyville, Indiana 46176

Officer Bill Bergen Speedway Police Department Speedway, Indiana 46224

Deputy Rick Isgrigg Shelby County Sheriff's Office Shelbyville, Indiana 46176

DISTRICT #45 - CHARLESTOWN

Sergeant Edward McDonald/Officer Warren E. Steven Charlestown Police Department Charlestown, Indiana 47111

Deputy Leon Witt Floyd County Sheriff Department New Albany, Indiana 47150

Officer Joseph W. Gelbach Jeffersonville Police Department Agency Identifier IN0100300 501 East Court Avenue - City-County Building Jeffersonville, Indiana 47130

Officer Edward M. Davis New Albany Police Department New Albany, Indiana 47150

Officer William L. Jean Salem Police Department Salem, Indiana 47167

Captain Clyde Nichols, Jr. Washington County Police Department 108 South Main Street Salem, Indiana 47167

Sergeant Gary Hall Clarksville Police Department 411 West Harrison Clarksville, Indiana 47130

OFFICE OF THE DIRECTOR

AUG 1 0 1977



UNITED STATES DEPARTMENT OF JUSTICE

FEDERAL BUREAU OF INVESTIGATION

WASHINGTON, D.C. 20535

August 12, 1977

The Honorable Otis R. Bowen Governor of the State of Indiana 206 State House Indianapolis, Indiana 46204

Dear Governor Bowen:

My heartiest congratulations to you on the success to date of the Indiana Crime Prevention Program. The cooperative crime resistance efforts of you, the Indiana State Police, the many local law enforcement agencies partic pating in the program, the FBI, and, most importantly, all Hoosier citizens should be a source of great pride to everyone in the State of Indiana. My associates join me in wishing you continued success in achieving crime reduction through crime resistance.

Sincerely yours,

rence Kellen

Clarence M. Kelley Director





OFFICE OF THE MAYOR

CITY OF CHICAGO

MICHAEL A. BILANDIC MAYOR

PROCLAMATION

WHEREAS, the state of Indiana is observing its first annual Crime Prevention Week September 5 through 11 and mayors throughout Indiana and Illinois are calling attention to this observance; and

WHEREAS, Governor Otis R. Bowen is leading the campaign to heighten public awareness of the citizen's role in crime fighting and crime prevention in order to support law enforcement agencies; and

WHEREAS, the people of Chicago have demonstrated their support for local and state programs engaged in crime prevention and all aspects of law enforcement and criminal justice and seek to add momentum to the campaign in Illinois' sister state:

NOW, THEREFORE, I, Michael A. Bilandic, Mayor of the City of Chicago, do hereby proclaim September 5-11, 1977 to be INDIANA CRIME PREVENTION WEEK and urge all citizens to take cognizance of the special events arranged for this time.

Dated this 2nd day of September, 1977.

Michael A. Bilandic Mayor

 $\{ \}$

	STATE OF INDIANA
	EXECUTIVE DEPARTMENT INDIANAPOLIS
Executive Order	TO ALL TO WHOM THESE PRESENTS MAY COME, GREETING:
WHEREAS,	crime is one of the largest problems facing the citizens of this state and nation, and
WHEREAS,	crime causes much loss of property, personal valuables, personal freedoms, and in many instances, bodily harm, and
WHEREAS,	law enforcement agencies, business owners, private citizens, and particularly homeowners can cooperate in utilizing preventative measures to discourage and diminish crime, and
WHEREAS,	crime prevention has been proven to be a very effective means of reducing the opportunity for crimes to be committed;
NOW, THER	EFORE, I, Otis R. Bowen, Governor of the State of Indiana, do hereby proclaim the week of September 5 - 11, 1977, as
	The First Annual INDIANA CRIME PREVENTION WEEK
10.214	and ask all citizens to aid, assist and do everything possible to discourage and prevent crime, and loss from crime, by taking safety and preventative measures recommended by their police department.
	IN TESTIMONY WHEREOF, I have hereunto set my hand and caused to be affixed the great seal of the State of Indiana, at the Capitol, in the city of Indianapolis, this 15th day of August, 1977.
562	all & and the
	Otis R. Bowen, M.D. Governor of Indiana
مرد د د ر سنگ	Safey A//Conrad . Secretary of State

•

£

OFFICE OF THE GOVERNOR INDIANAPOLIS, INDIANA 45804

OTIS R. HOWEN, M. D. MONERNOR

Dear Citizen,

We have an undeclared war raging right here in our own country. It's a war between you, the law-abiding citizen, and those citizens who choose to break the law. And just like any other way, our personal freedoms are at stake.

In my dual role as Governor, and as a citizen of Indiana, I'm asking you to help our law enforcement officers win the war against crime in Indiana, because YOU CAN BE INDIANA'S NUMBER ONE CRIME FIGHTER.

If we all practice crime prevention, and make a real commitment to aid our law enforcement officers, I guarantee you that we can win the war against crime.

Good luck, and thank you.*

Sincerely,

,40

Otis R. Bowen, M.D. Governor

ORB:s1

*Adapted from page 2 of the Crime Fighter's Kit, a citizens' handbook for Crime Prevention.

INDIANA STATE 0



INDIANAPOLIS 46202

Frank A. Jessup Executive Director Criminal Justice Planning Agency Graphic Arts Building 215-17 N. Senate Avenue Phone 317-633-4773

OTIS R. BOWEN, M. D. GOVERNOR

February 17, 1977

Superintendent John T. Shettle Indiana State Police 301 State Office Building Indianapolis, Indiana 46204

Dear Superintendent Shettle:

I strongly believe that criminal opportunities can be reduced in two ways. Number one, the individual citizens can improve security to protect their own property and person. And second, the level of surveillance by citizens can be increased.

While it is not necessary to dig a moat around one's home or business, certainly the physical environment can be designed or altered -- good security locks added -- so that an individual will not commit a crime because of these added deterrents to crime.

The Indiana Crime Prevention Program is designed to provide participating law enforcement agencies with the necessary training, resources, and support materials to implement local crime prevention programs and to enlist citizen support of these necessary crime curbing activities.

I strongly approve and support this important statewide project to make Indiana a safer place to live and work.

Sincerely yours,

0. SAuf

FRANK A. JESSUP Executive Director

FAJ:jh



NATIONAL CRIME PREVENTION INSTITUTE, School of Police Administration University of Louisville, Shelby Campus Louisville, Kentucky 40222

February 14, 1977

Ken Hollingsworth Crime Prevention Coordinator Indiana Crime Prevention Office Room #705, State Office Building 100 North Senate Avenue Indianapolis, Indiana 46204

Dear Mr. Hollingsworth:

Indiana is one of 17 progressive states which have developed or are developing statewide crime prevention campaigns. Your program is important for Indiana, and it also adds momentum to what will soon become a truly national crime prevention campaign.

NCPI stands ready to assist you in any way possible. Keep up the good work!

Sincerely,

mar braz

B. M. Gray, II Director

BMG/ds



In Reply, Please Refer to File No.

UNITED STATES DEPARTMENT OF JUSTICE

FEDERAL BUREAU OF INVESTIGATION

575 North Pennsylvania Street Post Office Box 1186 Indianaplis, Indiana 46206 February 16, 1977

The Honorable Otis R. Bowen Governor of the State of Indiana Indiana State Capitol Building 206 State House, Indianapolis, Indiana 46204

Dear Governor Bowen:

The Federal Bureau of Investigation is fully committed to the Indiana Crime Prevention Program. We join with law enforcement agencies from throughout Indiana in our mutual endeavor to achieve a significant reduction in crime.

As Director Clarence M. Kelley has said, "Helping citizens to resist crime is not another community relations program. It is, instead, a distinct law enforcement function." I believe we must educate and alert the citizens of Indiana as to how they may reduce their vulnerabilities to the crimes about them. We must work with every community in the State in an effort to prevent Indiana citizens from becoming victims of crime.


I pledge the full support of the Federal Bureau of Investigation in this program. Further, I believe that law enforcement agencies working in cooperation with Indiana citizens will demonstrate that crime can be substantially reduced. We in the FBI welcome the opportunity to work with fellow "Hoosiers" in this vitally important program.

Very truly yours,

O. Franklin house

O. Franklin Lowie Special Agent in Charge

1 CC: Mr. Ken Hollingsworth Coordinator, Indiana Crime Prevention Program



of Chiefs of Police

February 15, 1977

EXECUTIVE COMMITTEE

ROBERT E. WILLIAMS PRESIDENT CHIEF OF POLICE SHELBYVILLE, IND.

JOSEPH KIRKMAN IST VICE-PRES. CHIEF OF POLICE BEDFORD, IND.

-0-

LOUIS BERATIS 2ND VICE-PRES. CHIEF OF POLICE MUNSTER, IND.

GARY DUFF SRD VICE-PRES. CHIEF OF POLICE PLYMOUTH, IND.

PAT ROZZI 4TH VICE-PRES. CHIEF OF POLICE LOGANSPORT, IND.

-o--

GEORGE ZAHORSKY STH VICE-PRES. CHIEF OF POLICE WHITING IND.

SGT. AT ARMS JAMES BROWN CHIEF OF POLICE BREMEN, IND. -0-

SECRETARY CAPT. OF POLICE MUNCIE, IND.

DAVE L. PENNINGTON TREASURER CAPT. OF POLICE ELKHART, IND.

ROBERT COPELAND PAST PRESIDENT CHIEF OF POLICE SPEEDWAY, IND.

DICK HADLEY BUSINESS AGENT INDIANAPOLIS, IND.

Ken Hollingsworth Indiana Crime Prevention Office Room 705 State Office Building 100 N. Senate Avenue Indianapolis, Ind. 46204

Dear Ken,

February 22nd marks the official beginning of the Indiana Crime Prevention Program. It has been a pleasure for myself, and the Indiana Association of Chiefs of Police to be involved with the planning for this much needed program.

The Indiana Association of Chiefs of Police is deeply concerned about crime in Indiana. Each Chief of Police through-out the State is constantly striving to decrease the crime rate in their respective community. The Sheriff Departments, F.B.I., and Indiana State Police are also concerned about their respective counties in the entire state. We are all aware that Crime Prevention is the best method in reducing the crime rate. We're also aware that Crime Prevention cannot be tackled alone by the Law Enforcement Profession. It takes the effort of every law abiding citizen in the State of Indiana to have an effective Crime Prevention Program.

I know that plans for the Indiana Crime Prevention Program include educating the public, and getting the public involved in this most necessary function to prevent I hope that everyone realizes the time, effort, crime. CORDELL H. CAMPBELL and money that have been put in to planning this program.

> I pledge to the Indiana Crime Prevention Program the total support of the Indiana Association of Chiefs of Police towards the effective use of Crime Prevention methods and material through-out the State of Indiana. I know that every Chief of Police through-out the State of Indiana would do everything he can to make this program a success in his respective community.

Sincerely yours, abut E. Willia

Robert E. Williams President



OFFICERS

EVERETT BEASLEY Sheriff, Daviess County President

NORMAN MURNAN Sheriff, Shelby County First Vice President

CHARLES "BUD" MEEKS Sheriff, Allen County Second Vice President

FRANK McDONALD Treasurer

HERBERT BEASLEY Secretary

STAFF

RICHARD A. BERGER Executive Director

ROBERT S. KELLEY Deputy Director

MADELYN A. MEYERS Administrative Assistant INDIANA SHERIFFS' ASSOCIATION 1313 CIRCLE TOWER BUILDING INDIANAPOLIS, INDIANA 46204 (317) 634-2246

22 February 1977

The Indiana Sheriffs' Association wants Hoosiers to feel safe and secure - a sincere sense of safety, not false security. A dedicated partnership between the individual (or business) and his local law enforcement officer can and will benefit both. The law enforcement officer can help teach the citizen to be aware of his crime susceptibility and methods to decrease his vulnerability to crime. Likewise the citizen can sharpen his awareness of details so that he may provide valuable clues to the police in helping to identify criminals. The Association's crime statistics keep us aware that more crime fighting tools are needed. We want Hoosier citizens to become one of In the months to come your Sheriff, City those tools. Police, and State Police will be involved in a new Crime Prevention Program. We are asking all Hoosiers to cooperate in this program for the mutual protection of all.

Richard A. Berger Executive Director

INDIANAPOLIS A.D.I. ASSOCIATION



February 22, 1977

Otis R. Bowen, M.D. Governor of the State of Indiana State Capitol Building Indianapolis, Indiana 46204

P.O. BOX 24032

INDIANAPOLIS, INDIANA 46224

Dear Governor Bowen,

Arby's Roast Beef of Central Indiana was very happy to learn of Indiana's Crime Prevention Program, and we would like to offer our congratulations and enthusiastic support for this very much needed public awareness campaign.

At a recent meeting of the 10 Central Indiana Arby's Roast Beef stores, we voted unanimously to take an active role in this Crime Prevention Program.

We have made preparations to carry out a Crime Prevention campaign in conjunction with Indiana's theme, in the form of Crime Fighter beverage glasses. Arby's will offer a series of six glasses, each bearing a Crime Prevention Tip, and the message, "Indiana's Number One Crime Fighter -You!"

It is in this manner that we hope to contribute strength and momentum to Indiana's Crime Prevention Program, and to further public awareness and support. We're proud to be part of such a program.

Sincerely, lim Gary K. Cummings President



INDIANA STATE CHAMBER OF COMMERCE Inc. Board of Trade Bldg. Indianapolis IN 46204 · (317) 634-6407

February 21, 1977

Sgt. Ken Hollingsworth Crime Prevention Coordinator Indiana State Police 100 North Senate Avenue Indianapolis, Indiana 46204

Dear Sgt. Hollingsworth:

Congratulations to you, the Indiana State Police and Governor Otis Bowen for this new program of crime prevention.

It has been our privilege to work with you in the early stages of this program. We wish you the best of success, and offer our encouragement to the private sector of this state to support this effort to reduce crime.

For several decades the Indiana State Chamber of Commerce has been working to help make Indiana a great state in which to work, live and do business. The reduction of crime certainly is compatible with our mission.

Jordially yours, John Bannets

JVB:1c

The United Voice for Business

Chairman Burr S. Swezey Jr. Chairman Lafayette National Bank Lafayette • Executive Committee Charles A. Barnes Chairman P. R. Mallory & Co. Inc. Indianapolis • Richard B. DeMars President Geupel DeMars Inc. Indianapolis • Harry T. Ice Attorney Ice Miller Donadio & Ryan Indianapolis • Thomas W. Moses Chairman and President Indianapolis Water Company Indianapolis • Eugene F. Ratliff Vice President Finance and Director Eli Lilly and Company Indianapolis • Jack E. ReIch Chairman and President American United Life Insurance Company Indianapolis • Richard B. Stoner Vice Chairman Cummins Engine Company Inc. Columbus • Howard S. Wilcox President Howard S. Wilcox Inc. Indianapolis • William R. Wilson Vice President Steel Manufacturing Inland Steel Company East Chicago •

cooperative EXTENSION SERVICE • STATE OF INDIANA

PURDUE UNIVERSITY and the U. S. DEPARTMENT of AGRICULTURE cooperating West Lafayette, Indiana 47907

Office of the Director • Agricultural Administration Building • (317) 749-2413

February 21, 1977

Honorable Otis R. Bowen Governor of the State of Indiana State Capitol Indianapolis, IN 46204

Dear Governor Bowen:

The Indiana State Cooperative Extension Service and Purdue University welcome this opportunity to support the Indiana Crime Prevention Program. Crime is a social and economic problem which affects all the citizens of Indiana, and we have been working with citizens of several communities on this problem through research and education in our Community Development Program.

We urge the people of Indiana to follow the valuable information and advice to be disseminated by the Indiana State Police and the many participating local law enforcement agencies throughout Indiana. Crime is much more than a "police problem". It touches us, our friends, our neighbors, and our loved ones. We commend the Indiana State Police for the fine effort to make this state a great place to live.


Sincerely,

Dr. H.G. Diesslin Director Cooperative Extension Service

/cs



Bob F. Jasse President Indiana Construction Co., Inc. Fort Wayne W, M. (Bill) Bane **First Vice President** Baystone Construction, Inc. **N'uncle** Dolbert E. Willsey Sacond Vice President Delbert E. Willsey Const. Co., Inc. Indianapolis William D. Shuck Treasurer Tousley-Bixler Const. Co., Inc. Indianapolis Richard B. DeMars National Director Goupel DeMars, Inc. Indianapolis Thomas C. Larson National Director Larson-Danielson Const Co., Inc. LaPorte Willis Repp National Director Ropp & Mundi, Inc Columbus Paul W. Scheele National Director Goupol DeMars, Inc. Indianapolis Wayne L. Campbell Executive Vice President William D. (8111) Mott Executive Assistant BOARD OF DIRECTORS **Balph Bruns** Bruns-Gutzwiller, Inc. Batesville James C. Corn Geupel DeMars, Inc. Indianapolis Thomas Francis CDI, Inc. Terre Haute Richard E. Gardner Calumet Construction Corp. Hammond Gerald A. Hickey The Hickey Company South Bend Thomas Irmscher Irmschor & Sons, Inc Fort Wayne James D, Jackson James S, Jackson Co', Inc. Bluffton Jesse N. Jones, III



K. H. Kettelhut Co., Inc. Lafavette Julian D. V. Pace, III M. J. Schuelz Agency (Assoc.) Indianapolis Robert Taylor Sollill Const Co , Inc South Bend John R, Wolf Wolf Construction Co., Inc. Logansport

Glenroy Construction Co., Inc.

The Associated General Contractors of Indiana, Inc.

151 West Market Street, Suite 602, Phone [317] 639-4194, Indianapolis, Indiana 46204

February 21, 1977

Mr. John P. Shettle Superintendent Indiana State Police State House Indianapolis, Indiana 46204

Dear Mr. Shettle:

The Associated General Contractors of Indiana, Inc., the Construction Industry Advancement Program of Indiana and the construction industry promotional funds listed below, representing all counties in Indiana, are most interested in the Crime Prevention Program. We are extremely pleased that you have received the federal grant to continue your crime prevention efforts in Indiana. We pledge our support to you and your department in this endeavor.

> Associated General Contractors of Indiana, Inc. Construction Industry Advancement Program of Indiana

Central Indiana Construction Advancement Foundation Construction Advancement Foundation of Northwest Indiana Construction Advancement Program of Indianapolis and Central Indiana Lower Ohio Valley Construction Industry Fund Michiana Area Construction Industry Advancement Fund Northeastern Indiana Construction Advancement Foundation

Sincerely,

William D. (Bill) Mott Executive Assistant

WDM: jaw

FarmBureau Insurance

130 EAST WASHINGTON BTREET INDIANAPOLIS, INDIANA 40204

February 18, 1977

The Honorable Otis R. Bowen Governor of the State of Indiana State Capitol Indianapolis, Indiana 46204

My dear Governor:

The Indiana Farm Bureau and the Farm Bureau Insurance Companies have a long history of encouraging and promoting safety and crime prevention programs. With this history, may we offer our congratulations to you and the entire staff involved in the organization and implementation of the Indiana Crime Prevention Program.

The drawing together of approximately 215 participating law enforcement agencies into a common program is certainly indicative of the need for such an effort and shows enthusiastic support for the concepts embodied in this program.

May we pledge our continued help and wish all the participating agencies success.

Sincerely,

Ray Fusøn, Vice President Public Relations Farm Bureau Insurance

Donald E. Henderson Director of Organization Indiana Farm Bureau, Inc.

RF/DEH:rs

THE

INSURANCE INSTITUTE of INDIANA, INC.

701 BOARD OF TRADE BUILDING • INDIANAPOLIS, INDIANA 46204 • (317) 635-2328

February 18, 1977

Mr. John T. Shettle Superintendent Indiana State Police State Office Building Indianapolis, Indiana 46204

Dear Superintendent Shettle:

Our interest in crime prevention keeps us concerned with the Police Department and all of your efforts and achievements in this area. We're extremely pleased that you have received the Federal grant to continue your crime prevention efforts, and we once again pledge our entire support to you and your department.

Very sincerely,

Frank C. Cornelius Executive Assistant

FCC/kb

KIWANIS INTERNATIONAL Indiana District



February 15, 1977

Sergeant Ken Hollingsworth Crime Prevention Coordinator Indiana State Police Room #705 State Office Building Indianapolis, Indiana 46204

Dear Sgt. Hollingsworth:

The Indiana District of Kiwanis International extends its cooperation and support to the Indiana Crime Prevention Program. Basically your Indiana Crime Prevention Program and our Safeguard Against Crime Program parallel each other very closely in that each program recognizes the need and necessity of concerning citizens in every community. The community must be made aware of the crime problems at the local level. If we can involve the community we shall win the fight against crime.


Again we reiterate to you the support and cooperation of Kiwanis clubs throughout the state and again ask for your continued support.

Yours in service,

albert Africa

Velbert Thompson, Jr. Co-Chairman Indiana Major Emphasis

cc: District Governor District Secretary-Treasurer



STATE AFL-CIO

1000 NORTH MADISON AVENUE POST OFFICE BOX No. 385 GREENWOOD, INDIANA 46142 TELEPHONE 317/881-6773

February 21, 1977

Sgt. Kenneth L. Hollingsworth Indiana State Police State Office Building Indianapolis, Indiana 46204

Dear Sgt. Hollingsworth:

The Indiana State AFL-CIO heartily endorses the Indiana State Police Crime Prevention Program.

The State AFL-CIO will assist in implementing

this program in every area.

Sincerely,

WILLIS N. **CAGROV** PRESIDENT

1/1/214

RICHARD A. PLUMB VICE-PRESIDENT AND CHAIRMAN, COMMUNITY SERVICES

WNZ/RAP opeiu #1 afl-cio

ENCLOSURES - 3

VICE.PRESIDENTS

HARRY DOUGHERTY U.S.W A. HENRY J. LOPEZ, U.S.W.A. BOBBY DEMBY, U.S.W.A WILLIAM S. WRIGHT, I.U.E. WESLEY TAYLOR, I.B.E.W. ROBERT BROWN, I.A.M.

ROBERT THORNBERRY, & F.T. LYLE DAUGHERTY, A.L.W. JOSEPH BOLT, A.F.S.C.M.E. GEORGE TICHAC, CARPENTERS E, KENNETH SHARP, C.W.A. K. O. HANES. D.C.A.W. LAVONNE HYATT, U.R.W.

ROBERT HATFIELD, MEATCUTTERS CHARLES MORRIS. LABORERS ROBERT DEMPS. FIREFIGHTERS

EDWARD M. OWEN, G.B.B.A. DOMENIC ALA. A.C.W.A. JAMES L. TAYLOR, UNITED ASS'N. JOSEPH BRADLEY, BOILERMAKERS RUFUS BROOKS, LAUNDRY RICHARD A. PLUMB, BARDERS



WILLIS N. ZAGROVICH, President

MAX F. WRIGHT, Secretary-Treasurer

STATE AFL-CIO

1000 NORTH MADISON AVENUE POST OFFICE BOX No. 385 **GREENWOOD, INDIANA 46142** TELEPHONE 317/881-6773

RESOLUTION

"Crime Prevention Counsellors Project"

- WHEREAS: The AFL-CIO Department of Community Services and the National Council on Crime and Delinquency will conduct a program to reduce crime in ten (10) states, and
- One such state, Indiana, under the auspices of the WHEREAS: Indiana State AFL-CIO, has been chosen to participate, and

WHEREAS:

The goal of said project is to conduct training programs with the Central Labor Councils throughout the state for the purpose of training union 'members on how to become and function as Crime Prevention Counsellors, and

WHEREAS: These individuals will be used by their local unions, the Central Labor Council, and their respective communities to assist in every way possible in a concentrated effort to reduce crime, therefore, be it

That the Indiana State AFL-CIO, in convention, **RESOLVED:** support this project and urge that every Central Labor Council and Community Services Representative throughout the state of Indiana give their support to the Labor Participation Department of the National Council on Crime and Delinquency in its effort to successfully complete this project in the state of Indiana.

ADOPTED: 10th Constitutional Convention Indiana State AFL-CIO June 9 - 11, 1976

VICE-PRESIDENTS

HARRY DOUGHERTY U S.W A. HENRY J. LOPEZ U.S.W.A. BOBBY DEMBY. U.S.W.A WILLIAM S. WRIGHT, LU E. WESLEY TAYLOR, I B.E.W. ROBERT BROWN, I.A.M

ROBERT THORNBERRY, A F.T. LYLE DAUGHERTY, A LW. JOSEPH BOLT, A F.S.C.M.E. GEORGE TICHAC CARPENTERS E. KENNETH SHARP, C.W.A. K O. HANES. O.C.A.W. LAVONNE HYATT, U.R.W.

ROBERT HATFIELD. MEATCUTTERS CHARLES MORRIS, LABORERS ROBERT DEMPS, FIREFIGHTERS

EDWARD M. OWEN, G.B.B.A. DOMENIC ALA. A.C.W.A. JAMES L. TAYLOR, UNITED ASS N. JOSEPH BRADLEY, BOILERMAKERS RUFUS BROOKS, LAUNDRY RICHARD A. PLUMB, BARBERS

STATEMENT BY LEO PERLIS

DIRECTOR

AFL-CIO COMMUNITY SERVICES DEPARTMENT

Crime in our country is increasing--and nobody seems to have all the answers. Some take a hard line and others take a soft line. We take the just The just line is that citizens have a right line. to the security of their persons and property--and that it is the responsibility of government to provide it. The just line is that offenders must not only be punished but given a second chance. Whether or not they get that second chance depends on how they are punished. This is especially true of our We can either make them into hardened vounq. criminals or we can recover them as useful citizens. The choice is ours. The right choice, of course, is not always a prison sentence or reformatory-but psychological counselling, physical treatment and vocational training. The right choice, of course, is to eliminate poverty and racism. The right choice, always, is to try to save them. This is the choice of AFL-CIO Community Services--working together with the National Council on Crime and Delinquency.

STATEMENT BY GEORGE MEANY

PRESIDENT, AFL-CIO

Crime touches every American. Whenever one American is mugged, robbed or murdered, we are all assaulted and diminished both spiritually and economically.

Labor's concern, however, is not only with the innocent victim of crime but also with the criminal himself and with society. Punishment is not enough. Rehabilitation is not enough. We must strive for prevention.

The AFL-CIO, through its community service activities, is helping union members better understand, support and improve our criminal and juvenile justice systems. We all have an important role to play in preventing crime, particularly by helping our young people.

NORMAN P. REEVES President

HOOK DRUGS, INC.

2800 ENTERPRISE STREET • P. O. BOX 26285 • INDIANAPOLIS, INDIANA 46226

February 21, 1977

The Honorable Otis R. Bowen, M.D. Governor of Indiana State Capitol Indianapolis, Indiana

Dear Governor Bowen:

In recognition of the potential significance to the recently innovated state wide anti-crime program, may I hereby assure you of the full support of Hook Drugs, Inc. We offer our assistance in any area where needed.

The scope and effectiveness of this plan could be unlimited and because of the unique distribution of our 224 stores located in 110 Indiana communities, we could offer valuable help in the dissemination of information and involvement of our personnel.

The cooperation of so many citizens' organizations, otficial agencies, business and labor in this comprehensive effort is extremely important and we heartily endorse the plan as it has been proposed. In past years, Hook's has been deeply involved in supportive programs and assistance to law enforcement agencies, which are outlined on the enclosure. We stand willing as responsible corporate citizens and look forward with enthusiasm to our involvement should you deem our participation desirable.

Sincerely yours,

Norman P. Reeves

Norman P. Reeves President

NPR/ts

\$55

SOME PAST HOOK'S INVOLVEMENT IN LAW ENFOR CEMENT

DRUG ABUSE EDUCATION

- 1. Financial sponsorship of training film produced by the Indiana State Police.
- 2. Sponsorship of three separate day long seminars on drug law enforcement attended by a total of over 650 from city, county and state police agencies representing all Hook's store communities.
- Production and donation to those agencies of over 1,000 drug identification boards to which over 150 commonly abused capsules and tablets were actually "bubble" mounted and identified.
- 4. Production and donation of 1,000 similar identification boards utilizing photographs of all drugs to all public and private schools in the state.
- 5. Donated 20 Beckton-Dickinson chemical drug identification kits to the Indianapolis and area police departments.
- 6. Printed and donated 15,000 drug abuse information booklets to the Indianapolis Police Department.
- 7. Conducted over 100 seminars to high school students on the subject of drug abuse at the opening of all new drug stores throughout the state.

OTHER

- 1. Financially sponsored and coordinated statewide anti-shoplifting campaign with Indiana Retail Council.
- Produced one half-hour documentary film for television on subject of juvenile delinquency entitled "Who's to Blame?". Film has been shown through Hook's film library ever since.
- 3. Traditional and unswerving cooperation with all police agencies in prosecuting persons suspected of crimes perpetrated against Hook's. Countless hours of witness time by employees has been paid by Hook's.

