
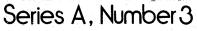
National Institute on Drug Abuse



Overview and Description of the Financial Management Information System (FMIS)







U.S. DEPARTMENT OF HEALTH, EDUCATION, AND WELFARE PUBLIC HEALTH SERVICE Alcohol, Drug Abuse, and Mental Health Administration National Institute on Drug Abuse STATISTICAL SERIES

阎

Series A Number 3

VOVERVIEW AND DESCRIPTION OF THE FINANCIAL MANAGEMENT INFORMATION SYSTEM (FMIS)

NCJRS

FEB 1 3 1980

ACQUISITIONS

U.S. DEPARTMENT OF HEALTH, EDUCATION, AND WELFARE Public Health Service Alcohol, Drug Abuse, and Mental Health Administration

National Institute on Drug Abuse Division of Scientific and Program Information 5600 Fishers Lane Rockville, Maryland 20857

This publication was produced for the Division of Scientific and Program Information, National Institute on Drug Abuse, under Contract No. 271-77-5606

Printed April 1978

CONTENTS

					1					<u>Page</u>
Ind	ex of Exhibits	• • • • •	• • •	•	ر اندو ، اندو ،	• •	• *	• •	• •	iv
I.	Introduction	• • • • •	•	•	ء • •	• ;•	• • '	• •	• •	1
II.	Key Technical	FMIS Feat	ures	•	• •	• •	• •	• •	• •	6
III.	FMIS Modules		• •		• •	• •	•	• •	• •	7
IV.	FMIS Support 1	Documents	• •	•	•	• . • '	• •	• •		17
v.	The Implementa	ation of H	MIS	•	• •	• •		• •	*. • •	18

INDEX OF EXHIBITS

		Page
I.	The Information Dilemma	1
II.	State Level MIS Configuration	2
III.	SSA/Treatment Programs Management Cycle	3
IV.	FMIS Benefits for SSAs	5
v.	Grants/Contracts Identification Module	9
VI.	Expenditure Module	11
VII.	Match Expenditure Optional Reports	12
VIII.	Income Module	14
IX.	Functional Cost Module	16
х.	Implementation Tasks and Timeframe	19

I. INTRODUCTION

The drug abuse industry -- a phrase heard increasingly often but whose implications are little understood. Drug abuse treatment has progressed to a high level of awareness and, although public support appears to be stable and strong, drug abuse no longer reaps the benefits of public hysteria. Drug abuse treatment programs can no longer operate on the adage that some treatment is better than no treatment; that some response to the problem is better than no response. The emphasis in drug abuse treatment is not on growth, but on making the large network of prevention, outreach, treatment, rehabilitation and research programs work efficiently, cooperatively, in a cost effective manner toward realistic treatment and rehabilitation goals.

To meet the challenges, drug abuse treatment programs and the public agencies that fund and oversee their operations must adopt a business-oriented approach to program operations. They must begin to emphasize management techniques such as planning and budgeting, cost accounting, financial management, recordkeeping, and monitoring, to answer a host of daily management questions such as those shown in Exhibit I:

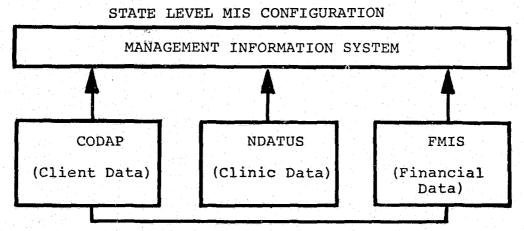
Exhibit I

	FEDERAL GOVERNMENT	STATE SINGLE STATE AGENCIES
•	How much is the total drug abuse funding for a specific state?	 What is the average client cost of operating a project in a specific modality and environment?
•	What are the various sources of funding for a specific state?	 How much is the total funding to a local program from all award sources?
۰.	What are the cummulative expenditures for a particular modality in a given state?	 What is the unit cost per client served in each modality?
	What are the average client costs, client census and program costs by environment and modality for a specific state?	 What is the aggregate (State total) service costs for each environment and modality?
	What are the aggregate unit costs per session of service by modality and environment for a specific state?	 How many clients received services in a specific modality? How much income was realized for a specific program during the current reporting period?
	UMBRELLA/COORDINATING AGENCIES	LOCAL PROGRAMS/CLINICS
•	What were the total expenditures by account category for a particular month?	 How do our costs per client compare with other similar programs, environments, and modalities?
	What were the total expenditures by account category for a particular month? How much aggregate income did the programs receive this month?	 How do our costs per client compare with other similar programs, environments, and modalities? What is the total income from all sources for the current reporting period?
	category for a particular month?	 similar programs, environments, and modalities? What is the total income from all sources for
	category for a particular month? How much aggregate income did the programs receive this month? What is the unit cost per client serviced	 similar programs, environments, and modalities? What is the total income from all sources for the current reporting period? What percentage of budgeted funds for a line
	category for a particular month? How much aggregate income did the programs receive this month? What is the unit cost per client serviced in each modality by program? What are the program service costs by	 similar programs, environments, and modalities? What is the total income from all sources for the current reporting period? What percentage of budgeted funds for a line

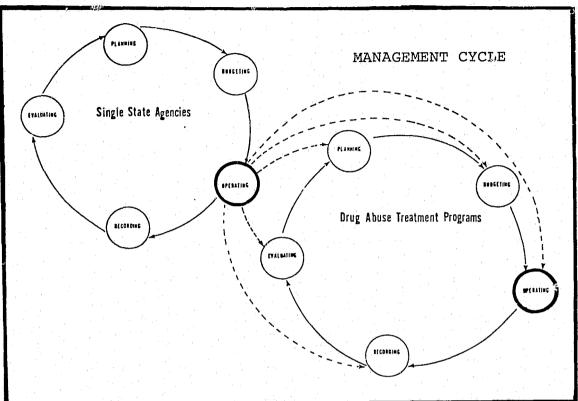
THE INFORMATION DILEMMA

The responsibility for addressing these management information needs is focused sharply on the State and Federal levels, which must coordinate a melange of umbrella agencies and local programs. To assist States in meeting this obligation, the National Institute on Drug Abuse has developed a management information system composed of three major components. The components collect essential management data dealing with all aspects of drug abuse The Client-Oriented Data Acquisition Process (CODAP) treatment. collects data on all clients admitted or discharged from treatment; the National Drug Abuse Treatment Utilization Survey (NDATUS) collects facility information; and the Financial Management Information System (FMIS) collects fiscal data in program types (including treatment, prevention, education, and research programs). CODAP is an ongoing reporting requirement for all federally-supported treatment programs. NDATUS is conducted annually in all treatment programs regardless of funding sources. The third component, FMIS, differs from CODAP and NDATUS. It is designed solely to meet State needs, is optional for States, and is not a reporting requirement for NIDA. Together the three components form the basis for a comprehensive management information system (MIS) at the State level, providing a more extensive information base for planning and monitoring resources. Exhibit II, illustrates the MIS configuration.

Exhibit II



FMIS, the focus of this monograph, was developed as a response to the increasing demand for comprehensive management information. Essentially, FMIS provides financial information which, when interfaced with client and facility data, provides necessary information to make decisions throughout the management cycle. Exhibit III, following this page, illustrates this cycle and the interrelationships between the SSA and the treatment programs.



SSA/TREATMENT PROGRAMS MANAGEMENT CYCLE

<u>Phase I -- Planning</u>: Establishing program goals and objectives and identifying the staff and other resources required to attain them.

<u>Phase II -- Budgeting</u>: Determining the expenses that will be incurred in meeting program goals and objectives and the money that can be earned/procured as a result.

<u>Phase III -- Operating</u>: Providing the service or the product that is described in the goals and objectives.

<u>Phase IV -- Recording</u>: Reviewing the record of program operations to determine if goals and objectives have been met and, in so doing, providing information for subsequent planning phases. The primary purpose of FMIS is to support the capability of the SSAs to effectively manage bloc and discretionary grants and contract funds. The system is designed to support each phase of the management cycle. Specific FMIS functions include:

Management Cycle Phase

•	Planning and Programming	(Phase I)
•	Budgeting	(Phase II)
•	Cost Finding	(Phase V)
•	Program Monitoring and	(Phases III, IV,
e de la composición d La composición de la c	Financial Control, including	and V)
	grants and contract management	

FMIS is a model system that can be adapted to the individual SSAs. FMIS is designed to be (1) relatively simple to install and maintain and (2) modular in design so that individual elements or modules can be implemented according to the desires of the SSAs. This is discussed in greater detail in Part II.

Few State-level agencies have the time or resources to develop a system similar to FMIS. In fact, independent development of such a system by each State would be an arduous and costly process. As FMIS responds to State needs, it is intended to supplement, rather than replace in entirety, existing financial management systems maintained by the SSAs. In addition, FMIS is designed to interface with program-related data systems (i.e., CODAP and NDATUS) to collectively provide the programmatic and financial information required to support Federal and State management.

Examples of potential improvements and benefits of the FMIS system at the SSA level are presented in Exhibit IV. Local programs will also benefit from FMIS in the following manner:

- Local programs will receive feedback in terms of how their costs per client compare with other similar programs, environments, and modalities. Such information can serve as a useful management tool in selfassessment by the programs.
- Documented records on program expenditures and costs can provide justification for budget requests.
 - Information on program unit costs can assist local programs in providing the documentation required for reimbursement by third party payers.
- Information on total income received from third party and other secondary sources can point out potential assistance needs for local programs to take better advantage of available reimbursement mechanisms.

Exhibit IV

FMIS BENEFITS FOR SSAs

IMPROVED GRANTS/CONTRACT MANAGEMENT	IMPROVED FINANCIAL MANAGEMENT OF STATE-FUNDED GRANTS AND CONTRACTS
 Assists in monitoring program performance by com- paring actual activities and expenditures with program plans. 	 Assists in monitoring expenditures against each State supported grant and contract to evaluate program performance.
 Allows SSAs to sort or aggregate grant and contract data in a variety of ways to respond to ad hoc inquiries, such as the total State funding for drug abuse in different geographic regions. Facilitates identification of the flow of funds received at the state level from Federal or State sources through the disbursement of such funds to local programs. 	 Facilitates identification of problem areas, such as very rapid or slow rates of expenditure in individual programs which require immediate attention. Provides information to determine potential unexpende balances to identify future funding needs and support decisions on refunding and reallocation of funds amor individual programs.
ENHANCED UNDERSTANDING AND KNOWLEDGE OF THE UTILIZATION OF VARIOUS FUNDING SOURCES BY LOCAL PROGRAMS	IMPROVED COST-FINDING AND ANALYTICAL SUPPORT
 Allows SSAs to determine the total funding directed to drug abuse and the relative contributions from various sourcesfederal, State, local, private, and third party sources. Allows SSAs to respond to inquiries on total funding for drug abuse in particular cities, counties, or other geographic regions. Assists, in determining future funding needs at the Federal and State levels by identifying the relative level of support by various sources. Provides information to assess the extent to which local programs are taking advantage of available third party reimbursement mechanisms. Provides a comparison of planned and actual income to determine if local programs are complying with their plans for obtaining income from various sources. 	 Allows SSAs to determine cost/modality and cost/servia averages for different environments and modalities. Assists in monitoring actual costs to budgeted costs i such averages are realized. Facilitates identifying regional variations in program costs for use in program planning and budgeting. Assists in identifying potential problem areas in programs where functional costs deviate significantly from such indicators. Assists in determining actual total program costs as supported by all funding sources.

II. KEY TECHNICAL FEATURES

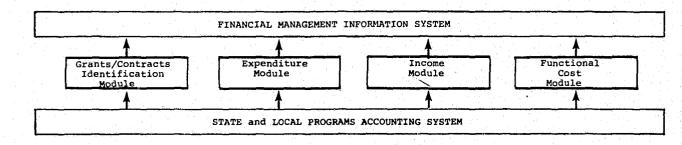
FMIS was developed with the needs of SSA managers and their limited resources in mind, therefore, FMIS was developed as a complete software package, designed to be easy to use and install without sacrificing benefits. Key technical system features include:

- <u>Simple to install and operate</u> -- FMIS is programmed in standard COBOL and requires a minimum of manual intervention in production mode.
- <u>Modular</u> -- All or only individual portions of specified subsystems may be implemented according to the needs of the SSA.
 - <u>Flexible</u> -- Each SSA can, on a one-time basis, supply a few simple coded parameters describing the specific environment and implementation options, and choose from a variety of regular or on demand report options.
- <u>Complete</u> -- FMIS controls accurate and valid reporting, because it applies comprehensive edits to all reported information and automatically produces an audit trail delinguency list.
 - <u>Reliable</u> -- FMIS has been tested both at the Federal level and in several pilot demonstration States, thus documenting that the system is dependable.

En anne

III. FMIS MODULE

FMIS is composed of four processing modules that produce program management reports which provide key financial information to SSA managers. The FMIS modular configuration is presented below:



Reports produced by these modules enable SSAs to answer such diverse questions as:

- What is the authorized funded amount and funding source for each grantee/contractor?
- What are the expenditures to date for each granted contractor?
- What amount of program income is derived from third party reimbursement?
- What are the unit costs for the various treatment modalities?

The balance of this section describes the functional modules. The description includes a short discussion of the key features, capabilities, functions, and data output.

1. GRANTS/CONTRACTS IDENTIFICATION MODULE

- <u>Key Features</u> -- provides a SSA with a grant/contract award information data base
- <u>Capability</u> -- relates the grant/contract award to the original source of funds received by the SSA

<u>Functions</u> -- primarily processes basic reference data regarding the award and identifies funded award amounts by detailed budget account <u>Data Outputs</u> -- lists active grants and contracts and lists program grants by funding source, specific reports:

Report of Active Grants and Contracts
 Grant File Record Listing

ø

Exhibit V presents the coding form and sample output reports.

2. EXPENDITURE MODULE

-

- <u>Key Features</u> -- provides a SSA with information essential for monitoring program budgetary control and funds utilization
- <u>Capability</u> -- reports both detailed and aggregate expenditures
- <u>Functions</u> -- processes all expenditure data and assists in monitoring expenditures to the grant award account, assists in determining potential unexpended balances and identifying funding needs
 - <u>Data Outputs</u> -- lists expenditures by funding source program, and budget account, specific reports:
 - Report of Grantees Requiring Report of Expenditures
 - Expenditures by Award Number and Line Item
 - Expenditures by Program and Line Item
 - Expenditures by Umbrella Agency and Line Item
 - Report of Expenditures by Umbrella Agency
 - Report of Expenditures by Program
 - Report of Expenditures by Funding Source

Exhibit VI presents the reporting form and sample output reports

<u>Options</u> -- SSAs have the option of monitoring match expenditures if required. The FMIS software offers two versions of the expenditures module:


- (1) the "match" version reports expenditure data by funded amount, match requirement, and total expenditures by current period, cumulative to date, and balance remaining by funded amount and match requirement.
- (2) the "non-match" version reports aggregate expenditures without separating funded expenditures and the matching requirement.

 $\{ \}$

Exhibit VII illustrates the two report options.

9

INPUT Expenditure Reporting Form



	cct. ode	Filler	C	urre Exp	ent	Fu ditu	nde	ed b Current Match s II Expenditures			Total Expenditures				
3 8	34	37	38					43	4.4	45				50	
									111						
				1	_		_	Γ	1						
								÷.,	ïi.						
								· .	11						
									Ŵ		_		T	Τ	
	1				1				11				Π		1
				1					11						
	Γ								11	_					
1								-	11						
	-								III.			1		Т	
						1.			1						
						:			111						

PROCESS Expenditure Module

Provides information on reimbursable program expenditures by funding source and budget account.

ANSWERS THE FOLLOWING QUESTIONS:

Report of Expenditures by Funding Source

(1) What is the total authorized state-funding by funding source?

(2) What are the expenditures on a periodic basis for each statefunded grant and contract?

(3) What are the cumulative expenditures on a periodic basis?

(4) What is the balance remaining on a periodic basis?

(5) What is the percentage of expenditures on a periodic basis?

Report of Expenditures by Program

(1) What is the total authorized funding for each funded program?

(2) What is the total amount expended (current, cumulative and balance) for each funded program?

Report of Expenditures by Award Number and Line Item.

(1) What is the source of funding?

(2) What is the amount expended by budget account category (current period, cumulative, and projected percent and balance)?

Report of Expenditures by Umbrella Agency

(1) What is the total dollars authorized for the umbrella agency for the report period?

(2) What are the total expenditures for the current period?

(3) What is the balance remaining for the report period?

(4) What is the percentage of expenditures on a periodic basis?

XX FICA-

XX

XEROX RENT-

TOTALS

OUTPUTS

	11	IT.	
XII			

RUN DATE: XX/XX/XX	REPORT OF EXPEN	EMENT INFORMATIO DITURES BY FUNDING PERIOD ENDING XX/X	G SOURCE		PAGE: XXXXX
SOURCE CODE SOURCE NAME	(1) TOTAL DOLLARS AUTHORIZED	(2) TOTAL CURRENT PERIOD	(3) TOTAL CUMULATIVE TO DATE	(4) REMAINING	(5) PERCENT EXPENDED
1/NID NAT INST DRUG ABUSE-	\$ XX,XXX,XXX	\$ X,XXX,XXX	\$ X,XXX,XXX	\$ XX,XXX,XXX	xxx.x%
2/AAA SINGLE STATE AGENCY- 3/UMB UMBRELLA AGENCY-	\$ XX,XXX,XXX \$ XX,XXX,XXX	\$ X,XXX,XXX \$ X,XXX,XXX	\$ X,XXX,XXX \$ X,XXX,XXX	\$ XX,XXX,XXX \$ XX,XXX,XXX	XXX.X% XXX.X%
4/BLC BLUE CROSS-	\$ XX,XXX,XXX	\$ X,XXX,XXX	\$ X,XXX,XXX	\$ XX,XXX,XXX	XXX.X%
5/AAE TOTAL CLIENT FEES— 6/CDO CASH DONATIONS—	\$ XX,XXX,XXX	\$ X,XXX,XXX	\$ X,XXX,XXX	\$ XX,XXX,XXX	XXX.X%
7/FDS FOOD STAMPS-	\$ XX,XXX,XXX \$ XX,XXX,XXX	\$ X,XXX,XXX \$ X,XXX,XXX	\$ X,XXX,XXX \$ X,XXX,XXX	\$ XX,XXX,XXX \$ XX,XXX,XXX	XXX.X% XXX.X%
STATE TOTAL FOR _(STATE NAME)	\$XXX,XXX,XXX	\$XX,XXX,XXX	\$XX,XXX,XXX	\$XXX,XXX,XXX	XXX.X%
RUN DATE: XX/XX/XX	REPORT OF EX FOR THE F	EMENT INFORMATIO PENDITURES BY PRO PERIOD ENDING XX/X	GRAM		PAGE: XXXXX
PROGRAM NAME	⁽¹⁾ TOTAL DOLLARS AUTHORIZED	TOTAL CURRENT PERIOD	TOTAL CUMULATIVE TO DATE	(2) REMAINING	PERCENT
ASSISTANCE AND INFORMATION ON DRUGS-	\$ XX,XXX,XXX	\$ X,XXX,XXX	\$ X,XXX,XXX	\$ XX,XXX,XXX	XXX.X%
	\$ XX,XXX,XXX	\$ X,XXX,XXX	\$ X,XXX,XXX	\$ XX,XXX,XXX	XXX.X%
REHABILITATION SERVICES INCORPORATED	\$ XX,XXX,XXX \$ XX,XXX,XXX	\$ X,XXX,XXX \$ X,XXX,XXX	\$ X,XXX,XXX \$ X,XXX,XXX	\$ XX,XXX,XXX \$ XX,XXX,XXX	XXX.X% XXX.X%
STATE TOTAL FOR _ (STATE NAME)	\$XXX,XXX,XXX	\$XX,XXX,XXX	\$XX,XXX,XXX	\$XXX,XXX,XXX	XXX.X%
	•				
RUN DATE: XX/XX/XX	EXPENDITURES BY A	EMENT INFORMATIO			PAGE: XXXXX
SOURCE: XXXXXXXXXXXXXXXXXXXXXXXXXXXXXXXXXXXX					
ROGRAM: XXXXXXX REHABILITATION SE	RVICES INCORPORATED				$(1,\ldots,n_{n-1}) \in \mathbb{R}^{n-1}$
		and the second			
TOTALO	-CURRENT EXPENDITU NDED MATCH	TOTAL FUND	UMULATIVE EXPENDITURE	S— — BALANCI TAL FUNDED	E REMAINING- MATCH
	XX,XXX \$ XXX,XXX \$	X,XXX,XXX \$ XXX,	XXX \$ XXX,XXX \$ X,XX XXX \$ XXX,XXX \$ X,XX XXX \$ XXX,XXX \$ X,X	XX,XXX_\$_XXX,XX	X \$ XXX,XXX
XX XEROX RENT- \$ X,XXX,XXX \$ XX	XX,XXX \$ XXX,XXX \$	X,XXX,XXX \$ XXX,	XXX \$ XXX,XXX \$ X,X	xx,xxx \$ xxx,xx	X \$ XXX,XXX
TOTALS \$XX,XXX,XXX \$X,XX	XX,XXX \$X,XXX,XXX \$	XX,XXX,XXX \$X,XXX,	XXX \$X,XXX,XXX \$XX,X	xx,xxx \$x,xxx,xx	X \$X,XXX,XXX
RUN DATE: XX/XX/XX	REPORT OF EXPEND	EMENT INFORMATIO	AAGENCY		PAGE: XXXXX
JMBRELLA AGENCY: XXXXXXXX(NAME)	FUN THE P	ERIOD ENDING XX/X	▲ · · · · · · · · · · · · · · · · · · ·		
	(1)TOTAL DOLLARS	TOTAL CURRENT	(2)TOTAL CUMULATIVE	(3) AMOUNT	(4)PERCENT
ROGRAMS	AUTHORIZED	PERIOD	TO DATE	REMAINING	EXPENDED
SSISTANCE AND INFORMATION ON DRUGS-	\$ XX,XXX,XXX	\$ X,XXX,XXX	\$ X,XXX,XXX	\$ XX,XXX,XXX	XXX.X%
HE CONNECTION— REHABILITATION SERVICES INCORPORATED—	\$ XX,XXX,XXX \$ XX,XXX,XXX	\$ X,XXX,XXX \$ X,XXX,XXX	\$ X,XXX,XXX \$ X,XXX,XXX	\$ XX,XXX,XXX \$ XX,XXX,XXX	XXX.X% XXX.X%
ENTH STREET TREATMENT CENTER-	\$ XX,XXX,XXX	\$ X,XXX,XXX	\$ X,XXX,XXX	\$ XX,XXX,XXX	XXX.X%
OTAL FOR <u>(UMBRELLA AGENCY)</u>	\$XXX,XXX,XXX	\$XX,XXX,XXX	\$XX,XXX,XXX	\$XXX,XXX,XXX	XXX.X%
NBRELLA AGENCY: XXXXXXXX (NAME)					
ROGRAMS	TOTAL DOLLARS AUTHORIZED	TOTAL CURRENT PERIOD	TOTAL CUMULATIVE TO DATE	AMOUNT REMAINING	PERCENT EXPENDED
THE WINDOW-	\$ XX,XXX,XXX	\$ X,XXX,XXX	\$ X,XXX,XXX	\$ XX,XXX,XXX	XXX.X%
TOTAL FOR UMBRELLA AGENCY	\$XXX,XXX,XXX	\$XX,XXX,XXX	\$XX,XXX,XXX	\$XXX,XXX,XXX	XXX.X%
IUN DATE: XX/XX/XX	EXPENDITURES BY UN	EMENT INFORMATIO ABRELLA AGENCY AN NOD ENDING XX/XX			PAGE: XXXXX
JMBRELLA AGENCY: XXXXXXX ASSISTANC	E AND INFORMATION O			CH DOLLARS X,XXX,XXX	TOTAL BUDGET \$XXX,XXX,XXX
			xxxxxx xxxxxx		
			x,xxx,xxx, xxx, xxx,xxx		XX,XXX
FUNDING SOURCES: XXX,XXX,XXX ACCT TOTALS		х,ххх,ххх хх	K,XXX,XXX, XXX,XXX UMULATIVE EXPENDITURE	(,XXX, XXX,X	XX,XXX E REMAINING-

\$XX,XXX,XXX_\$X,XXX,\$XX,\$X,XXX,\$XX,XXX,\$XX,XXX,\$X,XXX,\$X,XXX,\$X,XXX,\$XX,XXX,\$XX,XXX,\$X,XXX,\$X,XXX,\$X,XXX,\$X,XXX,

MATCH EXPENDITURE OPTIONAL REPORTS

RUN DA	TA: XX/XX/XX			ORT OF EXPENDITU	ENT INFORMATION SY RES BY BUDGET ACC DD ENDING XX/XX			PAGE: XXXXX
SOURCE			****					
PROGR/	M: XXXXXXXXXXXXXXX	XXXX						
ACCT NO	ACCOUNT NAME		BUDGET	CURR PERIOD	CUMULA- TIVE	BALANCE	PERCENT EXP	PROJECTED EXP BALANCE
xx	RECORDS CLERK-		\$ X,XXX,XXX	\$ XXX,XXX	\$ XXX,XXX	\$ XXX,XXX	\$ XXX,XXX	\$ XXX,XXX
XX	BOOKKEEPER-		\$ X,XXX,XXX	\$ XXX,XXX	\$ XXX,XXX	\$ XXX,XXX	\$ XXX,XXX	\$ XXX,XXX
XX	FICA-		\$ X,XXX,XXX	\$ XXX,XXX	\$ XXX,XXX	\$ XXX,XXX	\$ XXX,XXX	\$ XXX,XXX
XX	XEROX RENT-		\$ X,XXX,XXX	\$ XXX,XXX	\$ XXX,XXX	\$ XXX,XXX	\$ XXX,XXX	\$ XXX,XXX
	TOTALS		\$XX,XXX,XXX	\$X,XXX,XXX	\$X,XXX,XXX	\$X,XXX,XXX	\$X,XXX,XXX	\$X,XXX,XXX

RUN DATE: XX/XX/XX			URES BY AV		ATION SYSTEM AND LINE ITE /XX	-		P/	AGE: XXXXX
SOURCE: XXXXXXXXXXXXXXXX AWARD NO: XXXXXXXXXXXXXXXX									
PROGRAM: XXXXXXX REH	ABILITATION S	SERVICES INCO	ORPORATED-	_					
ACCT NO ACCOUNT NAME	TOTALS BUDGET	-CURRE	NT EXPENDIT MATCH	TURES TOTAL	-CUMULATI	VE EXPENDI MATCH	TURES	-BALÁNCE F	MATCH
	\$ X XXX XXX	\$ XXX.XXX 4	\$ XXX,XXX	\$ X,XXX,XXX	\$ XXX,XXX \$	XXX,XXX	\$ X,XXX,XXX	\$ XXX,XXX	\$ XXX,XXX
XX RECORDS CLERK-	y njana, ana								
	\$ X,XXX,XXX	\$ XXX,XXX \$	\$ XXX,XXX	\$ X,XXX,XXX	\$ XXX,XXX \$	XXX,XXX	\$ X,XXX,XXX	\$ XXX,XXX	\$ XXX,XXX
XX BOOKKEEPER-				\$ X,XXX,XXX \$ X,XXX,XXX			\$ X,XXX,XXX \$ X,XXX,XXX		
XX BOOKKEEPER	\$	s xxx,xxx s	\$ XXX,XXX	\$ X,XXX,XXX		XXX,XXX	\$ X,XXX,XXX	\$ XXX,XXX	\$ XXX,XXX
XX BOOKKEEPER- XX FICA	\$	s xxx,xxx s	\$ XXX,XXX	\$ X,XXX,XXX	\$ XXX,XXX \$	XXX,XXX	\$ X,XXX,XXX	\$ XXX,XXX	\$ XXX,XXX

3.

<u>Key Features</u> -- provides a SSA with comprehensive information regarding all sources of income received by the local programs within the State, including third party reimbursements, patient fees, and cash donations

<u>Capability</u> -- processing of income data from 1) local programs that receive non-SSA state funds, 2) Statefunded local programs that also receive funds from NIDA, 3) local programs that receive funds only from NIDA, 4) local programs that receive funds from other Federal agencies, and 5) local programs that receive funds from an "umbrella" entity that funds many local programs directly

<u>Functions</u> -- determines the total funding directed to drug abuse and related contributions from various sources, responds to inquiries on total funding in particular geographic locales within a State, assesses the extent to which programs are generating third party reimbursements, and provides a comparison of planned vs. actual income

<u>Data Outputs</u> -- lists program income by source, specific reports:

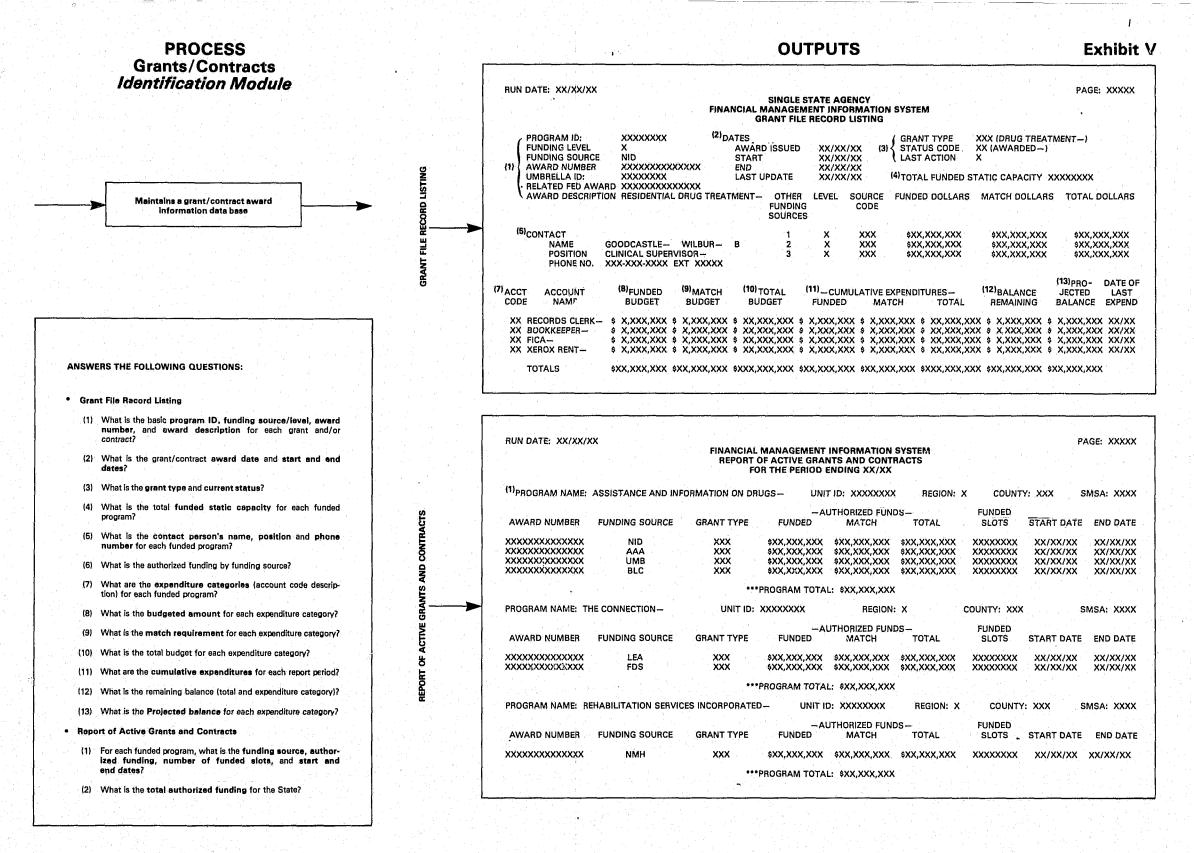
- Report of Programs Requiring Report of Income Sources
- Report on Income Sources by Program
- Report on Income Sources for SSA
 - Report on Income Sources-Grand Total

Exhibit VIII presents the reporting form input and sample output reports.


INPUT

Grant ID Coding Forms

Program Identifier Funding	Award Number	Filler	Award D MM C D	ΥY	Start		мм		YY	Gran Type	Sta	
1 2 3 4 11 12 13 15 16	30	30	11 32 33 +*	35 36	37 38 39 4	41 42		49 48	47 48		91 52 5	<u>"</u>
, Funded Match Dollars Authorized Dollars Authorized	Total Dollars Authorized			· · ·			- -					
									: •.			
Program Identifier	Award Number	6 Filler	Funding Source		ther Fund Funded ars Autho		Do		atch author	ized		
Other Funding Sources 2						TT	T	<u>İ</u> Ţ.	Ĺ			
Funding Funded Mate Source Dollars Authorized Dollars Au 31 32 34 35 62 63						3 .						
	Award		-		Other Fun	ding S	ources	3			1 - P	
Program Identifier Funding Source	Number	s Filer	Funding Source		Funded lars Autho		D(Ma Sollars A	atch uthor	ized		
									Ļ			
Umbrella Identifier Total Funded Static Capacity	Related Federal Grant Number	80										
		1 00	н. 1									
Program Identifier	Award Number	x Filler		· ·	· · ·	Aw	ard De	scripti	on		· <u>·</u> ··································	
						T		Π.	ЦĽ		T	
	Award	Ē			Conta	oct Nar	ne					
Program Identifier	Number	5 Filler	31		·	Last				50		
Contact Name						11.	11	<u> </u>				
First MI								n, 4.4 14 14 17 2				
Program Identifier	Award Number	Filler	en la de br>La de la de			Co	ntact F	Positio	n .	<u> </u>		
		30	"		Ш	TT		П			TT	56
	Award			Сол	tact Phon	e No.						
D D D D D D V V <td>Number</td> <td>5 Filler</td> <td>Area Code</td> <td>Nu</td> <td>imber</td> <td>E)</td> <td>ctensio</td> <td>n 45</td> <td></td> <td></td> <td></td> <td></td>	Number	5 Filler	Area Code	Nu	imber	E)	ctensio	n 45				
							Ш					
Program Identifier Funding V Z Z Source	Award Number	e Filler										
Columns 1-30 (above) Remain Constant and M 당 중 Account Name 파 Budget	a Match To	tal	Page.									e de Seriel Line
O Account Name Image: Control of the second	〒 Budget Bud	get				12.0					f	



INPUTS FMIS Income Reporting Form



Income Module

 Provides	Comprehensive	information d	on all local
program	sources of fund	ing and other	r resources.

ANSWERS THE FOLLOWING QUESTIONS:

- Report of Programs Requiring Report of Income Sources
 (1) What are the total income dollars for the current report
- period? (2) What are the total income dollars for the period not reported?
- (3) What is the date of the last update?

· Report on Income Sources by Program

1 X

- (1) What is the authorized/estimated income by funding source for the report period?
- (2) How much income did the program realize for the current report period and cumulatively?
- (3) What percent of income is realized from each income source?
- (4) What is the unrealized income belance for each source of funds?

· Report on income Sources for Specific State SSA

- (1) What is the authorized/estimated income by funding source in aggregate for the State SSA?
- (2) How much income in aggregate did the programs realize for the current report period and currulatively?
- (3) What percent of income is realized from cash income source?
- (4) What is the unrealized income balance for each source of funds?
- Report on Income Sources Grand Total for a Specified Period
- (1) What is the grand total for income sources for the period?

GRAND TOTAL

OUTPUTS

Exhibit VIII

\$XXX,XXX,XXX

RUN DATE: XX/XX/XX		SINGLE STATE A				PAGE: >
			ORMATION SYSTEM			
		(1) _{TOTA}	L DOLLARS (2)PE	RIOD NOT REPORTE	D ⁽³⁾ DATE	OF LAST UPDAT
JNIT IDENTIFIER: XXXXX		\$XX	,XXX,XXX	XX/XX		XX/XX/XX
XXX HOPE STREET-	FORMATION OF DRUGS-					
INTERFERENCE		-		and see the		
(XXX) XXX-XXXX EXT JNIT IDENTIFIER: XXXXX		6VV	,xxx,xxx	XX/XX		xx/xx/xx
THE CONNECTION-		¥ A A	,,,,,,,,,,,,,,,,,,,,,,,,,,,,,,,,,,,,,,,			
XXXX HOOK STREET- BELLSVILLE	KY XXXXX	a de la companya de la				
RUN DATE: XX/XX/XX	· · · · · · · · · · · · · · · · · · ·	SUBSTANCE ABUSE	SERVICES		······································	PAGE: XXXX
	FINANCIAL	MANAGEMENT IN	ORMATION SYSTEM	1		
	REPORT	ON INCOME SOUR	CES BY PROGRAM			
			INCOME IN DOLLARS			
		(1) AUTHORIZED/	-REAL	IZED-	(3) _{PCT. OF}	(4)UNREALIZE
PROGRAM	NAME UNIT IDENTIFIER	EST. AMOUNT	(2)CUR. PERIOD	(2)CUMULATIVE	TOTAL	BALANCE
REHABILITATION SERVICE	S INCORPORATED - XXXXXXXX					
SRANT AND CONTRACT II FEDERAL SOURCES	NCOME NATL INST MENTAL HLTH	6 YY YVY VVV	6 YY VVV VVV	6 YY VVV VVV	XX.X%	\$ XX,XXX,XX
FEDERAL SUUNCES	TOTAL FEDERAL	\$ XX,XXX,XXX \$ XX,XXX,XXX	\$ XX,XXX,XXX \$ XX,XXX,XXX	\$ XX,XXX,XXX \$ XX,XXX,XXX	XX.X% XX.X%	\$ XX,XXX,XX \$ XX,XXX,XX
STATE SOURCES	SINGLE STATE AGENCY	\$ XX,XXX,XXX	\$ XX,XXX,XXX	\$ XX,XXX,XXX	XX.X%	s xx,xxx,xx
	TOTAL STATE	\$ XX,XXX,XXX	\$ XX,XXX,XXX	\$ XX,XXX,XXX	XX.X%	\$ XX,XXX,XX
LOCAL SOURCES	FOOD STAMPS TOTAL LOCAL	\$ XX,XXX,XXX \$ XX,XXX,XXX	\$ XX,XXX,XXX \$ XX,XXX,XXX	\$ XX,XXX,XXX \$ XX,XXX,XXX	XX.X% XX.X%	\$ XX,XXX,XX \$ XX,XXX,XX
TOTAL GRANT/CONTI		\$XXX,XXX,XXX	\$XXX,XXX,XXX	\$XXX,XXX,XXX	XXX.X%	\$XXX,XXX,XX
RAND TOTAL FOR PERIO	D ENDING XX/XX	\$XXX,XXX,XXX	\$XXX,XXX,XXX	\$XXX,XXX,XXX	XXX.X%	\$XXX,XXX,XX
IUN DATE: XX/XX/XX		SINGLE STATE A	GENCY			PAGE: XXXX
		MANAGEMENT IN	ORMATION SYSTEM	1		THOSE WORK
		OME SOURCES FOR OR THE PERIOD END		AE)		
	· · · · · · · · · · · · · · · · · · ·		INCOME IN DOLLARS	_	4	
		and the second				
		(1)AUTHORIZED	-REAL		(3)PCT. OF	(4) UNREALIZE
INGLE STATE AGENCY		(1)AUTHORIZED EST. AMOUNT	REAL (2) CUR. PERIOD	(2) (2) CUMULATIVE	⁽³⁾ PCT. OF TOTAL	(4)UNREALIZED BALANCE
GRANT AND CONTRACT I		EST. AMOUNT	⁽²⁾ CUR. PERIOD	(2)CUMULATIVE	TOTAL	BALANCE
	NCOME LAW ENFC ASST ADMIN NATL INST DRUG ABUSE				(3) _{PCT. OF} TOTAL XX.X% XX.X%	BALANCE \$ XX,XXX,XX
GRANT AND CONTRACT I	LAW ENFC ASST ADMIN NATL INST DRUG ABUSE NATL INST MENTAL HLT	EST. AMOUNT \$ XX,XXX,XXX \$ XX,XXX,XXX \$ XX,XXX,XXX	(2) CUR. PERIOD * XX,XXX,XXX * XX,XXX,XXX * XX,XXX,XXX	(2) CUMULATIVE \$ XX,XXX,XXX \$ XX,XXX,XXX \$ XX,XXX,XXX	TOTAL XX.X% XX.X% XX.X%	BALANCE \$ XX,XXX,XXX \$ XX,XXX,XXX \$ XX,XXX,XXX
GRANT AND CONTRACT II FEDERAL SOURCES	LAW ENFC ASST ADMIN NATL INST DRUG ABUSE NATL INST MENTAL HLT TOTAL FEDERAL	EST. AMOUNT \$ XX,XXX,XXX \$ XX,XXX,XXX \$ XX,XXX,XXX \$ XX,XXX,XXX \$ XX,XXX,XXX	(2) CUR. PERIOD * XX,XXX,XXX * XX,XXX,XXX * XX,XXX,XXX * XX,XXX,XXX	(2) _{CUMULATIVE} \$ XX,XXX,XXX \$ XX,XXX,XXX \$ XX,XXX,XXX \$ XX,XXX,XXX \$ XX,XXX,XXX	TOTAL XX.X% XX.X% XX.X% XX.X%	BALANCE \$ XX,XXX,XX \$ XX,XXX,XXX \$ XX,XXX,XXX \$ XX,XXX,XXX \$ XX,XXX,XXX
BRANT AND CONTRACT I	LAW ENFC ASST ADMIN NATL INST DRUG ABUSE NATL INST MENTAL HLT TOTAL FEDERAL DEPT OFFENDER REHAB SINGLE STATE AGENCY	EST. AMOUNT \$ XX,XXX,XXX \$ XX,XXX,XXX \$ XX,XXX,XXX \$ XX,XXX,XXX \$ XX,XXX,XXX \$ XX,XXX,XXX	(2) CUR. PERIOD * XX,XXX,XXX * XX,XXX,XXX * XX,XXX,XXX * XX,XXX,XXX * XX,XXX,XXX * XX,XXX,XXX	(2) CUMULATIVE \$ XX, XXX, XXX \$ XX, XXX, XXX \$ XX, XXX, X	TOTAL XX.X% XX.X% XX.X% XX.X% XX.X% XX.X%	BALANCE \$ XX,XXX,XXX \$ XX,XXX,XXX \$ XX,XXX,XXX \$ XX,XXX,XXX \$ XX,XXX,XXX
GRANT AND CONTRACT II FEDERAL SOURCES	LAW ENFC ASST ADMIN NATL INST DRUG ABUSE NATL INST MENTAL HLT TOTAL FEDERAL DEPT OFFENDER REHAB SINGLE STATE AGENCY TOTAL STATE	EST. AMOUNT \$ XX, XXX, XXX \$ XX, XXX, XXX	(2) CUR. PERIOD * XX,XXX,XXX * XX,XXX,XXX * XX,XXX,XXX * XX,XXX,XXX * XX,XXX,XXX * XX,XXX,XXX * XX,XXX,XXX * XX,XXX,XXX	(2) CUMULATIVE \$ XX, XXX, XXX \$ XX, XXX, XXX \$ XX, XXX, X	TOTAL XX.X% XX.X% XX.X% XX.X% XX.X% XX.X% XX.X%	BALANCE \$ XX,XXX,XXX \$ XX,XXX,XXX \$ XX,XXX,XXX \$ XX,XXX,XXX \$ XX,XXX,XXX \$ XX,XXX,XXX \$ XX,XXX,XXX
GRANT AND CONTRACT II FEDERAL SOURCES	LAW ENFC ASST ADMIN NATL INST DRUG ABUSE NATL INST MENTAL HLT TOTAL FEDERAL DEPT OFFENDER REHAB SINGLE STATE AGENCY TOTAL STATE CASH DONATIONS	EST. AMOUNT \$ XX,XXX,XXX \$ XX,XXX,XXX \$ XX,XXX,XXX \$ XX,XXX,XXX \$ XX,XXX,XXX \$ XX,XXX,XXX \$ XX,XXX,XXX \$ XX,XXX,XXX	(2) CUR. PERIOD * XX,XXX,XXX * XX,XXX,XXX * XX,XXX,XXX * XX,XXX,XXX * XX,XXX,XXX * XX,XXX,XXX * XX,XXX,XXX * XX,XXX,XXX	(2) CUMULATIVE \$ XX, XXX, XXX \$ XX, XXX, XXX \$ XX, XXX, X	TOTAL XX.X% XX.X% XX.X% XX.X% XX.X% XX.X% XX.X% XX.X%	BALANCE \$ XX,XXX,XXX \$ XX,XXX,XXX \$ XX,XXX,XXX \$ XX,XXX,XXX \$ XX,XXX,XXX \$ XX,XXX,XXX \$ XX,XXX,XXX \$ XX,XXX,XXX
BRANT AND CONTRACT II FEDERAL SOURCES	LAW ENFC ASST ADMIN NATL INST DRUG ABUSE NATL INST MENTAL HLT TOTAL FEDERAL DEPT OFFENDER REHAB SINGLE STATE AGENCY TOTAL STATE	EST. AMOUNT \$ XX, XXX, XXX \$ XX, XXX, XXX	(2) CUR. PERIOD * XX,XXX,XXX * XX,XXX,XXX * XX,XXX,XXX * XX,XXX,XXX * XX,XXX,XXX * XX,XXX,XXX * XX,XXX,XXX * XX,XXX,XXX	(2) CUMULATIVE \$ XX, XXX, XXX \$ XX, XXX, XXX \$ XX, XXX, X	TOTAL XX.X% XX.X% XX.X% XX.X% XX.X% XX.X% XX.X%	BALANCE \$ XX,XXX,XX \$ XX,XXX,XX \$ XX,XXX,XX \$ XX,XXX,XX \$ XX,XXX,XX \$ XX,XXX,XX \$ XX,XXX,XX \$ XX,XXX,XX \$ XX,XXX,XX \$ XX,XXX,XX
SRANT AND CONTRACT II FEDERAL SOURCES	LAW ENFC ASST ADMIN NATL INST DRUG ABUSE NATL INST MENTAL HLT TOTAL FEDERAL DEPT OFFENDER REHAB SINGLE STATE AGENCY TOTAL STATE CASH DONATIONS FOOD STAMPS TOTAL LOCAL	EST. AMOUNT \$ XX,XXX,XXX \$ XX,XXX,XXX \$ XX,XXX,XXX \$ XX,XXX,XXX \$ XX,XXX,XXX \$ XX,XXX,XXX \$ XX,XXX,XXX \$ XX,XXX,XXX \$ XX,XXX,XXX	(2) CUR. PERIOD \$ XX, XXX, XXX \$ XX, XXX, XXX	(2) CUMULATIVE \$ XX, XXX, XXX \$ XX, XXX, XXX \$ XX, XXX, X	TOTAL XX.X% XX.X% XX.X% XX.X% XX.X% XX.X% XX.X% XX.X% XX.X% XX.X% XX.X%	BALANCE \$ XX,XXX,XXX \$ XX,XXX,XXX \$ XX,XXX,XXX \$ XX,XXX,XXX \$ XX,XXX,XXX \$ XX,XXX,XXX \$ XX,XXX,XXX \$ XX,XXX,XXX \$ XX,XXX,XXX \$ XX,XXX,XXX
BRANT AND CONTRACT II FEDERAL SOURCES STATE SOURCES LOCAL SOURCES TOTAL GRANT/CONTI	LAW ENFC ASST ADMIN NATL INST DRUG ABUSE NATL INST MENTAL HLT TOTAL FEDERAL DEPT OFFENDER REHAB SINGLE STATE AGENCY TOTAL STATE CASH DONATIONS FOOD STAMPS TOTAL LOCAL	EST. AMOUNT \$ XX,XXX,XXX \$ XX,XXX,XXX	(2) CUR. PERIOD * XX,XXX,XXX * XX,XXX,XXX * XX,XXX,XXX * XX,XXX,XXX * XX,XXX,XXX * XX,XXX,XXX * XX,XXX,XXX * XX,XXX,XXX * XX,XXX,XXX * XX,XXX,XXX	(2) CUMULATIVE \$ XX, XXX, XXX \$ XX, XXX, XXX \$ XX, XXX, X	TOTAL XX.X% XX.X% XX.X% XX.X% XX.X% XX.X% XX.X% XX.X% XX.X% XX.X%	BALANCE \$ XX,XXX,XXX \$ XX,XXX,XXX \$ XX,XXX,XXX \$ XX,XXX,XXX \$ XX,XXX,XXX \$ XX,XXX,XXX \$ XX,XXX,XXX \$ XX,XXX,XXX \$ XX,XXX,XXX \$ XX,XXX,XXX
GRANT AND CONTRACT II FEDERAL SOURCES STATE SOURCES LOCAL SOURCES TOTAL GRANT/CONTI GRAND TOTAL FOR (S1	LAW ENFC ASST ADMIN NATL INST DRUG ABUSE NATL INST MENTAL HLT TOTAL FEDERAL DEPT OFFENDER REHAB SINGLE STATE AGENCY TOTAL STATE CASH DONATIONS FOOD STAMPS TOTAL LOCAL RACT INCOME [ATE NAME]	EST. AMOUNT \$ XX,XXX,XXX \$ XX,XXX,XXX	(2) CUR. PERIOD \$ XX,XXX,XXX \$ XXX,XXX,XXX \$ XXX,XXX,XXX \$ XXX,XXX,XXX \$ XXX,XXX,XXX \$ XXX,XXX,XXX \$ XXX,XXX,XXX \$ XXX,XXX,XXX \$ XXX,XXX,XXX \$ XXX,XXX,XXX	(2) CUMULATIVE \$ XX, XXX, XXX \$ XX, XXX, XXX \$ XX, XXX, X	TOTAL XX.X% XX.X% XX.X% XX.X% XX.X% XX.X% XX.X% XX.X% XX.X% XX.X% XX.X%	\$ XX,XXX,XX
GRANT AND CONTRACT II FEDERAL SOURCES STATE SOURCES LOCAL SOURCES TOTAL GRANT/CONTI GRAND TOTAL FOR (S1	LAW ENFC ASST ADMIN NATL INST DRUG ABUSE NATL INST MENTAL HLT TOTAL FEDERAL DEPT OFFENDER REHAB SINGLE STATE AGENCY TOTAL STATE CASH DONATIONS FOOD STAMPS TOTAL LOCAL RACT INCOME FATE NAME)	EST. AMOUNT \$ XX,XXX,XXX \$ XX,XXX,XXX	(2) CUR. PERIOD \$ XX,XXX,XXX \$ XX,XXX,XXX	(2) CUMULATIVE \$ XX, XXX, XXX \$ XX, XXX, XXX \$ XX, XXX, X	TOTAL XX.X% XX.X% XX.X% XX.X% XX.X% XX.X% XX.X% XX.X% XX.X% XX.X% XX.X%	BALANCE \$ XX,XXX,XXX \$ XX,XXX,XXX
SRANT AND CONTRACT II FEDERAL SOURCES STATE SOURCES LOCAL SOURCES TOTAL GRANT/CONTI SRAND TOTAL FOR (S1	LAW ENFC ASST ADMIN NATL INST DRUG ABUSE NATL INST MENTAL HLT TOTAL FEDERAL DEPT OFFENDER REHAB SINGLE STATE AGENCY TOTAL STATE CASH DONATIONS FOOD STAMPS TOTAL LOCAL RACT INCOME FATE NAME)	EST. AMOUNT \$ XX,XXX,XXX \$ XX,XXX,XXX	(2) CUR. PERIOD \$ XX,XXX,XXX \$ XXX,XXX,XXX \$ XXX,XXX,XXX	(2) CUMULATIVE \$ XX, XXX, XXX \$ XX, XXX, XXX \$ XX, XXX, X	TOTAL XX.X% XX.X% XX.X% XX.X% XX.X% XX.X% XX.X% XX.X% XX.X% XX.X% XX.X%	BALANCE \$ XX,XXX,XX \$ XX,XX,XX \$ XX,XX,XX \$ XX,XX,XX \$ XX,XX,XX \$ XX,XX,XX \$ XX,XX,XX \$ XX,XX,XX \$ XX,XXX,XX \$ XX,XXX,XXX \$ XX,XXX,XXX \$ XX,XXX,XXX \$ XX,XXX,XXX \$ XX,XXX,XXX \$ XX,XXX,XXX
GRANT AND CONTRACT II FEDERAL SOURCES STATE SOURCES LOCAL SOURCES TOTAL GRANT/CONTI GRAND TOTAL FOR (S1	LAW ENFC ASST ADMIN NATL INST DRUG ABUSE NATL INST MENTAL HLT TOTAL FEDERAL DEPT OFFENDER REHAB SINGLE STATE AGENCY TOTAL STATE CASH DONATIONS FOOD STAMPS TOTAL LOCAL RACT INCOME FATE NAME)	EST. AMOUNT \$ XX,XXX,XXX \$ XX,XXX,XXX	(2) CUR. PERIOD \$ XX,XXX,XXX \$ XXX,XXX,XXX \$ XXX,XXX,XXX	(2) CUMULATIVE \$ XX, XXX, XXX \$ XX, XXX, XXX \$ XX, XXX, X	TOTAL XX.X% XX.X% XX.X% XX.X% XX.X% XX.X% XX.X% XX.X% XX.X% XX.X% XX.X%	BALANCE \$ XX,XXX,XX \$ XX,XX,XX \$ XX,XX,XX \$ XX,XX,XX \$ XX,XX,XX \$ XX,XX,XX \$ XX,XX,XX \$ XX,XX,XX \$ XX,XXX,XX \$ XX,XXX,XXX \$ XX,XXX,XXX \$ XX,XXX,XXX \$ XX,XXX,XXX \$ XX,XXX,XXX \$ XX,XXX,XXX
SRANT AND CONTRACT II FEDERAL SOURCES STATE SOURCES LOCAL SOURCES TOTAL GRANT/CONTI SRAND TOTAL FOR (SI RUN DATE: XX/XX/XX	LAW ENFC ASST ADMIN NATL INST DRUG ABUSE NATL INST MENTAL HLT TOTAL FEDERAL DEPT OFFENDER REHAB SINGLE STATE AGENCY TOTAL STATE CASH DONATIONS FOOD STAMPS TOTAL LOCAL RACT INCOME FATE NAME)	EST. AMOUNT \$ XX,XXX,XXX \$ XX,XX,XXX \$ XX,XX,XXXX \$ XX,XXX,XXX \$ XX,XX,XXXX \$ XX,XXX,XXX \$ XX,XXX,XXX \$ XX,XXX,XXXX \$ XX,XXX,XXXXX,XXXX \$ XX,XX,XXXX \$ XX,XX,XXXX XXX \$ XX,XXX,XXXXX	(2) CUR. PERIOD \$ XX,XXX,XXX \$ XX,XXX,XXX	(2) CUMULATIVE \$ XX, XXX, XXX \$ XX, XXX, XXX \$ XX, XXX, X	TOTAL XX.X% XX.X% XX.X% XX.X% XX.X% XX.X% XX.X% XX.X% XX.X% XX.X% XX.X% XX.X%	BALANCE \$ XX,XXX,XX \$ XX,XXX,XXX \$ XX,XXX,XX \$ XX,XXX,XX \$ XX,XXX,XX \$ XX,XXX,XXX \$ XX,XXX,XXX
SRANT AND CONTRACT II FEDERAL SOURCES STATE SOURCES LOCAL SOURCES TOTAL GRANT/CONTI SRAND TOTAL FOR (SI SUN DATE: XX/XX/XX	LAW ENFC ASST ADMIN NATL INST DRUG ABUSE NATL INST MENTAL HLT TOTAL FEDERAL DEPT OFFENDER REHAB SINGLE STATE AGENCY TOTAL STATE CASH DONATIONS FOOD STAMPS TOTAL LOCAL RACT INCOME FATE NAME) SFIN REPORT FO	EST. AMOUNT \$ XX,XXX,XXX \$ XX,XXX,XXX	(2) CUR. PERIOD \$ XX, XXX, XXX \$ XX, XXX, XXX	(2) CUMULATIVE \$ XX, XXX, XXX \$ XX, XXX, XXX \$ XX, XXX, X	TOTAL XX.X% XX.X% XX.X% XX.X% XX.X% XX.X% XX.X% XX.X% XXX.% XXX.X%	BALANCE \$ XX,XXX,XX \$ XX,XXX,XXX \$ XX,XXX,XXX \$ XX,XXX,XXX
STANT AND CONTRACT II FEDERAL SOURCES STATE SOURCES LOCAL SOURCES TOTAL GRANT/CONTI SRAND TOTAL FOR (SI RUN DATE: XX/XX/XX	LAW ENFC ASST ADMIN NATL INST DRUG ABUSE NATL INST MENTAL HLT TOTAL FEDERAL DEPT OFFENDER REHAB SINGLE STATE AGENCY TOTAL STATE CASH DONATIONS FOOD STAMPS TOTAL LOCAL RACT INCOME FATE NAME) SFIN REPORT FO	EST. AMOUNT \$ XX,XXX,XXX \$ XX,XX,XXX \$ XX,XX,XXXX \$ XX,XXX,XXX \$ XX,XX,XXXX \$ XX,XXX,XXX \$ XX,XXX,XXX \$ XX,XXX,XXXX \$ XX,XXX,XXXXX,XXXX \$ XX,XX,XXXX \$ XX,XX,XXXX XXX \$ XX,XXX,XXXXX	(2) CUR. PERIOD \$ XX,XXX,XXX \$ XX,XXX,XXX	(2) CUMULATIVE \$ XX, XXX, XXX \$ XX, XXX, XXX \$ XX, XXX, X	TOTAL XX.X% XX.X% XX.X% XX.X% XX.X% XX.X% XX.X% XX.X% XX.X% XX.X% XX.X% XX.X%	BALANCE \$ XX,XXX,XX \$ XXX,XXX,XX
SRANT AND CONTRACT I FEDERAL SOURCES STATE SOURCES LOCAL SOURCES TOTAL GRANT/CONTI SRAND TOTAL FOR (ST RUN DATE: XX/XX/XX SINGLE STATE AGENCY SRANT AND CONTRACT II	LAW ENFC ASST ADMIN NATL INST DRUG ABUSE NATL INST MENTAL HLT TOTAL FEDERAL DEPT OFFENDER REHAB SINGLE STATE AGENCY TOTAL STATE CASH DONATIONS FOOD STAMPS TOTAL LOCAL RACT INCOME FATE NAME) SFIN REPORT FO NCOME LAW ENFC ASST ADMIN NATL INST DRUG ABUSE	EST. AMOUNT \$ XX, XXX, XXX \$ XX, XXX, XXX	(2) CUR. PERIOD \$ XX, XXX, XXX \$ XX, XXX, XXX	(2) CUMULATIVE \$ XX, XXX, XXX \$ XX, XXX, XXX \$ XX, XXX, X	TOTAL XX.X% XX.X% XX.X% XX.X% XX.X% XX.X% XX.X% XX.X% XX.X% XX.X% PC OF TOTAL 2X.X% XX.X%	BALANCE \$ XX,XXX,XX PAGE: \$ XX,XXX,XX \$ \$ XX,XXX,XX \$ \$ XX,XXX,XX
GRANT AND CONTRACT I FEDERAL SOURCES STATE SOURCES LOCAL SOURCES TOTAL GRANT/CONTI GRAND TOTAL FOR (ST RUN DATE: XX/XX/XX SINGLE STATE AGENCY GRANT AND CONTRACT II	LAW ENFC ASST ADMIN NATL INST DRUG ABUSE NATL INST MENTAL HLT TOTAL FEDERAL DEPT OFFENDER REHAB SINGLE STATE AGENCY TOTAL STATE CASH DONATIONS FOOD STAMPS TOTAL LOCAL RACT INCOME FATE NAME) S FIN REPORT FOO NCOME LAW ENFC ASST ADMIN	EST. AMOUNT \$ XX, XXX, XXX \$ XX, XXX, XXX	(2) CUR. PERIOD \$ XX, XXX, XXX \$ XX, XXX, XXX	(2) CUMULATIVE \$ XX, XXX, XXX \$ XX, XXX, XXX \$ XX, XXX, X	TOTAL XX.X% XX.X% XX.X% XX.X% XX.X% XX.X% XX.X% XX.X% XXX.X% XXX.X% PC OF TOTAL 2X.X%	BALANCE \$ XX,XXX,XX
GRANT AND CONTRACT I FEDERAL SOURCES STATE SOURCES LOCAL SOURCES TOTAL GRANT/CONTI GRAND TOTAL FOR (ST RUN DATE: XX/XX/XX SINGLE STATE AGENCY GRANT AND CONTRACT II	LAW ENFC ASST ADMIN NATL INST DRUG ABUSE NATL INST MENTAL HLT TOTAL FEDERAL DEPT OFFENDER REHAB SINGLE STATE AGENCY TOTAL STATE CASH DONATIONS FOOD STAMPS TOTAL LOCAL RACT INCOME FATE NAME) SFIN REPORT FO NCOME LAW ENFC ASST ADMIN NATL INST DRUG ABUSE NATL INST MENTAL HLT	EST. AMOUNT \$ XX,XXX,XXX \$ XX,XXX,XXX	(2) CUR. PERIOD \$ XX, XXX, XXX \$ XX, XXX, XXX	(2) CUMULATIVE \$ XX, XXX, XXX \$ XX, XXX, XXX \$ XX, XXX, X	TOTAL XX.X% XX.X% XX.X% XX.X% XX.X% XX.X% XX.X% XX.X% XX.X% XX.X% XX.X% XX.X% XX.X% XX.X% XX.X%	BALANCE \$ XX,XXX,XXX
GRANT AND CONTRACT II FEDERAL SOURCES STATE SOURCES LOCAL SOURCES TOTAL GRANT/CONTI GRAND TOTAL FOR (ST RUN DATE: XX/XX/XX SINGLE STATE AGENCY GRANT AND CONTRACT II FEDERAL SOURCES	LAW ENFC ASST ADMIN NATL INST DRUG ABUSE NATL INST MENTAL HLT TOTAL FEDERAL DEPT OFFENDER REHAB SINGLE STATE AGENCY TOTAL STATE CASH DONATIONS FOOD STAMPS TOTAL LOCAL RACT INCOME FATE NAME) SFIN REPORT FO NCOME LAW ENFC ASST ADMIN NATL INST DRUG ABUSE NATL INST DRUG ABUSE NATL INST MENTAL HLT TOTAL FEDERAL DEPT OFFENDER REHAB SUBSTANCE ABUSE SERV	EST. AMOUNT \$ XX, XXX, XXX \$ XX, XXX, XXX	(2) CUR. PERIOD \$ XX, XXX, XXX \$ XX, XXX, XXX	(2) CUMULATIVE \$ XX, XXX, XXX \$ XX, XXX, XXX \$ XX, XXX, X	TOTAL XX.X% XX.X% XX.X% XX.X% XX.X% XX.X% XX.X% XX.X% XXX.% XXX.% XXX.% XXX.% XXX.% XX.X%	BALANCE \$ XX,XXX,XX \$ XX,XXX,XX \$ XX,XXX,XX \$ XX,XXX,XX \$ XX,XXX,XX \$ XX,XXX,XX \$ XX,XXX,XX \$ XX,XXX,XX \$ XX,XXX,XX PAGE: XXXX \$ XX,XXX,XX \$ XX,XXX,XX
GRANT AND CONTRACT II FEDERAL SOURCES STATE SOURCES LOCAL SOURCES TOTAL GRANT/CONTI GRAND TOTAL FOR (ST RUN DATE: XX/XX/XX SINGLE STATE AGENCY GRANT AND CONTRACT II FEDERAL SOURCES	LAW ENFC ASST ADMIN NATL INST DRUG ABUSE NATL INST MENTAL HLT TOTAL FEDERAL DEPT OFFENDER REHAB SINGLE STATE AGENCY TOTAL STATE CASH DONATIONS FOOD STAMPS TOTAL LOCAL RACT INCOME FATE NAME) S FIN REPORT FO NCOME LAW ENFC ASST ADMIN NATL INST DRUG ABUSE NATL INST DRUG ABUSE NATL INST MENTAL HLT TOTAL FEDERAL DEPT OFFENDER REHAB SUBSTANCE ABUSE SERV TOTAL STATE	EST. AMOUNT \$ XX, XXX, XXX \$ XX, XXX, XXX	(2) CUR. PERIOD \$ XX, XXX, XXX \$ XX, XXX, XXX	(2) CUMULATIVE \$ XX, XXX, XXX \$ XX, XXX, XXX \$ XX, XXX, X	TOTAL XX.X% XX.X% XX.X% XX.X% XX.X% XX.X% XX.X% XX.X% XXX.X% XXX.X% XXX.X% XXX.X% XXX.X% XX.X%	BALANCE \$ XX,XXX,XX PAGE: \$ XX,XXX,XX
STATE SOURCES LOCAL SOURCES TOTAL GRANT/CONTI GRAND TOTAL FOR (ST RUN DATE: XX/XX/XX SINGLE STATE AGENCY GRANT AND CONTRACT II FEDERAL SOURCES	LAW ENFC ASST ADMIN NATL INST DRUG ABUSE NATL INST MENTAL HLT TOTAL FEDERAL DEPT OFFENDER REHAB SINGLE STATE AGENCY TOTAL STATE CASH DONATIONS FOOD STAMPS TOTAL LOCAL RACT INCOME FATE NAME) SFIN REPORT FO NCOME LAW ENFC ASST ADMIN NATL INST DRUG ABUSE NATL INST DRUG ABUSE NATL INST MENTAL HLT TOTAL FEDERAL DEPT OFFENDER REHAB SUBSTANCE ABUSE SERV	EST. AMOUNT \$ XX, XXX, XXX \$ XX, XXX, XXX	(2) CUR. PERIOD \$ XX, XXX, XXX \$ XX, XXX, XXX	(2) CUMULATIVE \$ XX, XXX, XXX \$ XX, XXX, XXX \$ XX, XXX, X	TOTAL XX.X% XX.X% XX.X% XX.X% XX.X% XX.X% XX.X% XX.X% XXX.% XXX.% XXX.% XXX.% XXX.% XX.X%	BALANCE \$ XX,XXX,XXX \$ XX,XXX,XXX \$ XX,XXX,XXX \$ XX,XXX,XXX \$ XX,XXX,XXX \$ XX,XXX,XXX \$ XX,XXX,XXX \$ XX,XXX,XXX \$ XX,XXX,XXX PAGE: XXXXX \$ XX,XXX,XXX \$ XX,XXX,XXX

\$XXX,XXX,XXX

\$XXX,XXX,XXX

\$XXX,XXX,XXX XXX.X%

4. FUNCTIONAL COST MODULE

1

<u>Key Features</u> -- provides functional cost information on total and unit costs per client for various environment, modality, and service categories

<u>Capability</u> -- establishes cost/modality and cost/ service for different environments and modalities, monitors actual cost to budgeted costs, identifies regional variations in program costs, and identifies functional cost deviations

<u>Functions</u> -- determines the cost of treatment projects for various services, modalities, and environments

<u>Data Outputs</u> -- lists program costs by environments and modality, lists service costs by environment and modality and lists program unit service costs


Report of Programs Requiring Report of Costs Report of Program Environment and Modality Costs-Program

Report on Program Unit Service Costs-Program Report of Program Environment and Modality Costs-State

Report on Program Service Costs by Environment and Modality-State

Exhibit IX presents input form and sample output reports.

Complete system documentation is available from NIDA covering such areas as installation, maintenance and operation of the system.



2 8 Diagnostic Interviews

2 8 Individual Counseling

2 8 Family Counseling

2 8 Vocational Training

2 8 Vocational Counseling

2 8 Vocational Job Placement

2 8 Post Treatment Follow-up

2 8 Medical Exams

2 8 Medical Visits

2 2

2 - 8

2 8 Other

2 8 Total

2 8 Group Counseling

Α

В

С

D

E

F

G

н

1

J

Т

U

V

Columns

4-15

(above)

Should

Be

Punched

in This

Space

on Each

Card

(3) What	is the	cost per	client?

(4) What is the number of sessions per service category?

(5) What is the cost per session?

- Report of Program Unit Service Costs State Totals
- (1) What are the aggregate (State total) service costs?

(2) What is the aggregate number of clients receiving service, number of sessions, and the average cost per client and session?

OUTPUTS

 \mathcal{D}

Exhibit IX

and the second		JIPUIS			Exhibit	
RUN DATE: XX/XX/XX	FINANCIAL MANAGE EPORT OF PROGRAM EN	NGLE STATE AGENCY MENT INFORMATIO VIRONMENT AND M RIOD ENDING XX/X	N SYSTEM ODALITY COSTS		PAGE: XXXX	
		(1)TOTAL PRO	OGRAM	(2)	(3) AVERAGE COS	
PROGRAM: TENTH STREET TREATMENT		COSTS XXXXXXXX	5	CENSUS	PER CLIENT	
	MODALITIES:					
	DETOXIFICATION MAINTENANCE	\$ XX,XXX \$ YY YYY	,XXX 	\$ XX,XXX \$ XX,XXX	\$ XX,XXX.XX <u>\$ XX,X</u> XX.XX	
OUTPATIENT LININONMENT	MODALITIES: DETOXIFICATION	\$ XX,XXX	xxx	\$ XX,XXX	\$ XX,XXX.XX	
	MAINTENANCE	\$ XX,XXX	XXX	\$ XX,XXX	\$ XX,XXX.XX	
	OTHER	DRUG FREE \$ XX,XXX,XXX OTHER \$ XX,XXX,XXX TOTAL \$ XX,XXX,XXX \$XXX,XXX		\$ XX,XXX \$ XX,XXX	\$ XX,XXX.XX \$ XX,XXX.XX \$ XX,XXX.XX \$ XX,XXX.XX	
ÍÖTAL .	TOTAL			\$ XX,XXX \$XXX,XXX		
	· · · · · · · · · · · · · · · · · · ·			·····		
RUN DATE: XX/XX/XX	FINANCIAL MANAGI EPORT OF PROGRAM EN	NGLE STATE AGENC EMENT INFORMATIO VIRONMENT AND M ERIOD ENDING XX/X	N SYSTEM	3	PAGE: XXXX	
		TOTAL PRO	OGRAM	CLIENT	AVERAGE COS	
STATE: (STATE NAM	10 10 10 10 10 10 10 10 10 10 10 10 10 1	COST	S	CENSUS	PER CLIENT	
STATE: (STATE NAM PRISON ENVIRONMENT	MODALITIES:					
	DETOXIFICATION	\$ XX,XX	X,XXX	\$ XX,XXX	\$ XX,XXX.XX \$ XX,XXX.XX	
OUTPATIENT ENVIRONMENT	MODALITIES: DETOXIFICATION	\$ XX,XX	x x x x	6 YV UUU		
	MAINTENANCE	\$ XX,XX	X,XXX	\$ XX,XXX \$ XX,XXX	\$ XX,XXX.XX \$ XX,XXX.XX	
	DRUG FREE OTHER	\$ XX,XX \$ XX,XX	x,xxx x,xxx	\$ XX,XXX \$ XX,XXX	\$ XX,XXX.XX \$ XX,XXX.XX	
TOTAL	TOTAL	\$ XX,XX \$XXX,XX	X,XXX	\$ XX,XXX \$XXX,XXX	\$ XX,XXX.XX	
			<u></u>	*^^^,^^		
RUN DATE: XX/XX/XX	FINANCIAL MANAGE ON PROGRAM SERVICE		N SYSTEM IMENT AND MO X	DALITY	PAGE: XXXX	
	DETOXIFICATION	MAINTENANCE	PRISON DRUG FREE	OTHER	TOTAL	
PROGRAM: TENTH STREET TREATMENT A DIAGNOSTIC INTERVIEWS	CENTER	xxxxxx xx,xxx	\$ XX,XXX.XX	XX,XXX	\$ XX,XXX.X	
U OTHER CLIENT SERVICE - ADMINISTRATIVE SUPPORT	\$ XX,XXX,XXX \$ XX,XXX,XXX	XX,XXX	\$ XX,XXX.XX	XX,XXX	\$ XX,XX	
TOTAL	\$XXX,XXX,XXX	XX,XXX XXX,XXX	\$ XX,XXX.XX \$XXX,XXX.XX	XX,XXX XXX,XXX	\$ XX,XXX.X \$XXX,XXX.X	
		and the second				
	FINANCIAL MANAG ON PROGRAM SERVICE FOR THE P	COSTS BY ENVIRON RIOD ENDING XX/X	N SYSTEM IMENT AND MO X 			
REPORT	FINANCIAL MANAGE ON PROGRAM SERVICE FOR THE PE DETOXIFICATION	EMENT INFORMATIO COSTS BY ENVIRON ERIOD ENDING XX/X	N SYSTEM IMENT AND MO X	DALITY OTHER	PAGE: XXXX TOTAL	
REPORT	FINANCIAL MANAGE ON PROGRAM SERVICE FOR THE PE DETOXIFICATION	EMENT INFORMATIO COSTS BY ENVIRON ERIOD ENDING XX/X	N SYSTEM IMENT AND MO X 		TOTAL	
REPORT STATE: <u>(STATE NAM</u> A DIAGNOSTIC INTERVIEWS U OTHER CLIENT SERVICE	FINANCIAL MANAGE ON PROGRAM SERVICE FOR THE P DETOXIFICATION	EMENT INFORMATIC COSTS BY ENVIRON ERIOD ENDING XX/X MAINTENANCE \$ XX XXX \$ XX,XXX	N SYSTEM IMENT AND MO X PRISON DRUG FREE \$ XX,XXX.XX \$ XX,XXX.XX	OTHER <u>\$_XX,XXX</u> \$_XX,XXX	TOTAL <u>\$ XX,XXX.X</u> \$ XX,XXX.X	
REPORT STATE: <u>(STATE NAM</u> A DIAGNOSTIC INTERVIEWS U OTHER CLIENT SERVICE – ADMINISTRATIVE SUPPORT	FINANCIAL MANAG ON PROGRAM SERVICE FOR THE PS DETOXIFICATION	EMENT INFORMATIO COSTS BY ENVIRON ERIOD ENDING XX/X MAINTENANCE \$ XX XXX	N SYSTEM IMENT AND MO X PRISON DRUG FREE \$ XX,XXX.XX	OTHER \$_XX,XXX	TOTAL <u>\$ XX,XXX,X</u> \$ XX,XXX.X \$ XX,XXX.X	
REPORT STATE: <u>(STATE NAM</u> <u>A</u> DIAGNOSTIC INTERVIEWS U OTHER CLIENT SERVICE – ADMINISTRATIVE SUPPORT	FINANCIAL MANAG ON PROGRAM SERVICE FOR THE PI DETOXIFICATION IE) \$ XX,XXX,XXX \$ XX,XXX,XXX	EMENT INFORMATIC COSTS BY ENVIROM ERIOD ENDING XX/X MAINTENANCE <u>\$ XX XXX</u> \$ XX,XXX \$ XX,XXX \$ XX,XXX \$ XX,XXX \$ XX,XXX \$ XX,XXX	N SYSTEM IMENT AND MO X -PRISON DRUG FREE \$ XX,XXX.XX \$ XX,XXX.XX \$ XX,XXX.XX \$ XX,XXX.XX \$ XX,XXX.XX Y Y N SYSTEM E COSTS	OTHER <u>\$ XX,XXX</u> <u>\$ XX,XXX</u> \$ XX,XXX	TOTAL <u>\$ XX,XXXX</u> \$ XX,XXXX \$ XX,XXXX \$ XX,XXXXX \$ XX,XXXXX	
REPORT STATE: <u>(STATE NAM</u> <u>A</u> DIAGNOSTIC INTERVIEWS U OTHER CLIENT SERVICE <u>ADMINISTRATIVE SUPPORT</u> TOTAL RUN DATE: XX/XX/XX SERVICES	FINANCIAL MANAG ON PROGRAM SERVICE FOR THE PI DETOXIFICATION IE) \$ XX,XXX,XXX \$ XX,XXX,XXX	EMENT INFORMATIC COSTS BY ENVIROM ERIOD ENDING XX/X MAINTENANCE \$ XX XXX \$ XX,XXX \$ XX,XXX \$ XX,XXX \$ XX,XXX NGLE STATE AGENC EMENT INFORMATIC GRAM UNIT SERVICI	N SYSTEM IMENT AND MO X -PRISON DRUG FREE \$ XX,XXX.XX \$ XX,XXX.XX \$ XX,XXX.XX \$ XX,XXX.XX \$ XX,XXX.XX Y Y N SYSTEM E COSTS	OTHER <u>\$ XX,XXX</u> <u>\$ XX,XXX</u> \$ XX,XXX	TOTAL \$ XX,XXXX \$ XX,XXXX \$ XX,XXXXX \$XX,XXXXXX PAGE: XXXX COST PE	
REPORT STATE: <u>(STATE NAM</u> <u>A</u> DIAGNOSTIC INTERVIEWS U OTHER CLIENT SERVICE — ADMINISTRATIVE SUPPORT TOTAL RUN DATE: XX/XX/XX	FINANCIAL MANAG ON PROGRAM SERVICE FOR THE P DETOXIFICATION IE) \$ XX,XXX,XXX \$ XX,XXX,XXX	EMENT INFORMATIC COSTS BY ENVIRON RIOD ENDING XX/X MAINTENANCE \$ XX XXX \$ XX,XXX \$ XX,XXX \$ XX,XXX \$ XX,XXX NGLE STATE AGENC EMENT INFORMATIC ERAM UNIT SERVICI ERIOD ENDING XX/X NO. OF CLIENTS	N SYSTEM IMENT AND MO X PRISON DRUG FREE \$ XX,XXX.XX \$ XX,XXXX.XX \$ XX,XXX \$ XX,XXXXXX \$ XX,XXXXXXX \$ XX,XXXXXXXX \$ XX,XXXXXXXX \$ XX,XXXXXXXXXX \$ XX,XXXXXXXXXXXXXX \$ XX,XXXXXXXXXXXXXXXXXXXXXXXXXXXXXXXXXX	OTHER <u>\$ XX,XXX</u> <u>\$ XX,XXX</u> <u>\$ XX,XXX</u> <u>\$ XX,XXX</u> <u>\$ XX,XXX</u> <u>\$ XX,XXX</u> <u>\$ XX,XXX</u>	\$ <u>XX</u> ,XXX.X	
REPORT STATE: A DIAGNOSTIC INTERVIEWS U OTHER CLIENT SERVICE A DIAGNOSTIC INTERVIEWS SERVICES STATE: A DIAGNOSTIC INTERVIEWS U OTHER CLIENT SERVICE A DIMINISTRATIVE SUPPORT	FINANCIAL MANAGI ON PROGRAM SERVICE FOR THE PI DETOXIFICATION IE \$ XX,XXX,XXX \$ XX,XXX,XXX	EMENT INFORMATIO COSTS BY ENVIROM ERIOD ENDING XX/X MAINTENANCE \$ XX XXX \$ XX,XXX \$ XX,XXX \$ XX,XXX \$ XX,XXX NGLE STATE AGENC EMENT INFORMATIO GRAM UNIT SERVICE ERIOD ENDING XX/X NO. OF CLIENTS RECEIVING SERVICE	N SYSTEM IMENT AND MO X PRISON DRUG FREE \$ XX,XXX.XX \$ XX,XXX.XX	OTHER <u>\$ XX,XXX</u> \$ XX,XXX \$ XX,XXX \$ XX,XXX \$ XX,XXX SXX,XXX NO. OF SESSIONS XX,XXX XX,XXX	TOTAL \$ XX,XXXX \$ XX,XXXX \$ XX,XXXX \$ XX,XXXX PAGE: XXXX COST PE SESSION \$ XX,XXXX \$ XX,XXXX	
REPORT STATE: A DIAGNOSTIC INTERVIEWS U OTHER CLIENT SERVICE A DIAGNOSTIC INTERVIEWS SERVICES STATE: A DIAGNOSTIC INTERVIEWS U OTHER CLIENT SERVICE A DIAGNOSTIC INTERVIEWS U OTHER CLIENT SERVICE A ADMINISTRATIVE SUPPORT TOTAL	FINANCIAL MANAGE ON PROGRAM SERVICE FOR THE PI DETOXIFICATION IE \$ XX,XXX,XXX \$ XX,XXX,XXX \$ XX,XXX,XXX \$ XX,XXX,XXX \$ XX,XXX,XXX SI FINANCIAL MANAGE \$ XX,XXX,XXX \$ XX,XXX,XXX	EMENT INFORMATIC COSTS BY ENVIROM RIOD ENDING XX/X MAINTENANCE \$ XX XXX \$ XX,XXX \$ XX,XXX \$ XX,XXX \$ XX,XXX \$ XX,XXX \$ XX,XXX \$ XX,XXX NGLE STATE AGENC XX,XXX XX,XXX XX,XXX XX,XXX XX,XXX XX,XXX XX,XXX XX,XXX XX,XXX XX,XXX XX,XXX XX,XXX	N SYSTEM IMENT AND MO X PRISON DRUG FREE \$ XX,XXX.XX \$ XX,XXX.XX \$ XX,XXX.XX \$ XX,XXX.XX \$ XX,XXX.XX Y N SYSTEM COSTS X Y N SYSTEM COSTS	OTHER <u>\$ XX,XXX</u> \$ XX,XXX \$ XX,XXX \$ XX,XXX \$XX,XXX \$ NO. OF SESSIONS XX,XXX XX,XXX XX,XXX	TOTAL \$ XX,XXX,X \$ XX,XXX,X \$ XX,XXX,X \$ XX,XXX,X PAGE: XXXX COST PF SESSIOI \$ XX,XXX,X \$ XX,XXX,X \$ XX,XXX,X \$ XX,XXX,X	
REPORT STATE: A DIAGNOSTIC INTERVIEWS U OTHER CLIENT SERVICE A DMINISTRATIVE SUPPORT TOTAL SERVICES STATE: A DIAGNOSTIC INTERVIEWS U OTHER CLIENT SERVICE A DMINISTRATIVE SUPPORT TOTAL RUN DATE: XX/XX/XX	FINANCIAL MANAGI ON PROGRAM SERVICE FOR THE PI DETOXIFICATION IE) \$ XX,XXX,XXX \$ XX,XXX,XXX \$ XX,XXX,XXX \$ XX,XXX,XXX \$ FINANCIAL MANAG REPORT ON PROU FOR THE PI TOTAL COST \$ XX,XXX,XXX \$ XX,XXX,XXX \$ XX,XXX,XXX \$ XX,XXX,XXX \$ XX,XXX,XXX \$ XX,XXX,XXX \$ SIM FINANCIAL MANAGE REPORT ON PROU FOR THE PE	EMENT INFORMATIC COSTS BY ENVIROM RIOD ENDING XX/X MAINTENANCE \$ XX XXX \$ XX,XXX \$ XX,XXX \$ XX,XXX \$ XX,XXX \$ XX,XXX \$ XX,XXX \$ XX,XXX \$ XX,XXX NO. OF CLIENTS RECEIVING SERVICE XX,XXX	N SYSTEM IMENT AND MO X PRISON DRUG FREE \$ XX,XXX.XX \$ XX,XXX.XX \$ XX,XXX.XX \$ XX,XXX.XX \$ XX,XXX.XX Y N SYSTEM COST PER COST S X COST PER COST PER	OTHER <u>\$ XX, XXX</u> <u>\$ XX, XXX</u> <u>\$ XX, XXX</u> <u>\$ XX, XXX</u> <u>\$ XX, XXX</u> <u>\$ XX, XXX</u> <u>\$ XX, XXX</u> <u>XX, XXX</u> <u>XX, XXX</u> <u>XX, XXX</u> <u>XX, XXX</u> <u>XX, XXX</u> <u>XX, XXX</u> <u>XX, XXX</u> <u>XX, XXX</u>	TOTAL \$ XX,XXX.X \$ XX,XXX.X \$ XX,XXX.X \$ XX,XXX.X PAGE: XXXX COST PE SESSION \$ XX,XXX.X \$ XX,XXXX.X \$ XX,XXXXXX	
STATE: <u>(STATE NAM</u> <u>A DIAGNOSTIC INTERVIEWS</u> U OTHER CLIENT SERVICE – ADMINISTRATIVE SUPPORT TOTAL RUN DATE: XX/XX/XX SERVICES STATE: <u>A DIAGNOSTIC INTERVIEWS</u> U OTHER CLIENT SERVICE – ADMINISTRATIVE SUPPORT TOTAL RUN DATE: XX/XX/XX SERVICES PROGRAM: TENTH STREET TREATMENT	FINANCIAL MANAGI ON PROGRAM SERVICE FOR THE PI DETOXIFICATION IE) \$ XX,XXX,XXX \$ XX,XXX,XXX \$ XX,XXX,XXX \$ XX,XXX,XXX \$ XX,XXX,XXX SI FINANCIAL MANAGE REPORT ON PROU FOR THE PI TOTAL COST \$ XX,XXX,XXX \$ XX,XXX,XXX	EMENT INFORMATIC COSTS BY ENVIROM ERIOD ENDING XX/X MAINTENANCE \$ XX XXX \$ XX,XXX \$ XX,XXX \$ XX,XXX \$ XX,XXX \$ XX,XXX \$ XX,XXX \$ XX,XXX \$ XX,XXX \$ XX,XXX \$ XX,XXX NO, OF CLIENTS RECEIVING SERVICE XX,XXXX XX,XXXX XX,XXXX XX,XXXX XX,XXXX XX,XXXX XX,XXXXX XX,XXXXX XX,XXXXXX	N SYSTEM IMENT AND MO X -PRISON DRUG FREE \$ XX,XXX.XX \$ XX,XXX.XX \$ XX,XXX.XX \$ XX,XXX.XX \$ XX,XXX.XX Y N SYSTEM COST PER CLIENT \$ XX,XXX.XX \$ XX,XXX,XX \$ XX,XXX,XXX \$ XX,XXX,XXX	OTHER \$ XX,XXX \$ XX,XXX \$ XX,XXX \$ XX,XXX \$XX,XXX \$ NO. OF SESSIONS XX,XXX XX,XXX XX,XXX XX,XXX XX,XXX	TOTAL \$ XX,XXXXX \$ XX,XXXXX \$ XX,XXXXX \$ XX,XXXXX PAGE: XXXXX COST PE SESSION \$ XX,XXXXX \$ XX,XXXXX \$ XX,XXXXX \$ XX,XXXXX \$ XX,XXXXX \$ XX,XXXXX \$ XX,XXXXX \$ XX,XXXXXX \$ XX,XXXXXX \$ XX,XXXXXX \$ XX,XXXXXX \$ XX,XXXXXXXXXXXXXXXXXXXXXXXXXXXXXXXXXX	
STATE: <u>(STATE NAM</u> A DIAGNOSTIC INTERVIEWS U OTHER CLIENT SERVICE – ADMINISTRATIVE SUPPORT TOTAL RUN DATE: XX/XX/XX SERVICES STATE: <u>A DIAGNOSTIC INTERVIEWS</u> U OTHER CLIENT SERVICE – ADMINISTRATIVE SUPPORT TOTAL RUN DATE: XX/XX/XX	FINANCIAL MANAGI ON PROGRAM SERVICE FOR THE PI DETOXIFICATION IEI S XX,XXX,XXX S XX,XXX,XXX S XX,XXX,XXX S XX,XXX,XXX FINANCIAL MANAGI FOR THE PI TOTAL COST S XX,XXX,XXX S X,XXX,XXX S X,XXX,XXX S X,XXX,XXX S X,XXX,XXX S X,XXX,XXX S X X,XXX,XXX S X,XXX,XXX S X X X X X X X X X X X X X S S X X X X	EMENT INFORMATIC COSTS BY ENVIROM RIOD ENDING XX/X MAINTENANCE \$ XX XXX \$ XX,XXX \$ XX,XXX \$ XX,XXX \$ XX,XXX \$ XX,XXX \$ XX,XXX \$ XX,XXX \$ XX,XXX NGLE STATE AGENC ERIOD ENDING XX/X NO. OF CLIENTS RECEIVING SERVICE XX,XXX	N SYSTEM IMENT AND MO X PRISON DRUG FREE \$ XX,XXX.XX \$ XX,XXX.XX \$ XX,XXX.XX \$ XX,XXX.XX \$ XX,XXX.XX Y N SYSTEM COST PER COST S X COST PER COST PER	OTHER <u>\$ XX, XXX</u> <u>\$ XX, XXX</u> <u>\$ XX, XXX</u> <u>\$ XX, XXX</u> <u>\$ XX, XXX</u> <u>\$ XX, XXX</u> <u>\$ XX, XXX</u> <u>XX, XXX</u> <u>XX, XXX</u> <u>XX, XXX</u> <u>XX, XXX</u> <u>XX, XXX</u> <u>XX, XXX</u> <u>XX, XXX</u> <u>XX, XXX</u>	TOTAL \$ XX,XXX.X \$ XX,XXX.X \$ XX,XXX.X \$ XX,XXX.X PAGE: XXXX COST PE SESSION \$ XX,XXX.X \$ XX,XXX.X \$ XX,XXX.X PAGE: XXXXX COST PER	

 \mathbb{D}

IV. FMIS SUPPORT DOCUMENTS

FMIS Support Documents developed under the aegis of NIDA are available free of charge to SSAs. A brief explanation of each document is presented below:

- <u>Computer Software</u> -- All the computer programs needed to implement FMIS. There are six to twelve such programs available, depending on the FMIS option an SSA chooses to implement. The full system consists of approximately 30,000 lines of debugged ANS (American National Standard) COBOL Code, compatible with a wide range of computer configurations.
 - <u>Input Forms</u> -- All forms needed to capture data for FMIS processing.
- Manual System Procedures -- Describes all the procedures for preparing FMIS reports when a computer is not used.
- System Documentation -- User-oriented documents which are necessary for the installation, maintenance, and operation of the system for all levels of users, including:
 - Data Collection Procedures Manual
 - FMIS-Output Reports Manual
 - Computer Program Documentation Manual (automated)
 - Systems Overview Manual (automated)
 - Implementation Case Study Documentation
 - Overview Monograph
 - FMIS-Training Manual

V. IMPLEMENTATION OF FMIS

The previous sections discussed the benefits that FMIS may offer to a SSA, briefly described the systems technical features, and discussed the FMIS modular configuration. However, a SSA should not enter into the FMIS project without considering the resource requirements necessary to bring the system to an operational level. The remainder of this section discusses this issue from two points of view: tasks to be completed and resources necessary (both internally and externally) to assure a smooth implementation.

Prior to a discussion of the implementation tasks, it is important to highlight what FMIS is and is not.

- FMIS is a financial management information system that represents a method of collection, summarization and display of financial events in a common format.
- FMIS is not an accounting system for either the treatment programs or the Single State Agency.
- FMIS will not improve the financial management process in the State, however, it can improve and enhance the control and maintenance process.
- FMIS will not force programs to report in a standard or consistent manner.

Thus, FMIS can provide an effective mechanism to collect, summarize and report information. However, unless the programs submit accurate, timely, and consistent financial data, FMIS will <u>not</u> enhance the financial management process. Thus, it is essential that treatment programs be provided with adequate training and guidance in the form of user support manuals if they are to provide accurate, timely, and consistent financial data.

1. WHAT TASKS MUST BE COMPLETED TO IMPLEMENT FMIS?

Several discrete tasks must be performed as part of implementing FMIS. A suggested timeframe for implementation by task is illustrated in Exhibit X, following this page.

Exhibit X

IMPLEMENTATION TASKS AND TIMEFRAME

TASK		FMIS IMPLEMENTATION SCHEDULE					
DESCRIPTION	1	2	3	4	5	6	
TASK 1 Convene a Project Planning Meeting							
TASK 2 Develop Systems Framework							
TASK 3 Develop Systems Support Documentation							
TASK 4 Install and Test the FMIS Software							
TASK 5 Train State and Program Personnel						•	
TASK 6 Convert Current Financial Records							
TASK 7 Fully Implement the System							
TASK 8 Ongoing Systems Operations							

Each task is discussed and illustrated based on actual experience in the "FMIS - AN IMPLEMENTATION CASE STUDY." However, two key points should be made at this time:

- FMIS will require a concerted effort by SSA personnel which may extend over a six month period of time
 - FMIS implementation activities, although fairly straightforward, must be approached in a logistical sequence to ensure a smooth implementation

2. WHAT TYPES OF RESOURCES MUST BE COMMITTED TO THE IMPLEMENTA-TION EFFORT?

Implementation of FMIS is a major technical effort. Although the documentation is complete and user-oriented, the implementing agency may need to expend additional resources on the project. The FMIS documentation, "AN IMPLEMENTATION CASE STUDY", discusses these resources in detail; however, at a minimum the SSAs should consider the following resource requirements, both internally and externally.

(1) Internal Staff Requirements

The first and most important step in system implementation is the selection of staff members for the team. The word "team" is used here in a deliberate sense; the project will span a minimum of six months, create numerous political and technical hurdles, and influence most functional areas of the SSA. Thus, the project staff must be strong and comprised only of carefully selected individuals.

Key considerations for selecting team members and assigning roles are:

• TEAM LEADER: The team leader roles invloves coordinating, planning and directing the implementation effort, and, usually, operating the system when completed. The role--and the individual in it--must be heartily supported by top management and must carry the authority (not just the responsibility) for getting the job done. The team leader should have practical expertise in systems design and implementation and in financial management and, more important, must have a broad understanding of SSA's operations. The FMIS effort will probably involve about fifty (50) percent of this individual's time for at least six months. TEAM MEMBERS: Because FMIS will affect all SSA operations, it is important that team members represent the major disciplines and functions within the organization, e.g. planning, budgeting, program operation, and evaluation.

(2) <u>External Assistance</u>

*

In addition to the internal requirements, NIDA provides technical assistance for portions of the implementation effort. This assistance, although limited, should enable SSAs to overcome some of the technical barriers to successful implementation.

For additional information concerning FMIS documentation and technical assistance, contact:

Division of Scientific and Program Information National Institute on Drug Abuse 5600 Fishers Lane Room 11A-55 Rockville, Maryland 20857

NATIONAL INSTITUTE ON DRUG ABUSE STATISTICAL SERIES

- Series A Data Systems -- Reports which describe data systems operated by NIDA in terms of history and development, data collection procedures, data items and definitions, and intended applications.
- Series D CODAP Quarterly Reports -- Statistics on client characteristics, drug abuse patterns, and treatment experience based on national data collected from federally-funded treatment facilities by the Client Oriented Data Acquisition Process (CODAP) and aggregated for a quarter. (Note: The Series D designation for CODAP Quarterly Reports was used first for the October-December 1976 report. Prior to that issue Quarterly Reports were published as Series 1 through 6.)
- Series E CODAP Annual Reports -- Statistics on client characteristics, drug abuse patterns, and treatment experience based on CODAP data aggregated at national, State, and SMSA levels.
- Series F NDATUS Reports -- Statistics on treatment capacity, utilization, funding, staffing, and services based on data collected by the National Drug Abuse Treatment Utilization Survey (NDATUS), a periodic survey of all treatment facilities in the United States, Puerto Rico, and the Virgin Islands.

For further information about these reports, write to:

Division of Scientific and Program Information National Institute on Drug Abuse 5600 Fishers Lane Rockville, Maryland 20857 DEPARTMENT OF HEALTH, EDUCATION, AND WELFARE PUBLIC HEALTH SERVICE ALCOHOL, DRUG ABUSE, AND MENTAL HEALTH ADMINISTRATION

NATIONAL INSTITUTE ON DRUG ABUSE 5600 FISHERS LANE ROCKVILLE, MARYLAND 20857

> OFFICIAL BUSINESS Penalty for private use, \$300



NOTICE OF MAILING CHANGE

□ Check here if you wish to discontinue receiving this type of publication.

□ Check here if your address has changed and you wish to continue receiving this type of publication. (Be sure to furnish your complete address including zip code.)

Tear off cover with address label still affixed and send to:

Alcohol, Drug Abuse, and Mental Health Administration Printing and Publications Management Branch 5600 Fishers Lane (Rm. 6-105) Rockville, Maryland 20857

DHEW Publication No. (ADM) 78-682 Printed 1978