

Annual Statistical Report of Felons & Misdemeanants

Committed to the Virginia State Correctional System

During the Fiscal Year Ended June 30, 1979

and Felons Confined in the Correctional System

on June 30, 1979, Including Felon Recidivists


Committed and Confined

NCJRS

MAY 1 2 1980

ACQUISITIONS

VIRGINIA DEPARTMENT OF CORRECTIONS
Division of Program Development & Evaluation
Research and Reporting Unit



Your agency is on our distribution list for this report. Please return this page to the address below if you wish to be removed from the mailing list or if we have the incorrect address, or you need additional copies of the publication.

DISCONTINUE SENDING REPORT

SEND\_\_\_\_ADDITIONAL REPORTS

CORRECT MAILING ADDRESS:

Return this information to:

Department of Corrections Research & Reporting Unit Reporting Section P. O. Box 26963 Richmond, Virginia 23261

**AFR** 

### Virginia Department of Corrections

Terrell Don Hutto, DIRECTOR

Herbert A. Parr EXECUTIVE ASSISTANT DIRECTOR Robert M. Landon DIVISION OF INSTITUTIONAL SERVICES

Cariton B. Bolte DIVISION OF COMMUNITY AND PREVENTION SERVICES



William E. Weddington DIVISION OF PROGRAM DEVELOPMENT AND EVALUATION

Frank Mueller DIVISION OF CAPITAL OUTLAY AND MAINTENANCE Robert E. Zukowski DIVISION OF FINANCE

P. O. Box 26963 Richmond, Virginia 23261

### Preface

The information in this annual statistical report was compiled by the Research and Reporting Unit, Division of Program Development and Evaluation. All questions, remarks or requests relating to the report should be directed to this agency:

Virginia Department of Corrections Research and Reporting Unit Reporting Section P. O. Box 26963 Richmond, Virginia 23261 Telephone: (804) 257-1974

## Table of Contents

## SECTION A GRAPHS AND NARRATIVE

		aq3
Graph I	Felon Commitments for Fiscal Years Ended June 30, 1970 - 1979	.3
Graph II	Felons Confined on June 30, 1970 - 1979	
Graph III	Misdemeanant Commitments for Fiscal Years Ended June 30, 1970 - 1979	.5
Graph IV	Recidivist Commitments for Fiscal Years Ended June 30, 1970 - 1979	. 6
Graph V	Recidivists Confined on June 30, 1970 - 1979	.7
	on Felons Committed to and Felons Confined in the Va. State Correctional System	
Including	Recidivists and Misdemeanants Committed to the Va. State Correctional System	8.
	SECTION B	
	FELONS COMMITTED TO THE VIRGINIA STATE CORRECTIONAL SYSTEM	
	FLEONS COMMITTED TO THE VINGINIA STATE CORRECTIONAL STS TEM	
Tables		
l	By Age Group According to Race and Sex	
	By Location of Committing Court According to Race and Sex	
411	By Offense According to Term of Sentence	
· IV	By Sentence According to Race and Sex	
, · · · <b>V</b>	By Offense According to Race and Sex	
VI	By Military Service According to Race and Sex	
. VII	By Parole or Pardon Status According to Race and Sex	
. VIII	By Religious Preference According to Race and Sex	
IX	By Tested Educational Level at Commitment According to Race and Sex	46
. X	By Intelligence According to Race and Sex	
XI	By Status of Parents According to Race and Sex	47
XII	By Marital Status According to Race and Sex	47
XIII	By Juvenile Record According to Race and Sex	48
XIV	By Drug and Alcohol Habits According to Race and Sex	48
	CECTIONIC	
	SECTION C	
	FELONS CONFINED IN THE VIRGINIA STATE CORRECTIONAL SYSTEM	
1	By Age Group According to Race and Sex	51
- 11 ·	By Location of Committing Court According to Race and Sex	
111	By Offense According to Term of Sentence	
. IV	By Sentence According to Race and Sex	
. <b>'V</b> .	By Offense According to Race and Sex	68
. VI	By Military Service According to Race and Sex	
VII	By Parole or Pardon Status According to Race and Sex	
VIII	By Religious Preference According to Race and Sex	
IX	By Tested Educational Level at Commitment According to Race and Sex	
X	By Intelligence According to Race and Sex	
ΧI	By Status of Parents According to Race and Sex	
XII	By Marital Status According to Race and Sex	
XIII	By Juvenile Record According to Race and Sex	
XIV	By Drug and Alcohol Habits According to Race and Sex	

#### **SECTION D**

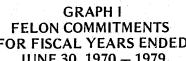
MISDEMEANANTS OR FELONS RECEIVING MISDEMEANANT SENTENCES COMMITTED TO THE MAJOR INSTITUTIONS, CORRECTIONAL FIELD UNITS, OR THE VIRGINIA CORRECTIONAL CENTER FOR WOMEN

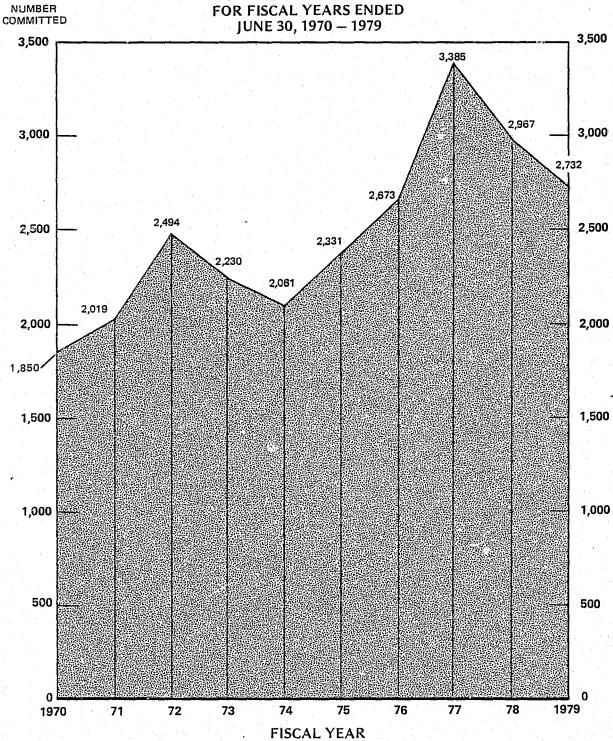
Tables	Page :
1	By Age Group According to Race
11	By Offense According to Race80
: HF	By Location of Committing Court According to Race
· IV	Breakdown of Misdemeanant Commitments to Major Institutions
· V	Breakdown of Misdemeanant Commitments According to Type of Offense
VI	Breakdown of Misdemeanant Commitments According to Type of Committing Court
	SECTION E
	FELON RECIDIVISTS (VIRGINIA) COMMITTED TO
	THE VIRGINIA STATE CORRECTIONAL SYSTEM
ı	By Age Group According to Race and Sex
. !!	By Location of Committing Court According to Race and Sex
111	By Offense According to Term of Sentence
١٧	By Sentence According to Race and Sex
. <b>V</b>	By Offense According to Race and Sex
VI	By Military Service According to Race and Sex
VII	By Parole or Pardon Status According to Race and Sex
VIII	By Religious Preference According to Race and Sex
, IX	By Tested Educational Level at Commitment According to Race and Sex
X	By Intelligence According to Race and Sex
ΧI	By Status of Parents According to Race and Sex
XII	By Marital Status According to Race and Sex
XIII	By Juvenile Record According to Race and Sex
XIV	By Drug and Alcohol Habits According to Race and Sex
XV	By Previous Va. Felony Sentences Served According to Race and Sex
'	SECTION F
	FELON RECIDIVISTS (VIRGINIA AND/OR ELSEWHERE) COMMITTED
	TO THE VIRGINIA STATE CORRECTIONAL SYSTEM
1	By Age Group According to Race and Sex
11	By Location of Committing Court According to Race and Sex
111	By Offense According to Term of Sentence
IV	By Sentence According to Race and Sex
V	By Offense According to Race and Sex
VI	By Military Service According to Race and Sex
VII	By Parole or Pardon Status According to Race and Sex
VIII	By Religious Preference According to Race and Sex
ix	By Tested Educational Level at Commitment According to Race and Sex
X	By Intelligence According to Race and Sex
ΧÌ	By Status of Parents According to Race and Sex
XII	By Marital Status According to Race and Sex
XIII	By Juvenile Record According to Race and Sex
XIV	By Drug and Alcohol Habits According to Race and Sex
XV	By All Previous Felony Sentences Served According to Race and Sex
7. V	by All Free load Felonia delices deliced According to Hade and dev F.

#### SECTION G FELON RECIDIVISTS (VIRGINIA) CONFINED IN THE VIRGINIA STATE CORRECTIONAL SYSTEM

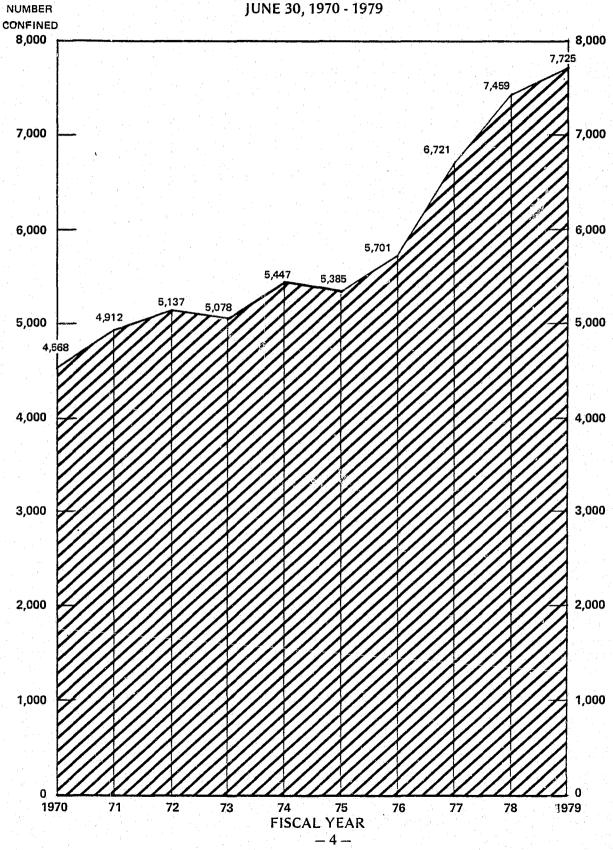
Tables	Page
1	By Age Group According to Race and Sex
. 11	By Location of Committing Court According to Race and Sex
. 111	By Offense According to Term of Sentence
IV	By Sentence According to Race and Sex
, <b>V</b>	By Offense According to Race and Sex
· VI	By Military Service According to Race and Sex
VII	By Parole or Pardon Status According to Race and Sex
VIII	By Religious Preference According to Race and Sex
IX	By Tested Educational Level at Commitment According to Race and Sex 160
X	By Intelligence According to Race and Sex
XI	By Status of Parents According to Race and Sex
XII	By Marital Status According to Race and Sex
XIII	By Juvenile Record According to Race and Sex
XIV	By Drug and Alcohol Habits According to Race and Sex
XV	By Previous Virginia Felony Sentences Served According to Race and Sex
	SECTION H
	FELON RECIDIVISTS (VIRGINIA AND/OR ELSEWHERE) CONFINED
	IN THE VIRGINIA STATE CORRECTIONAL SYSTEM
ı	By Age Group According to Race and Sex
11	By Location of Committing Court According to Race and Sex
111	By Offense According to Term of Sentence
IV	By Sentence According to Race and Sex
V	By Offense According to Race and Sex
VI	By Military Service According to Race and Sex
VII	By Parole or Pardon Status According to Race and Sex
VIII	By Religious Preference According to Race and Sex
· IX	By Tested Educational Level at Commitment According to Race and Sex
X	By Intelligence According to Race and Sex
XI	By Status of Parents According to Race and Sex
XII	By Marital Status According to Race and Sex
XIII	By Juvenile Record According to Race and Sex
XIV	By Drug and Alcohol Habits According to Race and Sex
ΧV	By All Previous Felony Sentences Served According to Race and Sex
	SECTION I
	APPENDIX
Appendix	Explanation of Data Source

SECTION A Graphs & Narrative

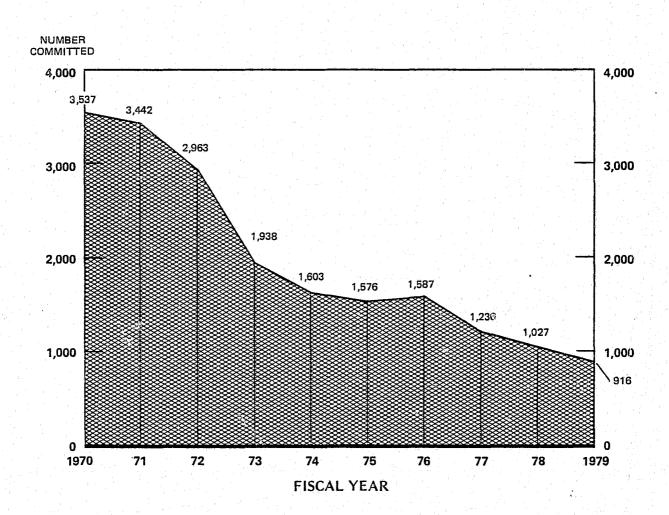





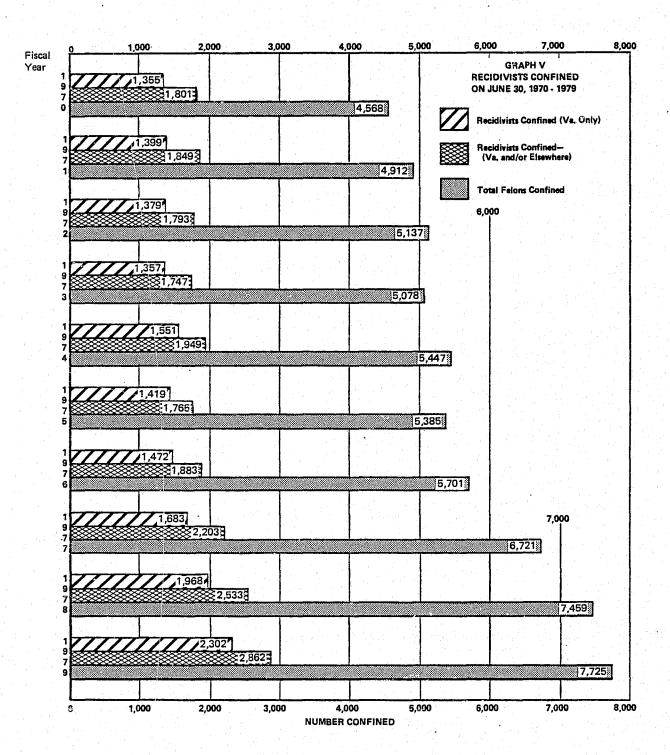
GRAPH II FELONS CONFINED ON JUNE 30, 1970 - 1979



GRAPH III MISDEMEANANT COMMITMENTS FOR FISCAL YEARS ENDED JUNE 30, 1970 — 1979







## FELONS COMMITTED TO THE VIRGINIA STATE CORRECTIONAL SYSTEM FISCAL YEAR ENDED JUNE 30, 1979

#### NUMBER OF COMMITMENTS

A total of 2,732 felons were committed to the Virginia Correctional System during the fiscal year which ended June 30, 1979. This reflects a decrease of 235 or 7.9 percent over the 2,967 felons committed during fiscal year 1978. From fiscal year 1974 to fiscal year 1977 there was an increase each year in felon commitments. However, for the last two fiscal years there has been a decrease in felon commitments.

#### RACE AND SEX

The 2,732 commitments were 51.7 percent non-white and 48.3 percent white. Females constituted only 6.5 percent of the commitments.

#### **AGE**

The average age of new commitments was 27 years, while the most frequent age was 19 years, with 220 occurrences (8.1 percent of the total). Over one-half of the 2,732 new felons (1,544 or 56.5 percent) were 25 years of age or younger.

#### COURT COMMITTED FROM

A breakdown of the 2,732 new commitments shows that 1,460 or 53.4 percent were committed from city courts, 1,268 or 46.4 percent were committed from county courts and 4 or 0.2 percent were committed from out-of-state courts. As in the past, the largest number of felons were committed by the cities of Richmond and Norfolk. Norfolk, with 5.3 percent\* of the total State population, committed 10.1 percent of the new felons; Richmond, with 4.1 percent\* of the total State population, committed 9.5 percent of the new commitments, while the total new commitments decreased by 7.9 percent over the previous year. Richmond had 21.5 percent less commitments in fiscal 1979 and Norfolk courts decreased their commitments by 5.5 percent. Of the counties, Fairfax had the largest number of new commitments, with 180 or 6.6 percent of the total commitments. This represents an increase of 11.1 percent from the previous year's figure of 162 occurrences.

#### **OFFENSES**

A study of the type of offenses committed by new commitments shows that 922 or 33.8 percent committed Offenses Against Persons and 1,294 or 47.4 percent committed Offenses Against Property. This year shows a decrease in commitments for drug violations from the previous year; there were 259 or 9.5 percent in fiscal 1979 compared to 304 or 10.2 percent for fiscal 1978. The level of drug violation commitments has increased from 1.5 percent in fiscal 1965 to a high of 20.7 percent in fiscal 1972, and has since decreased to the current level of 9.5 percent.

<sup>\*</sup>Projected population for July 1, 1979, from the Virginia Department of Health, Bureau of Vital Statistics.

#### LENGTH OF SENTENCE

Statistics show that 1,650 or 60.4 percent of the new commitments received a sentence of five years or less (compared to the 60.2 percent last year) and 217 or 7.9 percent received sentences of twenty years or more (excluding life and death sentences). This represents a decrease over last year's figure of 8.2 percent. The number of life sentences increased this year to 43 (1.6 percent) from 38 (1.3 percent) in fiscal 1978. There was 1 new felon who received a death sentence.

#### INTELLIGENCE

Of the 2,598 new commitments tested for intelligence, 1,125 or 43.3 percent were found to be of normal intelligence. The percentage of new commitments found to be severely or moderately retarded has increased to 5.3 percent in fiscal 1979 from 3.8 percent in fiscal 1978. Felons tested with an intelligence level of bright or superior constituted 432 or 16.6 percent of the new commitments.

#### MILITARY SERVICE

Of the felons committed, 664 were known to have served in the Armed Forces. Of these, 177 or 26.7 percent had received undesirable, bad conduct, or dishonorable discharges or were in the service at the time of the offense and had not yet received a discharge at the time of commitment to the Virginia Correctional System. Discharges of these persons are usually other than honorable.

#### HABITS

At the time of commitment, there were 2,413 felons with known drug and/or alcohol usage, representing 88.3 percent of the total. There were 128 (4.7 percent) new felons with no record of alcohol or drug usage, 186 (6.8 percent) who were only occasional alcohol users, and 5 (0.2 percent) whose habits were unknown.

#### JUVENILE RECORD

Of the 2,732 new commitments, 1,344 or 49.2 percent had a juvenile record, while 1,388 or 50.8 percent did not. In comparison, 47.3 percent of last year's new commitments had a juvenile record, while 52.7 percent did not. The only year during the past six years which did not conform to this trend of even distribution was fiscal 1975, when 34.8 percent had known juvenile records and 65.2 percent did not. There were 611 felons or 22.4 percent who had been previously committed to a State Learning Center.

## FELONS CONFINED IN THE VIRGINIA STATE CORRECTIONAL SYSTEM ON JUNE 30, 1979

#### RACE AND SEX

Of the 7,725 felons confined on June 30, 1979, 4,703 or 60.9 percent were non-white and 3,022 or 39.1 percent were white. Female felons constituted 3.2 percent of the population.

#### **AGE**

The average age of the felon population on June 30, 1979 was 30 years; however, the most frequent age was 24 years. The median age of the population was 27 years.

#### **COURT COMMITTED FROM**

Courts in Virginia cities committed 4,751 or 61.5 percent of the felons confined on June 30, 1979, while county courts committed 2,968 or 38.4 percent. There were 6 (0.1 percent) committed by out-of-state courts. Felons committed by courts in the city of Richmond represented 15.5 percent of those confined, while Norfolk courts committed 10.5 percent. Among the county courts, Fairfax committed the largest number with 333, or 4.3 percent of the total population.

#### **OFFENSES**

Of the 7,725 felons confined on June 30, 1979, 4,310 or 55.8 percent committed Offenses Against Persons and 2,578 or 33.4 percent committed Offenses Against Property. In comparing the percentage of new commitments sentenced in each of the offense categories, a greater portion committed Offenses Against Property (47.4 percent) than Offenses Against Persons (33.8 percent). The percentage of confined felons committed for Violation of Narcotic Drug Laws (7.7 percent) is below that for felons newly committed for these offenses (9.5 percent). A breakdown of offenses for felons confined at the end of the fiscal year 1979 shows that the two most commonly occurring offenses are Robbery (Unspecified), with 1,195 occurrences (15.5 percent) and Burglary (including Statutory), with 1,163 occurrences (15.1 percent).

#### LENGTH OF SENTENCE

Of the 7,725 felons confined at the end of the fiscal year, 1,788 or 23.2 percent were serving sentences of five years or less and 2,046 or 26.5 percent were serving sentences of twenty years or more (excluding life and death sentences). Those felons serving life sentences constituted 6.1 percent (472) of the total, while 6 felons (0.1 percent) received a death sentence. The average length of sentence for felons confined, excluding those with life or death sentences, was 15.6 years. This included additional time received after commitment for recidivism, escape and/or other offenses.

#### INTELLIGENCE

Of the 7,455 felons tested for intelligence, 3,488 or 46.8 percent displayed normal intelligence. This figure is similar to the percentage of new commitments with normal intelligence (43.3 percent). The statistics also revealed that 360 or 4.8 percent were severely or moderately retarded and 1,258 or 16.9 percent were bright normal or had superior intelligence.

#### JUVENILE RECORD

Of the 7,483 confined felons for which juvenile record information was available at the time of commitment, 56.0 percent had a juvenile record and 44.0 percent did not.

# MISDEMEANANTS OR FELONS RECEIVING MISDEMEANANT SENTENCES COMMITTED TO THE VIRGINIA STATE CORRECTIONAL SYSTEM FISCAL YEAR ENDED JUNE 30, 1979

#### **NUMBER COMMITTED**

There were 916 misdemeanants committed to the Virginia Correctional System during the fiscal year which ended June 30, 1979. This reflects a decrease of 111 or 10.8 percent from the previous fiscal year. The number of misdemeanants committed has declined every year since 1967, when there were 3,817 commitments, until fiscal year 1976, when there was an insignificant increase.

#### LOCATION

The largest portion of the misdemeanants (770 or 84.1 percent) were initially received by the correctional field units. This reflects a slight increase from the previous year when the field units received 83.6 percent of the misdemeanants.

#### RACE AND SEX

Of the 916 misdemeanant commitments, 55.6 percent were white and 44.4 percent were non-white. A breakdown by sex shows that 90.5 percent were male and 9.5 percent were female. In comparison, only 4.8 percent of the felon new commitments for fiscal year 1979 were female.

#### AGE

Of the 916 misdemeanants committed, ages were recorded for 915. Of these, 50.1 percent were under the age of 24. The youngest misdemeanant committed was 16 years of age and the oldest was 73 years of age. The mean age at commitment was 26.5 years, the median was 23.5 years and the mode was 21.0 years.

#### **OFFENSES**

Of the 916 misdemeanants committed, 555 or 60.6 percent committed Offenses Against Property; 140 or 15.3 percent committed Offenses Against Persons; 41 or 4.5 percent committed Offenses Against Decency, Morality, Peace and Good Order; 19 or 2.1 percent committed Offenses Against Public Justice and Administration; 56 or 6.1 percent committed Traffic Violations; 90 or 9.8 percent committed Offenses Against Public Policy, Economy and Health; and 15 or 1.6 percent committed Miscellaneous Offenses. The most frequently committed offense was Petty Larceny (106 or 11.6 percent) followed by Grand Larceny (105 or 11.5 percent). The offense of Violation of Narcotic Drug Laws was committed by 81 or 8.8 percent of the misdemeanants. This represents a decrease from the previous year when 11.3 percent violated Narcotic Drug Laws.

#### COURT COMMITTED FROM

Courts in Virginia counties committed 486 or 53.1 percent of the misdemeanants, while the cities committed 430 or 46.9 percent. A breakdown of individual counties reveals that Henrico County committed the largest number (58 or 11.9 percent) of all county commitments. Among the cities, Norfolk committed the largest number (75 or 17.4 percent) of all city commitments.

#### FELON RECIDIVISTS (VIRGINIA) COMMITTED TO THE VIRGINIA STATE CORRECTIONAL SYSTEM FISCAL YEAR ENDED JUNE 30, 1979

#### NUMBER OF COMMITMENTS

Of the 2,732 new commitments for fiscal year 1979, 454 or 16.6 percent had served one or more previous felon sentences in the Virginia Correctional System. This recidivism rate of 16.6 percent represents a decrease from fiscal 1978 when the rate was 18.0 percent. The recidivism rate has remained fairly constant since fiscal year 1971, with the exception of fiscal year 1974 when the rate sharply increased to 24.1 percent from fiscal year 1973's rate of 17.0 percent.

#### RACE AND SEX

The 454 recidivists were 60.1 percent non-white and 39.9 percent white. Female recidivists constituted 4.4 percent of the total. An analysis of all new commitments shows that white recidivists constituted 13.7 percent of the 1,321 white felons, and non-white recidivists constituted 19.3 percent of the 1,411 non-white felons.

#### PRIOR COMMITMENTS

Of the 454 recidivists, 342 or 75.3 percent had served only one prior Virginia felon sentence; 85 or 18.7 percent had served two prior sentences and 27 or 6.0 percent had served three or more prior sentences in Virginia. The percentage of recidivists with only one prior felon commitment is slightly higher this fiscal year than the percentage in fiscal 1978 (73.5 percent). The percentage of recidivists with three or more prior sentences is lower this year than the percentage in fiscal 1978 (8.4 percent).

#### PAROLE OR PARDON STATUS

A study of the recidivists shows that 148 or 32.6 percent had been paroled and discharged from parole supervision at the time the present offense was committed. Last fiscal year, recidivists in this category accounted for 12.5 percent of the Virginia repeaters. In fiscal 1978, 11.4 percent of the recidivists were on parole from their last sentence at the time they committed the offense for which they were returned. In fiscal 1979, there were no recidivists who fell into this category.

#### **OFFENSES**

Of the 454 Virginia recidivists, 228 or 50.2 percent were convicted of Offenses Against Property; 121 or 26.7 percent had committed Offenses Against Persons and 105 or 23.1 percent committed other offenses. In comparison to the breakdown of all new commitments, the study reveals that 47.4 percent committed Offenses Against Property; 33.8 percent committed Offenses Against Persons and 18.8 percent committed other offenses. Burglary, with 92 occurrences (20.3 percent) was the offense most often committed. The number of recidivists committed for Violation of Narcotic Drug Laws remained fairly constant with 9.3 percent last fiscal year and 9.5 percent in fiscal 1979.

#### COURT COMMITTED FROM

The city courts committed over half (269 or 59.3 percent) of the recidivists, while the county courts committed 185 or 40.7 percent of all Virginia recidivists. As with the new commitments, Richmond and Norfolk Courts committed the most recidivists, with 11.0 and 12.8 percent, respectively. Fairfax led the county court commitments, with 23 (5.1 percent) of the recidivists.

#### **AGE**

The average age of the 454 Virginia recidivists was 32.3 years. This figure represents very little change in the average age of last fiscal year's recidivists (31.5 years). The most frequent age was 23 years, with 31 occurrences or 6.8 percent. Almost half (47.8 percent) of the recidivists were under 30 years of age, with the youngest recidivist being 18 years of age.

#### INTELLIGENCE

Of the 423 Virginia recidivists tested for intelligence level, 50.6 percent were classified as having normal intelligence, 20.8 percent as bright normal or superior, 8.0 percent as borderline and 4.3 percent as moderately or severely retarded.

#### LENGTH OF SENTENCE

The most frequent sentence was two years, while the median sentence was four years. Excluding the recidivists with life and death sentences, the average sentence was 6.8 years. This figure represents a decrease in the average length of sentence, from 8.8 years in the last fiscal year, to the current level of 6.8 years.

# FELON RECIDIVISTS (VIRGINIA AND/OR ELSEWHERE) COMMITTED TO THE VIRGINIA STATE CORRECTIONAL SYSTEM FISCAL YEAR ENDED JUNE 30, 1979

#### NUMBER OF COMMITMENTS

Of the 2,732 new commitments for fiscal year 1979, 658 (24.1 percent) had served one or more previous felon sentences in the Virginia Correctional System and/or elsewhere. This recidivism rate shows very little change from fiscal year 1978 when the rate was 24.5 percent. This rate, however, shows an increase over fiscal year 1975 when the rate was 22.9 percent, the lowest rate in the past ten years (fiscal year 1972 also exhibited a recidivism rate of 22.9 percent).

#### RACE AND SEX

Non-whites constituted over half (54.7 percent) of the repeaters, while whites constituted 45.3 percent of the recidivist population. Only 5.0 percent of the recidivists were females. This recidivism rate for females shows an increase over fiscal year 1978, when the rate was 3.4 percent. An analysis of all new commitments shows that non-white recidivists constituted 25.5 percent of the 1,411 non-white felons, and white recidivists constituted 22.6 percent of the 1,321 white felons.

#### PRIOR COMMITMENTS

Of the 658 persons who had served prior felon sentences in Virginia and/or elsewhere, 459 or 69.8 percent had served only one previous sentence, 131 or 19.9 percent had served two prior sentences, and 68 or 10.3 percent had served three or more prior sentences. There were two recidivists who had served seven prior sentences. Further analysis shows that the percentage of recidivists serving three or more previous sentences had declined during the five years of 1970 - 1974, from 14.6 percent to 9.0 percent. In fiscal 1975 the figure rose to 13.3 percent and declined again to 10.1 percent in fiscal 1976 and 9.0 percent in fiscal 1977. In fiscal 1978 the figure increased to 11.7 percent, then declined again to the current level of 10.3 percent.

#### PAROLE OR PARDON STATUS

Recidivists who had been paroled, but had been released from parole supervision before committing their new offense, numbered 148 or 22.5 percent. This represents a large increase over the 9.2 percent of recidivists in fiscal 1978 who had been paroled and released from parole supervision before committing their new offense. In fiscal 1978, 8.4 percent of the recidivists were on parole at the time they committed their new offense. In fiscal 1979 there were no felon recidivists committed who fell into this category. (A parolee who violates parole through the commission of a new offense is considered a parole violator and not a new recidivist commitment).

#### **OFFENSES**

A study of the offenses committed by the 658 recidivists reveals that 340 or 51.7 percent committed Offenses Against Property, 188 or 28.6 percent committed Offenses Against Persons, and 130 or 19.8 percent committed other offenses. The figures for all new felon commitments in fiscal 1979 display similar findings, with 47.4 percent committing Offenses Against Property, 33.8 percent committing Offenses Against Persons, and 13.8 percent committing other offenses.

#### AGE

The average age of the recidivists was 32 years, while the most frequent age was 23 years (occurring 44 times or 6.7 percent). Almost one-half (49.4 percent) were under thirty years of age.

#### INTELLIGENCE

An analysis of the 612 recidivists who were tested for intelligence level shows that 49.0 percent were within the normal intelligence range, 25.3 percent were bright normal or superior and 3.3 percent were severely or moderately retarded.

#### LENGTH OF SENTENCE

The average length of sentence was 7.6 years, excluding recidivists with life or death sentences. This figure represents a decrease from last fiscal year's figure of 8.6 years. A sentence of two years was the most frequently occurring sentence and a sentence of five years was the median length of sentence.

# FELON RECIDIVISTS (VIRGINIA) CONFINED IN THE VIRGINIA STATE CORRECTIONAL SYSTEM ON JUNE 30, 1979

#### **NUMBER CONFINED**

On June 30, 1979, 2,302 felons confined in the Virginia Correctional System had served one or more prior felon sentences in Virginia. This represents 29.8 percent of the total 7,725 felons confined on that date. A comparison of this recidivism rate to that of fiscal 1978 (26.4 percent) reveals that the rate has increased.

#### RACE AND SEX

Over half (66.9 percent) of the 2,302 recidivists with a prior Virginia felon sentence were non-white, while 33.1 percent were white. Females constituted 2.7 percent of the total recidivists. Among the 4,703 non-white and 3,022 white felons confined at the end of the fiscal year, there were 1,539 (32.7 percent) non-white and 763 (25.2 percent) white recidivists with prior Virginia felon sentences. Female recidivists constituted 24.9 percent of the total female population confined on June 30, 1979.

#### PRIOR COMMITMENTS

Of the 2,302 recidivists, 72.2 percent had received only one prior felon sentence in Virginia, 19.8 percent had two prior felon sentences, and 8.0 percent had three or more prior felon sentences in Virginia.

#### PAROLE OR PARDON STATUS

There were 745 (32.4 percent) recidivists confined who had committed their present offense while on parole and 368 (16.0 percent) who had been paroled but had been released from parole supervision before committing their present offense. In comparison, 20.0 percent of the recidivists in fiscal 1978 were on parole when committed and 15.6 percent had been discharged from parole supervision.

#### **OFFENSES**

Of the 2,302 Virginia recidivists confined on June 30, 1979, 1,126 or 48.9 percent had committed Offenses Against Persons, while 912 or 39.6 percent had committed Offenses Against Property. This compares with the figures for all felons confined, which reveal that 55.8 percent committed Offenses Against Persons and 33.4 percent committed Offenses Against Property. Burglary (including Statutory) and Robbery (Unspecified) were the most frequent offenses, with 18.1 percent and 14.6 percent, respectively.

#### COURT COMMITTED FROM

Virginia city courts committed 66.5 percent of the confined Virginia recidivists, while the county courts committed 33.5 percent. Richmond and Norfolk, as in the past, led in the city court commitments, with 20.2 percent and 11.3 percent, respectively. Fairfax and Henrico led the county courts with 3.2 percent and 2.8 percent, respectively.

#### AGE

The average age of the 2,302 Virginia recidivists confined on June 30, 1979, was 33.5 years. Those recidivists under the age of 31 constituted 47.7 percent, while the most frequent age was 27 years, with 136 occurrences or 5.9 percent.

#### INTELLIGENCE

A review of the data on intelligence level reveals that 1,072 or 48.5 percent of the recidivists tested were classified in the normal range of intelligence, 20.1 percent were either bright normal or superior and 3.9 percent were severely or moderately retarded.

#### LENGTH OF SENTENCE

Recidivists with prior Virginia sentences were most commonly serving a sentence of six years. The median sentence length was thirteen years and the average was seventeen years (excluding those recidivists confined with life or death sentences).

## FELON RECIDIVISTS (VIRGINIA AND/OR ELSEWHERE) CONFINED IN THE VIRGINIA STATE CORRECTIONAL SYSTEM ON JUNE 30, 1979

#### NUMBER CONFINED

A total of 2,862 recidivists having served one or more prior felon sentences in Mirginia and/or elsewhere were confined on June 30, 1979, representing 37.0 percent of the total felon population in custody of the Virginia Correctional System. This percentage reflects an increase from fiscal 1978, when the overall recidivism rate was 34.0 percent.

#### RACE AND SEX

The racial composition of the confined recidivists was 63.3 percent non-white and 36.7 percent white. The 1,811 non-white recidivists represented 38.5 percent of the total non-white population and the 1,051 white recidivists represented 34.8 percent of the total white population confined on June 30, 1979. Female recidivists constituted 2.7 percent of the total confined recidivists and 30.9 percent of the total female population.

#### PRIOR COMMITMENTS

Over half (65.7 percent) of the recidivists had served only one previous felon sentence in Virginia and/or elsewhere, 22.0 percent had served two prior felon sentences, and 12.3 percent had served three or more prior felon sentences. There were 531 recidivists (18.6 percent) who had served one or more previous misdemeanant sentences.

#### PAROLE OR PARDON STATUS

An analysis of the confined recidivists shows that 745 (26.0 percent) were on parole at the time they committed their present offense, while 368 (12.9 percent) had been paroled from their last sentence but had been released from parole supervision before the new offense was committed.

#### **OFFENSES**

Offenses Against Persons had been committed by 50.3 percent of the confined recidivists and 39.0 percent were confined for Offenses Against Property. Recidivists confined for Violation of Narcotic Drug Laws numbered 209 or 7.3 percent, while 7.7 percent of the total felon population was confined for this offense. The offenses most frequently committed by the confined recidivists were Burglary (including Statutory) and Robbery (Unspecified) with 503 or 17.6 percent and 431 or 15.1 percent, respectively.

#### COURT COMMITTED FROM

Virginia city courts committed 63.9 percent of the recidivists, while the county courts committed 36.0 percent. Among the city courts, Richmond and Norfolk committed the largest number of recidivists, with 520 and 311, respectively. Together, these two cities sentenced 29.0 percent of all recidivists and 45.5 percent of all city-committed repeaters. Of the county courts, Fairfax led in commitments, with 117 (4.1 percent) recidivists.

#### **AGE**

On the average, the 2,862 recidivists were three years older than the total confined population, displaying a mean age of 33.5 years. The most frequent age was 28 years, with 165 occurrences (5.8 percent) and the median age was 31 years. The youngest recidivist in confinement was eighteen.

#### **INTELLIGENCE**

Of all the recidivists tested for intelligence, 1,325 or 48.4 percent were found to be within the normal range, 616 or 22.5 percent were bright normal or superior, and 97 or 3.5 percent were severely or moderately retarded.

#### LENGTH OF SENTENCE

The average length of sentence, excluding recidivists with life or death sentences, was seventeen years. The most frequent sentence length occurring among the confined (Virginia and/or elsewhere) recidivists was five years, with 198 occurrences (6.9 percent).

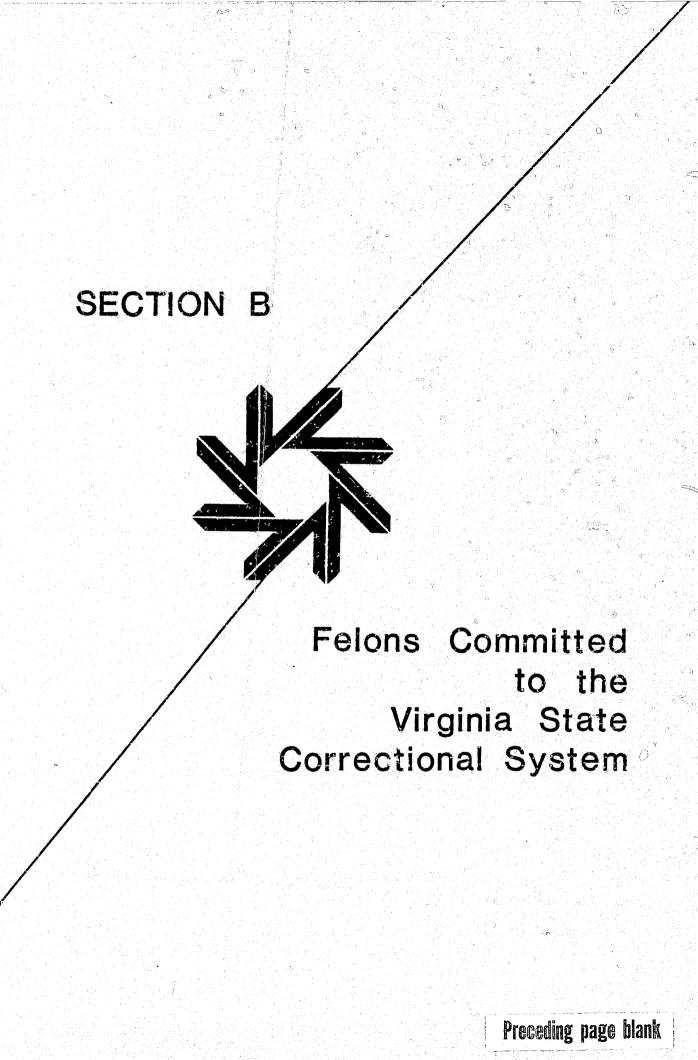


TABLE I
FELONS COMMITTED TO THE VIRGINIA STATE
CORRECTIONAL SYSTEM, BY AGE GROUP ACCORDING TO
RACE AND SEX, FISCAL YEAR ENDED JUNE 30, 1979

AGE	· .	WHITE			N-WHITE		GRAND
15	MALE F	EMALE	TOTAL	MALE FI	EMALE	TOTAL 3	TOTAL 3
16	7	-	7	.3 21	-	21	28
17 18	30 71	2	30 73	47 72	1	48 72	78
19	103	4	107	107	6	113	145 220
20 21	113	1	114	85	7	92	206
22	102	3	105 106	94 76	5 4	99 80	204 186
23	84	3.	87	81	12	93	180
24 25	72 56	2	74 62	83 67	2	85 73	159 135
26	46	1	47	53	9	62	109
27 28	38	2 3 3	40	55	2 5	57	97
29	35 35	3	37 38	49 54	7	54 61	91 99
30	35	3	38	47	10	57	95
31 32	24 21	3	27 22	45 31	3 5	48 36	75 58
33	16	- 2	18	23	2	25	43
34 35	22	3	25	29 20	6	35 22	60
36	21 20	2	21 22	12	2 2 1	14	43 36
37	14	-	14	12		13	27
38 39	22 20	2	22 23	12	1 2	13 11	35 34
40	7	-	7	8	1	9	16
41 42	15	1 2	16 14	8 10	<b>~</b>	8 12	24 26
43	12 10	-	10	8	2	11	21
44	10	=	10	9	. 1	10	20
45 46	9 11	2	11 14	6 3	2	8 3	19 17
47	9	·	9	8	- •	8	17
48 49	7	1	8 4	5 3	1	6 3	14 7
50	5	-	5	i			6
51	5 8	-	8	4	1	1 5	6 13 8 6 5
52 53	4	1	. 5 . 3	<b>3</b> 2	ī	3 3	6
54	3 2 5 8 6 3 3 8 8	-	3 2 5 2 7 3	3	-	3	Š
55 56	5	-	5	6 3	-	6 3	11 5
57	6	1	7	4	-	4	11
58 59	3	-	3	2	1	3	6
60	3	-	2		-	3 2	6
61		ger 🛋	2	2	•	2 2	4
63	3 3 3	-	3 3 3	5	_	2	5
64	3	_	3	2			5 3 5 2
65 67	-			1	1	5 5	2
68		=		1		1	
70	1	- 1	1		·	-	i
72 75	1		1		-	•	1
F1						<del>.</del> 	
TOTAL	1+258	63	1.321	1.297	114	1.411	2.732

TABLE II
FELONS COMMITTED TO THE VIRGINIA STATE CORRECTIONAL SYSTEM
BY LOCATION OF COMMITTING COURT ACCORDING TO RACE AND SEX
FISCAL YEAR ENDED JUNE 30, 1979

COMMITTING COURT	MALE	WHITE	TOTAL	NO MALE F	TOTAL	GRAND TOTAL		
COUNTIES								
ACCOMACK	5		6	12	•	12	18	
ALBEMARLE	14	1	15	6	. •	6.	21	
ALLEGHANY		•		1	-	1	1	
AMELIA	6	-	6	1.	•	1	7	
AMHERST	15	1	16	9	•	9	25	
APPOMATTOX	6		6	3	•	3	9	
ARLINGTON	25	1	26	48	5	53	79	
AUGUSTA	9	-	9	Ø	-		9	
BATH	1		1	1.	-	1	2	
BEDFORD COUNTY	10		10	4	2	6	16	
BLAND	1	S	3		1 •/ <sub>1</sub>		3	
BOTETOURT	8	_	8	•			8	
BRUNSWICK		• • •		1	1	2	2	
BUCHANAN	16	1	17		-	•	17	
BUCKINGHAM	-	-		1		1	1	
CAMPBELL	14	3	15	· · · · · · · · · · · · · · · · · · ·	-	7	22	
CAROLINE	2	-	2	2	-	2	4	
CARROLL	8		9	3	•	3	12	
CHARLES CITY	•	·	<u>.</u>		.v. + <b>-</b> , _		•	
CHARLOTTE	1	•	1	2	<u>.</u>	. 2	3	
CHESTERFIELD	31	3	34	.13	2	15	49	
CLARKE	4		4	1	•	1	5	
CRAIG	-		- '		-		•	
CULPEPER	10	1 1 1 1 1 1 1 1 1 1 1 1 1 1 1 1 1 1 1	11	7	1	8	19	
CUMBERLAND	- 1 m - 1 - 1 - 4	-	4	1	-	1	5	
DICKENSON	<b>1</b>		1		- 1		1	
DINWIDDIE	1	-	1	9	1	10	11	

TABLE II
FELONS COMMITTED TO THE VIRGINIA STATE CORRECTIONAL SYSTEM
BY LOCATION OF COMMITTING COURT ACCORDING TO RACE AND SEX
FISCAL YEAR ENDED JUNE 30, 1979 (Continued)

COMMITTING COURT	WHITE MALE FEMALE		TOTAL	NON-	GRAND TOTAL		
COUNTIES							
ESSEX	1	-	1	4	•	4	5
FAIRFAX COUNTY	113	10	123	53	4	57	180
FAUQUIER	3	•	3	3	•	3	6
FLOYD	2	, <b>J</b>	3	•	-		3
FLUVANNA	5	. •	5	2	•	2	7
FRANKLIN COUNTY	8	-	8	4		4.	12
FREDERICK	13	1	14				14
GILES	2	. •	2		-		2
GLOUCESTER	3		3	3	-	. 3	6
GOOCHLAND	1, 1	-	1		1	6	7
GRAYSON	4	-	4	1	· 100	2	6
GREENE	3		3	1	-	1	4 : 7 <b>4</b> ]
GREENSVILLE	4	•	4	9	2	11	15
HALIFAX	3		3	9	-	9	12
HANOVER	10	-	10	4	_	. 4	14
HENRICO	41		41	24	2	26	67
HENRY	24	1	25	14	2	16	41
HIGHLAND	1		1	-	-	-	1
ISLE OF WIGHT	1	-		13	1	14	15
JAMES CITY	-	-	•	-	-	• •	•
KING AND QUEEN	1		1	3	-	3	4
KING GEORGE	2	•	2	2		2	4
KING WILLIAM	-	•		1	-	1	1
LANCASTER	4		4	1	-	1	5
LEE	4	•	4	-	•	· ·	4
LOUDOUN	16	•	16	7	•	7	23
LOUISA	3	-	3	5	1	6	9

TABLE II
FELONS COMMITTED TO THE VIRGINIA STATE CORRECTIONAL SYSTEM
BY LOCATION OF COMMITTING COURT ACCORDING TO RACE AND SEX
FISCAL YEAR ENDED JUNE 30, 1979 (Continued)

COMMITTING COURT	MALE FE	HITE	TOTAL	NON MALE FE	GRAND TOTAL		
COUNTIES						•	
LUNENBURG		-	· · · · · ·	2	1	3	3
MADISON	Ş	<b>.</b> •.	2	4	•	4	6
MATHEWS	•	-	. •	•	-	•	
MECKLENBURG	6	-	6	14	-	14	20
MIDOLESEX		-	·. • •	•	-		
HONTGOMERY	23	•	23	3		3	26
NANSEMOND	•	-	. •	-	-	•	.=
NELSON	2	.=	2	2	•	2	
NEW KENT	<del>.</del>	-				•	
NORTHAMPTON	2	. 41	2	9		9	13
NORTHUMBERLAND	. •	-		2	1	3	<b>3</b>
NOTTOWAY	1	-	1	6 . s	2	8	9
ORANGE	10		10	2	•	2	12
PAGE	6		6	1	-	1	. 7
PATRICK	11	. 1	12			-	12
PITTSYLVANIA	12	_	12	18	•	18	30
POWHATAN	6		6	3	•	3	9
PRINCE EDWARD	3	. •	3	3	-	.3	6
PRINCE GEORGE	5		5	2.	•	2	7
PRINCE WILLIAM	41	2	43	8		8	51
PULASKI	9	1	10	1	_	, 1	11
RAPPAHANNOCK	3	-	3		•	•	3
RICHMOND COUNTY		-		3		3	3
ROANOKE COUNTY	30	2	32	4	• •	4	36
ROCKBRIDGE	7	-	7	1	•	1	8
ROCKINGHAM	20	1	21	-		•	21
RUSSELL	3	- ·	3			•	3

TABLE II
FELONS COMMITTED TO THE VIRGINIA STATE CORRECTIONAL SYSTEM
BY LOCATION OF COMMITTING COURT ACCORDING TO RACE AND SEX
FISCAL YEAR ENDED JUNE 30, 1979 (Continued)

COMMITTING COURT	HALE FI	WHITE	TOTAL	NOI Male Fi	GRAND TOTAL		
COUNTIES							
SCOTT	7	. •	7	1	-	1	8
SHENANDOAH	2	1	3		-	-	3
SMYTH	10	1	11	1		. 1	12
SOUTHAMPTON	2		2	8	1	9	11
SPOTSYLVANIA	8		8	2	•	2	10
STAFFORD	26		26	2		2	28
SURRY	-			1		1	1
SUSSEX	3		3	5	-	5	1 1 8 1 8 1 1 1 1 1 1 1 1 1 1 1 1 1 1 1
TAZENELL	17	. •	17	1	•	1	18
WARREN	4		4	4	ì	5	9
WASHINGTON	2	-	<b>. 2</b>	-		•	2
WESTHORELAND	2		2	5	1	6	8
WISE	6	1	· · · · 7	2		2	9
WYTHE	8	201 <b>1</b>	9	1	•	1.1	10
YORK	5	1.	6	8	-	8	14
TOTAL COUNTIES	768	38	806	429	33	462	1,268
CITIES							
ALEXANDRIA	14.	1	15	53	2	55	70
BEDFORD CITY	1	-	1		•	-	1
BRISTOL	9		9 ·	3	. 1.		13
BUENA VISTA	2	•	5	•	-	-	2
CHARLOTTESVILLE	6	1	7	18	•	18	25
CHESAPEAKE	43	1	44	50		50	94
CLIFTON FORGE	•	1	1		-		1
COLONIAL HEIGHTS	3	-	3	2	_	. 2	5
COVINGTON		•	•		-	i Line	

TABLE II
FELONS COMMITTED TO THE VIRGINIA STATE CORRECTIONAL SYSTEM
BY LOCATION OF COMMITTING COURT ACCORDING TO RACE AND SEX
FISCAL YEAR ENDED JUNE 30, 1979 (Continued)

COMMITTING COURT	MALE FE	HITE	TOTAL	NOI MALE F	GRAND TOTAL		
CITIES							
DANVILLE	23	1	24	22	1	23	47
EMPORIA	• • • • • • • • • • • • • • • • • • •	-	• •	-	. •	-	•
FAIRFAX CITY	6 • 1		-	•	•	•	•
FALLS CHURCH	-	•		-	•	-	
FRANKLIN CITY	1	-	1		-	-	1
FREDERICKSBURG	7.	•	7	****** <b>*</b>		4	11
GALAX	•	-	•	•	-	₩=	
HAMPTON	15	2	17	35	1	36	53
HARRISONBURG		· . •	-	,	. •	•	•
HOPEWELL	4		4	7	-	7	11
LEXINGTON	· · · · · · · · · · · · · · · · · · ·	•	-	-	· <del>-</del>	-	
LYNCHBURG	35	3	38	55	1	56	94
HARTINSVILLE	3		3	14	3	17	20
NEWPORT NEWS	31	2	33	43	5	48	81
NORFOLK	84	6	90	167	20	187	277
NORTON	-	-	. 🗕 :	1	-	1	1
PETERSBURG	7	• "	7	45	4	49	56
PORTSMOUTH	18		18	74	7.	81	99
RADFORD	2	•	2	3	•	3	
RICHMOND CITY	54	4	58	175	27	202	260
ROANOKE CITY	35	·., 1	36	29	· .4%	33	69
SALEM	11	•	11	3		3	14
SOUTH BOSTON		• :	. t. • v <sub>j</sub>	-		-	
STAUNTON	10	1	11	4	-	4	15
SUFFOLK	4	-	4	31	1	32	36
VIRGINIA BEACH	47	1	48	14	3	17	65
WAYNESBORO	6		6	3		3	9.

TABLE II
FELONS COMMITTED TO THE VIRGINIA STATE CORRECTIONAL SYSTEM
BY LOCATION OF COMMITTING COURT ACCORDING TO RACE AND SEX
FISCAL YEAR ENDED JUNE 30, 1979 (Concluded)

COMMITTING COURT	MALE FE	HITE	TOTAL	NON MALE FE	GRAND TOTAL	
CITIES						
WILLIAMSBURG	\$	•	6	13	1 14	20
WINCHESTER	5		5		•	5
TOTAL CITIES	486	25	511	868	81 949	1,460
OUT OF STATE	4	•	<b>4</b>	<del>-</del>		4
GRAND TOTAL	1.258	63	1 < 321	1,297	114 1.411	2,732

# TABLE III FELONS COMMITTED TO THE VIRGINIA STATE CORRECTIONAL SYSTEM BY OFFENSE ACCORDING TO TERM OF SENTENCE\* FISCAL YEAR ENDED JUNE 30, 1979

OFFENSE	UNDER	YEAR	2 YRS	3 YRS	YRS	5 YRS	6 YRS	7 YRS	YRS	9 YRS	10 YRS
OFFENSES AGAINST PERSONS											
MURDER. IST DEGREE	· '		_	•	-	-					
MURDER, 2ND DEGREE	-	-	-	-	2	7	5	1	1	3	4
MURDER. DEGREE NOT SPECIFIED	)	•		-	-	3	-	1	-	-	3
MURDER. ATTEMPTED	· · ·	•	1	-	2	1	-		1	•	1
HANSLAUGHTER+ VOLUNTARY	•	2	. 1	3	5	11	2	1	5	1	3
MANSLAUGHTER. INVOLUNTARY	-	1	3	-	2	-	-	_		-	
MANSLAUGHTER. UNSPECIFIED		-	-	-	-	1	-	-	-	-	•
RAPE	•	1	3	2	2	11	2	6	5	• • •	3
RAPE, STATUTORY	-	•	-	_	1	-	1	-	.,1	,	1
RAPE. ATTEMPTED		1	1	2	1	2	1	-	3	-	3
ABDUCTION FOR PURPOSE OF RAF	'E -	-		•	-	-	•		-	-	-
CARNAL KNOWLEDGE OF CHILD	ç.					-	1	-	-		1
ROBBERY+ ARMED OR HIGHWAY	-	-	2	4	1	7	1	1	2	5	7
ROBBERY - UNSPECIFIED		4	16	20	40	39	36	7	27	7	44
ROBBERY. ATTEMPTED	-	•	5	3	1	5	3	-	.4	•	1
ASSAULT, FELONIOUS		10	19	16	17	17	8	4	2	1	5
ASSAULT WITH INTENT TO MAIN	-	1	1	1	1				1	•	
MAIMING	-	1	1	1	2	6	· .	1	1	_	2
SHOOT INTO OCCUPIED DWELLING	, -	-	-	1	1	1	· .		•		-
SHOOTING INTO OCCUPIED VEHIC	LE -	2	_	1		· · 1	-	-			-
THREATEN BODILY HARM	-	-	-	-			-	1	-		-
KIDNAPPING			-	-	• •	-				•.	-
ABDUCTION	-	5	1.	3	3	4	2	1	3	1	1
TOTAL OFFENSES AGAINST PERSONS	•	25	54	57	81	116	62	24	56	18	79

# TABLE III FELONS COMMITTED TO THE VIRGINIA STATE CORRECTIONAL SYSTEM BY OFFENSE ACCORDING TO TERM OF SENTENCE\* FISCAL YEAR ENDED JUNE 30, 1979 (Continued)

11 YRS	12 YRS	13 YRS	14 YRS	15 YRS	16 YRS	17 YRS	18 YRS	19 YRS	20-24 YEARS	25-29 YEARS	30-39 YEARS	40-49 YEARS	OVER 49 YRS	LIFE	DEATH	TOTAL
1	, ,				1		-		8	6	4.	9	8	19		58
· 4	3	5	1.	7	3	-	3	-	.20	٠, -	-	1		. •		70
·	_	2	-	1	2	-	1	-	5	5	2	4	6	11	•	46
, 1	•	-	-	: ,	٠	-		-	1		. 1	-	1	-	-	10
	•	-	-	-	-	-		-		-	-		•	. •	•	34
	-	-	-			-	-	-		-	. •	•	•		-	, 6°
-	•	. <del>-</del>		-	-	-	, <b>-</b>	-	. •	-	-		•	-	• 1	1
-	3	-		. 2	2	-	2	-	3	2	3	6	5	9		72
-		, •	-	-	-	-	-	•	-	-	-	-	•	. •	•	4
-	. '•	-	-	1	•	1	-	, <u>,</u>		•	-	•	. •	-	•	16
-		, <b>1</b> ,	· -	-	-	-	•	-	-		1.	1	•	•	-	3
. •	-	-	-	, <b>-</b>	. * <b>-</b> .	-	-	-	-	-	-	• 20	-	-		2
1	2	. 1	-	1	1		-	-	4	-	. 1	1		-	•	42
16	8	. 7	2	9	10	6	3	1	51	5	5	1	5	1	-	340
-	-	. •	-	-	-	-	. 40	-	1	. •	-	•	•	-		23
1	2	2	-	1	4		•	-	5	5	2	-	1		•	122
	•		<b>4</b> 3	-	-	•		. •		•	•		•			5
=		-	1		, <del>.</del>		· •	• .	3	2	•	•	<del></del> 	•		21
•	1,	- 7			-	-	•	•	<del>-</del> .	•	-	<del></del>		-	•	4
-	•	-		-			-	-	-	_	_			-	•	4
		-	•		-				-	-		-	•	: - ·		1
		•	•	1	-	-	· -	-	•	-	•	· .	1	-		2
1	2	1			1	1	-		. 2		4		1	2		36
25	22	19	4	23	24	8	9	1	73	25	23	23	28	42	1	922

OFFENSE	UNDER 1 YR.	YEAR	2 YRS	3 YRS	YRS	5 YRS	6 YRS	7 YRS	8 YRS	9 YRS	10 YRS
OFFENSES AGAINST PROPERTY		e V									
BURGLARY	-	22	78	82	89	71	47	18	29	14	17
BURGLARY. ATTEMPTED	1	-	1	4	1	1	-	•	_	-	·
POSSESSION OF BURGLARY TOOLS	-	1	-	-	1	-	-	•	÷.	-	· .
BREAK AND ENTER	2	2	20	13	22	16	7	· , . 7	10	1	7
BREAK AND ENTER, ATTEMPTED	. •	-	•	1	1		_	•		•	
LARCENY. GRAND (EXCEPT AUTO)	2	13	43	45	43	27	27	4	10	3	7
LARCENY, CERTAIN FARM ANIMAL	s -	1	: -		-	•			-	-	-
ATTEMPTED LARCENY	-	2	S	2		1	[1]	•	-		-
LARCENY, PETTY	-	21	11	2	2	<del></del> .		1			
POSSESSION OF STOLEN GOODS	1	5	9	6	8	5	2	1	1	-	-
LARCENY. THEFT OF AUTO		. 7	16	11	14	11	6	2	3	1	3
USE OF AUTO WITHOUT AUTHORIT	Y -	4	9	6	9	1	•	-	-	-	1
FRAUD & CREDIT CARD THEFT	-	2	11.	4	5	6	3	-	2	-	1
BAD CHECKS	-	1	1	. 4	1	2	3	, · , · 2	1		-
EMBEZZLEMENT	-	1	1	2	-			1	-	-	
ARSON	-	1	3	. 1	4	5	1	1	2		2
PROPERTY DAMAGE OR DESTRUCTI	ON -	-	•	1	•		• ' • '	-	-		- 1
FORGERY OF CHECKS. UTTERING	1	11	28	13	21	16	14	4	5	4	9
COUNTERFEITING, UTTERING		•		-	1	-	-	•	·   • .	-	•
TOTAL OFFENSES AGAINST PROPERT	Y 7	94	233	197	222	162	111	41	63	23	47
OFFENSES AGAINST DECENCY. MORALITY, PEACE, AND GOOD ORDE	R										
SODOMY	-	-	5	2	-	3	3	2	2	-	2
PANDERING AND SOLICITING	-	•	1	1	1	•		-	-		-
CONDUCTING A BANDY HOUSE		S		· · · - ·	•	•		-	· • :		•
PLACE FEMALE FOR PROSTITUTIO	N -	•	1	•		-	, , . · · · · <u>.</u> ·	-	-	·	
INCEST	-		•		•			•	•	•	•

11 YRS	12 YRS	13 YRS	14 YRS	15 YRS	16 YRS	17 YRS	18 YRS	19 YRS	20-24 YEARS	25-29 YEARS	30-39 YEARS	40-49 YEARS	OVER 49 YRS	LIFE	DEATH	TOTAL
9	5	2	1	5	1	1	2	2		2	2	•	2	1	•	506
-	-	-	٠_	•	-		-			•	·			_	•	8
		-	-	-	-	•		-,	. •	•	-	-	•	-		2
2	2	<b>;=</b>	•	4	3	1	•	-	2	2			1	50	-	124
-	-	-	•	-		-	-	-	-				•		•	2
3	-	-	3	2	. 2	-	-	: -	5	•	2	•	1		•	239
-	-			-	. •	-	-			, , , , , , , , , , , , , , , , , , ,	-	., .	•	-	•	1
-	-		, ° -	-	-	-	-	-	•	•					•	8
, =		-	-	•		-	-	-	•	•		•	-	-	•	37
-	2	-		. •	•	•	-	: -	- 1			-	•			40
1.	3	-		•	•	•		· ; •	1	•		-	•	-	•	79
	1	•	-	-	-	-	-			•		•	-			31
· •		1	-	-		-			Î	•			•	-	•	36
	. •	•	-	-	-	-	. ,	-	-	1	-	•	•		•	16
-	. •		-	•	ļ <del>.</del>			-	•	•	-	•		•	•	5
1	1	-	-		1	-	, =		3		-		•	7.0 °	•	26
-					-				-		•	-	-	•	. • • • · · · · · · · · · · · · · · · ·	1
1		7	1		2	•	-	-		Z						132
			_	-	·	-				•			•	-		1
17	14	3	5	11	9	. 2	2	2	13	7	4	-	4	1	-,	1.294
-	1	-	, <b>4</b>	. •	: A +	7	-		2	•	1	. 3	•	-	•	. 26
-	-	-		-		-	-	-	•		_				. •	3
<u>-</u>	. :	-	-	, · .	-	•	-	<b>339</b>	•	-		•	-	-	-	2
			-	1		-	÷	-		•	•	•		-	•	2
٠-,	• •	-	-			-	-	-	1	-	-	. 4		-		1

	OFFENSE			-		4 YRS	` _			8 YRS	9 YRS	10 YRS
	OFFENSES AGAINST DECENCY. MORALITY, PEACE, AND GOOD ORDE	R										
	HOLESTING: INDECENT LIBERTIE	s <b>-</b>	1	5	2	1	3	1		1	•	
	INDECENT EXPOSURE	•	1	2	1			•	-	-	-	1
	TRANSPORT FEMALE - IMMORAL	•	•	-	-		•		-	1	-	. •
	BIGAMY	-		-	1	-		-	-		-	
	CONTRIBUTE TO DELING. OF CHI	LD -	1	-	_				_		•	
	FALSE PUBLIC ALARM (NOT FIRE	) -	•		2		•		-	-		-
	DISCHARGE FIRE ARMS. EXPLOSI	VE -	1	_				-	-	•	•	
	VIOLATING WEAPONS LAWS	-		1			-	-	٠.	•	-	•
	BRANDISHING A FIREARM	. · · . <del>-</del>	1	1	-	, ".	•		_	-	•	•
	POSSESSION OF FIRE ARMS			2			1	1	-	-		
. 1	TOTAL OFFENSES AGAINST DECENCY MORALITY. PEACE, AND GOOD ORDE	R -	7	18	9	2	7	5	2	4	. •	3
	OFFENSES AGAINST PUBLIC JUSTICE AND ADMINISTRATION											•
	CONSPIRACY TO COMMIT A CRIME	-	•		1			-				2
	PERJURY	-	-	3	1	-	-	-		-	-	-
	ACCESSORY AFTER FACT	-		-	···	-	1		-	-		1
	OBSTRUCTING JUSTICE	-	•	1		-			-	-	•	-
	ESCAPE - ATTEMPTED ESCAPE	_	•	-	1	-	-	-	-	-		
	AIDING AN ESCAPE		•	. 1		-	•	•	•		•	
	TOTAL OFFENSES AGAIST PUBLIC JUSTICE AND ADMINISTRATION			5	3		1	-	•	•	•	3
	VIOLATIONS OF TRAFFIC AND VEHICLE LAWS			*								
	HIT AND RUN	-	-	3	2		-	•	-	•		-
	AUTO LICENSE LAWS	· '. •	1	-	. •.	.: •.				-		-
	HABITUAL OFFENDER		132	18	11	4	1	1	-	-	_	

					1 10			~!\ L		, , 0,112	50, 15	,,,,		ou <sub>j</sub>		
YRS	12 YRS	13 YRS	14 YRS	15 YR5	16 YRS	17 YRS	18 YRS	19 YRS	20-24 YEARS	25-29 YEARS	30-39 YEARS	40-49 YEARS	0VE 49 Y	R RS LIFE	DEATH	TOTAL
-		-			•	-	-	•	-	-	-	-		-	. •	14
-	. •	-	-	. •	-	•	. ÷		-	-	· · · · *-	-		<b>.</b>	•	5
. '-	•	-	-	. •	-	•	-	, -	-		•				• .	1
•		. •	•	-	-	•	-		•	•				• . · · · · · · ·	•	1
-		-	. •	-		-				-	, <u>,</u> -			•	•	1
•	-	-	_	. •	IÁL	• ,-		-	•		•			• •	•	2
• •	-	•	•	-	-	· •	-	, . <del>-</del>	•		-	•	•	-		1
-	•			1		-		· ·		-				₹ • 	•	2
		7	-	-	-					•		•		-		2
_					•	:			. * <del>*</del>			•				4,
-	1	•	-	2	+		-	•	3	•	1	3			•	67
				•												
·	<b></b>				-	•		-			_	· · .		_		3
@3	-					•	-	-		-		•		÷ ,		4
1	-	: · <b>-</b>	-	-	_	-	_			•	1	 		_		4
_	, ,	· · ·	-		•				-					-	•	1
-	· .•	•			-		-	-			-	•			•	1.
•	-	-	•	-	•	-	-	-	•	<del></del>	-	•			•	1
. 1		٠				· · · · · · ·						_				
•	. =						·				•	e j				14
									,							
. •	-	-	-	-	-		-	-	•	-	•,	-		- : -	•	5
	-					-		-	-	•	•			-		1
•		-	-		-			-	-	•	-	•			-	167

OFFENSE	UNDER	YEAR	2 YRS	YRS	YRS	5 YRS			B YRS	9 YRS	10 YRS	
VIOLATIONS OF TRAFFIC AND VEHICLE LAWS												
TOTAL VIOLATIONS OF TRAFFIC AND VEHICLE LAWS		133	21	13	4	1	1	•			•	
OFFENSES AGAINST PUBLIC POLICY ECONOMY: AND HEALTH	<b>( •</b>											
OPERATING GAMBLING HOUSE		1	- 428		1	-	•		-	-	_	
ILLEGAL LIQUOR MANUFACTURE		-	-	:		-		•	_	-		
VIOLATION OF NARCOTICS LAWS	1	15	52	30	24	54	15	7	17	4	15	
TOTAL OFFENSES AGAINST PUBLIC POLICY. ECONOMY. AND HEALTH	1	16	52	30	29	54	15	7	17	4	15	
GRAND TOTAL	. 8	275	383	309	334	341	194	74	140	45	147	

<sup>\*</sup>Sentences are shown to the nearest year, with six months or more being rounded up.

Each inmate is categorized by his most serious offense. All of the sentences received by an inmate are accumulated under just one offense category and may therefore actually reflect several different offenses.

11	12	13	14	. 15	- 16	17	18	19	20-24	25-29	30-39	40-49	0 V	ER:		
YRS	YRS	YRS	YRS	YRS	YRS	YRS	YRS	YRS	YEARS	YEARS	YEARS	YEARS	49	YRS L	IFE DEATH	TOTAL

	44	39	25	11	43	35	10	11	3	94	. 33	31	2	6 3	3	43	1	2,732
2 1 1 1 2 2 2 7 2 5 1 2 - 1 259																		
	1	2	3	2	7	. 2	-	_	-	5	1	2		-	1	_		262
	1	2	. 5	2	7	2	-	. =,	-	5	1	2		• ,	1	•	-	259
	•	-	1	-	-	-	-	•	-		-	-		<b>-</b>	•	•,		1
173	-	-	-	-	-			-	-	•				• .	-	•	•	2
173				٠.														
	_		-	_				•	•					<b>=</b>				173

TABLE IV
FELONS COMMITTED TO THE VIRGINIA STATE CORRECTIONAL SYSTEM
BY SENTENCE ACCORDING TO RACE AND SEX
FISCAL YEAR ENDED JUNE 30, 1979

SENTENCE*	WHITE MALE FEMALE	TOTAL	NON-	-WHITE	GRAND TOTAL
UNDER ONE YEAR	4 1	5	2	1 3	8
1 YEAR	150 14	164	98	13 111	275
2 YEARS	176 15	191	169	23 192	383
3 YEARS	150 3	153	137	19 156	309
4 YEARS	165 10	175	144	15 159	334
5 YEARS		1/3	-	13 176	341
	159 6	165	163		
6 YEARS	82 2	84	101		194
7 YEARS	33 2	35	37	2 39	74
8 YEARS	63 3	66	68	6 74	140
9 YEARS	24 -	24	19	2 21	45
10 YEARS	60 2	62	81	4 85	147
11 YEARS	15 -	15	28	1 29	44
12 YEARS	18 -	18	19	2 21	39
13 YEARS	6 1	7	18	- 18	25
14 YEARS	6 -	6	5	- 5	11
15 YEARS	22 -	22	20	1 21	43
16 YEARS	10 -	10	24	i 25	35
17 YEARS	5 -	Š	5	- 5	
· · · · · · · · · · · · · · · · · · ·		3	7	- 7	10
			_		11
19 YEARS	3 -	3			3
20 YEARS	24 2	26	28	2 30	56
21 YEARS	6 -	6	18	- 18	24
22 YEARS	2 -	2	5	- 5	7
23 YEARS	3 -	, 3 ·	1	- 1	4
24 YEARS	2 -	2	1	- 1	3
25 YEARS	6 -	6	10	- 10	16
26 YEARS	<b>.</b> .	3 .	4	- 4	7
27 YEARS	1 -	1	5	- 5	6
28 YEARS	i -	ī	2	- ž	3
29 YEARS	,	i			ĭ
30 YEARS	4 -	4	10	- 10	14
				_	
	<del>-</del>	-	2	- 2	Ž
32 YEARS	1	1	2	- 2	3
33 YEARS	1	1	2	- 2	3
34 YEARS	-	-	1	a i 🗝 ya kwa 📘 ba	1
35 YEARS	1 -	1	3 🗼	- 3	4
36 YEARS	1	1	•	•	1
38 YEARS	-	. 🛨	2	- 2	2
39 YEARS	-	<b>—</b>	1	- 1	1
40 YEARS	9 -	9	2	- 2	11
41 YEARS		•	5	- 5	Š
42 YEARS	1 -	1	i	- i	ž
45 YEARS	3 -	j			3
46 YEARS	2 -	2	1	- 1	3
47 YEARS	1 -	1	_		
		•	,		1
48 YEARS			1	- 1	<u>j</u>
50 YEARS	<u>i</u> -	1	4	- 4	5
51 YEARS	- 3	. <b>3</b> ,	4	- 4	7
52 YEARS	•	. • ,	1	- 1	1
55 YEARS	1	1	· . · •	•	1
56 YEARS		-	2	- 2	2
58 YEARS	•	1	o sa 💂 🦯 a		<u> </u>
60 YEARS			2	- 2	•
61 YEARS		_	ī	- ī	•
			. 1		2 1 2 1 2
68 YEARS			<u>.</u>	<u> </u>	
70 YEARS	2 -	2	•		2

## TABLE IV FELONS COMMITTED TO THE VIRGINIA STATE CORRECTIONAL SYSTEM BY SENTENCE ACCORDING TO RACE AND SEX FISCAL YEAR ENDED JUNE 30, 1979 (Concluded)

SENTENCE *	MALF	WHITE	TOTAL	MAI	NON-WHIT		GRAND TOTAL
73 YEARS	1	_	1		1 -	1	2
75 YEARS	i	_	i				ī
79 YEARS	i.	_	ī			· ·	i
80 YEARS	i	•:					ī
B1 YEARS		_			1	1	ī
89 YEARS	_	-			1 -	i	i
92 YEARS					i -	ĭ	. 1
96 YEARS		-	-		1 -	ī	ī
98 YEARS		_			1 -	1	ī
LIFE	18	. 2	20	7	:3 <b>-</b>	23	43
DEATH	-				1	1	1
GRAND TOTAL	1 • 258	63	1.321	1.29	7 114	1.411	2,732

<sup>\*</sup>Sentences are shown to the nearest year, with six months or more being rounded up.

TABLE V
FELONS COMMITTED TO THE VIRGINIA STATE CORRECTIONAL SYSTEM
BY OFFENSE ACCORDING TO RACE AND SEX
FISCAL YEAR ENDED JUNE 30, 1979

OFFENSE	MALE	WHITE FEMALE	TOTAL	NOT MALE FE	-WHITE	TOTAL	GRAND TOTAL
OFFENSES AGAINST PERSONS							
MURDER. 1ST DEGREE	24	2	26	32		32	58
MURDER, 2ND DEGREE	24	1	25	36	9	45	70
MURDER, DEGREE NOT SPECIFIED	18	2	20	25	1	26	46
MURDER. ATTEMPTED	2	•	2	8		8	10
MANSLAUGHTER. VOLUNTARY	11	3	14	12	8	20	34
MANSLAUGHTER. INVOLUNTARY	3		4	1	1	2	6
MANSLAUGHTER. UNSPECIFIED	1		1	en de la companya de La companya de la co		-	1
RAPE	30	•	30	42	•	42	72
RAPE. STATUTORY	2	-	2	<b>2</b>		2	4
RAPE+ ATTEMPTED	6	•	6	10	•, .	10	16
ABDUCTION FOR PURPOSE OF RAPE	.1		1	2	. '	2	3
CARNAL KNOWLEDGE OF CHILD	1		1	1	•	1	2.
ROBBERY. ARMED OR HIGHWAY	52	2	24	18	•	18	42
ROBBERY. UNSPECIFIED	120	2	122	215	3	218	340
ROBBERY ATTEMPTED	4		4	19		19	23
ASSAULT. FELONIOUS	37	2	39	78	5	83	122
ASSAULT WITH INTENT TO HAIH	4	•	4	1	•	· · · · 1	5
MAIMING	7		7	13	1	14	21
SHOOT INTO OCCUPIED DWELLING	3	•	3	1		1	4
SHOOTING INTO OCCUPIED VEHICLE	3		3			1	4
THREATEN BODILY HARM	•		· · · · · · • · · · • · · · · · · · · ·	1	•	1	1
KIDNAPPING	2		2		-	-	2
ABDUCTION	16		18	18	-	18	36
TOTAL OFFENSES AGAINST PERSONS	343	15	358	536	28	564	922

TABLE V
FELONS COMMITTED TO THE VIRGINIA STATE CORRECTIONAL SYSTEM
BY OFFENSE ACCORDING TO RACE AND SEX
FISCAL YEAR ENDED JUNE 30, 1979 (Continued)

OFFENSE	MALE	WHITE FEMALE	TOTAL		ION-WHIT FEMALE	E	GRAND TOTAL
OFFENSES AGAINST PROPERTY							
BURGLARY	255	4	259	243	4	247	506
BURGLARY, ATTEMPTED	4		4	4	•	4	8
POSSESSION OF BURGLARY TOOLS			•	1	- 1	2	2
BREAK AND ENTER	69	1	70	53	1	54	124
BREAK AND ENTER. ATTEMPTED	1	-	1	1	-	1	2
LARCENY+ GRAND (EXCEPT AUTO)	104	8	112	114	13	127	239
LARCENY. CERTAIN FARM ANIMALS	1	•	1	-	_	<del>-</del>	1
ATTEMPTED LARCENY	2		2	5	1	6	8
LARCENY. PETTY	2	2	4	23	10	33	37
POSSESSION OF STOLEN GOODS	6	1	7	29	4	33	40
LARCENY. THEFT OF AUTO	44		44	33	2	35	· 79
USE OF AUTO WITHOUT AUTHORITY	20	.     •	20	11	•	11	31
FRAUD & CREDIT CARD THEFT	11	4	15	14	7	21	36
BAD CHECKS	10	2	12	3	1	4	16
EMBEZZLEMENT	3	1	4	1		1	S
ARSON	13	1	14	10	2	12	26
PROPERTY DAMAGE OR DESTRUCTION	1		1	-		-	1
FORGERY OF CHECKS. UTTERING	55	8	63	48	21	69	132
COUNTERFEITING. UTTERING	1	•	1			-	1
TOTAL OFFENSES AGAINST PROPERTY	602	32	634	593	67	660	1,294
OFFENSES AGAINST DECENCY. MORALITY. PEACE. AND GOOD ORDER							
SODOMY	18		18	6	2	8	26
PANDERING AND SOLICITING	1	_	1	2		2	3
CONDUCTING A BAWDY HOUSE	_	2	2	_		-	2
PLACE FEMALE FOR PROSTITUTION	1		1	1	•	1	2
INCEST	1	•	1		•	•	1

OFFENSE		HITE	TOTAL		-WHITE	TOTAL	GRAND TOTAL
OFFENSES AGAINST DECENCY. MORALITY. PEACE, AND GOOD ORDER							
HOLESTING; INDECENT LIBERTIES	11	1	12	ž	•	2	14
INDECENT EXPOSURE	3		3	<b>.</b>	- 1 - 1 - 1 - 1 - 1 - 1 - 1 - 1 - 1 - 1	2	5
TRANSPORT FEMALE - IMMORAL	1	-	1			-	1
BIGAMY	1	•	1				1
CONTRIBUTE TO DELING. OF CHILD	1	-	1	•	•	-	1 1 1 1 1 1 1 1 1 1 1 1 1 1 1 1 1 1 1
FALSE PUBLIC ALARM (NOT FIRE)	. 2	-	2	en e	. 45	•	2
DISCHARGE FIRE ARMS+ EXPLOSIVE	1	-	1	•	•		1
VIOLATING WEAPONS LAWS	•	•		2	•	2 **	5
BRANDISHING A FIREARM	1	- 1	1	1	. •	1	
POSSESSION OF FIRE ARMS	2		2	2	•	2	**************************************
TOTAL OFFENSES AGAINST DECENCY MORALITY, PEACE, AND GOOD ORDER	44	3	47	18	2	50	67
OFFENSES AGAINST PUBLIC JUSTICE AND ADMINISTRATION							
CONSPIRACY TO COMMIT A CRIME	2		2	1		3	3
PERJURY	3	1	4	•	-	•	4
ACCESSORY AFTER FACT	S		2	2		2	4
OBSTRUCTING JUSTICE	1		1	•	-	•	1
ESCAPE - ATTEMPTED ESCAPE	1	•	1			•	1
AIDING AN ESCAPE	•	1	i	•	•	•	1
TOTAL OFFENSES AGAIST PUBLIC JUSTICE AND ADMINISTRATION	9	2	.11	3		<b>3</b>	14
VIOLATIONS OF TRAFFIC AND VEHICLE LAWS							
HIT AND RUN	2		5	3		3	5
AUTO LICENSE LAWS		-		1		1.	1
HABITUAL OFFENDER	113	•	113	54		54	167
TOTAL VIOLATIONS OF TRAFFIC AND VEHICLE LAWS	115		115	58	•	58	173

OFFENSE	HALE	WHITE FEHALE	TOTAL		NON-WHITE FEMALE		GRAND TOTAL
OFFENSES AGAINST PUBLIC POLICY. ECONOMY. AND HEALTH							
OPERATING GAMBLING HOUSE	2		2	-		•	2
ILLEGAL LIQUOR MANUFACTURE	-	•		1	-	1	1
VIOLATION OF NARCOTICS LAWS	143	11	154	88	17	105	259
TOTAL OFFENSES AGAINST PUBLIC POLICY, ECONOMY, AND HEALTH	145	11	156	89	17	106	262
GRAND TOTAL	1+258	63	1.321	1,297	114	1+411	2,732

TABLE VI FELONS COMMITTED TO THE VIRGINIA STATE CORRECTIONAL SYSTEM BY MILITARY SERVICE ACCORDING TO RACE AND SEX FISCAL YEAR ENDED JUNE 30, 1979

HILITARY SERVICE	MALE F	WHITE EMALE	TOTAL		N-WHITE EMALE TOTAL	GRAND TOTAL
NO MILITARY SERVICE	877	63	940	10914	112 1-126	2,066
HONORABLE DISCHARGE	177	•	177	131	1 132	309
MEDICAL DISCHARGE	29		29	17	1 18	47
GENERAL DISCHARGE	72		72	59	- 59	131
UNDESIRABLE DISCHARGE	64	-	64	48	- 48	112
HAD CONDUCT DISCHARGE	<b>i.i</b> .	-	11	6	•	17
DISHONORABLE DISCHARGE	9	-	9	• • • • • • • • • • • • • • • • • • •	- 4	13
MEMBER OF ARMED FORCES	17	•	17	18	- 18	35
INFORMATION NOT AVAILABLE	2	•	2		•	2
GRAND TOTAL	1.258	63	1.321	1.297	114 1.411	2.732

TABLE VII FELONS COMMITTED TO THE VIRGINIA STATE CORRECTIONAL SYSTEM BY PAROLE OR PARDON STATUS ACCORDING TO RACE AND SEX FISCAL YEAR ENDED JUNE 30, 1979

PAROLE OR PARDON STATUS		WHITE			NON-WHITE			
AT COMMITMENT	MALE	FEHALE	TOTAL	MALE FE	MALE TOTAL	TOTAL		
ON PAROLE	•	-	•	•		•		
ON CONDITIONAL PARDON	•	•	•	<b>.</b>	•	-		
DISCHARGED FROM PAROLE	58	2	60	81	7 88	148		
DISCHARGED FROM COND. PARDON	•	. · · · - ·		•	•	_		
NONE OF THE ABOVE	1.200	61	1.261	1.216	107 1.323	2.584		
GRAND TOTAL	1 • 258	63	1.321	1+297	114 1,411	2,732		

TABLE VIII
FELONS COMMITTED TO THE VIRGINIA STATE CORRECTIONAL SYSTEM
BY RELIGIOUS PREFERENCE ACCORDING TO RACE AND SEX
FISCAL YEAR ENDED JUNE 30, 1979

RELIGIOUS PREFERENCE	HALE	WHITE	TOTAL	NO! MALE FE	HALE TOTAL	GRAND TOTAL
PROTESTANT	796	48	844	905	99 1.004	1,848
CATHOLIC	126	. 7	133	36	39	172
HEBREW	2	-	2	•	-	2
MOSLEM	•			•		•
HUSLIM	-	-		49	3 52	52
OTHER	27	3	30	17	1 18	48
NO PREFERENCE	304	5	309	286	8 294	603
INFORMATION NOT AVAILABLE	3	•	3	4	<b>-</b>	7
GRAND TOTAL	1+258	63	1.321	1+297	114 1,411	2,732

TABLE IX
FELONS COMMITTED TO THE VIRGINIA STATE CORRECTIONAL SYSTEM
BY TESTED EDUCATIONAL LEVEL AT COMMITMENT ACCORDING TO RACE AND SEX
FISCAL YEAR ENDED JUNE 30, 1979

EDUCATION	MALE	WHITE FEMALE	TOTAL		N-WHITE Emale Total	GRAND TOTAL
ILLITERATE - BEGINNER (0.0 - 4.9)	242	5	247	484	20 504	751
INTERMEDIATE (5.0 - 8.9)	560	33	593	603	79 682	1.275
ADVANCED (9.0 - 11.9)	289	21	310	99	13 112	422
HIGH SCHOOL AND ABOVE (12.0 AND ABOVE)	70	3	73	5	• 5	78
NOT TESTED	97	1	98	106	2 108	206
GRAND TOTAL	1+258	63	1.321	1,297	114 1,411	2,732

TABLE X
FELONS COMMITTED TO THE VIRGINIA STATE CORRECTIONAL SYSTEM
BY INTELLIGENCE ACCORDING TO RACE AND SEX
FISCAL YEAR ENDED JUNE 30, 1979

INTELLIGENCE	MALE FEMALE TOTAL			NON-WHITE MALE FEMALE TOTAL			
SEVERELY RETARDED	3	-	3.	9	-	9	12
MODERATELY RETARDED	17	•	17	94	14	108	125
HORDERLINE	93	7	100	253	38	291	391
DULL NORMAL	193	10	203	272	38	310	513
NORMAL	572	32	604	502	19	521	1,125
BRIGHT NORMAL	561	8	269	85	4	89	358
SUPERIOR	66	S	68	6		6	74
NOT TESTED	53	4	57	76	1	77	134
GRAND TOTAL	1 • 258	63	1.321	1+297	114	1.411	2,732

TABLE XI
FELONS COMMITTED TO THE VIRGINIA STATE CORRECTIONAL SYSTEM
BY STATUS OF PARENTS ACCORDING TO RACE AND SEX
FISCAL YEAR ENDED JUNE 30, 1979

STATUS OF PARENTS	MALE	WHITE FEMALE	TOTAL	NON-WHITE HALE FEMALE TOTAL			GRAND	
LIVING TOGETHER	443	19	462	301	22	323	785	
SEPARATED	60	1	61	174	10	184	245	
DIVORCED	265	12	277	152	12	164	441	
NOT MARRIED	25	2	27	200	19	219	246	
ONE PARENT DECEASED	326	20	346	326	. 33	359	705	
BOTH PARENTS DECEASED	119	7	126	135	17	152	278	
INFORMATION NOT AVAILABLE	20	2	22	9	1	10	32	
GRAND TOTAL	1 • 258	63	1.321	1,297	114	1,411	2.732	

TABLE XII
FELONS COMMITTED TO THE VIRGINIA STATE CORRECTIONAL SYSTEM
BY MARITAL STATUS ACCORDING TO RACE AND SEX
FISCAL YEAR ENDED JUNE 30, 1979

MARITAL STATUS	MAL	WHITE E FEMALE		MALE I	ON-WHITE FEMALE TOTAL	GRAND TOTAL
SINGLE	66	4 15	679	883	49 932	1.611
MARRIED	29	1 18	309	238	16 254	563
SEPARATED	\$	0 10	100	75	36 111	211
DIVORCED	19	4 16	210	88	7 89	299
WIDOWED	1	7 4	21	17	6 23	44
INFORMATION NOT AVAILABLE		2 -	S	2	<b>-</b> 2	4
GRAND TOTAL	1.25	8 63	1.321	1,297	114 1,411	2,732

TABLE XIII
FELONS COMMITTED TO THE VIRGINIA STATE CORRECTIONAL SYSTEM
BY JUVENILE RECORD ACCORDING TO RACE AND SEX
FISCAL YEAR ENDED JUNE 30, 1979

JUVENILE RECORD	MALE FE	HITE	TOTAL		N-WHIT		GRAND TOTAL
NO PREVIOUS JUVENILE RECORD	643	51	694	607	87	694	1,388
YES. OTHER THAN STATE WARD	331	8	339	323	13	336	675
STATE WARD+ TRAINING SCHOOL	249	3	252	345	14	359	611
STATE WARD+ OTHER	35	1	36	22		22	58
INFORMATION NOT AVAILABLE		•	•	•	•		
GRAND TOTAL	1.258	63	1.321	1.297	114	1,421	2,732

TABLE XIV
FELONS COMMITTED TO THE VIRGINIA STATE CORRECTIONAL SYSTEM
BY DRUG AND ALCOHOL HABITS ACCORDING TO RACE AND SEX
FISCAL YEAR ENDED JUNE 30, 1979

DRUG AND ALCOHOL HABITS	MALE	WHITE FEMALE	TOTAL	NON MALE FE	-white	E TOTAL	GRAND TOTAL
HEAVY ALCOHOL USER	263	6	269	216	13	229	498
OCCASIONAL ALCOHOL USER	58	10	68	104	14	118	186
NO RECORD OF ALCOHOL OR DRUGS	28	15	43	62	23	85	128
DRUG USER	33	6	39	109	23	132	171
DRUG & HEAVY ALCOHOL USER	689	14	703	448	20	468	1.171
DRUG & OCCASIONAL ALCOHOL USER	184	12	196	356	21	377	573
INFORMATION NOT AVAILABLE	3		3	2	•	S	5
GRAND TOTAL	1.258	63	1.321	1.297	114	1.411	2,732



Felons Confined in the Virginia State Correctional System

TABLE I
FELONS CONFINED IN THE VIRGINIA STATE
CORRECTIONAL SYSTEM BY AGE GROUP ACCORDING TO
RACE AND SEX, FISCAL YEAR ENDED JUNE 30, 1979

AGE	MALE	WHITE FEMALE	TOTAL	NON MALE FE	-WHITE	TOTAL	GRAND TOTAL
15	e e e e e e e e e e e e e e e e e e e	-	_	1	· . • . ·	1	1
16 17	2 33		. 2 33	17 41	_	17 41	19
18	53 51	2	53	81	ī	82	74 135
19	114	5	116	142	4	146	262
20	149	, 2	151	221	4	225	376
22 21	217	10	217	241 276	5	246 282	463 494
23	202 185	5	212 190	282	13	295	485
24	173	1	174	305	• •	314	488
25	- 181	.6	187	279	7	286	473
26 27	154 131	2 5 2 2 2	156	283	12	295 264	451
28	120	2	136 122	250 225	14	234	400 356
29	107	2	109	228	10	238	347
30	99	2	101	219	10	229	330
31 32	87 74	7	94 80	188 169	7 5	195 174	289 254
33	71	1	72	117	4	121	193
34	66	3	69	99	4	103	172
35	76	1	77	89	7	96	173
36 37	58 45	3	61 46	78 73	2 1	88 74	141 120
38	44	3	47	73 72	1	73	120
39	45	ĭ	46	68	3	71	117
40	38	-	38	46	1	47	85
41	33		33	33	1	34	67
42 43	33 28	5	38 28	34 43	3	38 46	76 74
44	31	1	32	31	ī	32	64
45	30	5	32	33	3	36	68
46	34	2	36	24	3 `	27	63
47 48	22 18	1	22 29	28 22	1	29 22	51 41
49	24	_	Ž4	14	1	15	39
50	15	-	15	15	1	16	31
51	19	•	19	17	1	18	37
52 53	9 16	1	10 16	19 10	ī	19 11	29 27
54	13		13	12	ì	13	26
55	15	_	15 12	17	ī	18	33
56	11	1	12	15 12	· ·	15	27
57 56	9 7	5	9	12 10		12 10	21
59	ξ		9 5 5 9	10	2	12	19 17
60	5 5 9	•	5	8	2	9	14
61				8	-	8	17
62	6	· · · · · <u>-</u>	6	5 7		5	11
63 64	6	-	4	<b>.</b> 3	-	4	13
65	ž		ž		1	5	7
66	1	-	2 1	4 3 2 2	-	3 5 3 2 3	4
67	1		1	2		2	3
68 69	4		4	4	1	خ 1	7
70	_ 3	g gra	3	<b>.</b>			3
73	Ş	•	3 2 1 2	•		•	2
74	•	1	, i <b>l</b>	3	- 1 - 1 - 1 - 1 - 1 - 1 - 1 - 1 - 1 - 1	3	4
76	. 5	•	2			-	2
78 79		_		1		1	11 13 7 7 4 3 7 1 3 2 4 2
					1	•	•
TOTAL	2,939	83	3.022	4.537	166	4,703	7,725

TABLE II
FELONS CONFINED IN THE VIRGINIA STATE CORRECTIONAL SYSTEM
BY LOCATION OF COMMITTING COURT ACCORDING TO RACE AND SEX
FISCAL YEAR ENDED JUNE 30, 1979

COMMITTING COURT	MALE FE	MALE	TOTAL	NON-WHITE HALE FEMALE TOTAL			GRAND TOTAL
COUNTIES							
ACCOMACK	17	1	18	33	-	33	, 51°
ALBEMARLE	26	1	27	22	•	22	49
ALLEGHANY	5		5	2	•	2	7
AMELIA	4		4	3	· .	3	7
AMHERST	25	•	25	21		21	46
APPOMATTOX	4 4	•	4	10 1 8 °	-	8	12
ARLINGTON	56	•	56	90	4	94	150
AUGUSTA	30	2	32	<b>7</b>	-	7	39
BATH	S	-		1	. •	1	3
BEDFORD COUNTY	18	• 📜	18	10	1	11	29
BLAND	1	. +	1	•		•	1
BOTETOURT	11	· · •.	11	•	-	•	
BRUNSWICK	4	-	4	7	1	8	12
BUCHANAN	39	2	41	•	•	-	41
BUCKINGHAM	2	,-	2	2	•	2	4
CAMPBELL	18	. •	18	15	•	15	33
CAROLINE	5	•	5	10	•	10	15
CARROLL	26	1	27	4	-	4	31
CHARLES CITY	1		. ( <b>1</b> , 1)	4	-	4	5
CHARLOTTE	1	· •,	1	· 5	•	5	6
CHESTERFIELD	75	2	77	44	2	46	123
CLARKE	9	·	9	6	-	6	15
CRAIG		_	-		•		
CULPEPER	17	•	17	14	1	15	32
CUMBERLAND	3		3	8	.,	8	11
DICKENSON	7	-	7	1	•	1	6
DINWIDDIE	4	1	5	17	2	19	24

TABLE II
FELONS CONFINED IN THE VIRGINIA STATE CORRECTIONAL SYSTEM
BY LOCATION OF COMMITTING COURT ACCORDING TO RACE AND SEX
FISCAL YEAR ENDED JUNE 30, 1979 (Continued)

COMMITTING COURT	MALE F		TOTAL		N-WHITE	TOTAL	GRAND TOTAL
COUNTES							
ESSEX	2		2	6	· . •	6	8
FAIRFAX COUNTY	182	11	193	136	4	140	333
FAUQUIER	4	•	4	13	-	13	17
FLOYD	_ 2	1	3	1	•	1	4
FLUVANNA	8		8	4	•	4	12
FRANKLIN COUNTY	24	1	25	13	-	13	38
FREDERICK	23	-	23	2	•	2	25
GILES	14	-	14	•	-	•	14
GLOUCESTER	12		12	6	•	. 6	18
GOOCHLAND	4		4	6.		6	10
GRAYSON	10	•	10	6		6	16
GREENE	6		6	1	: ·	1	7
GREENSVILLE	.6		6	26	2	28	34
HALIFA	10	-	10	23		23	33
HANDVER	20	•	20	24	•	24	44
HENRICO	90	-	90	118	3	121	211
HENRY	70	3	73	53	1	54	127
HIGHLAND	1		1		•	-	1
ISLE OF WIGHT	4	<del></del> .	4.	35	1	36	40
JAMES CITY			-	-		-	
KING AND QUEEN	2	•	2	5		5	7
KING GEORGE	<b>5</b>	•	5	6		6	11
KING WILLIAM	3		3	4	•	4	7
LANCASTER	5	1	6	4	-	4	1.0
LEE	13	2 · 🕳	13	•		•	13
LOUDOUN	22		55	15		15	37
LOUISA	4	. '-	4	13	_	13	17

TABLE II
FELONS CONFINED IN THE VIRGINIA STATE CORRECTIONAL SYSTEM
BY LOCATION OF COMMITTING COURT ACCORDING TO RACE AND SEX
FISCAL YEAR ENDED JUNE 30, 1979 (Continued)

COMMITTING COURT	MALE	WHITE	TOTAL	NON Male Fe	-WHIT	E TOTAL	GRAND
COUNTIES							
LUNENBURG	3	•	3	14	1	15	18
MADISON	7	-	7	8	<b>.</b>	8	15
MATHEWS	4		4	•	-		4
MECKLENBURG	16	<b>æ</b>	16	40	_	40	56
MIDDLESEX	1		1		-		1
HONTGOMERY	36	•	36	8	-	8	44
NANSEMOND	5		5	12	•	12	17
NELSON	8	•	8	7		7.	15
NEW KENT	1		1	2	-	s	3
NORTHAMPTON	1	-	1	32	1	33	34
NORTHUMBERLAND	1	•	1	<b></b>		5	6
YAWOTTON	6		6	15	2	17	23
ORANGE	13		13	9		9	22
PAGE	18	-	18	2		2	20
PATRICK	20	1	21	6	-	6	27
PITTSYLVANIA	42	-	42	49		49	91
POWHATAN	12		12	11	-	11	23
PRINCE EDWARD	5	-	5	<b>3</b> .	-	3	8
PRINCE GEORGE	14	-	14	12	-	12	26
PRINCE WILLIAM	56	1	57	26	-	26	83
PULASKI	20	-	20	9	-	9	29
RAPPAHANNOCK	1	-	1	3	•	3	4
RICHMOND COUNTY	3		3	8	-	8	11
ROANDKE COUNTY	86	3	89	19		19	108
ROCKBRIDGE	9		9	2		2	11
ROCKINGHAM	36	3	37	2	_	2	39
RUSSELL	7	•	7	2		2	9

TABLE 11
FELONS CONFINED IN THE VIRGINIA STATE CORRECTIONAL SYSTEM
BY LOCATION OF COMMITTING COURT ACCORDING TO RACE AND SEX
FISCAL YEAR ENDED JUNE 30, 1979 (Continued)

COMMITTING COURT	HALE F	WHITE	TOTAL	NOI MALE FI	N-WHITE EMALE TOTAL	GRAND TOTAL
COUNTIES						
SCOTT	11		11			- 11
SHENANDOAH	5	1	6	-	•	- 6
SHYTH	19	1	20	2	•	2 22
SOUTHAMPTON	6	3	9	48	3 5	1 60
SPOTSYLVANIA	15		15	7		7 22
STAFFORD	33	-	33	10	• 1	0 43
SURRY	•			2		2 2
SUSSEX	5	-	5	17	- 1	7 22
TAZEWELL	26	1	27	5	•	5 32
WARREN	16		16	8	1	9 25
WASHINGTON	21	, l ÷,	21	2	***	2 23
WESTMORELAND	4		4	19	1 2	0 24
WISE	· · · · · · · · <b>13</b> .	-	13	1		1 14
WYTHE	15		15	2	•	2 17
YORK	23		23	15	1 1	6 39
TOTAL COUNTIES	1.599	39	1,638	1+298	32 1.33	2,968
CITIES						
ALEXANDRIA	44	1	45	150	3 15	3 198
BEDFORD CITY	1	**** • •	1			- 1
BRISTOL	17	•	17	7.	no Production	B 25
BUENA VISTA	4	-	4	•	•	- 4
CHARLOTTESVILLE	25	1	26	55	- 5	5 81
CHESAPEAKE	85	3	88	123	2 12	5 213
CLIFTON FORGE		1	1	1	- · · · · · · · · · · · · · · · · · · ·	ì 2
COLONIAL HEIGHTS	8		8	3	1	4 12
COVINGTON		•		•		• · · · · · · · · · · · · · · · · · · ·

TABLE II
FELONS CONFINED IN THE VIRGINIA STATE CORRECTIONAL SYSTEM
BY LOCATION OF COMMITTING COURT ACCORDING TO RACE AND SEX
FISCAL YEAR ENDED JUNE 30, 1979 (Continued)

COMMITTING COURT	MALE	WHITE	TOTAL	MALE FI	N-WHITE EMALE	TOTAL	GRAND TOTAL
CITIES							
DANVILLE	59		59	97	3	100	159
EMPORIA	•	-	•	•	-		•
FAIRFAX CITY	s	-	2	5	-	5	7
FALLS CHURCH	•	•	-		7, • <u>,</u>		-
FRANKLIN CITY	2	-	2	-		•	2
FREDERICKSBURG	16		16	16	1.	17	33
GALAX	•	•	•	•			4.
HAMPTON	62	1	63	142	4	146	209
HARRISONBURG		~		-	•	-	•
HOPEWELL	5	•	5	11	•	11	16
LEXINGTON		-		•		•	•
LYNCHBURG	64	3	67	110	2	112	179
MARTINSVILLE	19	., ., .,	19	47	6	53	72
NEWPORT NEWS	74	3	77	171 .	8	179	256
NORFOLK	199	10	209	578	26	604	813
NORTON	•	-	-	4	-	4	4
PETERSBURG	24	•	24	126	3	129	153
PORTSHOUTH	64	2	66	283	8	291	357
RADFORD	1	-	1	6	-	6	7
RICHMOND CITY	213	11	224	915	57	972	1.196
ROANOKE CITY	130	2	132	121	3	124	256
SALEM	32	-	32	12.		12	44
SOUTH BOSTON		-	-		-	•	
STAUNTON	13	1	14	14	-	14	28
SUFFOLK	8	-	8	96	2	98	106
VIRGINIA BEACH	109	3	112	90	4	94	206
WAYNESBORO		•	17	8.		8.	25

TABLE II
FELONS CONFINED IN THE VIRGINIA STATE CORRECTIONAL SYSTEM
BY LOCATION OF COMMITTING COURT ACCORDING TO RACE AND SEX
FISCAL YEAR ENDED JUNE 30, 1979 (Concluded)

COMMITTING COURT	HALE	WHITE FEMALE	TOTAL	NON MALE FE	HALE TOTAL	GRAND TOTAL
CITIES			•			
WILLIAMSBURG	25	2	27	41	- 41	68
WINCHESTER	13	-	13	6	- 6	19
TOTAL CITIES	1+335	44	1,379	3.238	134 3.372	4,751
OUT OF STATE	5	•	5	1	- 1	6
GRAND TOTAL	2,939	83	3.022	4.537	166 4.703	7,725

OFFENSE	UNDER	YEAR	2 YRS	3 YRS	4 YRS	5 YRS	6 YRS	7 YRS	8 YRS	9 YRS	10 YRS
OFFENSES AGAINST PERSONS											
MURDER, 1ST DEGREE	· •	•				1	•		1	-	1
MURDER. 2ND DEGREE		•			3	7	8	3. ·	8	12	28
MURDER. DEGREE NOT SPECIFIED			1		•	3	1	1	-		9
HURDER, ATTEMPTED	-	-	- · · · · ·	-	2	1	1	2	4	. 3	2
MANSLAUGHTER. VOLUNTARY	-	2	-	· 4	6	8	7	2	· . 7	3	10
MANSLAUGHTER. INVOLUNTARY		-	1	, <u>,</u> ,	4	2	1	1	•	1	1
MANSLAUGHTER. UNSPECIFIED	-	•		-	. •	1		-	•	-	
RAPE	•	, , e	2	2	5	22	7	11	17	3	33
RAPE. STATUTORY	-	-	•	•	1	2	2	1	1		2
RAPE. ATTEMPTED		. •	-	1	5	4	2	1.	4	•	9
ABDUCTION FOR PURPOSE OF RAP	Ε -	. •	-	-	•	<b>.</b>	-	-	1	-	1
CARNAL KNOWLEDGE OF CHILD		·	-	-		2	1		1	÷.	1
ROBBERY - ARMED OR HIGHWAY		•	1	8	8	27	24	20	25	17	55
ROBBERY BANK	-		-	-	-	-	4. · · ·	•	•	-	1
ROBBERY+ UNSPECIFIED			12	16	48	85	63	33	78	38	118
ROBBERY. ATTEMPTED	-	_	4	2	5	11	9	3	7	1	4
ASSAULT, FELONIOUS	-	6	10	11	22	37	20	8	14	3	26
ASSAULT WITH INTENT TO MAIM	-	-		2	1	-		: <del></del>	1		-
MAIMING	·	•	1	-	6	15	2	6	10	2	7
SHOOT INTO OCCUPIED DWELLING	-			3	2	1	1	2	· •	1	1
SHOOTING INTO OCCUPIED VEHIC	LE -	1	-	1	<del></del>	1			1	-	-
ASSAULTING A POLICE OFFICER			-			-		-		-	1
THREATEN BODILY HARM	· ,			-	-	-	-	1		-	
KIDNAPPING		-		_	-			-	•	-	-
ABDUCTION		•	: · ·	. 4	4	11	3	2	8	4	6
ATTEMPTED KIDNAPPING			-	-	•		1	•	-		
EXTORTION	-			•	-	_		1			•
TOTAL OFFENSES AGAINST PERSONS	· , · · · ·	9	32	55	119	241	153	98	188	88	316
		1000			100				4		

11 12 13 14 15 16 17 18 19 20-24 25-29 30-39 40-49 OVER YRS YRS YRS YRS YRS YRS YEARS YEARS YEARS YEARS 49 YRS LIFE DEATH TOTAL

						: 4			• .		•					
2	2	-,	-	2	2	1	2		48	36	68	66	78	246	4	560
5	7	9	4	34	17	7	16	1	79	18	17	12	2	1	-	298
2	4	4	· .	11	6	-	2	1.	38	23	23	25	34	69	2	259
1.	1	2	1	2	3	- 1	-	3	13	3	4	4	2	3		58
1	1	,		1	•	•	-	-	•	-	-	•	-	•	-	52
•	-	-	1	1	. •	. •	-	-	1	•		•	•	•	-	15
=		-	. 🗢	-	-	-	-,	-		•	•		•	•	•	1
4	8	4	7	20	11	2	7	3	37	31.	41	44	67	90	-	478
-	1	-	·	. •	1	-	-	-	1	•	2	1	1	1	•	17
.1	2	-	-	4	1.	2	-	-	5	3	11	6	· , 8 ·	8	-	74
<b>:-</b>	-	1	. •			, a 1	-		• •	1	1	. <b>2</b>		•	-	8
1	. •	-		1	•	1 <del>.</del>	-	. •.	•	•	•	-	•	· · · · · · · · · · · · · · · · · · ·	-	6
15	31	11	15	29	21	17	8	14	97	59	62	44	36	18	-	662
· ; •	, •		1	-	1	. 1	1	•	•		1		•	•	-	6 •
47		28	24.	86		21	20	13	147	63	64	40	36	17	-	1,195
3	3	1		3	2	. 1	- 1	•	4	2	4	1	•	• :	-	71
7	14	6	2	13	11	3	5	5	24	17	17	2	6	1		290
-	1.	•		-	1	•	· -	· •	•	•	•	1		•	-	7
2	6	5	3	5	2	2	-	1	24	3.	8	3	5	1.	•	119
. •	. 1	•	1	7. Z = 7	1	٠, ٠,	. •	•	1		1		•			16
•		-		1	-	. • 	-	•	1	•	-		-	•	. •	6
	. 7	-		-		-		-	-	· ·	. •	. 1	•	•	-	2
-		-		 			-			•			<del></del>		•	1
•	-	_		1		_	-			•	. · · · · · · · · · · · · · · · · · · ·	1	2			- A
1	4	2	• • • • • • • • • • • • • • • • • • •	5	3	2	3		14	6	7	4	4	4	•	101
•	_	•	-			-	· ·					-	•		•	1
91	138	73	- 59	220	129	61	65	41	534	266	331	257	281	459	6	3 4,310

OFFENSE	UNDER	YEAR	2 YRS	YRS	YRS	5 YRS	6 YRS	7 YRS	8 YRS	9 YRS	10 YRS
OFFENSES AGAINST PROPERTY											
BURGLARY	•	6	48	85	136	143	117	55	83	46	89
BURGLARY. ATTEMPTED	1	_	1	4	1	2	1	-	1	_	-
POSSESSION OF BURGLARY TOOLS	·	1	•	2	1	· .	•	•	1	-	•
BREAK AND ENTER		1.1	10	15	31	28	26	15	25	12	15
BREAK AND ENTER. ATTEMPTED		-	-	1	1	1			-	, . •	
LARCENY GRAND (EXCEPT AUTO)		2	30	44	68	68	51	23	36	25	34
ATTEMPTED LARCENY		1	2	1	-	2	1	1	•	-	
LARCENY, PETTY	-	7	4	3	2	1	1	1	-	1	2
SHOPLIFTING		•	-		-	1	-			-	
POSSESSION OF STOLEN GOODS		1	7	8	7	6	6	4	1	2	1
LARCENY, THEFT OF AUTO	• •.	2	6	12	19	19	11	7	8	5	7
USE OF AUTO WITHOUT AUTHORIT	Y -	1	7	5	11	2	3	-	-	3	3
TRANSPORT STOLEN CAR (FEDERA	L) -	-	-				-			-	-
FRAUD & CREDIT CARD THEFT		1	7	2	4	7	2	1	4.	3	2
BAD CHECKS	-	-	1	3	1	2	3	1	2		•
EMBEZZLEMENT			. 1	2	·			1		*** <b>-</b> ,	2
ARSON	-		2	2	6	7	5	2	6	4	9
PROPERTY DAMAGE OR DESTRUCTI	ON -	-	-	1	-	-		-	<b>.</b> .	-	
FORGERY OF CHECKS. UTTERING	-	4	13	16	27	27	32	17	29	11	18
FORGERY OF DOCUMENTS	•	•			-	-		-	-	_	1
COUNTERFEITING. UTTERING	-	•			2	=	-	-		•	-
TOTAL OFFENSES AGAINST PROPERT	Y 1	27	139	206	317	316	259	128	196	110	183
OFFENSES AGAINST DECENCY. MORALITY, PEACE, AND GOUD ORDE	R										
SODOMY	-	•	3	3.	1	7	5	2	3	1	11
PANDERING AND SOLICITING	•	-		1	· . •		•:	1		-	
PLACE FEMALE FOR PROSTITUTIO	N -	. •	1	-	-	-	•		•	•	

11 YRS	12 YRS	13 YRS	14 YRS	15 YRS	16 YRS	17 YRS	18 YRS	19 YRS	20-24 YEARS		30-39 YEARS	40-49 YEARS	OVER 49 YRS	LIFE	DEATH	TOTAL
42	34	29	28	32	26	15	7	9	56	25	30	5	11	6		1.163
•	-	-	•	-	2		-		-	-	-	_	•	3 (4) (4) 	-	13
1	•	•		1			-				•	-			-	7
9	7	8	4	8	7	4	1	2	12	8	6	2	2	-	•	258
· .		-	-	-	-	1			-		Jan 🛖	-	•	-	•	4.
23	14	14	. 7	6	9	5	4	. 7	17	11	10	3	. 2	-	-	513
· ·	-	-	-	-	•	. •	, —.	-	", " <b>1</b>	· -	-	-		-		9
-	-	-		-	-	-	-	-	-	•	•			•	•	22
	-	-	· ·	•	-	. •	•	-	-		-	·	•		•	1
3	3		2	•	-	-1	, u =	•	2	-	•		1		•	55
3	3	1	-	3	2	1		2	3	1	1	1	•	1	-	118
1	- 1	2		-	•	-	1		•	•		-	, · · · . •	1	-	39
, <b>-</b>	1	-	-		.   •		-	•	-	•			•	-	-	1
	1	, 1		-	2	-	-	·	. 1	-	-	-	•	-	•	38
•	1	-	-	-	-	-	•		•	1		-	•		•	15
13	-	, <b>-</b>		-	<b>-</b> .	• •		: - <del>-</del>		•	-	, , , <b>,</b>		-	-	6
, 1	2	1		2	2			· ·	8	2	2	2	•	1		66
-	-	-	***	-	•		-	<b>.</b>	. 1	-	•	-	•	-		2
11	2	4	5	S	4	4	• •	1	9	5	2	1	•	-	•	244
	-	-	_	-,	-	. •	-	. : 🝷	•	•	, , <del>,</del>		•	-	•	1
•	-	-		-	-						-	•	1	-	•	3
94	69	60	46	54	54	31	13	21	110	53	51	14	17	9	-	2.578
											e si Salah da					
3	2	1	-	3	-	1	<b>~</b>	·	4	3	3	5		_	•	61
		_	·		-	-	-	-	-					-		2
	-				-	-	-	-		-		_			•	1

	INDER	YEAR	2 YRS	3 YRS	4 YRS	5 YRS	6 YRS	7 YRS	8 YRS	9 YRS	10 YRS
OFFENSES AGAINST DECENCY. MORALITY, PEACE, AND GOOD ORDER	,										
ADULTERY		-		1	_	1	-		-	-	_
INCEST	.**				•	2	-	•	•	-	-
SEDUCTION			· · · · · · · · · · · · · · · · · · ·	-	-	-	-	-	1	_	
MOLESTING: INDECENT LIBERTIES	-	1	4	4	3	3	2	-	1		•
INDECENT EXPOSURE		1	1	2	-	-		-	-	-	1
TRANSPORT FEMALE - IMMORAL	_	-	-	_	-				1	-	_
BIGAMY	•	•	-	1	-	•	-		•		•
FALSE PUBLIC ALARM (NOT FIRE)	•	-		5	-	<b>€</b> b	-	1	•	_	-
DISCHARGE FIRE ARMS. EXPLOSIV	E -	_	•		•	•		-		-	•
VIOLATING WEAPONS LAWS	i, -	•	. 1		1	•	-	-	-	1	
BRANDISHING A FIREARM	-		1		. * . • *	-		_	•	•	. =.
POSSESSION OF FIRE ARMS		-	5	1	1	1	1	•	1	•	•
TOTAL OFFENSES AGAINST DECENCY MORALITY, PEACE, AND GOOD ORDER	•	2	13	15	6	14	8	<b>4</b>	7	2	12
OFFENSES AGAINST PUBLIC JUSTICE AND ADMINISTRATION											
CONSPIRACY TO COMMIT A CRIME	_	_		. 1		+	-		_	_	1
BRIBERY & ATTEMPTED BRIBERY		•	•	-	•			1		•	<u>.</u>
PERJURY	•	· · · .	1	1	-		-		•		
ACCESSORY AFTER FACT	•	•		-	•	1	_		_	_	1
ESCAPE - ATTEMPTED ESCAPE		•		1	•	-			•	1	
TOTAL OFFENSES AGANST PUBLIC JUSTICE AND ADMINISTRATION		•	1	3	•	1		1	•	1	2

11 YRS	12 YRS	13 YRS	14 YRS	15 YRS	16 YRS		18 YRS	19 YRS	20-24 YEARS	25-29 YEARS	30-39 YEARS	40-49 YEARS	OVER 49 YRS	LIFE	DEATH	TOTAL
. • • · · · · · · · · · · · · · · · · ·	-	•	•	. •	-	-	-	•	-	-	-	-			•	2
•	-	-	•		-	-	-	-	1		•			-	• 1	3
•	-			-	-	• •	-	-	-	•		-	-		•	1
	-	1	-	1					-	-		•		•		50
-	•	•	•		•	-	-		. •	•	4 2	-		•	•	5
-				127 •	1	-	-	. •	-	•	-		•			2
	-	-	•	. •	•,	•	-		•	•	•	-			•	1
-	•		-			٠.	-	, · •.	•				•	•	. •	3
. , 2			-	•	-	-	-			, •.	•	-		-	-	2
1	-	1	-,	1	1	•	-	2 <mark>-</mark>	1	-	2	-	1	1		12
		-	-	-	•	1.	-	* •	-		-	-	•	•	•	1
•	-	•	. •	-		-	. 7		5	1	2	. 5		1		18
6	2	3	-	5	2	1			11	4	. 7	7		2	_	134
									••	-	•	· .		•		134
-	5	-	-	1	-	•	. ] 🚅	•	2		· •	•	-	1	_	8
<u> </u>	-	-	-	`. •	-	•	-	-	1.	-	-	-			•	1
-	, , <del>-</del>		* • •	•	-	•	•	-	•	-	-	-	-	-	•	2
. 1	-		, -	. •	•	-		-	•	* =	2	-	•		•	5
•	-		.=	-	•	-	· •	-	•	· •		-	-	•	-	2 .
1	2		_	•			in the second		•							
					-	-	•	-	2		2		-	1		18

OFFENSE	INDER	1	2	YRS	4	5 YRS	6 YRS	7° YRS	8 YRS	yrs	10 YRS
VIOLATIONS OF TRAFFIC AND VEHICLE LAWS											
HIT AND RUN	•	-	2	2		1	-	1	<b>.</b>	1	1
HABITUAL OFFENDER	-	40	15	13	4		3	1	4	•	-
				:_							
TOTAL VIOLATIONS OF TRAFFIC AND VEHICLE LAWS	-	40	17	15	4	1	3	2	4	1	1
OFFENSES AGAINST PUBLIC POLICY CECONOMY AND HEALTH	•					•					
ILLEGAL LIQUOR MANUFACTURE	-		-	-	-		-	-		-	-
VIOLATION OF NARCOTICS LAWS	i. • • ·	2	32	30	30	100	42	28	42	18	50
VIOLATION OF DOG LICENSE LAW	-	•			•	- ;	•		****	•	•
TOTAL OFFENSES AGAINST PUBLIC POLICY. ECONOMY. AND HEALTH	. •	2	32	30	30	100	42	28	42	18	50
GRAND TOTAL	1	80	234	324	476	673	465	261	437	220	564

<sup>\*</sup>Sentences are shown to the nearest year, with six months or more being rounded up.

Each inmate is categorized by his most serious offense. All of the sentences received by an inmate are accumulated under just one offense category and may therefore actually reflect several different offenses.

11 YRS	12 YRS	13 YRS	14 YRS	15 YRS	16 YRS	17 YRS	18 YRS	19 YRS	-	•	30-39 YEARS		OVER 49 YRS	LIFE	DEATH	TOTAL
-	1				•	· · · · · · · · · · · · · · · · · · ·		•	•	-	•	-	-	-	•	9
1		•	· .					-		•	-	-	_	1		82
. 1	. 1	-			-	•	-	-	•			-	-	1	•	91
								_		The second secon	i vita di salah sa	<u>.</u>			·	
14	17	20	14	25	10	6	7	7	33	23	22	12	8	-		592
-	•	• •	•	1	•	-		-		•	. · · •		<b>.</b>	-		1
14	17	21	14	26	10	6	7	7	33	23	22	12	8	. <b>-</b>		594
207	229	157	119	306	195	99	85	69	690	346	413	290	307	472	6	7,725

TABLE IV
FELONS CONFINED IN THE VIRGINIA STATE CORRECTIONAL SYSTEM
BY SENTENCE ACCORDING TO RACE AND SEX
FISCAL YEAR ENDED JUNE 30, 1979

SENTENCE *	WHITE MALE FEMALE	TOTAL	HALE FE	-WHITE	TOTAL	GRAND TOTAL
UNDER ONE YEAR	1			-	Ţ.	1
1 YEAR	43 4	47	28	5	33	80
2 YEARS	102 7	109	110	15	125	234
3 YEARS	153 4		151	16	167	324
4 YEARS	220 10		230	16	245	476
5 YEARS	297 8		350	18	368	673
6 YEARS	182		261	16	277	465
7 YEARS	105		144	10	154	261
8 YEARS	173		240	16	256	437
9 YEARS	88 2	90	126	4	130	550
10 YEARS	235 S		314	10	324	564
11 YEARS			128	3	131	207
12 YEARS 13 YEARS	89 3 56 2	92 58	134 97	3 2	137 99	229 157
14 YEARS	40 -		77	2	77 79	119
15 YEARS	109		191	5	196	306
16 YEARS	56		136	ž	138	195
17 YEARS	36	36	60	3	63	99
18 YEARS	28 -	28	57	-	57	85
19 YEARS	24 -	24	45	•	45	69
20 YEARS	133 5	138	239	6	245	383
21 YEARS	36 2	38	80	-	80	118
22 YEARS	20 -		52	- 1	52	72
23 YEARS	28 1		35	1	36	65
24 YEARS	17 1		34	•	34	52
25 YEARS	56 1		98	1	99	156
26 YEARS	20 -	20	43	j,	44	64
27 YEARS	16	. 16	36	-	36	52
28 YEARS	11		28	7	28	40
29 YEARS	8 -	. 8	25	. 1	26	34
30 YEARS 31 YEARS	45	45	94 26	1	95 27	140
31 YEARS 32 YEARS	7 -	12.2	24	1	24	34
33 YEARS	14 -	6	17	ī	18	38 24
34 YEARS	9 -		ži	-	21	30
35 YEARS	17	4	46		46	64
36 YEARS	8		24		24	32
37 YEARS	ĭ		10		10	11
38 YEARS	10 -	_ 2	15		15	25
39 YEARS	6 -	6	9	-	9	15
40 YEARS	45 1	46	82	1	83	129
41 YEARS	5 -		23	1	24	29
42 YEARS	5 -	5.	13	<b>#3</b>	13	18
43 YEARS	10 -		14	•	14	24
44 YEARS	3 -	3	5		5	8
45 YEARS	10	10	33	organis 🖛 🕫 🖰	33	43
46 YEARS	4 -	4	3	. ja 🕶 j	3	7
47 YEARS	5 -	2 5	7	-	7	9
48 YEARS	5	• 5	. 8	•	. 8	13
49 YEARS	36	•	10		10	10
SO YEARS	25 1 6 -	26 6 4	39	ì	40	66
51 YEARS	6	•	15	-	15	21
52 YEARS	4	4	4 5 4 7	•	4	8 5 5 10
53 YEARS 54 YEARS			>		5 4	5
SS YEARS	1 2	. 1 3			7	, 5
DO ILAND	·	J	•	_	•	10

TABLE IV
FELONS CONFINED IN THE VIRGINIA STATE CORRECTIONAL SYSTEM
BY SENTENCE ACCORDING TO RACE AND SEX
FISCAL YEAR ENDED JUNE 30, 1979 (Concluded)

SENTENCE*	MALE	WHITE FEMALE	TOTAL	NO MALE F	N-WHITE	TOTAL	GRAND TOTAL
56 YEARS		PEHALE	IUIAL		LHALL		
57 YEARS	1		4	11		11	15
58 YEARS	S		2				2
59 YEARS	*		4	3	-	3 .	7
• • • • • • • • • • • • • • • • • • • •	1	· •.	1	2		. 2	_3
	<i>!</i>	· .		16	1	17	24
	1	•	1	9	•	9	10
62 YEARS	2	-	Z	1		1	3
63 YEARS	1	· .	1	5	-	5	6
64 YEARS	. · · · · · · · · · · · · · · · · · · ·	-	-	2	•	2	2
65 YEARS	3	-	3	15		15	18
66 YEARS	1	-	1	1		1	2
67 YEARS	1	•	. 1	1	. •	1	2
68 YEARS		. •	- Table	2		2	2
69 YEARS	•	-	-	. 1	-	1	1
70 YEARS	4.	-	4.	8	-	8	12
71 YEARS		-	•	3		3	3
72 YEARS	-	•	-	1	•	1	1
73 YEARS	' <b>1</b>		1	. 2	-	. 2	3
74 YEARS	1		1 1	. 3	-	3	4
75 YEARS	1		<b></b>	3		3 %	4
76 YEARS			-	1	-	1	1
77 YEARS	2		2	-	. •		2
79 YEARS	2	-	2	-		-	2
80 YEARS	5	•	5	8	•	8	13
81 YEARS	1	· · · · · · · · · · ·	1	3	• ;	3	4
82 YEARS	-	-	•	1	. · · · · · ·	1	1
B3 YEARS	1		1	-		-	1
85 YEARS		-	-	1	· •	1	ī
86 YEARS	1		1	1		1	2
89 YEARS	1		ì	1	- "	ì	ž
90 YEARS	3		3	i	_	ì	4
91 YEARS		•	•	3		3	3
95 YEARS		-	_	ì	•	ĭ	ĩ
96 YEARS				ī		ī	•
98 YEARS	1	-	•			1	Ž
99 YEARS AND	ABOVE 10	1	11	20		20	31
LIFE	171	4	175	294	3	297	472
DEATH	2,1		2	4.	į	4	- 7/6
GRAND TOTAL	2.939	83	3,022	4.537	166	4.703	7,725

<sup>\*</sup>Sentences are shown to the nearest year, with six months or more being rounded up.

TABLE V
FELONS CONFINED IN THE VIRGINIA STATE CORRECTIONAL SYSTEM
BY OFFENSE ACCORDING TO RACE AND SEX
FISCAL YEAR ENDED JUNE 30, 1979

OFFENSE	MALE	WHITE FEMALE	TOTAL	NON-WHITE HALE FEMALE TOTAL			GRAND TOTAL	
OFFENSES AGAINST PERSONS								
MURDER. 1ST DEGREE	217	8	225	330	5	335	560	
MURDER. 2ND DEGREE	108	3	111	167	20	187	298	
MURDER. DEGREE NOT SPECIFIED	84	7	91	162	6	168	259	
MURDER. ATTEMPTED	18	•	18	39	1	40	58	
MANSLAUGHTER+ VOLUNTARY	23	3	26	19	7	26	52	
MANSLAUGHTER. INVOLUNTARY	8	-	8	6	1	7	15	
MANSLAUGHTER. UNSPECIFIED	1		1		•	•	1	
RAPE	161	1	162	316	•	316	478	
RAPE. STATUTORY	11	. •	11	6		6	17	
RAPE. ATTEMPTED	26		26	48	-	48	74	
ABDUCTION FOR PURPOSE OF RAPE	3	-	3	5	• .	5	8.	
CARNAL KNOWLEDGE OF CHILD	5		5	1		1	6	
ROBBERY+ ARMED OR HIGHWAY	181	3	184	476	ż	478	562	
ROBBERY - BANK	1	•	1	5	· · · · · · · · · · · · · · · · · · ·	5	6	
ROBBERY , UNSPECIFIED	294	5	299	889	7	896	1,195	
ROBBERY. ATTEMPTED	16	•	16	53	2	55	71	
ASSAULT, FELONIOUS	99	1	100	185	5	190	290	
ASSAULT WITH INTENT TO MAIM	4	_	4	3	'., .:•	3	7	
MAIMING	36	-	36	78	5	83	119	
SHOOT INTO OCCUPIES DWELLING	8	•	8	7	1	8	16	
SHOOTING INTO OCCUPIED VEHICLE	5	. •	5	1000	•	1	6	
ASSAULTING A POLICE OFFICER	1		1	1	•	1	2	
THREATEN BODILY HARM	•	•	·	1		1	1	
KIDNAPPING	3	-	3	· · · · · · · · · · · · · · · · · · ·	and the second	1	4	,
ABDUCTION	55	1	56	45		45	101	
ATTEMPTED KIDNAPPING	1		1	•	-			
EXTORTION	2		2	1		1	3	
TOTAL OFFENSES AGAINST PERSONS	1,371	32	1,403	2+845	62	2,907	4,310	

TABLE V
FELONS CONFINED IN THE VIRGINIA STATE CORRECTIONAL SYSTEM
BY OFFENSE ACCORDING TO RACE AND SEX
FISCAL YEAR ENDED JUNE 30, 1979 (Continued)

OFFENSE	HALE	WHITE FEMALE	TOTAL	MALE F	N-WHIT	ETOTAL	GRAND TOTAL
OFFENSES AGAINST PROPERTY							
BURGLARY	537	5	542	619	2	621	1,153
BURGLARY ATTEMPTED	6	-	6	7	•	7	13
POSSESSION OF BURGLARY TOOLS	3		3	3	1	4 .	7
BREAK AND ENTER	140	2	142	116		116	258
BREAK AND ENTER. ATTEMPTED	1	•	1	3	-	3	4
LARCENY. GRAND (EXCEPT AUTO)	219	6	225	271	17	288	513
ATTEMPTED LARCENY	3		3	· <b></b>	•	6	9
LARCENY. PETTY	1	2	3	15	4	19	22
SHOPLIFTING	•		-	1	-	1	·
POSSESSION OF STOLEN GOODS	9	-	9	41	5	. 46	55
LARCENY, THEFT OF AUTO	63	• .	63	53	2	55	118
USE OF AUTO WITHOUT AUTHORITY	21		21	18	-	18	39
TRANSPORT STOLEN CAR (FEDERAL)	1	•	1	• • • • • • • • • • • • • • • • • • •	= 1	•	1
FRAUD & CREDIT CARD THEFT	11	. 5	16	16	6	22	38
BAD CHECKS	10	2	12	2	1	3	15
EMBEZZLEMENT	3	2	5	1	-	1	6
ARSON	39	2	41	23	2	25	66
PROPERTY DAMAGE OR DESTRUCTION	2	eg et 🕳	2	-	•		2.
FORGERY OF CHECKS. UTTERING	83	13	96	119	29	148	244
FORGERY OF DOCUMENTS	1	•	1	•	-		ing sa
COUNTERFEITING. UTTERING	S		2	1	•	1	3
TOTAL OFFENSES AGAINST PHOPERTY 1	+155	39	1.194	1.315	69	1.384	2,578

### TABLE V FELONS CONFINED IN THE VIRGINIA STATE CORRECTIONAL SYSTEM BY OFFENSE ACCORDING TO RACE AND SEX FISCAL YEAR ENDED JUNE 30, 1979 (Continued)

OFFENSE		WHITE	TOTAL	NON MALE FE		GRAND TOTAL	
OFFENSES AGAINST DECENCY. MORALITY, PEACE, AND GOOD ORDER		•					
SODOMY	40		40	19	2	21	61
PANDERING AND SOLICITING	1	1.	2		•	* * ;.	2
PLACE FEMALE FOR PROSTITUTION	1	-	1,	•	•		3
ADULTERY	· · · · <b>i</b> ·	•	1	1	•		2
INCEST	2		2	1		1	3
SEDUCTION	•		•	1	•	1.	1
HOLESTING: INDECENT LIBERTIES	16	. 1	17	3	•	3	20
INDECENT EXPOSURE	4		4	1	-	1	5
TRANSPORT FEMALE - IMMORAL	1	-	1	1	-	1	2
BIGAMY	1		. 1	•	•	•	1
FALSE PUBLIC ALARM (NOT FIRE)	2	-	2	1	•	1	3
DISCHARGE FIRE ARMS. EXPLOSIVE	1			1	•	1	2
VIOLATING WEAPONS LAWS	3	• •	3	9	-	9	12
BRANDISHING A FIREARM			-	1	-	1	1
POSSESSION OF FIRE ARMS	4	-	4	14		14	18
TOTAL OFFENSES AGAINST DECENCY MORALITY. PEACE. AND GOOD ORDER	77	2	79	<b>53</b>	2	55	134
OFFENSES AGAINST PUBLIC JUSTICE AND ADMINISTRATION			•				
CONSPIRACY TO COMMIT A CRIME	3		3	4	1	5	**
BRIBERY & ATTEMPTED BRIBERY	-			1	-	1	<b>.</b>
PERJURY	2		2	•	•	-	2
ACCESSORY AFTER FACT	2	•	2	3	-	3	5
ESCAPE - ATTEMPTED ESCAPE	2	- 1	2		-	•	5
TOTAL OFFENSES AGANST PUBLIC JUSTICE AND ADMINISTRATION	9	•	9	8,	1	9	18

## TABLE V FELONS CONFINED IN THE VIRGINIA STATE CORRECTIONAL SYSTEM BY OFFENSE ACCORDING TO RACE AND SEX FISCAL YEAR ENDED JUNE 30, 1979 (Concluded)

OFFENSE	MALE	WHITE FEMALE	TOTAL		N-WHITE EMALE T	OTAL	GRAND TOTAL
VIOLATIONS OF TRAFFIC AND VEHICLE LAWS							
HIT AND RUN	3	-	3	6	•	6	9
HABITUAL OFFENDER	62	•	62	20	•	20	82
TOTAL VIOLATIONS OF TRAFFIC AND VEHICLE LAWS	65	•	65	26	•	26	91
OFFENSES AGAINST PUBLIC POLICY. ECONOMY. AND HEALTH							
ILLEGAL LIQUOR MANUEACTURE	-			1	•	1	1
VIOLATION OF NARCOTICS LAWS	262	10	272	288	32	320	592
VIOLATION OF DOG LICENSE LAW	•		- 4	1	-	1	
TOTAL OFFENSES AGAINST PUBLIC POLICY. ECONOMY. AND HEALTH	262	10	272	290	32	322	594
GRAND TOTAL	2,939	83	3,022	4+537	166 4	.703	7,725

TABLE VI FELONS CONFINED IN THE VIRGINIA STATE CORRECTIONAL SYSTEM BY MILITARY SERVICE ACCORDING TO RACE AND SEX FISCAL YEAR ENDED JUNE 30, 1979

MILITARY SERVICE	MALE F	WHITE EHALE	TOTAL		N-WHITE EMALE TOTAL	GRAND TOTAL
NO MILITARY SERVICE	1.937	- 82	2.019	3,582	164 3.746	5,765
HONORABLE DISCHARGE	398	1	399	458	1 459	858
MEDICAL DISCHARGE	60	. , -	60	55	1 56	116
GENERAL DISCHARGE	193		193	165	- 165	358
UNDESTRABLE DISCHARGE	202		202	155	- 155	357
BAD CONDUCT DISCHARGE	31		31	18	- 18	49
DISHONORABLE DISCHARGE	50		20	18	- 18	38
MEMBER OF ARMED FORCES AT TIME OF OFFENSE	73		73	56	- 56	129
INFORMATION NOT AVAILABLE	25		25	30	- 30	55
GRAND TOTAL	2,939	83	3,022	4+537	166 4.703	7,725

TABLE VII FELONS CONFINED IN THE VIRGINIA STATE CORRECTIONAL SYSTEM BY PAROLE OR PARDON STATUS ACCORDING TO RACE AND SEX FISCAL YEAR ENDED JUNE 30, 1979

PAROLE OR PARDON STATUS AT COMMITMENT	HALE F	WHITE	TOTAL	HALE FE	N-WHIT	E	GRAND TOTAL
ON PAROLE	235	5	240	492	13	505	745
ON CONDITIONAL PARCON	1	•	<b>1</b>	•		* <b>-</b>	1
DISCHARGED FROM PAROLE	125	2	127	232	9	241	368
DISCHARGED FROM COND. PARDON		•			, a 🖜	•	•
NONE OF THE ABOVE	2.578	76	2.654	3+813	144	3,957	6,611
GRAND TOTAL	2,939	83	3.022	4,537	166	4,703	7,725

TABLE VIII
FELONS CONFINED IN THE VIRGINIA STATE CORRECTIONAL SYSTEM
BY RELIGIOUS PREFERENCE ACCORDING TO RACE AND SEX
FISCAL YEAR ENDED JUNE 30, 1979

RELIGIOUS PREFERENCE	HALE	WHITE FEMALE	TOTAL	NOM MALE FE	N-WHITI EMALE	E TOTAL	GRAND TOTAL
PROTESTANT	1.869	60	1,929	3,069	129	3.198	5,127
CATHOLIC	256	14	270	137	. 4	141	411
HEBREW	5	•	5	6	. •	6	11
MOSLEM	•	-	-	31	•	31	31
MUSLIM	4	•	4	186	8	194	198
OTHER	57	2	59	70	2	72	131
NO PREFERENCE	688	4	692	924	20	944	1,636
INFORMATION NOT AVAILABLE	60	3	63	114	3	117	180
GRAND TOTAL	2,939	83	3,022	4,537	166	4.703	7,725

TABLE IX
FELONS CONFINED IN THE VIRGINIA STATE CORRECTIONAL SYSTEM
BY TESTED EDUCATIONAL LEVEL AT COMMITMENT ACCORDING TO RACE AND SEX
FISCAL YEAR ENDED JUNE 30, 1979

EDUCATION	MALE FE	WHITE EMALE	TOTAL		N-WHITE EMALE TOTAL	GRAND TOTAL
ILLITERATE - BEGINNER (0.0 - 4.9)	490	7	497	1+436	32 1,468	1.965
INTERMEDIATE (5.0 - 8.9)	1.568	41	1.609	2,293	90 2,383	3,992
ADVANCED (9.0 - 11.9)	562	19	581	270	21 291	872
HIGH SCHOOL AND ABOVE (12.0 AND ABOVE)	87	6	93	15	- 15	108
NOT TESTED	235	10	242	523	23 546	788
GRAND TOTAL	2•939	83	3.022	4,537	166 4.703	7,725

TABLE X
FELONS CONFINED IN THE VIRGINIA STATE CORRECTIONAL SYSTEM
BY INTELLIGENCE ACCORDING TO RACE AND SEX
FISCAL YEAR ENDED JUNE 30, 1979

INTELLIGENCE	MALE	WHITE FEMALE	TOTAL		ION-WHIT FEMALE	E TOTAL	GRAND TOTAL
SEVERELY RETARDED	5	-	5	49	•.	49	54
MODERATELY RETARDED	41		41	244	21	265	306
BORDERLINE	170	9.	179	686	45	731	910
DULL NORMAL	363.	18	381	1.006	52	1.058	1,439
NORMAL	1.416	37	1.453	2,004	31	2.035	3,488
BRIGHT NORMAL	644	9	653	352	5	357	1.010
SUPERIOR	201	4	205	43	•	43	248
NOT TESTED	99	6	105	153	12	165	270
GRAND TOTAL	2,939	83	3.022	4,537	166	4.703	7,725

TABLE XI
FELONS CONFINED IN THE VIRGINIA STATE CORRECTIONAL SYSTEM
BY STATUS OF PARENTS ACCORDING TO RACE AND SEX
FISCAL YEAR ENDED JUNE 30, 1979

STATUS OF PARENTS	MALE	WHITE FEMALE	TOTAL	NO MALE F	N-WHIT EMALE	E	GRAND TOTAL
LIVING TOGETHER	1.053	26	1.079	1.124	27	1.151	2.230
SEPARATED	154	3	157	658	19	677	834
DIVORCED	657	14	671	534	13	547	1.218
NOT MARRIED	64	. 2	66	580	28	608	674
ONE PARENT DECEASED	742	24	766	1+220	50	1.270	2,036
BOTH PARENTS DECEASED	232	10	242	356	26	382	624
INFORMATION NOT AVAILABLE	37	4.	41	65	3	68	109
GRAND TOTAL	2,939	83	3,022	4,537	166	4.703	7,725

TABLE XII
FELONS CONFINED IN THE VIRGINIA STATE CORRECTIONAL SYSTEM
BY MARITAL STATUS ACCORDING TO RACE AND SEX
FISCAL YEAR ENDED JUNE 30, 1979

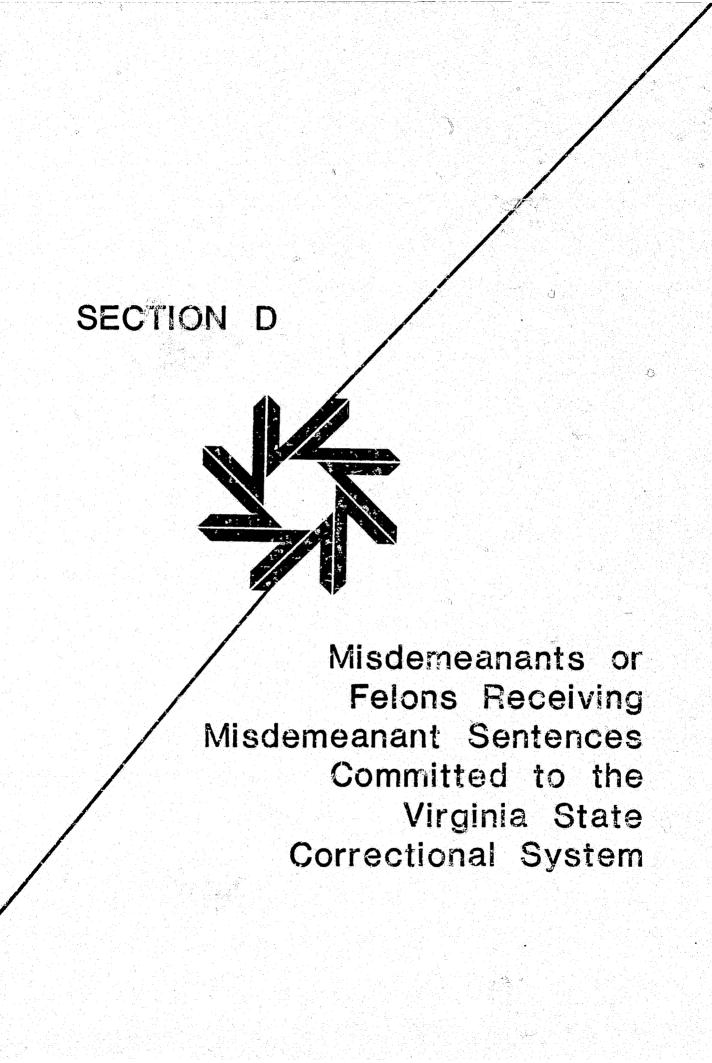
MARITAL STATUS	MALE	WHITE FEMALE	TOTAL		-WHITE HALE TOTAL	GRAND
SINGLE	1+471	23	1.494	3+056	71 3,127	4,621
MARRIED	772	19	791	830	22 852	1.643
SEPARATED	235	12	247	337	47 384	631
DIVORCED	400	21	421	247	9 256	677
MIDOWED	59	8	67	66	17 83	150
INFORMATION NOT AVAILABLE	 2	•	2	<b>.</b> .	1	3
GRAND TOTAL	2,939	83	3.022	4+537	166 4.703	7.725

TABLE XIII
FELONS CONFINED IN THE VIRGINIA STATE CORRECTIONAL SYSTEM
BY JUVENILE RECORD ACCORDING TO RACE AND SEX
FISCAL YEAR ENDED JUNE 30, 1979

JUVENILE RECORD	MALE F	WHITE EMALE	TOTAL	NO MALE F	N-WHITE EMALE TOTAL	GRAND TOTAL
NO PREVIOUS JUVENILE RECORD	1+285	68	1.353	1.825	113 1.938	3,291
YES. OTHER THAN STATE WARD	783	7	790	1.187	28 1.215	2,005
STATE WARD. TRAINING SCHOOL	687	7	694	1.268	22 1.290	1,984
STATE WARD. OTHER	99	•	90	112	1 113	203
INFORMATION NOT AVAILABLE	94	1	95	145	2 147	242
GRAND TOTAL	2,939	83	3,022	4,537	166 4,703	7,725

TABLE XIV
FELONS CONFINED IN THE VIRGINIA STATE CORRECTIONAL SYSTEM
BY DRUG AND ALCOHOL HABITS ACCORDING TO RACE AND SEX
FISCAL YEAR ENDED JUNE 30, 1979

DRUG AND ALCOHOL HABITS	MALE	WHITE FEMALE	TOTAL		ON-WHIT FEMALE	E	GRAND TOTAL
HEAVY ALCOHOL USER	637	13	650	675	23	698	1,348
OCCASIONAL ALCOHOL USER	280	14	294	654	19	673	967
NO RECORD OF ALCOHOL OR DRUGS	147	20	167	367	24	391	558
DRUG USER	153	9.	162	674	42	716	878
DRUG & HEAVY ALCOHOL USER	1.243	14	1.257	1.035	25	1.060	2,317
DRUG & OCCASIONAL ALCOHOL USER	439	12	451	1.060	28	1.088	1,539
INFORMATION NOT AVAILABLE	40	1	41	72	5	77	118
GRAND TOTAL	2.939	83	3.022	4,537	166	4.703	7,725



Preceding page blank

TABLE I
MISDEMEANANTS OR FELONS RECEIVING MISDEMEANANT SENTENCES
COMMITTED TO THE MAJOR INSTITUTIONS, CORRECTIONAL FIELD UNITS
OR THE VIRGINIA CORRECTIONAL SENTER FOR WOMEN
BY AGE GROUP ACCORDING TO RACE, YEAR ENDED JUNE 30, 1979

	co	TOTAL MMITMEN	ITS	MAJO	R INSTITUT	IONS		RRECTION.			ORRECTION R FOR WO	
AGE GROUP	White	Non- White	Total	White	Non- White	Total	White	Non- White	Total	White	Non- White	Total
16 – 17	4	1	5	_	<del>-</del>		4	1	5	-	<del>-</del>	// <b>-</b>
18 — 19	87	43	130	3	3	6	80	39	119	4	1	<b>5</b>
20 – 24	207	181	388	8	15	23	183	148	331	16	18	34
25 – 29	78	86	164	4	7	11	67	67	134	7	12	19
30 – 34	44	36	80	_	1	1	41	29	70	3	6	9
35 – 39	33	25	58	1	3	4	28	18	46	4	4	8
40 44	22	12	34	1	1	2	20	9	29	1	2	3
45 – 54	28	17	45	3	5	8	21	8	29	4	4	8
55 and over	6	5	11	2	2	4	4	2	6	-	· . 1	1
Unknown	_	1	1	-		_	_	1	1	- 1		
TOTAL	509	407	916	22	37	59	448	322	770	39	48	87

TABLE II
MISDEMEANANTS OR FELONS RECEIVING MISDEMEANANT SENTENCES
COMMITTED TO THE MAJOR INSTITUTIONS, CORRECTIONAL FIELD UNITS
OR THE VIRGINIA CORRECTIONAL CENTER FOR WOMEN, BY OFFENSE
ACCORDING TO RACE, YEAR ENDED JUNE 30, 1979

	COI	TOTAL COMMITMENTS Non-			MAJOR INSTITUTIONS Non-			CORRECTIONAL FIELD UNITS Non-			VA. CORRECTIONAL CENTER FOR WOMEN Non-		
OFFENSES	White	White	Total	White	White	Total	White	White	Total	White	White	Total	
OFFENSES AGAINST PERSONS		Į.											
Murder, Attempted	1	4	1		<del></del>		1		1	••	••	••	
Manslaughter, Voluntary	2	2	4	<del></del>			2	1	3		1	1	
Manslaughter, Involuntary	3	2	5		••		3	1	4	••	1	1	
Manslaughter, Attempted		1	1	-	<u>.</u>		••	1	1			••	
Rape		2	2				••	2	2			••.	
Rape, Statutory	1	1	2				1	1	2				
Rape, Attempted	1	2	3		<u>.</u>		1	2	3				
Abduction of Female for Purpose of Committing Rape		1	1		••			1	1			· · · · · · · · · · · · · · · · · · ·	
Robbery, Armed or Highway	1	2	3	••	-		1	2	3		<del></del>		
Robbery, Other or Unspecified	9	2	11		<b>.</b> ••		9	2	11				
Assault, Felonious or Aggravated	10	8	18		1	1	10	7	17		·		
Maiming	1	3	4				1	3	4	·			
Shooting into Occupied Dwelling	1	1	2		1	1	1	-	1			-	
Assault and Battery .	40	27	67	5	5	10	35	21	56		1	1	
Throwing Missiles at Moving Object	2	·	2				2	• • •	2				
Unlawful Wounding	3	3	6	-	1	1	3	2	5	, · · · ·		-	
Assaulting a Police Officer	1	3	4		*	<del></del>	1	3	4			••	
Abduction	2	1	3	••	••	,	2	1	3				
Kidnapping, Attempted		1	1	<u> </u>	<b></b>		••	1	1				
TOTAL	78	62	140	5	8	13	73	51	124		3	3	

- 00 -

TABLE II
MISDEMEANANTS OR FELONS RECEIVING MISDEMEANANT SENTENCES
COMMITTED TO THE MAJOR INSTITUTIONS, CORRECTIONAL FIELD UNITS
OR THE VIRGINIA CORRECTIONAL CENTER FOR WOMEN, BY OFFENSE
ACCORDING TO RACE, YEAR ENDED JUNE 30, 1979 (Continued)

		CO	TOTAL MAJOR COMMITMENTS INSTITUTIONS Non- White White Total White White 7			)NS	Non-			VA. CORRECTIONAL CENTER FOR WOMEN Non-			
	OFFENSES	White	White	Total	White	White	Total	White	White	Total	White	White	Total
	OFFENSES AGAINST PROPERTY Burglary, Including Statutory	50	48	98	wi.e.	1	1	49	46	95	1	1	2
	Burglary, Attempted	1	•• ••	1		1.00	-	1	· · · · · · · · · · · · · · · · · · ·	1	••		••
	Possession of Burglarious Tools	-	1	1	••	•	••		1	1		••	••
	Break and Enter	30	13	43	1		1.	27	13	40	2		2
	Break and Enter, Attempted	,	1	1		••		**	1	1	••	·	••
	Larceny, Grand (except Auto)	64	41	105		•	**	52	38	90	12	3	15
	Larceny, Attempted	. 1	1	2			-	1		1		1	1
	Larceny, Petty	38	68	106	2	2	4	32	61	93	4	5	9
	Pickpocketing		1	1		-	•	-	1	1			
	Shoplifting		10	10	· · · · .	1	1	-	3	3		6	6
) (0)	Larceny, Unspecified	2	2	4		••	••	2	2	4			
_	Possession of Stolen Goods	4	6	10				4	6	10			
	Larceny, Theft of Auto	12	1	13	1	••	1	11	1	12	-		
	Use of Auto without Authority of Owner	11	12	23	•	1	1	10	11	21	1	••	1
	Tampering with Auto	1	2	3		1	1		1	2		••	,
	Fraud and Credit Card Theft	7	13	20		••	-	5	6	11	2	7	9
	Bad Checks	7	14	21		1	1	7	4	11		9	9
	Embezzlement	2	1	3	••			2	1	3	**		••
	Malicious Destruction or Damage to Property, Vandalism	4	2	6	1	1	2	3	1				••
	Threatening Destruction or Damage to Property	1		1	•	(qua		1	•	1			
	Trespassing	17	11	28	1	2	3	15	9	24	1		1
	Forgery of Checks, Uttering	21	22	43	· . · · <u></u>	1	1	16	17	33	5	4	9
	Forgery of Other Documents	8	1	9	3 4 5 T	· · · · · · ·	- 1-2	6	1	7	2		2
	Counterfeiting, Uttering	1	2	3				1 `	2	3			
	TOTAL	282	273	555	6	11	17	246	226	472	30	36	66

- 87 -

TABLE II
MISDEMEANANTS OR FELONS RECEIVING MISDEMEANANT SENTENCES
COMMITTED TO THE MAJOR INSTITUTIONS, CORRECTIONAL FIELD UNITS
OR THE VIRGINIA CORRECTIONAL CENTER FOR WOMEN, BY OFFENSE
ACCORDING TO RACE, YEAR ENDED JUNE 30, 1979 (Continued)

	TOTAL COMMITMENTS Non-			MAJOR INSTITUTIONS Non-			CORRECTIONAL FIELD UNITS Non-			VA. CORRECTIONAL CENTER FOR WOMEN Non-		
OFFENSES	White	White	Total	White	White	Total	White	White	Total	White		Total
OFFENSES AGAINST DECENCY, MORALITY, PEACE AND GOOD ORDER												
Sodomy	2	2	4	<del></del>			2	2	4	-		••
Prostitution	1.	·	1						••	1	••	1
Incest	1	-	1	••	-	-	1		1			44
Indecent Exposure	2	2	4			· · · ·	2	2	4	· · · · · · · · · · · · · · · · · · ·		1.0
Non-Support		3	3		<b></b>				••		3	3
Contributing to Delinquency of Child	13	2	15	••	1		13	1	14			••
Disorderly Conduct	1	1	2				1	1	2		: 	
Breach of Peace	••	1	1	••	1	1						
Cruelty to Animals	1		1			••	. 1		1		-	•
Sale, Possession, Exhibiting Obscene Matter	1	-	1	• • • • • • • • • • • • • • • • • • •		••	1	••	1			
Misuse of Telephone	••	1	1								1	1
Weapons Law, Violations of	· ·	1	1					1	1		••	
Brandishing a Firearm	6		6				6	••	6			
TOTAL	28	13	41	·	2	2	27	7	34	1	4	5
OFFENSES AGAINST PUBLIC JUSTICE AND ADMINISTRATION		N .										-
Perjury, False Swearing	1	**************************************	1						-	1		1
Contempt of Court	2	3	5	1	2	3	1	1	2			
Resisting Arrest	1	1	2		1	1	1		1		-	<b></b> .
Destroying Evidence	2	1	3				2	1	3			
Failure to Answer Summons	* . · · · · · ·	2	2		1	1	· · <del></del>	1	1	-		
Obstructing Justice		2	2	. 1	2	2		••		-		
Escape - Attempted Escape	3		3	1	••	. 1	2		· · <sub>1, 1</sub> , 2		-	
Violation of Prison Rules	••	1	1		1	1						
TOTAL	9	10	19	2	7	9	6	3	9	1		1

TABLE II
MISDEMEANANTS OR FELONS RECEIVING MISDEMEANANT SENTENCES
COMMITTED TO THE MAJOR INSTITUTIONS, CORRECTIONAL FIELD UNITS
OR THE VIRGINIA CORRECTIONAL CENTER FOR WOMEN, BY OFFENSE
ACCORDING TO RACE, YEAR ENDED JUNE 30, 1979 (Continued)

	col	TOTAL MMITMEN Non-	NTS	INS	MAJOR STITUTIONO	ons		RECTION IN THE PROPERTY IN THE			ORRECT R FOR W Non-	
OFFENSES	White	White	Total	White	White	Total	White	White	Total	White	White	Total
VIOLATING TRAFFIC AND VEHICLE LAWS												
Driving under Influence of Intoxicants	13	1 1	14	1	1	2	11	••	11	1		1
Hit and Run	5	1	6		•••		5	1	6	-		
Reckless Driving and Speeding	. 1	2	3				1	2	3			-
Failure to Stop for Red Light or Stop Sign		1	1	•	1	1		••				
Failure to Stop for Police or Police Vehicle	1	•	1		<u>.</u>		1	. *	1		-	•
Violation of Traffic Laws (Unspec.)	1	1	2		1	1	1		1	• • • •		
Driving after Permit Revoked	10	9	19	4.	4	8	6	5	11			
Habitual Traffic Offender	7_	3	10	1		1	6	3	9	-		
TOTAL	38 .	18	56	6	7	13	31	11	42	1	•-	1
OFFENSES AGAINST PUBLIC POLICY, ECONOMY AND HEALTH												
Operating Gambling House or Game	1	••	1				1		1	·		
Illegal Manufacture of Liquor	1		1	••			1		1			. :-
Illegal Possession of Liquor	1	••	1				1	, se 🚑 🔗	1			
Other ABC Violations	,	2	2							**:	2	2
Violation of Narcotic Drug Laws	59	22	81	2		2	53	19	72	4	3	. · . 7
Violation of Drug Laws (Other than Narcotics)	2	1	3					1	1	2		2
Violation of Trust Fund Laws	1	· · · · · ·	1	1	••	1						
TOTAL	65	25	90	3		3	56	20	76	6	5	11
MISCELLANEOUS OFFENSES Violation of Probation, Parole or Pardon;												
Offense Unknown	9	6	15		2	2	9	4	13		-	
TOTAL	9	6	15		2	2	9	4	13		**	
GRAND TOTAL	509	407	916	22	37	59	448	322	770	39	48	87

00

TABLE III
MISDEMEANANTS OR FELONS RECEIVING MISDEMEANANT SENTENCES
COMMITTED TO THE MAJOR INSTITUTIONS, CORRECTIONAL FIELD UNITS
OR THE VIRGINIA CORRECTIONAL CENTER FOR WOMEN
BY LOCATION OF COMMITTING COURT ACCORDING TO RACE
YEAR ENDED JUNE 30, 1979

	C	TOTAL COMMITMENTS			MAJOR INSTITUTIONS			CORRECTIONAL FIELD UNITS Non-			VA. CORRECTIONAL CENTER FOR WOMEN		
COUNTIES	White	Non- White	Total	White	Non- White	Total	White	Non- White	Total	White	Non- White	Total	
Albemarle	3	••	3	••		<b></b>	3	•••	3	••			
Alleghany	3	1	4				3	1	4				
Amelia	• • • • • • • • • • • • • • • • • • •	3	3					3	3	ring Talah da <b>as</b>			
Amherst	9		9	1	<b></b>	1	5	•	5	3	••	3	
Arlington	2	2	4	_	•••		1	1	2	1	1	2	
Augusta	4	1	5			•	1	1	2	3		3	
Bedford	7	1	8				7	1	8			••	
Bland	1	1	2		-		1	1	2		_		
Botetourt	1	1	2				1	1	2	••		••	
© Brunswick	-	1	1	-			_	1	1				
Buchanan	7	-	7	-	••	-	7		7		••	••	
Campbell	6	1	7	**	-	••	5	1	6	1		1	
Caroline	2	3	5	••	· · · · ·	en de la companya de La companya de la co	2	3	5	••	_		
Carroll	32	2	34	1		1	25	1	26	6	1	7	
Charles City	1.	and the same	1	garage (			1		1				
Charlotte	1	7	8	1	_	1		1	1		6	6	
Chesterfield	10	6	16				10	4	14	· · ·	2	2	
Clarke	1		1	••	**		1		1	••	-	••	
Cuipeper	4	2	6	••		-	3	2	5	1		1	
Fairfax County	17	13	30			••	15	11	26	2	2	4	
Fauquier	1		1				1	-	1				
Fluvanna	3		4	. at 🛶 🖰 .		•	3	1	4				
Franklin County	3	1	4				3	1	4	14 . 1 . 1 . 1 . 1 . 1 . 1 . 1 . 1 . 1 .	-		
Frederick	2	-	2	<u>.</u>	••		2		2		-		

TABLE III
MISDEMEANANTS OR FELONS RECEIVING MISDEMEANANT SENTENCES
COMMITTED TO THE MAJOR INSTITUTIONS, CORRECTIONAL FIELD UNITS
OR THE VIRGINIA CORRECTIONAL CENTER FOR WOMEN
BY LOCATION OF COMMITTING COURT ACCORDING TO RACE
YEAR ENDED JUNE 30, 1979 (Continued)

		TOTAL DMMITMEN Non-			MAJOR NSTITUTIO Non-		F	RECTION IELD UNIT Non-	<b>S</b> .	CENT	ORRECTION OF THE PROPERTY OF T	OMEN
COUNTIES	White	White	Total	White	White	Total	White	White	Total	White	White	Total
Goochland	6	19	25	6	19	25		••				
Grayson	11	2	13		••	••	10	2	12	1		1
Greensville	3	6	9		••		3	6	9	••		# 5 5 5 5 5 5 5 5 5 5 5 5 5 5 5 5 5 5 5
Halifax	4	6	10	•••	-		4	6	10	-		••
Henrico	33	25	58	2	1	3	31	24	55			
Henry	4	6	10	· ·		••	3	5	8	1	1	2
Isle of Wight	1	2	3	1	<b></b>	1		, * * * * <b>-</b> * •			2	2
King William		1	1					1	1	••		
Loudoun	9	1	10		1	1	9	••	9		***	••
Louisa	6		6	1		1	4		4	1		1
Lunenburg	2	-	2	••	•		•			2	1 - 1 - 1 - 1 - 1 - 1 - 1 - 1 - 1 - 1 -	2
Madison	2		2		. · · ·		2		2	· · · · · · · · · · · · · · · · · · ·		••
Mathews	1	••	1	· · · · · · · · · · · · · · · · · · ·		-	1	••	1		•• ·	4
Mecklenburg	3	5	8		1	1	3	3	6		1	1
Montgomery	12	1	13			••	12	1	13			
Nottoway	5	1	6	1		1	4	1	5	••		•
Orange	2	••	2				2		2			
Patrick	5	••	5				5	-	5			
Pittsylvania	8	7	15			. , .	7	7	14	1		1
Powhatan	5	11	16	5	11	16			-		••	
Prince Edward		1	1	_	• • • • • • • • • • • • • • • • • • •						1	1
Prince George	1		1	1		1		••				
Prince William	7	1	8	-			6	1	7	1		1
Pulaski	6	•	6		<u>.</u>	-	6		6			

00

# CONTINUED

10F3

TABLE III
MISDEMEANANTS OR FELONS RECEIVING MISDEMEANANT SENTENCES
COMMITTED TO THE MAJOR INSTITUTIONS, CORRECTIONAL FIELD UNITS
OR THE VIRGINIA CORRECTIONAL CENTER FOR WOMEN
BY LOCATION OF COMMITTING COURT ACCORDING TO RACE
YEAR ENDED JUNE 30, 1979 (Continued)

		CC	TOTAL DMMITMEN Non-	TS	IN	MAJOR STITUTION Non-	IS		RRECTION IELD UNIT Non-			ORRECTIO ER FOR WO Non-	
	COUNTIES	White	White	Total	White	White	Total	White	White	Total	White	White	Total
	Rappahannock	1		1	-			1	-	1	-		
	Roanoke County	12	-	12	1		. 1	10	••	10	1		1
	Rockbridge	1	-	1	-			1		1			-
	Rockingham	1		1			-	1		ì		-	•
	Smyth	22		22		••		21		21	1	-	1
	Southampton		1	1	-				1	1	••	••	
	Spotsylvania	3	6	9			•	3	6	9	•• ·		
	Stafford	6		6		•••		6	••	6		, ( <b></b> ) ≥	- ·
86	Sussex		1	1	••	1	1			- 1 - <del>- 1</del>			
ï	Tazewell	5	••	5				5		5		•	••
	Warren	2	-	2			••	2	•	2	enter de metro de la companya del companya de la companya del companya de la com	<b></b>	
	Washington	9		9	-			8	-	8	1	-	1
	Westmoreland	1	1	2	-			1	1	2			i i i
	Wythe	10	1	11	••	-		10	1	11			
	York	2	3	5	-	••	••	2	2	4		1	1
	TOTAL COUNTIES	331	155	486	21	34	55	283	103	386	27	18	45
	CITIES Alexandria	1	8	9	<del>-</del>	••	<u>.</u>	1	8	9	•		
	Bedford	1		1				1	<b>-</b>	1	eligi 🛶 🗓		
	Bristol	6	••	6				5		5	1	-	1
	Buena Vista	4	· · · · · · · · · · · · · · · · · · ·	4	***		<u>.</u>	- 2		2	2		2
	Charlottesville	11	20	31	androne (1966) Name of <mark>F</mark> rank	1	1	10	16	26	1	3	4
	Chesapeake	9	13	22	1. 1			9	13	22	•		•
	Clifton Forge	<u>.</u>	1	1	4				1	1			

TABLE III
MISDEMEANANTS OR FELONS RECEIVING MISDEMEANANT SENTENCES
COMMITTED TO THE MAJOR INSTITUTIONS, CORRECTIONAL FIELD UNITS
OR THE VIRGINIA CORRECTIONAL CENTER FOR WOMEN
BY LOCATION OF COMMITTING COURT ACCORDING TO RACE
YEAR ENDED JUNE 30, 1979 (Continued)

		CC	TOTAL MMITMEN Non-	TS	in	MAJOR ISTITUTION Non-	VS.		RRECTION IELD UNIT Non-			ORRECTION OR WORK	
	CITIES	White	White	Total	White	White	Total	White	White	Total	White	White	Total
	Danville	1	5	6		••		1	2	3		3	3
	Emporia		3	3	<b></b>	en in en			3	3			
	Fredericksburg	<b>3</b> - 1	6	9			••	3	6	9	-	••	
	Galax	2		2	-	••		2	<b>-</b>	2			
	Hampton	13	33	46		-		13	25	38	10 mm 1 m	8	8
	Hopewell	1	1	2	•••			••• ·	1	1	1	-	1
	Lynchburg	17	18	35	1		1	15	16	31	1	2	3
1	Martinsville	1	2	3.	4.0	-	-	1	2	3	• • ·		
87	Newport News	4	5	9		1	1	3	4	7	1		1
1 -	Norfolk	23	52	75	-			22	50	72	1	2	3
	Petersburg	4	4	8	***	-	•	3	2	5	1 .	2	3
	Portsmouth	3	10	13			••	3	9	.12		1	1
	Radford	2		2	••	••	-	2	••	2	••		
	Richmond	15	41	56				15	34	49	-	7	7
	Roanoke	20	13	33		-		19	13	32	1		1
	Salem	5	-	5	•		••	5	••	5			· ·
	Staunton	9		9		••		7	•••	7	2	•••	2
	Suffolk	3	11	14	•		-	3	9	12		2	2
	Virginia Beach	6	2	8	<b>.</b>			6	2	8		••	••
	`Waynesboro	5	1	6	•	-		5	1	6	<b></b>		
	Williamsburg	2	1	3	-	1	1	2	·	-2	••		-
	Winchester	7	2	9				7	2	9	1. 1		
	TOTAL CITIES	178	252	430	1	3	4	165	219	384	12	30	42
	GRAND TOTAL	509	407	916	22	37	59	448	322	770	39	48	87

### TABLE IV MISDEMEANANTS AND FELONS RECEIVING MISDEMEANANT SENTENCES COMMITTED TO MAJOR INSTITUTIONS YEAR ENDED JUNE 30, 1979

INSTITUTION				1				NUMBER
JAMES RIVER.					 	 		57
POWHATAN							100	
MCV SECURITY								
TOTAL MAJOR	INSTIT	rutio	NS					59


#### TABLE V BREAKDOWN OF MISDEMEANANT COMMITMENTS ACCORDING TO TYPE OF OFFENSE YEAR ENDED JUNE 30, 1979

OFFENSE	TOTAL COMMITMENTS	MAJOR CORRECTIONAL INSTITUTIONS FIELD UNITS	VA. CORRECTIONAL CENTER FOR WOMEN
Misdemeanant Offense	390	57 302	31
Felon Offense	522	1 465	56
Unknown	4	1 3	•
TOTAL	916	59 770	87

TABLE VI
MISDEMEANANTS AND FELONS RECEIVING MISDEMEANANT SENTENCES
COMMITTED TO THE MAJOR INSTITUTIONS, CORRECTIONAL FIELD UNITS
OR THE VIRGINIA CORRECTIONAL CENTER FOR WOMEN, ACCORDING TO
TYPE OF COMMITTING COURT, YEAR ENDED JUNE 30, 1979

COMMITTING COURT	TOTAL INSTITUTIONS	MAJOR INSTITUTIONS	CORRECTIONAL FIELD UNITS	VA. CORRECTIONAL CENTER FOR WOMEN
General District Courts	238	33	176	29
Juvenile and Domestic Relations Court	36	3	30	<b>3</b>
Circuit Courts	642	23	564	55
TOTAL	916	59	770	87





Felon Recidivists (Va.)
Committed to the
Virginia State
Correctional System

TABLE I
RECIDIVISTS (VA.) COMMITTED TO THE VIRGINIA STATE
CORRECTIONAL SYSTEM BY AGE GROUP ACCORDING TO
RACE AND SEX, FISCAL YEAR ENDED JUNE 30, 1979

AGE		WHITE MALE FEMALE	TOTAL	HALE FE	-WHITE	TOTAL	GRAND TOTAL
18 19		ī	1	3	-	3	1
20 21		2 -	2 10	6	•	6	2 16
22 23		7 -	7	11 21		11 21	18 31
24 25		9 <b>-</b> 14 <b>-</b>	9 14	15 13	1	15 14	24 28
26		10 -	10	13	i	14	24
27 28		R <b>-</b> 7 -	8 7	13 15 12	1	15 13 15	23 20
29 30		11 -	11 11	15 9	4	134	26 24
31 32		7 -	7	20 6	1 2	21 8	28 12
33		5 <b>-</b>	5 6	1 16	, <u>, , , , , , , , , , , , , , , , , , </u>	2 18	7 24
35		4 -	4	9	4	6	13
36 37		8 -	8 4	5 5 4 6	1	5	14
38 39		5 <u>1</u> 7 -	6 7	6	1	4 7	10 14
40 41		5 1	- 6	3	•	4 3	4
42 43		1 -	1	4	-		9 5, 8 5 4
44		5 - 2 - 2 -	5 2 2 2	3 2 1 3		3 2 1 3 4	5
46				1	-	1	3
47		1 -	1 1	4	-	3	34521632151232
50	7 70 - 3		-	2 1	-	2	2
51 52		3	3	- 3 - 3		2 1 3 3	6
53 54			-	I	1	2	5
55	1.0	3 -	3	1 2	-	5	5
56 57			-	1 1 2		2 1 2	5
58 59		1 -	1	2	•	2	3 2
60			-	i	•	i 1	1
64		- ī	ī	i		1	ż 1
67 68			•	1	-	1	1
70		1			• / · 🕏 - j.		1
TOTAL	Line in the	177 4	181	257	16	273	454

TABLE II
RECIDIVISTS (VA.) COMMITTED TO THE VIRGINIA STATE CORRECTIONAL SYSTEM
BY LOCATION OF COMMITTING COURT ACCORDING TO RACE AND SEX
FISCAL YEAR ENDED JUNE 30, 1979

	LISCAL					
COMMITTING COURT	HA	WHITE LE FEMALE	TOTAL	NO MALE F	N-WHITE EMALE TOTAL	GRAND TOTAL
COUNTIES						
ACCOMACK			•		•	•
ALBEMARLE		2	- 2	1	- 1	3
ALLEGHANY			•		•	
AMELIA		5 .	<b>-</b> 2	•		2
AMHERST		2 .	<b>-</b> 2		- 1	3
APPOHATTOX		з .	- 3			3
ARLINGTON		1	- 1	。 (1) (1) (1) (1) (1) (1) (1) (1) (1) (1)	8	9
AUGUSTA		. •	-		•	•
BATH		•	•	•	•	•
BEDFORD COUNTY		1	- 1	1	- 1	2
BLAND		•	-	. • /		•
BOTETOURT		1	- 1	•	•	1
BRUNSWICK		•	•	· · · · · · · · · · · · · · · ·	•	
BUCHANAN		2	• ; 2		-	2
BUCKINGHAM		<u>.</u>	•	<b> </b>	- 1	3
CAMPBELL		5	- 5	3	3	8
CAROLINE		1	- 1		-	1
CARROLL		2	<b>-</b> 2			2
CHARLES CITY		•	- -	-	-	
CHARLOTTE			•	-	_	
CHESTERFIELD		1	- 1	5	- 5	6
CLARKE		1	- 1			1
CRAIG		•	- ( -			•
CULPEPER		5	- 5	•	•	5
CUMBERLAND			•. · · · · · · · · · · · · · · · · · · ·	-	• * * * •	
DICKENSON		. 🚅 📑 .	•			-
DINWIDDIE		•	-	2	- 2	2

TABLE II
RECIDIVISTS (VA.) COMMITTED TO THE VIRGINIA STATE CORRECTIONAL SYSTEM
BY LOCATION OF COMMITTING COURT ACCORDING TO RACE AND SEX
FISCAL YEAR ENDED JUNE 30, 1979 (Continued)

COMMITTING COURT	MALE	WHITE FEMALE	TOTAL	NON MALE FE	GRAND TOTAL		
COUNTIES							
ESSEX	•		•	•	•	•	
FAIRFAX COUNTY	15	1	-, 16	7	-	7	23
FAUQUIER	÷ ÷	•	•	•	* * * * * * * * * * * * * * * * * * *	•	•
FLOYD			-	-	•	•	1 14
FLUVANNA	1	•	1 · 1	1	•	1	. 2
FRANKLIN COUNTY	2	-	2	1	•	1	3
FREDERICK	-	•	-	-	-	•	•
GILES	· , 😓		•	<b>-</b> .	•	•	
GLOUCESTER	1. -			1	• .	1	
GOOCHLAND	. 1	•	1	4 - 1 - 1 - 1 - 1 - 1 - 1 - 1 - 1 - 1 -	. •	-	1
GRAYSON		-		•		•	•
GREENE	-	-		1	÷	1	1
GREENSVILLE	. 1	•	1:1	2	40	2	3
HALIFAX	1		1	1	-	1	2
HANOVER	2	-	5	1	- ' - '	1	3
HENRICO	8	-	8	9	- 1	9	1.7
HENRY	5	-	5	4	•	4	9
HIGHLAND	1		1	•	-	-	
ISLE OF WIGHT	1	-	1	2	-	S	3
JAMES CITY		-	-		-	: <b>-</b> ;	
KING AND QUEEN	-	-	-	-	<b>.</b> •	. • .	•
KING GEORGE	-			1	. 🗕 . *	1	1.
KING WILLIAM		-		· · · · ·	<del>-</del>	-	
LANCASTER	1		1		<b>-</b>	-	1
LEE	_	•		• · · · · · · · · · · · · · · · · · · ·		. • .	-
LOUDOUN	3	•	3	3	•	3	6
LOUISA		•	•	_	-	 	-

TABLE II

RECIDIVISTS (VA.) COMMITTED TO THE VIRGINIA STATE CORRECTIONAL SYSTEM
BY LOCATION OF COMMITTING COURT ACCORDING TO RACE AND SEX
FISCAL YEAR ENDED JUNE 30, 1979 (Continued)

COMMITTING COURT	MALE FEMALE	TOTAL	NON-WHITE MALE FEMALE TOTAL	GRANE)
COUNTIES				
LUNENBURG			•	
MADISON	•			
MATHEWS	-			
MECKLENBURG	· · · · ·	•	3	3
MIDDLESEX		· · • · · .		`~`
MONTGOMERY	1	1.		ì
NANSEMOND	-	-		•
NELSON	1 -	1	- 1	2
NEW KENT		•		-
NORTHAMPTON	•		1 - 1	1
NORTHUMBERLAND	<u> </u>	•	1 - 1	1
NOTTOWAY	•	•	2 - 2	.2
ORANGE		1		1
PAGE	•	•		•
PATRICK	2 -	2		2
PITTSYLVANIA	3 -	3	2 - 2	5
POWHATAN	. 1	1	•	1
PRINCE EDWARD	1	1	1 - 1	2
PRINCE GEORGE	•	-		-
PRINCE WILLIAM	5 •	5	2 - 2	7
PULASKI	1	1		1
RAPPAHANNOCK	1	1		1
RICHMOND COUNTY				
ROANOKE COUNTY	6 •	6	1	7
ROCKBRIDGE				
ROCKINGHAM	4 -	4		4
RUSSELL		•		•

TABLE II
RECIDIVISTS (VA.) COMMITTED TO THE VIRGINIA STATE CORRECTIONAL SYSTEM
BY LOCATION OF COMMITTING COURT ACCORDING TO RACE AND SEX
FISCAL YEAR ENDED JUNE 30, 1979 (Continued)

COMMITTING COURT	MALE FI	WHITE EMALE	TOTAL	NON- MALE FEI	-WHITE HALE TOTAL	GRAND TOTAL
COUNTIES						
SCOTT	1		1	•	<u> </u>	1
SHENANDOAH	in a second	•	•			-
SMYTH	•				•	
SOUTHAMPTON	•	•	•	3	- 3	3
SPOTSYLVANIA	1		1			1
STAFFORD	2	•	5	•	-	5
SURRY	•	•				
SUSSEX		-	•	•		
TAZEWELL	3		3	1	<b>-</b> 1	4
WARREN	1	-	1	4 · · · · · · · · · · · · · · · · · · ·		1
WASHINGTON	1		1	· · · · · · · · · · · · · · ·	•	1
WESTMORELAND	- · · · · · · · · · · · · · · · · · · ·			1	- 1	1
WISE	1		1	•	•	1
WYTHE		-		in an entre de la companya de la co		- -
YORK	1	•	1	-		1. 1. 1
TOTAL COUNTIES	109	1	110	74	1 75	185
CITIES						
ALEXANDRIA	. •			9	<b>-</b> 9	9
BEDFORD CITY	_	•				
BRISTOL	· · · · · · · · · · · · · · · · · · ·	_	69	2	- 2	2
BUENA VISTA			_			
CHARLOTTESVILLE	1		1	2	<b>.</b>	3
CHESAPEAKE	· · · · · · · · · · · · · · · · · · ·	-	4	. 7 · 4 · .		8
CLIFTON FORGE				•	•	
COLONIAL HEIGHTS			•			
COVINGTON		:				
	and the second second				• 1	-

TABLE II
RECIDIVISTS (VA.) COMMITTED TO THE VIRGINIA STATE CORRECTIONAL SYSTEM BY LOCATION OF COMMITTING COURT ACCORDING TO RACE AND SEX FISCAL YEAR ENDED JUNE 30, 1979 (Continued)

COMMITTING COURT	MALE FE	MITE	TOTAL	NON MALE FE	-WHITE	TOTAL	GRAND TOTAL
CITIES							
DANVILLE	. 2		2	6	1	7	9
EMPORIA		•	•	•	-	•	•
FAIRFAX CITY	•			•	•		
FALLS CHURCH	_	•	-	-	-	•	-
FRANKLIN CITY	•	:	•	•	-	-	_
FREDERICKSBURG	2	•	2		-		
GALAX		•	•	•		•	•
HAMPTON	2		2	6		6	8
HARRISONBURG	•		•	•	-		•
HOPEWELL	•	-		1. 1. 1. 1. 1. 1. 1. 1. 1. 1. 1. 1. 1. 1	-	1	1
LEXINGTON	1 × 1 1 1 1 1 1 1 1 1 1 1 1 1 1 1 1 1 1	-	•	•			
LYNCHBURG	7	1	8	16	•	16	24
MARTINSVILLE	2		2	2	•	2	4
NEWPORT NEWS	3	-	3	9		9	12
NORFOLK	11	1	12	40	6	46	58
NORTON	•		•	•	•	•	
PETERSBURG	-	-		10	2	12	12
PURTSMOUTH	2	•	2	18	2	20	22
RADFORD	1		1	•	-		1
RICHMOND CITY	8	•	8	39	3	42	50
ROANOKE CITY	8	-	8	4	•	4	12
SALEM	3	• • 1	3				3
SOUTH BUSTON		 		. 1	-	•	
STAUNTON	2	-	2	1	•	1	3
SUFFOLK	•		•	9		9	9
VIRGINIA BEACH	5	1	6	2	1	3	9
WAYNESBORO	2		2				2
	1000	1.1					

TABLE II
RECIDIVISTS (VA.) COMMITTED TO THE VIRGINIA STATE CORRECTIONAL SYSTEM
BY LOCATION OF COMMITTING COURT ACCORDING TO RACE AND SEX
FISCAL YEAR ENDED JUNE 30, 1979 (Concluded)

COMMITTING COURT		MALE	WHITE FEMALE	TOTAL	NON-WHIT	
CITIES			•			
WILLIAMSBURG		1	_	1	3 -	3 4
WINCHESTER		2	•	2	•	- 2
TOTAL CITIES		68	3	71	163 15	198 269
GRAND TOTAL		177	4	181	257 16	273 454

OFFENSE	UNDER 1 YR.	YEAR	2 YRS	YRS	4 YRS	5 YRS	6 YRS	7 YRS	8 YRS	9 YRS	10 YRS
OFFENSES AGAINST PERSONS		A .									
MURDER. 1ST DEGREE			-	, . <b>-</b> ,		<b>.</b>		-	-	-	•
MURDER. 2ND DEGREE	-	•	_		-	1	•	·	-	1	1
MURDER. DEGREE NOT SPECIFIE	D	. •	-		-	-			-	-	¢.
MANSLAUGHTER. VOLUNTARY	, , <b>-</b>	1	-	_	-			•	-	•	-
MANSLAUGHTER. INVOLUNTARY	-	1					•		-		
RAPE	-	•	1	-	÷ .	-	1	1	· · ·	-	Ž
RAPE . "STATUTORY	-		•	-	-	•	_		, <b>-</b>	-	1
RAPE. ATTEMPTED	•	1.	-	-	•	-	-	*** <b>=</b> *	1	•	1
ROBBERY. ARMED OR HIGHWAY	÷	-			•	-	1.	. •		-	•
ROBBERY. UNSPECIFIED	•	2	2	4		2	3	-	2	1	6
ROBBERY+ ATTEMPTED		_	2	1	•	-	1	-		-	•
ASSAULT. FELONIOUS	•	<i>*</i> <del> </del>	4	3	5	1	2	-	1	1	
ASSAULT WITH INTENT TO HAIM	-	-	1	1.	•			-		7	•
MAIMING	-			1	-		-		-	, · ·	
SHOOT INTO OCCUPIED DWELLING	5 <del>-</del>	•	-	1	2 ·	•				-	-
ABDUCTION	•			1	1	-	- · ·	1	1	-	
TOTAL OFFENSES AGAINST PERSON	5 -	5	10	12	6	5	8	2	5	3	11
OFFENSES AGAINST PROPERTY											
BURGLARY	-	5	13	12	13	9	13	8	2	2	2
BURGLARY + ATTEMPTED	•	-		1	-	1	-	-	-		, -
BREAK AND ENTER	-	•	5	1	2	3	1	2	1		-
LARCENY. GRAND LEXCEPT AUTO	) 1	1	9	6	5	6	3	1	, ' ' •		1
ATTEMPTED LARCENY	•			. 1	-	_	_		-		
LARCENY. PETTY	-	. 7	7		-		•	1	-		_
POSSESSION OF STOLEN GOODS	-	2	2	•	1	2	1			-	•
LARCENY + THEFT OF AUTO	•	1		2	2	5	-	-	2		1
USE OF AUTO WITHOUT AUTHORI	TY -	2	1	2	1					-	-

11 YRS	12	13 YRS	14 YRS	15 YRS	16 YRS	17 YRS	18 YRS	19 YRS	ZO-Z4 YEARS	25-29 YEARS	30-39 YEARS	40-49 YEARS	OVER 49 YRS	LIFE	DEATH	TOTAL
	. •	•				_		-	1	•	•		•	5	1	7
1	-	-	-	2	2		1		2	-	•	_	-			11
		_	-	-	-	_				1	•	,		1		2
		-	·	_	-	-	-	•		-	_	. · ·	-		_	1
-	-	-				-	-	-						. •		1
-	1	•	, •	٠				_	1	-	•	. 2	•		-	9
-	-	. =	٠.	-				_	-	•	-	•	•	-	•	i
•	•	-	-	· -		-		-	, ·•		•				•	3
-		1	•	-	· •	_	•		1	-	•		-	-	. •	3
5	3	2		. 1	1	3	. 1	-	2	2	-	-	1	1		44
	-	. •	·	4.5	-		-	-		•	•	•	-	-		4
-	-			-	-	-	-	_	2	2	-	•	•	•		21
-	<b>-</b>		_	=	-	-	. +		-			- ( ) - <del>-</del> (	-	-	. •	. 5
•	-		1	-	-	-	-	-	1	1	-	<b>&gt;</b>	. , · · ·	-		5
	. 1	-	-	-	-	-	-		•	-	-	. •	-	-		2
1	•	-	-		: •	-	-		,	•	-	•	-	-	-	5
7	5	3	1	3	, д	3	2		10	6		2	1	. 7	1	121
											٠					
					:	:										
2	2	-	. 1	, 1	• -	1	1	2	, 1	1	1	-	•	•		92
	-	-		•	-	-	-	-	•	. •		•	-	_		5
-	1			1	1		-	7	•		-		1 1 1 m			19
2	-				1		-	-	1		1	•		· —		38
	-		-	-		•	-	-	•		-	-	-	•	-	1
-	-	<b>-</b>				-				. •	, · · · · · · · · · · · · · · · · · · ·		-	-		15
	1		-	• • • · · · · · · · · · · · · · · · · ·	-	-	-	-		-			-		•	9
_		. <del>-</del>	. <b>-</b> .	-	-	•	-		-		-	-		-	•	10
-	1	-		-	- :		-			-			<del></del> -			, <b>7</b>

OFFENSE	UNDER	YEAR	2 YRS	YRS	4 YRS	YRS	6 YRS	7 YRS	YRS	9 YRS	10 YRS
OFFENSES AGAINST PROPERTY		•									
FRAUD & CREDIT CARD THEFT	_	-		1.1	1	2		· . · · • · .	1	-	1
BAD CHECKS	-	. •	_	2	•	-	-	-	-		
EMBEZZLEMENT			1	. •	-	-	· .	-	-	· •	
ARSON	•	. •	-		•	1	1		-	-	1
PROPERTY DAMAGE OR DESTRUCTI	ON -	•		1		-	-	-		•	-
FORGERY OF CHECKS. UTTERING		3	2	1	5	3	z	1	. •	-	3
TOTAL OFFENSES AGAINST PROPERT	Y 1	21	40	30	30	29	21	13	6	2	9
OFFENSES AGAINST DECENCY. MORALITY. PEACE, AND GOOD ORDE	R										
SODOMA	•	-	1	1	•	-	-	1	•	-	1
PANDERING AND SOLICITING	-	-	1	_	-		-	-	-		• •
MOLESTING: INDECENT LIBERTIE	s -	-	-		. 1	1	.1	-	•		· • .
INDECENT EXPOSURE	•,	1	-	•		-	_	-	-	-	•
VIOLATING WEAPONS LAWS	•		1	•		-	•	•	-	• •	•
TOTAL OFFENSES AGAINST DECENCY MORALITY. PEACE. AND GOOD ORDER	<b>.</b>	1	3	1	1	1	1	1	•	•	1
OFFENSES AGAINST PUBLIC JUSTICE AND ADMINISTRATION					• • • • • • • • • • • • • • • • • • •						
PERJURY		-	•	1		-		-	-	-	•
TOTAL OFFENSES AGAIST PUBLIC JUSTICE AND ADMINISTRATION			-	1	•	-	-		•	· . • .	
VIOLATIONS OF TRAFFIC AND VEHICLE LAWS											
AUTO LICENSE LAWS	-	1	-		-	_	-	. •	. •	-	_
HABITUAL OFFENDER	•	33	8		1	1	•		-		. •
TOTAL VIOLATIONS OF TRAFFIC AND VEHICLE LAWS		34	8	7	1	1		•	•	•	

11 YRS	12 YRS	13 YRS	14 YRS	15 YRS	16 185	17 YRS	18 YRS	19 YRS	20-24 YEARS	25-29 YEARS	30-39 YEARS	40-49 YEARS	OVER	LIFE	DEATH	TOTAL
	-	-	-	-	-	-	-	. •	. •	-	-	-	•	-	•	6
· · ·		_	•	-	-		-		-	-	-	-	•	-		2
		•		. <u>-</u>	-		·				· ·				. •	1
· <u>-</u>	-	=	-	-	-	-	, in	. 100		-		· · · -	•	-		3
	-:		-	-	-	•	•2	•	•	•	-	-	•	-		1
1	-	-		-	-	-		. •	•	1	-			-		22
_				_	-											
5	5	_	. 1	2	2	1	1	2	2	2	2	-	1	• •		228
					,,,											
	•	•	•			•	-					•	•	_	· • • • • • • • • • • • • • • • • • • •	4
,	-		•			-	•	•					•	-		1
-			_	•		-				•		•	•		•	3
-	•		-	•	-			-	. •	-		_		-		1
•	•					-	-	-	•			•				
• •	-	_	•	-	-	-		•	_	-	-	-	-	•	•	10
								•								
		-				. '		•	•	-	-		•	. 7	•	1
_	_	-	_	-	-	-	-			•		_	÷ .	. •		1
						i										
						5) .										
-	-	-	-	-		• • • • • •	-				-	-	-	er i de se Augusta	•	1
-		-	. •	-	-	•	=			• •		-	•	 	•	50
	-	-		-	_	-	-		-	· · · · · ·	-			-	_	51

OFFENSE	UNDER	YEAR	Z YRS	3 YRS	YRS	5 YRS	6 YRS	7 YRS	8 YRS	9 YRS	10 YRS
OFFENSES AGAINST PUBLIC POLICY ECONOMY, AND HEALTH	<b>/•</b>						er de la companya de				
VIOLATION OF NARCOTICS LAWS	-	<u> </u>	4	4	5	9	8	1	3	1	2
TOTAL OFFENSES AGAINST PUBLIC POLICY. ECONOMY. AND HEALTH		1	. 4	.4	5	· 9	8	1	. 3	1	2
GRAND TOTAL	1	62	65	55	43	45	38	17	14	6	23

<sup>\*</sup>Sentences are shown to the nearest year, with six months or more being rounded up.

Each inmate is categorized by his most serious offense. All of the sentences received by an inmate are accumulated under just one offense category and may therefore actually reflect several different offenses.

11 YRS	12 YRS	13 YRS	14 YRS	15 YRS	16 YRS	17 YRS	18 YRS	19 YRS	20-24 YEARS	25-29 YEARS	30-39 YEARS	40-49 YEARS	OVER	LIFE	DEATH	TOTAL
												•				
-	1	1	-	1	•			-	1	•	•		2	_		43
· <b>-</b>	1	1		1	•	-			1	-	•	•	1		•	43
12	11	. •	ź	6	5	4	3		. 13	8	2	2	3	7	1	454

TABLE IV
RECIDIVISTS (VA.) COMMITTED TO THE VIRGINIA STATE CORRECTIONAL SYSTEM
BY SENTENCE ACCORDING TO RACE AND SEX
FISCAL YEAR ENDED JUNE 30, 1979

SENTENCE*	MALE	WHITE	TOTAL		ON-WHITE FEMALE TOTAL	GRAND TOTAL
UNDER ONE YEAR	_		-	1	- 1	1
1 YEAR	39		39	21	2 23	62
2 YEARS	20	2	22	39	4 43	65
3 YEARS	21	. ī	22	28	5 33	55
4 YEARS	55		55	20	1 21	43
5 YEARS	17		17	28	- 28	45
6 YEARS	17	_	17	20	1 21	38
7 YEARS	* 7	_	7	8	2 10	17
8 YEARS	7	•	8	2	- 6	
9 YEARS	<u> </u>		3	3	- 3	14
10 YEARS	3 5		5	18	- 18	6
11 YEARS			<b>-</b>	11	1 12	23
12 YEARS	. 3	- I	2	. 8	- 8	12
13 YEARS	3	_	3	3		
14 YEARS		_		3		4
15 YEARS			1	<u>.</u>		2
16 YEARS	1		7	5		6
17 YEARS	-	<u></u> -		2	• 3	5
18 YEARS	1	-	Ţ	ې	- 3	4
19 YEARS	2		~ ~		•	3
•	Š		2			
20 YEARS	1	-	1	6	- 6	7
21 YEARS	1	•	1	3	- 3	4
22 YEARS	-	. •	-	1	- 1	1
23 YEARS	1	-	1	•	•	1
25 YEARS	1	•	1	3	- 3	4
27 YEARS	_	-	-	3	- 3	3
28 YEARS	-		-	1	- 1	1
30 YEARS	_	_	-	1	<b>-</b> 1	ī
33 YEARS		-	-	1	- 1	ī
40 YEARS	1		1	1	- i	ž
50 YEARS		_	. 4	ĭ	- i	ī
89 YEARS	_		-	ī	· i	•
96 YEARS	-	_	-	i	- 1	•
LIFE	2	_	3		- 4	
DEATH	-	-		1	i	1
GRAND TOTAL	177	4	181	257	16 273	454

<sup>\*</sup>Sentences are shown to the nearest year, with six months or more being rounded up.

TABLE V
RECIDIVISTS (VA.) COMMITTED TO THE VIRGINIA STATE CORRECTIONAL SYSTEM
BY OFFENSE ACCORDING TO RACE AND SEX
FISCAL YEAR ENDED JUNE 30, 1979

OFFENSE	WHITE HALE FEMALE TOTAL			NON	NON-WHITE MALE FEMALE TOTAL			
OFFENSES AGAINST PERSONS	*							
MURDER, 1ST DEGREE	3	•	3	4		4	7	
MURDER, 2ND DEGREE	1	; ,=	1	10		10	11	
MURDER, DEGREE NOT SPECIFIED	1	. · .	1	1	•	1	2	
MANSLAUGHTER. VOLUNTARY	•	. •		1	-	1	1	
MANSLAUGHTER. INVOLUNTARY	1	•	1		-		1	
RAPE	4	• ;	4	5		5	9	
RAPE . STATUTORY	- 1		-	1	•	1	1	
RAPE. ATTEMPTED	2	•	2	1	-	3	3 °	
ROBBERY+ ARMED OR HIGHWAY	•	-	•	3	-	3	3	
ROBBERY, UNSPECIFIED	12	•	12	32	-	32	44	
ROBBERY, ATTEMPTED	•	•	-	4		4	• • •	
ASSAULT+ FELONIOUS	5	-	5	16	-	16	21	
ASSAULT WITH INTENT TO MAIM	1	÷	1	1			2	
MAIMING	1		1	· · · · · · · · · · · · · · · · · · ·	• •	4	5	
SHOOT INTO OCCUPIED DWELLING	1	•	1	1	_	1	2	
ABDUCTION	3		3	2		2	5	
TOTAL OFFENSES AGAINST PERSONS	35	•	35	86	•	86	121	
OFFENSES AGAINST PROPERTY								
BURGLARY	40		40	, 11 <b>52</b>		52	92	
BURGLARY. ATTEMPTED	·	-	•	2	٠.	2	2	
BREAK AND ENTER	5	•	5	14	+1 -	14	19	
LARCENY. GRAND (EXCEPT AUTO)	10	•	10	25	. 3	28	38	
ATTEMPTED LARCENY		<u>.</u>	-	1		1	1	
LARCENY. PETTY		1	1	9	5	14	15	
POSSESSION OF STOLEN GOODS	1	-	1	8	-	8	9	
LARCENY, THEFT OF AUTO	5	-	5	4	1	5	10	

TABLE V
RECIDIVISTS (VA.) COMMITTED TO THE VIRGINIA STATE CORRECTIONAL SYSTEM
BY OFFENSE ACCORDING TO RACE AND SEX
FISCAL YEAR ENDED JUNE 30, 1979 (Continued)

OFFENSE	MALE	WHITE	TOTAL		ON-WHITE	E TOTAL	GRAND TOTAL
OFFENSES AGAINST PROPERTY							
USE OF AUTO WITHOUT AUTHORITY	5	•	5	, ( <b>2</b> )		2	7
FRAUD & CREDIT CARD THEFT	1	. 1	2	3	1	4	6
BAD CHECKS	1	1	2	-	-		2
EMBEZZLEMENT		•	-	1	•	1	1
ARSON	S		2	1	. •	1	3
PROPERTY DAMAGE OR DESTRUCTION	1	-	1	•	. •		d
FORGERY OF CHECKS. UTTERING	8	1	9	13	•	, 13.	22
TOTAL OFFENSES AGAINST PROPERTY	79	4	83	135	10	145	228
OFFENSES AGAINST DECENCY. MORALITY, PEACE, AND GOOD ORDER							
SODOMY	1	•	1	2	1.5	3	. 4
PANDERING AND SOLICITING		•	. · · · · ·	1	•	1	1
MOLESTING: INDECENT LIBERTIES	5	, ' , <b>-</b>	2	1		1	3
INDECENT EXPOSURE	· 1	•	ì	-	•	•	1
VIOLATING WEAPONS LAWS	-	. •		1		1	1
TOTAL OFFENSES AGAINST DECENCY MORALITY. PEACE. AND GOOD ORDER	4	•	4	5	1	6	10
OFFENSES AGAINST PUBLIC JUSTICE AND ADMINISTRATION							
PERJURY	1	•	1	•		•	1
TOTAL OFFENSES AGAIST PUBLIC JUSTICE AND ADMINISTRATION	1	•	1			•	1
VIOLATIONS OF TRAFFIC AND VEHICLE LAWS							
AUTO LICENSE LAWS	-	•		1		1	1
HABITUAL OFFENDER	40		40	10		10	50
TOTAL VIOLATIONS OF TRAFFIC	40	_	40	11	•	11	51

# TABLE V RECIDIVISTS (VA.) COMMITTED TO THE VIRGINIA STATE CORRECTIONAL SYSTEM BY OFFENSE ACCORDING TO RACE AND SEX FISCAL YEAR ENDED JUNE 30, 1979 (Concluded)

OFFENSE	WHITE	TOTAL	NON-WHITE	GRAND TOTAL
OFFENSES AGAINST PUBLIC POLICY. ECONOMY. AND HEALTH				
VIOLATION OF NARCOTICS LAWS	18	18	20 5 25	43
TOTAL OFFENSES AGAINST PUBLIC POLICY. ECUNOMY. AND HEALTH	18	18	20 5 25	43
GRAND TOTAL	177 4	181	257 16 273	454

TABLE VI RECIDIVISTS (VA.) COMMITTED TO THE VIRGINIA STATE CORRECTIONAL SYSTEM BY MILITARY SERVICE ACCORDING TO RACE AND SEX FISCAL YEAR ENDED JUNE 30, 1979

MILITARY SERVICE	MALE	WHITE FEHALE	TOTAL		-WHITE	GRAND TOTAL
NO MILITARY SERVICE	123	>- <b>4</b> -	127	212	16 558	355
HONORABLE DISCHARGE	18		18	19	- 19	37
MEDICAL DISCHARGE	6		6	7	- 7	13
GENERAL DISCHARGE	7		7	7	• 7	14
UNDESIRABLE DISCHARGE	14	-	14	10	- 10	24
BAD CONDUCT DISCHARGE	2	•	2	•		2
DISHONORABLE DISCHARGE	<b>.</b>	<b>.</b>	5	2	- 2	7
MEMBER OF ARMED FORCES AT TIME OF OFFENSE	2		2			2
GRAND TOTAL	177	4	181	257	16 273	454

TABLE VII
RECIDIVISTS (VA.) COMMITTED TO THE VIRGINIA STATE CORRECTIONAL SYSTEM
BY PAROLE OR PARDON STATUS ACCORDING TO RACE AND SEX
FISCAL YEAR ENDED JUNE 30, 1979

PAROLE OR PARDON STATUS	MALE F	WHITE	TOTAL	NON-WHITE MALE FEMALE TOTAL	GRAND TOTAL
ON PAROLE	·				
ON CONDITIONAL PARDON	-	-	-		•
DISCHARGED FROM PAROLE	58	2	60	81 7 88	148
DISCHARGED FROM COND. PARDON	-				
NONE OF THE ABOVE	119	2	121	176 9 185	306
GRAND TOTAL	177	4	181	257 16 273	454

TABLE VIII
RECIDIVISTS (VA.) COMMITTED TO THE VIRGINIA STATE CORRECTIONAL SYSTEM
BY RELIGIOUS PREFERENCE ACCORDING TO RACE AND SEX
FISCAL YEAR ENDED JUNE 30, 1979

RELIGIOUS PREFERENCE	HALE	WHITE FEMALE	TOTAL		ON-WHITE FEMALE TOTAL	GRAND TOTAL
PROTESTANT	110	4	114	178	15 193	307
CATHOLIC	16		16	9	- 9	25
HEBREW			-	•		'
HOSLEM	_	•	•	•	•	-
HUSLIH			•	15	- 15	15
OTHER	2	-	2	<b>4</b> 10		2
NO PREFERENCE	49		49	53	1 54	103
INFORMATION NOT AVAILABLE	 -	•	-	2	- 2	2
GRAND TOTAL	177	4	181	257	16 273	454

TABLE IX
RECIDIVISTS (VA.) COMMITTED TO THE VIRGINIA STATE CORRECTIONAL SYSTEM
BY TESTED EDUCATIONAL LEVEL AT COMMITMENT ACCORDING TO RACE AND SEX
FISCAL YEAR ENDED JUNE 30, 1979

EDUCATION	HALE	WHITE FEMALE	TOTAL	NON-	WHITE	TOTAL	GRAND TOTAL
ILLITERATE - BEGINNER	50	• • • • • • • • • • • • • • • • • • •	50	100	2	102	152
INTERMEDIATE (5.0 - 8.9)	79	3	82	118	10	128	210
ADVANCED (9.0 - 11.9)	34	¥c⊅.	34	24	4	28	62
HIGH SCHOOL AND ABOVE (12.0 AND ABOVE)	2	1	<b>3</b>	• •	-		3
NOT TESTED	12		12	15	•	15	
GRAND TOTAL	177	4	181	257	16	273	454

TABLE X
RECIDIVISTS (VA.) COMMITTED TO THE VIRGINIA STATE CORRECTIONAL SYSTEM
BY INTELLIGENCE ACCORDING TO RACE AND SEX
FISCAL YEAR ENDED JUNE 30, 1979

INTELLIGENCE	MALE	WHITE FEMALE	TOTAL	MALE	NON-WHIT FEMALE	E TOTAL	GRAND TOTAL
SEVERELY RETARDED	2	•	2	4	•	4	6
MODERATELY RETARDED		•	-	11	1	12	12
BORDERLINE	7	• .	7	19	8	27	34
DULL NORMAL	21	1	22	45	2	47	69
NORMAL	76	. 2	78	132	4	136	214
BRIGHT NORMAL	51	<del>.</del> .	51	26	•	26	77
SUPERIOR	10		10	1	-		11
NOT TESTED	10		11	19	1	20	31
GRAND TOTAL	177		181	257	16	273	454

TABLE XI
RECIDIVISTS (VA.) COMMITTED TO THE VIRGINIA STATE CORRECTIONAL SYSTEM
BY STATUS OF PARENTS ACCORDING TO RACE AND SEX
FISCAL YEAR ENDED JUNE 30, 1979

STATUS OF PARENTS	HALE FEMAL			NON-WHITE FEMALE TOTA	GRAND TOTAL
LIVING TOGETHER	47	3 50	51	1 5	52 102
SEPARATED	5	- 5	20	1 a	21 26
DIVORCED	27	- 27	24	2 2	26 53
NOT MARRIED	3	- 3	32	4 3	36 39
ONE PARENT DECEASED	67	1 68	82	. 5	37 155
BOTH PARENTS DECEASED	26	- 26	45	3 4	48 74
INFORMATION NOT AVAILABLE	2	- 2	3		3 5
GRAND TOTAL	177	4 181	257	16 27	73 454

TABLE XII
RECIDIVISTS (VA.) COMMITTED TO THE VIRGINIA STATE CORRECTIONAL SYSTEM
BY MARITAL STATUS ACCORDING TO RACE AND SEX
FISCAL YEAR ENDED JUNE 30, 1979

HARITAL STATUS	HALE I	WHITE FEMALE	TOTAL		N-WHITE EMALE TOTAL	GRAND TOTAL
SINGLE	69	•	69	154	7 161	230
HARRIED	54	2	56	54	2 56	112
SEPARATED	11	•	11	21	6 27	38
DIVORCED	43	2	45	22	1 23	68
MIDOMED	•	•		6 6	• 6	6
GRAND TOTAL	177	4	181	257	16 273	454

TABLE XIII
RECIDIVISTS (VA.) COMMITTED TO THE VIRGINIA STATE CORRECTIONAL SYSTEM
BY JUVENILE RECORD ACCORDING TO RACE AND SEX
FISCAL YEAR ENDED JUNE 30, 1979

JUVENILE RECORD	MALE	WHITE	TOTAL		NON-WHIT FEMALE		GRAND TOTAL
NO PREVIOUS JUVENILE RECORD	84	4	88	99	10	109	197
YES. OTHER THAN STATE WARD	45		45	61	2	63	108
STATE WARD. TRAINING SCHOOL	44		44	94	4	98	142
STATE WARD. OTHER		•	4. ***	3	•	3	7
GRAND TOTAL	177	4	161	257	16	273	454


TABLE XIV
RECIDIVISTS (VA.) COMMITTED TO THE VIRGINIA STATE CORRECTIONAL SYSTEM
BY DRUG AND ALCOHOL HABITS ACCORDING TO RACE AND SEX
FISCAL YEAR ENDED JUNE 30, 1979

DRUG AND ALCOHOL HABITS	HALE	PEHALE	TOTAL		-WHITE MALE TOTAL	GRAND TOTAL
HEAVY ALCOHOL USER	68	· . · · ·	68	66	2 68	136
OCCASIONAL ALCOHOL USER	7	1	· · · · · · · · · · · · · · · · · · ·	16	1 17	25
NO RECORD OF ALCOHOL OR DRUGS	. 4	3	7	8	2 10	17
DRUG USER	6		6	27	4 31	37
DRUG & HEAVY ALCOHOL USER	75	•	75	72	2 74	149
DRUG & OCCASIONAL ALCOHOL USER	17		17	68	5 73	90
GRAND TOTAL	177	4	181	257	16 273	454

TABLE XV
RECIDIVISTS (VA.) COMMITTED TO THE VIRGINIA STATE CORRECTIONAL SYSTEM
BY PREVIOUS VIRGINIA FELONY SENTENCES SERVED ACCORDING TO RACE AND SEX
FISCAL YEAR ENDED JUNE 30, 1979

NUMBER OF PREVIOUS FELONY SENTENCES	DUS VIRGINIA S SERVED	MALE	WHITE FEMALE	TOTAL	MALE	ON-WHIT	ETOTAL	GRAND TOTAL
$\frac{1}{4} \cdot \frac{1}{2} \cdot \frac{1}{2} = \frac{1}{4} \cdot \frac{1}{2} \cdot \frac{1}$		-		•	-	•	•	
1		141	4	145	185	12	197	342
2		26	•	26	57	2	59	85
3		8		8	12	2	14	22
4		2	•	5	1.	. •	1	3
5		-	-	•	1		10 a	1
6		-	•	•	. 1	-	1	1
GRAND TOTAL		177	4	181	257	16	273	454





Felon Recidivists
Va. and/or Elsewhere
Committed to the
Virginia State
Correctional System

TABLE I
RECIDIVISTS (VA. AND/OR ELSEWHERE) COMMITTED TO THE VIRGINIA STATE
CORRECTIONAL SYSTEM BY AGE GROUP ACCORDING TO
RACE AND SEX, FISCAL YEAR ENDED JUNE 30, 1979

GE	WHITE MALE FEMALE		NON MALE FE	-WHITE	TOTAL	GRAN
16 18	1 -	1	2		<b>2</b>	
19	6 -	2 6	4		4	
20 21	6 -	12	12		12	ä
22	13 -	12 13	15	-	15	i
23	17 -	17	56	1	27	
24 25	17 - 20 -	17 20	22 19	2	22	
26	16 -	16	19	5	20	
27 28	16 - 10 -	16 10	18 15	1	19 16	
29	16 1	17	17	Ž	19	
30	13 3	16	16	2 5 1 2 2 1	21	
31 32	10 1	11	23	1	24 11	
33	ý <b>-</b>	9	5	Ž	7	
34	9 -	9	17	Ş	19	
35 36	7 -	7	11	1	12 11 7	
37	4 -	4	7	•	7	
38	6 1	7 9	4	-	4753537213421332131221	
39 40	9 <b>-</b> 1 <b>-</b>	1	6 5	1	5	
41	8 1	9 3	5 3	-	3	
42	3 -	3	5 3 7	-	5	
4.3 44	6 -	6				
<b>45</b>	2 -	ž	2	-	, ż	4
46	4 1	5	1		1	
47 48	5 <b>-</b> 2 <b>-</b>	5	3	-	. 4	
49	- · · · · · · · · · · · · · · ·	3 2 5 5 2 - 3 5	2 1 3 4 2 1 3 3 1	-	2	
50 51	3 -	3	1	-	1	
52 52	5 -	<b>5</b>	3		3	
53	11	1	ī	1	Ž	
54	-	-	1 3		1 -	•
55 56	4 -	<b>4</b>			3 1	
57	1		, Ž · · ·	-	Ž	
58 59	2 -	2 2 1	1 2 2	•	2	
60 59	1 -	1	i	-	1	
61	1 -	1	-	- L	•	
62	<u>1</u> -	1	1	-	1	A Salar
63 64	2 <b>-</b>	2 1	2		2	
67	_		1		2 1 1	
68 70	•	-	1	-	<u>1</u>	· · · · · · · · ·
10	1 -	1				
OTAL	289 9	290	336	24	360	65

TABLE II
RECIDIVISTS (VA. AND/OR ELSEWHERE) COMMITTED TO THE VIRGINIA STATE
CORRECTIONAL SYSTEM BY LOCATION OF COMMITTING COURT
ACCORDING TO RACE AND SEX, FISCAL YEAR ENDED JUNE 30, 1979

COMMITTING COURT	MALE	WHITE FEMALE	TOTAL	NO MALE F	GRAND TOTAL	
COUNTIES						
ACCOHACK	2	•	2	2	- 2	4
ALBEMARLE	4		P	1	- 1	5
ALLEGHANY		•		. "	•	4 - 1. A ■
AMELIA	3	•	3		•	3
AMHERST	2		2	1	- 1	. <b>3</b>
APPOMATTOX	3		3		•	3
ARLINGTON	5		5	16	2 18	23
AUGUSTA	•	•		•	•	•
BATH		•	-	•	•	
BEDFORD COUNTY	2	•	2	1	• 1	3
BLAND	1	•	1		•	1
BOTETOURT	1	•	1	•		- 1·
BRUNSWICK	•	•		******* <b>-</b> **	•	
BUCHANAN	4		4			4
BUCKINGHAM			-	1	- 1	1
CAMPBELL	<sub>5</sub>		5	4	- 4	9
CAROLINE	1	•	1	1	•	2
CARROLL	,	•	4		•	4.
CHARLES CITY	je.	· .		•	-	•
CHARLOTTE		•				
CHESTERFIELD	3	1	4	8	- 8	12
CLARKE	1	•	1			1
CRAIG	•	,				
CULPEPER	5	•	5	_	•	5
CUMBERL AND	1	•	1	•		1
DICKENSON			.aa	-		
DINWIDDIE			-	2	- 2	2

TABLE II
RECIDIVISTS (VA. AND/OR ELSEWHERE) COMMITTED TO THE VIRGINIA STATE
CORRECTIONAL SYSTEM BY LOCATION OF COMMITTING COURT
ACCORDING TO RACE AND SEX, FISCAL YEAR ENDED JUNE 30, 1979 (Continued)

COMMITTING COURT	MALE FE		TOTAL	NON MALE FE	OTAL	GRAND		
COUNTIES								
ESSEX	-			-	•	•	•	
FAIRFAX COUNTY	30	1	31	16	2	18	49	
FAUGUIER	-			1		1	1	
FLOYD	-			•	• •	• • , ,		
FLUVANNA	1		1	1	-	1	. 2	
FRANKLIN COUNTY	. 2	٠.	2	· · · [1	•	1	3	
FREDERICK	-			•	•	•	•	
GILES	-	•	•		••	, <b>-</b> .	:	
GLOUCESTER	•	-	•	1	-	1	1	
GOOCHLAND	1		1	. •	•	•		
GRAYSON	•	-	•	•			-	
GREENE		•	•	1 -	-	1	• 1	
GREENSVILLE	. · · · <b>r</b>	-	1	2		2	3	
HALIFAX	1	-	1	2	•	2	3	
HANOVER	5 ·	-	2	1	•	1	3	
HENRICO	9	. •	9	9		9	18	
HENRY	6	1	7	4	•	4	11	
HIGHLAND	1	-	1	•	<b>-</b>		1	
ISLE OF WIGHT	1		1	4	-	4.	5	
JAMES CITY		-			-	-	•	
KING AND QUEEN	· · · · · · · · · · · · · · · · · · ·	-		-	; <del>-</del>	•	-	
KING GEORGE	-	-		1	-	1	1	
KING WILLIAM	•		e i i i i i i i i i i i i i i i i i i i	-		. •	_	
LANCASTER	2	-	5		1	-	2	
LEE							( ) ( ) ( ) ( ) ( ) ( ) ( ) ( ) ( ) ( )	
LOUDOUN	4		4 1 4 T	3	-	3	7	
LOUISA	• • •	-	-			•		

TABLE II
RECIDIVISTS (VA. AND/OR ELSEWHERE) COMMITTED TO THE VIRGINIA STATE
CORRECTIONAL SYSTEM BY LOCATION OF COMMITTING COURT
ACCORDING TO RACE AND SEX, FISCAL YEAR ENDED JUNE 30, 1979 (Continued)

COMMITTING COURT	MALE	WHITE FEMALE	TOTAL	NON-	WHITE	GRAND TOTAL
COUNTIES						
LUNENBURG	_	. •	-	•	•	•
MADISON		•	-	•	•	•
MATHEWS	-	•	•	•	•	•
MECKLENBURG	-			4	- 4	4
MIDDLESEX	•	•	· · · · · · · · · · · · · · · · · · ·	-	•	
MONTGOHERY	3		3	•	;•• · · · •	3
NANSEMOND	. •	•	-	-	•	
NELSON	1	. •	1	1	- 1	· <b>. 2</b> ·
NEW KENT	- '		-		-	•
NORTHAMPTON	-	, · •.		1	- 1.	1
NORTHUMBERLAND	•	•	•	<b>2</b> 1	- 2	. 2
NOTTOWAY	•	•	•	2		2
ORANGE	1		1	1	- 1	S
PAGE	-	•	-	•	•	•
PATRICK	3	•	3	-		3
PITTSYLVANIA	3	•	3	3	- 3	6
POWHATAN	5		2	•	•	2
PRINCE EDWARD	1			1	- i <del>-</del> 1	2
PRINCE GEORGE	1		1	e e e e e e e e e e e e e e e e e e e	-	1
PRINCE WILLIAM	9	-	9	<b>2</b>	- 2	11
PULASKI	3		3	•	-	, · · ·
RAPPAHANNOCK	1	•	1			1
RICHMOND COUNTY		•		•		•
ROANOKE COUNTY	9	-	9	1	- 1	10
ROCKBRIDGE	-	•	-	•		
ROCKINGHAM	5	-	5	•	-	5
RUSSELL	1		1			1

TABLE II

RECIDIVISTS (VA. AND/OR ELSEWHERE) COMMITTED TO THE VIRGINIA STATE

CORRECTIONAL SYSTEM BY LOCATION OF COMMITTING COURT

ACCORDING TO RACE AND SEX, FISCAL YEAR ENDED JUNE 30, 1979 (Continued)

COMMITTING COURT	MALE	WHITE FEMALE	TOTAL	NON MALE FE	OTAL	GRAND TOTAL		
COUNTIES								
SCOTT	1		1	•	-	-	1	
SHENANDOAH	-	•			•	÷		
SMYTH	-	-	•		•			
SOUTHAMPTON				4		4	4	
SPOTSYLVANIA	1		1	-	•	•	<b>1</b>	
STAFFORD	5	-	5	-	•	· - '	5	
SURRY	-		•	. •	•	•		
SUSSEX	•	•	-	1		1	1	
TAZEWELL	5		5	1		1	6	
WARREN	Ì		1	•	-		1	
WASHINGTON	2	•	2	• • • • • • • • • • • • • • • • • • •	•	-	2	
WESTMORELAND	1	•	1	2		2	3	
WISE	2	1	3	•	•	-	3	
WYTHE	_	. "	. •	•	•	-		
YORK	2	<b>.</b>	2	2		2	4	
TOTAL COUNTIES	171	4	175	112	4	116	291	
CITIES								
ALEXANDRIA	3	1	4	12		12	16	
BEDFORD CITY	_	-	_		•			
BRISTOL	1	•	. · . <b>ì</b>	2	•	2	<b>3</b>	
BUENA VISTA		•			•	•		
CHARLOTTESVILLE	1	· · · · · · ·	1	<b>.</b>	•	2	3.	
CHESAPEAKE	8		8	4	•	4	12	
CLIFTUN FORGE		•		•			. •	
COLONIAL HEIGHTS				1	• ,	1	1	
COVINGTON			_	•		•	•	

TABLE II
RECIDIVISTS (VA. AND/OR ELSEWHERE) COMMITTED TO THE VIRGINIA STATE
CORRECTIONAL SYSTEM BY LOCATION OF COMMITTING COURT
ACCORDING TO RACE AND SEX, FISCAL YEAR ENDED JUNE 30, 1979 (Continued)

COMMITTING COURT		MALE FI	WHITE EMALE	TOTAL	NON MALE FE	-WHITE	TOTAL	GRAND TOTAL
CITIES								
DANVILLE		6		6	7	1	8	14
EMPORIA		-	•			-	-	•
FAIRFAX CITY		-	. •	-	•	•	•	•
FALLS CHURCH		•	•	-	-	-		
FRANKLIN CITY			•	•	•		-	-
FREDERICKSBURG		3	-,	3	•	-		3
GALAX		•	-	•	. •		-	-
HAMPTON		3.	•	3	7	•	7	10
HARRISONBURG	•	<b>-</b> .	. •	_	• •			•
HOPEWELL		2		2	1	-	1	3
LEXINGTON		-				-		•
LYNCHBURG		10	1	11	19	-	19	30
MARTINSVILLE		2		2	3	2	5	7
NEWPORT NEWS		. 6		6	13	2	15	21
NORFOLK		20	2	22	47	6	53	75
NORTON			· • [	•	•	-	-	<b>_</b>
PETERSBURG		2		2	15	2	17	19
PORTSHOUTH		4	•	4	24	2	26	30
RADFORD		1	•	1	1		1.1	2
RICHMOND CITY		9	-	9	43	4	47	56
ROANOKE CITY		10	•	10	4	•	4	14
SALEM		3		3	1	-	1.	4
SOUTH BOSTON			-	- · · · -		•	•	
STAUNTON		2	-	2	1	•	1	3
SUFFOLK			· · [4]	•	12	•	12.	12
VIRGINIA BEACH		12	1	13	2	ì	3	16
WAYNESBORO		2		5		-		2

TABLE II

RECIDIVISTS (VA. AND/OR ELSEWHERE) COMMITTED TO THE VIRGINIA STATE

CORRECTIONAL SYSTEM BY LOCATION OF COMMITTING COURT

ACCORDING TO RACE AND SEX, FISCAL YEAR ENDED JUNE 30, 1979 (Concluded)

COMMITTING COURT	MALE FE	HITE MALE TOT	AL	NON MALE FE	DTAL	GRAND TOTAL	
CITIES							
WILLIAMSBURG	3		3	3	-	3	6
WINCHESTER	2	•	. <b>2</b> , ·	•	-		2
TOTAL CITIES	115	5 1	20	224	20	244	364
			6.2				
OUT OF STATE	3		3		•	•	3
				e production of the			
GRAND TOTAL	289	9 2	98	336	24	360	658

TABLE III
RECIDIVISTS (VA. AND/OR ELSEWHERE) COMMITTED TO THE VIRGINIA STATE
CORRECTIONAL SYSTEM BY OFFENSE ACCORDING TO TERM OF SENTENCE\*
FISCAL YEAR ENDED JUNE 30, 1979

OFFENSE	UNDER	YEAR	Z YRS	YRS	YRS	5 YRS	6 YRS	7 YRS	8 YRS	9 YRS	10 YRS
OFFENSES AGAINST PERSONS											
MURDER, 1ST DEGREE		•	-		•		-		· ·		
MURDER , 2ND DEGREE				-	-		-	-	. • .	1	1
MURDER. DEGREE NOT SPECIFIED	) -	-	-	•	_		*			- · · · <u>-</u> ·	1
MANSLAUGHTER. VOLUNTARY	. •	1		-	1		-	-		-	
MANSLAUGHTER . INVOLUNTARY	-	1	-			-	-		_	•	
RAPE			. 1	-		🚅	1	2		-	5
RAPE+ STATUTORY		•	-	-	-			-		-	1
RAPE . ATTEMPTED	-	1	-	-	•	-	•	-	1		1
ABDUCTION FOR PURPOSE OF RAF	E -		•	-	. ·	-		-		. =	•
ROBBERY ARMED OR HIGHWAY	-	•		-	-		1		-		1
ROBBERY. UNSPECIFIED		2	2	7	-	4	. 6	1	3	2	9
ROBBERY, ATTEMPTED	•	-	2	1.	. •	-	1	-	-	•	_
ASSAULT. FELONIOUS		1	4	3	<b> 7</b> .	1	4	•	1	1	1
ASSAULT WITH INTENT TO MAIM	-		1	1	1	-		_	-	-	-
MAIMING	-	-		1	-	2	-			_	
SHOOT INTO OCCUPIED DWELLING	-	•	-	1.1	-	-	-	•	•	-	
KIDNAPPING	-			-			-		·-, ·-		
ABDUCTION	· . , · <b>-</b>		• • • ·	1	2	-		1.	1	-	•
TOTAL OFFENSES AGAINST PERSONS	-	6	10	15	11	8	13	4	6	4	17
OFFENSES AGAINST PROPERTY											
BURGLARY	-	7	17	18	13	21	20	8	. 4	3	4
BURGLARY. ATTEMPTED	· ·		-	2	_	1	· · · · ·	_			
BREAK AND ENTER			.7	3	4	3	2	3	1	-	1
LARCENY. GRAND (EXCEPT AUTO)	. ] . 1	· (1)	12	10	y	. 8	7	1		_	1
ATTEMPTED LARCENY	· · · · •	1	·	1	- ,	-	-	-	-	-	
LARCENY, PETTY		7	8	•	_	-	-	1	•		_
POSSESSION OF STOLEN GOODS	•	2	4	1	2	3	1	•	-	•	

### TABLE III RECIDIVISTS (VA. AND/OR ELSEWHERE) COMMITTED TO THE VIRGINIA STATE CORRECTIONAL SYSTEM BY OFFENSE ACCORDING TO TERM OF SENTENCE\* FISCAL YEAR ENDED JUNE 30, 1979 (Continued)

11 YRS	12 YRS	13 YRS	14 YRS	15 YRS	16 YHS	17 YRS	18 YRS	19 YRS	20-24 YEARS	25-29 YEARS	30-39 YEARS	40-49 YEARS	OVER	LIFE	DEATH	TOTAL
														•		
	-	. ""		-	🕶		_		1	· · · · •		1	-	9	1	12
1		2		<b>S</b>	2	•	1		3	-	•	•			. •	14
,-	. •	. •	-	· -	-	•		٠	-	5		•	- ;	1	•	4
-	-			-	-		-		. •		-	-		-	•	2
· -	-	-	-	-,	÷	-	-	•	-		•	\$ <u></u>	-	-		1
	2	-	-	-	<u> </u>	-	-	<b></b>	2		1	2	-	3		16
	. •		-	-		•				-			•			1
-	-	-	•	1	٠	•	-		. •	-			-	·	-	4
		-	-	-						. •	1		-	-		1
1	1	1	-	1	-	·		. =		-	. 🕳	1	· . · •	-	•	8
5	6	. 2	1	1	3	3	1	•	. 7		1		3	. 1	•	73
•	-	-	· , -	. ~	- 479	•	•	-			•	•	•	-	-	4
₹.	-			-					2	2	1	-	-	<del>-</del>		28
-	•	-	•	. •	-	-	-			`	-				•	3
-		. •	1	•	•	. •	-	. =	1		• • •	•	-	. • 6	•	7
-	1	-	-	è	-	-	-	•			-			ijν		2
•	-		-	1	. •		-	· •	-				•.	`, <del>-</del>	•	1.
1	-	-	. •	-	•	-	•		•		1	. •	•		•	<b>. 7</b>
8	10	5	2	6	5	3	2	-	17	9	5	4	3	14	1	188
3	3	-	1	. 1		1	. 1	2		2	2	-	•			134
<del>-</del>	-	-	-		-		-		•	•	•	·	•	•	•	3
	1	_	-	1			-		•		•		1	-	-	28
. 2	-	- -	_		1	. • .			1	•	1	-	•	•	. •	56
		_	_		-	_	_	_			•		• • • • • • • • • • • • • • • • • • •			2
_	1		_			_		_					_	• • • • • • • • • • • • • • • • • • •	-	16
_		_				_		_	- · · · -	1 1 1 T	_			-	-	14

TABLE III

RECIDIVISTS (VA. AND/OR ELSEWHERE) COMMITTED TO THE VIRGINIA STATE CORRECTIONAL SYSTEM BY OFFENSE ACCORDING TO TERM OF SENTENCE\*
FISCAL YEAR ENDED JUNE 30, 1979 (Continued)

OFFENSE	UNDER	YEAR	2 YRS	3 YRS	4 YRS	5 YRS	6 YRS	7 YRS	8 YRS	9 YRS	10 YRS
OFFENSES AGAINST PROPERTY					•						
LARCENY. THEFT OF AUTO	•	1	1	3	2	4	•	~	2	- · · · · - · ·	1
USE OF AUTO WITHOUT AUTHORIT	Y -	2	1	4	1		-			-	1
FRAUD & CREDIT CARD THEFT	-	1	3	2	1	4	•		1	-	1
BAD CHECKS			-	2			1	1			_
EMREZZLEMENT		•	1	-	•	•	•	<b>4</b> 5		-	-
ARSON				-	•	1	1	a •		-	1
PROPERTY DAMAGE OR DESTRUCTI	ON -	-	-	: 1	. •	-	-	-	•	-	
FORGERY OF CHECKS. UTTERING		3	9	1	7	6	2	1	-	2	5
TOTAL OFFENSES AGAINST PROPERT	γ 1	25	63	48	39	51	34	15	8	5	15
OFFENSES AGAINST DECENCY. MORALITY, PEACE. AND GOOD ORDE	R										
SODOMY		•		1. 1		-	-	1	1	•	- 1
PANDERING AND SOLICITING	. =		1.0	-	-	/		_			
MOLESTING: INDECENT LIBERTIE	s -	· .		1	:1	2	1	•		-	
INDECENT EXPOSURE	. •	1	_		-	•	-			-	1
VIOLATING WEAPONS LAWS	•	•	1	-	•	•	-2	-	-	-	•
TOTAL OFFENSES AGAINST DECENCY MORALITY, PEACE, AND GOOD ORDER	<b>-</b> R	1	3	2	1	S	1	1	1		2
OFFENSES AGAINST PUBLIC JUSTICE AND ADMINISTRATION				r							
CONSPIRACY TO COMMIT A CRIME		-			-	-				_	1
PERJURY			1	1	-	-		·. · · ·	- i		•
TOTAL OFFENSES AGAIST PUBLIC JUSTICE AND ADMINISTRATION	•	•	1	1		•	•	_		•	1

## TABLE III RECIDIVISTS (VA. AND/OR ELSEWHERE) COMMITTED TO THE VIRGINIA STATE CORRECTIONAL SYSTEM BY OFFENSE ACCORDING TO TERM OF SENTENCE\* FISCAL YEAR ENDED JUNE 30, 1979 (Continued)

11 YRS	12 YRS	13 YRS	14 YRS	15 YRS	16 YRS	17 YRS	18 YRS	19 YRS	20-24 YEARS	25-29 YEARS	30-39 YEARS	40-49 YEARS	OVER	LIFE	DEATH	TOTAL
								,								
	1	-		•	-	-	-	•	•		•	-	•	-		15
-	, 1	, -	. •	•		-	.=	-	•				•	-		10
	-	•	-	. ÷		-	-	-	-	•			. • :	-	•	13
-	-	-		-	-	+	, <del>-</del>		•	1	•	-	•		•	5
, •	•	. •		-	-	-	-	-		. •	. · · · · ·	-	•		•	
-	-	-	-	-	-	•	-		•	-			•	-	<b>.</b>	3
	. •	-	-	-	-	-	· •	•	•	•	•	-	•	· · ·	•	1
1	-	-	-	-	-	•		-	· . •	2				•	•	39
6	7.	•	1	3	2	1	1	2.	4	5	3	,	1	, · -		340
. •	-	-	-	-	· -	-	-	-	1		-	1	-	-	•	7
-	-	,=	-	_		-	-		-		-		•	-		1
-	-	-						-	•	-	-	-	. • .	•	•	5
-	:	-	-	-		-	-	•	•	•	, -	•	• •	_	. •	5
	•	-	-	1		-	-	. 2	. · · · ·	-		-	•	-	•	2
· •		-		. 1	•				1	•		1	· · · · · · · · · · · · · · · · · · ·		-	17
							,									
		•	_		_	_	-	-	•		<i>_</i>			· , ·	•	1
	. •	-	-		-		-	-	•	•				•		2
-	•	-	-		-	-			•		-	-	•	-	•	. 3

TABLE III
RECIDIVISTS (VA. AND/OR ELSEWHERE) COMMITTED TO THE VIRGINIA STATE CORRECTIONAL SYSTEM BY OFFENSE ACCORDING TO TERM OF SENTENCE\*
FISCAL YEAR ENDED JUNE 30, 1979 (Continued)

OFFENSE	UNDER	YEAR	2 YRS	3 YRS	4 YRS	S YRS	6 YRS	7 YRS	YRS	9 YRS	10 YRS
VIOLATIONS OF TRAFFIC AND VEHICLE LAWS											
AUTO LICENSE LAWS		1	•	-	•	-	-	-	_	-	
HABITUAL OFFENDER	•	39	8	7	2	1	-	•	•	•	•
TOTAL VIOLATIONS OF TRAFFIC AND VEHICLE LAWS	•	40	8	7	2	1	-		. · · · · · · · · · · · · · · · · · · ·	<del></del> .	-
OFFENSES AGAINST PUBLIC POLICY ECONOMY AND HEALTH	<b>(•</b>										
VIOLATION OF NARCOTICS LAWS		3	6	4	. 6	10	8	1	3	2	2
TOTAL OFFENSES AGAINST PUBLIC POLICY. ECONOMY. AND HEALTH		3	6	4	6	10	8	1	3	2	2
GRAND TOTAL	1	75	91	, <b>77</b>	59	72	56	21	18	11	37

<sup>\*</sup>Sentences are shown to the nearest year, with six months or more being rounded up.

Each inmate is categorized by his most serious offense. All of the sentences received by an inmate are accumulated under just one offense category and may therefore actually reflect several different offenses.

## TABLE III RECIDIVISTS (VA. AND/OR ELSEWHERE) COMMITTED TO THE VIRGINIA STATE CORRECTIONAL SYSTEM BY OFFENSE ACCORDING TO TERM OF SENTENCE\* FISCAL YEAR ENDED JUNE 30, 1979 (Concluded)

YRS	12 YRS	13 YRS	14 YRS	15 YRS	16 YRS	17 YRS	18 YRS	19 YRS	20-24 YEARS	25-29 YEARS	30-39 YEARS	40-49 YEARS	OVER 49 YRS	LIFE	DEATH	TOTAL
						1										
-	-	-	-	-			. •	•				•			. <b>.</b>	1
•	•	*	•	. •	. •	•	•	-	•	•	-	-			-	57
	ø	, -		-	•	-	•	=	-			-		-	•	58
			•													
•	1	1	. •	2	-				1	1	•	• •	1		•	52
· ·	1	1	-	2	, •	, <b>-</b>	: <b>.</b>	-	1	1	-		1	•		52
14	18	6	3	12	7	4	3	2	23	15	. 8	5	 <b>S</b>	14	1. 1. 1. 1. 1. 1. 1. 1. 1. 1. 1. 1. 1. 1	658

TABLE IV
RECIDIVISTS (VA. AND/OR ELSEWHERE) COMMITTED TO THE VIRGINIA STATE
CORRECTIONAL SYSTEM BY SENTENCE ACCORDING TO RACE AND SEX
FISCAL YEAR ENDED JUNE 30, 1979

SENTENCE *	MALF	FEMALE	TOTAL		ION-WHITE FEMALE	TOTAL	GRAND TOTAL
UNDER ONE YEAR				1		1	1
1 YEAR	47		47	25	3	28	75
2 YEARS	33	4	37	46	8	54	91
3 YEARS	38 38	· · · · · · · · · · · · · · · · · · ·	39	33	5	38	77
4 YEARS	30	i	3í	26	Ž	28	59
5 YEARS	29	•	30	42	_	42	72
6 YEARS	27	•	27	27	2	29	56
7 YEARS	9		້າ	10	Ž	12	21
8 YEARS	8	- <b>1</b>	9	ŷ	-	• •	18
9 YEARS	5		Ś	Ś	1	6	ii
10 YEARS	14	1	15	22		22	37
11 YEARS	1		• 1	12	1	13	14
12 YEARS	7	- 41 <u>-</u>	7	iī		ii	18
13 YEARS	5	_	ż	4		• 4	6
14 YEARS	2		ž		_	1	3
15 YEARS	5		5	.1	_	7	12
16 YEARS	1	-	, i	6		6	• • • •
17 YEARS	·i	_	•	3	_	3	4
18 YEARS		_	ż	i		ī	3
19 YEARS	2 2 5	_	Ş	•		_	5
20 YEARS			5	8	<u>-                               </u>	8	13
21 YEARS		_	7	4		4	5
22 YEARS	. 1		<u>.</u>	2	_	2	2
23 YEARS			ī	-	<del></del>	_	1
24 YEARS		-	•	1		Ţ.	
25 YEARS	3	_	3	3	<u></u>	•	2
26 YEARS	3	_	. J	2		2	<b>5</b>
27 YEARS	1	· <u> </u>	_	4	, _		3 4 2 4
28 YEARS				7	<u> </u>	7	3
30 YEARS	1			3	·	3	<u> </u>
32 YEARS		1 1 1 I	1	7		3	2
33 YEARS	. 1	_	1			3	<u> </u>
39 YEARS	_		_				
	_		_	4	_		1
, a specific	3		3				
41 YEARS	-		-	i.		į.	ļ
50 YEARS	-	•	-	•	and the second	1	1
75 YEARS	1	-	1		-	7	i e e e e e e e e e e e e e e e e e e e
89 YEARS	- , , , , <del>, ,</del>	- 10 m	. •				1
92 YEARS	-	•	•	1.	, . <del>-</del>	1	1
96 YEARS		•	=	1		1	1
LIFE	7	. •	7	7		7	14
DEATH	•		•	1	•	1	1

<sup>\*</sup>Sentences are shown to the nearest year, with six months or more being rounded up.

TABLE V
RECIDIVISTS (VA. AND/OR ELSEWHERE) COMMITTED TO THE VIRGINIA STATE
CORRECTIONAL SYSTEM BY OFFENSE ACCORDING TO RACE AND SEX
FISCAL YEAR ENDED JUNE 30, 1979

OFFENSE	WHITE MALE FEMALE TOTAL		TOTAL	NON MALE FE	GRAND TOTAL		
OFFENSES AGAINST PERSONS							
MURDER. 1ST DEGREE	6	-	6	6		6	12
MURDER. 2ND DEGREE	2	•	2	12	•	12	14
MURUER. DEGREE NOT SPECIFIED	2		2	2		2	4
MANSLAUGHTER. VOLUNTARY	. •	•		2	•	2	2
MANSLAUGHTER. INVOLUNTARY	1	į	41.	•		- 1	1
RAPE	9		9		•	7	16
RAPE , STATUTORY		•	•	1		1	1
RAPE . ATTEMPTED	S		2	2	-	2.	
ABDUCTION FOR PURPOSE OF RAPE	•	•	•	1	•	1	1.
ROBBERY. ARMED OR HIGHWAY	. 5	•	2	6	(**	6	8
ROBBERY. UNSPECIFIED	24		24	49	-	49	73
ROBBERY. ATTEMPTED	-	: <b>-</b> ,		4	• .	4	
ASSAULT. FELONIOUS	10	-	10	18		18	28
ASSAULT WITH INTENT TO MAIM	2		2	1	`.	1	3
MAIMING	1	-	1	6	•	6	7
SHOOT INTO OCCUPIED DWELLING	1	-	1	1		1	2
KIDNAPPING	1	-	1	•	-	•	1
ABDUCTION	4	•	4	<b>3</b> ,	•	3	7
TOTAL OFFENSES AGAINST PERSONS	67	i. <b>.</b>	67	121	•	121	188
OFFENSES AGAINST PROPERTY							
BURGLARY	65		65	68	1	69	134
BURGLARY . ATTEMPTED	·	•	1	2		2	3
BREAK AND ENTER	11		11	17	· · · · · · · · · · · · · · · · · · ·	17	28
LARCENY. GRAND (EXCEPT AUTO)	19	1	20	33	3	36	56
ATTEMPTED LARGENY	•	•		2	-	2	2
LARCENY. PETTY	1	1	2	9	5	14	16
							and the second second

TABLE V
RECIDIVISTS (VA. AND/OR ELSEWHERE) COMMITTED TO THE VIRGINIA STATE CORRECTIONAL SYSTEM BY OFFENSE ACCORDING TO RACE AND SEX FISCAL YEAR ENDED JUNE 30, 1979 (Continued)

OFFENSE		WHITE FEMALE	TOTAL	NOI MALE F	GRAND TOTAL		
OFFENSES AGAINST PROPERTY							
POSSESSION OF STOLEN GOODS	2		2	11	1	15	14
LARCENY, THEFT OF AUTO	8	•	8	6	-1	7	15
USE OF AUTO WITHOUT AUTHORITY	7	•	7	3		3	10
FRAUD & CREDIT CARD THEFT	5	2	7	3	3	6	13
BAD CHECKS	4	1	5	•	.=	-	5
EMBEZZLEMENT	•	•		1	•	1	1
ARSON	2	•	2	1	-	1	3
PROPERTY DAMAGE OR DESTRUCTION	. 1	-	1	•	•	-	1
FORGERY OF CHECKS. UTTERING	16	3	19	16	4	20	39
TOTAL OFFENSES AGAINST PROPERTY	142	8	150	172	18	190	340
OFFENSES AGAINST DECENCY. MORALITY, PEACE, AND GOOD ORDER							
SODOMY	3	•	. 3	3	1	4	7
PANDERING AND SOLICITING		-	-	1	•	1	1
MOLESTING: INDECENT LIBERTIES	4		4	1	•	1	5
INDECENT EXPOSURE	S	•	2		-	· · · · · ·	2
VIOLATING WEAPONS LAWS		•		2	•	2	2
TOTAL OFFENSES AGAINST DECENCY MORALITY, PEACE, AND GOOD ORDER	9		9	7		8	17
OFFENSES AGAINST PUBLIC JUSTICE AND ADMINISTRATION							
CONSPIRACY TO COMMIT A CRIME		•		1		1	1
PERJURY	1	1	2	eta karan <b>_</b> Ari	•	•	2
TOTAL OFFENSES AGAIST PUBLIC JUSTICE AND ADMINISTRATION	1	1	2	1		1	3

TABLE V
RECIDIVISTS (VA. AND/OR ELSEWHERE) COMMITTED TO THE VIRGINIA STATE CORRECTIONAL SYSTEM BY OFFENSE ACCORDING TO RACE AND SEX FISCAL YEAR ENDED JUNE 30, 1979 (Concluded)

UFFENSE	MALE	WHITE FEMALE	TOTAL	NON-WHI		GRAND TOTAL
VIOLATIONS OF TRAFFIC AND VEHICLE LAWS						
AUTO LICENSE LAWS	-		-	1	- 1	3
HABITUAL OFFENDER	46	•	46	11	- 11	57
TOTAL VIOLATIONS OF TRAFFIC AND VEHICLE LAWS	46	•	46	15	- 12	58
OFFENSES AGAINST PUBLIC POLICY. ECONOMY. AND HEALTH						
VIOLATION OF NARCOTICS LAWS	24	-	24	23	5 28	52
TOTAL OFFENSES AGAINST PUBLIC POLICY, ECONOMY, AND HEALTH	24		24	23	5 28	52
GRAND TOTAL	289	9	298	336 2	4 360	658

TABLE VI RECIDIVISTS (VA. AND/OR ELSEWHERE) COMMITTED TO THE VIRGINIA STATE CORRECTIONAL SYSTEM BY MILITARY SERVICE ACCORDING TO RACE AND SEX FISCAL YEAR ENDED JUNE 30, 1979

MILITARY SERVICE	MALÉ	WHITE FEMALE	TOTAL	NON- MALE FER	WHITE	GRAND TOTAL
NO MILITARY SERVICE	188	9	197	268	24 292	489
HONORABLE DISCHARGE	33		33	27	- 27	60
MEDICAL DISCHARGE	7	· · · · · · · · · · · · · · · · · · ·	7	7	• 7	14
GENERAL DISCHARGE	21		21	11	- n	32
UNDESTRABLE DISCHARGE	26		26	17	- 17	43
BAD CONDUCT DISCHARGE			<b>4</b> ,	4	• • • • • • • • • • • • • • • • • • •	8
DISHONORABLE DISCHARGE	8	- ( ) ( ) ( ) ( ) ( ) ( ) ( ) ( ) ( ) (	8	<b>.</b>	<b>-</b> 2	10
MEMBER OF ARMED FORCES AT TIME OF OFFENSE	2	- · · · · · · · · · · · · · · · · · · ·	2	•	-	2
GRAND TOTAL	289	9	298	336	24 360	658

TABLE VII
RECIDIVISTS (VA. AND/OR ELSEWHERE) COMMITTED TO THE VIRGINIA STATE
CORRECTIONAL SYSTEM BY PAROLE OR PARDON STATUS
ACCORDING TO RACE AND SEX, FISCAL YEAR ENDED JUNE 30, 1979

PAROLE OR PARDON STATUS AT COMMITMENT	MALE	WHITE	TOTAL	NON-WHIT	E TOTAL	GRAND TOTAL
ON PAROLE		•		•	-	•
UN CONDITIONAL PARDON	•	-	-		•	· · · · · · · · · · · · · · · · · · ·
DISCHARGED FROM PAROLE	58	2	60	81 7	88	148
DISCHARGED FROM COND. PARDON	=	-		•		
NONE OF THE ABOVE	231	7	238	255 17	272	510
GRAND TOTAL	289	9	298	336 24	360	658

TABLE VIII

RECIDIVISTS (VA. AND/OR ELSEWHERE) COMMITTED TO THE VIRGINIA STATE

CORRECTIONAL SYSTEM BY RELIGIOUS PREFERENCE ACCORDING TO RACE AND SEX

FISCAL YEAR ENDED JUNE 30, 1979

RELIGIOUS PREFERENCE	MALE	WHITE FEMALE	TOTAL		ON-WHIT	E	GRAND TOTAL
PROTESTANT	177	. 7	184	225	21	246	430
CATHOLIC	31	1	32	- 16,	2	18	50
HEBREW	5		2	•			. 2
MOSLEM		-	-	•	-	•	/
MUSLIM	-			27	-	27	27
OTHER	6	1	7	1	- '		8
NO PREFERENCE	73	-	73	65	1	66	139
INFORMATION NOT AVAILABLE	-	-		2	•	2	2
GRAND TOTAL	289	9	298	336	24	360	658

TABLE IX
RECIDIVISTS (VA. AND/OR ELSEWHERE) COMMITTED TO THE VIRGINIA STATE
CORRECTIONAL SYSTEM BY TESTED EDUCATIONAL LEVEL AT COMMITMENT
ACCORDING TO RACE AND SEX, FISCAL YEAR ENDED JUNE 30, 1979

EDUCATION	MALE FE	HITE	TOTAL	NON MALE FE	-WHITE MALE TOTAL	GRAND TOTAL
ILLITERATE - BEGINNER (0.0 - 4.9)	62		62	111	2 113	175
INTERMEDIATE (5.0 - 8.9)	132		136	167	17 184	320
ADVANCED (9.0 - 11.9)	65	3	68	37	5 42	110
HIGH SCHOOL AND ABOVE	5	1	6		• • • • • • • • • • • • • • • • • • •	7
NOT TESTED	25	1	26	20	- 20	46
GRAND TOTAL	289	9	298	336	24 360	658

TABLE X
RECIDIVISTS (VA. AND/OR ELSEWHERE) COMMITTED TO THE VIRGINIA STATE CORRECTIONAL SYSTEM BY INTELLIGENCE ACCORDING TO RACE AND SEX FISCAL YEAR ENDED JUNE 30, 1979

INTELLIGENCE		MALE FE	HITE	TOTAL	NON MALE FE	-WHITE	TOTAL	GRAND TOTAL
SEVERELY RETARDED	1 / 1 · 1	Ş	-	2	4		4	6 ·
MODERATELY RETARDED			•	•	12	2	14	14
BORDERLINE		12	1	13	25	10	35	48
DULL NORMAL		27	1	28	56	5	61	89
NORMAL		117	4	121	174	5	179	300
BRIGHT NORMAL	•	85		85	36	1	37	122
SUPERIOR		28	1	29	4	-	4	33
NOT TESTED		18	2	20	25	1	26	46
GRAND TOTAL		289	9	298	336	24	360	658

TABLE XI
RECIDIVISTS (VA. AND/OR ELSEWHERE) COMMITTED TO THE VIRGINIA STATE
CORRECTIONAL SYSTEM BY STATUS OF PARENTS ACCORDING TO RACE AND SEX
FISCAL YEAR ENDED JUNE 30, 1979

STATUS OF PARENTS	MALE F	WHITE	TOTAL	NON MALE FE	-WHITE	GRAND TOTAL
LIVING TOGETHER	73	4	77	62	4 66	143
SEPARATED	8		8	31	2 33	41
DIVORCED	55		55	34	2 36	91
NOT MARRIED	; 6 <sub>1</sub>	-	6	44	5 49	55
UNE PARENT DECEASED	96	3	99	101	6 107	206
BOTH PARENTS DECEASED	48	- 1 1 °	49	60	5 65	114
INFORMATION NOT AVAILABLE	3	1	4	4	• 4	8
GRAND TOTAL	289	9	298	336	24 360	658

TABLE XII

RECIDIVISTS (VA. AND/OR ELSEWHERE) COMMITTED TO THE VIRGINIA STATE CORRECTIONAL SYSTEM BY MARITAL STATUS ACCORDING TO RACE AND SEX FISCAL YEAR ENDED JUNE 30, 1979

MARITAL STATUS	MALE	WHITE FEMALE	TOTAL		NON-WHIT	E	GRAND TOTAL
SINGLE	114	1	115	192	11	203	318
MARRIED	80	2	82	82	3	85	167
SEPARATED	24	1	25	24	7	31	56
DIVORCED	70	5	75	32	1	33	108
WIDOWED	1	-	1	6	2	8	9
GRAND TOTAL	289	9	298	336	24	360	658

TABLE XIII
RECIDIVISTS (VA. AND/OR ELSEWHERE) COMMITTED TO THE VIRGINIA STATE
CORRECTIONAL SYSTEM BY JUVENILE RECORD ACCORDING TO RACE AND SEX
FISCAL YEAR ENDED JUNE 30, 1979

JUVENILE RECORD	WHITE MALE FEMALE	TOTAL	NON-WHITE HALE FEMALE TOTAL	GRAND TOTAL	
NO PREVIOUS JUVENILE RECORD	143 9	152	132 15 147	299	
YES. OTHER THAN STATE WARD	69 -	69	87 4 91	160	
STATE WARD. TRAINING SCHOOL	72 -	72	113 5 118	190	
STATE WARD. OTHER	5 -	5	4	9	
GRAND TOTAL	289 9	298	336 24 360	658	


TABLE XIV
RECIDIVISTS (VA. AND/OR ELSEWHERE) COMMITTED TO THE VIRGINIA STATE
CORRECTIONAL SYSTEM BY DRUG AND ALCOHOL HABITS
ACCORDING TO RACE AND SEX, FISCAL YEAR ENDED JUNE 30, 1979

DRUG AND ALCOHOL HABITS	MALE	WHITE FEMALE	TOTAL	NON- MALE FEM	WHITE	TOTAL	GRAND TOTAL
HEAVY ALCOHOL USER	92	1	93	72	2	74	167
OCCASIONAL ALCOHOL USER	19	. 3	22	23	3	26	48
NO RECORD OF ALCOHOL OR DRUGS	6	5	11	15	2	17	28
DRUG USER	12	. · . •.	12	43	<b>7</b>	50	62
DRUG & HEAVY ALCOHOL USER	123	•	123	97	3	100	223
DRUG & OCCASIONAL ALCOHOL USER	37	•	37	86	7	93	130
GRAND TOTAL	289	9	298	336	24	360	658

TABLE XV
RECIDIVISTS (VA. AND/OR ELSEWHERE) COMMITTED TO THE VIRGINIA STATE CORRECTIONAL SYSTEM BY ALL PREVIOUS FELONY SENTENCES SERVED ACCORDING TO RACE AND SEX, FISCAL YEAR ENDED JUNE 30, 1979

NUMBER OF ALL F	MALE	WHITE FEMALE	TOTAL		-WHITE HALE TOTAL	GRAND TOTAL
0			· · · · · ·	-	•	
1	212	7	219	222	18 240	459
2	49	2	51	77	3 80	131
<b>3</b> .	16	•	16	24	3 27	43
4.	11	•	. 11	7	• 7	18
<b>5</b>	1	•	1	3	3	4
6.		•	•	1	- 1	1
7	-	•		ż	- 2	2
GRAND TOTAL	289	9	298	336	24 360	658





Felon Recidivists (Va.) Confined in the Virginia State Correctional System

TABLE I
RECIDIVISTS (VA.) CONFINED IN THE VIRGINIA STATE CORRECTIONAL SYSTEM
BY AGE GROUP ACCORDING TO RACE AND SEX
FISCAL YEAR ENDED JUNE 30, 1979

AGE		MALE	WHITE FEMALE	TOTAL	NON MALE FE	-WHITE	GRAND L TOTAL
19		2	_	2	4		4 6
20		6	-	6	14	- 1	4 20
21		15	-	.15	28	- 2	8 43
22		29	1	30	43	$1$ $\overline{4}$	
23		28	Ž	30	62	1 6	
24		26		26	65		
25		52	_	52	67	2 6 2 6 5 9	9 121
26		42	·	42	82	2 8	4 126
27		38	1	39	92	5 9	7 136
28		39	1	40	91	1 9	2 132
29		34		34	89	1 9 2 9 5 9 3 8 2 8 2 4	
30		37	1	38	85	5 9	0 128
31		25	3	28	84	3 8	7 115
32		26	3	29	78	2 8	0 109
33		24	y - 2 -	24	47	2 4	9 73
34		18	1	19	53	. G	3 72
35		26	-	26	40	3 4	3 69
36		23		23	47	1 4	8 71
37		16		1.6	39	- 3	9 55
38		18	•	18	40	- 4	0 58
39		20	1	21	42	. 2 : 4	
40		19		19	30	1 3	
41		13.	•	13	23	- 2	
42		14	2	16	22	2 2	
43		12	-	12	24	- 2	
44		14	-	14	19	<b>-</b> : 1	9 33
45		10		10	22	- 2 1 1	32
46		20	-	20	14	1	5 35
47		11	_	11	14	1 3	5 26
48		12	-	12	14	- 1	4 26
49		11	-	11	10	- 1	0 21
50		8		8	7		8 16
51		- 5	-	5	13	- 1	3 18
52		4 7 5 7 3	•	4	13 11	- 1	1 15
53	•	. 7	-	7	6		7 14
54		5	. •	5	7	1	8 13
55		7		7	10	1 1	1 18
56		3	1	4	10	- 1	0 14
57		5		5	9		9 14
58		2	1	3	8	j j 🕶 🐣 🕠	B 11
59		1	-	1 -	4	1	5 6
60		. 5	-	2	4	•	4 6
61		5 2 1 2 5 3 2		2 5	7	- <del>-</del>	6 7 12
62		3	-	3	4	. •	4 7
63		. 5		2	3 2	-	3 5
64	•	j		-	2	•	7 3 5 2 2
65		2	. •	2	•	• • • • • • • • •	
66		-				•	1
67		1	• • •	1	-	· •	1 1
68		1		1 .	1	1 • 1 · 1	1 2
69				•	1		1
70		1	-	1	-	- Languer (19	- 1
73		14 L 1	-	1	and the 🗨 🗀	•	- 1
74		-		-	2	· · · · · · · · · · · · · · · · · · ·	2
78		-	· · ·	•	1	-	1
TOTAL		745	18	763	1.495	44 1.53	9 2,302

TABLE II
RECIDIVISTS (VA.) CONFINED IN THE VIRGINIA STATE CORRECTIONAL SYSTEM
BY LOCATION OF COMMITTING COURT ACCORDING TO RACE AND SEX
FISCAL YEAR ENDED JUNE 30, 1979

COMMITTING COURT	MALE F	WHITE EMALE	TOTAL	NON-WHITE HALE FEMALE TOTAL			GRAND TOTAL	
COUNTIES								
ACCOMACK	3 <b>3</b>		3	3		3	6	
ALBEMARLE	8	•	8	7		7	15	
ALLEGHANY		•	2	-	· · · · · · · · · · · · · · · · · · ·	•	2	
AMELIA	2		2	1	•	1	3	
AMHERST	10	•	10	9		9	19	
APPOMATTOX	2	-	2	1	-	1	3	
ARLINGTON	11		11	17	1	18	29	
AUGUSTA	10	1	11	5	-	5	16	
BATH	•	-	-		-	•	er at en er • • • • • • • • • • • • • • • • • • •	
BEDFORD COUNTY	6	•	6	2	•	2	8	
BLAND	1	; <b></b>	1		•		1	
BOTETOURT	1	-	1		- 1	•	1	
BRUNSWICK	<b>3</b>	10 m	3	2		2	5	
BUCHANAN	12	-	12	•		•	12	
BUCKINGHAM	1		1	1	•	1	2,	
CAMPBELL	7		7	5	•	5	12	
CAROLINE	1	•	1	3	7 🕌 i	3	4	
CARROLL		-	8	2		2	10	
CHARLES CITY	• • • • • • • • • • • • • • • • • • •	-	•	1	•	1	1	
CHARLOTTE					-			
CHESTERFIELD	11		11	20	-	50	31	
CLARKE	.1	-	1	-		: <b>-</b>	1	
CRAIG	-			-			•	
CULPEPER	9	_	9	2	•	2	11	
CUMBERLAND				2		2	2	
DICKENSON	2	-	2	•	-	•	2	
DINWIDDIE		-	-	3	_	3	3	

TABLE II
RECIDIVISTS (VA.) CONFINED IN THE VIRGINIA STATE CORRECTIONAL SYSTEM
BY LOCATION OF COMMITTING COURT ACCORDING TO RACE AND SEX
FISCAL YEAR ENDED JUNE 30, 1979 (Continued)

COMMITTING COURT	MALE FE	HITE HALE	TOTAL	NON-WHITE MALE FEMALE TOTAL			GRAND TOTAL		
COUNTIES					•				
ESSEX		-					# 1 · · ·		
FAIRFAX COUNTY	33	2	35	38	_	38	73		
FAUQUIER	ľ	•	1	3	•	3	4		
FLOYD	•	, -	•	-	•	. •	•		
FLUVANNA	1	•	1	- 2	-	2	3		
FRANKLIN COUNTY	6	· •	6	5		5	11		
FREDERICK	3		3	• . •			3 ·		
GILES				· -	•	-	4		
GLOUCESTER	5		5	2		2	7		
GOOCHLAND	1 1 1 1 1 1 1 1 1 1 1 1 1 1 1 1 1 1 1	-	1	•	•		1		
GRAYSON	2		2	•	-		2		
GREENE	2	-	2				2		
GREENSVILLE	2	· · • · ·	2	9		9	11		
HALIFAX	4	•	4	2	; <b>-</b> ;	2	6		
HANDVER	9	-	9	10		10	19		
HENRICO	25	-	25	39	1	40	65		
HENRY	17	1	18	17		17	35		
HIGHLAND	7) J. 1	-	1	_	•		1		
ISLE OF WIGHT	2	-	2	10		10	12		
JAMES CITY		• •	-	•		-	_		
KING AND QUEEN	-	-	•	1		1			
KING GEORGE	1	-	1		•	1	2		
KING WILLIAM	•	•	-	2		2	2		
LANCASTER	3	•	3		-		3		
LEE	1	, 💂	1	•	•		1		
LOUDOUN	4		4	4	-	4	8		
LOUISA		-	. 1	3	-	3	4		

TABLE II
RECIDIVISTS (VA.) CONFINED IN THE VIRGINIA STATE CORRECTIONAL SYSTEM
BY LOCATION OF COMMITTING COURT ACCORDING TO RACE AND SEX
FISCAL YEAR ENDED JUNE 30, 1979 (Continued)

COMMITTING COURT	MALE F	WHITE	TOTAL	NON-WHITE MALE FEMALE TOTAL			GRAND TOTAL	
COUNTIES								
LUNENBURG	2	•	2	4		4	6	
MADISON	3	-	3			-	3	
MATHEWS	3	•	3		_	-	3	
MECKLENBURG	, 3	-	3	14		14	17	
MIDDLESEX	-	-	-	-	-		•	
MONTGOMERY	7	-	7	3	•	3	10	
NANSEHOND	2	-	2	7	-	7	9	
NELSON	4	• • •	4	1	-	1	5	
NEW KENT	· · · ·	-	. •	•		•	•	
NORTHAMPTON	-	•	•	10	-	1.0	10	
NORTHUMBERLAND	1	,	1	4	•	4	5	
NOTTOWAY	•	•		5		5	5	
ORANGE	4	-	4			•	4	
PAGE	6	•	6	1		1	7	
PATRICK	5	-	5	3		3	8	
PITTSYLVANIA	11	•	11	9	-	9	20	
POWHATAN	6.	•	6	4	-	4	10	
PRINCE EDWARD	•	_	<del>.</del>	2		2	2	
PRINCE GEORGE	1	-	1	3	•	3	4	
PRINCE WILLIAM	16		16	6	•	. 6	22	
PULASKI	8	-	8	4		4	12	
RAPPAHANNOCK	1	-	1	1	-	1	2	
RICHMOND COUNTY	2	•	2	5		5	7	
ROANOKE COUNTY	15	-	15	8	-	8	23	
ROCKBRIDGE	1		1 1		•	•, 3	1	
ROCKINGHAM	9	-	9	1		1	10	
RUSSELL	2	•	2	-			5	

TABLE II
RECIDIVISTS (VA.) CONFINED IN THE VIRGINIA STATE CORRECTIONAL SYSTEM
BY LOCATION OF COMMITTING COURT ACCORDING TO RACE AND SEX
FISCAL YEAR ENDED JUNE 30, 1979 (Continued)

COMMITTING COURT	MALE F	WHITE	TOTAL	NON MALE FE	-WHITE	TOTAL	GRAND TOTAL
COUNTIES	•						
SCOTT	5	-	2	-	<u>.</u>	•	2
SHENANDOAH	5	-	2	-	•	•	2
SHYTH	5	-	2	1	-	1	3
SOUTHAMPTON	<b>1</b>	-	1	18	•	18	19
SPOTSYLVANIA	3	_	3	1		1	4
STAFFORD	4	-	4	2		2	6
SURRY	•		•	2	• , •	2	2
SUSSEX	1	-	1	6	•	6	7
TAZEWELL	, , 6		6	2	•	2	8
WARREN	4	-	4	· i	. •	1	5
WASHINGTON	8	-	8		•		8
WESTMORELAND	1	-	1	1		1	2
WISE	2		2	•	. • •	<b>-</b>	2
WYTHE	5		2	•		-	
YORK	10	-	10	3	-	3	13
TOTAL COUNTIES	399	4	403	366	2	368	771
CITIES							
ALEXANDRIA	7	-	7	41	1 g 🕳 10	41	48
BEDFORD CITY	•	•	•	<b>.</b>	•	•	
BRISTOL	4	-	4 :	2		2	.6
BUENA VISTA	2	:	2	-	•		2
CHARLOTTESVILLE	12	-	12	. 13		13.	25
CHESAPEAKE	16	-	16	25		25	41
CLIFTON FORGE		•	•		•		erio de la composição de La composição de la compo
COLONIAL HEIGHTS	<b>3</b> ,		3	-	• •	•	3
COVINGTON			•	-	-		

TABLE II
RECIDIVISTS (VA.) CONFINED IN THE VIRGINIA STATE CORRECTIONAL SYSTEM
BY LOCATION OF COMMITTING COURT ACCORDING TO RACE AND SEX
FISCAL YEAR ENDED JUNE 30, 1979 (Continued)

COMMITTING COURT	MALE F	WHITE EMALE	TOTAL	NO MALE F	N-WHITE EMALE	TOTAL	GRAND TOTAL
CITIES		r de la companya de l					
DANVILLE	19	. •	19	23	2	25	44
EMPORIA		•	•	•	·. ·	-	=
FAIRFAX CITY	1	•	1	1		1	2
FALLS CHURCH	•	•	e e e e e e e e e e e e e e e e e e e		•	-	-
FRANKLIN CITY	-		•	-	-	-	
FREDERICKSBURG	3	•	3	4	-	4	7
GALAX	•	•	•				•
HAMPTON	10	•	10	43		43	53
HARRISONBURG	-	•		-	•	-	•
HOPEWELL	1		1.	3	•	3	4
LEXINGTON	-	. •		•		-	•
LYNCHBURG	21	1	22	41	1	42	64
MARTINSVILLE.	5	•	5	15	•	15	20
NEWPORT NEWS	23		23	54	3	57	80
NORFOLK	39	5	44	205	10	215	259
NORTON	<b>-</b> -	-		2		2	2
PETERSBURG	3		•3	. 47	2	49	52
PORTSMOUTH	14		14	104	2	106	120
RADFORD	•	. •. •	-	1		1	1
RICHMOND CITY	70	3	73	371	20	391	464
ROANOKE CITY	38	. •	38	35	. •	35	73
SALEM	· 8	•	8	3	• • •	3	11
SOUTH BOSTON		- 1 - 1	•	-	-		-
STAUNTON	4	<u>.</u>	4	3	•	3	7
SUFFOLK	2		2	38	1	39	41
VIRGINIA BEACH	22	3	25	37	1	38	63
WAYNESOORO	6		6	1		1	7

TABLE II

RECIDIVISTS (VA.) CONFINED IN THE VIRGINIA STATE CORRECTIONAL SYSTEM
BY LOCATION OF COMMITTING COURT ACCORDING TO RACE AND SEX
FISCAL YEAR ENDED JUNE 30, 1979 (Concluded)

COMMITTING COURT		MALE I	WHITE	TOTAL		-WHITE	GRAND TOTAL
CITIES			•				
WILLIAMSBURG		7	2	9	15	- 15	24
WINCHESTER	•	6	-	6	2	<b>-</b> 2	8
TOTAL CITIES		346	14	360	1+129	42 1.171	1.531
GRAND TOTAL		745	18	763	1+495	44 1,539	2,302

OFFENSE	UNDER	YEAR	2 YRS	3 YRS	4 YRS	5 YRS	6 YRS	7. YRS	8 YRS	9 YRS	10 YRS
UFFENSES AGAINST PERSONS											
MURDER. 1ST DEGREE					-	1	-		, -1 <u>-</u> -1		
MUNDER. 2ND DEGREE	<b>NEO</b>		-		1	· · · · · · · · · · · · · · · · · · ·	2		1	5	6
MURDER. DEGREE NOT SPECIFIED	) ,		•	-			1	-			
MURDER. ATTEMPTED	•		•	_	-	1	1	_	-	•	
MANSLAUGHTER. VOLUNTARY	-			1			2	1		2	2
MANSLAUGHTER. INVOLUNTARY			-		1		1.	-	_	1	1
RAPE		-	1	•		-	1	-	1	2	4
RAPE + STATUTORY		-	· ·	_	-	1	1		•	•	2
RAPE - ATTEMPTED		•	٠.		-	1	1	i	1	. •	3
ABDUCTION FOR PURPOSE OF RAP	Ε -		_		_		-	-	_		-
CARNAL KNOWLEDGE OF CHILD	-		-	-	-		, · - :		1	-	
ROBBERY + ARMED OR HIGHWAY		-		1	1	1	9	5	3	4	5
ROBBERY+ UNSPECIFIED			2	4	5	18	12	 8	16	15	17
ROBBERY, ATTEMPTED	•	. ;	1	-	1	2	2	1	•		1
ASSAULT . FELONIOUS	•		4	2	8	3	8	3	4	2	5
ASSAULT WITH INTENT TO MAIM			_	2		•	. •		_	-	àn
MAIMING	-		. <b>-</b> '	•	1	6		3	1	1	-
SHOOT INTO OCCUPIED DWELLING		•	-	3	1	• • .	_	1	-	1	1
SHOOTING INTO OCCUPIED VEHIC	LE -		•	_		-			 		_
KIDNAPPING	. =	_	_		_		-			-	
ABDUCTION		-		1	1	1	1	5	2		
EXTORTION	-		-	: ' € '	•	-	•	_			
TOTAL OFFENSES AGAINST PERSONS			8	14	20	35	42	25	30	22	
TOTAL	. : 7	16 T. 1	•		20		46	25	30	33	47
OFFENSES AGAINST PROPERTY											
BURGLARY		3	8	17	29	30	40	34	2.0	22	27
BURGLARY. ATTEMPTED		•	-	1	•	1	1	-		-	
POSSESSION OF BURGLARY TOOLS	-	-	-	1.	•	-	-		4. <del>5</del> 1	-	-

OFFENSE	UNDER 1 YR.	YEAR	2 YRS	yrs	YRS	5 YKS	6 YRS	7 YRS	8 YRS	9 YRS	10 YRS
OFFENSES AGAINST PROPERTY											
BREAK AND ENTER	•		3	, a <b>3</b> ,	5	9	11	7	6	5	3
BREAK AND ENTER, ATTEMPTED		•	-	-	. •		• •	. •	-	-	
LARCENY, GRAND (EXCEPT AUTO)		•	9	8	12	27	17.	10	11	11	10
ATTEMPTED LARCENY			, •	1		· · · .	•	1	-	-	
LARCENY+ PETTY	-	2	3	1	-	1.	1	1	•		•
SHOPLIFTING	· .					1	-	_			-
POSSESSION OF STOLEN GOODS		1	2	1	2	2	3	2		1	•
LARCENY. THEFT OF AUTO	-		:	4	4	6	2	1	5	1	4
USE OF AUTO WITHOUT AUTHORIT	Y -	1	3	3	2	1	1		-	•	2
FRAUD & CHEDIT CARD THEFT		-	-	1		4	•	1	1	1	1
BAD CHECKS	-	-		2	÷ '	_	. •	,		-	
EMREZZLEMENT	-	, •	. 1	-	-	-	-		-		. =
ARSON		•	-	1	•	1	2	1	1	2	4
PROPERTY DAMAGE OR DESTRUCTI	ON -	-	_	1	•	-	. •	_	•	-	
FORGERY OF CHECKS. UTTERING	-		1	3	8	4	9	9	1.3	3	6
COUNTERFEITING. UTTERING		-	·	-	•			-	-	-	
TOTAL OFFENSES AGAINST PROPERT	Y -	. <b>7</b>	30	48	62	87	87	67	57	46	57
OFFENSES AGAINST DECENCY. MORALITY, PEACE. AND GOOD ORDE	R.,,	e e e e e e e e e e e e e e e e e e e									
SODOMY	•	•	1	2	1	-	1	1	1	1	2
PANDERING AND SOLICITING	· . · · ·	-	-	-	·	-	-	1		·	•
MOLESTING: INDECENT LIBERTIE	s -		1	<b>'-</b> ,	1	1	2		•	-	•
INDECENT EXPOSURE	• •	1	-	-	-	•	_	-		-	÷
TRANSPORT FEMALE - IMMURAL				-	.' . <b>=</b> *	-		. •	-	-	
DISCHARGE FIRE ARMS. EXPLOSI	VE -			-			· •			. •	\
VIOLATING WEAPONS LAWS	-	-	1		1	-	•		• • •		-
POSSESSION OF FIRE ARMS		•		, . , .	-		-	-		-	

11 YRS	12 YRS	13 YRS	14 YRS	15 YRS	16 YRS	17 YRS	18 YRS	19 YRS	20-24 YEARS	25-29 YEARS	30-39 YEARS	40-49 YEARS	OVER	LIFE	DEATH	TOTAL
									•					•		
3	3	5	2	3	2	3		1	5	3	3	-	2	_		87
	-	-	-			1		-	•		-,	-	<u>.</u>	-	•	1
14	5	10	1	1	7	1	2	4	9	6	6	2	1	_	•	164
-	_		٠, 🕳				•	-	; =		-	-	-	_		2
_	-	-	-			-	_		•	-	•	-	-			9
-	-		-	-	-	-	-		-		-	-,			•	1
2			2	-	<u>.</u>	_	_	_	2	•	•	-	-		-	20
-	1	1	-	3	1	1	-:	1	2	1	1	1	:	1	-	41
1	1	, 1,	-	-	-	-	-	•	-		-	-	-	1	. •	17
	-		•	•	1	-	-	-	•	-	-	-	. •	-		10
-			· , -	-	•				_				•	, -		2
	-		-	-	-	-	-	-		-	-		•	-	•	<b>1</b>
		1	-	2	1	<u>;</u> , -			, ,	1	-	-		•	• .	19
•	•	-		-	: •	•	-		1	. •		· · · · · ·	<del>-</del>	· •	•	2
8	2	4	2		2	3	-	1	. 7	4	1	1		-		92
•	<b>-</b> 1	-	-	, •		-	-	-	-		-	-	. 1		•	1
48	30	38	25	25	20	20		15	55	29	28					013
	30	20	, 23	23	6;7	20		13	, ,	27	20	6	8	4		912
				•												
•	. 1		_	_		_	_		1	2	1	2				
					_				•	_				_		18
, _	•			_									<u> </u>			1 5
	•					_	_	- N	_				· . [4]			
_			_		1				_	_						
1					• •			-	_			•				1
1			· •		_						3		1			
	_		_					_			,		•			
-	_		- -	_	· · · · ·	-	-	-		_	1		-	_		5 1

OFFENSE	UNDER	YEAR	YRS	YRS	YRS	5 YRS	6 YRS	7 YRS	8 YRS	9 YRS	10 YRS	
OFFENSES AGAINST DECENCY. MORALITY, PEACE, AND GOOD ORDE	ER											
TOTAL OFFENSES AGAINST DECENCEMORALITY, PEACE, AND GOOD ORDE	Y -	1	3	2	3	1	. 3	2	1	1	2	
OFFENSES AGAINST PUBLIC JUSTICE AND ADMINISTRATION						r				•		
CONSPIRACY TO COMMIT A CRIME	-	-	-	-	-	-	•	. • 		-	•	
PERJURY ACCESSORY AFTER FACT	-	-		1	-	-	•	-	-	-		
ESCAPE - ATTEMPTED ESCAPE	-			•	1			•,	•	1		
TOTAL OFFENSES AGANST PUBLIC JUSTICE AND ADMINISTRATION		•		1	•	•	•	•.	•	1	•	
VIOLATIONS OF TRAFFIC AND VEHICLE LAWS												
HIT AND RUN	-	•	•	-	-	1		1	•	1	, 1	
HABITUAL OFFENDER		10	7	10	•	• •	1	: 1	4		•	
TOTAL VIOLATIONS OF TRAFFIC AND VEHICLE LAWS	-	10	7	10	•	1	1	2	4	3	1	
OFFENSES AGAINST PUBLIC POLICY ECONOMY AND HEALTH	<b>/ •</b>											
VIOLATION OF NARCOTICS LAWS			5	5	6	20	14	13	14	8	14	
TOTAL OFFENSES AGAINST PUBLIC POLICY. ECONOMY. AND HEALTH		, <b>.</b>	5	5	6	20	14	13	14	8	14	
GRAND TOTAL		18	53	80	91	144	147	109	106	90	121	

<sup>\*</sup>Sentences are shown to the nearest year, with six months or more being rounded up.

Each inmate is categorized by his most serious offense. All of the sentences received by an inmate are accumulated under just one offense category and may therefore actually reflect several different offenses.

11 YRS	12 YRS	13 YRS	14 YRS	15 YRS	16 YRS	17 YRS	18 YRS	19 YRS	20-24 YEARS	25-29 YEARS	30-39 YEARS	40-49 YEARS	OVER	LIFE	DEATH	TOTAL
									•						in de la Paris. La companya de la Co	
3	1		. •	:	1	•	•	. ·	1	2	3	2	1			33
						-	· .		1	-			•			
•	-	-	-	-	-	•				-	, ,	•			•	
-		-			-	-		-	-	-	1			-		1
		-			•				1		1		•	-	_	4
																5
1	•	-		-	•		_	-			-	-	-	1	•	35
1	1	-	-	•	-	-	•	-		`	-		•	1	•	40
								•								
9	5	15	7	3	6	4	2	5		9	7	5	4		•	187
9	5	15	7	3	6	. 4	2	5	7	9	7	5	4		•	187
100	1. 20	77	<b>.</b>		70	<b>.</b>	20	36	202	128	129	99	94	٠.٠		2,302

TABLE IV
RECIDIVISTS (VA.) CONFINED IN THE VIRGINIA STATE CORRECTIONAL SYSTEM
BY SENTENCE ACCORDING TO RACE AND SEX
FISCAL YEAR ENDED JUNE 30, 1979

SENTENCE*	WHITE MALE FEMALE	TOTAL MALE	NON-WHITE FEMALE TOTAL	GRAND TOTAL
1 YEAR	11 -		5 1 7	18
2 YEARS	20 1	ži 30		53
3 YEARS	31 2	33 40		80
4 YEARS	37 -	37 5		91
5 YEARS	53 1	54 80		144
6 YEARS	52 3	55 80		147
7 YEARS	34 2	36 6		109
8 YEARS	34 2 41 2	43 5		106
9 YEARS	29 1	30 59		90
10 YEARS	41 1	42 170		121
11 YEARS	28	28 7		100
12 YEARS	19 1	20 50		70
13 YEARS	27 -	27 4		77
14 YEARS	14 -	14 39		54
15 YEARS	25 -	24 42		66
16 YEARS	19 1	20 50		78
17 YEARS	15 -	15 4		58
18 YEARS	9 -	9 20		29
19 YEARS	15 -	15 24		39
20 YEARS	50 <b>-</b>	20 30		
21 YEARS				58
				60
22 YEARS	.9 -	9 20		35
23 YEARS	11	11		28
24 YEARS	. 6 1	7		21
25 YEARS	<u> 10</u> –	10 19		30
26 YEARS	10 -	10 24		35
27 YEARS	5 -	5 2		27
28 YEARS	4	4	3 - 13	17
29 YEARS	4	4	5 - 15	19
30 YEARS	5 -	5 1/	2 - 12	17
31 YEARS	3 -	3 1		18
32 YEARS	4		7	11
33 YEARS	3 -		1 10	13
34 YEARS	7 -	7		18
35 YEARS	2 -	2 17		14
36 YEARS	-	- 10		10
37 YEARS	-		• • • • • • • • • • • • • • • • • • • •	4
38 YEARS	6 -		9 - 9	15
39 YEARS	4 -		5 - 5	9
40 YEARS	5 · · · · · •	5 1	7 - 17	22
41 YEARS	<b>4</b> -	4 12		16
42 YEARS	3 -		7 - 7	10
43 YEARS	9 -		9 - 9	18
44 YEARS	· 2 -	2 3	2 - 2	4
45 YEARS	1 -	1 19		11
46 YEARS	2 -	2 ;		4
47 YEARS	1 -		- 4	5
48 YEARS		2	l - 1 - 1 - 1 - 1 - 1 - 1	
49 YEARS	, elis mus <b>z</b> (1991) <b>-</b> , <b>-</b> , , , , , , , , , , , , , , , , , , ,		5 - 6	6
50 YEARS	4	4	3 1 9	13
51 YEARS	1 -	1	3 · · · · · 8	.9
52 YEARS	i •	1	2 - 2	3
53 YEARS		•	2 - 2 3 - 3	3
54 YEARS			5 - 8 2 - 2 3 - 3	3
56 YEARS		1	- 5	3 6 13 9 3 3 3 3
57 YEARS		į	•	į

TABLE IV
RECIDIVISTS (VA.) CONFINED IN THE VIRGINIA STATE CORRECTIONAL SYSTEM
BY SENTENCE ACCORDING TO RACE AND SEX
FISCAL YEAR ENDED JUNE 30, 1979 (Concluded)

SENTENCE*	MALE FE	HITE HALE TOTAL	NON-WHITE HALE FEMALE TOTA	GRAND AL TOTAL
58 YEARS	1	- 1		· <b>-</b> · · · · · · · · · · · · · · · · · · ·
59 YEARS	1	- 1		- 1
60 YEARS	2	- 2	1 1	2 4
61 YEARS	aniga 🖃 🗃		2 -	2 2
62 YEARS	1	- 1	1	1 2
63 YEARS	-	• • • • • •	5 -	5 5
65 YEARS	2	- 2	4 -	4 6
66 YEARS	og en en 🔸 en			1
67 YEARS	1	• 1	1 -	1 2
68 YEARS	-	• •	1	1
70 YEARS	· ·		2 -	2 2
71 YEARS	-	• ' •	2 -	2 2
74 YEARS	•	. •	2 -	2 2
75 YEARS	•		1 -	1
77 YEARS	2	2	•	- 2
BO YEARS	-		1 -	1
81 YEARS	1	- 1	2 -	2 3
83 YEARS	1	- 1	•	1
86 YEARS	-		1 -	1
89 YEARS	. <b>1</b>	- 1	1 -	1 2
90 YEARS	1	- 1	•	- 1
91 YEARS	•	-	• • • • • • • • • • • • • • • • • • •	1
96 YEARS		-	<b>1</b> -	1
99 YEARS AND AB	OVE . 4 .	- 4	7 -	7
LIFE	38	1 39	77 -	77 116
DEATH	1	- 1	3	3 4
GRAND TOTAL	745	18 763	1.495 44 1.5	39 2,302

<sup>\*</sup>Sentences are shown to the nearest year, with six months or more being rounded up.

TABLE V
RECIDIVISTS (VA.) CONFINED IN THE VIRGINIA STATE CORRECTIONAL SYSTEM
BY OFFENSE ACCORDING TO RACE AND SEX
FISCAL YEAR ENDED JUNE 30, 1979

OFFENSE	MALE	WHITE	TOTAL	NOI MALE FI	N-WHIT	E TOTAL	GRAND TOTAL
OFFENSES AGAINST PERSONS		•				V.,	
MURDER. 1ST DEGREE	41	1	42	75	-	75	117
MURDER - 2ND DEGREE	27	1	28	54	4	58	86
MURBER. DEGREE NOT SPECIFIED	11	•	11	30	1	31	42
MURDER. ATTEMPTED	2	•	2	15	. •	15	17
MANSLAUGHTER. VOLUNTARY	3	-	3	7	1	8	11
MANSLAUGHTER. INVOLUNTARY	4		4	2	co.	2	6,1
RAPE	28	•	26	67	_	67	95
RAPE. STATUTORY	3	•	3	3	•	3	6
RAPE. ATTEMPTED	A	•	8	12		12	20
ABDUCTION FOR PURPOSE OF RAPE	-		-	1	·	1	1
CARNAL KNOWLEDGE OF CHILD	1		1		-	. · · · · · · · · · · · · · · · · · · ·	1
ROBBERY. ARMED OR HIGHWAY	40	•	40	156	1	157	197
ROBBERY - UNSPECIFIED	71	2	73	264		264	337
ROBBERY + ATTEMPTED	: 3		3	15		15	18
ASSAULT. FELONIOUS	25	-	25	70	-	70	95
ASSAULT WITH INTENT TO MAIM	<b>.</b>		1	1	•	1	2
MAIMING	7	•	7	32	1	33	40
SHOOT INTO OCCUPIED DWELLING	4	_	4	5	1	6	10
SHOOTING INTO OCCUPIED VEHICLE	2		2		_		2
KIDNAPPING	•	•				1	1
ARDUCTION	13	· •	13	7	•	7	20
EXTORT10N	1	•	1	1		1	2
TOTAL OFFENSES AGAINST PERSONS	295	<b>4</b>	299	818	9	827	1,126
OFFENSES AGAINST PROPERTY							
BURGLARY	177	1	178	239	-	239	417
BURGLARY, ATTEMPTED	1		1	<b>3</b>	-	. 3	4

TABLE V
RECIDIVISTS (VA.) CONFINED IN THE VIRGINIA STATE CORRECTIONAL SYSTEM
BY OFFENSE ACCORDING TO RACE AND SEX
FISCAL YEAR ENDED JUNE 30, 1979 (Continued)

OFFENSE	MALE	WHITE	TOTAL	NON MALE FE	-WHITE	TOTAL	GRAND TOTAL
OFFENSES AGAINST PROPERTY		• •					
POSSESSION OF BURGLARY TOOLS	1,1	 • .	1	1	-	1	2
BREAK AND ENTER	36		36	51	•	51	87
BREAK AND ENTER. ATTEMPTED				1	•	1.	1
LARCENY - GRAND (EXCEPT AUTO)	69	2	71	105	8	113	184
ATTEMPTED LARCENY		-		<b>.</b> .	-	2	2
LARCENY. PETTY		7	1	8	2	8	9
SHOPLIFTING	. <b>.</b>	-	•	1	. •	1	1
POSSESSION OF STOLEN GOODS	2	•	2	17	1	18	20
LARCENY. THEFT OF AUTO	21		21	19	1	20	41
USE OF AUTO WITHOUT AUTHORITY	9		9	8		8	17
FRAUD & CREDIT CARD THEFT	3	. 1	4	1. 1 1 <b>5</b>	1	6	10
BAD CHECKS	1	1	5			•	. 2
EMBEZZLEMENT				. 1		\$ 1 T	1
ARSON	10		10	8	1	9	19
PROPERTY DAMAGE OR DESTRUCTION	2	-	2	* ************************************		•	2
FORGERY OF CHECKS. UTTERING	27	7	34	53	5	58	92
COUNTERFEITING, UTTERING		-	•.	1			1
TOTAL OFFENSES AGAINST PROPERTY	359	13	372	521	19	540	912
OFFENSES AGAINST DECENCY. MORALITY, PEACE, AND GOOD ORDER							
SODOMY	8	-	8	9	1	10	18
PANDERING AND SOLICITING	-	1	1	•	. • 1	-	1
MOLESTING : INDECENT LIBERTIES	3	. 1 - 2	3	2	-	2	5
INDECENT EXPOSURE	1	-	1		•	•	1
TRANSPORT FEMALE - IMMORAL	-	, · · · · · · · · · · · · · · · · · · ·	•	1	•	1	1
DISCHARGE FIRE ARMS. EXPLOSIVE	1	-	1	-		4, <b>-</b> .	1
VIOLATING WEAPONS LAWS	1		1	4			5

TABLE V
RECIDIVISTS (VA.) CONFINED IN THE VIRGINIA STATE CORRECTIONAL SYSTEM
BY OFFENSE ACCORDING TO RACE AND SEX
FISCAL YEAR ENDED JUNE 30, 1979 (Concluded)

OFFENSE	MALE F	WHITE EMALE	TOTAL		-WHITE MALE TOT	GRAND TOTAL
OFFENSES AGAINST DECENCY. MORALITY, PEACE, AND GOOD ORDER						
POSSESSION OF FIRE ARMS		•		1		1
TOTAL OFFENSES AGAINST DECENCY MORALITY, PEACE, AND GOOD ORDER	14	1	15	17	1	18 33
OFFENSES AGAINST PUBLIC JUSTICE AND ADMINISTRATION						
CONSPIRACY TO COMMIT A CRIME	-	•	•	1		1
YRULR39	1	-	1	•	_	• 1
ACCESSORY AFTER FACT	•	-	• 1	1		1
ESCAPE - AYTEMPTED ESCAPE	1	•	. 1	•	•	- 1
TOTAL OFFENSES AGAIST PUBLIC JUSTICE AND ADMINISTRATION	5		2			2
VIOLATIONS OF TRAFFIC AND VEHICLE LAWS						
HIT AND RUN	2		2	3	erionia. Propriorionia	3 5
HABITUAL OFFENDER	28	-	28	7	•	7 35
TOTAL VIOLATIONS OF TRAFFIC AND VEHICLE LAWS	30	_	30	10		10 40
OFFENSES AGAINST PUBLIC POLICY. ECONOMY. AND HEALTH						
VIOLATION OF NARCOTICS LAWS	45		45	127	15 1	42 187
TOTAL OFFENSES AGAINST PUBLIC POLICY. ECONOMY. AND HEALTH	45	· · · · · · · · · · · · · · · · · · ·	45	127	15 1	42 187
GRAND TOTAL	745	18	763	1,495	44 1+5	39 2,302

TABLE VI RECIDIVISTS (VA.) CONFINED IN THE VIRGINIA STATE CORRECTIONAL SYSTEM BY MILITARY SERVICE ACCORDING TO RACE AND SEX FISCAL YEAR ENDED JUNE 30, 1979

HILITARY SERVICE	MALE F	WHITE EMALE	TOTAL		N-WHITE EMALE TOTAL	GRAND TOTAL
NO MILITARY SERVICE	491	18	509	1 • 251	44 1.295	1.804
HONORABLE DISCHARGE	85	_	85	117	- 117	202
MEDICAL DISCHARGE	12	•	12	23	- 23	35
GENERAL DISCHARGE	42	•	42	35	- 35	77
UNDESIRABLE DISCHARGE	73	•	73	44	- 44	117
BAD CONDUCT DISCHARGE	16		16	1	<b>-</b> 1	17
DISHONORABLE DISCHARGE	9	-	9	7	- 7	16
MEMBER OF ARMED FORCES AT TIME OF OFFENSE	5	•	5	3	- 3	8
INFORMATION NOT AVAILABLE	12	•	12	14	- 14	26
GRAND TOTAL	745	18	763	1,495	44 1,539	2,302

TABLE VII
RECIDIVISTS (VA.) CONFINED IN THE VIRGINIA STATE CORRECTIONAL SYSTEM
BY PAROLE OR PARDON STATUS ACCORDING TO RACE AND SEX
FISCAL YEAR ENDED JUNE 30, 1979

PAROLE OR PARDON STATUS AT COMMITMENT	MALE I	WHITE	TOTAL	NON MALE FE	-WHITE MALE TOTAL	GRAND TOTAL
ON PAROLE	235	5	240	492	13 505	745
ON CONDITIONAL PARDON	1.		1.	• • •	-	1
DISCHARGED FHOM PAROLE	125	2	127	232	9 241	368
DISCHARGED FROM COND. PARDON			-			•
NONE OF THE ABOVE	384	11	395	771	22 793	1,188
GRAND TOTAL	745	18	763	1.495	44 1.539	2,302

TABLE VIII
RECIDIVISTS (VA.) CONFINED IN THE VIRGINIA STATE CORRECTIONAL SYSTEM
BY RELIGIOUS PREFERENCE ACCORDING TO RACE AND SEX
FISCAL YEAR ENDED JUNE 30, 1979

RELIGIOUS PREFERENCE	MALE	WHITE FEMALE	TOTAL	NON MALE FE	N-WHITE		GRAND TOTAL
PROTESTANT	468	15	483	1,014	33	1.047	1,530
CATHOLIC	57	3	60	43	1	44	104
HEBREW	2	-	2	2	-	2	4
MOSLEM	•	. 🚆 😜	•	9	-	9	9
MUSLIM	5 j - 1	·	1	77	3	80	81
OTHER	15	4 L (1 - 1 - 1	15	23		23	38
NO PREFERENCE	178	•	178	288	6	294	472
INFORMATION NOT AVAILABLE	24	-	24	39	1	40	64
GRAND TOTAL	745	18	763	1+495	44	1.539	2.302

TABLE IX
RECIDIVISTS (VA.) CONFINED IN THE VIRGINIA STATE CORRECTIONAL SYSTEM
BY TESTED EDUCATIONAL LEVEL AT COMMITMENT ACCORDING TO RACE AND SEX
FISCAL YEAR ENDED JUNE 30, 1979

EDUCATION .	MALE	WHITE FEMALE	TOTAL	NON-WHI		
ILLITERATE - BEGINNER	172	•	172	532 4	536	08
INTERMEDIATE (5.0 - 8.9)	383	8	391	716 23	739 1.1:	30
ADVANCED (9.0 - 11.9)	121	4	125	98 9	107 2:	32
HIGH SCHOOL AND ABOVE (12.0 AND ABOVE)	5	4	9	2	2	11
NOT TESTED	64	2	66	147 8	155 2	21
GRAND TOTAL	745	18	763	1,495 44	1.539 2.3	02

TABLE X
RECIDIVISTS (VA.) CONFINED IN THE VIRGINIA STATE CORRECTIONAL SYSTEM
BY INTELLIGENCE ACCORDING TO RACE AND SEX
FISCAL YEAR ENDED JUNE 30, 1979

INTELLIGENCE	MALE	WHITE FEMALE	TOTAL	NON MALE FE	-WHITE	GRAND TOTAL
SEVERELY RETARDED	5		2	18	- 18	20
MODERATELY RETARDED	10	-	10	52	5 57	67
BORDERLINE	26	•	26	143	12 155	181
DULL NORMAL	88	4	92	323	10 333	425
NORMAL	335	9	344	718	10 728	1.072
BRIGHT NORMAL	188	1	189	164	1 165	354
SUPERIOR	67	1	68	22	- 22	90
NOT TESTED	29	3	32	55	6 61	93
GRAND TOTAL	745	18	763	1,495	44 1,539	2.302

TABLE XI
RECIDIVISTS (VA.) CONFINED IN THE VIRGINIA STATE CORRECTIONAL SYSTEM
BY STATUS OF PARENTS ACCORDING TO RACE AND SEX
FISCAL YEAR ENDED JUNE 30, 1979

STATUS OF PARENTS	MALE	WHITE FEMALE	TOTAL	NON MALE FE	-WHITE Male Total	GRAND TOTAL
LIVING TOGETHER	206	7	213	313	3 316	529
SEPARATED	26	•	26	189	4 193	219
DIVORCED	149	1	150	144	6 150	300
NOT MARRIED	13	•	13	183	8 191	204
UNE PARENT DECEASED	241	6	247	492	11 503	750
BOTH PARENTS DECEASED	98	2	100	159	12 171	271
INFORMATION NOT AVAILABLE	12	2	14	15	- 15	29
GRAND TOTAL	745	18	763	1+495	44 1,539	2,302

TABLE XII
RECIDIVISTS (VA.) CONFINED IN THE VIRGINIA STATE CORRECTIONAL SYSTEM
BY MARITAL STATUS ACCORDING TO RACE AND SEX
FISCAL YEAR ENDED JUNE 30, 1979

MARITAL STATUS		WHITE E FEMALE	TOTAL	NOI MALE FI	N-WHITE	GRAND TOTAL
SINGLE	30	08 5	313	899	17 916	1,229
MARRIED	2	23 5	228	322	4 326	554
SEPARATED		50 4	64	139	13 152	216
DIVORCED	14	40 3	143	118	4 122	265
WIDOWED		13 1	14	17	6 23	37
INFORMATION NOT AVAILABLE	LE	1	1	-		1
GRAND TOTAL	74	•5 18	763	1.495	44 1,539	2,302

TABLE XIII
RECIDIVISTS (VA.) CONFINED IN THE VIRGINIA STATE CORRECTIONAL SYSTEM
BY JUVENILE RECORD ACCORDING TO RACE AND SEX
FISCAL YEAR ENDED JUNE 30, 1979

JUVENILE RECORD	HALE	WHITE FEMALE	TOTAL	NON MALE FE	-WHIT	E TOTAL	GRAND TOTAL
NO PREVIOUS JUVENILE RECORD	256	13	269	473	27	500	769
YES. OTHER THAN STATE WARD	186	1	187	380	8	388	575
STATE WARD. TRAINING SCHOOL	246	3	249	525	. 7	532	781
STATE WARD. OTHER	18		18	38	-	38	58
INFORMATION NOT AVAILABLE	39	1	40	79	2	81	121
GRAND TOTAL	745	18	763	1.495	44	1.539	2,302


TABLE XIV
RECIDIVISTS (VA.) CONFINED IN THE VIRGINIA STATE CORRECTIONAL SYSTEM BY DRUG AND ALCOHOL HABITS ACCORDING TO RACE AND SEX FISCAL YEAR ENDED JUNE 30, 1979

DRUG AND ALCOHOL HABITS	MALE FE	HITE	TOTAL	NON MALE FE	-WHIT		GRAND TOTAL
HEAVY ALCOHOL USER	258	2	260	295	8	303	563
OCCASIONAL ALCOHOL USER	86	3	89	237	3	240	329
NO RECORD OF ALCOHOL OR DRUGS	33	6	39	118	6	124	163
DRUG USER	38	1	39	245	14	259	298
DRUG & HEAVY ALCOHOL USER	244	4	248	278	5	283	531
DRUG & OCCASIONAL ALCOHOL USER	70	2	72	287	7	294	366
INFORMATION NOT AVAILABLE	16	-	16	35	1	36	52
GRAND TOTAL	745	18	763	1+495	44	1.539	2,302

TABLE XV
RECIDIVISTS (VA.) CONFINED IN THE VIRGINIA STATE CORRECTIONAL SYSTEM
BY PREVIOUS VIRGINIA FELONY SENTENCES SERVED ACCORDING TO RACE AND SEX
FISCAL YEAR ENDED JUNE 30, 1979

NUMBER FELONY	OF PREVIOUS VIRGINIA SENTENCES SERVED	HALE	WHITE FEMALE	TOTAL		ON-WHITE TEMALE TOTAL	GRAND TOTAL
	0		-	-	; · · · =	•	-
	1	556	17	573	1.053	35 1,088	1,661
	2	125		125	325	6 331	456
	<b>3</b>	48	1	49	94	3 97	146
	· • • • • • • • • • • • • • • • • • • •	14		14	20	- 20	34
	<b>.</b>	2	•	S	3	- 3	5
GRAND 1	TOTAL	745	18	763	1,495	44 1.539	2,302





Felon Recidivists
Va. and/or Elsewhere
Confined in the
Virginia State
Correctional System

TABLE I
RECIDIVISTS (VA. AND/OR ELSEWHERE) CONFINED IN THE VIRGINIA STATE
CORRECTIONAL SYSTEM BY AGE GROUP ACCORDING TO RACE AND SEX
FISCAL YEAR ENDED JUNE 30, 1979

18	AGE	MALE	WHITE FEMALE	TOTAL	MALE FE	-WHITE	TOTAL	GRAND TOTAL
	18 19 22 22 23 23 23 23 23 23 23 23 23 23 23	-308143660055848709410456666052126330358684632263512-1	FEMALE	-3082660169914951045766252126330358685652263512-12-	MALE 1 152 161 152 161 161 168 168 168 168 168 168	MALE 142335245323 - 51 - 21 - 2 11 1 - 1 - 1 - 1 - 1	TOT 452552409990231103572449555777641113379511086474331	TOTAL 17 250 97 118 150 160 1659 151445 10 160 1659 151445 10 160 1659 151445 10 160 1659 151445 10 160 1659 151445 10 160 1659 151445 10 160 1659 151445 10 160 1659 151445 10 160 1659 151445 10 160 160 160 160 160 160 160 160 160
	73 74 78	1		<u>1</u> -			1	

TABLE II
RECIDIVISTS (VA. AND/OR ELSEWHERE) CONFINED IN THE VIRGINIA STATE
CORRECTIONAL SYSTEM BY LOCATION OF COMMITTING COURT ACCORDING TO
RACE AND SEX, FISCAL YEAR ENDED JUNE 30, 1979

COMMITTING COURT	HALE	WHITE FEMALE	TOTAL	NON MALE FE	-WHITE	TOTAL	GRAND TOTAL
COUNTIES		•					
ACCUMACK	7	•	7.	9		Ģ	16
ALBEMARLE	10		10	7		7	17
ALLEGHANY	5	-	2	-	•	•	2
AMELIA	2	, . · ·	2	2		2	4
AMHERST	n	-	11	9		9	20
APPOMATTOX	5		2	·	-	1	3
ARL INGTON	20	•	20	35	3	38	58
AUGUSTA	11	1	12	5	-	5	17
BATH		-	•	•	., • • • • .		- Taran - Tara
BEDFORD COUNTY	. 7		7	3	· •	3	10
BLAND	1		1			•	1.
BOTETOURT	1	-	1	•			1
BRUNSWICK	3	•	3	2	=	.5	5
BUCHANAN	15	•	15		. •	•	15
BUCKINGHAM	1	•	1 /	1	-	1	2
CAMPBELL	7		7	6	40	6	13
CAROLINE	2	_	2	5		5	7
CARROLL	15	-	12	2		2	14
CHARLES CITY		· .	-	2	-	5	2
CHARLOTTE			-			•	_
CHESTERFIELD	19	1	20	25		25	45
CLARKE	2	-	2	<b>S</b>	-	2	4
CRAIG	-				•	•	
CULPEPER	9	-	9	3	•	3	12
CUMBERLAND	1		1	2	-	2	3
DICKENSON	2	-	2		. •	•	2
DINWIDDIE		_	-	3	-	3	3

TABLE II
RECIDIVISTS (VA. AND/OR ELSEWHERE) CONFINED IN THE VIRGINIA STATE
CORRECTIONAL SYSTEM BY LOCATION OF COMMITTING COURT ACCORDING TO
RACE AND SEX, FISCAL YEAR ENDED JUNE 30, 1979 (Continued)

COMMITTING COURT	MALE	WHITE FEMALE	TOTAL	NON MALE FE	-WHITE	TOTAL	GRAND TOTAL
COUNTIES	¥						
ESSEX			•	3	· , • · ,	3	3
FAIRFAX COUNTY	56	2	58	57	2	59	117
FAUQUIER	1		1	4	• 1	4	5
FLOYD	-	-	•	• ,	•		•
FLUVANNA	1		1.	2	-	2	3
FRANKLIN COUNTY	8	•	8	5		5	13
FREDERICK	5	· •	5	2	•	2	
GILES	6	-	6	-	. •	-	6
GLOUCESTER	-5		5	2	•	2	7
GOOCHLAND	. 1	-	1	1	-	1	2
GRAYSON	2		2	1		1	3
GREENE	2	-	2	•	-		2
GREENSVILLE	2	•	2	9	-	9	. 11
HALIFAX	4		4	6	-	6	10
HANOVER	10	-	10	1.1		11	21
HENRICO	32	-	32	42	ì	43	75
HENRY	22	2	24	20	•	20	44
HIGHLAND	1	-	1	-	· · ·	٠.	1
ISLE OF WIGHT	3.	. •	3	12	_	12	15
JAMES CITY	•	-	-	•	-	•	-
KING AND QUEEN	-	-	-	1		1	
KING GEORGE	2		2	1	-	1	3
KING WILLIAM	, ·	1 <del>-</del> .	e sa e la 🎍 🕆	2	•	2	2
LANCASTER	3.		3	1	-	1	4
LEE	1	•	1	<del>-</del>	-	•	1
LOUDOUN	8		8	4	-	4	12
LOUISA	1	•	1	3	-	3	4

TABLE II
RECIDIVISTS (VA. AND/OR ELSEWHERE) CONFINED IN THE VIRGINIA STATE
CORRECTIONAL SYSTEM BY LOCATION OF COMMITTING COURT ACCORDING TO
RACE AND SEX, FISCAL YEAR ENDED JUNE 30, 1979 (Continued)

RACE AND SEX	K, FISCAL YEA W Male fe			E 30, 1979 NON MALE FE			GRAND
	MALE FE	MALL	TOTAL	MALE FE	MALE	TOTAL	TOTAL
COUNTIES							
LUMENBURG	, <b>2</b>		<b>. . .</b> .	4	•	. 4	6
MADISON	3		3	•	-	•	3
MATHEWS	3		3	•			3
MECKLENBURG	4		4	16	-	16	20
MIDDLESEX	-	•		•	-	•	•
MONTGOMERY	11	-	11	3	•	3	14
NANSEMOND	3		3	7	-	7	10
NELSON	5	-	5	2	-	<b>2</b>	7
NEW KENT	-	-		-		•	•
NORTHAMPTON		-	-	11		11	11 11
NORTHUMBERLAND	1.	•	1	5		· 5	6
NOTTOWAY	•	•	-	7	-	7	7
ORANGE	4	-	4.	1	-	1	5
PAGE	<b>"</b>	•	7	1	33 <u>-</u> 3	1.	8
PATRICK	8		8	4	-	4	12
PITTSYLVANIA	15		15	13	•	13	28
POWHATAN	7	-	7	4	-	4	11
PRINCE EDWARD		=	•	2	-	2	2
PRINCE GEORGE	2	-	. 2	. 4	-	4	6
PRINCE WILLIAM	23		23	7		. 7	30
PULASKI	9		9	6	+	6	15
RAPPAHANNOCK	1	•	1	1	-	1	2
RICHMOND COUNTY		-	. 2	5		. · 5	7
ROANOKE COUNTY	26		26	8	-	8	34
ROCKBRIDGE	<b>.</b>		2			•	2
ROCKINGHAM	11		11	1	•	1	12
RUSSELL	<b>3</b>	•	3		_		3

TABLE II

RECIDIVISTS (VA. AND/OR ELSEWHERE) CONFINED IN THE VIRGINIA STATE
CORRECTIONAL SYSTEM BY LOCATION OF COMMITTING COURT ACCORDING TO
RACE AND SEX, FISCAL YEAR ENDED JUNE 30, 1979 (Continued)

COMMITTING COURT	MALE	WHITE FEMALE	TOTAL	NON- MALE FE	-WHITE	TOTAL	GRAND TOTAL
COUNTIES							
SCOTT	3	<del>-</del> .	3	•	-	-	3
SHENANDOAH	2	-	2	•	-	-	2
SMYTH	2	•	. 2	1	-	. 1	3
SOUTHAMPTON	2	-	<b>5</b>	19	-	19	21
SPOTSYLVANIA	. 3	. · · · · · · · · · · · · · · · · · · ·	3	1	-	1	4
STAFFORD	. 8		8	3	'. ·	3	11
SURRY	. •	-	-		-	2	2
SUSSEX	5		2	7		7	9
TAZEWELL	10		10	2	-	. 2	12
WARREN	4	-	4	1		1	5
WASHINGTON	12	-	12	2		2	14
WESTMORELAND	3		3	4	•	4	7
WISE	5		5	•	•	-	5
WYTHE	, S	<b>-</b>	2		-		2
YORK	13	. •	13	.5	-	5	18
TOTAL COUNTIES	546	6	552	472	• 6	478	1.030
CITIES							
ALEXANDRIA	12	1	13	60	•	60	73
BEDFORD CITY			, <del>-</del>			-	
BRISTOL	6	•	6	2		2	
BUENA VISTA	2	-	2	•	-		2
CHARLOTTESVILLE	13	•	13	13	-	13	26
CHESAPEAKE	24	·	24	29		29	53
CLIFTON FORGE	-		-	• • • • • • • • • • • • • • • • • • •			
COLONIAL HEIGHTS	3	•	3	1	_	1	4
COVINGTON			-	•	_		-

TABLE II

RECIDIVISTS (VA. AND/OR ELSEWHERE) CONFINED IN THE VIRGINIA STATE
CORRECTIONAL SYSTEM BY LOCATION OF COMMITTING COURT ACCORDING TO
RACE AND SEX, FISCAL YEAR ENDED JUNE 30, 1979 (Continued)

COMMITTING COURT	MALE FE	HITE	TOTAL	MALE FE	N-WHITE	TOTAL	GRAND TOTAL
CITIES	g and the second						
DANVILLE	26	•	26	28	3	31	57
EMPORIA		-	. •	•			· · · · · · · · · · · · · · · · · · ·
FAIRFAX CITY	1		1	: <b>1</b> '		1	2
FALLS CHURCH	• • •	•	•		-	•	•
FRANKLIN CITY			•	-	•	-	
FREDERICKSBURG	7		10 1 1 7 1 mg	8	•	8	15
GALAX	•	•	• .	•	••	-	- · · · · · · · · · · · · · · · · · · ·
HAMPTON	19	-	19	48	-	48	67
HARRISONBURG			•	•	-		<b>(%)</b>
HOPEWELL	1 ·	•	1.	3.7.1	-	3	4
LEXINGTON	•	-				-	-
LYNCHBURG	26	1	27	44	1	45	72
MARTINSVILLE	8	•:	8	16	2	18	26
NEWPORT NEWS	33	•	33	64	4	68	101
NORFOLK	65	. 6	71	230	10	240	311
NORTON		•	•	s	-	2	2
PETERSBURG	8	. •	8	56	2	58	66
PORTSMOUTH	18	. 😜	18	117	2	119	137
RADFORD	•	•		5	-	2	2
RICHMOND CITY	88	3	91	406	23	429	520
ROANOKE CITY	51	-	51	38		38	89
SALEM	8	-	8	4		4	15
SOUTH BOSTON	-	-	-				
STAUNTON	4	•	y <b>4</b> ., v	3	-	3	7
SUFFOLK	3	•	3	44	1	45	48
VIRGINIA BEACH	32	3	35	45	1	46	81
WAYNESBORO	6		6		-	1	7

TABLE II

RECIDIVISTS (VA. AND/OR ELSEWHERE) CONFINED IN THE VIRGINIA STATE
CORRECTIONAL SYSTEM BY LOCATION OF COMMITTING COURT ACCORDING TO
RACE AND SEX, FISCAL YEAR ENDED JUNE 30, 1979 (Concluded)

COMMITTING COURT	MALE FEM	ALE TOTAL		NON-WHITE FEMALE TOTAL	GRAND TOTAL
CITIES					
WILLIAMSBURG	9	2 11	16		27
WINCHESTER	7	- 7	; <b>2</b> .	<b>-</b> 2	9
TOTAL CITIES	480	16 496	1.283	49 1.332	1.626
OUT OF STATE	3	- 3	1	1	<b>4</b>
GRAND TOTAL	1.029	22 1.051	1,756	55 1.811	2,862

TABLE III
RECIDIVISTS (VA. AND/OR ELSEWHERE) CONFINED IN THE VIRGINIA STATE
CORRECTIONAL SYSTEM BY OFFENSE ACCORDING TO TERM OF SENTENCE\*
FISCAL YEAR ENDED JUNE 30, 1979

OFFENSE	UNDER	YEAR	2 YRS	YRS	YRS	5 YRS	6 YRS	7 YRS	8 YRS	9 YRS	10 YRS
OFFENSES AGAINST PERSONS											
MURDER. 1ST DEGREE		-	-		-	1	-	-		•	1
MURDER. 2ND DEGREE				-	1	. • .	3	-	1	5	6
MURDER. DEGREE NOT SPECIFIE	<b>-</b>	-	_	•		· . · •	1	-		_	1
MURDER. ATTEMPTED		. •		_	-	1	1			1	_
MANSLAUGHTER. VOLUNTARY			-	1	. 1.	_	2	1	· . · · · ·	2	2
MANSLAUGHTER. INVOLUNTARY	•	-		<b>-</b> '	1 1		1	-	-	1	1
RAPE	-	-	1			1	2	1	1	2	5
RAPE. STATUTORY	-	•	. •	-		2	1	1		. =	2
RAPE . ATTEMPTED			-	_	4, <b>-</b> ,	1	1	1	1	-	3
ABDUCTION FOR PURPOSE OF RAI	PE -	_	•		_		-	-	_		-
CARNAL KNOWLEDGE OF CHILD	-	_	•	-		_	•		1	ف	•
ROBBERY. ARMED OR HIGHWAY		•	-	1	1	. 3	11	5	3	4	12
ROBBERY. BANK			. 2		· · ·		_		-		-
ROBBERY. UNSPECIFIED			2	6	5	23	15	10	23	18	28
ROBBERY, ATTEMPTED			1	_	1	3	3	1	1		2
ASSAULT. FELONIOUS	•	-	4	2	11	5	1.1	3	4	2	6
ASSAULT WITH INTENT TO MAIM			-	2	1	-	-	· · · · · · · · · · · · · · · · · · ·		-	•
MAIMING			,	_	1	8		4	1	1	•
SHOOT INTO OCCUPIED DWELLING	5 <b>-</b>		W	3	. 1		_	1		1	1
SHOOTING INTO OCCUPIED VEHIC	CLE -	_			_	•					. ·
KIDNAPPING	· , · · · · ·			-	-			•			_
ABDUCTION	_		_	1	2	2	1	2	2	-	2
EXTORTION				-	-		-	1		-	
TOTAL OFFENSES AGAINST PERSONS			8	16	26	50	53	31	38	37	72

TABLE III
RECIDIVISTS (VA. AND/OR ELSEWHERE) CONFINED IN THE VIRGINIA STATE
CORRECTIONAL SYSTEM BY OFFENSE ACCORDING TO TERM OF SENTENCE\*
FISCAL YEAR ENDED JUNE 30, 1979 (Continued)

11 YRS	12 YRS	13 YRS	14 YRS	15 YRS	16 YRS	17 YRS	18 YRS	19 YRS	20-24 YEARS	25-29 YEARS	30-39 YEARS	40-49 YEARS	OVER 49 YRS	LIFE	DEATH	TOTAL
1				-		-		_	7	9	10	19				
1	-	'. 4	1	6	9		8	1	25				23	86	4	161
-	1	2		2	1	_			1	10	9	6	1		· · · · · · ·	101
		_		-		-		•	6	6	. 2	8	7	21	1	59
1			_		2	•		•	7	. 1	3	. 2	1	1	•	21
	1	•	-	1	•	-	· -	. •	•	-	. •		•		7. 6.1	12
		-	1	1	•	•	•	•	-	•	•			-	-	. 6
2	2	. 2	3	1	5	1	2	. 1.	7	8	11	18	20	29	_	125
-	1, .	-		-	1,	-	-	•	1		• • •	-		•	-	9
	-	-		2	. 1	•	_	-	3	1	2	. 3	5	1		25
-	-	•		-	-	1		÷	•	-	1	-	•	-		2
-	-	-	-	-	. •	-	-	•					. "	_		1
7	10	. 7	5	10	7	13	3	9	40	24	28	24	20	6	٠	253
	-	-	-	-			1	-	-	- ,		-	, <b>,</b> ;	_		1
22	21	7	9	22	18	13	9	6	60	27	37	23	20	7		431
2.	2	1		-	•	1	1	_	1.	1	2	1				24
5	5	4	2	2	6	2	1	3	9.	11	9	1	1	1		
-	_		٠.	-		-	_									110
1	3	2	3	1	í	1		_	10	2	4	3		•		3
-	1	_	1	-	1	_	_		-	•			2	. 1	•	49
		_	-	1	•							-		. •		10
				i	_			. <del>-</del> .	1	•	_	-	•	-	•	2
1		_			-			-		-	•	. 1		-	•	2
			. <del>T</del> .	3	1	1	-	- ,	7 7	2	3	-	1	-		31
		. ,		1						. 1	-	•		-		3
43	47	29	25	55	53	37	25	20	184	103	121	109	101	153	5	1,441

TABLE III
RECIDIVISTS (VA. AND/OR ELSEWHERE) CONFINED IN THE VIRGINIA STATE
CORRECTIONAL SYSTEM BY OFFENSE ACCORDING TO TERM OF SENTENCE\*
FISCAL YEAR ENDED JUNE 30, 1979 (Continued)

OFFENSE	UNDER	YEAR	2 YRS	YRS	YRS	5 YRS	6 YRS	7 YRS	YRS	9 YRS	10 YRS
OFFENSES AGAINST PROPERTY											
BURGLARY		3	10	21	37	46	52	36	29	24	33
BURGLARY. ATTEMPTED			1.	2	-	1	1		•		•
POSSESSION OF BURGLARY TOOL	.s -			1	i ,-	-	-	-	-	•	-
BREAK AND ENTER		: •	4	5	8	10	12	8	7	5	6
BREAK AND ENTER+ ATTEMPTED	•	•	-	-	•	•			-	-	-
LARCENY. GRAND (EXCEPT AUTO	)) -	•	11	13	17	32	21	14	13	14	13
ATTEMPTED LARCENY	-		7 · ·	1		_				-	* <del>-</del>
LARCENY. PETTY	•	2	3	1		1	1	1	•	j. 🚣	
SHOPLIFTING		_		-	_	1	-	-			•
POSSESSION OF STOLEN GOODS	-	1	4	1	2	. 3	3	3		1	. •
LARCENY. THEFT OF AUTO			-	5	5	9	3	2	5	1	4.
USE OF AUTO WITHOUT AUTHOR	TY -	1	3	3	2	1	2	-	-,	1	3
FRAUD & CREDIT CARD THEFT	-	1	2	2		· · · · · · · · · · · · · · · · · · ·		. 1	2	1	1
BAD CHECKS	-	•		2			1	1	· · · · · · · · ·	_	-
EMBE22LEMENT	-	-	1.	-		-	-	_	-		•
ARSON	-	_		1	-	1	2	1	1	2	4
PROPERTY DAMAGE OR DESTRUCT	ION -		•	1			-		-		-
FORGERY OF CHECKS. UTTERING	, -	-	5	4.	11	10	10	12	17	7	11
FORGERY OF DOCUMENTS	-	<b>-</b>		-			_	- 1			1
COUNTERFEITING UTTERING		-	•	-	1		-		•	•	•
TOTAL OFFENSES AGAINST PROPER	RTY -	. 8	44	63	83	120	108	80	74	56	76
UFFENSES AGAINST DECENCY. MORALITY, PEACE, AND GOOD ORD	)ER										
SODOMY			1	2	1	· .	1	1	2	1	5
PANDERING AND SOLICITING	_	•	•		•		•	1			•
INCEST			-	-		1	-	-	· , · 🛖	_	-
MOLESTING: INDECENT LIBERTI	Es -		. 1.	2	1	2	2	-	-	-	

TOTAL	DEATH	LIFE	OVER	40-49 YEARS	30-39 YEARS	25-29 YEARS	20-24 YEARS	19 YRS	18 YRS	17 YRS	16 YRS	15 YRS	14 YRS	13 YRS	12 YRS	11 YRS
503	•	3	4	3	20	17	32	8	2	13	15	17	19	18	20	21
. 7	-	<b>-</b> .							-		2	• -		-	-	-
3	. •	•	•		<u> </u>	-	-	-	·	· -		, 1 .	-			. 1
104	•	-	2	-	3	4	6	1	, 1	3	2	3	2	6	3	3
1		-	•	-	· •			-	-	1	-	-		-	-	-
222	•	·	1	2	6	6	10	4	2	1	· 7	. 5	1	13	5	14
3	•	-	•	-		-	1	-	-	-		_		, <b>-</b>	-	-
9	•	-		-	-	•		-	-:	-	-	-	-	•	-	•
1	· . · . •		•	-			. 🕶		•	· -	-	•		-		ı <b>-</b>
25		•	•	-	-		2	-	•		-		2	-		3
48		1		1	1	1	2		•	1	1	3	-	• 1	. 1	-
20	-	1	•				, <b>.</b> .		_	-	-	-	-	1	1	. 1
17		· · · · · · · ·				•	•	•	•	-	1	÷.	-		1	-,
5			•		• •	1	-		-	-	•	-	-	-	•	_
1		-		-			, V <del>.</del>				-	-	_		-	
19	•	-	-	-	-	1.	. 2	-	*	-	1	2		1	-	
2	•		a		_		1	-				1.	٠.	-	-	-
124				1	1	5	7	1	-	3	2	. 1	2	4	2	8
. 1	•				•	-	•		-	-	_	-	_		-	-
2			1				-	•	•			-	-	· · ·	_	-
			•						·							
1.117	Arry 🔻	5	8	7	31	35	63	15	5	22	31	29	26	44	33	51
				_	_											_
26		-		3	2	2	2	•		•		-		•	1	2
1		•		.* <del>*</del>			· ·	-	-		-	-	-			-
1	-	<del>.</del>	•	•	• • • • • • • • • • • • • • • • • • •	- T			: =	-	-	-	-	-	. •	
8	~	•		-	•	-		-	-	-	-	•	7	7	-	-

TABLE III
RECIDIVISTS (VA. AND/OR ELSEWHERE) CONFINED IN THE VIRGINIA STATE
CORRECTIONAL SYSTEM BY OFFENSE ACCORDING TO TERM OF SENTENCE\*
FISCAL YEAR ENDED JUNE 30, 1979 (Continued)

OFFENSE	UNDER 1 YR.	YEAR	Z YRS	yrs	YRS	5 YRS	6 YRS	7 YRS	8 YRS	9 YRS	10 YRS
OFFENSES AGAINST DECENCY, MORALITY, PEACE, AND GOOD ORD	ER										
INDECENT EXPOSURE	•	1	-	_	-	_	-		_		1
TRANSPORT FEMALE - IMMORAL		•	-		-	•	-			_	
DISCHARGE FIRE ARMS. EXPLOS	IVE -		_	•	•	-	-	-	•	-	. · . •
VIOLATING WEAPONS LAWS	•	_	1		1				-	** :	-
POSSESSION OF FIRE ARMS		-	•	-			•	···.	-		
TOTAL OFFENSES AGAINST DECENCEMORALITY, PEACE, AND GOOD ORD	Y -	1	3	4	3	3	3	2	Z		6
OFFENSES AGAINST PUBLIC JUSTICE AND ADMINISTRATION											
CONSPIRACY TO COMMIT A CRIM	E -		· •	-	-		-		_	-	-
PERJURY		-	-	1	•	-	•	<u>,-</u>	. •		-
ACCESSORY AFTER FACT								-	_		_
ESCAPE - ATTEMPTED ESCAPE	•	•	•		-	- 1 - 1 - 2		.=	-	1	-
TOTAL OFFENSES AGANST PUBLIC JUSTICE AND ADMINISTRATION				1	•	- -	-		•	1	•
VIOLATIONS OF TRAFFIC AND VEHICLE LAWS											
HIT AND RUN	-		-		-	1	. ' ,=.	1	<b>.</b>	1	1
HABITUAL OFFENDER		11	7	10	ì	f. •	1	1	4	-	•
TOTAL VIOLATIONS OF TRAFFIC AND VEHICLE LAWS		11	7	10	1	i	1	2	4	1	1
OFFENSES AGAINST PUBLIC POLICY ECONOMY, AND HEALTH	<b>/•</b>				•						
VIOLATION OF NARCOTICS LAWS		1	5	5	7	24	17	13	15	11	15
TOTAL OFFENSES AGAINST PUBLIC POLICY. ECONOMY. AND HEALTH	-		5	5	7	24	17	13	15	11	15
GRAND TOTAL		21	47	00	120	100	102	120	122	107	170
*Sentences are shown to the nearest year	ır, with sı		67 thsori	99 nore b		198 unded		128	123	107	170

Each inmate is categorized by his most serious offense. All of the sentences received by an inmate are accumulated under just one offense category and may therefore actually reflect several different offenses.

11	12	13	14	15	16	17	18	19	20-24	25-29	30-39	40-49	OVER		
YRS	YEARS	YEARS	YEARS	YEARS	49 YR	S LIFE DEATH	TOTAL								

						• •										
. •	•				•			_	.:	· ·		•	•	* : * * * * * * * * * * * * * * * * * *		2
-		÷	•		1		•	•	•		-	•.	-	-		1
2	•	-	•		. •	. •	•	•	•				•		•	2
1	-	-		. 1	•	-	<b>-</b> ,	•	• •.		1	. •	1	•	•	6
-	•	-	•	•			-		-		. 1		. •	<b>1</b>	•	2
5	1	-	-	. 1	1	-	-	. •	2	2	4	3	1	1	•	49
				•							•					
		-		-	-	_	-	-	1				-	-	•	1
-		_	• •	•	-	-		-	:		1	- -	-	_	-	1
· ·	. •	-	•	-	-	. •	-		•		. •	-	-	-	•	1
· . • .	-		-	44 <b>—</b>		-			1		1	-	· ·		•	4
			•													
-	1	•	÷	-	-		-	• .	•	. <u>-</u>		-	. •		•	, <b>5</b>
1	-			•	. <del>-</del>	-	•,	•	• •.	· · · · · ·	-	<del></del> .	· •	1	•	37
1	.1	•	-			•	=	_			•	-	; •	1	•	42
											. 1					
. 9	, 6 ,	15	7	5,	6	. <b>4</b>	2	5	10	10		6	. 4		-	209
, 9	6	15	7	5	6	4	2	5	10	10	7	6	4		•	209
109	AA.	88	58		<b>9</b> 1	63	39	40	260	150	164	1 25	114	160	_	
<b></b>				7.	•		J.	70	200	130	107	143	117	100	5	2,862

TABLE IV
RECIDIVISTS (VA. AND/OR ELSEWHERE) CONFINED IN THE VIRGINIA STATE
CORRECTIONAL SYSTEM BY SENTENCE ACCORDING TO RACE AND SEX
FISCAL YEAR ENDED JUNE 30, 1979

SENTENCE*	MALF	WHITE FEMALE	TOTAL	NON- MALE FEM	WHITE	GRAND TOTAL
1 YEAR	12	_	12	7	2 9	21
2 YEARS	26	2	28	34	5 39	67
		5				
3 YEARS	44	2	46	45	8 53	99
4 YEARS	55	1	56	62	2 64	120
5 YEARS	. 80	2	82	113	3 116	198
6 YEARS	68	3	71	106	5 111	182
7 YEARS	44	· 2	46	75	7 82	128
8 YEARS	51	Ž	53	76	4 80	133
9 YEARS	35	ī	36	69	2 71	107
					5 71	
10 YEARS	70	2	72	95	3 98	170
11 YEARS	31		31	76	2 78	109
12 YEARS	30	1	31	57	- 57	88
13 YEARS	34		34	52	2 54	88
14 YEARS	17	•	17	40	1 41	58
15 YEARS	33	- ·	33	56	1 57	90
16 YEARS	26	1	27	64	- 64	91
17 YEARS			19	42	2 44	
	19					63
18 YEARS	10	-	10	22	- 22	32
19 YEARS	15		15	25	- 25	40
20 YEARS	39	-	39	58	- 58	97
21 YEARS	21	1	22	43	- 43	65
22 YEARS	11	,=	11	29	- 29	40
23 YEARS	14		14	17	1 18	32
24 YEARS	9	1	10	16	- 16	26
25 YEARS				23		
	16	-	16		1 24	40
26 YEARS	13	-	13	26	1 27	40
27 YEARS	6		6	25	- 25	31
28 YEARS	5	· •	5	15	- 15	20
29 YEARS	4	· .	4	15	- 15	19
30 YEARS	14	. •	14	19	- 19	33
31 YEARS	3	· · · · · ·	3	16	- 16	19
32 YEARS	7		7		- 8	15
				9		
33 YEARS	3		3	•	1 10	13
34 YEARS	7	-	. 7	13	- 13	20
35 YEARS	4	-	4	14	- 14	18
36 YEARS	2		2	12	- 12	14
37 YEARS	_	. •	-	4	- 4	. 4
38 YEARS	7	-	7 7	10	- 10	17
39 YEARS	5		5	6	- 6	11
40 YEARS	13	_	13	23	- 23	36
41 YEARS			13	14	- 14	
	4					16
42 YEARS	3	-	3	7	- 7	10
43 YEARS	•	-	9	11	- 11	20
44 YEARS	2	general 👮	2	3	- 3	5
45 YEARS	4.	•	4	11	- 11	13
46 YEARS	5	-	2	2	- 2	4
47 YEARS	ī	_	ī	5	- 5	6
48 YEARS			-	5		
	2		2	2 7	- 2 7	4
49 YEARS	-	<del>-</del> .				7
50 YEARS	8		8	7	1 10	18
51 YEARS	1	-	1	. 8	- 8	9
52 YEARS	2		2	2	<b>- 2</b>	4
53 YEARS		-	- '	3	- 3	3
54 YEARS	-	_	_	9 8 2 3 3	- 3	ž
56 YEARS	Ţ	_	1	6	- 6	3 3 7 2
	<b>2</b>	. =		-		<u> </u>
57 YEARS	2	_	<b>~</b>	<b>.</b>		2

TABLE IV
RECIDIVISTS (VA. AND/OR ELSEWHERE) CONFINED IN THE VIRGINIA STATE CORRECTIONAL SYSTEM BY SENTENCE ACCORDING TO RACE AND SEX FISCAL YEAR ENDED JUNE 30, 1979 (Concluded)

SI	ENTENCE*		MALE	WHI	TE LE	TOTAL	MAL	NON-WH			GRAND TOTAL
	58 YEARS		1		-	. 1		-		•	1
	59 YEARS		1		-	1		•			1
	60 YEARS		2		_	2		2	1 3		5
	61 YEARS		-		-			3	- 3		3
	62 YEARS		2		-	2		1	- 1		3
	63 YEARS				-			5	- 5		5
	65 YEARS		2		-	2		5	- 5		. 7
	66 YEARS		-		-			1	- 1		1
	67 YEARS		1		•	1		1	- 1		2
	68 YEARS	•	_		-			1	<b>-</b> . 1		1
	70 YEARS		1		-	1		3	- 3		4
	71 YEARS		_		-			2	- 2		2
	74 YEARS		-		-	-		2	- 2		2
	75 YEARS		1		-	1		1	- 1		2
	77 YEARS		2		•,	2		-			2
	79 YEARS		1		-	1		•	• , • •		1
	80 YEARS		5		-	. 2		2	- 2		4
	81 YEARS		1		•	1		2	- 2		3
	83 YEARS		ï		-	1		-			1
	86 YEARS				-			1	- 1		1
	89 YEARS		. 1		-	1		1	- 1		2
	90 YEARS		1		-	1		-	•		1
	91 YEARS	1	_		•			1	- 1		1
	96 YEARS				•	, 🕶		1	- 1		1
	99 YEARS A	ND ABOVE	4		-	4		8	- 8		12
	LIFE		59		- 1	60	10	0	- 100		160
	DEATH		2			2		3	÷ , 3		5
	GRAND TOTAL		1.029		22	1.051	1.75	6 5	5 1.811	1	2,862

<sup>\*</sup>Sentences are shown to the nearest year, with six months or more being rounded up.

TABLE V
RECIDIVISTS (VA. AND/OR ELSEWHERE) CONFINED IN THE VIRGINIA STATE
CORRECTIONAL SYSTEM BY OFFENSE ACCORDING TO RACE AND SEX
FISCAL YEAR ENDED JUNE 30, 1979

OFFENSE	MALE	WHITE FEMALE	TOTAL	NON MALE FE	-WHITE HALE	TOTAL	GRAND TOTAL
OFFENSES AGAINST PERSONS							
MURDER. 1ST DEGREE	66	1	67	94		94	161
MURDER. 2ND DEGREE	35	1	36	60	5	65	101
MURDER. DEGREE NOT SPECIFIED	20	•	20	38	1	39	59
MURUER. ATTEMPTED	4	•	4	17		17	21
MANSLAUGHTER. VOLUNTARY	3	•	3	8	1	9	12
MANSLAUGHTER. INVOLUNTARY	4	•	4	2	-	2	6
RAPE	43	•	43	82	· · · , • • ·	82	125
RAPE. STATUTORY	5	•	5	4	•	4	9
RAPE. ATTEMPTED	10	•	10	15	-	15	25
ABDUCTION FOR PURPOSE OF RAPE	; -			2	_	2	2
CARNAL KNOWLEDGE OF CHILD	1		1		•	-	1
ROBBERY - ARMED OR HIGHWAY	65	•	65	187	1	188	253
ROBBERY+ BANK		•		1		1	1
ROBBERY - UNSPECIFIED	101	2	103	328	•	328	431
ROBBERY. ATTEMPTED	6	•	6	18	-	18	24
ASSAULT. FELONIOUS	36		36	74		74	110
ASSAULT WITH INTENT TO MAIM	2	•	2	1	•	1	3
MAIMING	11		11	37	1	38	49
SHOOT INTO OCCUPIED DWELLING	4		4	5	1	6	10
SHOOTING INTO OCCUPIED VEHICLE	. 2		2	<u>(</u>	•		2
KIDNAPPING	1	•	: : • <b>1</b> •	1	-	1 .	2
ABDUCTION	18		16	13	-	13	31
EXTORTION	2	•	2			1	3
TOTAL OFFENSES AGAINST PERSONS	439	4	443	988	10	998	1,442

TABLE V
RECIDIVISTS (VA. AND/OR ELSEWHERE) CONFINED IN THE VIRGINIA STATE CORRECTIONAL SYSTEM BY OFFENSE ACCORDING TO RACE AND SEX FISCAL YEAR ENDED JUNE 30, 1979 (Continued)

OFFENSE	MALE	WHITE FEMALE	TOTAL		ON-WHIT	E TOTAL	GRAND TOTAL
OFFENSES AGAINST PROPERTY						· · · · · · · · · · · · · · · · · · ·	
BURGLARY	232	1	233	269	1	270	503
BURGLARY. ATTEMPTED	3	_	3	4		4.	7
POSSESSION OF BURGLARY TOOLS	S	•	2	1	-	1	3
BREAK AND ENTER	48	-	48	56	-	56	104
BREAK AND ENTER. ATTEMPTED		•	-	1	-	1	1
LARCENY, GRAND (EXCEPT AUTO)	87	3	90	124	8	132	222
ATTEMPTED LARCENY	-	•		3	•	3	3
LARCENY. PETTY	•	1	1	6	2	8	9
SHOPLIFTING		-	•	1	-	1	1
POSSESSION OF STOLEN GOODS	2		2	21	2	23	25
LARCENY. THEFT OF AUTO	26	-	26	21	1	22	48
USE OF AUTO WITHOUT AUTHORITY	10	•	10	10		10	20
FRAUD & CREDIT CARD THEFT	6	2	8	6	3	ç	17
BAD CHECKS	4	1	5	-	•.	- -	5
EMBEZZLEMENT	-	_	-	1		1	1
ARSON	10	-	10	8	1	9	19
PROPERTY DAMAGE OR DESTRUCTION	5		2	-		-	2
FORGERY OF CHECKS. UTTERING	40	9	49	64	11	75	124
FORGERY OF DOCUMENTS	1		1				1
COUNTERFEITING. UTTERING	1	· , - , -	1	1		1	2
TOTAL OFFENSES AGAINST PROPERTY	474	17	491	597	29	626	1,117
OFFENSES AGAINST DECENCY. MORALITY, PEACE, AND GOOD ORDER							
SODOMY	14		14	11	1	12	26
PANDERING AND SOLICITING		1	1		· · · · · · · · · · · · · · · · · · ·		1
INCEST		•	-	1	-	1	1
MOLESTING: INDECENT LIBERTIES	6	•	6	2	-	2	8

TABLE V
RECIDIVISTS (VA. AND/OR ELSEWHERE) CONFINED IN THE VIRGINIA STATE
CORRECTIONAL SYSTEM BY OFFENSE ACCORDING TO RACE AND SEX
FISCAL YEAR ENDED JUNE 30, 1979 (Concluded)

OFFENSE	MALE FE	WHITE EMALE	TOTAL,	NON-WHITE MALE FEMALE TOTAL			GRAND TOTAL
OFFENSES AGAINST DECENCY. MORALITY, PEACE, AND GOOD ORDER		± ± ± ± ± ± ± ± ± ± ± ± ± ± ± ± ± ± ±					
INDECENT EXPOSURE	S		2	•		•	2
TRANSPORT FEMALE - IMMORAL	-	-	-	1	-	1	1
DISCHARGE FIRE ARMS. EXPLOSIVE	1	-	1	1.	•	1	2
VIOLATING WEAPONS LAWS	1	. •	* * <b>1</b> *	5	•	5	6
POSSESSION OF FIRE ARMS	1		1	100		1	2
TOTAL OFFENSES AGAINST DECENCY MORALITY. PEACE. AND GOOD ORDER	25	<b>.</b>	26	22	1.	23	49
OFFENSES AGAINST PUBLIC JUSTICE AND ADMINISTRATION							
CONSPIRACY TO COMMIT A CRIME	-	, -		1	-	1	
PERJURY	1		1	•	· • .		3
ACCESSORY AFTER FACT	•	-	•	1	-	1	1
ESCAPE - ATTEMPTED ESCAPE	1		1		•	•	1
TOTAL OFFENSES AGANST PUBLIC JUSTICE AND ADMINISTRATION	# <b>\$</b>	_	2	2			
VIOLATIONS OF TRAFFIC AND VEHICLE LAWS							
HIT AND RUN	2		2	3	-	3	5
HABITUAL OFFENDER	29	. •	29	8		8	37
TOTAL VIOLATIONS OF TRAFFIC AND VEHICLE LAWS	31	•	31	11°		11	42
UFFENSES AGAINST PUBLIC POLICY. ECONOMY: AND HEALTH							
VIOLATION OF NARCOTICS LAWS	58		58	136	15	151	209
TOTAL OFFENSES AGAINST PUBLIC POLICY. ECONOMY. AND HEALTH	58	•	58	136	15	151	209
GRAND TOTAL	1.029	22	1.051	1.756	55	1.811	2.862

# GONTINUED

2 OF 3

TABLE VI RECIDIVISTS (VA. AND/OR ELSEWHERE) CONFINED IN THE VIRGINIA STATE CORRECTIONAL SYSTEM BY MILITARY SERVICE ACCORDING TO RACE AND SEX FISCAL YEAR ENDED JUNE 30, 1979

MILITARY SERVICE	HALE	WHITE FEMALE	TOTAL	MALE F	N-WHITE EMALE TOTAL	GRAND
NO MILITARY SERVICE	668	22	690	1,441	55 1,496	2.186
HONORABLE DISCHARGE	111	<b>-</b> ,	111	150	<b>-</b> 150	261
MEDICAL DISCHARGE	14		14	25	- 25	39
GENERAL DISCHARGE	72	•	72	48	- 48	150
UNDESTRABLE DISCHARGE	108	•	108	57	- 57	165
BAD CONDUCT DISCHARGE	20		20	7	• • • • • • • • • • • • • • • • • • •	27
DISHONORABLE DISCHARGE	15	-	15	10	- 10	25
MEMBER OF ARMED FORCES AT TIME OF OFFENSE			5	3	- 3	8
INFORMATION NOT AVAILABLE	16	• • • • • • • • • • • • • • • • • • •	16	15	- 15	31
GRAND TOTAL	1.629	22	1.051	1.756	55 1.811	2.862

## TABLE VII RECIDIVISTS (VA. AND/OR ELSEWHERE) CONFINED IN THE VIRGINIA STATE CORRECTIONAL SYSTEM BY PAROLE OR PARDON STATUS ACCORDING TO RACE AND SEX, FISCAL YEAR ENDED JUNE 30, 1979

PAROLE OR PARDON STATUS	HALE F	WHITE EHALE	TOTAL		N-WHITE EMALE	TOTAL	GRAND TOTAL
ON PAROLE	235	5	240	492	13	505	745
ON CONDITIONAL PARDON	1	-	1	-		-	1
DISCHARGED FROM PAROLE	125	2	127	232	9	241	368
DISCHARGED FROM COND. PARDON	•			-	•	-	
NONE OF THE ABOVE	668	15	683	1,032	33	1.065	1.748
GRAND TOTAL	1.029	22	1.051	1,756	55	1.811	2,862

TABLE VIII

RECIDIVISTS (VA. AND/OR ELSEWHERE) CONFINED IN THE VIRGINIA STATE

CORRECTIONAL SYSTEM BY RELIGIOUS PREFERENCE ACCORDING TO RACE AND SEX

FISCAL YEAR ENDED JUNE 30, 1979

RELIGIOUS PREFERENCE	MALE	WHITE FEMALE	TOTAL	NOI HALE F	N-WHITE EMALE		GRAND TOTAL
PROTESTANT	642	17	659	1+169	42	1.211	1,870
CATHOLIC	95	4	99	70	3	73	172
HEBREW	<b>.</b>	•	3	2		Ž	5
HOSLEH	· · · · · · · · · · · · · · · · · · ·	•	•	13	-	13	13
HUSLIM	, Z	•	2	95	3	98	100
OTHER	21	1	22	26	•	26	48
NO PREFERENCE	235	•	235	334	6	340	575
INFORMATION NOT AVAILABLE	31	1 1 1 1 1 1 1 1 1 1 1 1 1 1 1 1 1 1 1	31	47	1	48	79
GRAND TOTAL	1.029	22	1.051	1.756	55	1.811	2,862

TABLE IX
RECIDIVISTS (VA. AND/OR ELSEWHERE) CONFINED IN THE VIRGINIA STATE
CORRECTIONAL SYSTEM BY TESTED EDUCATIONAL LEVEL AT COMMITMENT
ACCORDING TO RACE AND SEX, FISCAL YEAR ENDED JUNE 30, 1979

EDUCATION	WHI			-WHITE MALE TOTAL	GRAND TOTAL
ILLITERATE - BEGINNER (0.0 - 4.9)	204	- 204	595	6 601	805
INTERMEDIATE (5.0 - 8.9)	551	9 560	867	30 897	1.457
ADVANCED (9.0 - 11.9)	180	6 186	121	10 131	317
HIGH SCHOOL AND ABOVE	10	4 14	4	•	18
NOT TESTED	84	3 87	169	9 178	265
GRAND TOTAL	1.029	22 1.051	1.756	55 1.811	2,862

TABLE X
RECIDIVISTS (VA. AND/OR ELSEWHERE) CONFINED IN THE VIRGINIA STATE
CORRECTIONAL SYSTEM BY INTELLIGENCE ACCORDING TO RACE AND SEX
FISCAL YEAR ENDED JUNE 30, 1979

INTELLIGENCE	MALE	WHITE FEMALE	TOTAL		NON-WHIT FEMALE	E	GRAND TOTAL
SEVERELY RETARDED	2	•	2	19		19	21
HODERATELY RETARDED	11	•	11	59	6	65	76
BORDERLINE	33	1	34	170	16	186	220
DULL NORMAL	103	4	107	361	14	375	462
NORMAL	455	10	465	849	11	860	1,325
8% GHT NORMAL	274	• 1	275	200	2.	202	477
SUPERIOR	107	2	109	30		30	139
NOT TESTED	44	4	48	68	6	74	122
GRAND TOTAL	1.029	22	1.051	1.756	5 <b>5</b>	1-811	2.862

TABLE XI
RECIDIVISTS (VA. AND/OR ELSEWHERE) CONFINED IN THE VIRGINIA STATE
CORRECTIONAL SYSTEM BY STATUS OF PARENTS ACCORDING TO RACE AND SEX
FISCAL YEAR ENDED JUNE 30, 1979

STATUS OF PARENTS	MALE	WHITE FEMALE	TOTAL	NON- MALE FEM	WHITE	OTAL	GRAND TOTAL
LIVING TOGETHER	281	8	259	356	6	362	651
SEPARATED	36	-	36	224	5	229	265
DIVORCED	227	1	228	183	7	190	418
NOT MARRIED	20		20	207	10	217	237
ONE PARENT DECEASED	318	7	325	57 <b>5</b>	13	588	913
BOTH PARENTS DECEASED	132	3	135	190	14	204	339
INFORMATION NOT AVAILABLE	15	3	18	21		21	39
GRAND TOTAL	1.029	22	1.051	1+756	55 1	.811	2,862

TABLE XII
RECIDIVISTS (VA. AND/OR ELSEWHERE) CONFINED IN THE VIRGINIA STATE
CORRECTIONAL SYSTEM BY MARITAL STATUS ACCORDING TO RACE AND SEX
FISCAL YEAR ENDED JUNE 30, 1979

MARITAL STATUS		WHITE NON-WHITE HALE FEMALE			GRAND TOTAL	
SINGLE	409	6 415	1.035	22 1.057	1.472	
MARRIED	299	5 304	391	6 397	701	
SEPARATED	91	5 96	168	14 182	278	
DIVORCED	808	5 213	141	4 145	358	
WIDOWED	21	1 22	21	9 30	52	
INFORMATION NOT AVAILABLE	1	- 1	•	•	1	
GRAND TOTAL	1.029	22 1.051	1.756	55 1.811	2,862	

TABLE XIII
RECIDIVISTS (VA. AND/OR ELSEWHERE) CONFINED IN THE VIRGINIA STATE
CORRECTIONAL SYSTEM BY JUVENILE RECORD ACCORDING TO RACE AND SEX
FISCAL YEAR ENDED JUNE 30, 1979

JUVENILE RECORD	MALE F	WHITE	TOTAL	MALE F	N-WHITE Emale	TOTAL	GRAND TOTAL
NO PREVIOUS JUVENILE RECORD	363	17	380	596	34	630	1,010
YES. OTHER THAN STATE WARD	265	1	266	451	12	463	729
STATE WARD. TRAINING SCHOOL	320	3,	323	573	7	580	903
STATE WARD. OTHER	28	•	28	47		47	75
INFORMATION NOT AVAILABLE	53	1	54	89	2	91	145
GRAND TOTAL	1+029	22	1.051	1.756	55	1.811	2.862


TABLE XIV
RECIDIVISTS (VA. AND/OR ELSEWHERE) CONFINED IN THE VIRGINIA STATE CORRECTIONAL SYSTEM BY DRUG AND ALCOHOL HABITS ACCORDING TO RACE AND SEX, FISCAL YEAR ENDED JUNE 30, 1979

DRUG AND ALCOHOL HABITS	MALE	WHITE	TOTAL	NOM MALE FE	N-WHIT		GRAND TOTAL
HEAVY ALCOHOL USER	319	2	321	326	9	335	656
OCCASIONAL ALCOHOL USER	124	5	129	281	6	287	416
NO RECORD OF ALCOHOL OR DRUGS	51	8	59	141	7	148	207
DRUG USER	53	1	54	302	18	320	374
DRUG & HEAVY ALCOHOL USER	342	4	346	326	5	331	677
DRUG & OCCASIONAL ALCOHOL USER	119	2	121	339	9	348	469
INFORMATION NOT AVAILABLE	21	•.	21	41	1	42	63
GRAND TOTAL	1,029	22	1.051	1,756	55	1.811	2,862

TABLE XV
RECIDIVISTS (VA. AND/OR ELSEWHERE) CONFINED IN THE VIRGINIA STATE CORRECTIONAL SYSTEM BY ALL PREVIOUS FELONY SENTENCES SERVED ACCORDING TO RACE AND SEX, FISCAL YEAR ENDED JUNE 30, 1979

NUMBER OF ALL PREVIOUS FELONY SENTENCES SERVED	MALE	WHITE FEMALE	TOTAL		WHITE	GRAND TOTAL
0		-	•			
$oldsymbol{1}$	657	20	677	1+160	43 1,203	1.880
	217	1	218	404	8 412	630
<b>3</b>	88	1	89	136	4 142	231
4	46	-	46	36	- 36	82
5	13	-	13	15	- 15	28
<b>6</b>	5		5	2	<b>-</b> 2	7
<b>7</b>	1		1	1 1 1 1 1 1 1 1 1 1 1 1 1 1 1 1 1 1 1	- 1	2
8		-	1	· · · · · · · · · · · · · · · · · · ·		1
9	1		1	•	-	1
GRAND TOTAL	1+029	22	1.051	1,756	55 1.811	2,862

SECTION I



**Appendix** 

Preceding page blank

#### **APPENDIX**



#### Felons:

The data used to produce the felon tables were extracted from felon inmate files located in the Division of Institutional Services under the File Maintenance Section of the Classification and Records Unit. The Electronic Data Processing Unit of the Division of Program Development and Evaluation, provided the computer processing.

#### Misdemeanants:

The data on misdemeanants were provided by the admitting institution or correctional field unit, and submitted to the Research and Reporting Unit for editing. The Electronic Data Processing Unit provided the computer processing.

# END