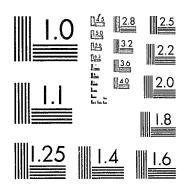
ncjrs

This microfiche was produced from documents received for inclusion in the NCJRS data base. Since NCJRS cannot exercise control over the physical condition of the documents submitted, the individual frame quality will vary. The resolution chart on this frame may be used to evaluate the document quality.



MICROCOPY RESOLUTION TEST CHART
NATIONAL BUREAU OF STANDARDS-1963-A


Microfilming procedures used to create this fiche comply with the standards set forth in 41CFR 101-11.504.

Points of view or opinions stated in this document are those of the author(s) and do not represent the official position or policies of the U. S. Department of Justice.

DATE FILMED

12/01/81

National Institute of Justice United States Department of Justice Washington, D.C. 20531



U.S. Department of Justice National Institute of Justice

This document has been reproduced exactly as received from the person or organization originating it. Points of view or opinions stated in this document are those of the authors and do not necessarily represent the official position or policies of the National Institute of Justice.

Permission to reproduce this copyrighted material has been granted by

S. Barton Jacka, Director Dept. of Motor Vehicle, (NV)

to the National Criminal Justice Reference Service (NCJRS).

Further reproduction outside of the NCJRS system requires permission of the copyright owner.

STATE OF NEVALA

UNIFORM CRIME REPORTS

1980 ANNUAL REPORT

THE HONORABLE ROBERT LIST GOVERNOR

Prepared and Distributed By The

NEVADA DEPARTMENT OF LAW ENFORCEMENT ASSISTANCE

MICHAEL A. DE LA TORRE, DIRECTOR

430 JEANELL DRIVE CAPITOL COMPLEX CARSON CITY, NEVADA 89710 (702) 885-4404

NCJRS

JUN 5 1981

ACQUISITIONS

TABLE OF CONTENTS

FOREWARD	1
CONTRIBUTING AGENCIES	2
LAW ENFORCEMENT EMPLOYEE DATA	3
THE NEVADA UNIFORM CRIME REPORTING PROGRAM	4
CRIME INDEX, CLASSIFICATION AND DEFINITIONS	7
CRIME FACTORS	8
POPULATION FACTORS	9
GEOGRAPHY AND ENVIRONMENT	10
NEVADA CRIME SUMMARY	11
NEVADA CRIME CLOCKS	12
NEVADA CRIME TRENDS 1976-1980	13
PART I OFFENSES BY COUNTY	15
MURDER	20
FORCIBLE RAPE	21
ROBBERY	22
AGGRAVATED ASSAULT	23
BURGLARY	24
LARCENY-THEFT	:5
MOTOR VEHICLE THEFT	26
ARSON	.7
VALUE OF PROPERTY STOLEN WITH REFERENCE TO TYPE OF OFFENSE 2	8
COMPARISON OF PROPERTY STOLEN/RECOVERED	9
LAW ENFORCEMENT OFFICERS ASSAULTED	0
ARREST DATA AND ANALYSIS	1
NARCOTIC ARREST DATA	8
ADDRNOTY	_

FOREWARD

This annual crime report of index crimes in Nevada is published for use by the Nevada criminal justice system to aid in planning programs to combat crime in the state.

The report is the result of data collection from law enforcement agencies throughout the state and the analysis of those reports by the Nevada Department of Law Enforcement Assistance.

This report is distributed to the Legislature, law enforcement agencies, district attorneys, members of the courts and is available to the public.

Individuals using the information contained in this report should avoid making direct comparisons between cities and counties due to the existence of numerous factors which can have an effect on the type and volume of crime in specific jurisdictions.

Crime is a social problem and therefore a concern of the entire community. The efforts of law enforcement to combat crime are limited to factors within its control. The assistance of the community to law enforcement greatly enhances its ability to combat crime.

CONTRIBUTING AGENCIES

The Department of Law Enforcement Assistance wishes to thank the following law enforcement agencies for their contribution to the Nevada UCR program and this report:

CARSON CITY COUNTY

Carson City Sheriff's Department

CHURCHILL COUNTY

Churchill County Sheriff's Department Fallon Police Department

CLARK COUNTY

Las Vegas Metropolitan Police Department North Las Vegas Police Department Henderson Police Department Boulder City Police Department

DOUGLAS COUNTY

Douglas County Sheriff's Department

ELKO COUNTY

Elko County Sheriff's Department Elko Police Department Carlin Police Department Wells Police Department

ESMERALDA COUNTY

Esmeralda County Sheriff's Department

EUREKA COUNTY

Eureka County Sheriff's Department

HUMBOLDT COUNTY

Humboldt County Sheriff's Department Winnemucca Police Department

LANDER COUNTY

Lander County Sheriff's Department

LINCOLN COUNTY

Lincoln County Sheriff's Department Caliente Police Department

LYON COUNTY

Lyon County Sheriff's Department Yerington Police Department

MINERAL COUNTY

Mineral County Sheriff's Department

NYE COUNTY

Nye County Sheriff's Department

PERSHING COUNTY

Pershing County Sheriff's Department Lovelock Police Department

STOREY COUNTY

Storey County Sheriff's Department

WASHOE COUNTY

Washoe County Sheriff's Department Reno Police Department Sparks Police Department University of Nevada Police Department

WHITE PINE COUNTY

White Pine Sheriff's Department Ely Police Department

1980 NEVADA LAW ENFORCEMENT EMPLOYEE DATA

AGENCY	SWORN MALE	SWORN FEMALE	CIVILIAN MALE	CIVILIAN FEMALE	TOTAL EMPLOYEES
	TIMBLE	1 1111111111111111111111111111111111111	1111111		
Boulder City Police Dept.	16 ·	0	0	4	20
Caliente Police Dept.	4	0	0	4	8
Carlin Police Dept.	- 5	0	0	0 .	5
Carson City Sheriff's Dept.	57	12	0	6	75
Churchill County Sheriff's Dept.	13	1	Q	5	19
Douglas County Sheriff's Dept.	53	7	3	18	81
Elko County Sheriff's Dept.	18	0	0	3	21
Elko Police Dept.	23	0	1	10	34
Ely Police Dept.	10	1	0	0	11
Esmeralda County Sheriff's Dept.	7	1	1	2	. 11
Eureka County Sheriff's Dept.	6	2	0	U	8
Fallon Police Dept.	14	0	1	5	20
Henderson Police Dept.	39	0	6	13	58
Humboldt County Sheriff's Dept.	9	4	. 0	3	16
Lander County Sheriff's Dept.	14	7	0	0	21
Las Vegas Metropolitan Police Dept.	883	36	59	332	1,310
Lincoln County Sheriff's Dept.	9	1	0	0	. 10
Lovelock Police Dept.	6	0	1	0	10 7
Lyon County Sheriff's Dept.	29	7	2	2	40
Mineral County Sheriff's Dept.	11	0	1	4	16
North Las Vegas Police Dept.	89	9	8	34	140
Nye County Sheriff's Dept.	34	10	2	0	46
Pershing County Sheriff's Dept.	6	0	0	6	12
Reno Police Dept.	281	12	14	67	374
Sparks Police Dept.	68	6	0	27	101
Storey County Sheriff's Dept.	8	3	1	0	12
Univ. of Nevada (Reno)	11	1	1	1	14
Washoe County Sheriff's Dept.	172	14	10	47	243
White Pine County Sheriff's Dept.	13	5	0	0	18
Wells Police Dept.	5	0	0	0	5
Winnemucca Police Dept.	14	. 0	1	3	18
Yerington Police Dept.	7	0	0	2	9
Total	1,934	139	112	598	2,783

THE NEVADA UNIFORM CRIME REPORTING PROGRAM

Introduction

The primary function of the Uniform Crime Reporting program is to provide reliable data to help define the extent of the crime problem in Nevada. This data is then used by state and local officials and the public in assessing the crime problem in the state and developing programs to combat crime.

Statistics are provided by local law enforcement agencies and compiled according to UCR guidelines. The accuracy of the program depends upon the accuracy of the reports submitted.

One of the main limitations of the program is the question of just how much crime is being reported. Many crimes go unreported by citizens because they feel the crime is of little consequence or out of fear of retaliation from perpetrators of crime who end up in the criminal justice system.

Another limitation of the program is the fact that the UCR statistics are not as complete as they could be and do not break down crimes as attempts, successful crime, or secondary crimes perpetrated during commission of a primary or Part I crime.

Despite these limitations, the collection of information for the UCR program relates the most accurate assessment available of the crime situation in Nevada.

National UCR Program

Uniform crime reporting originated in 1929 with the standardization of crime data collection set by the International Association of Chiefs of Police.

In 1930 Congress authorized the Federal Bureau of Investigation to collect and compile nationwide crime data. Since that time the FBI has acted as a clearinghouse for crime report information.

The national crime statistics collected through UCR are published annually by the FBI in its report of "Crime in the United States." Data collected from numerous law enforcement agencies provides the backbone of the information.

UCR Requirements

The Uniform Crime Report program incorporates three basic elements of statistical reporting: crime trends through reported offenses; arrest patterns; and offense characteristics.

Statistical information derived from arrest reports is presented with other UCR information and exhibits because they are of primary interest to law enforcement agencies.

Offense characteristics help describe criminal events in detail and thus are beneficial in planning crime prevention programs. This information is used to analyze crimes according to weapon used, day of the week, time of day or night, victim relationship, victim age, offender age, offender relationship, etc. The same analysis can be made using this information for any of the Part I crimes in Nevada.

The monthly data collection forms include reported offenses, supplemental information about actual offenses and characteristics of persons arrested.

Part I Offenses

The "index crimes" or Part 1 crimes used in data collection were chosen because of their seriousness and frequency of occurrence as indicators of crime in the United States.

The index or Part I crimes were established in the following categories because they are believed to be the crimes which are most likely to be reported and which occur with enough frequency to provide an adequate basis for comparison:

- Criminal homicide (murder)
- 2. Forcible rape (sexual assault)
- 3. Robbery
- 4. Aggravated assault
- 5. Burglary (breaking and entering)
- 6. Larceny-theft
- 7. Motor vehicle theft
- 8. Arson

Each of these offenses has been specifically defined for UCR purposes. The crime index offenses are all of the Part 1 offenses with the exception of manslaughter by negligence and simple assault. Part 2 offenses are all other offenses not listed as Part I.

Nevada UCR Program

The Nevada Uniform Crime Report system involves collection, classification and analysis of crime statistics provided by law enforcement agencies throughout the state on a cooperating basis.

The Nevada system is organized on parallel lines to that of the federal UCR system so that Nevada crime data can be quickly entered into the national UCR system.

Nevada law enforcement agencies monthly submit information on index crimes to the Department of Law Enforcement Assistance. The research section records the information on a master tally and makes cumulative counts.

The Uniform Crime Report system does not consider the many facets of organized crime such as extortion, loan sharking, gambling, narcotics trafficking and other activities. White collar crimes such as embezzlement, tax evasion, and consumer fraud are also not considered, as well as regulatory violations such as safety standards, building codes, etc.

UCR crimes are reported using a hierarchy rule which deletes some crimes from the reporting process and records the most serious crime even if multiple offenses are known to have been committed during the same criminal offense.

Purpose and Objectives

The Uniform Crime Report system is designed to provide a continuing look at the extent of crime in Nevada. The resulting crime analysis is used as a planning tool for local, state and national criminal justice agencies in their efforts to combat crime.

The basic objectives of the Nevada UCR program are to:

- 1. Inform the Governor, Legislature, other governmental officials and the public as to the nature of the crime problem in Nevada, its magnitude and trends.
- 2. Provide law enforcement administrators with criminal analysis for administrative and operational use.
- 3. Provide a profile of those committing criminal acts according to age, sex, whether resident or non-resident, and other social attributes in order to determine the proper focus for crime prevention and enforcement activities.
 - 4. Provide information that will aid in measuring the effectiveness of Nevada's criminal justice system.
 - 5. Provide continuing research to help improve the efficiency, effectiveness and performance of criminal justice agencies in Nevada.
 - 6. Provide the FBI with UCR guideline data to be included in the annual national crime report and analysis.

Reporting Procedure

Each agency is responsible for compiling its own crime reports and submitting them to the Nevada UCR on a cooperating basis. A UCR guide book is furnished to each agency to guarantee uniformity and to provide a guide for scoring and classifying offenses.

Each month the index or Part I offenses are reported by the cooperating law enforcement agencies. The tally of offenses is taken from the records of complaints and incidents received by law enforcement agencies from victims, witnesses, other sources, or discovered by agencies during their own investigations. Complaints determined by follow-up investigations to be unfounded are eliminated from the count.

The resulting number of offenses known to law enforcement is reported without regard to whether there has been an arrest, property recovered, local prosecutive policy or other consideration. Monthly reports on persons arrested provide a profile through information about age, sex, and race. All of the information is collected by the Department of Law Enforcement Assistance and is submitted to the FBI. Information retained by the state is used for state-wide analysis and summary of crime activities.

CRIME INDEX, CLASSIFICATION AND DEFINITIONS

Maintenance of uniform and consistent data from the many submitting agencies is obtained through standard definitions applied to state and federal UCR system reports.

The basic definitions are:

Part I Offenses

- la. Murder The willful or non-negligent killing of a human being
- 1b. Manslaughter The killing of a human being by the act, procurement or culpable negligence of another
- 2. Rape (sexual assault) The carnal knowledge of a person forcibly and against their will
- 3. Robbery The felonious and forcible taking of the property of another against his will by violence or putting him in fear
- 4. Aggravated assault An attempt or offer with unlawful force or violence to do physical injury to another
- 5. Burglary An unlawful entry or attempted forcible entry of any structure to commit a felony or larceny
- 6. Larceny-theft The unlawful taking of the property of another with intent to permanently deprive him of ownership
- 7. Arson The unlawful burning of the property of another
- 8. Motor vehicle theft The larceny or attempted larceny of a motor vehicle

Part 2 Offenses**

10.	Other assaults	21.	Offenses against family, children
11.	Forgery and counterfeiting	22.	Driving under the influence
12.	Fraud, worthless checks	23.	Liquor laws
13.	Embezzlement	24.	Civil protective custody
14.	Stolen property	25.	Disorderly conduct
15.	Vandalism	26.	Vagrancy
16.	Weapons, carrying, possession, etc.	27.	All other offenses, state, local
17.	Prostitution, vice	28.	Suspicion (not in Nevada)
18.	Sex offenses	29.	Curfew, loitering (juveniles)
19.	Narcotics, sale, possession, etc.	30.	Runaway (juveniles)
20.	Gambling		

^{**} See Appendix for definitions of Part 2 offenses

CRIME FACTORS

There are many factors which can affect the type and volume of criminal activity in a given area. These factors result in crime trends varying from place to place, though they may be in a common geographic area.

Influences on crime activity include:

Density and size of the community population and the metropolitan area of which it is a part.

Composition of the population, specifically by age, sex and race.

Economic status and mores of the population.

Relative stability of the population including commuters, seasonal workers and transients.

Climate, including seasonal weather conditions.

Educational, recreational and religious characteristics.

Effective strength of law enforcement agencies.

Standards governing appointments to the police force.

Attitudes and policies of the courts and prosecuting officials.

Relationships and attitudes of law enforcement and the community.

The administrative and investigative emphasis of law enforcement agencies, including the degree of adherence to crime reporting standards.

Citizen/community attitudes.

Organization and cooperation of adjoining and overlapping police jurisdictions.

The current methods of gathering and reporting offense and arrest data are influenced by many variables and thus provide a less than complete picture of criminality in society. Despite these shortcomings, there is no system currently available that more adequately provides the desired information.

Crime is reported to police by victims, witnesses, citizens who suspect criminal activity and by police. An increase in the crime index may mean that there are more offenses known to the police this year than last, and does not mean that the police are not doing their job well. It does indicate specific areas of concern for activities aimed at prevention, deterrence, increased law enforcement, prosecution, courts, corrections, probation, parole and legislative activity.

Government is responsible for providing the laws and means for implementing programs aimed at reducing crime. Government is part of society and therefore each person in society is responsible for acting in his own way to reduce crime.

POPULATION FACTORS

Although population cannot be considered a cause of crime, a higher incidence of crime occurs in heavily populated areas than in regions with sparse population. This may be due to the fact that a large population yields a high potential for victims, that a large population contains more criminals and potential criminals than those with smaller populations, or because people residing in urban communities report crimes more readily than those in rural areas.

Because it is a tourist mecca, Nevada's population can vary from the current population of 799,184* to millions on holidays and weekends. Nevada attracts approximately 35 million visitors each year. With new expansions in mining ventures, tourism and most recently, MX activities, Nevada will continue to grow.

	Population*	
County	1980	<u>1970</u>
Carson City	32,022	15,468
Churchill	13,917	10,513
Clark	461,816	273,288
Douglas	19,421	6,882
Elko	17,269	13,958
Esmeralda	777	629
Eureka	1,198	948
Humboldt	9,434	6,375
Lander	4,082	2,666
Lincoln	3,732	2,557
Lyon	13,594	8,221
Mineral	6,217	7,051
Nye	9,048	5,599
Pershing	3,408	2,670
Storey	1,459	695
Washoe	193,623	121,068
White Pine	8,167	10,150
Total	799,184	488,738

^{*}Bureau of Census, March, 1981, and Neyada State Planning Coordinator's Office

1980 POPULATION AND DISTRIBUTION BY AGE AND SEX*

Age	Male	<u>Female</u>	Total	% Male	% Female	<u>Total</u>
0-4	37,960	36,577	74,538	4.76	4.58	9.34
5-9	32,531	31,369	63,900	4.08	3.93	8.01
10-14	31,235	30,235	61,470	3.91	3.79	7.70
15-19	36,117	34,570	70,687	4.53	4.33	8.86
20-24	41,889	40,666	82,556	5.25	5.10	10.35
25-29	38,498	37,461	75,959	4.82	4.69	9.52
30-34	32,992	32,964	65,955	4.13	4.13	8.27
35-39	27,447	27,013	54,461	3.44	3.39	6.83
40-44	22,877	21,796	44,673	2.87	2.73	5.60
45-49	19,851	19,050	38,901	2.49	2.39	4.88
50-54	18,648	18,290	36,937	2.34	2.29	4.63
55-59	17,340	17,778	35,118	2.17	2.23	4.40
60-64	14,940	15,477	30,418	1.87	1.94	3.81
65-69	11,949	12,967	24,916	1.50	1.63	3.12
70-74	8,153	9,522	17,676	1.02	1.19	2.22
75-Up	7,733	12,001	19,734	0.97	1.50	2.47
Total	400,163	397,736	797,899	50.15	49.85	100.00

GEOGRAPHY AND ENVIRONMENT

Nevada covers 110,540 square miles, making it the seventh largest state in the nation. Approximately 86% of this area is owned and administered by the federal government. Nevada is bordered by Oregon, Idaho, Arizona, Utah, and California.

The climate is semi-arid with an average annual precipitation of approximately nine inches. Temperatures vary from extremely hot to mountain coolness depending on the location.

^{*}Nevada State Planning Coordinator's Office - November, 1980

1980 NEVADA CRIME SUMMARY

INDEX OFFENSES	A total of 69,989 index crimes were reported to law
	enforcement during 1980, representing a 14% increase over
	1979 index crimes. The crime rate was established at
	8,757 Part I offenses for every 100,000 people. This
	represented an increase of 3% over 1979.

VIOLENT CRIMES

Violent crimes increased 24% over 1979 figures, with
7,231 crimes reported. Firearms accounted for over 2,700
(38%) offenses used in a violent crime.

PROPERTY CRIMES There were 62,758 property crimes reported in 1980, an increase of 13% over 1979 figures.

MURDER There was a 31% increase in murders, with 158 offenses in 1980.

FORCIBLE RAPE There were 534 rapes occurring in 1980, representing an increase of 28% over 1979.

ROBBERY

BURGLARY

LARCENY-THEFT

Three thousand six hundred and seventy-one robberies were reported in 1980, an increase of 28% over 1979. Robbery accounted for a property loss of \$3,755,524.00.

AGGRAVATED ASSAULT
Aggravated assaults increased 17%, with 2,868 incidents.
Eight hundred and sixty-seven of the offenses occurred with the use of "other dangerous weapons."

Twenty-three thousand and sixteen burglaries were reported in 1980, representing an increase of 17% over 1979 figures. Residential burglaries accounted for 77% of all burglaries reported. Of those, 43% were committed at night.

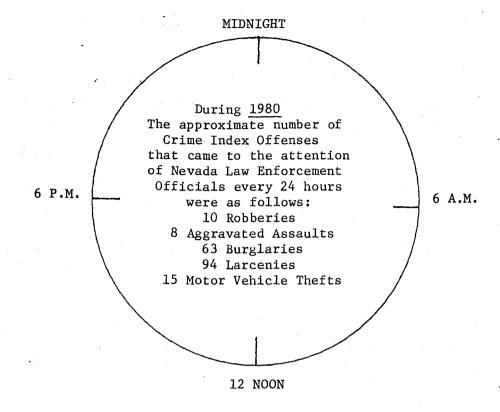
There were 34,369 larcenies reported in 1980, an increase of 11% over 1979 reports. More than 49% of the total index offenses were in this category.

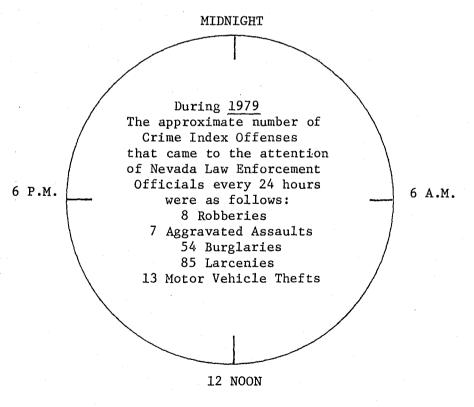
MOTOR VEHICLE THEFT

Auto thefts increased 9% with 5,373 actual offenses being reported in 1980. Losses accounted for \$15,316,645.00.

ARSON Seven hundred and thirty-nine offenses were reported with a property loss value of \$10,936,803.00.

NEVADA CRIME CLOCKS





NOTE: In 1980, one murder occurred every 2 $\frac{1}{2}$ days; 1 rape every 16 $\frac{1}{2}$ hours. In 1979, one murder occurred every 3 days; 1 rape every 21 hours.

-12-

NEVADA CRIME TRENDS 1976-1980

	Number		· ·		
Index Offenses Year	of Ofienses	Percent Change	Rate Per 100,000	Percent Change	Percent Cleared
That pricings tell	Offenses	Change	100,000	Ghange	Oreared
Murder 1976	71	- 9.0	11.6	-12.1	62.0
1977	95	+33.8	15.0	+29.3	80.0
1978	100	+ 5.3	14.8	- 1.3	76.0
1979	121	+21.0	16.8	+13.5	61.0
1980	158	+31.0	15.1	-10.1	60.0
Forcible Rape 1976	285	+ 4.1	46.5	+ .2	47.4
1977	310	+ 8.8	48.9	+ 5.2	45.2
1978	354	+14.2	52.2	+ 6.7	50.3
1979	417	+17.5	57 . 6	+10.3	53.1
1980	534	+28.0	66.8	+16.0	39.3
Robbery 1976	1,794	+ .2	292.3	- 3.4	22.4
1977	2,043	+13.9	322.5	+10.1	26.5
1978	2,364	+15.7	348.8	+ 8.2	23.7
1979	2,856	+20.8	395.5	+13.4	18.0
1980	3,671	+28.5	459.3	+16.1	13.7
1076	2 020	102.1	221.2	+86.1	E / 7
Aggravated Assault 1976 1977	2,030	+93.1	331.3		54.7
1977	2,215	+ 9.1	349.7	+ 5.6	61.0
	2,303	+ 4.0	339.8	+ 2.8	58.8
1979	2,456	+ 6.6	339.9	. ++0-	57 . 7
1980	2,868	+16.8	358.9	+ 5.6	48.8
Burglary 1976	14,510	+ .4	2,368.3	- 3.2	12.1
1977	15,468	+ 6.7	2,442.1	+ 3.1	13.3
1978	17,384	+12.4	2,564.8	+ 5.0	10.7
1979	19,692	+13.2	2,726.1	+ 6.3	6.7
1980	23,016	+16.9	2,879.9	+ 5.6	8.8
Larceny+Theft 1976	28,444	+ 7.4	4,642.7	+ 3.4	20.1
1977	26,369	- 7.4 - 7.3	4,163.1	-10.3	23.5
1977			4,103.1		23.3 21.9
	27,693	+ 5.2		- 1.9	
1979	31,078	+12.2	4,302.8	+ 5.3	21.0
1980	34,369	+10.6	4,300.5	05	19.8
Motor Vehicle 1976	3,058	+ 1.9	499.3	- 1.8	18.5
Theft 1977	3,526	+15.3	556.7	+11.5	20.5
1978	3,947	+11.9	582.3	+ 6.5	18.8
1979	4,916	+24.5	680.5	+16.9	16.8
1980	5,373	+ 9.3	672.3	- 1.2	13.7

NEVADA CRIME TRENDS 1976-1980 (CONTINUED)

		Number	_		***	
	_	of	Percent	Rate Per	Percent	Percent
Index Offenses	Year	Offenses	Change	100,000	Change	Cleared
Wielen Oring	1076	/ 100	100.0	(00.0	106.1	10.5
Violent Crime	1976	4,180	+30.9	682.3	+26.1	40.5
	1977	4,663	+11.6	736.2	+ 7.9	45.2
	1978	5,121	+ 9.8	755.5	+ 2.6	42.2
	1979	5,850	+14.2	809.7	+ 7.2	38.0
	1980	7,231	+23.6	904.8	+11.7	30.5
Property Crime	1976	46,012	+ 4.7	7,510.1	+ .9	17.5
	1977	45,363	- 1.4	7,161.9	- 4.6	19.8
	1978	49,024	+ 8.1	7,232.8	+ 1.0	17.7
2000	1979	55,686	+13.6	6,790.1	- 6.1	16.1
	1980	62,758	+12.7	7,852.8	+15.6	15.2
Total for Nevada	1976	50,192	+ 6.5	8,192.4	+ 2.6	19.4
10001 101 1101000	1977	50,026	3	7,898.0	- 3.6	22.1
	1978	54,145	+ 8.2	7,988.3	+ 1.1	20.0
	1979	61,536	+13.6	8,519.1	+ 6.6	18.2
	1980	69,989	+13.7	8,757.5	+ 2.8	16.8

PART I OFFENSES BY COUNTY

COUNTY	1976	1977	1978	1979	1980
CARSON					
MURDER RAPE ROBBERY AGGRAVATED ASSAULT BURGLARY LARCENY MOTOR VEHICLE THEFT	4 13 21 91 318 801 72	1 8 9 205 304 816 95	2 3 20 156 380 786 88	0 7 24 157 393 760 108	1 8 49 108 544 1,009
TOTAL	1,320	1,438	1,435	1,456	1,851
CHURCHILL					
MURDER RAPE ROBBERY AGGRAVATED ASSAULT BURGLARY LARCENY MOTOR VEHICLE THEFT	2 1 3 9 74 284 18	0 0 1 8 54 227 22	1 5 8 94 390 23	3 1 3 10 81 299 23	2 2 4 29 79 372 32
TOTAL	391	312	522	420	520
CLARK MURDER RAPE ROBBERY AGGRAVATED ASSAULT BURGLARY LARCENY	46 203 1,442 1,513 10,448 18,759	73 230 1,612 1,510 11,093 16,747	65 249 1,731 1,553 12,017	89 269 2,110 1,609 13,405 18,982	108 353 2,914 1,932 16,680 21,776
MOTOR VEHICLE THEFT	2,187	2,422	16,417 2,615	3,265	3,804
TOTAL	34,598	33,687	34,647	39,729	47,567
DOUGLAS				,	-
MURDER RAPE ROBBERY AGGRAVATED ASSAULT BURGLARY LARCENY MOTOR VEHICLE THEFT	1 6 28 39 254 719 88	1 8 25 79 365 662 76	0 6 27 55 309 686 84	1 8 32 47 304 764 88	2 7 38 29 328 730 92
TOTAL	1,135	1,216	1,167	1,244	1,226

PART I OFFENSES BY COUNTY

COUNTY	1976	1977	1978	1979	1980
ELKO					
MURDER	2 6	1	0 1	3 l 1	3 3
RAPE ROBBERY	8	9	10	25	15
AGGRAVATED ASSAULT	31	45	65	70	72
BURGLARY	109	96	130	217	227
LARCENY MOTOR VEHICLE THEFT	311	269	233 49	272 44	301 56
MOTOR VEHICLE THEFT	21	· 34	49	44 1	36
TOTAL	488	457	488	632	676
ESMERALDA					
MURDER	N/A	N/A	N/A	N/A	0
RAPE	N/A	N/A	N/A	N/A	0
ROBBERY	N/A	N/A	N/A	N/A	0
AGGRAVATED ASSAULT BURGLARY	N/A N/A	N/A N/A	N/A N/A	N/A N/A	7 13
LARCENY	N/A N/A	N/A N/A	N/A N/A	N/A N/A	13
MOTOR VEHICLE THEFT	N/A	N/A	N/A	N/A	4
TOTAL	N/A	N/A	N/A	N/A	37
TOTAL	IV/ AL	N/A	11/21	14/11	
EUREKA			·		
MURDER	0	0	0	0	0
RAPE	1	1	0	0	0
ROBBERY AGGRAVATED ASSAULT	1 0	2 8	0	0 8	0 8
BURGLARY	2	11	4	2	2
LARCENY	- 11	39	33	- 33	54
MOTOR VEHICLE THEFT	2	3	4	6	7
TOTAL	17	64	42	49	71
HUMBOLDT					
MURDER	1	0	4	1	1
RAPE	ō	Ö	4	. 0	1
ROBBERY	1	3	8	9	8
AGGRAVATED ASSAULT	6	7	16 96	18 105	22 92
BURGLARY LARCENY	58 127	70 145	222	237	284
MOTOR VEHICLE THEFT	11	9	42	34	42
TOTAL	204	234	392	404	450

PART I OFFENSES BY COUNTY

COUNTY	1976	1977	1978	1979	1980
LANDER					
MURDER RAPE ROBBERY AGGRAVATED ASSAULT BURGLARY LARCENY MOTOR VEHICLE THEFT	0 0 2 1 31 42 14	0 1 0 3 51 49 23	0 1 4 4 27 37 10	1 0 1 6 19 39	1 0 3 0 24 43 10
TOTAL	90	127	83	81	81
LINCOLN					
MURDER RAPE ROBBERY AGGRAVATED ASSAUL'I BURGLARY LARCENY MOTOR VEHICLE THEFT	0 1 8 5 27 31 2	1 0 1 8 28 32 5	1 0 0 11 22 50 6	1 1 3 15 21 31 7	0 3 0 18 24 66 8
TOTAL	74	75	90	79	119
LYON					
MURDER RAPE ROBBERY AGGRAVATED ASSAULT BURGLARY LARCENY MOTOR VEHICLE THEFT	0 0 5 20 75 143 2	1 0 1 9 63 130 4	1 1 2 16 78 148 11	0 0 2 59 107 234 22	2 4 4 37 272 212 29
TOTAL	245	208	257	424	460
MINERAL	.				
MURDER RAPE ROBBERY AGGRAVATED ASSAULT BURGLARY LARCENY MOTOR VEHICLE THEFT	0 2 3 11 69 110 5	0 2 3 22 58 105 10	0 2 0 30 51 68 10	0 2 7 34 64 76 20	1 3 4 49 66 81 17
TOTAL	200	200	161	203	222

PART I OFFENSES BY COUNTY

COUNTY	1976	197	7 19	70	
NYE		1,	, 19	78 19	79 1980
MURDER RAPE ROBBERY AGGRAVATED ASSAULT BURGLARY LARCENY MOTOR VEHICLE THEFT	0 2 6 13 77 37 8	3	} } } §	90 10	1 05
TOTAL	143	175	22	0 . 27	
PERSHING				21	3 240
MURDER RAPE ROBBERY AGGRAVATED ASSAULT BURGLARY LARCENY MOTOR VEHICLE THEFT	1 1 6 33 54 90 15	0 1 3 32 40 92 18		0 (2 2 13 5 33 77	3 41 95
TOTAL	200	186	125		1
STOREY MURDER RAPE ROBBERY AGGRAVATED ASSAULT BURGLARY LARCENY MOTOR VEHICLE THEFT	1 4 0 4 14 22 3	0 0 0 5 5 16 2	Q 0 0 3 2 4 1	0 0 0 3 8 6 3	180 1 1 2 4 27 20 8
MACHOE	48	28	10	20	63
WASHOE MURDER RAPE ROBBERY AGGRAVATED ASSAULT BURGLARY LARCENY MOTOR VEHICLE THEFT	16 45 265 248 2,831 6,723 600	14 55 364 242 3,094 6,771 775	23 85 548 325 3,975 8,297 979	20 125 636 358 4,766 8,974 1,242	25 146 627 475 4,598 9,097 1,096
TOTAL	10,728	11,315	14,232	16,121	16,064

PART I OFFENSES BY COUNTY

COUNTY	1976	1977	1978	1979	1980
WHITE PINE			·		
MURDER	0	1	1	2	0
RAPE	0	0	0	0 (0
ROBBERY	2	3	3 (0 (2
AGGRAVATED ASSAULT	2	15	4	14	31
BURGLARY	69	61	103	68	96
LARCENY	228	204	153	185	228
MOTOR VEHICLE THEFT	9	15	10	7	25
TOTAL	310	299	274	276	382

MURDER

There were 158 offenses reported which represents .2% of the total crime index; 60% were cleared and 120 persons were arrested.

MURDER VICTIMS/OFFENDERS BY AGE, SEX AND RACE

Age	Victims	Offenders
Under 1	1	()
1-5	4	O
6-10	0	0
11-14	2	1
15-19	10	17
20-24	28	21
25-29	26	17
30-34	22	17
35-39	11	11
40-44	8	10
45-49	7	2
50-54	10	2
55-59	5	0
60-64	10	3
65-69	- 5	ő
70-74	3	Ĭ
75 & Over	2	ō
Unknown	4	52
Total	158	154
Total	130	
Male	99	95
Female	57	21
Unknown	2	38
Total	158	154
	110	70
White	119	79
Black	33	23
Indian	2	2
Asian	0	0
Hispanic	2	12
Unknown or Other	2	38
Total	158	154

RELATIONSHIP

WEAPONS USED

Boyfriend, girlfriend	7	Handguns	66
Child, parent	4	Shotguns	9
Spouse	9	Rifles	8
Other family	9	Other firearms	0
Stranger	22	Kni.fe	22
Other, unknown	60	Blunt instrument	4
Acquaintance	47	Hands, fists, feet	4
•		Strangulation	11
		Other	8
		Unknown	5
		Auto	1

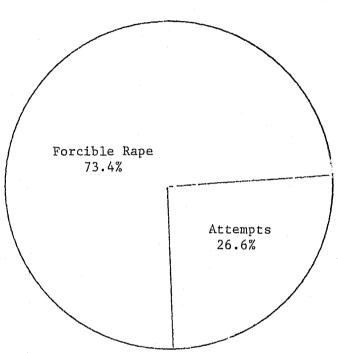
FORCIBLE RAPE

NOTE: Although Nevada uses the term "sexual assault," the term "rape" is used here.

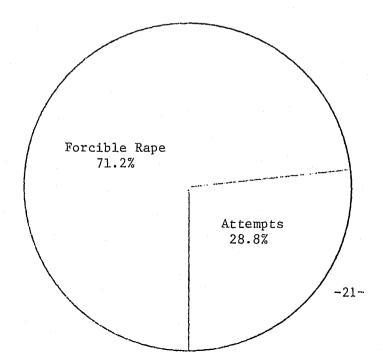
There were 534 offenses reported which represents .8% of the total crime index; 39% were cleared and 243 persons were arrested.

Rape differs from other violent crimes in that the victim, in many instances, is hesitant in reporting the offense to the police. The rigor of court procedure, embarrassment and fear of accompanying stigma have a deterrent effect on the victim's willingness to make the crime known to police.

1980 - 534 Reported Offenses



1979 - 417 Reported Offenses



ARREST BY AGE

Age	1980	1979
Under 10 11-12 13-14 15 16 17 18 19 20 21 22 23 24 25-29 30-34 35-39 40-44 45-49 50-54 55-59 60-64 65 & Over	0 0 5 3 4 4 11 10 7 20 12 8 16 44 34 30 13 11 4 2	1 0 4 2 8 11 6 5 11 12 14 6 10 30 40 13 10 5 5 2 3 0
Total	243	198

ROBBERY

There were 3,671 robbery offenses reported which represents 5% of the total crime index; 14% were cleared and 1,231 persons were arrested.

Additional information is obtained by participating agencies providing classification breakdowns and value of property stolen.

		Number of	Percent		T
Classification	Year	Offenses	,	Value Stolen	Average Stolen
Classification	rear	Orrenses	Change	varue storen	Average Storen
	1000	3 340	.05 5	600 200	0 500
Highway	1980	1,146	+25.5	\$ 680,380	\$ 593
	1979	913		\$ 341,030	\$ 373
Commercial	1980	653	+30.3	\$ 986,322	\$1,510
	1979	501		\$ 733,681	\$1,464
	•				
Gas Station	1980	205	+54.1	\$ 87,407	\$ 426
	1979	133		\$ 34,903	\$ 262
Chain Store	1980	420	+24.2	\$ 133,151	\$ 317
	1979	338		\$ 154,935	\$ 458
Residence	1980	501	+33.2	\$1,189,125	\$2,373
	1979	376		\$ 651,048	\$1,731
Bank	1980	84	+44.8	\$ 152,359	\$1,813
	1979	58		\$ 146,102	\$2,519
					f
Miscellaneous	1980	662	+23.2	\$ 526,780	\$ 795
	1979	537		\$ 514,443	\$ 957
				Y 22 23 113	
Total	1980	3,671	+28.5	\$3,755,524	\$1,023
~ 0	1979	2,856	1.20.0	\$2,576,142	\$ 902
	1 17/7	4,000		92,370,142	JU2

19	79	
Weapon Used	Number of Offenses	%
Firearm	1,426	49.9%
Knife of Cutting Instrument	344	12.0%
Strong Arm	970	33.9%
Other Dangerous Weapon	116	4.2%
Total	2,856	100.0%

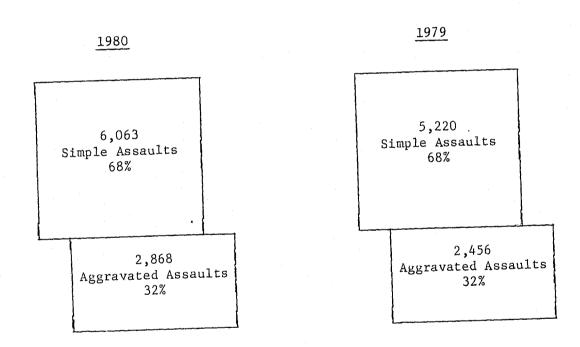
. 19	80	
Manuar Hand	Number of	
Weapon Used	Offenses	<u> </u>
Firearm	1,952	53.1%
Knife or Cutting Instrument	421	11.4%
Strong Arm	1,150	31.3%
Other Dangerous Weapon	148	4.2%
Total	3,671	100.0%

AGGRAVATED ASSAULT

There were 2,868 offenses reported which represents 4% of the total crime index; 50% were cleared and 1,019 persons were arrested.

For further analysis, this offense is divided into five categories: firearms; knife or cutting instrument; strong-arm (hands, fists, feet, etc.); and other dangerous weapons. Other assaults which are not aggravated are classified as simple assaults. Any assault which does not result in serious injury to the victim is classified in the latter category.

		Classi	fications		matal l
	Firearms	Knife	Strong-Arm	Other	Total
1000 Damont	25.8%	18.5%	25.4%	30.3%	100%
1980 Percent		17.3%	26.2%	31.5%	100%
1979 Percent	25.0%	1/03/0		<u></u>	



BURGLARY

In 1980, there were 23,016 burglaries reported which represents 33% of the total crime index; 9% were cleared and 2,682 persons were arrested.

Burglary is generally a crime of stealth and opportunity. In 1980, 62% of the burglaries involved forcible entry, 32% were unlawful entries, and 6% were found to be attempted forcible entries. Economically, the offense of burglary represents a loss of \$30,986,625. The average dollar loss per burglary was \$1,346.

						
		Number of	Percent	Percent	Total	Average
Classification	Year	Offenses	Distribution	Change	Stolen	Stolen
Residence						
Night	1980 1979	7,609 6,112	33 31	+24.49	\$11,766,508 \$ 6,801,403	\$1,546 \$1,112
Day	1980 1979	5,937 4,864	26 25	+22.06	\$ 7,343,376 \$ 4,075,273	\$1,236 \$ 837
Unknown	1980 1979	4,175 3,511	18 18	+18.91	\$ 6,574,126 \$ 4,121,044	\$1,574 \$1,173
Total Residence	1980 1979	17,721 14,487	77 74	+22.32	\$25,684,010 \$14,997,720	\$1,449 \$1,035
Non-Residence						
Night	1980 1979	2,971 2,787	, 13 , 14	+ 6.60	\$ 2,253,114 \$ 1,760,396	\$ 758 \$ 631
Day	1980 1979	862 1,114	4 6	-22.62	\$ 848,913 \$ 656,881	\$ 984 \$ 589
Unknown	1980 1979	1,462 1,304	6 6	+12.11	\$ 2,200,588 \$ 1,217,600	\$1,505 \$ 933
Total Non-Residence	1980	5,295	23	+ 1.72	\$ 5,302,615	\$1,001
•	1979	5,205	26		\$ 3,634,877	\$ 698
Grand Total	1980	23,016	100	+16.87	\$30,986,625	\$1,346
1	1979	19,692	100		\$18,632,597	\$ 946

NUMBER OF BURGLARIES BY TYPE OF ENTRY

	1980	<u>%</u>	1979	<u>%</u>
Forcible Entry	14,377	62%	12,114	61%
Unlawful Entry	7,351	32%	6,450	32%
Attempted Entry	1,288	6%	1,128	6%
Total	23,016	100%	19,692	100%

LARCENY-THEFT

There were 34,369 offenses reported which represents 49% of the total crime index; 20% were cleared and 7,006 persons were arrested.

	,	Number of	Percent	}
Nature of Larceny	Year	Offenses	Change	Total Value
Pocket Picking	1980	634	+81%	\$ 254,812
	1979	350	ĺ	\$ 354,785
Purse Snatching	1980	634	+32%	\$ 201,490
·	1979	480	(\$ 122,426
Shoplifting	1980	5,451	+ 9%	\$ 839,515
	1979	5,017	(\$ 590,196
From Motor Vehicles	1980	5,823	+ 8%	\$ 3,719,249
	1979	5,380		\$ 2,606,929
Motor Vehicle Parts	1980	5,153	+11%	\$ 1,272,883
<u>·</u>	1979	4,646	{	\$ 851,448
Bicycles	1980	2,947	+ 6%	\$ 510,172
	1979	2,790		\$ 437,540
From Buildings	1980	8,233	+ 7%	\$ 7,323,601
<u>.</u>	1979	7,659		\$ 5,547,848
From Coin-Operated	1980	206	-20%	\$ 48,591
Machines	1979	258		\$ 36,879
All Others	1980	5,288	+17%	\$ 6,184,723
	1979	4,498	{	\$ 3,125,445
Total	1980	34,369	+11%	\$20,355,036
İ	1979	31,078	[\$13,673,496

1980

Amount/Value	Number/% of Offenses	Total Value/%
Over \$200.00 \$50.00 to \$200.00 Under \$50.00	13,817 (40%) 9,452 (28%) 11,100 (32%)	\$19,150,878 (94%) \$ 1,047,680 (5%) \$ 156,478 (1%)
Total	34,369 (100%)	\$20,355,036 (100%)

1979

Amount/Value	Number/% of Offenses	Total Value/%
Over \$200.00 \$50.00 to \$200.00 Under \$50.00	11,509 (37%) 9,189 (30%) 10,380 (33%)	\$12,531,701 (92%) \$ 991,322 (7%) \$ 150,973 (1%)
Total	31 078 (100%)	\$13,673,496 (100%)

MOTOR VEHICLE THEFT

There were 5,373 offenses reported which represents 8% of the total crime index; 14% were cleared and 701 persons were arrested. Motor vehicle losses during 1980 were valued at \$15,316,645.00.

Autos accounted for 64% of the thefts, while trucks and buses accounted for 19% and 17% for other vehicles (motorcycles, snowmobiles, mopeds, etc.).

Excluded from this category are aircraft, farm and construction equipment and motorboats.

Motor Vehicles Recovered in 1980	Motor Vehicles Recovered in 1979
Stolen locally and recovered locally - 3,024	Stolen locally and recovered locally - 2,706
Stolen locally and recovered by other jurisdications - 1,142	Stolen locally and recovered by other jurisdictions - 1,027
Total locally stolen vehicles recovered - 4,166	Total locally stolen vehicles recovered - 3,733
Stolen out-of-town and recovered locally - 1,013	Stolen out-of-town and recovered locally - 979

ARREST DATA

Age	<u>1980</u>	1979
Under 10	2	3
11-12	4	6
13-14	58	71
15	64	76
16	75	73
17	64	69
18	58	55
19	48	45
20	44	21
21	45	19
22	24	30
23	21	24
24	22	81
25-29	83	54
30-34	40	30
35-39	28	15
40-44	10	11
45-49	4	7
50-54	4	4
55-59	3	1
60-64	0	0
Over 65	0	0
Total	701	632

ARSON

Arson was reclassified as a Part I crime in 1978. The first year for compilation of figures on arson incidents in Nevada was 1979 when 285 known arson incidents were reported by Nevada law enforcement agencies. In 1980, 739 offenses were reported.

Arson is a difficult crime to determine; therefore, many incidents are not reported as arson. Further, many jurisdictions are unable to determine cause of fire and, as a result, many incidents which are probable arson are not reported.

Property Classification	Number of	Offenses	Propert	y Damage
	1979	1980	1979	1980
Single Occupancy Residential	50	126	\$ 501,020	\$ 1,644,975
Other Residential	30	112	\$ 260,615	\$ 1,111,052
Storage	10	19	\$ 177,075	\$ 287,100
Industrial	1	5	\$ -0-	\$ 31,000
Other Commercial	25	69	\$ 238,875	\$ 6,296,621
Community/Public	16	29	\$ 100,970	\$ 53,665
All Other Structures	7	25	\$ 774,200	\$ 675,000
Sub-total	139	385	\$2,052,755	\$10,099,413
Motor Vehicles	99	219	\$ 233,170	\$ 565,952
Other Mobile Property	20	42	\$ 119,130	\$ 256,925
Sub-total	119	261	\$ 352,300	\$ 822,877
Other	27	93	\$ 1,300	\$ 14,513
Sub-total	27	93	\$ 1,300	\$ 14,513
Grand Total	285	739	\$2,406,355	\$10,936,803

The F.B.I. reported in 1979 that 39,377 arson offenses were committed nationwide with an average loss of \$7,465.00.

VALUE OF PROPERTY STOLEN WITH REFERENCE TO TYPE OF OFFENSE

	Number of	Offenses	Amo	unt
	1979	1980	1979	1980
Murder	121	158	\$ 1,000	\$ 3 , 775
Forcible Rape	417	534	\$ 21,414	\$ 31,381
Robbery				
Highway	913	1,146	\$ 341,030	\$ 680,380
Commercial House	501	653	\$ 733,681	\$ 986,322
Service Station	133	205	\$ 34,903	\$ 87,407
Chain Store	338	420	\$ 154,935	\$ 133,151
Residence	376	501	\$ 651,048	\$ 1,189,125
Bank	58	84	\$ 146,102	\$ 152,359
Miscellaneous	537	662	\$ 514,443	\$ 526,780
Total Robbery	2,856	3,671	\$ 2,576,142	\$ 3,755,524
Burglary				
Residence				
Night	6,112	7,609	\$ 6,801,403	\$11,766,508
Day	4,864	5,937	\$ 4,075,273	\$ 7,343,376
Unknown	3,511	4,175	\$ 4,121,044	\$ 6,574,126
Non-Residence	,	.,	7 1,121,041	γ 0,574,120
Night	2,787	2,971	\$ 1,760,396	\$ 2,253,114
Day	1,114	862	\$ 656,881	\$ 848,913
Unknown	1,304	1,462	\$ 1,217,600	\$ 2,200,588
Total Burglary	19,692	23,016	\$18,632,597	\$30,986,625
Larceny-Theft			.	
\$200 and over	11,509	13,817	\$12,531,701	\$19,150,878
\$50 to \$200	9,189	9,452	\$ 991,322	\$ 1,047,680
Under \$50	10,380	11,100	\$ 150,473	\$ 156,478
Total Larceny	31,078	34,369	\$13,673,496	\$20,355,036
Nature of Larcenies	•	•	, , , , , , , , , , , , , , , , , , , ,	, 12, 000 j 00
Pick-Pocket	050			
	350	634	\$ 354,785	\$ 254,812
Purse Snatching	480	634	\$ 122,426	\$ 201,490
Shoplifting	5,017	5,451	\$ 590,196	\$ 839,515
From Motor Vehicles	5,380	5,823	\$ 2,606,929	\$ 3,719,249
Motor Vehicle Parts and Acces	4,646	5,153	\$ 851,448	\$ 1,272,883
Bicycles	2,790	2,947	\$ 437,540	\$ 510,172
From Buildings	7,659	8,233	\$ 5,547,848	\$ 7,323,601
From Coin Operated Machines	258	206	\$ 36 , 879	\$ 48,591
All Other	4,498	5,288	\$ 3,125,445	\$ 6,184,723
Motor Vehicle Theft	4,916	5,373	\$14,074,904	\$15,316,645
Arson	285	739	\$ 2,406,355	\$10,936,803

COMPARISON OF PROPERTY STOLEN/RECOVERED

Type of Property	1979	1980	<u>%</u>
Jewelry & Precious	STOLEN - \$11,729,919	STOLEN - \$20,795,046	+ 77%
Metals	RECOVERED - \$ 439,256	RECOVERED - \$ 689,013	+ 57%
Locally Stolen Motor	STOLEN - \$13,700,015	STOLEN - \$14,948,280	+ 9%
Vehicles	RECOVERED - \$10,302,671	RECOVERED - \$11,461,323	+ 11%
Miscellaneous	STOLEN - \$ 7,987,086	STOLEN - \$12,620,319	+ 58%
	RECOVERED - \$ 757,077	RECOVERED - \$ 1,152,836	+ 52%
Currency, Notes, Etc.	STOLEN - \$ 6,840,073	STOLEN - \$ 9,182,410	+ 34%
	RECOVERED - \$ 273,685	RECOVERED - \$ 364,859	+ 33%
Televisions, Radios,	STOLEN - \$ 4,087,026	STOLEN - \$ 5,795,557	+ 42%
Etc.	RECOVERED - \$ 129,625	RECOVERED - \$ 166,765	+ 29%
Household Goods	STOLEN - \$ 1,314,307	STOLEN - \$ 2,750,702	+109%
	RECOVERED - \$ 39,432	RECOVERED - \$ 65,989	+ 67%
Clothing and Furs	STOLEN - \$ 2,145,600	STOLEN - \$ 2,554,320	+ 19%
	RECOVERED - \$ 87,359	RECOVERED - \$ 104,345	+ 19%
Firearms	STOLEN - \$ 617,346	STOLEN - \$ 1,060,500	+ 72%
	RECOVERED - \$ 50,772	RECOVERED - \$ 84,631	+ 67%
Office Equipment	STOLEN - \$ 304,999	STOLEN - \$ 416,079	+ 36%
	RECOVERED - \$ 46,609	RECOVERED - \$ 18,298	- 60%
Consumable Goods	STOLEN - \$ 215,104	STOLEN - \$ 226,388	+ 5%
	RECOVERED - \$ 19,705	RECOVERED - \$ 31,439	+ 59%
Livestock	STOLEN - \$ 38,076	STOLEN - \$ 99,385	+161%
	RECOVERED - \$ 6,465	RECOVERED - \$ 20,509	+217%
Total	STOLEN - \$48,979,553	STOLEN - \$70,448,986	+ 44%
	RECOVERED - \$12,151,888	RECOVERED - \$14,160,007	+ 16%

LAW ENFORCEMENT OFFICERS ASSAULTED

The Uniform Crime Reporting Program provides additional information that is collected on officers assaulted and officers killed. Three officers were killed in 1979 and none were killed in 1980.

During 1980, 236 assaults on officers were reported.

	 						
			Weapo	n/Metho	d of Assa	ult	
Type of Activity	Number assaulted	Percent Distri- bution	Firearm	Knife	Other Danger- ous	Hands, Fists, Feet	Total
r) po or morried	abbaareea	Button	111001111	- COLLEGE	псаронь	1000	10241
Responding to "Disturbance Call"	62	26.2%	9	2	7	44	62
Burglaries in progress or pursuing burglary suspects	1	.5%	0	_ 0	0	1	1
Robberies in progress or pursuing robbery suspects	4	1.7%	3	U	1	0	_4
Attempting other arrests	37	15.6%	3	4	2	28	37
Civil disorder	5	2.1%	0 .	0	2	3	5.
Handling, transporting, custody of prisoners	65	27.6%	0	0	9	56	65
Investigating suspicious persons or circumstances	20	8.5%	1	0	4	15	20
Ambushno warning	2	.8%	0	. 0	2	0	2
Mentally deranged	0	0 %	0	0	0	0	0
Traffic pursuits and stops	30	12.8%	2	2	7	19	30
All other	10	4.2%	0	0	1	- 9	10
Total	236	100.0%	18	8	35	175	236

ARREST DATA AND ANALYSIS

The number of persons arrested for all violations except traffic violations is compiled from monthly returns submitted by the contributing agencies.

The age, sex and race of these persons is recorded, and data collected for juveniles and adults to compute arrest trends and volume.

The collection form used in compiling arrest information is used to collect data on the number of persons arrested and not the number of persons charged. The same person may be arrested many times during a month for a similar or several different violations within a given area.

TOTAL ARRESTS IN NEVADA

OFFENSE CATEGORY	1979	1980
TOTAL ARRESTS	70,671	77,041
	,,	10 050
Index Arrests	11,536	12,850
		120
MURDER	81	120
FORCIBLE RAPE	198	243
ROBBERY	766	1,079
AGGRAVATED ASSAULT	890	1,019
BURGLARY	2,392	2,682
LARCENY	6,577	7,006
MOTOR VEHICLE THEFT	632	701
N. T. L. Anna-La	59,135	64,191
Non-Index Arrests	33,133	07,17
Manslaughter	21	24
Other Assaults	3,064	3,419
Arson	70	77
Forgery and Counterfeiting	464	556
Fraud	1,211	1,426
Embezzlement	404	379
Stolen Property: Buying, Receiving and Possession	1,259	1,473
Vandalism	615	748
Weapons: Carrying, Possession, Etc.	849	1,071
Prostitution	3,752	5,458
Sex Offenses	339	385
Narcotic Drug Laws	3,797	5,007
Gambling	195	183
Offenses against Family and Children	149	145
Driving Under the Influence	6,751	6,668
Liquor Laws	3,204	3,379
Civil Protective Custody	10,903	10,205
Disorderly Conduct	2,480	2,233
Vagrancy	2,611	2,907
All Other Offenses (Except Traffic)	13,990	15,571
Curfew and Loitering Violations	1,122	1,129
Runaways	1,885	1,748

TOTAL ARRESTS BY SEX

Murder and Non-Negligent Manslaughter 90 18 11 1 Forcible Rape 227 N/A 16 N/A Robbery 804 123 141 11 Aggravated Assault 806 102 106 5 Burglary 1,262 164 1,148 108 Larceny-Theft 3,076 1,658 1,604 668 Motor Vehicle Theft 378 56 233 34 Part I Offense Total 6,643 2,121 3,259 827 Manslaughter 18 5 1 0 Other Assaults 2,557 408 362 92 Arson 57 7 10 3 Forgery and Counterfeiting 364 165 19 8 Fraud 1,072 283 48 23 Embezzlement 253 93 17 16 Stolen Property - Buying, Receiving & Possession 1,004 127 285 57		ADULT	ADULT	JUVENILL	JUVENILE
Forcible Rape	OFFENSE	MALE	FEMALE	MALE	FEMALE
Forcible Rape					
Robbery 804 123 141 11 Aggravated Assault 806 102 106 5 Burglary 1,262 164 1,148 108 Larceny-Theft 3,076 1,658 1,604 668 Motor Vehicle Theft 378 56 233 34 Part I Offense Total 6,643 2,121 3,259 827 Manslaughter 18 5 1 0 Other Assaults 2,557 408 362 92 Arson 57 7 10 3 Porgery and Counterfeiting 364 165 19 8 Fraud 1,072 283 48 23 Embezzlement 253 93 17 16 Stolen Property - Buying, Receiving & Possession 1,004 127 285 57 Vandalism 389 56 273 30 Weapons - Carrying, Possession, Etc. 833 100 128 10 </td <td></td> <td>l</td> <td>18</td> <td>11</td> <td></td>		l	18	11	
Aggravated Assault 806 102 106 5 Burglary 1,262 164 1,148 108 Larceny-Theft 3,076 1,658 1,604 668 Motor Vehicle Theft 378 56 233 34 Part I Offense Total 6,643 2,121 3,259 827 Manslaughter 18 5 1 0 Other Assaults 2,557 408 362 92 Arson 57 7 10 3 Forgery and Counterfeiting 364 165 19 8 Fraud 1,072 283 48 23 Embezzlement 253 93 17 16 Stolen Property - Buying, Receiving & Possession 1,004 127 285 57 Vandalism 389 56 273 30 Weapons - Carrying, Possession, Etc. 833 100 128 10 Prostitution & Commercialized Vice 713 4,705		l	N/A		N/A
Burglary		l			
Larceny-Theft 3,076 1,658 1,604 668 Motor Vehicle Theft 378 56 233 34	Aggravated Assault		l		
Motor Vehicle Theft 378 56 233 34 Part I Offense Total 6,643 2,121 3,259 827 Manslaughter 18 5 1 0 Other Assaults 2,557 408 362 92 Arson 57 7 10 3 Forgery and Counterfeiting 364 165 19 8 Fraud 1,072 283 48 23 Embezzlement 253 93 17 16 Stolen Property - Buying, Receiving & Possession 1,004 127 285 57 Vandalism 389 56 273 30 Weapons - Carrying, Possession, Etc. 833 100 128 10 Prostitution & Commercialized Vice 713 4,705 3 37 Sex Offenses (Except Forcible Rape and Prostitution) 324 22 38 1 Narcotic Drug Laws 3,448 731 643 185 Gambling 148					
Part I Offense Total 6,643 2,121 3,259 827 Manslaughter 18 5 1 0 Other Assaults 2,557 408 362 92 Arson 57 7 10 3 Forgery and Counterfeiting 364 165 19 8 Fraud 1,072 283 48 23 Embezzlement 253 93 17 16 Stolen Property - Buying, Receiving & Possession 1,004 127 285 57 Vandalism 389 56 273 30 Weapons - Carrying, Possession, Etc. 833 100 128 10 Prostitution & Commercialized Vice 713 4,705 3 37 Sex Offenses (Except Forcible Rape and Prostitution) 324 22 38 1 Narcotic Drug Laws 3,448 731 643 185 Gambling 148 21 14 0 Offenses against Family and Children <					
Manslaughter 18 5 1 0 Other Assaults 2,557 408 362 92 Arson 57 7 10 3 Forgery and Counterfeiting 364 165 19 8 Fraud 1,072 283 48 23 Embezzlement 253 93 17 16 Stolen Property - Buying, Receiving & Possession 1,004 127 285 57 Vandalism 389 56 273 30 Weapons - Carrying, Possession, Etc. 833 100 128 10 Prostitution & Commercialized Vice 713 4,705 3 37 Sex Offenses (Except Forcible Rape and Prostitution) 324 22 38 1 Narcotic Drug Laws 3,448 731 643 185 Gambling 148 21 14 0 Offenses against Family and Children 77 39 14 15 Driving Under the Influence	Motor Vehicle Theft	378	56	233	34
Manslaughter 18 5 1 0 Other Assaults 2,557 408 362 92 Arson 57 7 10 3 Forgery and Counterfeiting 364 165 19 8 Fraud 1,072 283 48 23 Embezzlement 253 93 17 16 Stolen Property - Buying, Receiving & Possession 1,004 127 285 57 Vandalism 389 56 273 30 Weapons - Carrying, Possession, Etc. 833 100 128 10 Prostitution & Commercialized Vice 713 4,705 3 37 Sex Offenses (Except Forcible Rape and Prostitution) 324 22 38 1 Narcotic Drug Laws 3,448 731 643 185 Gambling 148 21 14 0 Offenses against Family and Children 77 39 14 15 Driving Under the Influence					
Other Assaults 2,557 408 362 92 Arson 57 7 10 3 Forgery and Counterfeiting 364 165 19 8 Fraud 1,072 283 48 23 Embezzlement 253 93 17 16 Stolen Property - Buying, Receiving & Possession 1,004 127 285 57 Vandalism 389 56 273 30 Weapons - Carrying, Possession, Etc. 833 100 128 10 Prostitution & Commercialized Vice 713 4,705 3 37 Sex Offenses (Except Forcible Rape and Prostitution) 324 22 38 1 Narcotic Drug Laws 3,448 731 643 185 Gambling 148 21 14 0 Offenses against Family and Children 77 39 14 15 Driving Under the Influence 5,594 952 105 17 Liquor Laws	Part I Offense Total	6,643	2,121	3,259	827
Other Assaults 2,557 408 362 92 Arson 57 7 10 3 Forgery and Counterfeiting 364 165 19 8 Fraud 1,072 283 48 23 Embezzlement 253 93 17 16 Stolen Property - Buying, Receiving & Possession 1,004 127 285 57 Vandalism 389 56 273 30 Weapons - Carrying, Possession, Etc. 833 100 128 10 Prostitution & Commercialized Vice 713 4,705 3 37 Sex Offenses (Except Forcible Rape and Prostitution) 324 22 38 1 Narcotic Drug Laws 3,448 731 643 185 Gambling 148 21 14 0 Offenses against Family and Children 77 39 14 15 Driving Under the Influence 5,594 952 105 17 Liquor Laws					
Arson 57 7 10 3 Forgery and Counterfeiting 364 165 19 8 Fraud 1,072 283 48 23 Embezzlement 253 93 17 16 Stolen Property - Buying, Receiving & Possession 1,004 127 285 57 Vandalism 389 56 273 30 Weapons - Carrying, Possession, Etc. 833 100 128 10 Prostitution & Commercialized Vice 713 4,705 3 37 Sex Offenses (Except Forcible Rape and Prostitution) 324 22 38 1 Narcotic Drug Laws 3,448 731 643 185 Gambling 148 21 14 0 Offenses against Family and Children 77 39 14 15 Driving Under the Influence 5,594 952 105 17 Liquor Laws 2,254 225 707 193 Civil Protective Custody 8,836 910 227 232 Disorderly Conduct 1,724 336 132 41 Vagrancy 2,204 503 180 20 All Other Offenses (Except Traffic) 11,326 2,670 1,057 518 Curfew and Loitering N/A N/A 703 1,045				l	
Forgery and Counterfeiting 364 165 19 8 Fraud 1,072 283 48 23 Embezzlement 253 93 17 16 Stolen Property - Buying, Receiving & Possession 1,004 127 285 57 Vandalism 389 56 273 30 Weapons - Carrying, Possession, Etc. 833 100 128 10 Prostitution & Commercialized Vice 713 4,705 3 37 Sex Offenses (Except Forcible Rape and Prostitution) 324 22 38 1 Narcotic Drug Laws 3,448 731 643 185 Gambling 148 21 14 0 Offenses against Family and Children 77 39 14 15 Driving Under the Influence 5,594 952 105 17 Liquor Laws 2,254 225 707 193 Civil Protective Custody 8,836 910 227 232 Disorderly Conduct 1,724 336 132 41 Vagrancy 2,204 503 180 20 All Other Offenses (Except Traffic) 11,326 2,670 1,057 518 Curfew and Loitering N/A N/A 781 348 Runaways N/A N/A 703 1,045	Other Assaults			362	
Fraud 1,072 283 48 23 Embezzlement 253 93 17 16 Stolen Property - Buying, Receiving & Possession 1,004 127 285 57 Vandalism 389 56 273 30 Weapons - Carrying, Possession, Etc. 833 100 128 10 Prostitution & Commercialized Vice 713 4,705 3 37 Sex Offenses (Except Forcible Rape and Prostitution) 324 22 38 1 Narcotic Drug Laws 3,448 731 643 185 Gambling 148 21 14 0 Offenses against Family and Children 77 39 14 15 Driving Under the Influence 5,594 952 105 17 Liquor Laws 2,254 225 707 193 Civil Protective Custody 8,836 910 227 232 Disorderly Conduct 1,724 336 132 41 Vagrancy 2,204 503 180 20 All Other Off		1			
Embezzlement 253 93 17 16	Forgery and Counterfeiting	L	L		
Stolen Property - Buying, Receiving & Possession 1,004 127 285 57				48	
Possession 1,004 127 285 57 Vandalism 389 56 273 30 Weapons - Carrying, Possession, Etc. 833 100 128 10 Prostitution & Commercialized Vice 713 4,705 3 37 Sex Offenses (Except Forcible Rape and Prostitution) 324 22 38 1 Narcotic Drug Laws 3,448 731 643 185 Gambling 148 21 14 0 Offenses against Family and Children 77 39 14 15 Driving Under the Influence 5,594 952 105 17 Liquor Laws 2,254 225 707 193 Civil Protective Custody 8,836 910 227 232 Disorderly Conduct 1,724 336 132 41 Vagrancy 2,204 503 180 20 All Other Offenses (Except Traffic) 11,326 2,670 1,057 518 Cu		253	93	17	16
Vandalism 389 56 273 30 Weapons - Carrying, Possession, Etc. 833 100 128 10 Prostitution & Commercialized Vice 713 4,705 3 37 Sex Offenses (Except Forcible Rape and Prostitution) 324 22 38 1 Narcotic Drug Laws 3,448 731 643 185 Gambling 148 21 14 0 Offenses against Family and Children 77 39 14 15 Driving Under the Influence 5,594 952 105 17 Liquor Laws 2,254 225 707 193 Civil Protective Custody 8,836 910 227 232 Disorderly Conduct 1,724 336 132 41 Vagrancy 2,204 503 180 20 All Other Offenses (Except Traffic) 11,326 2,670 1,057 518 Curfew and Loitering N/A N/A N/A 703 1,045	Stolen Property - Buying, Receiving &				
Weapons - Carrying, Possession, Etc. 833 100 128 10 Prostitution & Commercialized Vice 713 4,705 3 37 Sex Offenses (Except Forcible Rape and Prostitution) 324 22 38 1 Narcotic Drug Laws 3,448 731 643 185 Gambling 148 21 14 0 Offenses against Family and Children 77 39 14 15 Driving Under the Influence 5,594 952 105 17 Liquor Laws 2,254 225 707 193 Civil Protective Custody 8,836 910 227 232 Disorderly Conduct 1,724 336 132 41 Vagrancy 2,204 503 180 20 All Other Offenses (Except Traffic) 11,326 2,670 1,057 518 Curfew and Loitering N/A N/A N/A 703 1,045		1,004			
Prostitution & Commercialized Vice 713 4,705 3 37 Sex Offenses (Except Forcible Rape and Prostitution) 324 22 38 1 Narcotic Drug Laws 3,448 731 643 185 Gambling 148 21 14 0 Offenses against Family and Children 77 39 14 15 Driving Under the Influence 5,594 952 105 17 Liquor Laws 2,254 225 707 193 Civil Protective Custody 8,836 910 227 232 Disorderly Conduct 1,724 336 132 41 Vagrancy 2,204 503 180 20 All Other Offenses (Except Traffic) 11,326 2,670 1,057 518 Curfew and Loitering N/A N/A N/A 703 1,045 Runaways N/A N/A N/A 703 1,045	L				
Sex Offenses (Except Forcible Rape and Prostitution) 324 22 38 1 Narcotic Drug Laws 3,448 731 643 185 Gambling 148 21 14 0 Offenses against Family and Children 77 39 14 15 Driving Under the Influence 5,594 952 105 17 Liquor Laws 2,254 225 707 193 Civil Protective Custody 8,836 910 227 232 Disorderly Conduct 1,724 336 132 41 Vagrancy 2,204 503 180 20 All Other Offenses (Except Traffic) 11,326 2,670 1,057 518 Curfew and Loitering N/A N/A N/A 703 1,045 Runaways N/A N/A N/A 703 1,045	Weapons - Carrying, Possession, Etc.				
and Prostitution) 324 22 38 1 Narcotic Drug Laws 3,448 731 643 185 Gambling 148 21 14 0 Offenses against Family and Children 77 39 14 15 Driving Under the Influence 5,594 952 105 17 Liquor Laws 2,254 225 707 193 Civil Protective Custody 8,836 910 227 232 Disorderly Conduct 1,724 336 132 41 Vagrancy 2,204 503 180 20 All Other Offenses (Except Traffic) 11,326 2,670 1,057 518 Curfew and Loitering N/A N/A 781 348 Runaways N/A N/A 703 1,045		713	4,705	3	37
Narcotic Drug Laws 3,448 731 643 185 Gambling 148 21 14 0 Offenses against Family and Children 77 39 14 15 Driving Under the Influence 5,594 952 105 17 Liquor Laws 2,254 225 707 193 Civil Protective Custody 8,836 910 227 232 Disorderly Conduct 1,724 336 132 41 Vagrancy 2,204 503 180 20 All Other Offenses (Except Traffic) 11,326 2,670 1,057 518 Curfew and Loitering N/A N/A 781 348 Runaways N/A N/A 703 1,045					
Gambling 148 21 14 0 Offenses against Family and Children 77 39 14 15 Driving Under the Influence 5,594 952 105 17 Liquor Laws 2,254 225 707 193 Civil Protective Custody 8,836 910 227 232 Disorderly Conduct 1,724 336 132 41 Vagrancy 2,204 503 180 20 All Other Offenses (Except Traffic) 11,326 2,670 1,057 518 Curfew and Loitering N/A N/A 781 348 Runaways N/A N/A 703 1,045					
Offenses against Family and Children 77 39 14 15 Driving Under the Influence 5,594 952 105 17 Liquor Laws 2,254 225 707 193 Civil Protective Custody 8,836 910 227 232 Disorderly Conduct 1,724 336 132 41 Vagrancy 2,204 503 180 20 All Other Offenses (Except Traffic) 11,326 2,670 1,057 518 Curfew and Loitering N/A N/A 781 348 Runaways N/A N/A 703 1,045	Narcotic Drug Laws			643	185
Driving Under the Influence 5,594 952 105 17 Liquor Laws 2,254 225 707 193 Civil Protective Custody 8,836 910 227 232 Disorderly Conduct 1,724 336 132 41 Vagrancy 2,204 503 180 20 All Other Offenses (Except Traffic) 11,326 2,670 1,057 518 Curfew and Loitering N/A N/A 781 348 Runaways N/A N/A 703 1,045	Gambling	148	L	14	L
Liquor Laws 2,254 225 707 193 Civil Protective Custody 8,836 910 227 232 Disorderly Conduct 1,724 336 132 41 Vagrancy 2,204 503 180 20 All Other Offenses (Except Traffic) 11,326 2,670 1,057 518 Curfew and Loitering N/A N/A 781 348 Runaways N/A N/A 703 1,045		1			
Civil Protective Custody 8,836 910 227 232 Disorderly Conduct 1,724 336 132 41 Vagrancy 2,204 503 180 20 All Other Offenses (Except Traffic) 11,326 2,670 1,057 518 Curfew and Loitering N/A N/A 781 348 Runaways N/A N/A 703 1,045	Driving Under the Influence			105	17
Disorderly Conduct 1,724 336 132 41 Vagrancy 2,204 503 180 20 All Other Offenses (Except Traffic) 11,326 2,670 1,057 518 Curfew and Loitering N/A N/A 781 348 Runaways N/A N/A 703 1,045		2,254		707	193
Vagrancy 2,204 503 180 20 All Other Offenses (Except Traffic) 11,326 2,670 1,057 518 Curfew and Loitering N/A N/A 781 348 Runaways N/A N/A 703 1,045	Civil Protective Custody	8,836	4	227	232
All Other Offenses (Except Traffic) 11,326 2,670 1,057 518 Curfew and Loitering N/A N/A 781 348 Runaways N/A N/A 703 1,045	Disorderly Conduct	1,724		132	
Curfew and Loitering N/A N/A 781 348 Runaways N/A N/A 703 1,045					
Runaways N/A N/A 703 1,045		11,326	2,670	1,057	
Runaways N/A N/A 703 1,045	Curfew and Loitering				
Total 49.838 14.479 9.007 3.718		N/A	N/A	703	1,045
Total 49.838 14.479 9.007 3.718					
	Total	49,838	14,479	9,007	3,718

TOTAL ARRESTS BY RACE

Murder and Non-Negligent Marstanger Ma				RACE		ETHNIC	ORIGIN
Murder and Non-Negligent Manslaughter Salay Manslaughter Salay Sal				AMERICAN	·		
Murder and Non-Negligent Manslaughter 83 35 2 0 10 110]	1			
Murder and Non-Negligent Manslaughter 83 35 2 0 10 110	•				ASIAN OR		
Murder and Non-Negligent 83 35 2 0 10 11				9	•		NOT
Murder and Non-Negligent Manslaughter Forcible Rape Robbery S82 Aggravated Assault 708 Burglary 1,994 634 Motor Vehicle Theft 55,63 1,461 121 61 263 6,743 Motor Vehicle Theft 55,63 1,461 121 61 263 6,743 Motor Vehicle Theft 55,63 1,461 121 61 263 6,743 Motor Vehicle Theft 55,63 1,461 121 61 263 6,743 Motor Vehicle Theft 55,63 1,461 121 61 263 6,743 Motor Vehicle Theft 55,63 1,461 121 61 263 6,743 Motor Vehicle Theft 55,63 1,461 121 61 263 6,743 Motor Vehicle Theft 55,63 1,461 121 61 263 6,743 Motor Vehicle Theft 55,63 1,461 121 61 263 6,743 Motor Vehicle Theft 55,63 1,461 121 61 263 6,743 Motor Vehicle Theft 55,63 1,461 121 61 263 6,743 Motor Vehicle Theft 55,63 1,461 121 61 263 6,743 Motor Vehicle Theft 55,63 1,461 121 61 263 6,743 Motor Vehicle Theft 55,63 1,461 121 61 263 6,743 Motor Vehicle Theft 55,63 1,461 121 61 263 6,743 Motor Vehicle Theft 55,63 1,461 121 61 20 0 0 24 0 0 24 0 0 45 11 545 15 556 7 5 0 3 7 4 Forgery and Counterfeiting 431 117 3 5 11 545 15 15 15 15 15 15 15 15 15 15 15 15 15	OFFENSE	WHITE	BLACK	ł	,	HTSPANTC	,
Manslaughter 83 35 2 0 10 11			BEITOR		202111021	III DI III LO	ILLDI III I C
Manslaughter 83 35 2 0 10 11	Murder and Non-Negligent	Í					
Forcible Rape 149		83	35	. ,	0	10	110
Robbery 788 2480 12 5 21 1,058				,	,	ì	1
Aggravated Assault 708 275 34 2 59 960	•	1	,	1	1		j.
Burglary	1)	
Larceny-Theft		4	,	,		,	
Motor Vehicle Theft)	!	1	
Part I Offense Total 9,435 3,096 240 79 465 12,385 Manslaughter Other Assaults 2,719 618 72 10 140 3,279 Arson 65 7 5 0 3 74 Forgery and Counterfeiting Fraud 431 117 3 5 11 545 Fraud Embezzlement 326 49 0 4 5 374 Stolen Property - Buying, Receiving & Possession 1,123 324 20 6 44 1,429 Vandalism 649 79 14 6 30 718 Weapons - Carrying, Posses-ion, Etc. 754 299 8 10 51 1,020 Prostitution and Commercial-ized Vice 2,840 2,523 40 55 26 5,432 Sex Offenses (Except Forcible Rape & Prostitution) 323 58 4 0 17 368 Narcotic Drug Laws 3,891 1,041 48 21 115							
Manslaughter 21 1 2 0 0 24 Other Assaults 2,719 618 72 10 140 3,279 Arson 65 7 5 0 3 74 Forgery and Counterfeiting 431 117 3 5 11 545 Fraud 1,198 182 40 6 33 1,393 Embezzlement 326 49 0 4 5 374 Stolen Property - Buying, Receiving & Possession 1,123 324 20 6 44 1,429 Vandalism 649 79 14 6 30 718 Weapons - Carrying, Posses- ion, Etc. 754 299 8 10 51 1,020 Prostitution and Commercial- ized Vice 2,840 2,523 40 55 26 5,432 Sex Offenses (Except Forcible Rape & Prostitution) 323 58 4 0 17 368 Narcotic Drug Laws 3,891 1,041 48 21 115 4,892 Gambling 174 5 1 3 6 177 Offenses against Family and Children 129 6 8 2 6 139 Driving Under the Influence 6,081 284 284 19 281 6,387 Liquor Laws 2,824 114 434 7 84 3,295 Civil Protective Custody 8,182 537 1,464 22 268 9,937 Disorderly Conduct 1,770 328 122 13 91 2,142 Vagrancy 2,094 634 169 10 83 2,824 All Other Offenses (Except Traffic) 12,023 3,126 359 63 654 14,917 Curfew and Loitering 1,022 87 19 1 68 1,061 Runaways 1,51	HOUSE VEHICLE INCIE	330	124			2.3	070
Manslaughter 21 1 2 0 0 24 Other Assaults 2,719 618 72 10 140 3,279 Arson 65 7 5 0 3 74 Forgery and Counterfeiting 431 117 3 5 11 545 Fraud 1,198 182 40 6 33 1,393 Embezzlement 326 49 0 4 5 374 Stolen Property - Buying, Receiving & Possession 1,123 324 20 6 44 1,429 Vandalism 649 79 14 6 30 718 Weapons - Carrying, Posses- ion, Etc. 754 299 8 10 51 1,020 Prostitution and Commercial- ized Vice 2,840 2,523 40 55 26 5,432 Sex Offenses (Except Forcible Rape & Prostitution) 323 58 4 0 17 368 Narcotic Drug Laws 3,891 1,041 48 21 115 4,892 Gambling 174 5 1 3 6 177 Offenses against Family and Children 129 6 8 2 6 139 Driving Under the Influence 6,081 284 284 19 281 6,387 Liquor Laws 2,824 114 434 7 84 3,295 Civil Protective Custody 8,182 537 1,464 22 268 9,937 Disorderly Conduct 1,770 328 122 13 91 2,142 Vagrancy 2,094 634 169 10 83 2,824 All Other Offenses (Except Traffic) 12,023 3,126 359 63 654 14,917 Curfew and Loitering 1,022 87 19 1 68 1,061 Runaways 1,51	Part I Offense Total	9.435	3 096	240	79	465	12 385
Other Assaults Arson Forgery and Counterfeiting Fraud Embezzlement Stolen Property - Buying, Receiving & Possession Vandalism Weapons - Carrying, Posses- ion, Etc. Prostitution and Commercial- ized Vice Sex Offenses (Except Forcible Rape & Prostitution) Narcotic Drug Laws Gambling Offenses against Family and Children Driving Under the Influence Liquor Laws Civil Protective Custody Disorderly Conduct Vagrancy All Other Offenses (Except Traffic) Curfew and Loitering Rape Wandal Counterfeiting 1171 1271 1281 1297 130 140 151 171 173 154 174 182 200 6 44 1,429 8 10 114 6 30 718 146 6 30 718 146 6 30 718 146 7 7 7 7 7 7 7 7 7 7 7 7 7 7 7 7 7 7 7		3,100	3,000				12,303
Other Assaults Arson							*
Arson Forgery and Counterfeiting Fraud Forgery and Counterfeiting Fraud Forgery and Counterfeiting Fraud Fra			1	2	0	0	24
Forgery and Counterfeiting Fraud 1,198 182 40 6 33 1,393 1,393 Embezzlement 326 49 0 4 5 374 Stolen Property - Buying, Receiving & Possession 1,123 324 20 6 44 1,429 Vandalism 649 79 14 6 30 718 Weapons - Carrying, Possesion, Etc. 754 299 8 10 51 1,020 Prostitution and Commercialized Vice 2,840 2,523 40 55 26 5,432 Sex Offenses (Except Forcible Rape & Prostitution) 323 58 4 0 17 368 Narcotic Drug Laws 3,891 1,041 48 21 115 4,892 Gambling 076 Offenses against Family and Children 129 6 8 2 6 139 Driving Under the Influence 6,081 284 284 19 281 6,387 Liquor Laws 2,824 114 434 7 84 3,295 Civil Protective Custody 8,182 537 1,464 22 268 9,937 Disorderly Conduct 1,770 328 122 13 91 2,142 Vagrancy 2,094 634 169 10 83 2,824 All Other Offenses (Except Traffic) 12,023 3,126 359 63 654 14,917 Curfew and Loitering 1,022 87 19 1 68 1,061 Runaways 1,381 1,711	Other Assaults	2,719	618	72	10	140	3,279
Fraud	Arson	65	7	5	0	3	
Embezzlement 326 49 0 4 5 374	Forgery and Counterfeiting	431	117	3	5	11	545
Stolen Property - Buying, Receiving & Possession 1,123 324 20 6 44 1,429	Fraud	1,198	182	40	6	33	1,393
Receiving & Possession Vandalism 649 79 14 6 30 718	Embezzlement	326	49	0	4	5	
Vandalism 649 79 14 6 30 718 Weapons - Carrying, Possesion, Etc. 754 299 8 10 51 1,020 Prostitution and Commercialized Vice 2,840 2,523 40 55 26 5,432 Sex Offenses (Except Forcible Rape & Prostitution) 323 58 4 0 17 368 Narcotic Drug Laws 3,891 1,041 48 21 115 4,892 Gambling 174 5 1 3 6 177 Offenses against Family and Children 129 6 8 2 6 139 Driving Under the Influence 6,081 284 284 19 281 6,387 Liquor Laws 2,824 114 434 7 84 3,295 Civil Protective Custody 8,182 537 1,464 22 268 9,937 Disorderly Conduct 1,770 328 122 13 91 2,142 Vagrancy 2,094 634 169 10 83	Stolen Property - Buying,	1]				
Vandalism 649 79 14 6 30 718 Weapons - Carrying, Posses-ion, Etc. 754 299 8 10 51 1,020 Prostitution and Commercialized Vice 2,840 2,523 40 55 26 5,432 Sex Offenses (Except Forcible Rape & Prostitution) 323 58 4 0 17 368 Narcotic Drug Laws 3,891 1,041 48 21 115 4,892 Gambling 174 5 1 3 6 177 Offenses against Family and Children 129 6 8 2 6 139 Driving Under the Influence 6,081 284 284 19 281 6,387 Liquor Laws 2,824 114 434 7 84 3,295 Civil Protective Custody 8,182 537 1,464 22 268 9,937 Disorderly Conduct 1,770 328 122 13 91 2,142 Vagrancy 2,094 634 169 10 83	Receiving & Possession	1,123	324	20	6	44	1,429
ion, Etc. 754 299 8 10 51 1,020	Vandalism	649	79	14	6	30	
Prostitution and Commercialized Vice 2,840 2,523 40 55 26 5,432 Sex Offenses (Except Forcible Rape & Prostitution) 323 58 4 0 17 368 Narcotic Drug Laws 3,891 1,041 48 21 115 4,892 Gambling 174 5 1 3 6 177 Offenses against Family and Children 129 6 8 2 6 139 Driving Under the Influence 129 6 8 2 6 139 Liquor Laws 2,824 114 434 7 84 3,295 Civil Protective Custody 8,182 537 1,464 22 268 9,937 Disorderly Conduct 1,770 328 122 13 91 2,142 Vagrancy 2,094 634 169 10 83 2,824 All Other Offenses (Except 12,023 3,126 359 63 654 14,917 <	Weapons - Carrying, Posses-						
Prostitution and Commercialized Vice 2,840 2,523 40 55 26 5,432 Sex Offenses (Except Forcible Rape & Prostitution) 323 58 4 0 17 368 Narcotic Drug Laws 3,891 1,041 48 21 115 4,892 Gambling 174 5 1 3 6 177 Offenses against Family and Children 129 6 8 2 6 139 Driving Under the Influence Liquor Laws 6,081 284 284 19 281 6,387 Liquor Laws 2,824 114 434 7 84 3,295 Civil Protective Custody 8,182 537 1,464 22 268 9,937 Disorderly Conduct 1,770 328 122 13 91 2,142 Vagrancy 2,094 634 169 10 83 2,824 All Other Offenses (Except 12,023 3,126 359 63 654		754	299	8	10	51	1.020
Sex Offenses (Except Forcible Rape & Prostitution) 323 58 4 0 17 368 Narcotic Drug Laws 3,891 1,041 48 21 115 4,892 Gambling 174 5 1 3 6 177 Offenses against Family and Children 129 6 8 2 6 139 Driving Under the Influence Liquor Laws 6,081 284 284 19 281 6,387 Liquor Laws 2,824 114 434 7 84 3,295 Civil Protective Custody 8,182 537 1,464 22 268 9,937 Disorderly Conduct 1,770 328 122 13 91 2,142 Vagrancy 2,094 634 169 10 83 2,824 All Other Offenses (Except 12,023 3,126 359 63 654 14,917 Curfew and Loitering 1,631 75 39 3 37 1,711	Prostitution and Commercial-	ŧ .				•	,
Sex Offenses (Except Forcible Rape & Prostitution) 323 58 4 0 17 368 Narcotic Drug Laws 3,891 1,041 48 21 115 4,892 Gambling 174 5 1 3 6 177 Offenses against Family and Children 129 6 8 2 6 139 Driving Under the Influence Liquor Laws 6,081 284 284 19 281 6,387 Liquor Laws 2,824 114 434 7 84 3,295 Civil Protective Custody 8,182 537 1,464 22 268 9,937 Disorderly Conduct 1,770 328 122 13 91 2,142 Vagrancy 2,094 634 169 10 83 2,824 All Other Offenses (Except 12,023 3,126 359 63 654 14,917 Curfew and Loitering 1,631 75 39 3 37 1,711	ized Vice	2,840	2,523	40	55	26	5.432
Rape & Prostitution) 323 58 4 0 17 368 Narcotic Drug Laws 3,891 1,041 48 21 115 4,892 Gambling 174 5 1 3 6 177 Offenses against Family and Children 129 6 8 2 6 139 Driving Under the Influence Liquor Laws 2,824 114 434 7 84 3,295 Civil Protective Custody 8,182 537 1,464 22 268 9,937 Disorderly Conduct 1,770 328 122 13 91 2,142 Vagrancy 2,094 634 169 10 83 2,824 All Other Offenses (Except 12,023 3,126 359 63 654 14,917 Curfew and Loitering 1,631 75 39 3 37 1,711	Sex Offenses (Except Forcible	1	1			_	, ,
Narcotic Drug Laws 3,891 1,041 48 21 115 4,892 Gambling 174 5 1 3 6 177 Offenses against Family and Children 129 6 8 2 6 139 Driving Under the Influence Liquor Laws 6,081 284 284 19 281 6,387 Liquor Laws 2,824 114 434 7 84 3,295 Civil Protective Custody 8,182 537 1,464 22 268 9,937 Disorderly Conduct 1,770 328 122 13 91 2,142 Vagrancy 2,094 634 169 10 83 2,824 All Other Offenses (Except 12,023 3,126 359 63 654 14,917 Curfew and Loitering 1,022 87 19 1 68 1,061 Runaways 1,631 75 39 3 37 1,711	Rape & Prostitution)	323	58	4	0	17	368
Gambling 174 5 1 3 6 177 Offenses against Family and Children 129 6 8 2 6 139 Driving Under the Influence Liquor Laws 6,081 284 284 19 281 6,387 Liquor Laws 2,824 114 434 7 84 3,295 Civil Protective Custody 8,182 537 1,464 22 268 9,937 Disorderly Conduct 1,770 328 122 13 91 2,142 Vagrancy 2,094 634 169 10 83 2,824 All Other Offenses (Except 12,023 3,126 359 63 654 14,917 Curfew and Loitering 1,022 87 19 1 68 1,061 Runaways 1,631 75 39 3 37 1,711	Narcotic Drug Laws	3,891	1,041	48	21	1	,
Offenses against Family and Children 129 6 8 2 6 139 Driving Under the Influence 6,081 284 284 19 281 6,387 Liquor Laws 2,824 114 434 7 84 3,295 Civil Protective Custody 8,182 537 1,464 22 268 9,937 Disorderly Conduct 1,770 328 122 13 91 2,142 Vagrancy 2,094 634 169 10 83 2,824 All Other Offenses (Except Traffic) 12,023 3,126 359 63 654 14,917 Curfew and Loitering 1,022 87 19 1 68 1,061 Runaways 1,631 75 39 3 37 1,711				1	1		
Children 129 6 8 2 6 139 Driving Under the Influence 6,081 284 284 19 281 6,387 Liquor Laws 2,824 114 434 7 84 3,295 Civil Protective Custody 8,182 537 1,464 22 268 9,937 Disorderly Conduct 1,770 328 122 13 91 2,142 Vagrancy 2,094 634 169 10 83 2,824 All Other Offenses (Except 12,023 3,126 359 63 654 14,917 Curfew and Loitering 1,022 87 19 1 68 1,061 Runaways 1,631 75 39 3 37 1,711					-		
Driving Under the Influence Liquor Laws 2,824 114 434 7 84 3,295 2,824 114 434 7 84 3,295 2,824 114 434 7 84 3,295 2,824 114 434 7 84 3,295 2,824 2,82	_	129	6	8	2	6	139
Liquor Laws Civil Protective Custody Disorderly Conduct Vagrancy All Other Offenses (Except Traffic) Curfew and Loitering Runaways Liquor Laws 2,824 114 434 7 84 3,295 8,182 537 1,464 22 268 9,937 1,770 328 122 13 91 2,142 13 91 2,142 13 91 2,142 13 91 2,142 10 10 83 2,824 169 10 83 2,824 169 10 83 2,824 169 10 10 10 10 10 10 10 1	•		,	ł .	1	1	
Civil Protective Custody 8,182 537 1,464 22 268 9,937 Disorderly Conduct 1,770 328 122 13 91 2,142 Vagrancy 2,094 634 169 10 83 2,824 All Other Offenses (Except Traffic) 12,023 3,126 359 63 654 14,917 Curfew and Loitering Runaways 1,631 75 39 3 37 1,711			,				
Disorderly Conduct 1,770 328 122 13 91 2,142 2,094 634 169 10 83 2,824 2,094 634 169 10 83 2,824 2,094 634 169 10 83 2,824 2,023 3,126 359 63 654 14,917 2,023 3,126 359 63 654 14,917 2,023 3,126 359 10 10 10 10 10 10 10 1			,	,			
Vagrancy 2,094 634 169 10 83 2,824 All Other Offenses (Except Traffic) 12,023 3,126 359 63 654 14,917 Curfew and Loitering Runaways 1,022 87 19 1 68 1,061 Romaways 1,631 75 39 3 37 1,711		· ·				t	
All Other Offenses (Except Traffic)			t	,	,	,	
Traffic) Curfew and Loitering Runaways 12,023		, , , , ,					_,,
Curfew and Loitering 1,022 87 19 1 68 1,061 Runaways 1,631 75 39 3 37 1,711		12,023	3,126	359	63	654	14.917
Runaways 1,631 75 39 3 37 1,711					1		
	_			,	3		
Total (59.711 13.590 3.395 3.45 2.519 77.522							
_ n==een	Total	59,711	13,590	3,395	345	2,518	74,523

TOTAL ARRESTS BY AGE 18 AND OVER

)				}		}		į]	50 &
OFFENSE	18	19	20	21	22	23	24	25-29	30-34	35-39	40-44	45-49	UP
Murder and Non-Negligent	_			· ·									
Manslaughter	2	8	4	10	6	6	12		16				5
Forcible Rape	11	10	7	20	12	8	16			30			11
Robbery	74	86	69	86	65	76	54		117				15
Aggravated Assault	42	58	58	52	54	46	41	187	136	78			63
Burglary	216	181	129	113	104	84	76					1	30
Larceny-Theft	372	358	325	299	266	251	202	888		341		182	511
Motor Vehicle Theft	58	48	44	45	24	21	22	83	40	28	10	4	7
Part I Offense Total	775	749	636	625	531	492	423	1,669	948	606	402	266	642
Manslaughter	1	2	2	1	2	0	1	8	1	3	a	1	1
Other Assaults	145	167	185	199	169	173	167	596	426	261	175	116	186
Arson	6	4	2	5	5	1	3	13	8	6	3	3	5
Forgery & Counterfeiting	24	22	37	35	28	41	28	97	89	52	40	19	17
Fraud	41	60	53	47	5Ц	73	70	246	247	165	77	83	142
Embezzlement	23	19	12	16	27	20	16	6Q	49	39	27	18	20
Stolen Property - Buying,													
Receiving & Possession	115	96	93	86	71	67	61	240	124	78		19	36
Vandalism	17	43	39	29	37	25	22	92	54	32	. 24	15	16
Weapons - Carrying, Pos-													
session, Etc.	56	78	61	53	70	53	50	182	127	84	51	24	44
Prostitution & Commercial-													
ized Vice	248	438	561	674	979	656	503	1,021	228	71	18	4	17
Sex Offenses (Except													
Forcible Rape and	Ì	1					ĺ	Ì	ļ				
Prostitution	6	16	18	24	16	18	13	54	48	46			41
Narcotic Drug Laws	355	402	391	367	375	329	299	854	448	192	97	33	37
Gambling	16	18	14	4	6	4	7	17	19	16	17	12	19
Offenses against Family													
and Children	2	6	6	5	3	8	8	25	21	15	7	4	6
Driving Under the													
Influence	176	208	260	266	264	331	317	1,230	964	64 0	556	456	878

-34-

TOTAL ARRESTS BY AGE 18 AND OVER

]				- 1 ····							50 &
OFFENSE	18	19	. 20	21	22	23	24	25-29	30-34	35-39	40-44	45-49	UP
)]]		
Liquor Laws	455	385	314	106	89	74	80	243	182	105	111	96	239
Civil Protective Custody	163	191	181	273	259	286	277	1,313	1,240	1,062	931	940	2,630
Disorderly Conduct	107	100	134	156	113	108	127	427	278	190	108	76	136
Vagrancy	136	136	147	168	172	140	137	464	271	241	160	148	387
All Other Offenses													
(Except Traffic)	756	869	956	935	934	850	734	2,704	1,640	1,135	699	581	1,203
Total	3,623	4,009	4,102	4,074	4,201	3,749	3,343	11,555	7,412	5,039	3,572	2,936	6,702

TOTAL ARRESTS BY AGE UNDER 18

	10 AND	<u> </u>				
OFFENSE	UNDER	11-12	13-14	15	16	17
OZ I AITO A	UNDER					
Murder and Non-Negligent Manslaughter	0	0	1	0.1	4	7
Forcible Rape	ŏ	0	5	3	4	4
Robbery	6	9	20	28	33	56
Aggravated Assault	ō	9	30	23	23	26
Burglary	37	122	353	244	254	246
Larceny-Theft	94	328	576	411	483	380
Motor Vehicle Theft	2	4	58	64	75	64
Part I Offense Total	139	472	1,043	773	876	783
 Manslaughter	0	0	0	0	1	0
Other Assaults	3	24	86	80	117	144
Arson	2	0	2	3	2	4
Forgery and Counterfeiting	0	Ö	2	3	10	12
Fraud	1	2	11	9	18	30
Embezzlement	0	0	3	8	g	13
Stolen Property - Buying, Receiving &	} <u>-</u>					
Possession	4	23	71	62	95	87
Vandalism	24	44	85	54	50	46
Weapons - Carrying, Possession, Etc.	4	8	19	25	37	45
Prostitution & Commercialized Vice	0	0	3	2	7	28
Sex Offenses (Except Forcible Rape		}				
and Prostitution)	1	6	13	4	6	9
Narcotic Drug Laws	1	9	101	153	244	320
Gambling	0	0	0	Ú	6	8
Offenses against Family and Children	10	1	4	4	6	4
Driving Under the Influence	0	0	0	8	30	84
Liquor Laws	2	4	65	146	269	414
Civil Protective Custody	231	52	57	32	43	44
Disorderly Conduct	2	2	23	41	50	57
Vagrancy	2	7	36	44	47	64
All Other Offenses (Except Traffic)	34	101	339	338	385	378
Curfew and Loitering	9	33	197	219	322	349
Runaways	24	92	508	436	423	215
Total	570	880	2,668	2,444	3,053	3,109

Police Disposition of Juveniles Arrested

The Uniform Crime Reporting program collects information on the disposition of juveniles arrested for offenses in Nevada. Juveniles are referred to various agencies depending upon the situation of the case.

Disposition	1980	1979
Handled within department and released to parents, etc.	699	369
Referred to juvenile court, probation department or juvenile authorities	9,635	9,891
Referred to welfare agency	37	29
Referred to other police agency	2,861	2,443
Referred to criminal court	89	40
Total dispositions	13,321	12,772

NARCOTIC ARREST DATA

There were 5,007 narcotic arrests in Nevada during 1980. The total for 1979 was 3,760.

AGE	MALE	SALE	POSSESSION	FEMALE	SALE	POSSESSION	TOTAL
UNDER 10	1	0	1	0	0	0	1
10-12	6	0	6	3	0	3	9
13-14	64	4	60	37	3	34	101
15	123	5	118	30	2	28	153
16	194	16	178	50	3	47	244
17	255	17	238	65	2	63	320
18	294	49	245	61	9	52	355
19	326	61	265	76	14	62	402
20	327	68	259	64	11	53	391
21	301	60	241	66	11	55	367
22	308	49	259	67	9	58	375
23	283	. 53	230	46	7	39	329
24	230	52	178	69	10	59	299
25-29	694	149	545	160	33	127	854
30-34	386	89	297	62	10	52	448
35-39	166	44	122	26	4	22	192
40-44	76	28	48	21	6	15	97
45-49	23	7	16	10	2	8	33
50-54	20	5	15	2	1	1	22
55-59	6	0	6	1	0	1	7
60-64	2	0	2	0	0	0	2
65 & OVER	6	0	6	0	0	0	6
TOTAL	4,091	756	3,335	916	137	779	5,007

NARCOTIC ARRESTS BY RACE

	Race				Ethnic Origin		
Violation & Age of Person Arrested	White	Black	American Indian	Asian	Hispanic	Not Hispanic	
Possession 17 yrs. & Under	712	52	8	3	14	761	
Sale 17 yrs. & Under	43	5	0	0	0	48	
Possession 18 yrs. & Above	2 , 567	728	35	11	77	3,264	
Sales 18 yrs. & Above	566	255	10	7	22	816	
Total Sales & Possession	3,888	1,040	53	21	113	4,889	

APPENDIX

The following are definitions of Part I and Part II offenses as defined by the UCR Program, which do not always conform to the State of Nevada Revised Statutes.

PART I OFFENSES

Criminal homicide - a) Murder and non-negligent manslaughter: the willful (non-negligent) killing of one human being by another. Deaths caused by negligence, attempts to kill, assaults to kill, suicides, accidental deaths, and justifiable homicides are excluded. Justifiable homicides are limited to: (1) the killing of a felon by a law enforcement officer in the line of duty; and (2) the killing of a felon by a private citizen. b) Manslaughter by negligence: the killing of another person through gross negligence, excluding traffic fatalities. While manslaughter by negligence is a Part I crime, it is not included in the Crime Index.

Forcible rape (sexual assault) - The carnal knowledge of a person against their will. Included are rapes by force and attempts to rape. Statutory offenses (no force used--victim under age of consent) are excluded.

Robbery - The taking or attempting to take anything of value from the care, custody, or control of a person or persons by force or threat of force or violence and/or by putting the victim in fear.

Aggravated assault - An unlawful attack by one person upon another for the purpose of inflicting severe or aggravated bodily injury. This type of assault usually is accompanied by the use of a weapon or by means likely to produce death or great bodily harm. Simple assaults are excluded.

Burglary-breaking or entering - The unlawful entry of a structure to commit a felony and/or theft. Attempts to commit burglary are included.

Larceny-theft (except motor vehicle theft) - The unlawful taking, carrying, leading, or riding away of property from the possession or constructive possession of another. Examples are thefts of bicycles or automobile accessories, shoplifting, pocket-picking, or the stealing of any property or article which is not taken by force and violence or by fraud. Attempted larcenies are included. Embezzlement, "con" games, forgery, worthless checks, etc., are excluded.

Motor vehicle theft - The theft or attempted theft of a motor vehicle. Excluded from this category are motorboats, construction equipment, airplanes, and farming equipment.

 $\underline{\text{Arson}}$ - Any willful or malicious burning or attempt to burn, with or without intent to defraud, a dwelling house, public building, motor vehicle or aircraft or personal property of another.

PART II OFFENSES

Other assaults (simple) - Assaults or attempted assaults where no weapon was used and did not result in serious injury to the victim.

Forgery and counterfeiting - Making, altering, uttering, or possession of documents with intent to defraud. Attempts are included.

<u>Fraud</u> - Fraudulent conversion and obtaining money or property by false pretenses. Included are larceny by bailee and bad checks except forgeries and counterfeiting.

<u>Embezzlement</u> - Misappropriation or misapplication of money or property entrusted to one's care, custody or control.

Stolen property; buying, receiving, possessing - Buying, receiving or possession of stolen property, including attempts.

<u>Vandalism</u> - Willful or malicious destruction, injury, disfigurement, or defacing of any public or private property, real or personal, without consent of the owner or person having custody or control.

Weapons; carrying, possessing, etc. - All violations of regulations or statutes controlling the carrying, using, possessing, furnishing, and manufacturing of deadly weapons or silencers. Included are attempts.

<u>Prostitution and vice</u> - Sex offenses of a commercial nature, such as prostitution, keeping a bawdy house, procuring, or transporting women for immoral purposes. Attempts are included.

Sex offenses (except forcible rape, prostitution and vice) - Statutory rape and offenses against chastity, common decency, morals, and the like. Attempts are included.

<u>Drug abuse violations (sale and possession)</u> - State and local offenses relating to narcotic drugs, such as unlawful possession, sale, use, growing, and manufacturing of narcotic drugs.

Gambling (bookmaking, numbers, lottery, all other gambling) - Promoting, permitting, or engaging in illegal gambling.

Offenses against family and children - Nonsupport, neglect, desertion, or abuse of family and children.

<u>Driving under the influence</u> - <u>Driving or operating any vehicle or common carrier</u> while intoxicated or under the influence of liquor or narcotics.

<u>Liquor laws</u> - State or local liquor law violations, except "drunkenness" and "driving under the influence." Federal violations are excluded.

Disorderly conduct - Breach of the peace.

Vagrancy - Vagabondage, begging, loitering, etc.

All other offenses (except traffic) - All violations of state or local laws, except traffic offenses.

Suspicion - Not applicable in Nevada.

Curfew and loitering laws - Offenses relating to violation of local currew or loitering ordinances where such laws exist.

Runaways - Limited to juveniles taken into protective custody under provisions of local statutes.

Civil protective custody - At the discretion of a peace officer, a person who is found in a public place under the influence of alcohol, in such a condition that he is unable to exercise care for his own health or safety, can be placed under civil protective custody pursuant to state statute.

END