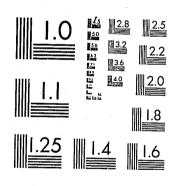
National Criminal Justice Reference Service

This microfiche was produced from documents received for inclusion in the NCJRS data base. Since NCJRS cannot exercise control over the physical condition of the documents submitted, the individual frame quality will vary. The resolution chart on this frame may be used to evaluate the document quality.



MICROCOPY RESOLUTION TEST CHART


Microfilming procedures used to create this fiche comply with the standards set forth in 41CFR 101-11.504.

Points of view or opinions stated in this document are those of the author(s) and do not represent the official position or policies of the U.S. Department of Justice.

DATE FILMED

National Institute of Justice
United States Department of Justice Washington, D. C. 20531

2-11-82



U.S. Department of Justice National Institute of Justice

This document has been reproduced exactly as received from the This document has been reproduced exactly as received from the person or organization originating it. Points of view or opinions stated in this document are those of the authors and do not necessarily provided the provided of the National Institute of in this occurrent are mose of the authors and do not necessarily represent the official position or policies of the National Institute of

Permission to reproduce this copyrighted material has been

Arkansas Judicial Department

to the National Criminal Justice Reference Service (NCJRS).

Further reproduction outside of the NCJRS system requires permis-

CHIEF JUSTICE Richard B. Adkisson EXECUTIVE SECRETARY

> **Bob Lowery** 371-2295



### STATE OF ARKANSAS JUDICIAL DEPARTMENT

JUSTICE BUILDING LITTLE ROCK 72201

Honorable Richard B. Adkisson, Chief Justice Honorable Frank White, Governor and Members of the Seventy-Third General Assembly

Enclosed is the Sixteenth Annual Report (calendar year 1980) of the Arkansas Judicial Department.

Thanks is given to the untiring efforts of the various court officials and the staff who assisted in collecting, analyzing, and presenting this data.

It is hoped that this report will be of benefit in demonstrating some of the achievements of the Judicial Branch of our government while helping pinpoint areas of concern and need.

The caseloads continue to rise dramatically at both the trial and appellate levels. This means that the citizens of Arkansas face longer waits for the trial and resolution of their disputes. It is this factor of delay that understandably causes the greatest discontent with the Judiciary and brings into sharp focus the time-honored truism that "justice delayed is justice denied".

To meet the burgeoning rate of case filings and attendant delay, some obvious but not easy solutions appear: The number of judges in the courts can be significantly increased; the efficiency of the courts can be improved by the use of more modern equipment; and better administrative methods can be employed.

Whatever avenue is taken, the people of Arkansas will have to expend more funds, perhaps as much as \$2.50 or \$3.00 of every \$1,000.00 spent by the State, instead of the present \$1.60.

Respectfully,

Bob Lowery

Executive Secretary

BL/fw

ACOM

### TABLE OF CONTENTS

FOREWORD	iii
1980 in Review	iv
Judicial Council, Inc	iv
Continuing Judicial Education Course List	vi
Arkansas Judicial Department Organizational Chart	ix
Arkansas Court System—Route of Appeal	$\mathbf{X}^{-}$
THE SUPREME COURT	1
Supreme Court Time Survey	i
Supreme Court Boards and Committees	
Supreme Court and Court of Appeals Staff	6
Judicial Department Staff	7
Supreme Court Statistics	8
THE COURT OF APPEALS.	16
Court of Appeals Statistics	17
GENERAL JURISDICTION COURTS	25
Statistical Tables	25
Workload Graphs	32
Circuit, Chancery, and Probate Judges	37
Assignment of Judges	39
Comparative Tables	39
Trial Court Administration	42
Prosecuting Attorneys	43
Public Defenders	47
Statistical Table	48
Court Reporters	49
Clerks of the Courts	50
Circuit Court Statistics	53
Chancery Court Statistics	70
Probate Court Statistics	84
LIMITED JURISDICTION COURTS	87
County Courts	87
County Judges	89
Statistical Table	90
Juvenile Court Referees	91
Workload Graph	92
Courts of Common Pleas.	93
Municipal Courts	94
Municipal Judges and Clerks	94
Small Claims Divisions	98
Workload Graph	99
Municipal Court Statistics	100
City, Justice of the Peace, and Police Courts	109
City, Justice of the Peace, and Police Court Judges and Clerks	110
City, Justice of the Peace, and Police Court Statistics	112
Workload Graph	120
Budget Summary	121
Financial Granks	177

## **FOREWORD**

The Arkansas Court System maintains separate courts of law and equity. Judges of courts of law are designated Circuit Judges and those of courts of equity are designated Chancellors. Circuit Judges are elected to the bench by the voters of the respective judicial circuits every four years, and Chancellors are likewise elected to terms of six years.

Generally speaking, Circuit Judges preside over civil and criminal cases and hear appeals from courts of limited jurisdiction. Trial by jury is a matter of right in the Circuit Courts. Chancellors hear cases involving domestic relations matters, land disputes, reciprocal support actions, and other cases where equitable relief is sought. Trial by jury is not available as a matter of right in Chancery Courts. Chancellors also serve as probate judges, hearing cases involving wills, guardianships, adoptions, mental commitments, and other probate matters.

Cases appealed from the Circuit and Chancery Courts are taken to the Court of Appeals, with the exception of the following types of cases which are appealed directly to the Supreme Court:

- (a) All cases involving the interpretation or construction of the Constitution of Arkansas;
- (b) Criminal cases in which the death penalty, life imprisonment, or a cumulative sentence of more than 30 years imprisonment has been imposed;
- (c) Cases, other than appeals from the Worker's Compensation Commission or from the Board of Review created by the Employment Security Law, in which the validity, interpretation, construction or constitutionality of an act of the General Assembly, an ordinance of a municipality or county, or a rule or regulation of any court, administrative agency or regulatory body is in question; declaratory judgment actions pertaining to the validity or applicability of a rule of an agency subject to the Administrative Procedure Act under Ark. Stat. Ann. ss 5-705 (Repl. 1976); (Per Curiam 5/5/80);
- (d) Cases appealed from orders of the Arkansas Public Service Commission, the Arkansas Transportation Commission, and the Arkansas Pollution Control Commission, and cases involving rates for public utilities fixed by municipal authorities;
- (e) Appeals in cases based on petitions for post conviction relief under Rule 37 of the Arkansas Rules of Criminal Procedure;
- (f) Cases of quo warranto, prohibition, injunction, or mandamus directed to state, county or municipal officials or to circuit, chancery or probate courts;

- (g) Cases pertaining to elections and election procedures;
- (h) Cases involving the discipline of attorneys-atlaw and other cases arising under the power of the Supreme Court to regulate the practice of law:
- (i) Motions for rule on the clerk under Rule 5 of the Rules of the Supreme Court and Court of Appeals; and when the case in which the relief is sought has not previously been docketed in the Court of Appeals and a transcript filed, motions or petitions for writ of certiorari to complete the record and for admission to bail;
- (j) Cases in which the current appeal is a second or subsequent appeal following an appeal which has been decided in the Supreme Court;
- (k) Interlocutory appeals permitted by statute or by the Arkansas Rules of Civil Procedure or of Criminal Procedure;
- (l) Cases involving substantial questions as to usury:
- (m) Products liability cases (Per Curiam 1/28/80);
- (n) Cases involving oil, gas or mineral rights

Appeal cases decided by the Court of Appeals may not be appealed to the Supreme Court as a matter of right, but the Supreme Court may grant certiorari for review of such decisions.

The Arkansas public is also served by courts of limited jurisdiction, which are described later in this report. Perhaps the most important of these courts are the Municipal Courts, which number 118 and are the only courts of limited jurisdiction requiring a legally trained judge (some County Courts are, however, served by juvenile referees who are attorneys). Generally speaking, jurisdiction of a municipal court is county wide, and extends to traffic matters, misdemeanor criminal cases, and civil cases where the amount in controversy does not exceed \$300.00. As noted earlier, appeals from the courts of limited jurisdiction are made to the Circuit Court.

This report, covering all phases of the Arkansas Judicial System, carries statistics on the Supreme Court, Court of Appeals, courts of general jurisdiction, and courts of limited jurisdiction. Statistics regarding the offices of Public Defender in the state are also carried in order to reflect the extent to which defense services are provided for indigents in those areas which have established public defender offices. Those areas not served by public defenders continue the practice of appointed local attorneys to represent indigents. Other information reflecting a broad outline of the Arkansas Judicial System is contained herein.

A partial unification of the court system occurred in 1965 when the General Assembly passed Act 496 of 1965 in which the Chief Justice was designated the Administrative Director of the Judicial Department and Administrative Head of the entire court system. Act 496 also provided for the appointment of an Executive Secretary, by the Chief Justice, with the approval of the State Judicial Council, whose duties consist of assisting the Chief Justice in carrying out his administrative responsibilities.

One of the chief functions of the Arkansas Judicial Department is the collection, analysis, and publication of judicial statistics. The Judicial Department also conducts continuing judicial education programs for all levels of personnel in the state's court system.

The statistics contained within the report are supplied through quarterly reports from the Clerks of the courts of general jurisdiction and through semi-annual reports from courts of limited jurisdiction. Clerks of these courts are assisted from time to time by the staff of the Judicial Department.

#### 1980 IN REVIEW

The Arkansas Supreme Court received a new Chief Justice in the Election of Richard B. Adkisson, and two Associate Judges in the Election of Robert Dudley and Steel Hays.

The Arkansas Court of Appeals, which began functioning on July 1, 1979, had six new judges elected to the court. They are: Chief Judge Melvin Mayfield; Don Corbin; Tom Glaze; Lawson Cloninger; George Cracraft; and Jim Cooper.

Chief Justice Richard B. Adkisson has appointed Robert Lowery as Executive Secretary of the Arkansas Judicial Department. Mr. Lowery comes to the department from the private practice of law.

The Judicial Article Task Force, composed of judges, attorneys, prosecutors, law professors, and other experts in the Judicial and Legal fields, completed its study of the Arkansas Judicial System and made its final report to the Judicial Planning Committee. All reports by this committee are on file with the Arkansas Judicial Department.

An advisory committee of the Judicial Planning committee is in the final stage of completion of a Civil-/Chancery Benchbook.

The Civil/Chancery Benchbook Committee members are:

Circuit Judge William Enfield, Chairman Circuit Judge Gerald Brown Chancellor John Jernigan Chancellor Warren Kimbrough Combined Jurisdiction Judge, Gayle Ford Honorable Martin Gilbert Honorable Horace McKenzie

#### ARKANSAS JUDICIAL COUNCIL, INC.

The Arkansas Judicial Council is a voluntary asso-

cation of the Justices of the Supreme Court and the Judges of the Chancery and Circuit Courts. The annual meeting date of the Council is the second Friday of October of each year unless changed by the Board of Directors. In addition to the annual meeting, the Council also holds a meeting during the spring of each year.

Officers of the Council are:

President . . . . Circuit Judge William Enfield President . . . . Chancellor Lawrence Dawson Secretary/Treasurer . . . . . . Jack Jarrett

The Arkansas Bar Association is represented on the Council by a Liaison Committee appointed by the Bar Association President.

The members of the Liaison Committee are:

Chairman	···· Charles Carpenter
Member	Vincent Foster
Member	····· Vincent Foster
Manul	Phil Carrol
Member	Marvin Thaxton
Member	Pearlesta Hollingsworth

The Board of Directors of the Arkansas Judicial Council, Inc. is composed of:

Member Ci Member Circuit Member Circuit Member	Circuit Judge William Enfield Chancellor Lawrence Dawson reuit Judge Randall Williams Circuit Judge Gerald Pearson Judge Robert Hays Williams Chancellor Thomas Butt Chancellor Henry Yocum hancellor Nell Powell Wright
wiember	Chancellor Thomas Butt Chancellor Henry Yocum hancellor Nell Powell Wright

The Arkansas Judicial Council has had the benefit of the position of Judicial Council Coordinator as of January 1980. Mr. Jim Hankins of Pine Bluff is the Coordinator. The office of the Coordinator is located in Room 134 of the National Old Line Building. The phone number is 372-2051. Ms. Melissa Garner is serving as secretary to Mr. Hankins.

#### RETIREMENTS

Retired Chief Carleton Harris died on December 21, 1980. Justice Harris was elected to the position in November 1956 and assumed duties as Chief Justice on January 1, 1957. Before his retirement in January 1980, Justice Harris was elected National Chairman of the Conference of Chief Justices, was the recipient of the "Outstanding Lawyer Award" given by the Arkansas Bar Association and Arkansas Bar Foundation, received a "Distinguished Alumni Citation" from Cumberland School of Law, and served as chairman of the State-Federal Judicial Council in Arkansas.

Chief Justice John Fogleman retired on January 12, 1980. Justice Fogleman was appointed by Governor Bill Clinton to serve as Chief Justice until a successor to Carleton Harris could be elected. Justice Fogleman has served on the Supreme Court since January 1, 1967.

## HONORABLE CARLETON HARRIS



CHIEF JUSTICE 1957-1980

IN MEMORIAM

## CUMULATIVE LIST OF COURSES ATTENDED AT THE NATIONAL JUDICIAL COLLEGE AND THE AMERICAN ACADEMY OF JUDICIAL EDUCATION

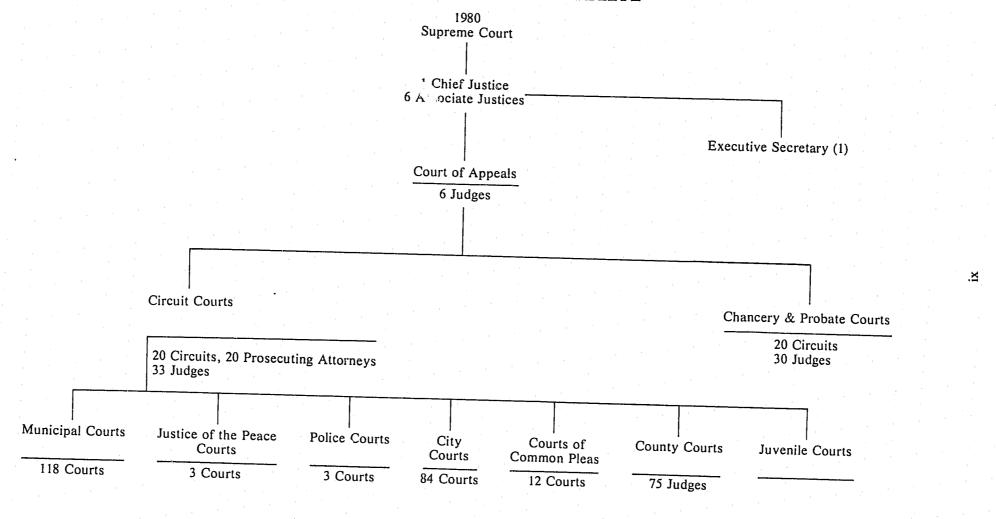
	AMERICAN ACADE	MY OF JUD	ICIAL EDUCATION	
JUDGE	CIRCUIT	SCHOOL	PROGRAM	YEAR
Richard B. Adkisson	6th Judicial	NJC	General Jurisdiction	1971
		NJC	Criminal Law	1974
		NJC	Criminal Evidence	1977
		AAJE	Appellate Judges	
			Writing Program	1980
Leroy Blankenship	16th Judicial	AAJE	Criminal Law	1979
20.0) 2		AAJE	Trial Judges Academy	1979
		NJC	General Jurisdiction	1980
Henry M. Britt	18th E. Judicial	NJC	General Jurisdiction	1971
110mg 111. 21.00	.om z. oda.om.	NJC	Faculty Advisor	1973
		NJC	Criminal Law,	1773
		1150	Sentencing, Probation	1973
		AAJE	Trial Judges Academy	1976
Gerald Brown	2nd Judicial	AAJE	Trial Judges Academy	1979
Thomas F. Butt	4th Chancery	NJC	General Jurisdiction	1971
i iloillas i . Dutt	4th Chancery	NJC	Graduate Session	1973
		NJC	Faculty Advisor	1973
James Chesnutt	18th E. Chancery	NJC NJC	General Jurisdiction	1977
	1st Chancery	NJC	General Jurisdiction	1978
George Cracraft	1st Chancery			19/0
		AAJE	Appellate Judges	1000
Tom E Dishu	6th Indiaint	NIC	Writing Program General Jurisdiction	1980
Tom F. Digby	6th Judicial	NJC		1967
Robert H. Dudley	3rd Chancery	NJC	General Jurisdiction	1971
		AAJE	Evidence I	1979
		AAJE	Evidence III	1979
		NJC	Graduate Criminal Law	1980
		AAJE	Appellate Judges	1000
OL 1 11 E11	16.1 7 11 1	MIC	Writing Program	1980
Charles H. Eddy	15th Judicial	NJC	General Jurisdiction	1979
William H. Enfield	19th Judicial	NJC	General Jurisdiction	1969
		NJC	Criminal Law, Sentencing	1971
		NJC	New Trends in the Law	1974
		NJC	Faculty Advisor	1976
		AAJE	Practicalities of Judging:	
			Jurisprudence and the Humanities	1978
		AAJE	Fact Finding, Decision-Making,	
			Communication,	
			Time Management, Stress and	
			Judicial Performance	1980
Gayle Ford	18th W Judicial	AAJE	Trial Judges	
	& Chancery		Academy	1976
		AAJE	Evidence I	1980
		AAJE	Criminal Law I	1980
		AAJE	Constitutional Criminal Procedure	1980
Tom Glaze	6th Chancery	NJC	General Jurisdiction	1978
	:	NJC	Graduate Evidence	1978
Jim Hannah	17th Chancery	AAJE	Trial Judges Academy	1978
		NJC	General Jurisdiction	1979
		NJC	Court Management	1980
:		NJC	Graduate Evidence	1980
George Hartje	20th Judicial	AAJE	Trial Judges Academy	1978
		NJC	General Jurisdiction	1979
Eugene Harris	11th Chancery	NJC	General Jurisdiction	1979

Lowber Hendricks	6th Judicial	AAJE	Trial Judges Academy
		ŊJC	Graduate Evidence
		AAJE	Evidence
		AAJE	Fact Finding, Decision Making,
			Communications,
			Stress and Judicial Performance
		AAJE	Law and Psychiatry
		AAJE	Evidence I
		AAJE	
		AAJE	
John G. Holland	12th Judicial	NJC-	General Jurisdiction
Paul Jameson	4th Judicial	NJC	General Jurisdiction
		NJC	Evidence
		NJC	Decision Making Process
		NJC	Civil Litigation
		NJC	Criminal Evidence
		NJC	Graduate Civil Litigation
		NJC	Graduate Criminal Evidence
Warren O. Kinbrough	12th Chancery	NJC	General Jurisdiction
Bernice Kizer	12th Chancery	NJC	General Jurisdiction
John Lineberger	4th Chancery	NJC	General Jurisdiction
		NJC	New Trends in the Law
		NJC	The Trial and Public
			Understanding
		NJC	Evidence
		NJC	The Judge and the Trial
		NJC	Faculty Advisor
Floyd Lofton J. Hugh Lookadoo	6th Judicial 9E Judicial	AAJE	Trial Judges Academy
	& Chancery	NJC	General Jurisdiction
		NJC	Criminal Law, Sentencing
		NJC	Decision-Making Process
		NJC	Decision-Making Skills
			and Techniques
Robert McCorkindale	14th Judicial	NJC	General Jurisdiction
		NJC	Graduate Evidence
Carl B. McSpadden	16th Chancery	NJC	General Jurisdiction
		NJC	Equitable Remedies
		NJC	Family Court Proceedings
Melvin Mayfield	13th Judicial	NJC	General Jurisdiction
		NJC	Faculty Advisor
		AAJE	Appellate Judges Writing Program
Richard Mobley	5th Chancery	NJC	General Jurisdiction
		NJC	Faculty Advisor
Gerald Pearson	2nd Judicial	NJC	General Jurisdiction
Charles Plunkett	13th Chancery	NJC	General Jurisdiction
Andrew Ponder	3rd Judicial	NJC	Faculty Advisor
Alex Sanderson	8th Chancery	NJC	General Jurisdiction
Dan D. Stephens	20th Chancery	NJC	The Judge and the Trial
		AAJE	Fact Finding, Decision-Making, Communication, Time Management
H A Toulan	1146 1	NUC	Stress and Judicial Performance
H.A. Taylor	11th Judicial	NJC	General Jurisdiction
		NJC	Evidence
		NJC	Decision-Making Process
		NJC	The Judge and the Trial
Maria Tarah	151 61	AAJE	Trial Judges Academy
Van Taylor	15th Chancery	NJC	General Jurisdiction
Cecil Tedder	17th Judicial	AÁJE	Trial Judges Academy

vii

Royce Weisenberger	8th Chancery	NJC AAJE AAJE	Family Law Evidence I Fact Finding, Decision-Making, Communication, Time Management, Stress and Judicial Performance	1975 1980
Perry Whitmore	6th Judicial	NJC	General Jurisdiction	1979
Randall Williams	11th Judicial	NJC	General Jurisdiction	1971
		NJC	Criminal Law, Sentencing	1975
		AAJE	Fact Finding, Decision-Making,	
			Communication, Time Management, Stress & Judicial Performance	1980
Robert H. Williams	5th Judicial	NJC AAJE	General Jurisdiction Evidence	1979 1980
Nell P. Wright	14th Chancery	NJC NJC	General Jurisdiction Evidence	1976 1979
		AAĴE	Fact Finding, Decision-Making, Communication, Time Management, Stress & Judicial Performance	1980
Henry Yocum, Jr.		NJC	General Jurisdiction	1969
ABBREVIATIONS:	NJC—National Judici			
	AAJE—American Aca	ademy of Judicial	Education	

## ARKANSAS JUDICIAL DEPARTMENT ORGANIZATIONAL CHART




(1) Administrative duties in connection with all courts.

## ARKANSAS COURT SYSTEM Route of Appeal

#### SUPREME COURT 7 Justices Jurisdiction: (1) Appellate Jurisdiction over those cases from Circuit, Chancery, and Probate Courts - Construction or interpretation of Arkansas Constitution, Acts, Municipal or County Ordinances, Rules of Courts and Administrative Agencies. - Criminal Appeals involving imposition of sentences of more than 30 years imprisonment, and post-conviction relief petitions. — Appeals from Arkansas Public Service, Transportation, and Pollution Control Commission. - Petitions for Writs of Quo Warranto, Prohibition, Injunction, Mandamus, and Certiorari. - Election cases and attorney discipline. - Cases in which there is a prior decision by the Supreme Court. — Usury cases. - Products Liability cases. (2) Appellate jurisdiction over those appeals from the Court of Appeals certified for COURT OF APPEALS 6 JUDGES Jurisdiction: - Appellate jurisdiction over cases from Circuit, Chancery, and Probate Courts, except those cases appealed directly to the Supreme Court. CIRCUIT COURTS (20) CHANCERY AND PROBATE COURTS (20) 33 Judges 30 Judges Jurisdiction: Jurisdiction: Courts of equity (land disputes, domestic re-lations, etc.). Hears probate matters and - Civil cases over \$100. - Original jurisdiction in criminal. - Juvenile. adoptions. Hears appeals de novo. Jury trials. No jury trial. MUNICIPAL COURTS (118) COUNTY COURTS (75) 98 Judges 75 Judges, 55 juvenile referees Jurisdiction: - Contract under \$300. Property recovery - Original jurisdiction in county taxes, county expenditures, and claims against county. under \$300. Property damage under \$100. - Felony preliminaries. Misdemeanors. Bastardy proceedings. No jury trial. - Juvenile. No jury trial. COURTS OF COMMON PLEAS (12) JUSTICE OF THE PEACE COURTS (3) County Judges serve 3 Judges Jurisdiction: Jurisdiction varies: - Contract under \$300. Property recovery - Contracts and other civil matters under under \$300. Property damage under \$100. \$1,000 not involving title to property. - Felony preliminaries. Misdemeanors. Jury trials. Six-man jury trial. CITY COURTS (84) POLICE COURTS (3) 3 Judges 76 Judges Jurisdiction: Jurisdiction: - Civil cases under \$300. Civil cases under \$300. Misdemeanors and city ordinance violations. Misdemeanors and city ordinance violations. No jury trial. No jury trial.

## THE ARKANSAS SUPREME COURT 1981



Dudley, J.

Hickman, J.

Smith, J.

Adkisson, C.J.

Holt, J.

Purtle J.

Hays, J.

CHIEF JUSTICE Richard B. Adkisson

ASSOCIATE JUSTICES

George Rose Smith Frank Holt

Darrell Hickman John I. Purtle

Robert H. Dudley Steele Hays

## ARKANSAS SUPREME COURT

The Arkansas Supreme Court was established by the Constitution of 1874, Article Seven. Section Four of Article Seven sets forth the jurisdiction and powers of the Supreme Court, and establishes in the Court "...general superintending control over all inferior courts of law and equity..." and grants it appellate jurisdiction only, although Section Five provides that "The Supreme Court shall make rules regulating the practice of law and the professional conduct of attorneys at law."

The composition of the Supreme Court changed in 1981 with the January retirement of Chief Justice John Fogleman and the expiration of terms of appointed Associate Justices; Richard L. Mays and John F. Stroud, Jr. Circuit Judge Richard B. Adkisson was elected as Chief Justice. Robert Dudley and Steele Hays were elected Associate Justices.

The Arkansas Supreme Court's total workload is measured in terms of appeals, petitions, and motions (excluding those for extension of time) of which final disposition is made during a calendar year. Workload is also measured in another fashion: total majority opinions written denominated into a per-justice average.

The workload of the Supreme Court has been altered by the establishment of the Arkansas Court of Appeals which has been in existence over a year and a half. Jurisdiction of the intermediate appellate court was delineated by Rule 29 of the Supreme Court and Court of Appeals. However, in an attempt to equalize the workload of both courts, Rule 29 has been amended to eliminate certain cases from the jurisdiction of the Court of Appeals. The result of the amendment has been fluctuation in caseload.

A barometer for measuring the efficiency of the court's operation in dealing with its workload is its currency, that is, whether all cases under submission are concluded prior to the summer recess. Over the years the Arkansas Supreme Court has compiled a remarkable record in remaining current.

The Supreme Court's workload of 1,084 dispositions during calendar year 1980 is a decrease of 13% from the 1,234 dispositions in 1979.

The 512 appeals decided by the court during 1980 is also a decrease from the 1979 statistics by 23%. Criminal appeals filed increased from 198 in 1979 to 270 in 1980. Criminal terminations increased from 175 to 218 in 1980. Civil appeals filed increased from 317 in 1979 to 323 in 1980, a total of 6 cases. The number of civil appeals decided decreased from 309 in 1979 to 294 in 1980, a total of 15 cases. The filings and

terminations will continue to fluctuate from year to year until the cases heard by the Supreme Court and Court of Appeals remain constant.

Total petitions ruled on during 1980 was 312, an increase of 22% over the 1979 level. Criminal petitions increased by 24% while civil petitions increased by 20%. The total number of 1980 criminal and civil petitions filed were 146 and 166, respectively. Substantive motions processed during 1980 increased by 10%. Motions for extension of time decreased by 24% during the year.

The seven justices of the Supreme Court wrote an average of 50 opinions each during 1980, compared with 64 opinions each during 1979; these figures do not include per curiams. The total of 374 majority opinions, including per curiams, represents an average of 53 opinions per justice in 1980. In addition to the majority opinions, 141 other written opinions were also filed by the justices; this figure includes 95 dissenting, 35 concurring, and 11 dissenting in part/concurring in part. The grand total of all written opinions during 1980 was 515, or an average of 74 per justice.

#### SUPREME COURT TIME SURVEY

The Judicial Department has been tracking selected cases through the Supreme Court in order to provide information relating to the amount of time required to process cases through the court system. In addition, this survey is aimed at providing a glimpse at the amount of time required in lower courts and in administrative agency review boards to try those cases which are eventually appealed to the Supreme Court. It is recognized that the amount of time required to process these cases in Circuit and Chancery Courts and through the review boards of administrative agencies is in all likelihood greater than the time required to process the ordinary case which is not appealed. This is due to the generally more complex questions of fact, law and procedure which exist in cases appealed to the Supreme Court.

The number of cases comprising the survey does not represent all matters presented to the Supreme Court during the calendar year 1980; certain cases were discarded due to the exceptional circumstances which tended to skew the statistical objectives of the survey. Supreme Court Cases transferred to the Court of Appeals under Supreme Court Rule 29, and Court of Appeals cases certified for review to the Supreme Court under Rule 29 have been excluded from this survey of 1980 cases. Supreme Court cases dismissed on motion or rule have also been excluded to avoid

skewing this survey's statistical objectives. Overall, the number of appeals comprising the survey represents a measurable percentage of those matters decided by the Supreme Court during the calendar year 1980.

#### Precedence of Criminal Cases

It should be noted that, under Rule 36.2 of the Arkansas Rules of Criminal Procedure, appeals in criminal cases take precedence over all other business of the Supreme Court. It is apparent from the survey information following that criminal cases are processed through the Supreme Court in less time than civil cases, as required by the above rule.

#### Continuances

Part of the time required to process cases in the Arkansas Supreme Court is due to granting of continuances. Generally speaking, appellants request longer time extensions than appellees and are granted same. Since the Supreme Court Clerk may grant only one time extension per party without written motion, and then not in excess of seven days, the Supreme Court grants longer time extensions than does the Court Clerk. It should be noted that any request for an extension of time in excess of seven days must be in the form of a written motion to the Court, and that, after the Court has granted such a motion, a party may not request the Clerk to grant an additional seven days' extension.

#### I. Criminal Cases

During 1980, the Judidical Department surveyed a total of 116 criminal cases decided by the Supreme Court; 13 of those cases were decided after oral argument.

#### A. CASES WITHOUT ORAL ARGUMENT

It took an average of 192 days, or roughly six months, one week, and two days to process each of the 103 cases in Circuit Court. An average of 227 days (roughly seven months and three weeks) elapsed between trial of these cases and filing of the record with the Supreme Court. Once the record was filed with the Court, it took nearly 178 days (about six months) before the average case was submitted for decision. Once submitted, it took an average of just over 21 days before decision by the Supreme Court.

The average time from record filing to decision by the Court was 199 days, which translates roughly into six months, two weeks, and five days. The average time required to process the 103 surveyed cases from filing to decision (total time in the Court System) was 618 days per case, or about one year and 8 months.

The average number of days each of the 103 cases was continued on motion of appellant was almost 28 days. The average number of days each of those cases was continued on motion of appellee was roughly 23

days. The following table reflects the information on Criminal cases without oral argument discussed above:

	Average # _ Days
Time Sequence	Per Case
a. filing to trial	192
b. trial to record filing	227
c. record filing to submission	178
d. submission to decision	21
record filing to decision	199
TOTAL, filing to decision	618

Average number days each case continued on motion of appellant = 28

Average number days each case continued on motion of appellee = 23

#### B. CASES WITHOUT ORAL ARGUMENT

It took an average of 177 days, or roughly six months, to process each of the 13 cases in Circuit Court. An average of about 166 days (5½ months) elapsed between trial of these cases and filing of the record with the Supreme Court. Once the record was filed with the Court, it took 200 days (about 6½ months) before the average case was submitted for decision. Once submitted, it took an average of just over 19 days before decision by the Supreme Court.

The average time from record filing to decision by the Court was almost 220 days, which translates roughly into seven months and ten days. The average time required to process the 13 surveyed cases from filing to decision (total time in the court system) was 562 days per case, or about one year, six months, and two weeks.

The average number of days each of the 13 cases was continued on motion of appellant was 30 days. The average number of days each of those cases was continued on motion of appellee was roughly 27 days. The following table reflects the information on Criminal cases with oral argument discussed above:

Time Sequence	Average # Days Per Case
a. filing to trial	177
b. trial to record filing	166
c. record filing to submission	200
d. submission to decision	19
record filing to decision	219
TOTAL filing to decision	562

Average number days each case continued on motion of appellant = 30

Average number days each case continued on motion of appellee = 27

It should be noted that criminal cases in which oral argument is requested take precedence over criminal cases without oral argument. As is apparent from the statistical table above, criminal cases orally argued are processed through the Supreme Court in less time than are criminal cases without oral argument.

#### II. Civil Cases

During 1980, the Judicial Department surveyed a total of 81 Civil Cases decided by the Supreme Court; 62 of those cases were decided without oral argument and 19 of those cases were decided after oral argument.

#### A. CASES WITHOUT ORAL ARGUMENT

It took an average of 261 days, or roughly eight months and three weeks, to process each of the 81 cases in Circuit or Chancery Court. An average of almost 205 days (roughly seven months) elapsed between trial of these cases and filing of the record with the Supreme Court. Once the record was filed with the Court, it took nearly 130 days (about four months) before the average case was submitted for decision. Once submitted, it took an average of just over 25 days before decision by the Supreme Court.

The average time from record filing to decision by the Court was roughly 155 days, which translates into five months. The average time required to process the 62 surveyed cases from filing to decision (total time in the court system) was 621 days per case, or about one year, eight months and two days.

The average number of days each of the 62 cases was continued on motion of appellant was 19 days. The average number of days each of those cases was continued on motion of appellee was roughly 9 days. The following table reflects the information on Civil cases without oral argument discussed above:

Time Sequence	Average # Days Per Case
a. filing to trial	261
b. trial to record filing	205
c. record filing to submission	130
d. submission to decision	25
record filing to decision	155
TOTAL, filing to decision	621

Average number days each case continued on motion of appellant = 19

Average number days each case continued on motion of appellee = 9

#### B. CASES WITH ORAL ARGUMENT

It took an average of 299 days, or roughly ten months, to process each of the 19 cases in Circuit or Chancery Court. An average of almost 163 days (roughly five months and two weeks) elapsed between trial of these cases and filing of the record with the Supreme Court. Once the record was filed with the Court, it took 177 days (about six months) before the average case was submitted for decision. Once submitted, it took an average of just over 35 days before decision by the Supreme Court.

The average time from record filing to decision by the Court was roughly 212 days, which translates into seven months and two days. The average time required to process the 19 surveyed cases from filing to decision (total time in the court system) was 674 days, or about one year, ten months, 1 week and two days.

The average number of days each of the 19 cases was continued on motion of appellant was 29 days. The average number of days each of those cases was continued on motion of appellee was roughly 21 days. The following table reflects the information on Civil cases with oral argument discussed above:

Time Sequence	Average # Days Per Case
a. filing to trial	299
b. trial to record filing	163
c. record filing to submission	177
d. submission to decision	35
record filing to decision	212
TOTAL, filing to decision	674

Average number days each case continued on motion of appellant = 29

Average number days each case continued on motion of appellee = 21

The Supreme Court hears oral arguments on two cases per week. As required by Arkansas Criminal Procedure Rule 36.2, oral arguments in criminal cases are set before oral arguments in civil cases. As a result of this procedure, opinions in civil cases without oral argument are handed down by the Supreme Court in less time than those opinions in civil cases orally argued before the Court, as can be noted by the above statistical tables on civil cases.

## SUPREME COURT BOARDS AND COMMITTEES

The Supreme Court, by constitutional authority, by statute, and by court order is responsible for and supervises the activities of several committees and one board; these are as follows:

## STATE BOARD OF LAW EXAMINERS (3 year term)

Congressional District			Term
District			Expires

FIRST	Don M. Burge,	
	Blytheville	9/30/81
	Carrold Ray,	, ,
1	Marianna	9/30/82
SECOND	Fred Briner, Benton	9/30/81
	Fred Ursery, Little Rock	9/30/82
THIRD	Frank Huckaba,	• •
•	Mountain Home	9/30/82
	J. Michael Shaw,	
	Fort Smith	9/30/83
FOURTH	William Prewett,	
	El Dorado	9/30/83
	Kenneth Johnson, Dumas	9/30/82
AT LARGE	John W. Walker,	
	Little Rock	9/30/83
	Josephine Hart, Batesville	9/30/83
	Don Schnipper,	
	Hot Springs	9/30/82
Mr Stenhen E	Safly Evacuting County	

Mr. Stephen E. Safly, Executive Secretary State Board of Examiners P.O. Box 5133 Little Rock, Arkansas 72205 Phone (501) 375-8693

#### UNAUTHORIZED PRACTICE OF LAW COMMITTEE

Leroy Autrey, 4th Congressional District Eugene Schieffler, 1st Congressional District Zack Wilson, 2nd Congressional District Jerry Pinson, 3rd Congressional District Mel Orender, Member-at-Large Jerry Fleming, Member-at-Large Wayne Hartsfield, Member-at-Large

## CLIENT SECURITY FUND (5 year term)

	( )	
Congressional District FIRST	C.B. Nance,	Term Expires
SECOND THIRD	West Memphis Neva Talley, Little Rock Robert Dawson,	6/30/84 6/30/85
FOURTH AT LARGE	Fort Smith Worth Camp, El Dorado Wendell Hall, Benton	6/30/81 6/30/82 6/30/85
	Ms. Neva Talley 722 West Markham Little Rock, AR 72201 Phone: 372-2756	· • • · · · · · · · · · · · · · · · · ·
SECRETARY:	Wendell Hall 501 N. Main Benton, AR 72015 Phone: 778-7491	

#### COMMITTEE ON PROFESSIONAL CONDUCT

The Committee on Professional Conduct receives and investigates complaints against attorneys who are

charged with professional misconduct. Activity of this Committee is financed by a portion of the annual license fees. Members of the Committee are:

#### (7 year term)

Congressional District		Term Expires
FIRST	Caldwell T. Bennett,	Dapires
SECOND	Batesville	12/31/82
BECOME	Jerry Winston Cavaneau,	
THIRD	Searcy Walter Niblock,	10/01/84
	Fayetteville	12/31/86
FOURTH	Clint Huey, Warren	12/31/83
AT LARGE	Susan Miller, Little Rock	12/31/86
	James W. Steinsiek,	
	Blytheville	2/12/82
	Dale Price, Little Rock	2/12/82

The Executive Secretary is Mr. Taylor Roberts, whose address is 364 Prospect Building, 1501 North University, Little Rock, AR 72207.

The Chairman is Walter Niblock, 20 East Mountain Street, P.O. Drawer 818, Fayetteville, AR 72701.

#### MODEL JURY INSTRUCTIONS

Two committees exist which are charged with the preparation of Model Jury Instructions.

Work of the Committee on Civil Jury Instructions was completed several years ago; however, the committee remains active for the purpose of updating and revising the instructions as needed, and has completed publication of a revised edition of the Arkansas Model Jury Instructions (Civil), cited as AMI. Members of the committee are:

Winslow Drummond, Little Rock, Chairman Philip S. Anderson, Jr., Little Rock W.H. Arnold, III, Texarkana Justice Lyle Brown, (retired), Hope Philip Carroll, Little Rock Hon. Henry Woods, Little Rock Robert L. Jones, Jr., Fort Smith Dale Price, Little Rock W.B. Patman, Fayetteville Jacob Sharp, Jr., Little Rock Justice George Rose Smith, Little Rock Prof. Frederic K. Spies, Little Rock Paul B. Young, Pine Bluff

Work of the Committee on Model Jury Instructions (Criminal) was begun and then halted temporarily until the completion of the work of the Criminal Code Revision Commission. With the adoption of Arkansas' new Criminal Code and Rules of Criminal Procedure, the Committee continued its work with funding assistance from the Arkansas Crime Commission. The Committee has completed its work and the instructions were published in 1979. Members

of the Committee are:

Bill Wilson, Little Rock, Chairman Justice George Rose Smith, Little Rock Judge William Lee, (retired), Clarendon Wayne Matthews, Pine Bluff Jack L. Lessenberry, Little Rock John C. Calhoun, Jr., Little Rock Judge Harrell Simpson, (retired), Pocahontas Judge Bill Enfield, Bentonville Rafael Guzman, Fayetteville Frank Newell, Little Rock Frederick S. Ursery, Little Rock, Executive Secretary

#### COMMITTEE ON RULES OF PLEADING, PRACTICE, AND PROCEDURE

Act 38 of 1973 provides that the Supreme Court shall promulgate rules of pleading, practice and procedure for civil cases which will supplant the present Code of Civil Procedure. The Court appointed the Committee in 1974 to prepare the Court's consideration rules governing pleading, practice, and procedure in civil cases in all courts of the state, and prescribing the time for and manner of taking appeals. The committee has completed its work and the proposed rules were filed with the Supreme Court on November 16, 1977. The rules, adopted as modified by the Supreme Court on December 18, 1978, became effective on July 1, 1979.

Members of the committee are:

Judge Andrew Ponder, Newport, Chairman David Blair, Batesville Judge Thomas Butt, Favetteville Judge William H. Enfield, Bentonville John P. Gill, Little Rock Wendell Hall, Benton Phil Hicky, Forrest City Frank J. Huckaba, Mountain Home Steve A. Matthews, Pine Bluff William D. Newbern, Fayetteville Judge Alex Sanderson, Texarkana Dennis Shackleford, El Dorado W.H. Sutton, Little Rock Walter B. Cox, Fayetteville

Project Director: Walter B. Cox Attorney At Law P.O. Box 477 Fayetteville, AR 72701

#### ARKANSAS STATUTE REVISION COMMISSION

This Commission, established by statute (Act 1945, No. 50) is responsible for publishing the various amendments to the statutes of Arkansas. Members are: Ex-Officio, David Epstein, Dean, University of Arkansas Law School, Fayetteville; Fx-Officio, Robert K. Walsh, Dean, University of Arkansas at Little Rock Law School; Ex-Officio, Honorable Steve

Clark, Attorney General. Members of the Committee appointed by the Supreme Court are:

4-Year Term	Torm Familia
W.H. Sutton	Term Expire
	June 30, 198
Arnold Williams	
	June 30, 198
Thomas Harper	
- nomus riarper	June 30, 198

#### JUDICIAL PLANNING COMMITTEE

The Judicial Planning Committee was created in December 1976, by per curiam order of the Supreme Court. The duties of the Judicial Planning Committee, as set forth in such per curiam order, are to "perform research and make recommendations on a long-range basis to improve the administration of justice in the Courts of Arkansas...prepare an annual master plan and a multi-year plan for improving the state court system and...incorporate into its plans special provisions pertaining to criminal justice in the Courts...review applications to the Law Enforcement Assistance Administration for assistance in court projects...establish priorities for improving the state court system, and to develop and coordinate programs for improving the courts." Accordingly, the committee has adopted the following goals and objectives:

- (a) Define, develop, and coordinate programs and projects for the improvement of the courts.
- (b) Establish priorities for the improvement of the
- (c) Develop an annual state judicial plan for the improvement of the courts to be submitted to the Arkansas Crime Commission for incorporation into the comprehensive LEAA statewide plan.
- (d) Make recommendations to the Arkansas Crime Commission for the funding of court programs and projects.
- (e) Consider and evaluate all requests from the courts for LEAA financial assistance.

In order to insure representation of all facets of the court system upon the committee, the per curiam order requires there be 17 members composed as follows: One Supreme Court Justice, who serves as chairman of the committee; the Attorney General or his designee; four Circuit Judges; four Chancellors; three Municipal Judges; one Prosecuting Attorney; one criminal desense attorney or public desender; and two practicing attorneys. The members of the committee serve two-year terms. At the present time, the membership of the committee is:

Supreme Court Justice and Chairman	Frank Holt	1.
Attorney General's Designee	vacant	
Circuit Judges	Tom F. Digby	

	Robert H. Williams
Chancellors	Thomas F. Butt vacant Eugene S. Harris James Chesnutt
Municipal Judges	Lindsey Fairley Charles Yingling, Jr. Milas Hale
Prosecuting Attorney	vacant
Criminal Defense Attorney	Jack Lessenberry
Attorneys	William H. Sutton James H. McKenzie

Randali Williams

#### JUDICIAL ETHICS COMMITTEE (4 year term)

Committee members and the appointing agency are:

	Term Expires	
Governor	J. Gaston Williamson,	
House	(Chairman) Little Rock 12/21/84 Walter Niblock,	
House	Fayetteville 12/21/82 Jake Brick, West Memphis 12/21/84	
Senate Senate	Dale Price, Little Rock 12/21/82 Don Smith, Pine Bluff 12/21/84	

#### STATE-FEDERAL JUDICIAL COUNCIL FOR ARKANSAS

Honorable Richard B. Adkisson, Chief Justice,
Supreme Court, Chairman
Honorable J. Smith Henley, Judge, U.S. Eighth
Circuit Court of Appeals, Vice Chairman
Honorable G. Thomas Eisele, Chief Judge, U.S.
District Court, Eastern District
Honorable Paul X. Williams, Chief Judge, U.S.
District Court, Western District
Honorable Melvin Mayfield, Chief Judge, Arkansas
Court of Appeals
Honorable William Enfield, Circuit Judge, President,
Arkansas Judicial Council
Mr. Robert Lowery, Executive Secretary, Arkansas
Judicial Department, Acting Secretary
Honorable Steve Clark, Attorney General

Honorable J. Frank Holt,	Expires
Associate Justice Honorable John I. Purtle,	1/27/82
Associate Justice	1/27/82
Honorable Robert Hays Williams, Circuit Judge, 5th Circuit	1/27/82
Honorable Charles H. Eddy, Circuit Judge, 15th Circuit	1/27/82

Honorable Leroy Blankenship, Circuit Judge, 16th Circuit 1/27/82 Honorable George Hartje, Circuit Judge, 20th Circuit 1/27/82

#### STATE JUDICIAL RETIREMENT BOARD

Term

(Elected by Arkansas Judicial Council) (6 year term)

Justice		Expires	
Darrell Hickman,			
Chairman Circuit Judge	Supreme Court	10/31/82	
	12th Judicial Circuit	10/31/84	
C. Mel Carden	7th Judicial Circuit	10/31/86	

Ex-Officio Secretary:

Mr. Robert Lowery, Executive Secretary Arkansas Judicial Department Justice Building Little Rock, AR 72201

#### SUPREME COURT JUSTICES LAW CLERKS AND SECRETARIES

Chief Justice Richard Adkisson (term expires 12/31/84) Jack Ruple, Clerk Gayle Peters, Secretary

Justice George Rose Smith (term expires 12/31/86) Larry Brady, Clerk Mary DuVal, Secretary

Justice Frank Holt (term expires 12/21/84) Helen Dupre, Clerk Hilda Thomas, Secretary

Justice Darrell Hickman (Term expires 12/31/82) Nancy McDonough, Clerk Muriel Langston, Secretary

Justice John I. Purtle (term expires 12/31/82) Dana West, Clerk Maude Parkman, Secretary

Justice Robert Dudley (term expires 12/31/88) Jan Getty, Clerk Sue Riley, Secretary

Justice Steele Hays (term expires 12/31/82) Paul Gordon, Clerk Fannie Peele, Secretary

#### SUPREME COURT STAFF

Clerk Chief Deputy Clerk Deputy Clerk Deputy Clerk	Dona Williams Robin Henderson Vernon Dutton Janie Owen
- charty citeria	Janie Owen

Term

Librarian Assistant Librarian Court Reporter Assistant Court Reporter Jacqueline Wright
Bill Somers
Clyde Calliotte
Diane Graham

## COURT OF APPEALS JUDGES LAW CLERKS AND SECRETARIES

Chief Judge Melvin Mayfield (term expires 12/31/88) Sheila Wharton, Clerk Mary Mayfield, Secretary

Judge Don Corbin (term expires 12/31/88)
Randy Hightower, Clerk
Donna Yearby, Secretary

Judge Lawson Cloninger (term expires 12/31/86) Joni Jackson, Clerk Polly Browning, Secretary

Judge Jim Cooper (term expires 12/31/86) Keith Moser, Clerk Judy Cooper, Secretary

Judge Tom Glaze (term expires 12/31/84) Vickie Young, Clerk Mary Hull, Secretary

Judge George Cracraft (term expires 12/31/84) Betty Anderson, Clerk Linda Worstell, Secretary

#### COURT OF APPEALS STAFF

Deputy Clerk Deputy Clerk Leslie Steen Christy Scales

#### CRIMINAL JUSTICE COORDINATOR

Sue Newberry, Coordinator Tami Holman, Secretary

#### JUDICIAL DEPARTMENT STAFF

Chief Justice Richard B. Adkisson,
Administrative Director of All Courts
Bob Lowery, Executive Secretary
Jack Jarrett, Deputy Executive Secretary
John Stewart, Court Planner
Keith Caviness, Research Center Director
Janet Patterson, Financial Officer
Regina James, Data Auditor
Pat Hall, Data Auditor
Steve Spikes, Data Auditor
Terri Schafer, Programmer
Peter Neathery, Programmer
Peter Neathery, Programmer
Patty Allen, Secretary
Teresa Baldridge, Secretary
Fran Welch, Secretary
Denise Bowen, Secretary

#### SPECIAL JUSTICES-1980 SUPREME COURT

Robert T. Dawson
Richard B. Shaw
Jimason J. Daggett
William I. Prewett
James B. Blair
Allen W. Bird II
Ben Core
William C. Bridgforth
John R. Elrod
George Pike, Jr.
Guy Amsler, Jr.
Walter Davidson
H. William Allen
A.D. McAllister, Jr.

#### SPECIAL JUDGES-1980 COURT OF APPEALS

J. Fred Jones Warren E. Wood

#### ARKANSAS SUPREME COURT 1980 APPEALS

			CRIMINAL				CIVIL			
Disposition	Post Conv.	Cap. Felony	Other Felony	Misdemeanor	Total	Law	Equity	Probate	Total	Grand Total
Affirmed	8	3	84	0	95	57	46	7	110	205
Reversed	1	0	11	0	12	13	7	0 ,	20	32
Reversed and Remanded	3	3	34	0	40	20	15	1	36	76
Dismissed without Opinion	6	1 .	45	1	53	75	23	2	100	144
Affirmed in part, Reversed in part	0	. 0	5	0	5	6	3	. 0	9	14
Affirmed in part and Remanded	0	0	0	0	0	0	0	0	0	0
Reversed and Dismissed	0	0	3	0	3	1	1 1 1 1 1 1 1 1 1 1 1 1 1 1 1 1 1 1 1	0	2	5
Affirmed as Modified or on Condition	2	0 2	4	0	6	3	4	0	7	13
Dismissed with Opinion	0	0	0	0	0	5		0	6	6
Remanded	- 0	. 1	1	0	2	1	0.	0	1	3 .
Reversed with Directions	0	0	0	0	0	0	0	0	0	0
Transferred to Supreme Court under Rule 29	0	0	2	0	2	2		0	3	5
TOTAL	20	8	189	I	218	183	101	01	294	512
Oral Arguments	0	8	9	0	17	30	21	0	51	68

8

7

#### ARKANSAS SUPREME COURT 1980 PETITIONS

<b>~</b> ·		
Cri	mina	Ł

		Ciminai			1
	Pending				Pending
		Filed	Term	inated	
			Granted	Denied	
CERTIORARI	2	32	25	5	4
HABEAS CORPUS	0	1.	0	1	0
PROHIBITION	3	12	5	8	2
MANDAMUS	1	6	1	6	0
REHEARING	5	38	1	42	0
POST CONVICTION	1	7	1	6	1
REVIEW OF COURT OF APPEALS DECISION	0	4	1	2	1
OTHER PETITIONS	3	40	20	22	1
			54	92	
TOTAL PETITIONS	15	140	14	16	9

#### Civil

	Pending				Pending
		Filed	Term	inated	
			Granted	Denied	
CERTIORARI	2	14	8	6	2
PROHIBITION	1	11	7	4	l. 1.
MANDAMUS	0	4	3	1	0
REHEARING	12	89	8	86	7
REVIEW OF COURT OF APPEALS DECISION					
HABEAS CORPUS	0	1	0	1	0
OTHER PETITIONS	3	45	12	30	6
			38	128	
TOTAL PETITIONS	18	164	16	56	16

## ARKANSAS SUPREME COURT MOTIONS

## (Excluding time extensions) 1980

	Pending			Terminated	
		Filed	Termi		
CRIMINAL			Granted	Denied	
Capital Felony	. 1	32	29	3	1
Other Felony	19	230	197	32	20
Misdemeanor	1	1.	0	1	1
Post Convictions	3	13	13	1	2
SUBTOTAL	24	276	239	37	24
CIVIL					
Law	12	58	36	27	7
Equity	10	47	33	21	3
Probate	2	3	4	1	0
SUBTOTAL	24	108	73	49	10
TOTAL	48	384	312	86	34

#### ARKANSAS SUPREME COURT TIME MOTIONS 1980

	, =====================================		
	Filed	Teri	minated
Clerk	Court	Cierk	Court
0	0	0	. 0
23	51	23	50
14	23	14	23
251	216	249	211
288	290	286	284
11	5	11	5
66	52	66	52
92	39	91	36
169	96	168	93
457	386	454	377
	Clerk  0 23 14 251 288	0 0 23 51 14 23 251 216 288 290 169 96	Clerk         Court         Cierk           0         0         0           23         51         23           14         23         14           251         216         249           288         290         286           11         5         11           66         52         66           92         39         91           169         96         168

#### ARKANSAS SUPREME COURT APPEALS 1980

CRIMINAL	Pending 1-1-80	Filed	Terminated	Pending 12-31-80
Post Conviction	13	6	20	7
Capital Felony	5	16	8	13
Other Felony	40	157	189	. 6
Misdemeanor	11	81	1	81
SUBTOTAL	59	270	218	107
CIVIL				
Law	29	201	183	43
Equity	33	103	101	35
Probate	2	19	10	11
SUBTOTAL	64	323	294	89
GRAND TOTAL	123	593	512	196

#### ARKANSAS SUPREME COURT WRITTEN OPINIONS 1980

		witi join					Dissents and concurrences without written opinion or joined in written opinion of another justice		
	Majority	Dissenting	Concurring	Dissenting in part, Concurring in part	TOTAL	Dissenting Dissenting in part,	Concurring in part		
Mays, J.	40	13	1	0	54	18	3 5		
Smith, J.	54	3	6	0	63	4	0		
Fogleman, J.	49	15	13	4	81	13	3		
Stroud, J.	46	19	2	4	71	12	1 4		
Holt, J.	52	1	0	0	53	3 (	1		
Hickman, J.	53	11	7	ı	72	15	3 6		
Purtle, J.	49	31	, 5	2	87	6	2 1		
Special Justices	9	2	1	0	12		1		
TOTAL	352	95	35	11	493	72 10	) 21		
Per Curiam	22								
GRAND TOTAL	374	95	35	11	515	72 10	) 21		

PUBLISHED MAJORITY OPINIONS: 373
UNPUBLISHED MAJORITY OPINIONS: 1

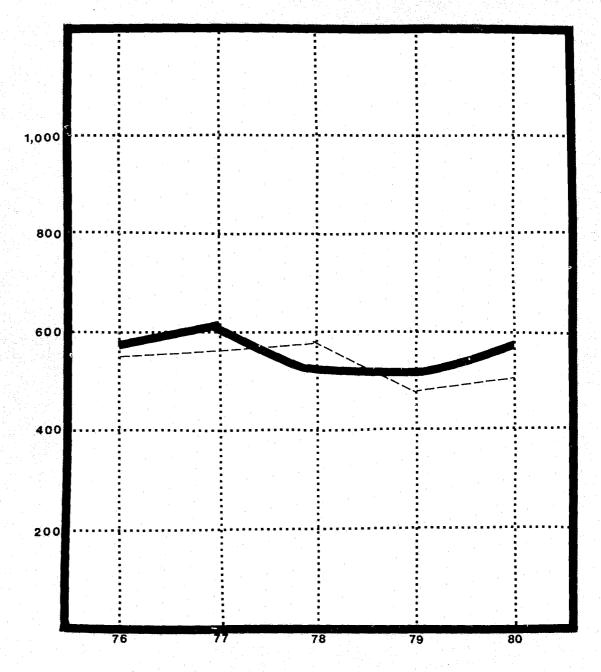
#### ARKANSAS SUPREME COURT

#### 1980

#### Types of Civil Decisions

Torts:			
Auto Negligence			5
Other Negligence			15
Intentional Torts			_6
			26
Contracts or Debt			93
Condemnation			6
Insurance	• • • • • • • • • • • • • • • • • • • •		13
Domestic Relations	• • • • • • • • • • • • • • • • • • • •		26
Real Property			
Title, possession, selling of, etc.			. 8
Appeals from Administrative Agencies or Board Rulings	• • • • • • • • • • • • • • • • • • • •		. 0
Worker's Compensation			30
Alcoholic Beverage Control			0
Other Agencies			13
			43
			73
Local Government (cities, counties, special assessment districts, sc	chool districts, etc.)		
Zoning			
Other	• • • • • • • • • • • • • • • • • • • •		_4
			10
TP 4 14711 1 1 1 1 1 1 1 1 1 1 1 1 1 1 1 1			
Trusts, Wills, and Estates	• • • • • • • • • • • • • • • • • • • •		18
Business Organizations	• • • • • • • • • • • • • • • • • • • •	• • • • • • • • • • • • • • • • • • • •	I
Banking Taxation	• • • • • • • • • • • • • • • • • • • •		0 4
randion	• • • • • • • • • • • • • • • • • • • •		4
Education—Teacher Contracts	· · · · · · · · · · · · · · · · · · ·		2
Elections			- 2
Constitutionality of State Statutes			7
Miscellaneous			33
TOTAL			292

## SUPREME COURT 1976-1980 APPEALS



SUPREME COURT FILINGS

----SUPREME COURT TERMINATIONS

# THE ARKANSAS COURT OF APPEALS 1981













Jim Cooper Lawson Cloninger

15

CHIEF JUDGE Melvin Mayfield

JUDGES

Don Corbin

George Cracraft Tom Glaze

## THE COURT OF APPEALS

Amendment 58 authorized the General Assembly in November, 1978 to establish an intermediate appellate court known as Court of Appeals. This intermediate appellate court was needed to help alleviate the tremendous caseload which the Supreme Court has experienced during the last several years.

The composition of the Court of Appeals changed in January, 1981 with the election of six judges. They are: Chief Judge Melvin Mayfield; Judge Don Corbin; Judge Lawson Cloninger; Judge Jim Cooper; Judge Tom Glaze; and Judge George Cracraft. The Chief Judge is appointed by the Chief Justice of the Supreme Court for a term of four years subject to reappointment.

The jurisdiction of the appellate court was established by Rule 29 of the Rules of the Supreme Court and the Court of Appeals to include specific criminal and civil cases. Rule 29 is outlined in the foreword of this annual report.

The Arkansas Court of Appeals workload is measured by the same standards applied to the workload of the Supreme Court, that is, in terms of appeals, petition, and motions (excluding those for extension of time) of which final disposition is made during a calendar year. Workload may also be measured accordingly to a per-judge average of total written majority opinions.

For calendar year 1980, the court acted on a total of 905 appeals, 130 of which were criminal appeals and 775 were civil appeals. Total petitions ruled on during 1980 were 158. Criminal petitions decided totaled 35 and civil petitions disposed of amounted to 123. Substantive motions processed amounted to 284. Motions filed for extension of time were 1,049.

The six judges of the Court of Appeals wrote an average of 101 opinions each during calendar year 1980; these figures do not include per curiams or those written by special judges. The total of 536 majority opinions, including per curiams, represents an average of 89 opinions per judge. A total of 82 other written opinions were filed by the judges in the following breakdown: 61 dissenting, 19 concurring, and two dissenting in part/concurring in part. The grand total of all written opinions during 1980 was 623, or an average of 103 per judge (excluding 5 majority opinions written by special judges).

#### ARKANSAS COURT OF APPEALS 1980 APPEALS

			<u>,                                     </u>			· · · · · · · · · · · · · · · · · · ·	<del>,</del>	
						·		·
	ı							
Disposition	Other Felony	Misdemeanor	Total	Law	Equity	Probate	Total	Grand Total
Affirmed	54	4	58	239	65	4	208	366
Reversed	0	1	1.	7	1	1	9	10
Reversed and Remanded	<b>.</b> 5	0	5	79	22	5	106	111
Dismissed without Opinion	10	3	13	68	19	1	88	101
Affirmed in part, Reversed in part	1	0	1	4	6	0	10	11
Reversed and Dismissed	6	1	7	5	3	0	8	15
Affirmed as Modified or on Condition	4		5	6	10	0	16	21
Affirmed in part and Remanded	0	0	0	2	0	1	3	3
Transferred to Supreme Court				-				
under Rule 29	40	. 0	40	64	44	4	112	152
Dismissed with Opinion	, 0	0	0	4	· · · · · · · · · · · · · · · · · · ·	0	5	5
Remanded	0	0	0	1	0	0	1 .	. 1
Affirmed with no				100				
Opinion	0	0	0	102	0	0	102	102
TOTAL	120	10	130	581	172	22	775	905
Oral Arguments	5	0	5	37	19	3	59	64

#### ARKANSAS COURT OF APPEALS 1980 PETITIONS

#### Criminal

	Pending				Pending
	1-1-80	Filed	Term	inated	12/31/80
			Granted	Denied	
CERTIORARI	1	3	0	4	0
HABEAS CORPUS	0	1	. 0	1	0
REHEARING	3	19	0	21	. 1
OTHER PETITIONS	0	9	2	7	0
			2	33	
TOTAL PETITIONS	4	32	3	35	1

#### Civil

	Pending	Filed	Term	Pending 12-31-80	
		·	Granted	Denied	
CERTIORARI	1	9	6	2	2
HABEAS CORPUS	0	0	0	0	0
REHEARING	7	77	6	72	6
OTHER PEITIONS	1	36	16	21	0
			28	95	
TOTAL PETITIONS	9	122	1:	23	8

## ARKANSAS COURT OF APPEALS MOTIONS

(Excluding time extensions) 1980

	Pending	Filed			Pending
	1-1-80		Terminated		12-31-80
CRIMINAL			Granted	Denied	
Other Felony	11	93	78	13	13
Misdemeanor	1	4	4	0	1
SUBTOTAL	12	97	82	13	14
CIVIL					
Law	7	147	110	36	8
Equity	2	45	34	9	4
Probate	1	16	8	8	1
SUBTOTAL	10	192	139	50	13
TOTAL	22	289	221	63	27

#### ARKANSAS COURT OF APPEALS TIME MOTIONS

1980

	Fi	led	Term	Terminated		
	Clerk	Court	Clerk	Court		
CRIMINAL				:		
Misdemeanor	3	3	3	3		
Other Felony	107	53	107	53		
SUBTOTAL	110	56	110	56		
CIVIL						
Probate	29	9	24	9		
Equity	229	99	224	89		
Law	365	152	361	147		
SUBTOTAL	623	260	609	245		
GRAND TOTAL	733	316	719	301		

#### ARKANSAS COURT OF APPEALS APPEALS 1980

CRIMINAL	Pending 1-1-80	Filed	Terminated	Pending 12-31-80	
Other Felony	70	90	120		40
Misdemeanor	4	6	10		0
SUBTOTAL	74	96	130		40
CIVIL					
Law	172	627	581		218
Equity	58	183	172		69
Probate	10	19	22		7
SUBTOTAL	240	829	775		294
GRAND TOTAL	314	925	905		334

#### ARKANSAS COURT OF APPEALS WRITTEN OPINIONS 1980

		· · · · · · · · · · · · · · · · · · ·					Dissents and concurrences without written opinion or joined in written opinion of another Justice		
	Majority	Dissenting	Concurring	Dissenting in part, Concurring in part	TOTAL	Dissenting	Dissenting in part, Concurring in part	Concurring	
Hays, S.	82	6	. 1	0	89	6	1	0	
Howard, G.	78	, 8	2	. 0	88	. · 7	0	0	
Newbern, D.	97	17	12	0	126	5	0	. 1	
Penix, M.	90	18	0	. 1	109	4	0	0	
Pilkinton, J.	92	3	0	. 1:	96	2	0	0	
Wright, E.	85	9	4	0	98	5	1	. 1	
Special Judges	5	0	0	0	5	0	0	0	
TOTAL	529	61	19	2	611	29	2	2	
Per Curiam	12								
GRAND TOTAL	541	61	19	2	623	29	2	2	

PUBLISHED MAJORITY OPINIONS: 428
UNPUBLISHED MAJORITY OPINIONS: 101

#### ARKANSAS COURT OF APPEALS

#### 1980

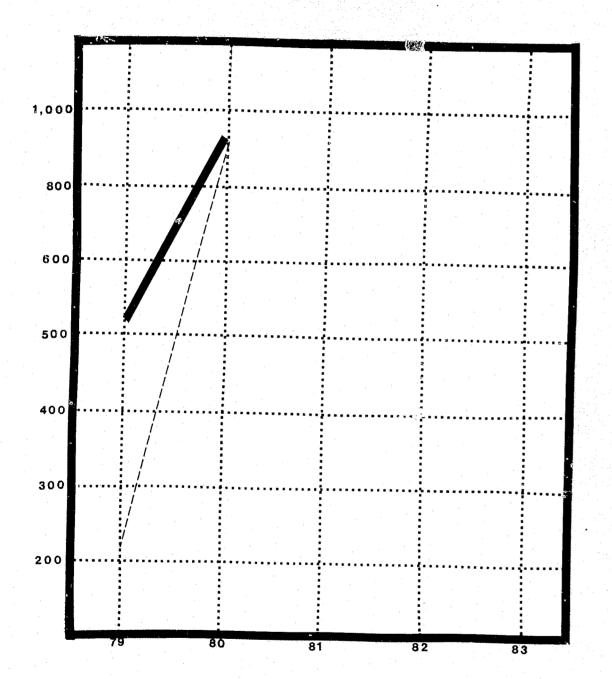
#### Types of Civil Decisions

Torts:	
Auto Negligence	. 16
Other Negligence	23
Intentional Torts	16
	55
Contracts or Debt.	
Condemnation	. 7
insurance	28
Domestic Relations	63
Real Property	
Title, possession, selling of, etc.	<b>27</b>
Appeals from Administrative Agencies or Board Rulings	
Worker's Compensation	116
Alcoholic Beverage Control	. 1
Other Agencies	97
Employment Security Division	
	378
Local Government (cities, counties, special assessment districts, school districts, etc.)	
Zoning	2
Other	_4
	6
Trusts, Wills, and Estates	26
Business Organizations	26 0
Banking	1
1 axation	f
Elections	0
Education—Teacher Contracts	1
Constitutionality of State Statutes	0
TOTAL	25
	721

#### ESD CASES

The increase in caseload reflected in the Court of Appeals caseload is due to the Employment Security Division cases falling under the review of the Court of Appeals.

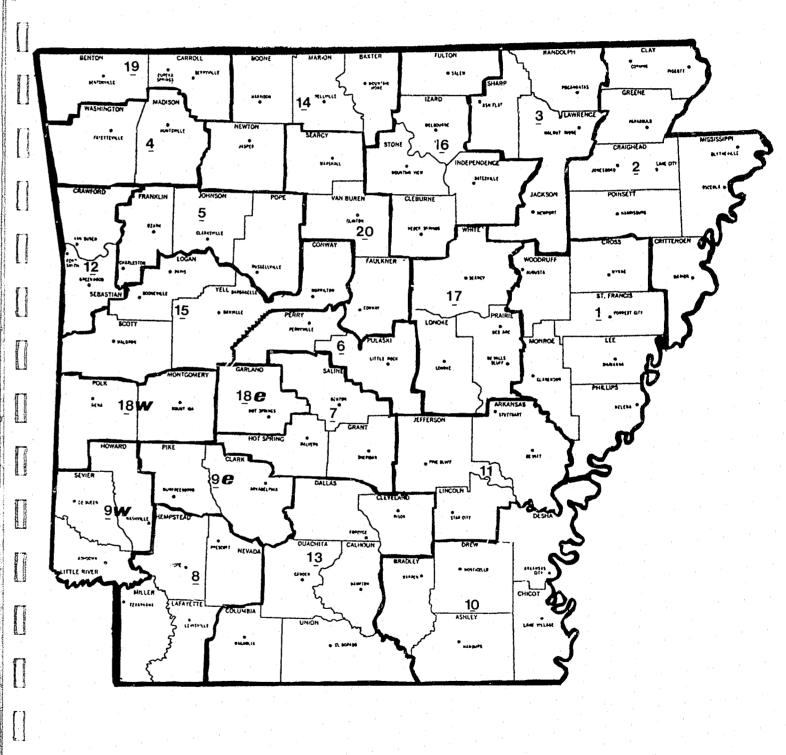
# COURT OF APPEALS 1979-1980 APPEALS



-COURT OF APPEALS FILINGS

---- COURT OF APPEALS TERMINATIONS

# ARKANSAS JUDICIAL CIRCUITS



# GENERAL JURISDICTION COURTS

The year 1980 shows 92,939 cases being filed statewide in Arkansas General Jurisdiction Courts. When compared with total filings only one decade ago, these numbers indicate an increase in filings of 41,070 cases, or a percentage increase of 79%. Closer examination shows the largest percentage increase to be in circuit court with a 120% increase followed by chancery with 68% and probate with 13% from 1971 through 1980.

#### CASE FILINGS

#### Circuit Courts-

A statewide total of 46,518 cases were filed in circuit court in 1980. This represents an increase of 3,969 cases, or 8.53% from 1979 to 1980. Although the percentage increase from 1979 to 1980, is smaller than from 1978 to 1979, the increase in number of cases is larger by 112. Criminal filings, with 16,477, showed the largest percentage increase at 10.83% while civil filings, with 30,041, increased by 8.51%

Table I reflects filings in Circuit Courts statewide during the ten year period 1971-1980. This year's gain appears to be in line with the increases recorded after 1977.

#### TABLE I CIRCUIT COURT FILINGS 1971-1980

		CHANGE FROM			
		PRECEDIN	NG YEAR		
YEAR	FILINGS	AMOUNT	PERCENT		
1971	21,109	-1,369	- 6.09		
1972	21,991	+ 882	+ 4.18		
1973	24,979	+2,988	+13.05		
1974	28,642	+3,663	+14.66		
1975	32,795	+4,153	+14.49		
1976	33,013	+ 218	+ 0.66		
1977	35,848	+2,835	+ 8.59		
1978	38,692	+2,844	+ 7.93		
1979	42,549	+3,857	+ 9.96		
1980	46,518	+3,969	+ 8.53		

#### Chancery and Probate Courts-

With 35,800 filings, chancery courts statewide reflected an increase of 2,090 cases in 1980 or a 6% increase which equals the increase in filings of 1978. The case classification showing the largest number of increased filings was domestic relations with an increase of 1,841 (8%), followed by Equity with 466 (6%) more filings than in 1979. Although reciprocal

support cases, both "in" and "out," showed declines in filings of 10% and 1% respectively, they comprise only 9.6% of total chancery filings.

Table II reflects chancery court filings during the ten year period 1971-1980.

Probate case filings rose by 4.44% in 1980 which is almost double the increase in filings over 1979. Filings in two categories, guardianship, and incompetencies, registered increases. Adoption cases dropped by 2.76% in 1980. The miscellaneous category decreased in filings by 3.82%. Decedents Estates filings increased by 6.48%, the first in 3 years.

#### TABLE II CHANCERY COURT FILINGS 1971-1980

		CHANGE PRECEDIN	
YEAR	FILINGS	AMOUNT	PERCENT
1971	21,326	+1,888	+ 9.71
1972	24,532	+3,206	+15.03
1973	25,824	+1,292	+ 5.26
1974	28,055	+2,231	+ 8.63
1975	28,791	+ 736	+ 2.62
1976	29,749	+ 958	+ 3.33
1977	31,070	+1,321	+ 4.44
1978	32,933	+1,863	+ 6.00
1979	33,710	+ 777	+ 2.35
1980	35,800	+2,090	+ 6.20

#### TABLE III PROBATE FILINGS 1971-1980

		CHANGI PRECEDI	
YEAR	<b>FILINGS</b>	AMOUNT	PERCENT
1971	9,434	+639	+7.26
1972	9,836	+402	+4.26
1973	9,717	-119	-1.20
1974	9,553	-164	-1.68
1975	9,842	+289	+3.03
1976	9,967	+125	+1.27
1977	10,442	+475	+4.77
1978	9,934	-508	-4.86
1979	10,169	+235	+2.36
1980	10,621	+452	+4.44

#### CASE DISPOSITIONS

The 85,766 terminations (excluding probate) in

1980, which is 6,509 more than 1979, once again reflects an excellent job done by the judges of Arkansas' General Jurisdiction Courts. If probate terminations were included in this report, as are probate filings, over all terminations would fall only slightly short of over all filings. Probate terminations will be included in this report in the future so that it can be seen how well judges are maintaining their caseloads despite an ever increasing number of filings.

#### Circuit Courts-

Case dispositions increased 8.27% which was not half as high as the previous year. With 15,762 criminal cases disposed of, terminations declined by 1.5% from those disposed of in 1979. Dispositions of civil cases continued to increase with 13.88% disposed of. Terminations totaled 45,897 cases in 1980, a gain of 3,504 cases over terminations in 1979.

Table IV reflects Circuit Court dispositions each year during the ten year period 1971-1980.

#### TABLE IV CIRCUIT COURT DISPOSITIONS 1971-1980

		INCREASE OR				
		DECR	EASE			
YEAR	TERMINA-	AMOUNT	PERCENT			
	TIONS					
1971	22,046	+1,487	+ 7.23			
1972	20,913	-1,133	- 5.14			
1973	23,155	+2,242	+10.73			
1974	25,639	+2,484	+10.73			
1975	31,310	+5,671	+22.11			
1976	30,438	- 872	- 2.79			
1977	34,197	+3,759	+12.35			
1978	33,913	- 684	- 2.00			
1979	42,393	+8,480	+25.00			
1980	45,897	+3,504	+ 8.27			

#### Chancery Courts-

Dispositions in chancery courts (probate excluded) posted an increase of 8.15% in 1980 as opposed to an increase of 13.39% in 1979. Terminations totaled 39,869, an increase of 3,005 cases over 1979. Dispositions of equity cases increased by 6.51% over 1979. Domestic relations terminations increased by 19.37% while reciprocal support cases "in" increased by 40.81% and reciprocal support "out" reflected a decline in terminations, down .86%.

Table V reflects terminations in chancery courts statewide for the ten year period 1971-1980.

#### TABLE V CHANCERY COURT DISPOSITIONS 1971-1980

(not including probate)

		INCREASE OR DECREASE			
YEAR	TERMINA-	<b>AMOUNT</b>	PERCENT		
	TION				
1971	19,997	+2,802	+16.20		
1972	21,820	+1,823	+ 9.13		
1973	22,231	+ 441	+ 1.88		
1974	25,512	+3,281	+14.75		
1975	27,045	+1,553	+ 6.00		
1976	27,982	+ 937	+ 3.46		
1977	30,214	+2,232	+ 7.98		
1978	32,508	+2,294	+ 7.59		
1979	36,864	+4,356	+13.39		
1980	39,869	+3.005	+ 8.15		

#### CASES PENDING

#### Circuit Courts-

The number of pending cases in Arkansas' Circuit Courts at the end of 1980 increased by 614 or 1.97% when compared to 1979. This is a relatively small number in comparison to the additional 3,969 filings and was only accomplished by the judges terminating over 3,000 more cases in 1980 than in 1979.

Cases pending over two years of age at the end of 1980 comprised 12.91% of the total number of circuit cases pending compared with 12.82% at the end of 1979. Criminal cases over two years of age at the end of 1980 account for 7.34% of total cases pending compared with 9.35% in 1979. Civil cases pending over two years of age at the end of 1980 comprised 15.37% of total civil cases pending compared with 14.19% at the end of 1979.

#### Chancery Court-

With 20,337 cases pending at the end of 1980, a currency gain of 4,069 cases was posted for the year. The percentage decrease in pending cases was 18% as opposed to the pending figure of 1979.

Chancery cases pending over two years of age at the end of 1980 comprised 13.73% of total chancery cases pending. Of the domestic relations cases pending at the end of 1980, 10.18% were over two years old, while 19.70% of pending equity cases were over two years old.

TABLE VI
POPULATION PER JUDGE BY JUDICIAL CIRCUIT FOR 1980

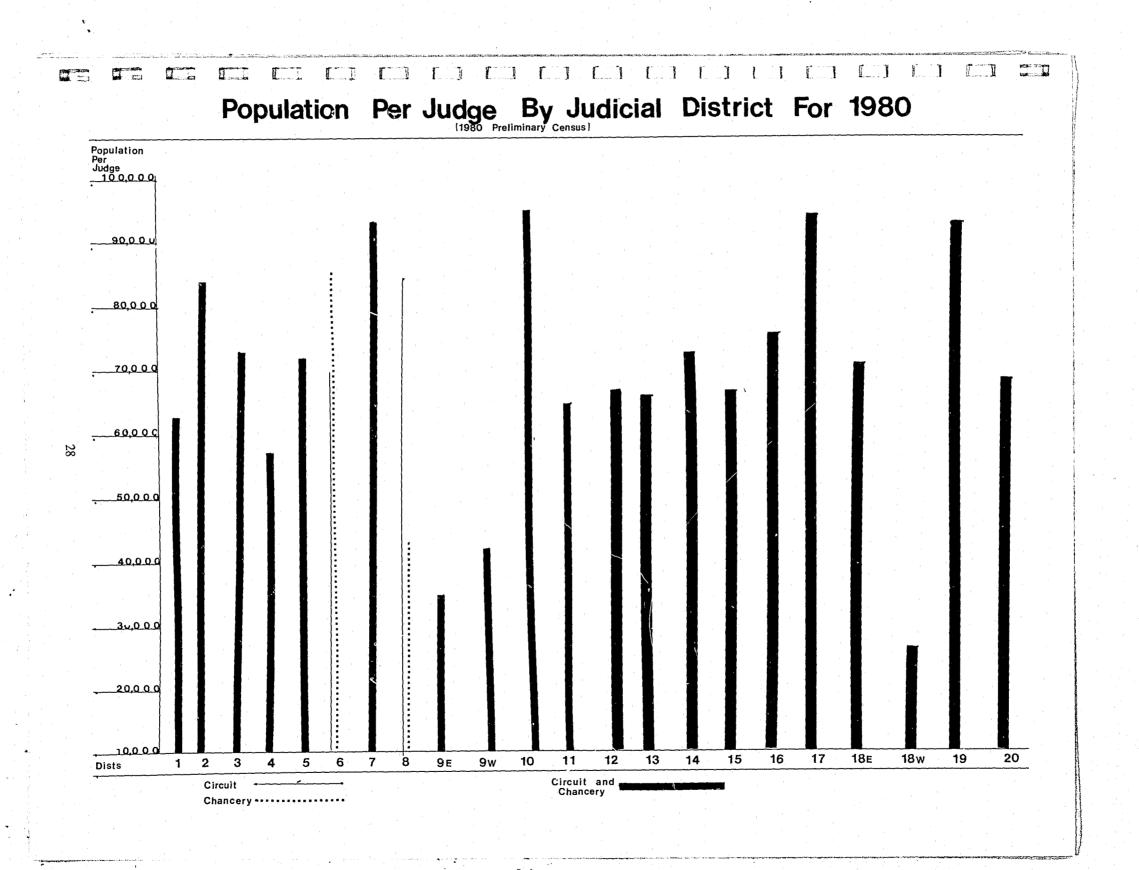
1980 Census (Preliminary)

Judicial	Number of	Population Per		Number of		Population Per
Circuit	Circuit Judges	Circuit Judge	Rank	Chancery Judges	Rank	Chancery Judge
First	2	63,347	5	2	6	63,347
Second	3	83,974	18	3	17	83,974
Third	1	71,536	14	1 .	14	71,536
Fourth	2	55,232	4	2	5	55,232
Fifth	1	70,452	12	1	12	70,452
Sixth	5	69,586	11	4	18	86,983
Seventh	ľ	92,913	19	1	19	92,913
Eighth	1	82,634	17	2	3	41,317
Ninth (east)	<b>!</b> *	33,667	. 2		2	33,667
Ninth (west)	1*	41,452	3		4	41,452
Tenth	1	95,801	22	· 1	22	95,801
Eleventh	2	64,214	6	2	7	64,214
Twelfth	2	65,865	8	2	9	65,865
Thirteenth	2	65,185	7	2	8	65,185
Fourteenth	- 1	72,070	15	1	15	72,070
Fifteenth	i	66,100	9	1	10	66,100
Sixteenth	1	76,816	16	1	16	76,816
Seventeenth	1	95,410	21	1	21	95,410
Eighteenth (east)	1	70,537	13	1	13	70,537
Eighteenth (west)	*	24,868	1		1	24,868
Nineteenth	1	94,053	20	1	20	94,053
Twentieth	1	68,144	10	1 '. '	11	68,144

27

Average Statewide Population	
per Circuit Judge:	69,213
Average Statewide Population	
per Chancery Judge:	69,213
Average Statewide Population per Judge,	
Circuit and Chancery Combined:	36,254

<sup>\*</sup>Note - Asterisk indicates that Judge is Circuit Judge and Chancellor.



## COMPARATIVE TABLE VII TOTAL CASES FILED

JUDICIAL AND	CHANCERY	CIRCUITS

YEAR			JUDICIAL CIRCUITS	 CHANCERY CIRCUITS (PROBATE INCLUDED)	STATEWIDE TOTAL
1970			22,478	 28,233	50,711
1971			21,109	30,760	51,869
1972			21,991	34,368	56,359
1973			24,979	35,540	60,519
1974			28,642	37,608	66,250
1975			32,795	38,633	71,428
1976			33,013	39,716	72,729
1977			35,848	41,512	77,360
1978			38,692	42,867	81,559
1979			42,521	43,826	86,347
1980			46,518	46,421	92,939

## COMPARATIVE TABLE VIII STATEWIDE AVERAGE CASELOAD PER JUDGE

YEAR	JUDICIAL CIRCUITS	CHANCERY CIRCUITS (PROBATE INCLUDED)	STATEWIDE TOTAL
1970	 899	1,227	1,055
1971	812	1,337	1,058
1972	846	1,494	1,150
1973	892	1,422	1,157
1974	1,022	1,504	1,250
1975	1,131	1,485	1,299
1976	1,138	1,528	1,322
1977	1,236	1,537	1,381
1978	1.334	1,587	1,456
1979	1,289	1,328	1,371
1980	1,410	1,407	1,475

## COMPARATIVE TABLE IX RANKING OF JUDICIAL CIRCUITS BY CASELOAD PER JUDGE

1980

RANKING	CIRCUIT	NUMBER OF JUDGES	NUMBER OF COUNTIES IN CIRCUIT	FILINGS PER JUDGE
1	Sixth	5	2	2,227
2	Twelfth	2	2	2,072
3	Eleventh	2	3	1,806
4 .	Seventeenth	1	3	1,598
5	Tenth	1	5	1,569
6	Nineteenth	1	2	1,519
7	Eighth	1	4	1,454
8	Seventh	1	3	1,364
9	Second	3	6	1,333
10	Fifth	. 1	3	1,324
11	Third	1 .	4	1,307
12	Sixteenth	1	5	1,298
13	Eighteenth (east)	1	1	1,268
14	First	2	6	1,255
15	Fourth	2	2	1,132
16	Twentieth	1	3	1,048
17	Fifteenth	1	4	1,023
18	Fourteenth	1	4	993
19	Thirteenth	2	6	892
20	Nine (west)	1*	3	586
21	Nine (east)	[*	2	411
22	Eighteenth (west)	1*	2	310

Statewide average caseload per Judge: 1,410

NOTE: Asterisk indicated that Judge is Circuit and Chancellor,

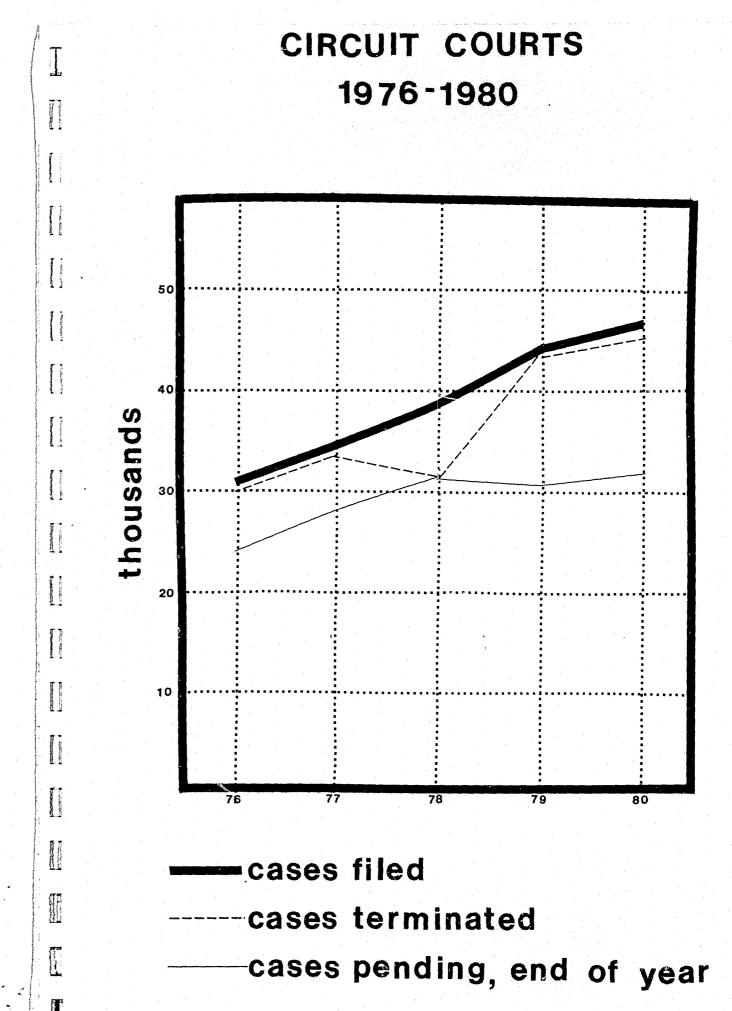
#### COMPARATIVE TABLE X RANKING OF CHANCERY CIRCUITS BY CASELOAD PER JUDGE (PROBATE INCLUDED)

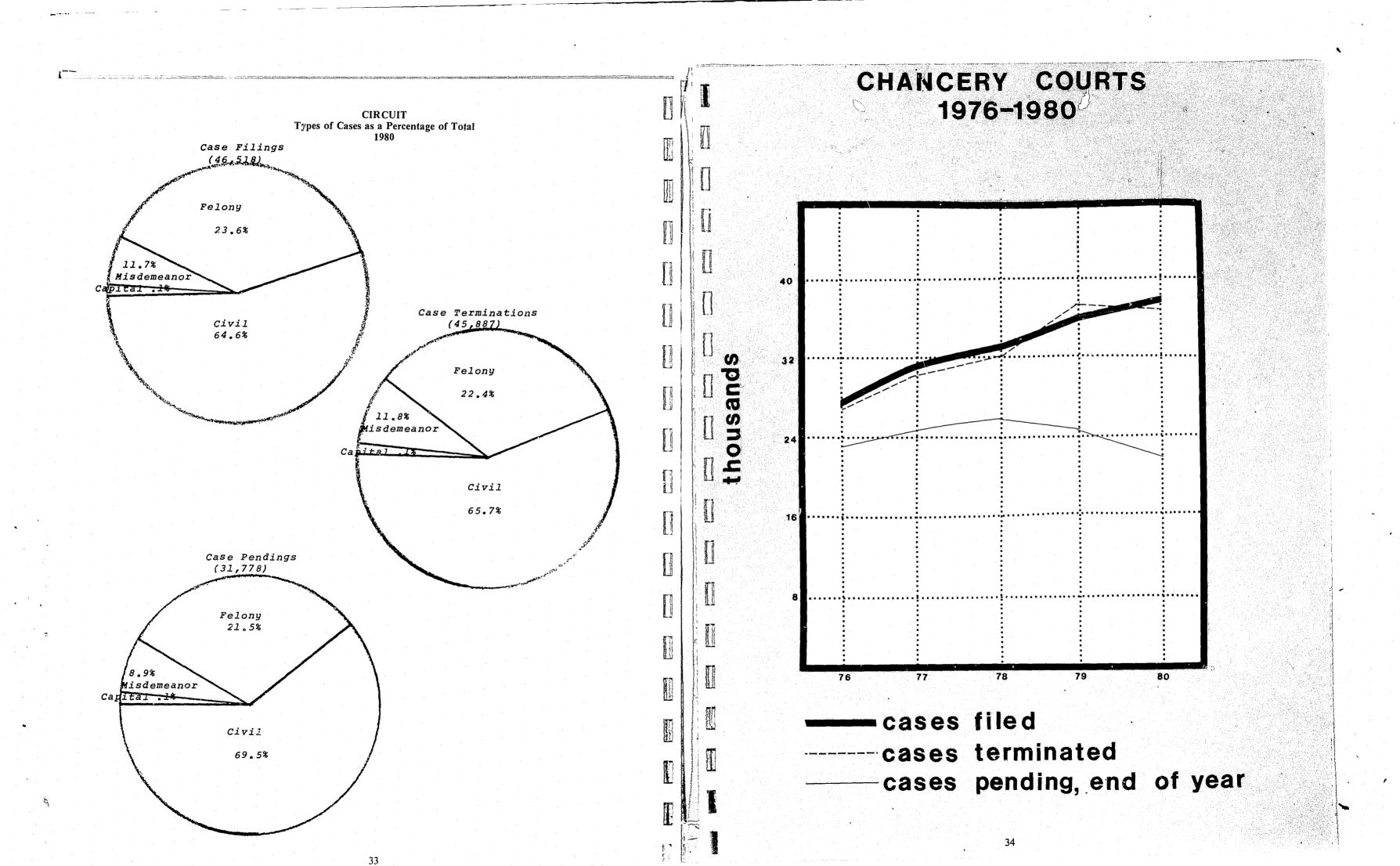
1980

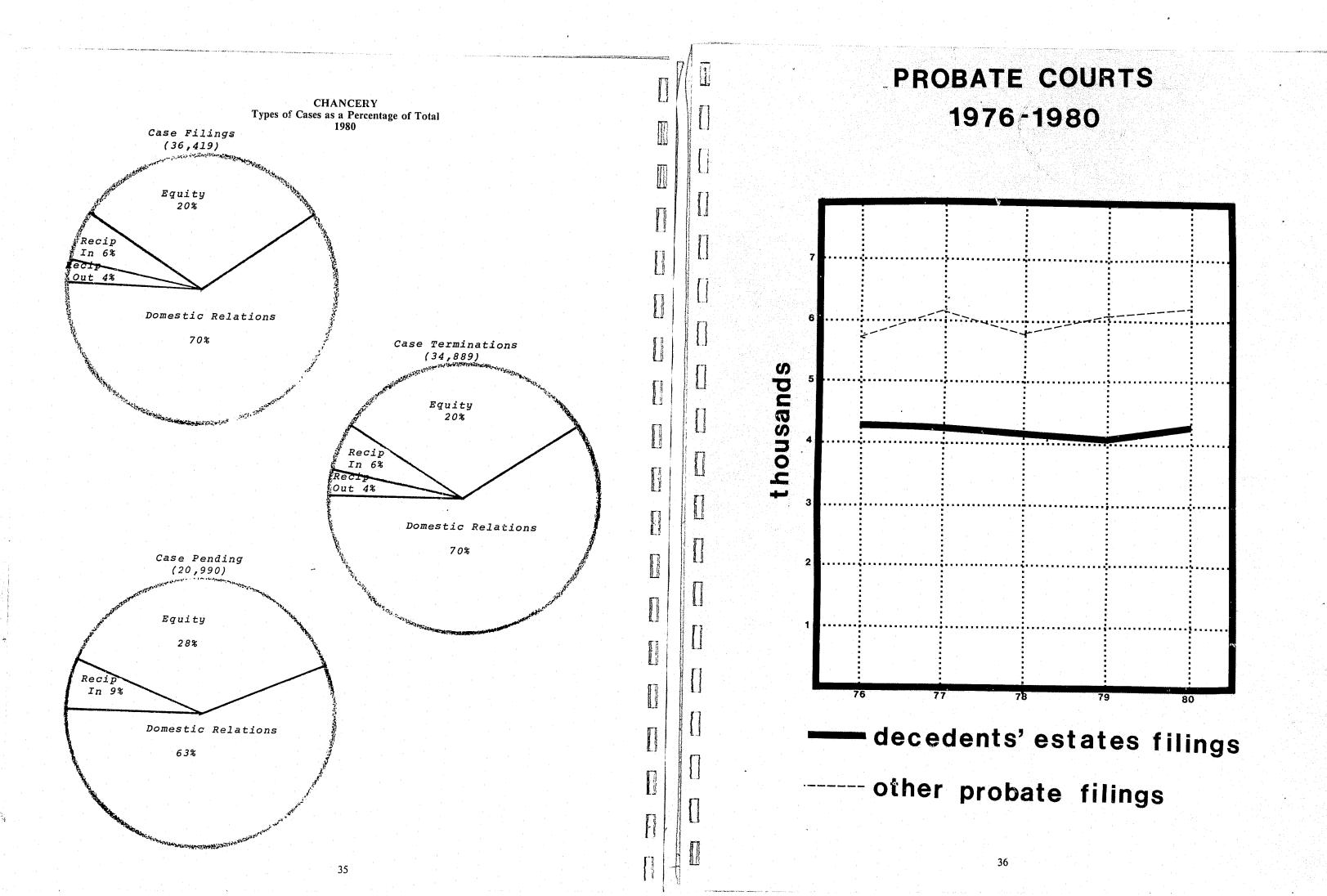
RANKING	CIRCUIT	NUMBER OF JUDGES	NUMBER OF COUNTIES IN CIRCUIT	FILINGS PER JUDGE
1 I	Nineteenth	. · · · · · · · · · · · · · · · · · · ·	2	2,186
2	Sixth	4	2	1,975
3	Seventh	1	3	1,830
4	Tenth	1	5	1,694
5	Eighteenth (east)	1	1	1,676
6	Second	3	6	1,619
7	Seventeenth	1	3	1,599
- 8	Sixteenth	1	5	1,410
9	Twelfth	2	2.	1,404
10	Fourteenth	1	4	1,394
11	First	2	6	1,381
12	Fifth	1	· 3	1,342
13	Fifteenth	1.	4	1,334
14	Fourth	2	2	1,293
15	Thirteenth	2	6	1,286
16	Third	1	4	1,283
17	Eleventh	2	3	1,231
18	Twentieth	1	3	1,145
19	Nine (west)	<b> </b> *	3	841
20	Eighth	2	4	836
21	Nine (east)	1*	2	544
22	Eighteenth (west)	1*	2	527

Statewide average caseload per Chancellor: 1,407

NOTE: Asterisk indicates that Judge is Circuit and Chancellor.







## CIRCUIT COURT JUDGES 1981

First Circuit	Henry Wilkinson John Anderson	Forest City Helena
Second Circuit	Gerald Brown Olan Parker, Jr. Gerald Pearson	Paragould Jonesboro Jonesboro
Third Circuit	Andrew Ponder	Newport
Fourth Circuit	Mahlon Gibson Paul Jameson	Fayetteville Fayetteville
Fifth Circuit	Robert H, Williams	Russellville
Sixth Circuit	Floyd Lofton Perry Whitmore Tom F. Digby Harlan Weber Lowber Hendricks	Little Rock North Little Rock North Little Rock Little Rock Little Rock
Seventh Circuit	John W. Cole	Sheridan
Eighth Circuit	John Goodson	Texarkana
Ninth Circuit (East)	J. Hugh Lookadoo	Arkadelphia
Ninth Circuit (West)	Don Steel	Nashville
Tenth Circuit	Paul K. Roberts	Warren
Eleventh Circuit	Randall Williams H.A. Taylor	Pine Bluff Pine Bluff
Twelfth Circuit	David Partain John Holland	Van Buren Fort Smith
Thirteenth Circuit	John Graves Don Gillaspie	Camden El Dorado
Fourteenth Circuit	Robert W. McCorkindale II	Harrison
Fifteenth Circuit	Charles H. Eddy	Morrilton
Sixteenth Circuit	Leroy Blankenship	Batesville
Seventeenth Circuit	Cecil Tedder	Searcy
Eighteenth Circuit (East)	Henry Britt	Hot Springs
Eighteenth Circuit (West)	Gayle Ford	Mount Ida
Nineteenth Circuit	William Enfield	Bentonville
Twentieth Circuit	George Hartje	Conway
All terms expire December 31, 1982.		

## CHANCERY AND PROBATE COURT JUDGES 1981

	1981	
First Circuit	Richard McCulloch <sup>2</sup> John M. Pittman <sup>3</sup>	Forrest City Helena
Second Circuit	Howard Templeton <sup>2</sup> Graham Partlow <sup>3</sup> Henry Wilson <sup>3</sup>	Jonesboro Blytheville Trumann
Third Circuit	Carmack Sullivan <sup>2</sup>	Ash Flat
Fourth Circuit	Thomas F. Butt <sup>2</sup> John Lineberger <sup>1</sup>	Fayetteville Fayetteville
Fifth Circuit	Richard Mobley <sup>2</sup>	Russellville
Sixth Circuit	Lee Munson <sup>2</sup> John Jernigan <sup>2</sup> David Bogard <sup>2</sup> Bruce Bullion <sup>2</sup>	Little Rock Little Rock Little Rock Little Rock
Seventh Circuit	C. Mel Carden <sup>2</sup>	Benton
Eighth Circuit	Alex Sanderson <sup>2</sup> Royce Weisenberger <sup>1</sup>	Texarkana Hope
Ninth Circuit (East)	J. Hugh Lookadoo <sup>1</sup>	Arkadelphia
Ninth Circuit (West)	Don Steel <sup>1</sup>	Nashville
Tenth Circuit	Donald Clarke <sup>2</sup>	McGehee
Eleventh Circuit	Eugene Harris <sup>2</sup> Lawrence Dawson <sup>2</sup>	Pine Bluff Pine Bluff
Twelfth Circuit	Warren Kimbrough <sup>2</sup> Bernice Kizer <sup>3</sup>	Fort Smith Van Buren
Thirteenth Circuit	Charles Plunkett <sup>3</sup> Henry Yocum <sup>3</sup>	Camden El Dorado
Fourteenth Circuit	Nell P. Wright <sup>2</sup>	Mountain Home
Fifteenth Circuit	Van Taylor <sup>2</sup>	Dardanelle
Sixteenth Circuit	Carl McSpadden <sup>3</sup>	Heber Springs
Seventeenth Circuit	Jim Hannah <sup>2</sup>	Searcy
Eighteenth Circuit (East)	James Chesnutt <sup>2</sup>	Hot Springs
Eighteenth Circuit (West)	Gayle Ford <sup>1</sup>	Mount Ida
Nineteenth Circuit	Carl Bonner <sup>2</sup>	Bentonville
Twentieth Circuit	Dan D. Stephens <sup>2</sup>	Clintor
<sup>1</sup> Terms Expire December 31, 1982		

<sup>1</sup>Terms Expire December 31, 1982 <sup>2</sup>Terms Expire December 31, 1984 <sup>3</sup>Terms Expire December 31, 1986

38

## ASSIGNMENT OF JUDGES

The number of judge assignments in 1980 was 95, compared with 118 for both of the previous two years. Of the 95 assignments, retired judges were recalled and utilized on 28 of the assignments (29%), and active judges were utilized on the remaining 67 assignments (71%). The assignments reflected herein are only those assignments made by the Chief Justice of the Supreme Court, and those occasions or situations where the judges exchange among themselves, as they are permitted by law to do, are not shown herein.

Assignment is utilized in three situations:

- 1. Disqualification of the resident judge;
- 2. Illness, death, or other reason for absence;
- 3. Relief of congested dockets.

The main benefit derived from the ability to make assignments is the continued operation of the court without undue interruption, and the use of retired judges, recalled to active service for temporary periods of time, can provide much needed flexibility, as the disadvantage of assigning an active judge is that such judge must often rearrange his own docket to prevent undue delay in the handling of the cases in his home circuit.

## ASSIGNMENT OF JUDGES TABLE OF ASSIGNMENT OF JUDGES

	Date			Length of
Judge	of Assignmen	t Circuit	Assignment to	Assignment
Henry Britt	10/28/80	18th E Judicial	18th E Chancery	11/03/80-11/14/80
C. Mel Carden	03/05/80	7th Chancery	11th Chancery	As Agreed
James Chesnutt	01/17/80 10/02/80	18th E Chancery 18th E Chancery	8th Chancery 18th E Judicial	As Agreed 10/13/80-13/31/80
Donald Clarke	02/07/80	10th Chancery	11th Chancery	As Agreed
John Cole	03/14/80 10/03/80	7th Judicial 7th Judicial	9th E Judicial 11th Judicial	As Agreed As Agreed
Ted Coxsey	07/03/80 09/17/80 12/01/80 12/31/79	Retired Retired Retired Retired	19th Chancery 19th Chancery 19th Chancery 19th Chancery	07/23/80-07/30/80 09/19/80 12/05/80 02/19/80
George Cracraft	04/07/80	1st Chancery	8th Chancery	As Agreed
Maupin Cummings	02/25/80 04/14/80 07/16/80 09/03/80 09/22/80 9/30/80 10/20/80 11/07/80 11/14/80	Retired	16th Judicial 19th Judicial 19th Judicial 6th Judicial 13th Judicial 13th Judicial 13th Judicial 4th Chancery 4th Chancery 4th Chancery	As Agreed 05/05/80 07/18/80 As Agreed 09/29/80-10/10/80 10/10/80-10/29/80 As Agreed 11/17/80-11/21/80 As Agreed 12/18/80-12/19/80
Robert Dudley	08/22/80	3rd Chancery	6th Chancery	As Agreed
Charles H. Eddy	07/16/80	15th Judicial	20th Judicial	As Agreed
Gayle Ford	02/05/80 02/28/80 08/05/80 10/23/80 11/15/79	18th W Jud. & Char 18th W Jud. & Char 18th W Jud. & Char 18th W Jud. & Char 18th W Jud. & Char	n. 18th E Chancery n. 12th Chancery	02/05/80-04/30/80 As Agreed As Agreed As Agreed 01/13/80-04/13/80
Tom Glaze	06/10/80	6th Chancery	6th Judicial	As Agreed
Jim Hannah	03/05/80 09/11/80 10/22/80	17th Chancery 17th Chancery 17th Chancery	2nd Chancery 6th Chancery 3rd Judicial	As Agreed As Agreed As Agreed

O.H. Hargraves	03/14/80	Retired	6th Judicial	03/17/80-03/21/80
	03/26/80	Retired	2nd Judicial	05/06/80 & 05/12/80-05/31/80
	05/19/80	Retired	3rd Judicial	As Agreed
	06/09/80	Retired	2nd Judicial	07/17/80 &
	07/16/00	D = 41 == 4	2004 - 1	08/11/80-08/22/80
	07/16/80 10/06/80	Retired Retired	20th Judicial 20th Judicial	12/02/80-12/05/80 11/03/80-11/04/80
	11/18/80	Retired	10th Judicial	01/05/81-02/28/81
	11/18/80	Retired	10th Chancery	01/26/81-01/30/81
Eugene Harris	10/29/80	11th Chancery	7th Chancery	As Agreed
George Hartje	02/28/80	20th Judicial	6th Judicial	As Agreed
John Jernigan	01/22/80	6th Chancery	17th Chancery	As Agreed
Bill Lee	07/06/80	Retired	10th Judicial	07/21/80-09/30/80
John Lineberger	02/12/80	4th Chancery	8th Judicial	02/25/80-02/29/80
	03/10/80	4th Chancery	5th Chancery	As Agreed
	04/14/80	4th Chancery	19th Judicial	05/06/80-05/07/80
	05/02/80	4th Chancery	8th Judicial	06/09/80-06/13/80
	05/29/80 05/29/80	4th Chancery 4th Chancery	19th Judicial 5th Chancery	As Agreed As Agreed
	09/15/80	4th Chancery	8th Chancery	9/16/80-09/21/80
	09/23/80	4th Chancery	14th Judicial	As Agreed
	09/26/80	4th Chancery	19th Judicial	As Agreed
	10/30/80	4th Chancery	5th Chancery	As Agreed
	11/07/80	4th Chancery	8th Judicial	11/17/80-11/24/80
Hugh Lookadoo	08/15/80 12/18/80	9th E Jud. & Char 9th E Jud. & Char		10/06/80-10/09/80 As Agreed
Robert McCorkindale	05/21/80	14th Judicial	16th Judicial	As Agreed
	09/11/80	14th Judicial	3rd Judicial	As Agreed
Carl McSpadden	03/05/80	16th Chancery	14th Chancery	As Agreed
	04/29/80	16th Chancery	14th Judicial	As Agreed
	08/27/80	16th Chancery	14th Chancery	As Agreed
	10/17/80 11/17/80	16th Chancery 16th Chancery	14th Chancery 5th Chancery	As Agreed As Agreed
Richard Mobley	11/07/80	6th Chancery	15th Chancery	As Agreed
Charles Plunkett	03/05/80	13th Chancery	18th E Chancery	As Agreed
Charles 1 funkcti	10/14/80	13th Chancery	11th Chancery	As Agreed
Andrew Ponder	08/20/80	3rd Judicial	17th Judicial	As Agreed
Harrell Simpson	03/20/80	Retired	2nd Judicial	03/24/80-04/25/80
	05/02/80	Retired	2nd Judicial	05/06/80
	09/15/80	Retired	6th Chancery	As Agreed
Don Steel	02/05/80 05/21/80	9th W Jud. & Cha 9th W Jud. & Cha	n. 18th W Jud. & Chan. in. 8th Judicial	02/05/80-04/30/80 As Agreed
Van Taylor	12/19/80	15th Chancery	5th Chancery	As Agreed
Cecil Teddar	03/05/80	17th Judicial	3rd Judicial	As Agreed
Com reddar	11/20/80	17th Judicial	16th Judicial	As Agreed As Agreed
	12/22/80	17th Judicial	11th Judicial	As Agreed

Royce Weisenberger	05/27/80 05/19/80 07/16/80 10/07/80 10/28/80 10/28/80 12/09/80	8th Chancery 8th Chancery 8th Chancery 8th Chancery 8th Chancery 8th Chancery 8th Chancery	6th Chancery 10th Chancery 10th Chancery 6th Chancery 6th Chancery 10th Chancery 11th Chancery	05/22/80-05/30/80 08/14/80-08/15/80 As Agreed As Agreed As Agreed As Agreed As Agreed
Perry Whitmore	04/07/80	6th Judicial	20th Judicial	06/10/80-06/13/80
Henry Wilkinson	08/02/80 09/05/80	lst Judicial Ist Judicial	17th Judicial 2nd Judicial	As Agreed As Agreed
Randall Williams	08/05/80	11th Judicia!	10th Judicial	As Agreed
Robert Hays Williams	02/28/80	5th Judicial	6th Judicial	04/08/80-04/10/80
Henry Wilson	07/21/80	2nd Chancery	1st Chancery	07/24/80
Warren Wood	01/16/80	Retired	20th Judicial	08/04/80 &
	02/06/80	Retired	17th Judicial	08/19/80-08/21/80 As Agreed
Nell Powell Wright	03/03/80	14th Chancery	14th Judicial	As Agreed
Henry Yocum	03/18/80	13th Chancery	10th Chancery	As Agreed

### TRIAL COURT ADMINISTRATION

The two categories of administrators for the Arkansas trial courts of general jurisdiction are:

- 1. Trial Court Administrators
- 2. Case Coordinators

Established under federal grants from the Arkansas Crime Commission or under the provisions of legislative acts, the offices of administrators and coordinators have provided much needed administrative services to Arkansas Trial Judges.

While the duties of administrators and coordinators vary from circuit to circuit, the general areas of responsibility may be outlined as follows:

#### TRIAL COURT ADMINISTRATORS

Under the direction and supervision of the judges, court administrators assume responsibility for the functions of financial management, personnel management, case flow and calendar management, jury and witness management, statistical report management, physical resource management, grant management, and systems management. Additional duties in connection with juvenile and municipal

courts may also be assumed by court administrators.

#### CASE COORDINATORS

Under the direction and supervision of the judges, the case coordinators assume responsibility for caseflow management. Coordinators maintain court calendars and dockets, setting cases for trial, scheduling hearings of motions, felony pleas and arraignments, bond forfeitures, and Rule 37 hearings. Coordinators monitor case filings and dispositions and prepare reports on these statistics. In addition, coordinators monitor continuances and serve as a liaison between judges and attorneys to insure that case dispositions are not delayed unnecessarily. In general, case coordinators implement and maintain case control systems which provide a more efficient and effective operating procedure for scheduling cases, while permitting the judges to focus greater attention to their adjudicative responsibilities.

The services provided by trial court administrators and case coordinators are not designed to relieve the judges of their administrative responsibilities, but to provide professional assistance in performing these duties under direction of the judges.

#### TRIAL COURT ADMINISTRATORS

Judicial Circuit Twelfth	Administrator John Stauffer

#### CASE COORDINATORS

Sixth	First Division
Sixth	Second Division
Sixth	Third Division
Sixth	Fourth Division
Sixth	Fifth Division
Sixth (Chancery)	First Division
Sixth (Chancery)	Second Division
Sixth (Chancery)	Third Division
Sixth (Chancery)	Fourth Division
Eleventh	First Division
Eleventh	Second Division
Eleventh (Chancery)	First Division
Eleventh (Chancery)	Second Division
Fifteenth	
Seventeenth	
Nineteenth	

Fonda Lyle Jane Hulsey Ann Huckabay Debbie Cooper Diane Henson Beverly Hornibrook Barbara Vinson Trudy Jacobson Tommy Ellis Linda Vereen Barbara Bryant Maria Lafferty Shirley Stewart Pat McVay Carolyn Avant Jolinn Deason Brenda Graham

#### **EDUCATION COMMITTEE**

Twentieth

John Stauffer, Chairman		Fort Smith	
lane Hulsey		Little Rock	
Maria Lafferty		Pine Bluff	
Barbara Vinson		Little Rock	
Carolyn Avant		Searcy	

### PROSECUTING ATTORNEYS

Prosecuting Attorneys are elected for two-year terms by the citizens of each judicial district. Prosecutors are required by law to be citizens of the United States, educated in the law, and a resident of the circuit in which they hold office. Prosecuting Attorneys are considered officers of the state and are paid by the state in accordance with amounts set by the General Assembly. In addition to their salary, the prosecuting attorneys are provided a contingent expense fund paid by the counties within their circuit on a pro rata basis. Deputy prosecuting attorneys are appointed by the prosecuting attorney, subject to the approval of the Circuit Judge of the county in which the deputy prosecuting attorney will serve. Generally, deputies receive their salaries and contingent expense funds from the county in which they serve, but in some instances their compensation is derived from costs assessed in misdemeanor cases.

It is the duty of the prosecuting attorney to initiate and prosecute actions, both civil and criminal, in which the state or any county in his circuit may be concerned. He prosecutes all forfeited recognizances and actions for the recovery of debts, fines, forfeitures, or penalties accruing to the State in any county in his circuit. The prosecutor also defends all suits brought against the State or any county in his cricuit and is required to provide legal assistance to the county government officials by way of legal opinions or advice on any question of law in criminal cases or other matters in which the State or county is concerned. Generally, prosecuting attorneys try felony cases in the circuit courts, while the work of the deputy consists largely of trying misdemeanor cases in municipal courts and of assisting the prosecuting attorney in the trial of felony cases.

The problems of the office are numerous, particularly as a result of the growth of the criminal docket and comparatively recent United States and Arkansas Supreme Court decisions mandating the close supervision of prisoners from the time of arrest throughout the entire criminal justice proceedings. In order to ensure an effective administration of justice, the prosecuting attorney and his deputies must develop a cooperative relationship with law enforcement agencies and judicial officers.

The Prosecuting Attorneys' Association is comprised of the prosecuting attorneys and their deputies throughout the state and meets at the call of the President. Officers and board members are elected for a term of one year. In addition, the Prosecution Coordination Commission, consisting of 7 prosecuting attorneys, was formed to provide advice and support to the various prosecuting attorneys in the state. The Prosecutor Coordinator's Office, under the direct guidance and supervision of the Prosecution Coordination Commission, provides continuing legal

educational seminars on current topics of criminal law, maintains a "crisis center" for emergency reseach for and in assistance to prosecutors at trial, provides extensive legal research materials on specific requested points of law. To aid in its research, the office maintains a criminal law brief bank which includes every point of law briefed by the Criminal Justice Division of the Attorney General's Office on state appeals as well as topics covered by research conducted by the office. Various criminal and civil forms for the prosecutor's use are drafted and retained. Monthly newsletters reviewing current developments in criminal law, Attorney General's opinions, and upcoming events are distributed to prosecutors and their deputies. In 1980 the Prosecuting Attorneys Association in conjunction with the Prosecutor Coordinator's Office conducted four in-state seminars dealing with evidence, trial techniques, and current judicial developments.

The Prosecutor's Association has also written and published various manuals to assist the local prosecutors in the performance of their functions. The Prosecutors' Trial Manual was completed in 1977 and covers all phases of the Arkansas criminal process ranging from the decision to charge to the appellate procedure. At the time of publication, the manual was considered to be one of the most complete collections of state criminal law in the country. The Extradition Manual outlines the detailed and complicated procedures utilized to extradite an accused from state to state. The most recent publication is The Elements Manual which covers the essential elements of criminal code offenses as well as burdens of proof, presumptions, and common defenses. An upcoming publication, The Prosecutors' Duties Manual, will provide a comprehensive review of the functions and duties of the prosecuting attorney including his role in Rule 37 petitions, civil commitments and county government representation. All of the publications are supplemented annually to ensure that the books do not become dated.

#### PROSECUTING ATTORNEYS' ASSOCIATION

President Honorable Dub Bentley
Sixth Judicial District

Vice President Honorable David Burnett Second Judicial District

Secretary-Treasurer Honorable Kim Smith Fourth Judicial District

#### PROSECUTOR COORDINATOR'S OFFICE

Prosecuting Coordinator Assistant Prosecutor Coordinator Administrative Assistant Caran Curry Steve Curry Sue Canon

## PROSECUTING ATTORNEYS AND DEPUTIES by Judicial Circuit and County

FIRST CIRCUIT:

Gene Raff-Prosecuting Attorney

DEPUTIES:

Joe Boeckmann, Jr.—Cross David Cahoon—Lee Ray Galloway—Phillips Dan Kennett—Monroe Fletcher Long, Jr.—St. Francis John D. Eldridge, III—Woodruff

SECOND CIRCUIT:

David Burnett-Prosecuting Attorney

DEPUTIES:

Leon Burrow—Mississippi (Chickasawba)
Bruce Harlan—Mississippi (Chickasawba)
Charles A. Banks—Mississippi (Osceola)
Joe Calvin—Clay
Noyl Houston—Poinsett
Jim Hale, Jr.—Crittenden
Robert F. Thompson—Greene
Ronald A. Williams—Greene
Brian MacMillan—Greene

Michael Walden—Craighead William Hightower—Deputy at Large Joe Rogers—Crittenden

THIRD CIRCUIT:
Jim Stallcup—Prosecuting Attorney

**DEPUTIES:** 

David Throesch—Randolph Stewart K. Lambert—Sharp Larry Steele—Lawrence
Harold S. Erwin—Jackson

FOURTH CIRCUIT:

Kim M. Smith—Prosecuting Attorney

**DEPUTIES:** 

George E. Butler—Washington Andrew J. Ziser—Washington E.E. Maglothin—Washington Howard Cain—Madison

FIFTH CIRCUIT:

Alex G. Streett-Prosecuting Attorney

**DEPUTIES:** 

Jon R. Sanford—Chief Deputy James Pate—Pope James Marschewski—Pope Roderick H. Weaver—Johnson Joseph Ramos—Franklin

SIXTH CIRCUIT:

Wilbur C. "Dub" Bentley-Prosecuting Attorney

**DEPUTIES:** 

Dale Adams—Pulaski
Bisco Bingham—Pulaski
Hugh Brown—Pulaski
Robert Crank—Pulaski
Bill Crowe—Pulaski
Jim Cullum—Pulaski
Lloyd Haynes—Pulaski
Lloyd King—Pulaski
B.J. Kready—Pulaski
Judy Kay Mason—Pulaski

Jim Neal—Pulaski
David Pake—Pulaski
Chris Piazza—Pulaski
Peter Thomas—Pulaski
Larry Vaught—Pulaski
Mike Martin—Pulaski
Marcia Renaud—Pulaski
Larry Page—Pulaski
James Douglas—Pulaski

SEVENTH CIRCUIT:

Bob Alsobrook—Prosecuting Attorney

**DEPUTIES:** 

Phil Shirron—Grant Dan Moudy—Saline

Chris Walthall—Hot Spring

EIGHTH CIRCUIT:

James H. Gunter-Prosecuting Attorney

**DEPUTIES:** 

Kirk Johnson—Miller Charles M. Walker—Hempstead

David Folsom—Lafayette Joe M. Fore—Nevada

NINTH CIRCUIT (EAST):
Dub Arnold—Prosecuting Attorney

**DEPUTIES:** 

Steve DeMott-Clark

Charles Yeargan—Pike

NINTH CIRCUIT (WEST):
Mickey Buchanan—Prosecuting Attorney

**DEPUTIES:** 

Ted C. Capeheart—Little River John W. May, II—Sevier

TENTH CIRCUIT:
John Frank Gibson, Jr.—Prosecuting Attorney

**DEPUTIES:** 

Gibbs Ferguson—Desha James A. Ross, Jr.—Drew Stark Ligon—Bradley

Gary Draper—Ashley
G.B. "Bing" Colvin III—Chicot

ELEVENTH CIRCUIT:
Wayne Matthews—Prosecuting Attorney

**DEPUTIES:** 

Tom Brown—Chief Deputy
William W. Benton—Jefferson
Darrell Blount—Jefferson

Norman Smith-Arkansas

TWELFTH CIRCUIT:
Ron Fields—Prosecuting Attorney

DEPUTIES:

Lee Kuykendall—Crawford Orville C. Clift—Sebastian David P. Saxon—Sebastian

Michael E. Wheeler—Sebastian
John Van Winkle—Sebastian
Deborah Fennell—Child Support Attorney

THIRTEENTH CIRCUIT: Steve Laney—Prosecuting Attorney

**DEPUTIES:** 

Ralph Faulkner—Calhoun Tom Wynne, III—Cleveland Hamilton H. Singleton—Ouachita

Bill McLean—Union Beverly Carpenter—Union Tom Mays—Dallas FOURTEENTH CIRCUIT:
Gordon Webb—Prosecuting Attorney

DEPUTIES:

Fred Kirkpatrick-Boone

FIFTEENTH CIRCUIT:
Tom Tatum—Prosecuting Attorney

**DEPUTIES:** 

Terry Sullivan—Chief Deputy
Paul X. Williams, Jr.—Logan (S)
David Cravens—Logan (N)

Ed Massey-Conway Ken Helton—Yell

Gary Isbell-Baxter

SIXTEENTH CIRCUIT: T.J. Hively—Prosecuting Attorney

**DEPUTIES:** 

Dwayne Plumee—Fulton Wesley Ketz, Jr.—Izard Steve Bell—Stone

David M. Clark—Independence Michael E. Ervin—Cleburne

SEVENTEENTH CIRCUIT:
Robert Edwards—Prosecuting Attorney

DEPUTIES:

Chris Raff—White Bill Reed—Lonoke

Randy Gammill—Prairie

EIGHTEENTH CIRCUIT:
Walter Wright—Prosecuting Attorney

**DEPUTIES:** 

John H. Wright—Garland Louis L. Longinotti, III—Garland Paul Bosson—Garland Keith Arman—Garland

David Maddox—Polk Charles Black—Montgomery

NINETEENTH CIRCUIT:
David S. Clinger—Prosecuting Attorney

**DEPUTIES:** 

John Dodge—Benton Milton Ray Bunch—Benton

Kent Coxsey-Carroli

TWENTIETH CIRCUIT:
William Clay Brazil—Prosecuting Attorney

**DEPUTIES:** 

Ed Clawson—Faulkner H.G. Foster—Faulkner

Bobby Crockett-Van Buren

## PUBLIC DEFENDERS

Established under federal grants from the Governor's Commission on Crime and Law Enforcement or under the provisions of act 996 of 1975, the offices of public defender have provided much needed defense services to indigents before Arkansas Circuit Courts.

The offices were created following a line of United States Supreme Court decisions to the effect that an accused must be provided counsel if he cannot afford to retain an attorney. Courts without public defender systems in their jurisdictions generally appoint counsel for indigents on a case-by-case basis, drawing upon a roster of practicing attorneys in the county in which the court presides, with each member of the bar taking assignments on a rotating basis.

The appointed-counsel system oftentimes has resulted in appointment of recent law school graduates or attorneys not usually engaged in the practice of

criminal law to represent indigent defendants; this system has sometimes resulted in appeals brought on the grounds of denial of effective counsel. The Public Defender programs are designed not only to eliminate these types of problems, but also to expedite processing of criminal cases.

At the state level, the Appellate Defender office was established to represent all indigents who appeal their cases.

#### The office consists of:

Director	Al Schay
Chief Deputy	Ray Hartenstein
Deputy	Jackson Jones
Deputy	Jack Kearney
Deputy	Debby Cross
Deputy	Matt Fleming
Deputy	Linda Boone
Deputy	Debbie Sallings

Judicial			
Circuit		Public Defender	City
2nd	Deputy	Thomas Montgomery Ken Cook	West Memphis
2nd	Deputy	Bill Ross Ralph Wilson, Jr.	Blytheville Osceola
4th	Deputy	Mike Dabney Denny Hyslip	Fayetteville
6th	Chief Deputy Deputies	William R. Simpson, Jr. Howard Koopman Jim Phillips Sandra Beavers Jeff Rosenzweig Kelly Carithers Steve Davis Bob Price	Little Rock
8th		Jim Davis	Texarkana
12th	Deputy	Don Langston John Settle	Fort Smith
19th	Intern Assistant	Tom Keith Dan Ford	Rogers
Prairie & Lonoke Counties		Keith Rhodes	Cabot

#### TABLE XI STATEWIDE STATISTICS PUBLIC DEFENDERS 1980

A.	Number of Defendants Represented	768
	Number and Nature of Offenses: Felony Misdemeanor TOTAL OFFENSES Number of Cases Awaiting Trial	377 423 <b>800</b> 59
В.	Number of Defendants Represented Number and Nature of Offenses:  D.W.I. Other Traffic Other Misdemeanors TOTAL OFFENSES Number of Guilty or Nolo Contendere Pleas Number of Trials Number of Cases Awaiting Trial Number Relieved as Counsel	307 340 2,830 3,477 1,367 867 252
<b>c.</b>	CIRCUIT COURTS  Number of Defendants Represented  Number and Nature of Offenses: Capital  Felony  Misdemeanor  TOTAL OFFENSES  Number of Guilty or Nolo Contendere Pleas  Number of Trials  Number of Cases Awaiting Trial  Number of Cases Relieved as Counsel	9 3,491 232 3,732 1,969 354 731
D	In All Courts  Total Offenses in All Courts  Total Cases Awaiting Trial  CASES APPEALED TO CIRCUIT COURT	1,143
	CASES APPEALED TO SUPREME COURT	100
F G	RULE 37 HEARING APPOINTMENTS  APPELLATE PUBLIC DEFENDER CASELOAD  Total Defendants Represented in All Courts  Cases Appealed to State Supreme Court  Rule 37 Hearing Appointments	. 157 . 146
*	Appeals to State Court of Appeals included in Appeals to State Supreme Court	
*	Appellate Public Defender Cases included in State Totals (See G)	

## **COURT REPORTERS**

The court reporters in Arkansas maintain an active organization. Although ever increasing caseloads have placed a heavy burden of responsibility on them and work volume sometimes causes some delay in the preparation of the records on appeal, in most instances their work reflects a deep loyalty to the courts and their profession.

In addition, the association selects one of its members to report the proceedings on the annual meeting of the State Judicial Council without charge. The council is indebted to the association for its splendid contribution.

Officers of the Court Reporters' Association are:

President—Barbara Walker, Fort Smith Vice President—Joan Porter, Fayetteville Secretary—Rita Goss, Fayetteville Treasurer—Fern Nicholson, Harrison

#### **COURT REPORTERS**

#### **Judicial Circuits**

#### **Chancery Circuits**

CIRCUIT	REPORTER	CIRCUIT	REPORTER
First	Charlene Roberson	First	Jeff Bennett
First	Nancy Norman	First	Beverly Campbell
Second	Al Barnett	Second	Margie Mansfield
Second	Suzie Johnson	Second	William Kisselburg
Second	Clyde Still	Second	Gordon Saylor
Third	Rhetta Moore	Third	Anita Howard
Fourth	Rita Goss	Fourth	Darlene Taylor
Fow th	Phillip Seamster	Fourth	Joan Porter
Fifth	Johna Gibson	Fifth	Ruth Teal
Sixth	Raymia Knestrict	Sixth	Jane Knight
Sixth	Melinda Mueller	Sixth	Jacqueline LaBat
Sixth	Nina Flack	Sixth	Sandie Barnhart
Sixth	Donna Petre	Sixth	Bill McFarland, Jr.
Sixth	Loretta Johnson	Seventh	Sally Cox
Seventh	Lois Green	Eighth	Betty Voltz
Eighth	James Erwin	Eighth	Carl Arrington
Ninth (East)	Mary Dixon	Ninth (East)	Mary Dixon
Ninth (West)	Elizabeth McAlister	Ninth (West)	Elizabeth McAlister
Tenth	Wanda Reep	Tenth	Flora Clarke
Eleventh	Joan Williams	Eleventh	Bobbie Jones
Eleventh	Barbara Bryant	Eleventh	Nell Rose Wilson
Twelfth	Wylie Brewer	Twelfth	Rebecca Kimbrough
Twelfth	Barbara Walker	Twelfth	Karolyn Sparkman
Thirteenth	Marian Schmidt	Thirteenth	Sherry Freeland
Thirteenth	Eloise Paulus	Thirteenth	Sue Martin
Fourteenth	Fern Nicholson	Fourteenth	Patty Frederick
Fifteenth	Samuel Pollen	Fifteenth	Larry Shepherd
Sixteenth	Fay Dilbeck	Sixteenth	Laura Clark
Seventeenth	Allen Hill	Seventeenth	Dee Heineman
Eighteenth (East)	Ruby Duke	Eighteenth (East)	Mary Hill
Eighteenth (West)	Joyce Woolf	Eighteenth (West)	Joyce Woolf
Nineteenth	Kenneth Dover	Nineteenth	Joyce Cooper
Twentieth	Roberta Lackey	Twentieth	Mary Crownover

# **CLERKS OF THE COURT**

The two categories for the Arkansas trial courts of general jurisdiction are:

- 1. Circuit and Chancery Court Clerks
- 2. County and Probate Court Clerks

The Circuit clerks and the county clerks are elected by the voters of each county for a term of two years.

The elected circuit clerks are also designated as the clerks of the chancery courts. Sec. 22-441, Ark. Stats. Ann. However, this provision of the law does not apply to Pulaski County, in which the chancery court clerk is appointed by the chancellors. Sec. 23-325, Ark. Stats. Ann.

As clerks of trial courts, all perform the duties incidental to the office, such as:

- 1. Filing and maintaining all legal documents pertaining to the cases.
- 2. Preparing and maintaining the docket books.

- 3. Issuing the notices and writs requested by the parties or the court.
- 4. Filing with the Judicial Department reports reflecting the number and types of cases being filed in the court, plus other information requested by the department.

The circuit clerks and county clerks are futher responsible for the performance of duties not connected with trial court functions. The circuit clerk is also the ex-officio recorder of the county, and, as such, records and indexes all documents affecting the title to real estate within the county, and maintains files and records on all security transactions under the Uniform Commercial Code, except those transactions filed solely in the Secretary of State's Office. The county clerk prepares the county property tax books, collects the delinquent property taxes, maintains the voter registration records, and issues and records marriage licenses.

#### OFFICERS OF THE ARKANSAS CIRCUIT CLERKS' ASSOCIATION ARE:

President	W.M. "Bill"Harkey, Independence County
Vice-President	
Secretary-Treasurer	Nancy Brewer, Fort Smith

## OFFICERS OF THE ARKANSAS ASSOCIATION OF COUNTY AND PROBATE CLERKS ARE:

President	Rodger Langster, Cleburne County
1st Vice-President	Harold Watson, Calhoun County
2nd Vice-President	Harold Loyd, Crawford County
Secretary	Nadine Jamison, Greene County
Treasurer	Shirley Smith, Pulaski County

#### CIRCUIT AND COUNTY CLERKS-1981

COUNTY **ARKANSAS ASHLEY BAXTER** BENTON BOONE **BRADLEY** CALHOUN CARROLL CHICOT CLARK CLAY **CLEBURNE CLEVELAND** COLUMBIA CONWAY CRAIGHEAD CRAWFORD **CRITTENDEN CROSS** DALLAS DESHA DREW **FAULKNER** FRANKLIN **FULTON** GARLAND GRANT GREENE **HEMPSTEAD** HOT SPRING HOWARD **INDEPENDENCE** IZARD **JACKSON JEFFERSON** JOHNSON LAFAYETTE LAWRENCE LEE LINCOLN LITTLE RIVER LOGAN LONOKE MADISON MARION MILLER MISSISSIPPI MONROE MONTGOMERY NEVADA

NEWTON

CIRCUIT CLERK Joan L. Pollard C. Dean Nelson Arnold R. Knight Josephine R. Heyland Helen Speer Herschel Turner Harold Watson Jackie Bunch Gladys Hicks Billy C. Williams Gary Magee Rodger Langster John T. Reed Harold Rogers Bobby Epperson Diane Parker Rick Green Mary S. Besett Claude E. Brawner, Jr. Ann Joyner Gale M. Rowland Vivian Harris Lucy Glover Janice Morris Gene Maguffee Calvin Sanders Maurice Shoptaw Ella Rasberry Mrs. Bonnie Lively Ralph Parrish Kay McClure Bill Harkey Paul Weaver Donald Daniels Annabelle Hooker Betty Hardgrave Tom Stevens Carolyn Puckett Willa Dean Spath Vera B. Reynolds Helen Green Helen Colburn Garland B. Bain Marolyn Green Edith Williams Nadine Duncan Donna DiCicco Jane Henry

#### П

**COUNTY CLERK** David C. Powell Sarah Atkins Arnold R. Knight Mary Lou Slinkard David Witty Ioma McKinney Harold Watson Carol Worley Jacqueline Switt Polly Pennington Lavon Smart Rodger Langster John T. Reed Nell Marie Smith Jerry R. Scroggins Harold Thompson Harold D. Loyd Eunice C. Cole Ben Horne Ann Joyner Danny Calvert Wesley Cavaness Ruben Goss JoAnn Barham Gene Magusfee Bill Ridgeway Maurice Shoptaw Nadine Jamison Mrs. Dee McMurrough Carole Burns Dortha Mae Smith Margaret Boothby Paul Weaver Geneva Leland A.G. "Abe" Stone Evan L. Sparks Diane Fletcher Vurnece Jones Norris C. Hodge Virginia B. Adcox Delores Pullen Susan Hixson Myrtle Finch Herbert Hathorn Edith Williams Ted Thomas Helen P. Schenk Clyde Jacks Essie Mae Black

Rufus Hicks

Oxford Hamilton

#### CIRCUIT AND COUNTY CLERKS-1981

**OUACHITA** PERRY **PHILLIPS** PIKE POINSETT POLK POPE **PRAIRIE PULASK** PULASK) RANDOLPH ST. FRANCIS SALINE **SCOTT SEARCY SEBASTIAN SEVIER** SHARP STONE UNION VAN BUREN WASHINGTON WHITE WOODRUFF YELL

1.1

Elizabeth Eppinette Christine Wright Patsy H. Nicholls Marilyn Strawn Wingrove Barbara Eastin Janie W. Foster Reece N. Caudle Billy M. Garth Jacque Alexander CHANCERY-Thomas B. Yancey Jack Wilson William C. "Bill" Gatling James H. "Jimmy" Seals Evelyn Ammons George Swiderski Nancy Brewer Mrs. Louise Lacefield Tommy Estes Pat Newcomb Lorene Flenniken Sammy Collums Alma L. Kollmeyer Jim Lankford Forrestine Taggart Fay Mathis

Juanita G. Biggers
Christine Wright
David Ewart
Marilyn Strawn Wingrove
Ralph L. Walker
Patricia Myers
Ernest L. Powers
Billy M. Grath
Shirley D. Smith

Phyllis French
Mrs. Dorothy C. Bernard
George Ramsey
Evelyn Ammons
George Swiderski
Ruth Carmack
Sandra Dunn
Tommy Estes
Pat Newcomb
Madelyn Atkinson
Sammy Collums
Marilyn Edwards
William Moore
James A. Miller
Fay Mathis

Essie Mae Black

Louise Haynie

Oxford Hamilton



CHIEF JUSTICE

Richard B. Adkisson

EXECUTIVE SECRETARY

371-2295

STATE OF ARKANSAS

#### JUDICIAL DEPARTMENT

JUSTICE BUILDING

SPECIAL NOTE

#### UNIFORM CASE COUNTING SYSTEM

The 73rd General Assembly of the State of Arkansas enacted Act 489 of 1981. This act charges the Chief Justice, as Administrative Director of the Judicial Department of the State, with the responsibility of devising a uniform system of numbering, cataloging, and classifying cases in all the courts of record in this State. The Act also requires all courts of record to utilize the system in conducting the business of the courts.

This requires the Chief Justice, with the assistance of the Executive Secretary of the Judicial Department, to devise and institute a uniform case counting system for the State. This will require every clerk of the State to count each case in the same manner.

At the present time, cases are being counted in different ways, not only across the State, but in some instances, within the same judicial district.

The important aspect of this situation is not what is to be counted as a case. The important thing is that everything be counted in the same manner statewide. This will mean that for statistical purposes what is considered a case in one jurisdiction will be considered a case in another.

The accuracy and uniformity of the information collected by the Judicial Department is of importance to all judges, clerks, prosecuting attorneys and other court officials. These statistics will be considered by the Legislature now and in the future in determing the need for additional judgeships, the need for additional clerical staff, the need for additional prosecuting attorneys or deputies, and the salaries of all of the above.

Circuit and County	Cases Pending Start	Cases Filed	Cases Termi- nated	Cases Pending At End	Less	All Cases	Pending Over 2 Yrs.	% Over 2 Yrs.	Currency Gain or Loss
FIRST CIRCUIT									
CROSS COUNTY Capital Felony Misdemeanor TOTAL CRIMINAL TOTAL CIVIL TOTAL CIVIL & CRIMINAL	2 33 2 37 111 148	2 84 15 101 195 296	3 100 10 113 165 278	1 17 7 25 141 166	1 17 7 25 105 130	0 0 0 0 26 26	0 0 0 0 10	0.00 0.00 0.00 0.00 7.09 6.02	+ 1 + 16 - 5 + 12 - 30 - 18
LEE COUNTY  Capital Felony Misdemeanor TOTAL CRIMINAL TOTAL CIVIL TOTAL CIVIL & CRIMINAL	0 24 14 38 73	1 56 20 77 120 197	1 67 21 89 109 198	0 13 13 26 84 110	0 13 13 26 66 92	0 0 0 0 14 14	0 0 0 0 4 4	0.00 0.00 0.00 0.00 4.76 3.64	+ 0 + 11 + 1 + 12 - 11 + 1
MONROE COUNTY Capital Felony Misdemeanor TOTAL CRIMINAL TOTAL CIVIL TOTAL CIVIL & CRIMINAL	0 63 31 94 139 233	0 55 27 82 202 284	0 71 36 107 293 400	0 47 22 69 48 117	0 21 15 36 2 38	0 21 6 27 13 40	0 5 1 6 33 39	0.00 10.64 4.55 8.70 68.75 33.33	+ 0 + 16 + 9 + 25 + 91 +116
PHILLIPS COUNTY Capital Felony Misdemeanor TOTAL CRIMINAL TOTAL CIVIL TOTAL CIVIL & CRIMINAL	3 45 366 414 233 647	2 145 275 422 442 864	5 133 285 423 443 866	0 57 356 413 232 645	0 55 237 292 175 467	0 0 96 96 35	0 2 23 25 22 47	0.00 3.51 6.46 6.05 9.48 7.29	+ 3 - 12 + 10 + 1 + 1 + 2
ST. FRANCIS COUNTY Capital Felony Misdemeanor TOTAL CRIMINAL TOTAL CIVIL TOTAL CIVIL & CRIMINAL	2 35 54 91 249 340	0 143 120 263 378 641	2 104 115 221 341 562	0 74 59 133 286 419	0 71 58 129 209 338	0 0 1 1 48 49	0 3 0 3 29 32	0.00 4.05 0.00 2.26 10.14 7.64	+ 2 - 39 - 5 - 42 - 37 - 79
WOODRUFF COUNTY Capital Felony Misdemeanor TOTAL CRIMINAL TOTAL CIVIL TOTAL CIVIL & CRIMINAL	1 50 9 60 81 141	1 84 15 100 127 227	2 96 11 109 109 218	0 38 13 51 99 150	0 34 12 46 79 125	0 0 1 1 14 15	0 4 0 4 6	0.00 10.53 0.00 7.84 6.06 6.67	+ 1 + 12 - 4 + 9 - 18 - 9
FIRST CIRCUIT TOTALS  Capital Felony Misdemeanor TOTAL CRIMINAL TOTAL CIVIL TOTAL CIVIL & CRIMINAL	8 250 476 734 886 1620	6 567 472 1045 1464 2509	13 571 478 1062 1460 2522	1 246 470 717 890 1607	1 211 342 554 636 1190	0 21 104 125 150 275	0 14 24 38 104 142	0.00 5.69 5.11 5.30 11.69 8.84	+ 7 + 4 + 6 + 17 - 4 + 13

Circuit and County	Cases Pending Start	Cases Filed	Cases Termi- nated	Cases Pending At End	Age of Less 1 Yr.	All Cases	Pending Over 2 Yrs.	% Over 2 Yrs.	Currency Gain or Loss
SECOND CIRCUIT									
CLAY COUNTY Capital Felony Misdemeanor FOTAL CRIMINAL FOTAL CIVIL FOTAL CIVIL & CRIMINAL	0 20 11 31 79 110	1 45 13 59 125 184	1 39 18 58 117 175	0 26 6 32 87	0 21 3 24 62 86	0 5 3 8 17 25	0 0 0 0 8 8	0.00 0.00 0.00 0.00 9.20 6.72	+ 0 - 6 + 5 - 1 - 8 - 9
CRAIGHEAD COUNTY Capital Felony Misdemeanor FOTAL CRIMINAL FOTAL CIVIL FOTAL CIVIL & CRIMINAL	2 94 81 177 503 680	3 226 45 274 760 1034	2 226 71 299 639 938	3 94 55 152 624 776	2 67 15 84 464 548	1 18 0 19 118 137	0 9 40 49 42 91	0.00 9.57 72.73 32.24 6.73 11.73	- 1 + 0 + 26 + 25 -121 - 96
CRITTENDEN COUNTY Capital Felony Misdemeanor FOTAL CRIMINAL FOTAL CIVIL FOTAL CIVIL & CRIMINAL	5 218 116 339 453 792	9 286 176 471 534 1005	5 300 160 465 494 959	9 204 132 345 493 838	8 112 93 213 279 492	1 90 31 122 142 264	0 2 8 10 72 82	0.00 0.98 6.06 2.90 14.60 9.79	- 4 + 14 - 16 - 6 - 40 - 46
GREENE COUNTY Capital Felony Misdemeanor TOTAL CRIMINAL TOTAL CIVIL TOTAL CIVIL & CRIMINAL	2 54 9 65 122 187	2 80 22 104 202 306	0 57 24 81 171 252	4 77 7 88 153 241	3 51 7 61 145 206	0 17 0 17 7 24	1 9 0 10 1	25.00 11.69 0.00 11.36 0.65 4.56	- 2 - 23 + 2 - 23 - 31 - 54
MISSISSIPPI COUNTY Capital Felony Misdemeanor TOTAL CRIMINAL TOTAL CIVIL TOTAL CIVIL & CRIMINAL	1 111 11 123 254 377	3 475 53 531 483 1014	2 415 33 450 501 951	2 171 31 204 236 440	2 143 28 173 191 364	0 25 2 27 36 63	0 3 1 4 9	0.00 1.75 3.23 1.96 3.81 2.95	- 1 - 60 - 20 - 81 + 18 - 63
POINSETT COUNTY Capital Felony Misdemeanor TOTAL CRIMINAL TOTAL CIVIL TOTAL CIVIL & CRIMINAL	0 64 6 70 149 219	1 188 18 207 248 455	0 147 10 157 237 394	1 105 14 120 160 280	1 83 11 95 113 208	0 19 3 22 36 58	0 3 0 3 11	0.00 2.86 0.00 2.50 6.88 5.00	- 1 - 41 - 8 - 50 - 11 - 61

Circuit and County	Cases Pending Start	Cases Filed	Cases Termi- nated	Cases Pending At End	Age of Less 1 Yr.	All Cases	Pending Over 2 Yrs.	% Over 2 Yrs.	Currency Gain or Loss
SECOND CIRCUIT TOTALS Capital Felony Misdemeanor TOTAL CRIMINAL TOTAL CIVIL TOTAL CIVIL & CRIMINAL	10 561 234 805 1560 2365	19 1300 327 1646 2352 3998	10 1184 316 1510 2159 3669	19 677 245 941 1753 2694	16 477 157 650 1254 1904	2 174 39 215 356 571	1 26 49 76 143 219	5.26 3.84 20.00 8.08 8.16 8.13	- 9 -116 - 11 -136 -193 -329
THIRD CIRCUIT									
JACKSON COUNTY Capital Felony Misdemeanor TOTAL CRIMINAL TOTAL CIVIL TOTAL CIVIL & CRIMINAL	1 42 60 103 281 384	3 95 118 216 438 654	1 90 136 227 514 741	3 47 42 92 205 297	3 35 38 76 119 195	0 6 1 7 80 87	0 6 3 9 6	0.00 12.77 7.14 9.78 2.93 5.05	- 2 - 5 + 18 + 11 + 76 + 87
LAWRENCE COUNTY Capital Felony Misdemeanor TOTAL CRIMINAL TOTAL CIVIL TOTAL CIVIL & CRIMINAL	0 42 8 50 133 183	0 102 6 108 200 308	0 80 8 88 178 266	0 64 6 70 155 225	0 57 2 59 117 176	0 7 3 10 29 39	0 0 1 1 9	0.00 0.00 16.67 1.43 5.81 4.44	+ 0 - 22 + 2 - 20 - 22 - 42
RANDOLPH COUNTY Capital Felony Misdemeanor TOTAL CRIMINAL TOTAL CIVIL TOTAL CIVIL & CRIMINAL	0 38 4 42 99	0 57 15 72 126 198	0 47 12 59 80 139	0 48 7 55 145 200	0 32 6 38 113 151	0 11 1 12 24 36	0 5 0 5 8 13	0.00 10.42 0.00 9.09 5.52 6.50	+ 0 - 10 - 3 - 13 - 46 - 59
SHARP COUNTY Capital Felony Misdemeanor TOTAL CRIMINAL TOTAL CIVIL TOTAL CIVIL & CRIMINAL	0 31 1 32 95 127	0 20 0 20 127 147	0 24 1 25 94 119	0 27 0 27 128 155	0 16 0 16 79 95	0 10 0 10 39 49	0 1 0 1 10	0.00 3.70 0.00 3.70 7.81 7.10	+ 0 + 40 + 1 + 5 - 33 - 28
THIRD CIRCUIT TOTALS  Capital Felony Misdemeanor TOTAL CRIMINAL TOTAL CIVIL TOTAL CIVIL & CRIMINAL	1 153 73 227 608 835	3 274 139 416 891 1307	1 241 157 399 866 1265	3 186 55 244 633 877	3 140 46 189 428 617	0 34 5 39 1/2 211	0 12 4 16 33 49	0.00 6.45 7.27 6.56 5.21 5.59	- 2 - 33 + 18 - 17 - 25 - 42
FOURTH CIRCUIT									
MADISON COUNTY Capital Felony Misdemeanor TOTAL CRIMINAL TOTAL CIVIL TOTAL CIVIL & CRIMINAL	0 29 6 35 67 102	0 39 5 44 89 133	0 24 9 33 96 129	0 44 2 46 60 106	0 27 2 29 55 84	0 9 0 9 2	0 8 0 8 3	0.00 18.18 0.00 17.39 5.00 10.38	+ 0 - 15 + 4 - 11 + 7 - 4

Circuit and County	Cases Pending Start	Cases Filed	Cases Termi- nated	Cases Pending At End	Age of Less 1 Yr.	All Cases 1-2 Yrs.	Pending Over 2 Yrs.	% Over 2 Yrs.	Currency Gain or Loss
WASHINGTON COUNTY Capital Felony Misdemeanor TOTAL CRIMINAL TOTAL CIVIL TOTAL CIVIL & CRIMINAL	1 708 65 774 1663 2437	2 610 43 655 1475 2130	1 587 43 631 1928 2559	2 731 65 798 1210 2008	2 251 40 293 736 1029	0 275 25 300 285 585	0 205 0 205 189 394	0.00 28.04 0.00 25.69 15.62 19.62	- 1 - 23 + 0 - 24 +453 +429
FOURTH CIRCUIT TOTALS Capital Felony Misdemeanor TOTAL CRIMINAL TOTAL CIVIL TOTAL CIVIL & CRIMINAL	737 71 809 1730 2539	2 649 48 699 1564 2263	1 611 52 664 2024 2688	2 775 67 844 1270 2114	2 278 42 322 791 1113	0 284 25 309 287 596	0 213 0 213 192 405	0.00 27.48 0.00 25.24 15.12 19.16	- 1 - 38 + 4 - 35 +460 +425
FIFTH CIRCUIT		· · · · · · · · · · · · · · · · · · ·			-				
FRANKLIN COUNTY Capital Felony Misdemeanor TOTAL CRIMINAL TOTAL CIVIL TOTAL CIVIL & CRIMINAL	2 36 0 38 81	1 49 3 53 127 180	2 49 1 52 127 179	1 36 2 39 81 120	1 27 2 30 65 95	0 2 0 2 11 13	0 7 0 7 5	0.00 19.44 0.00 17.95 6.17 10.00	+ 1 + 0 - 2 - 1 + 0 - 1
JOHNSON COUNTY Capital Felony Misdemeanor TOTAL CRIMINAL TOTAL CIVIL TOTAL CIVIL & CRIMINAL	1 51 0 52 134 186	0 108 0 108 183 291	1 76 0 77 167 244	0 83 0 83 150 233	0 41 0 41 76 117	0 38 0 38 45 83	0 4 0 4 29 33	0.00 4.82 0.00 4.82 19.33 14.16	+ 1 - 32 + 0 - 31 - 16 - 47
POPE COUNTY Capital Felony Misdemeanor TOTAL CRIMINAL TOTAL CIVIL TOTAL CIVIL & CRIMINAL	0 110 36 146 421 567	0 188 125 313 540 853	0 154 81 235 438 673	0 144 80 224 523 747	0 112 73 185 359 544	17 7 24 144	0 15 0 15 20 35	10.42 0.00 6.70 3.82	+ 0 - 34 - 44 - 78 -102 -180
FIFTH CIRCUIT TOTALS  Capital Felony Misdemeanor TOTAL CRIMINAL TOTAL CIVIL TOTAL CIVIL & CRIMINAL	3 197 36 236 636 872	1 345 128 474 850 1324	3 279 82 364 732 1096	263 82 346 754	1 180 75 256 500 756	57 5 7 6 64 0 200	0 26 0 26 54	9.89 0.00 7.51 7.16	
SIXTH CIRCUIT									
PERRY COUNTY Capital Felony Misdemeanor TOTAL CRIMINAL TOTAL CIVIL TOTAL CIVIL & CRIMINAL	0 7 7 14 82 96	0 9 3 12 82 94		10 5 15	1 58	3 2 3 1 1 3 8 31	·	0.00 20.00 6.67 3 23.93	- 3 + 2 - 1 - 35

Circuit and County	Cases Pending Start	Cases Filed	Cases Termi- nated	Cases Pending At End	Age of Less 1 Yr.	All Cases 1-2 Yrs.	Pending Over 2 Yrs.	% Over 2 Yrs.	Currency Gain or Loss
PULASKI COUNTY DIVISION	1			-		<del></del>	<del></del>		
***Capital	0	6	. 6	0	0	. 0	0	0.00	- 1
***Felony ***Misdemeanor	429 220	706	709	436	360	55	21	4.82	+ 3
***TOTAL CRIMINAL	649	308 1020	342 1056	108 544	108	55	0 21	0.00 3.86	+ 34
TOTAL CIVIL	0	0	0	0	1 700	0	0	0.00	+ 0
***TO TAL CIVIL & CRIMINAL	_ 649	1020	1056	544	468	55	21	3.86	+ 36
PULASKI COUNTY DIVISION:	2								
Capital	. 0	. 0	0	0	0	0	0	0.00	+ 0
***Felony ***Misdemeanor	123	20	131	18	4	12	2	11.11	+111
***TOTAL CRIMINAL	57 180	6 26	56 187	5 23	0 4	5	0	0.00	+ 50
TOTAL CIVIL	1645	3374	3294	1725	1379	17 208	138	8.70 8.00	+161 - 80
***TOTAL CIVIL & CRIMINAL		3400	3481	1748	1383	225	140	8.00	18 +
PULASKI COUNTY DIVISION:	3								
Capital	0	0	0	.0	0	0	. 0	0.00	+ 0
Felony	0	. 0	0	0	. 0	0	, 0	0.00	+ 0
Misdemeanor TOTAL CRIMINAL	0	0	0	0	0	. 0	0	0.00	+ 0
TOTAL CIVIL	1827	3385	0 3627	0 1585	1585	0	0	0.00	+ 0 +242
TOTAL CIVIL & CRIMINAL	1827	3385	3627	1585	1585	0	0	0.00	+242
PULASKI COUNTY DIVISION	ļ					:			
Capital	1	0	. 0	. I	1	0	0	0.00	+ 0
***Felony	180	378	370	212	171	17	24	11.32	- 8
***Misdemeanor ***TOTAL CRIMINAL	123	140	274	65	33	14	18	27.69	+134
TOTAL CIVIL	304 512	518 1609	644 1638	278 483	205 483	31	42	15.11	+126
***TOTAL CIVIL & CRIMINAL		2127	2282	761	688	0 31	0 42	0.00 5.52	+ 29 +155
PULASKI COUNTY DIVISIONS	;					<del></del>			<del></del>
***Capital	. 0	10	4	7	7	0	0	0.00	- 6
***Felony	171	662	422	486	440	40	. 6	1.23	-240
***Misdemeanor	91	296	264	128	128	. 0	. 0	0.00	- 32
***TOTAL CRIMINAL TOTAL CIVIL	262 527	968 142	690	621	575	40	6	0.97	-278
***TOTAL CIVIL & CRIMINAL		1110	630 1320	39 660	39 614	0 40	, 0	0.00	+488
PULASKI COUNTY TOTALS					.014			0.91	+210
Capital	. 1	16	9	. 8	8	^		0.00	_
***Felony	903	1766	1632	1152	975	0 124	53	0.00 4.60	- 7 -134
***Misdemeanor	491	750	936	306	269	19	18	5.88	+186
***TOTAL CRIMINAL	1395	2532	2577	1466	1252	143	71	4.84	+ 45
TOTAL CIVIL	4511	8510	9189	3832	3486	208	138	3.60	+679
***TOTAL CIVIL & CRIMINAL	3906	11042	11766	5298	4738	351	209	3.94	+724
SIXTH CIRCUIT TOTALS Capital	. 1	. 1.2	^				_		:
Felony	910	16 1775	9 1638	8 1162	983	0	0	0.00	7
Misdemeanor	498	753	941	311	272	126 20	53 19	4.56 6.11	-137 +188
TOTAL CRIMINAL	1409	2544	2588	1481	1263	146	72	4.86	+ 44
TOTAL CIVIL	4593	8592	9236	3949	3544	239	166	4.20	+644
TOTAL CIVIL & CRIMINAL	6002	11136	11824	5430	4807	385	238	4.38	+688

Circuit and County	Cases Pending Start	Cases Filed	Cases Termi- nated	Cases Pending At End	Less	All Cases	Pending Over 2 Yrs.	% Over 2 Yrs.	Currency Gain or Loss
SEVENTH CIRCUIT									
GRANT COUNTY Capital Felony Misdemeanor TOTAL CRIMINAL TOTAL CIVIL TOTAL CIVIL & CRIMINAL	0	0	0	0	0	0	0	0.00	+ 0
	29	28	42	15	11	3	1	6.67	+ 14
	8	7	11	4	2	0	2	50.00	+ 4
	37	35	53	19	13	3	3	15.79	+ 18
	150	126	129	147	80	63	4	2.72	+ 3
	187	161	182	166	93	66	7	4.22	+ 21
HOT SPRING COUNTY Capital Felony Misdemeanor TOTAL CRIMINAL TOTAL CIVIL TOTAL CIVIL & CRIMINAL	0 47 36 83 221 304	0 46 34 80 225 305	0 68 42 110 259 369	0 25 28 53 187 240	0 25 22 47 133 180	0 0 4 4 51 55	0 0 2 2 2 3 5	0.00 0.00 7.14 3.77 1.60 2.08	+ 0 + 22 + 8 + 30 + 34 + 64
SALINE COUNTY Capital Felony Misdemeanor TOTAL CRIMINAL TOTAL CIVIL TOTAL CIVIL & CRIMINAL	1	4	2	3	3	0	0	0.00	- 2
	126	119	159	86	41	15	30	34.88	+ 40
	23	52	52	23	10	4	9	39.13	+ 0
	150	175	213	112	54	19	39	34.82	+ 38
	497	723	656	564	255	200	109	19.33	- 67
	647	898	869	676	309	219	148	21.89	- 29
SEVENTH CIRCUIT TOTALS Capital Felony Misdemeanor TOTAL CRIMINAL TOTAL CIVIL TOTAL CIVIL & CRIMINAL	1	4	2	3	3	0	0	0.00	- 2
	202	193	269	126	77	18	31	24.60	+ 76
	67	93	105	55	34	8	13	23.64	+ 12
	270	290	376	184	114	26	44	23.91	+ 86
	868	1074	1044	898	468	314	116	12.92	- 30
	1138	1364	1420	1082	582	340	160	14.79	+ 56
EIGHTH CIRCUIT		•							
HEMPSTEAD COUNTY Capital Felony Misdemeanor TOTAL CRIMINAL TOTAL CIVIL TOTAL CIVIL & CRIMINAL	0 104 11 115 101 216	0 198 10 208 171 379	0 206 15 221 148 369	0 96 6 102 124 226	0 69 5 74 96 170	0 21 1 22 22 22 44	0 6 0 6 6	0.00 6.25 0.00 5.88 4.84 5.31	+ 0 + 8 + 5 + 13 - 23 - 10
LAFAYETTE COUNTY Capital Felony Misdemeanor TOTAL CRIMINAL TOTAL CIVIL TOTAL CIVIL & CRIMINAL	3	2	4	1	0	1	0	0.00	+ 2
	41	105	88	58	48	4	6	10.34	- 17
	2	5	4	3	3	0	0	0.00	- 1
	46	112	96	62	51	5	6	9.68	- 16
	40	62	64	38	27	10	1	2.63	+ 2
	86	174	160	100	78	15	7	7.00	- 14
MILLER COUNTY Capital Felony Misdemeanor TOTAL CRIMINAL TOTAL CIVIL TOTAL CIVIL & CRIMINAL	4	3	2	5	3	2	0	0.00	- 1
	207	411	338	280	216	52	12	4.29	- 73
	10	16	22	4	4	0	0	0.00	+ 6
	221	430	362	289	223	54	12	4.15	- 68
	198	305	308	195	142	42	11	5.64	+ 3
	419	735	670	484	365	96	23	4.75	- 65

30D1	CIAL CI	KCUII	STRUI	<b>VI U1/U1/</b>	90 TO	12/31/80			
Circuit and County	Cases Pending Start	Cases Filed	Cases Termi- nated	Cases Pending At End	Age of Less 1 Yr.	All Cases 1-2 Yrs.	Pending Over 2 Yrs.	% Over 2 Yrs.	Currency Gain or Loss
NEVADA COUNTY					<del> </del>		- 113.	~ 113.	1.033
	0	0	0	0.	0	0	. 0	0.00	+ 0
Capital	37	65		35	35	0	0	0.00	+ 2
Felony			67						
Misdemeanor	0	3	2	1	1	0	0	0.00	- !
TOTAL CRIMINAL	37	68	69	36	36	0	. 0	0.00	+ 1
TOTAL CIVIL	23	98	66	55	52	3	0.	0.00	- 32
TOTAL CIVIL & CRIMINAL	60	166	135	91	88	3	0	0.00	- 31
EIGHTH CIRCUIT TOTALS	'	_				_			
Capital	7	5	6	6	3	3	. 0	0.00	+
Felony	389	779	699	469	368	77	24	5.12	- 80
Misdemeanor	23	34	43	14	13	1	0	0.00	+ 9
TOTAL CRIMINAL	419	818	748	489	384	81	24	4.91	- 70
TOTAL CIVIL	362	636	586	412	317	77	18	4.37	- 50
TOTAL CIVIL & CRIMINAL	781	1454	1334	901	701	158	42	4.66	-120
NINE EAST CIRCUIT				<del></del>	<del></del>	<del></del>			
					<b> </b>	<u> </u>			<del></del>
CLARK COUNTY						_			
Capital	6	. 1	5	2	2	0	0	0.00	+ 4
Felony	87	64	98	53	43	9	1	1.89	+ 34
Misdemeanor	0	0	0	0	0	. 0	. 0	0.00	+ 0
TOTAL CRIMINAL	93	65	103	55	4.5	. 9	I	1.82	+ 38
TOTAL CIVIL	104	193	184	113	98	11	4	3.54	- 9
TOTAL CIVIL & CRIMINAL	197	258	287	168	143	20	. 5	2.98	+ 29
PIKE COUNTY									-
	0	0	7)	0	lo	. 0	. 0	0.00	+ 0
Capital	21			39	29	. 7		7.69	
Felony		65	~7		1		3		
Misdemeanor	6	4	9	1	1	0	0	0.00	+ 5
TOTAL CRIMINAL	27	69	56	40	30	7	3	7.50	- 13
TOTAL CIVIL	67	84	78	73	43	23	7	9.59	- 6
TOTAL CIVIL & CRIMINAL	94	153	134	113	73	30	10	8.85	- 19
NINE EAST CIRCUIT TOTALS	<u> </u>								
Capital	6	1	5	2	2	0	0	0.00	+ 4
Felony	108	129	145	92	72	16	. 4	4.35	+ 16
Misdemeanor	6	4	9	1	1	0	0	0.00	+ 5
TOTAL CRIMINAL	120	134	159	95	75	16	4	4.21	+ 25
TOTAL CIVIL	171	277	262	186	141	34	11	5.91	- 15
TOTAL CIVIL & CRIMINAL	291	411	421	281	216	50	15	5.34	+ 10
	291	411	421	201	210	<i>50</i>		J.J4	- 10
NINE WEST CIRCUIT									
HOWARD COUNTY									
Capital	. 0	. 0	0	0	0	0	0	0.00	+ 0
Felony	23	85	70	38	35	3	0	0.00	- 15
Misdemeanor	. 7	7	8	6	5	1	ő	0.00	+ 1
TOTAL CRIMINAL	30	92	78	44	40	4	. 0	0.00	- 14
TOTAL CRIMINAL TOTAL CIVIL	70	86	85	71	53	6	12	16.90	- 1-
					93		12		- 15
TOTAL CIVIL & CRIMINAL	100	178	163	115	1 ys	10	12	10.43	- 13
LITTLE RIVER COUNTY									
Capital	0	0	0	0	0	. 0	0	0.00	+ 0
Felony	5	39	28	ló	16	0	. 0	0,00	- 11
Misdemeanor	0	5	4	1	1	0	. 0	0.00	- 1
TOTAL CRIMINAL	5	44	32	17	17	Ö	. 0	0.00	- 12
TOTAL CIVIL	. 89	142	158	73	73	0	. 0	0.00	+ 16
TOTAL CIVIL & CRIMIN.	94	186	190	90	90	0	0	0.00	+ 4
TOTAL CIVIL & CRIMINA	74	100	190	30	1 30	, U	, 0	0.00	

Circuit and County	Cases Pending Start	Cases Filed	Cases Termi- nated	Cases Pending At End	Age of Less 1 Yr.	All Cases	Pending Over 2 Yrs.	% Over 2 Yrs.	Curren Gain o Loss
SEVIER COUNTY									
Capital	0	0	0	0	0	0	0	0.00	. +
Felony Misdemeanor	2 20	63 79	36 85	29 14	27 14	2	0	0.00	- 2
TOTAL CRIMINAL	22	142	121	43	41	2	0	0.00 0.00	+ - 2
TOTAL CRIMINAL	41	80	69	52	51	1	0	0.00	- 2 - 1
TOTAL CIVIL & CRIMINAL	63	222	190	95	92	3	0	0.00	- 1 - 3
VINE WEST CIRCUIT TOTALS	<del></del>					<del></del>		<del></del>	
Capital	0	0	0	0	0	0	0	0.00	+
Felony	30	187	134	83	78	5	.0	0.00	- 5
Misdemeanor	27	91	97	21	20	ī	0	0.00	- J
TOTAL CRIMINAL	57	278	231	104	98	6	0	0.00	_ 4
TOTAL CIVIL	200	308	312	196	177	7	12	6.12	+
TOTAL CIVIL & CRIMINAL	257	586	543	300	275	13	12	4.00	_ 4
ENTH CIRCUIT									
ASHLEY COUNTY						·			
Capital	2	1	. 1	2	i	0	1	50.00	
Felony	137	148	126	159	98	36	25	15.72	- 2
Misdemeanor	20	25	23	22	14	- 7	1	4.55	- 2
TOTAL CRIMINAL	159	174	150	183	113	43	27	14.75	- 2
OTAL CIVIL	233	279	299	213	151	50	12	5.63	+ 2
OTAL CIVIL & CRIMINAL	392	453	449	396	264	93	39	9.85	
BRADLEY COUNTY							-		
Capital	0	1	. 1	0	0	0	0	0.00	. +
Felony	34	46	57	23	12	6	5	21.74	+ ]
Misdemeanor	4	4	4	4	3	. 1.	. 0,	0.00	. + ]
TOTAL CRIMINAL	38	51	62	27	15	7,	5	18.52	+ 1
TOTAL CIVIL	97	127	134	90	54	18	. 18	20.00	+
TOTAL CIVIL & CRIMINAL	135	178	196	117	69	25	23	19.66	+ 1
CHICOT COUNTY									
Capital	0	0	0	0	0	. 0	0	0.00	. + ·
Felony	157	84	134	107	46	38	23	21.50	+ 5
Misdemeanor	57	18	34	41	18	12	11	26.83	+ 1
TOTAL CRIMINAL	214	102	168	148	64	50	34	22.97	+ 6
TOTAL CIVIL	249	197	149	297	116	86	95	31.99	- 4
OTAL CIVIL & CRIMINAL	463	299	317	445	180	136	129	28.99	+ 1
	Λ	·	Λ	Λ.	' <b>^</b>		^	0.00	
Capital	0	0	0 75	0	100	0	0	0.00	
Capital Felony	70	143	75	138	100	21	17	12.32	- 6
Capital Felony Misdemeanor	70 6	143 7	75 3	138 10	100 5	21 5	17 0	12.32 0.00	- 6 -
Capital Felony Misdemeanor FOTAL CRIMINAL	70 6 76	143 7 150	75 3 78	138 10 148	100 5 105	21 5 26	17 0 17	12.32 0.00 11.49	- 6 - - 7
Capital Felony Misdemeanor OTAL CRIMINAL OTAL CIVIL	70 6	143 7	75 3	138 10	100 5	21 5	17 0	12.32 0.00	- 6 - - 7 - 7
Capital Felony Misdemeanor FOTAL CRIMINAL FOTAL CIVIL FOTAL CRIVIL & CRIMINAL	70 6 76 137	143 7 150 223	75 3 78 144	138 10 148 216	100 5 105 138	21 5 26 54	17 0 17 24	12.32 0.00 11.49 11.11	- 6 - - 7 - 7
Capital Felony Misdemeanor FOTAL CRIMINAL FOTAL CIVIL FOTAL CRIVIL & CRIMINAL OREW COUNTY	70 6 76 137 213	143 7 150 223 373	75 3 78 144 222	138 10 148 216 364	100 5 105 138 243	21 5 26 54 89	17 0 17 24 41	12.32 0.00 11.49 11.11 11.26	- 6 - 7 - 7 - 15
Capital Felony Misdemeanor FOTAL CRIMINAL FOTAL CIVIL FOTAL CRIVIL & CRIMINAL  DREW COUNTY Capital	70 6 76 137 213	143 7 150 223 373	75 3 78 144 222	138 10 148 216 364	100 5 105 138 243	21 5 26 54 89	17 0 17 24 41	12.32 0.00 11.49 11.11 11.26	- 6 - 7 - 7 - 15
Capital Felony Misdemeanor FOTAL CRIMINAL FOTAL CIVIL FOTAL CRIVIL & CRIMINAL  DREW COUNTY Capital Felony	70 6 76 137 213	143 7 150 223 373	75 3 78 144 222 2 121	138 10 148 216 364	100 5 105 138 243 2 2	21 5 26 54 89	17 0 17 24 41	12.32 0.00 11.49 11.11 11.26	- 6 - 7 - 7 -15
Felony Misdemeanor FOTAL CRIMINAL FOTAL CIVIL FOTAL CRIVIL & CRIMINAL  OREW COUNTY Capital Felony Misdemeanor	70 6 76 137 213	143 7 150 223 373 3 61 40	75 3 78 144 222 2 121 51	138 10 148 216 364 2 39 34	100 5 105 138 243 2 2 28 28	21 5 26 54 89	17 0 17 24 41 0 2 0	12.32 0.00 11.49 11.11 11.26	- 6 - 7 - 7 -15
Capital Felony Misdemeanor FOTAL CRIMINAL FOTAL CIVIL FOTAL CRIVIL & CRIMINAL  OREW COUNTY Capital Felony	70 6 76 137 213	143 7 150 223 373	75 3 78 144 222 2 121	138 10 148 216 364	100 5 105 138 243 2 2	21 5 26 54 89	17 0 17 24 41	12.32 0.00 11.49 11.11 11.26	- 6 - - 7 - 7 -15

Felony       497       48         Misdemeanor       132       9         TOTAL CRIMINAL       632       58         TOTAL CIVIL       921       98         TOTAL CIVIL & CRIMINAL       1553       156         ELEVENTH CIRCUIT         ARKANSAS COUNTY       DIVISION!         Capital       0       0         Felony       58       5         Misdemeanor       35       4	5 4 2 513 4 115 1 632 8 888 9 1520 0 0 7 73 8 69 5 142 8 163	Pending At End  4 466 111 581 1021 1602  0 42 14 56 104 160	1 Yr.  3 284 68 355 526 881	0 110 31 141 312 453	Over 2 Yrs.  1 72 12 85 183 268	% Over 2 Yrs.  25.00 15.45 10.81 14.63 17.92 16.73	Gain or Loss  - 1 + 31 + 21 + 51 -100 - 49
Capital       3         Felony       497       48         Misdemeanor       132       9         TOTAL CRIMINAL       632       58         TOTAL CIVIL       921       98         TOTAL CIVIL & CRIMINAL       1553       156         ELEVENTH CIRCUIT         ARKANSAS COUNTY       DIVISION!         Capital       0       0         Felony       58       5         Misdemeanor       35       4	2 513 4 115 1 632 8 888 9 1520 0 0 7 73 8 69 5 142 8 163	466 111 581 1021 1602 0 42 14 56 104	284 68 355 526 881 0 32 12	110 31 141 312 453	72 12 85 183 268	15.45 10.81 14.63 17.92 16.73	+ 31 + 21 + 51 -100 - 49 + 0
Felony       497       48         Misdemeanor       132       9         TOTAL CRIMINAL       632       58         TOTAL CIVIL       921       98         TOTAL CIVIL & CRIMINAL       1553       156         ELEVENTH CIRCUIT         ARKANSAS COUNTY       DIVISION !         Capital       0       0         Felony       58       5         Misdemeanor       35       4	2 513 4 115 1 632 8 888 9 1520 0 0 7 73 8 69 5 142 8 163	466 111 581 1021 1602 0 42 14 56 104	284 68 355 526 881 0 32 12	110 31 141 312 453	72 12 85 183 268	15.45 10.81 14.63 17.92 16.73	+ 31 + 21 + 51 -100 - 49 + 0
Misdemeanor         132         9           TOTAL CRIMINAL         632         58           TOTAL CIVIL         921         98           TOTAL CIVIL & CRIMINAL         1553         156           ELEVENTH CIRCUIT         ARKANSAS COUNTY DIVISION!           Capital         0         6           Felony         58         5           Misdemeanor         35         4	4 115 1 632 8 888 9 1520 0 0 7 73 8 69 5 142 8 163	111 581 1021 1602 0 42 14 56 104	68 355 526 881 0 32 12	31 141 312 453	12 85 183 268	15.45 10.81 14.63 17.92 16.73	+ 21 + 51 -100 - 49 + 0
TOTAL CRIMINAL 632 58 TOTAL CIVIL 921 98 TOTAL CIVIL & CRIMINAL 1553 156  ELEVENTH CIRCUIT  ARKANSAS COUNTY  DIVISION ! Capital 0 Felony 58 5 Misdemeanor 35 4	1 632 8 888 9 1520 0 0 7 73 8 69 5 142 8 163	581 1021 1602 0 42 14 56 104	355 526 881 0 32 12	141 312 453 0 7	85 183 268	14.63 17.92 16.73	+ 51 -100 - 49 + 0
TOTAL CIVIL 921 98 TOTAL CIVIL & CRIMINAL 1553 156  ELEVENTH CIRCUIT  ARKANSAS COUNTY  DIVISION 1  Capital 0 Felony 58 5 Misdemeanor 35 4	8 888 9 1520 0 0 7 73 8 69 5 142 8 163	1021 1602 0 42 14 56 104	526 881 0 32 12	312 453 0 7	183 268	17.92 16.73	-100 - 49 + 0
TOTAL CIVIL & CRIMINAL 1553 156  ELEVENTH CIRCUIT  ARKANSAS COUNTY  DIVISION 1  Capital 0  Felony 58 5  Misdemeanor 35 4	9 1520 0 0 7 73 8 69 5 142 8 163	0 42 14 56 104	0 32 12	453 0 7	268	0.00	- 49 + 0
ELEVENTH CIRCUIT  ARKANSAS COUNTY  DIVISION 1  Capital 0  Felony 58 5  Misdemeanor 35 4	0 0 7 73 8 69 5 142 8 163	0 42 14 56 104	0 32 12	0 7	0	0.00	+ 0
ARKANSAS COUNTY DIVISION! Capital 0 Felony 58 5 Misdemeanor 35 4	7 73 8 69 5 142 8 163	42 14 56 104	32 12	7			-
DIVISION! Capital 0 Felony 58 5 Misdemeanor 35 4	7 73 8 69 5 142 8 163	42 14 56 104	32 12	7			-
Felony 58 5 Misdemeanor 35 4	7 73 8 69 5 142 8 163	42 14 56 104	32 12	7			-
Misdemeanor 35 4	8 69 5 142 8 163	14 56 104	12		3		12
	5 142 8 163	56 104		2		7.14	+ 16
	8 163	104	44		0	0.00	+ 21
TOTAL CRIMINAL 93 10				, 9	3	5.36	+ 37
TOTAL CIVIL 79 18 TOTAL CIVIL & CRIMINAL 172 29	3 305	160	94	10	0	0.00	- 25
			138	19	3	1.88	+ 12
ARKANSAS COUNTY DIVISION 2							
•	1 2	1	ĺ	. 0	0	0.00	+ 1
Felony 43 6.		40	22	18	. 0	0.00	+ 3
Misdemeanor 19 3		13	8	5	0	0.00	+ 6
TOTAL CRIMINAL 64 10		54	31	23	0	0.00	+ 10
TOTAL CIVIL 174 190		201	98	48	55	27.36	- 27
TOTAL CIVIL & CRIMINAL 238 29	1 274	255	129	71	55	21.57	
ARKANSAS COUNTY TOTALS		-					
Capital 2	. 2	1	1	0	0	0.00	+ 1
Felony 101 120		82	54	25	3	3.66	+ 19
Misdemeanor 54 85		27	20	7	0	0.00	+ 27
TOTAL CRIMINAL 157 206		110	75	32	3	2.73	+ 47
TOTAL CIVIL 253 378		305	192	58	55	18.03	- 52
TOTAL CIVIL & CRIMINAL 410 584	579	415	267	90	58	13.98	5
JEFFERSON COUNTY DIVISION 1							
Capital 1 2	i i	2	0.	1	1	50.00	- 1
Felony 256 312		197	157	32	8	4.06	+ 59
Misdemeanor 149 452		102	70	17	15	14.71	+ 47
TOTAL CRIMINAL 406 766	871	301	227	50	24	7.97	+150
TOTAL CIVIL 279 631		412	353	59	0	0.00	-133
TOTAL CIVIL & CRIMINAL 685 1397	1369	713	580	109	24	3.37	- 28
JEFFERSON COUNTY DIVISION 2							
Captial 0 0	0	0	0	0	0	0.00	т Ф
Felony 90 312		123	115	8	. 0	0.00	+ 0 - 33
Misdemeanor 161 479		211	185	26	0	0.00	- 33 50
TOTAL CRIMINAL 251 79!	708	334	300	34	0	0.00	- 83
TOTAL CIVIL 867 621	665	823	342	201	280	34.02	+ 44
TOTAL CIVIL & CRIMINAL 1118 1412	1373	1157	642	235	280	24.20	- 39

Circuit and County	Cases Pending Start	Cases Filed	Cases Termi- nated	Cases Pending At End		All Cases 1-2 Yrs.	Pending Over 2 Yrs.	% Over 2 Yrs.	Currency Gain or Loss
JEFFERSON COUNTY TOTALS	5								
Capital	1	2	1	2	0	1	1	50.00	- 1
Felony	346	624	650	320	272	40	8	2.50	+ 26
Misdemeanor	310	931	928	313	255	43	- 15	4.79	- 3
TOTAL CRIMINAL	657	1557	1579	635	527	84	24	3.78	+ 22
TOTAL CIVIL	1146	1252	1163	1235	695	260	280	22.67	- 89
TOTAL CIVL & CRIMINAL	1803	2809	2742	1870	1222	344	304	16.26	- 67
LINCOLN COUNTY DIVISION									
Capital	0	0	.0	. 0	0	0	0	0.00	+ 0
Felony	13	25	18	20	16	2	2	10.00	- 7
Misdemeanor	. 8	3	10	1	1	0	0	0.00	+ 7
TOTAL CRIMINAL	21	28	28	21	17	2	2	9.52	+ 0
TOTAL CIVIL	35	82	57	60	42	18	0	0.00	- 25
TOTAL CIVIL & CRIMINAL	56	110	85	18	59	20	2	2.47	- 25
LINCOLN COUNTY DIVISION 2			10-	· ·					
Capital	. 0	0	0	. 0	0	0	0	0.00	+ 0
Felony	13	29	17	25	18	5	2	8.00	- 12
Misdemeanor	3	0	3	0	0	. 0	0	0.00	+ 3
TOTAL CRIMINAL	16	29	20	25	18	5	2	8.00	- 9
TOTAL CIVIL	157	80	149	88	45	37	6	6.82	+ 69
TOTAL CIVIL & CRIMINAL	173	109	169	113	63	42	8	7.08	+ 60
LINCOLN COUNTY TOTALS	:	<del></del>							
Capital	0	0	0	0	0	. 0	. 0	0.00	+ 0
Felony	26	54	35.	45	34	7	4	8.89	- 19
Misdemeanor	11	3	13	1	1	0	0	0.00	+ 10
TOTAL CRIMINAL	37	57	48	46	35	7	. 4	8.70	- 9
TOTAL CIVIL	192	162	206	148	87	55	6	4.05	+ 44
TOTAL CIVIL & CRIMINAL	229	219	254	194	122	62	10	5.15	+ 35
ELEVENTH CIRCUIT TOTALS									
Capital	3	3	3	3	l i	. 1	1	33.33	+ 0
Felony	473	798	824	447	360	72	15	3.36	+ 26
Misdemeanor		1019	1053	341	276	50	. 15	4.40	+ 34
TOTAL CRIMINAL		1820	1880	791	637	123	31	3.92	+ 60
TOTAL CIVIL		1792	1695	1688	974	373	341	20.20	- 97
TOTAL CIVII. & CRIMINAL	2442	3612	3575	2479	1611	496	372	15.01	- 37

Circuit and County	Cases Pending Start	Cases Filed	Cases Termi- nated	Cases Pending At End	Age of Less 1 Yr.	All Cases 1-2 Yrs.	Pending Over 2 Yrs.	% Over 2 Yrs.	Currency Gain or Loss
TWELFTH CIRCUIT									
CRAWFORD COUNTY Capital Felony Misdemeanor TOTAL CRIMINAL TOTAL CIVIL TOTAL CIVIL & CRIMINAL	0 63 34 97 412 509	0 145 118 263 367 630	0 151 87 238 272 510	0 57 65 122 507 629	0 53 59 112 182 294	0 4 6 10 105 115	0 0 0 0 220 220	0.00 0.00 0.00 0.00 43.39 34.98	+ 0 + 6 - 31 - 25 - 95 -120
SEBASTIAN COUNTY Capital Felony Misdemeanor TOTAL CRIMINAL TOTAL CIVIL TOTAL CIVIL & CRIMINAL	0 153 490 643 1237 1880	0 468 1693 2161 1353 3514	0 449 1457 1906 1207 3113	0 172 726 898 1383 2281	0 162 707 869 631 1500	0 8 19 27 438 465	0 2 0 2 314 316	0.00 1.16 0.00 0.22 22.70 13.85	+ 0 - 19 -236 -255 -146 -401
TWELFTH CIRCUIT TOTALS Capital Felony Misdemeanor TOTAL CRIMINAL TOTAL CIVIL TOTAL CIVIL & CRIMINAL	0 216 524 740 1649 2389	0 613 1811 2424 1720 4144	0 600 1544 2144 1479 3623	0 229 791 1020 1890 2910	0 215 766 981 813 1794	0 12 25 37 543 580	0 2 0 2 534 536	0.00 0.87 0.00 0.20 28.25 18.42	+ 0 - 13 -267 -280 -241 -521
THIRTEENTH CIRCUIT									
CALHOUN COUNTY Capital Felony Misdemeanor TOTAL CRIMINAL TOTAL CIVIL TOTAL CIVIL & CRIMINAL	0 4 1 5 121 126	3 17 0 20 43 63	3 18 1 22 23 45	0 3 0 3 141 144	0 3 0 3 72 75	0 0 0 0 19	0 0 0 0 50 50	0.00 0.00 0.00 0.00 35.46 34.72	+ 0 + 1 + 1 + 2 - 20 - 18
CLEVELAND COUNTY Capital Felony Misdemeanor TOTAL CRIMINAL TOTAL CIVIL TOTAL CIVIL & CRIMINAL	0 18 0 18 97 115	0 18 0 18 58 76	0 26 0 26 65 91	0 10 0 10 90 100	0 5 0 5 38 43	24	0 1 0 1 28 29	0.00 10.00 0.00 10.00 31.11 29.00	+ 0 + 8 + 0 + 8 + 7 + 15
COLUMBIA COUNTY Capital Felony Misdemeanor TOTAL CRIMINAL TOTAL CIVIL TOTAL CIVIL & CRIMINAL	0 24 1 25 199 224	3 140 6 149 138 287	3 91 3 97 103 200	0 73 4 77 234 311	0 66 3 69 82 151	1 5	0 3 0 3 93 96	0.00 4.11 0.00 3.90 39.74 30.87	+ 0 - 49 - 3 - 52 - 35 - 87

Circuit and County	Cases Pending Start	Cases Filed	Cases Termi- nated	Cases Pending At End	Age of Less 1 Yr.	All Cases	Pending Over 2 Yrs.	% Over 2 Yrs.	Currency Gain or Loss
DALLAS COUNTY Capital Felony Misdemeanor TOTAL CRIMINAL TOTAL CIVIL TOTAL CIVIL & CRIMINAL	1	1	1	1	1	0	0	0.00	+ 0
	10	32	28	14	14	0	0	0.00	- 4
	0	0	0	0	0	0	0	0.00	+ 0
	11	33	29	15	15	0	0	0.00	- 4
	167	75	59	183	49	41	93	50.82	- 16
	178	108	88	198	64	41	93	46.97	- 20
OUACHITA COUNTY Capital Felony Misdemeanor TOTAL CRIMINAL TOTAL CIVIL TOTAL CIVIL & CRIMINAL.	0 70 2 72 429 501	0 228 12 240 285 525	0 194 2 196 235 431	0 104 12 116 479 595	0 103 11 114 153 267	0 1 1 2 81 83	0 0 0 0 245 245	0.00 0.00 0.00 0.00 51.15 41.18	+ 0 - 34 - 10 - 44 - 50 - 94
UNION COUNTY Capital Felony Misdemeanor TOTAL CRIMINAL TOTAL CIVIL TOTAL CIVIL & CRIMINAL	2	1	3	0	0	0	0	0.00	+ 2
	71	212	124	159	137	20	2	1.26	- 88
	26	62	40	48	46	2	0	0.00	- 22
	99	275	167	207	183	22	2	0.97	-108
	965	450	311	1104	271	151	682	61.78	-139
	1064	725	478	1311	454	173	684	52.17	-247
THIRTEENTH CIRCUIT TOTALS Capital Felony Misdemeanor TOTAL CRIMINAL TOTAL CIVIL TOTAL CIVIL & CRIMINAL	3	8	10	1	1	0	0	0.00	+ 2
	197	647	481	363	328	29	6	1.65	-166
	30	80	46	64	60	4	0	0.00	- 34
	230	735	537	428	389	33	6	1.40	-198
	1978	1049	796	2231	665	375	1191	53.38	-253
	2208	1784	1333	2659	1054	408	1197	45.02	-451
FOURTEENTH CIRCUIT									
BAXTER COUNTY Capital Felony Misdemeanor TOTAL CRIMINAL TOTAL CIVIL TOTAL CIVIL & CRIMINAL	1	0	0	1	0	1	0	0.00	+ 0
	108	126	130	104	79	16	9	8.65	+ 4
	10	24	16	18	17	1	0	0.00	- 8
	119	150	146	123	96	18	9	7.32	- 4
	102	231	179	154	117	20	17	11.04	- 52
	221	381	325	277	213	38	26	9.39	- 56
BOONE COUNTY Capital Felony Misdemeanor TOTAL CRIMINAL TOTAL CIVIL TOTAL CIVIL & CRIMINAL	0	1	1	0	0	0	0	0.00	+ 0
	45	145	129	61	53	8	0	0.00	- 16
	2	9	2	9	9	0	0	0.00	- 7
	47	155	132	70	62	8	0	0.00	- 23
	118	215	194	139	112	25	2	1.44	- 21
	165	370	326	209	174	33	2	0.96	- 44
MARION COUNTY Capital Felony Misdemeanor TOTAL CRIMINAL TOTAL CIVIL TOTAL CIVIL & CRIMINAL	0 31 8 39 76 115	1 42 0 43 103 146	1 51 4 56 105 161	0 22 4 26 74 100	0 19 0 19 43 62	0 1 4 5 15	0 2 0 2 16 18	0.00 9.09 0.00 7.69 21.62 18.00	+ 0 + 9 + 4 + 13 + 2 + 15

Circuit and County	Cases Pending Start	Cases Filed	Cases Termi- nated	Cases Pending At End	Age of Less 1 Yr.	All Cases 1-2 Yrs.	Pending Over 2 Yrs.	% Over 2 Yrs.	Currency Gain or Loss
NEWTON COUNTY					<u> </u>	<del></del>			
Capital	0	0	0	0	0	0	0	0.00	+ 0
Felony	25	45	33	37	34	3	ő	0.00	- 12
Misdemeanor	0	0	. 0	0	0	. 0	0	0.00	+ 0
TOTAL CRIMINAL	25	45	33	37	34	. 3	0	0.00	- 12
TOTAL CIVIL	36	51	56	31	29	2	. 0	0.00	+ 5
TOTAL CIVIL & CRIMINAL	61	96	89	68	63	5	0	0.00	, , 7
FOURTEENTH CIRCUIT TOTALS					<u> </u>  -				
Capital	1	2	2	1	0	1	0	0.00	+ 0
Felony	209	358	343	224	185	28	11	4.91	+ 0
Misdemeanor	20	33	22	31	26	5	0	0.00	- 13
TOTAL CRIMINAL	230	393	367	256	211	34	11	4.30	- 26
TOTAL CIVIL	332	600	534	398	301	62	35	8.79	- 66
TOTAL CIVIL & CRIMINAL	562	993	901	654	512	96	46	7.03	- 92
FIFTEENTH CIRCUIT									
CONWAY COUNTY								, ,	
Capital	0	. 1	Q	. 1	1	0	0	0.00	_ 1
Felony	86	55	63	78	45	21	12	15.38	+ 8
Misdemeanor TOTAL CRIMINAL	. 5	. 10	6	9	. 6	3	, ,0	0.00	- 4
TOTAL CIVIL	91 397	66	69	88	52	24	12	13.64	+ 3
TOTAL CIVIL & CRIMINAL	488	384 450	416 485	365 453	260	64	41	11.23	+ 32
	700	430	403	433	312	88	53	11.70	+ 35
LOGAN COUNTY									
Capital Felony	1	1	1	1	1	0	0	0.00	+ 0
Misdemeanor	39 12	63 29	63	39	35	4	, 0	0.00	+ 0
TOTAL CRIMINAL	52	29 93	25 89	16	15	1	0	0.00	- 4
TOTAL CIVIL	231	162	259	56 134	51 80	5	0	0.00	- 4
TOTAL CIVIL & CRIMINAL	283	255	348	190	131	32 37	22 22	16.42 11.58	+ 97 + 93
SCOTT COUNTY								11.56	
Capital	0	0	0	0	0	0	0	0.00	
Felony	41	26	39	28	17	-11	0	0.00	+ 0 + 13
Misdemeanor	44	19	55	8	5	2	1	12.50	+ 36
TOTAL CRIMINAL	. 85	45	94	36	22	13	i	2.78	+ 49
TOTAL CIVIL	84	75	110	49	38	8	3	6.12	+ 35
TOTAL CIVIL & CRIMINAL	169	120	204	85	60	21	4 .	4.71	+ 84
YELL COUNTY									
Capital	0	0	0	0	0	, 0	0	0.00	+ 0
Felony	43	44	48	39	21	13	5	12.82	+ 4
Misdemeanor TOTAL CRIMINAL	2	.0	2	0	0	0	0	0.00	+ 2
TOTAL CIVIL	45	44	50	39	21	13	5	12.82	+ 6
TOTAL CIVIL & CRIMINAL	229 274	154 198	244 294	139	93	26	20	14.39	+ 90
	214	170	274	178	114	39	25	14.04	+ 96
FIFTEENTH CIRCUIT TOTALS		_		_	_				
Capital Felony	200	2	1	2	2	0	0	0.00	1
Felony Misdemeanor	209	188	213	184	118	49	. 17	9.24	+ 25
TOTAL CRIMINAL	63 273	.58 248	88	33	26	6	1	3.03	+ 30
TOTAL CIVIL	273 941	248 775	302 1029	219	146	55	18	8.22	+ 54
TOTAL CIVIL & CRIMINAL	1214	1023	1331	687 906	471 617	130	86	12.52	+254
	1217	1023	1771	200	01/	185	104	11.48	+308

Circuit and County	Cases Pending Start	Cases Filed	Cases Termi- nated	Cases Pending At End		All Cases	Pending Over 2 Yrs.	% Over 2 Yrs.	Currency Gain or Loss
SIXTEENTH CIRCUIT									
CLEBURNE COUNTY Capital Felony Misdemeanor TOTAL CRIMINAL TOTAL CIVIL TOTAL CIVIL & CRIMINAL	0 21 0 21 42 63	0 82 9 91 178 269	0 64 4 68 139 207	0 39 5 44 81 125	0 38 5 43 80 123	0 1 0 1 1 2	0 0 0 0 0	0.00 0.00 0.00 0.00 0.00 0.00	+ 0 - 18 - 5 - 23 - 39 - 62
FULTON COUNTY Capital Felony Misdemeanor TOTAL CRIMINAL TOTAL CIVIL TOTAL CIVIL & CRIMINAL	0 8 0 8 25 33	0 29 0 29 80 109	0 33 0 33 77 110	0 4 0 4 28 32	0 4 0 4 27 31	0 0 0 0 1 1	0 0 0 0 0	0.00 0.00 0.00 0.00 0.00 0.00	+ 0 + 4 + 0 + 4 - 3 + 1
INDEPENDENCE COUNTY Capital Felony Misdemeanor TOTAL CRIMINAL TOTAL CIVIL TOTAL CIVIL	3 99 12 114 160 274	0 260 68 328 361 689	3 279 67 349 332 681	0 80 13 93 189 282	0 73 11 84 173 257	0 3 0 3 11 14	0 4 2 6 5	0.00 5.00 15.38 6.45 2.65 3.90	+ 3 + 19 - 1 + 21 - 29 - 8
IZARD COUNTY  Capital Felony Misdemeanor TOTAL CRIMINAL TOTAL CIVIL TOTAL CIVIL & CRIMINAL	0 8 0 8 25 33	0 43 1 44 71 115	0 31 0 31 74 105	0 20 1 21 22 43	0 20 1 21 20 41	0 0 0 0 1	0 0 0 0 1 1	0.00 0.00 0.00 0.00 4.55 2.33	+ 0 - 12 - 1 - 13 + 3 - 10
STONE COUNTY  Capital Felony Misdemeanor TOTAL CRIMINAL TOTAL CIVIL TOTAL CIVIL & CRIMINAL	0 22 2 24 14 38	0 73 4 77 39	0 39 5 44 37 81	0 56 1 57 16 73	0 39 0 39 16 55	0 1 i 1 12 0 12	0 6 0 6 0 6	0.00 10.71 0.00 10.53 0.00 8.22	+ 0 - 33 + 1 - 34 - 2 - 35
SIXTEENTH CIRCUIT TOTALS Capital Felony Misdemeanor TOTAL CRIMINAL TOTAL CIVIL TOTAL CIVIL & CRIMINAL	3 158 14 175 266 441	0 487 82 569 729 1298	3 446 76 525 659 1184	0 199 20 219 336 555	0 174 17 191 316 507	0 14 1 16 14 30	0 10 2 12 6 18	0.00 5.03 10.00 5.48 1.79 3.24	+ 3 - 41 - 6 - 44 - 70 -114
SEVENTEENTH CIRCUIT									
LONOKE COUNTY Capital Felony Misdemeanor TOTAL CRIMINAL TOTAL CIVIL TOTAL CIVIL & CRIMINAL	0 30 18 48 283 331	0 135 46 181 508 689	0 117 34 151 510 661	0 48 30 78 281 359	0 47 28 75 232 307	0 1 2 3 38 41	0 0 0 0 11	0.00 0.00 0.00 0.00 3.91 3.06	+ 0 - 18 - 12 - 30 + 2 - 28

Circuit and County	Cases Pending Start	Cases Filed	Cases Termi- nated	Cases Pending At End	Age of Less 1 Yr.	All Cases	Pending Over 2 Yrs.	% Over 2 Yrs.	Currency Gain or Loss
PRAIRIE COUNTY Capital Felony Misdemeanor TOTAL CRIMINAL TOTAL CIVIL TOTAL CIVIL & CRIMINAL	1	0	0	1	0	1	0	0.00	+ 0
	26	90	86	30	30	0	0	0.00	- 4
	4	17	11	10	9	1	0	0.00	- 6
	31	107	97	41	39	2	0	0.00	- 10
	79	166	163	82	74	6	2	2.44	- 3
	110	273	260	123	113	8	2	1.63	- 13
WHITE COUNTY Capital Felony Misdemeanor TOTAL CRIMINAL TOTAL CIVIL TOTAL CIVIL & CRIMINAL	0	0	0	0	0	0	0	0.00	+ 0
	22	71	67	26	25	1	0	0.00	- 4
	24	23	31	16	14	1	1	6.25	+ 8
	46	94	98	42	39	2	1	2.38	+ 4
	304	542	547	299	225	46	28	9.36	+ 5
	350	636	645	341	264	48	29	8.50	+ 9
SEVENTEENTH CIRCUIT TOTALS Capital Felony Misdemeanor TOTAL CRIMINAL TOTAL CIVIL TOTAL CIVIL & CRIMINAL	1	0	0	1	0	1	0	0.00	+ 0
	78	296	270	104	102	2	0	0.00	- 26
	46	86	76	56	51	4	1	1.79	- 10
	125	382	346	161	153	7	1	0.62	- 36
	666	1216	1220	662	531	90	41	6.19	+ 4
	791	1598	1566	823	684	97	42	5.10	- 32
EIGHTEEN EAST CIRCUIT					-				
GARLAND COUNTY Capital Felony Misdemeanor TOTAL CRIMINAL TOTAL CIVIL TOTAL CIVIL & CRIMINAL	0 67 6 73 615 688	0 145 23 168 1100 1268	164 22 186 945	0 48 7 55 770 825	0 44 7 51 627 678	0 0 0 0 141 141	0 4 0 4 2 6	0.00 8.33 0.00 7.27 0.26 0.73	+ 0 + 19 - 1 + 18 -155 -137
EIGHTEEN WEST CIRCUIT									
MONTGOMERY COUNTY Capital Felony Misdemeanor TOTAL CRIMINAL TOTAL CIVIL TOTAL CIVIL & CRIMINAL	0	1	1	0	0	0	0	0.00	+ 0
	19	23	26	16	16	0	0	0.00	+ 3
	8	2	6	4	0	4	0	0.00	+ 4
	27	26	33	20	16	4	0	0.00	+ 7
	49	62	59	52	39	8	5	9.62	- 3
	76	88	92	72	55	12	5	6.94	+ 4
POLK COUNTY Capital Felony Misdemeanor TOTAL CRIMINAL TOTAL CIVIL TOTAL CIVIL & CRIMINAL	0	1	0	1	1	0	0	0.00	1
	66	57	73	50	32	7	11	22.00	+ 16
	4	14	12	6	5	0	1	16.67	- 2
	70	72	85	57	38	7	12	21.05	+ 13
	86	150	138	98	77	11	10	10.20	- 12
	156	222	223	155	115	18	22	14.19	+ 1

Circuit and County	Cases Pending Start	Cases Filed	Cases Termi- nated	Cases Pending At End	Age of Less 1 Yr.	All Cases 1-2 Yrs.	Pending Over 2 Yrs.	% Over 2 Yrs.	Currency Gain or Loss
EIGHTEEN WEST CIRCUIT TOTALS Capital Felony	0 85	2 80	l 99	1 66	1 48	0 7	0 11	0.00 16.67	- 1 + 19
Misdemeanor TOTAL CRIMINAL TOTAL CIVIL TOTAL CIVIL & CRIMINAL	12 97 135 232	16 98 212 310	18 118 197 315	10 77 150 227	5 54 116 170	4 11 19 30	1 12 15 27	10.00 15.58 10.00 11.89	+ 2 + 20 - 15 + 5
NINETEENTH CIRCUIT									
BENTON COUNTY Capital Felony Misdemeanor TOTAL CRIMINAL TOTAL CIVIL TOTAL CIVIL & CRIMINAL	1 176 18 195 611 806	1 368 39 408 911 1319	1 291 32 324 908 1232	1 253 25 279 614 893	1 205 23 229 483 712	0 46 2 48 98 146	0 2 0 2 33 35	0.00 0.79 0.00 0.72 5.37 3.92	+ 0 - 77 - 7 - 84 - 3 - 87
CARROLL COUNTY Capital Felony Misdemeanor TOTAL CRIMINAL TOTAL CIVIL TOTAL CIVIL & CRIMINAL	0 18 5 23 127 150	0 58 7 65 135 200	0 25 4 29 152 181	0 51 8 59 110 169	0 42 7 49 73 122	0 9 1 10 26 36	0 0 0 0 11	0.00 0.00 0.00 0.00 10.00 6.51	+ 0 - 33 - 3 - 36 + 17 - 19
NINETEENTH CIRCUIT TOTALS Capital Felony Misdemeanor TOTAL CRIMINAL TOTAL CIVIL TOTAL CIVIL & CRIMINAL	1 194 23 218 738 956	1 426 46 473 1046 1519	1 316 36 353 1060 1413	1 304 33 338 724 1062	1 247 30 278 556 834	0 55 3 58 124 182	0 2 0 2 44 46	0.00 0.66 0.00 0.59 6.08 4.33	+ 10 -110 - 10 -120 + 14 -106
TWENTIETH CIRCUIT									1
FAULKNER COUNTY Capital Felony Misdemeanor TOTAL CRIMINAL TOTAL CIVIL TOTAL CIVIL & CRIMINAL	1 79 17 97 576 673	0 115 2 117 644 761	1 144 18 163 797 260	0 50 1 51 423 474	0 33 0 33 344 377	0 8 1 9 53 62	0 9 0 9 26 35	0.00 18.00 0.00 17.65 6.15 7.38	+ 1 + 29 + 16 + 46 +153 +199
SEARCY COUNTY Capital Felony Misdemeanor TOTAL CRIMINAL TOTAL CIVIL TOTAL CIVIL & CRIMINAL	0 11 0 11 41 52	0 14 1 15 58 73	0 9 1 10 59 69	0 16 0 16 40 56	0 8 0 8 35 43	0 7 0 7 5	0 1 0 1	0.00 6.25 0.00 6.25 0.00 1.79	+ 0 - 5 + 0 - 5 + 1 - 4

Cases Pending Start	Cases Filed	Cases Termi- nated	Cases Pending At End		All Cases	Pending Over 2 Yrs.	% Over 2 Yrs.	Currency Gain or Loss
					<del></del>			
				1				
2	. 1	3	0	1 0	0	0	0.00	+ 2
31	109	_	•		-	_		- 14
4	0	0		1 .				+ 0
37	110	98	•			_		- 12
103	104	96				_		- 8
140	214	194	160	90	26	44		- 20
			, ,	-			<u>-</u>	<del></del>
				İ				
3	1	. 4	0	0	. 0	٠ ۵	በ በበ	+ 3
121	238	248	111		-	-		+ 10
21	3	19	. 5	1				+ 16
145	242	271	116	69	-	•		+ 29
720	806	952	574					+146
865	1048	1223	690	510	100	80	11.59	+175
57	81	70	50	10	0		5.00	•
				i		-		- 2
								-668
								- 45 -715
				ì				
		45897						+ 94 -621
	Pending Start  2 31 4 37 103 140  3 121 21 145 720 865  57 6041 2777 8875 22166	Pending Start         Cases Filed           2         1           31         109           4         0           37         110           103         104           140         214            3         1           121         238           21         3           145         242           720         806           865         1048             57         81           6041         10956           2777         5440           8875         16477           22166         30041	Pending Start         Cases Filed         Terminated           2         1         3           31         109         95           4         0         0           37         110         98           103         104         96           140         214         194           3         1         4           121         238         248           21         3         19           145         242         271           720         806         952           865         1048         1223           57         81         79           6041         10956         10288           2777         5440         5395           8875         16477         15762           22166         30041         30135	Pending Start         Cases Filed         Terminated         Pending At End           2         1         3         0           31         109         95         45           4         0         0         4           37         110         98         49           103         104         96         111           140         214         194         160    3 1 4 0 121 238 248 111 21 3 19 5 145 242 271 116 720 806 952 574 865 1048 1223 690  57 81 79 59 6041 10956 10288 6824 2777 5440 5395 2823 8875 16477 15762 9706 22166 30041 30135 22072	Pending Start         Cases Filed         Terminated         Pending At End         Less 1 Yr.           2         1         3         0         0           31         109         95         45         27           4         0         0         4         1           37         110         98         49         28           103         104         96         111         62           140         214         194         160         90              3         1         4         0         0           121         238         248         111         68           21         3         19         5         1           145         242         271         116         69           720         806         952         574         441           865         1048         1223         690         510               57         81         79         59         48           6041         10956         10288         6824         5037           2777         5440         5395         2823         2335           8875	Pending Start         Cases Filed         Terminated         Pending At End         Less 1 Yr.         1-2 Yrs.           2         1         3         0         0         0           31         109         95         45         27         13           4         0         0         4         1         3           37         110         98         49         28         16           103         104         96         111         62         10           140         214         194         160         90         26              3         1         4         0         0         0         0           121         238         248         111         68         28           21         3         19         5         1         4           145         242         271         116         69         32           720         806         952         574         441         68           865         1048         1223         690         510         100           57         81         79         59         48         8 <t< td=""><td>Pending Start         Cases Filed         Terminated         Pending At End         Less 1 Vr.         Cases 1 Vrs.         Over 2 Vrs.           2         1         3         0         0         0         0         0           31         109         95         45         27         13         5         4         0         0         4         1         3         0         3         0         3         0         3         0         3         0         3         0         3         0         3         0         3         0         3         0         3         0         3         0         3         0         3         0         3         0         3         0         3         0         3         1         4         0         0         0         39         140         39         140         96         111         62         10         39         144         0         0         0         0         0         0         0         0         0         0         121         238         248         111         68         28         15         15         15         15         14         0</td><td>Pending Start         Cases Filed         Terminated         Pending At End         Less I Yr.         Over 2 Yrs.         % Over 2 Yrs.           2         1         3         0         0         0         0         0.00           31         109         95         45         27         13         5         11.11           4         0         0         4         1         3         0         0.00           37         110         98         49         28         16         5         10.20           103         104         96         111         62         10         39         35.14           140         214         194         160         90         26         44         27.50       Author State</td></t<>	Pending Start         Cases Filed         Terminated         Pending At End         Less 1 Vr.         Cases 1 Vrs.         Over 2 Vrs.           2         1         3         0         0         0         0         0           31         109         95         45         27         13         5         4         0         0         4         1         3         0         3         0         3         0         3         0         3         0         3         0         3         0         3         0         3         0         3         0         3         0         3         0         3         0         3         0         3         0         3         0         3         0         3         1         4         0         0         0         39         140         39         140         96         111         62         10         39         144         0         0         0         0         0         0         0         0         0         0         121         238         248         111         68         28         15         15         15         15         14         0	Pending Start         Cases Filed         Terminated         Pending At End         Less I Yr.         Over 2 Yrs.         % Over 2 Yrs.           2         1         3         0         0         0         0         0.00           31         109         95         45         27         13         5         11.11           4         0         0         4         1         3         0         0.00           37         110         98         49         28         16         5         10.20           103         104         96         111         62         10         39         35.14           140         214         194         160         90         26         44         27.50       Author State

<sup>\*\*\*</sup>The pending category of Divisions 1, 2, 4, and 5 of the 6th Judicial Circuit reflect a discrepancy due to an audit conducted in June 1980 by the Pulaski County Circuit Clerks office of their criminal caseload.

The audit was performed because of a transition from a manual to an automated system resulting in a highly accurate accounting for each case in their district from the audit to present.

Circuit and County	Cases Pending Start		Cases Termi- nated	Cases Pending At End	· Age of	All Cases  1-2 Yrs.		% Over 2 Yrs.	Currency Gain or Loss
FIRST CIRCUIT									
CROSS COUNTY Equity Domestic Relations Reciprocals IN Reciprocals OUT TOTALS	19	54	43	30	22	6	2	6.67	- 11
	72	225	177	120	84	33	3	2.50	- 48
	4	6	4	6	2	4	0	0.00	- 2
	0	5	5	0	0	0	0	0.00	+ 0
	95	290	229	156	108	43	5	3.21	- 61
LEE COUNTY Equity Domestic Relations Reciprocals IN Reciprocals OUT TOTALS	78	25	41	62	30	19	13	20.97	+ 16
	62	161	121	102	55	20	27	26.47	- 40
	13	16	10	19	15	3	1	5.26	- 6
	0	42	42	0	0	0	0	0.00	+ 0
	153	244	214	183	100	42	41	22.40	- 30
MONROE COUNTY Equity Domestic Relations Reciprocals IN Reciprocals OUT TOTALS	71	40	39	72	21	15	36	50.00	- 1
	78	112	109	81	39	15	27	33.33	- 3
	10	31	32	9	4	3	2	22.22	+ 1
	0	0	0	0	0	0	0	0.00	+ 0
	159	183	180	162	64	33	65	40.12	- 3
PHILLIPS COUNTY Equity Domestic Relations Reciprocals IN Reciprocals OUT TOTALS	71	98	102	67	38	16	13	19.40	+ 4
	126	288	300	114	99	10	5	4.39	+ 12
	245	75	92	228	63	42	123	53.95	+ 17
	0	125	125	0	0	0	0	0.00	+ 0
	442	586	619	409	200	68	141	34.47	+ 33
ST. FRANCIS COUNTY Equity Domestic Relations Reciprocals IN Reciprocals OUT TOTALS	53	101	58	96	48	21	27	28.53	- 43
	106	346	279	173	106	45	22	12.72	- 67
	23	39	37	25	9	11	5	20.00	- 2
	0	116	116	0	0	0	0	0.00	+ 0
	182	602	490	294	163	77	54	18.37	- 112
WOODRUFF COUNTY Equity Domestic Relations Reciprocals IN Reciprocals OUT TOTALS	17 34 30 0 81	28 113 39 3 183	24 98 27 3 152	21 49 42 0	13 40 11 0 64	5 8 3 0	3 1 28 0 32	14.29 2.04 66.67 0.00 28.57	- 4 - 15 - 12 + 0 - 31
FIRST CIRCUIT TOTALS Equity Domestic Relations Reciprocals IN Reciprocals OUT TOTALS	309	346	307	348	172	82	94	27.01	- 39
	478	1245	1084	639	423	131	85	13.30	- 161
	325	206	202	329	104	66	159	48.33	- 4
	0	291	291	0	0	0	0	0.00	+ 0
	1112	2088	1884	1316	699	279	338	25.68	- 204
SECOND CIRCUIT									
CLAY COUNTY Equity Domestic Relations Reciprocals IN Reciprocals OUT TOTALS	48 122 34 0 204	60 180 17 8 265	58 234 38 § 338	50 68 13 0 131	40 56 12 0 108	6 5 0 0	4 7 1 0 12	8.00 10.29 7.69 0.00 9.16	- 2 + 54 + 21 + 0 + 73

# CONTINUED 10F2

Circuit and County	Cases Pending Start	Cases Filed	Cases Termi- nated	Cases Pending At End	Less	All Cases	Over	% Over	Currency Gain or
County	Start	r Heu	nateu	At End	1 17.	1-2 Yrs.	2 Yrs.	2 Yrs.	Loss
CRAIGHEAD COUNTY Equity Domestic Relations Reciprocals IN Reciprocals OUT TOTALS	135 325 43 0 503	149 651 28 22 850	166 662 28 22 878	118 314 43 0 475	72 234 19 0 325	25 37 9 0 71	21 43 15 0 79	17.80 13.69 34.88 0.00 16.63	+ 17 + 11 + 0 + 0 + 28
CRITTENDEN COUNTY Equity Domestic Relations Reciprocals IN Reciprocals OUT TOTALS	75 190 112 0 377	126 525 135 189 975	113 522 168 189 992	88 193 79 0 360	16 81 30 0	60 111 38 0 209	12 1 11 0 24	13.64 0.52 13.92 0.00 6.67	- 13 - 3 + 33 + 0 + 17
GREENE COUNTY Equity Domestic Relations Reciprocals IN Reciprocals OUT TOTALS	64 85 45 0 194	81 310 50 0 441	60 248 26 0 334	85 147 69 0 301	55 98 32 0 185	20 30 30 0 80	10 19 7 0 36	11.76 12.93 10.14 0.00 11.96	- 21 - 62 - 24 + 0 - 107
MISSISSIPPI COUNTY Equity Domestic Relations Reciprocals IN Reciprocals OUT TOTALS	88 517 191 0 796	129 648 96 26 899	148 751 217 26 1142	69 414 70 0 553	37 256 53 0 346	22 135 17 0 174	10 23 0 0 33	14.49 5.56 0.00 0.00 5.97	+ 19 + 103 + 121 + 0 + 243
POINSETT COUNTY Equity Domestic Relations Reciprocals IN Reciprocals OUT TOTALS	43 245 33 0 321	57 279 3 0 339	62 348 34 0 444	38 176 2 0 216	29 120 2 0 151	8 38 0 0 46	1 18 0 0	2.63 10.23 0.00 0.00 8.80	+ 5 + 69 + 31 + 0 + 105
SECOND CIRCUIT TOTALS Equity Domestic Relations Reciprocals IN Reciprocals OUT TOTALS	453 1484 458 0 2395	602 2593 329 245 3769	607 2765 511 245 4128	448 1312 276 0 2036	249 845 148 0 1242	141 356 94 0 591	58 111 34 0 203	12.95 8.46 12.32 0.00 9.97	+ 5 + 172 + 182 + 0 + 359
THIRD CIRCUIT					<u> </u>				
JACKSON COUNTY Equity Domestic Relations Reciprocals IN Reciprocals OUT TOTALS	24 87 7 0	117 282 13 0 412	119 288 9 0 416	22 81 11 0	20 63 11 0 94	1 12 0 0	1 6 0 0 7	4.55 7.41 0.00 0.00 6.14	+ 2 + 6 - 4 + 0 + 4
LAWRENCE COUNTY Equity Domestic Relations Reciprocals IN Reciprocals OUT TOTALS	29 64 15 0 108	42 157 18 7 224	43 146 24 7 220	28 75 9 0	23 66 4 0 93	4 9 5 0 18	1 0 0 0	3.57 0.00 0.00 0.00 0.89	+ 1 - 11 + 6 + 0 - 4

CHAN  Circuit and  County	CERY C Cases Pending Start		Cases Termi- nated			All Cases 1-2 Yrs.		% Over 2 Yrs.	Currency Gain or Loss
RANDOLPH COUNTY Equity Domestic Relations Reciprocals IN Reciprocals OUT TOTALS	39 82 14 0	37 135 26 1 199	38 120 26 1 185	38 97 14 0 149	29 70 8 0 107	7 20 6 0 33	2 7 0 0 9	5.26 7.22 0.00 0.00 6.04	+ 1 - 15 + 0 + 0 - 14
SHARP COUNTY Equity Domestic Relations Reciprocals IN Reciprocals OUT TOTALS	23 30 8 0 61	40 88 17 1 146	19 36 4 1 60	44 82 21 0 147	30 62 16 0 108	10 18 5 0 33	4 2 0 0 6	9.09 2.44 0.00 0.00 4.08	- 21 - 52 - 13 + 0 - 86
THIRD CIRCUIT TOTALS Equity Domestic Relations Reciprocals IN Reciprocals OUT TOTALS	115 263 44 0 422	236 662 74 9 981	219 590 63 9 881	132 335 55 0 522	102 261 39 0 402	22 59 16 0 97	8 15 0 0 23	6.06 4.48 0.00 0.00 4.41	- 17 - 72 - 11 + 0 - 100
FOURTH CIRCUIT									
MADISON COUNTY Equity Domestic Relations Reciprocals IN Reciprocals OUT TOTALS	32 37 14 0 83	55 97 1 1 1	61 99 15 1 176	26 35 0 0	19 33 0 0 52	1 1 0 0 2	6 1 0 0 7	23.08 2.86 0.00 0.00 11.48	+ 6 + 2 + 14 + 0 + 22
WASHINGTON COUNTY Equity Domestic Relations Reciprocals IN Reciprocals OUT TOTALS	239 279 2 0 520	668 1173 71 48 1960	682 1175 69 48 1974	225 277 4 0 506	224 276 4 0 504	1 1 0 0 2	0 0 0 0	0.00 0.00 0.00 0.00 0.00	+ 14 + 2 - 2 + 0 + 14
FOURTH CIRCUIT TOTALS Equity Domestic Relations Reciprocals IN Reciprocals OUT TOTALS	271 316 16 0 603	723 1270 72 49 2114	743 1274 84 49 2150	251 312 4 0 567	243 309 4 0 556	0	6 1 0 0 7	0.00	+ 20 + 4 + 12 + 0 + 36
FIFTH CIRCUIT									
FRANKLIN COUNTY Equity Domestic Relations Reciprocals IN Reciprocals OUT TOTALS	41 67 8 0 116	53 143 3 0 199	35 110 0 0 145	59 100 11 0 170	28 68 3 0 99	28 5 0	15 4 3 0 22	4.00 27.27 0.00	- 18 - 33 - 3 + 0 - 54
JOHNSON COUNTY Equity Domestic Relations Reciprocals IN Reciprocals OUT TOTALS	71 103 8 0 182	42 189 4 2 237	30 168 1 2 201		31 89 1 0	32 10 0	23 3 0 0 26	2.42 0.00 0.00	- 3 + 0

Circuit and County	Cases Pending Start	Cases Filed	Cases Termi- nated	Cases Pending At End	Age of Less 1 Yr.	All Cases	Pending Over 2 Yrs.	% Over	Currency Gain or Loss
POPE COUNTY Equity Domestic Relations Reciprocals IN Reciprocals OUT TOTALS	102 152 8 0 262	136 473 18 5 632	158 470 22 5 655	80 155 4 0 239	59 147 4 0 210	14 6 0 0 20	7 2 0 0 9	8.75 1.29 0.00 0.00 3.77	+ 22 - 3 + 4 + 0 + 23
FIFTH CIRCUIT TOTALS Equity Domestic Relations Reciprocals IN Reciprocals OUT TOTALS	214 322 24 0 560	231 805 25 7 1068	223 748 23 7 1001	222 379 26 0 627	118 304 8 0 430	59 66 15 0 140	45 9 3 0 57	20.27 2.37 11.54 0.00 9.09	- 8 - 57 - 2 + 0 - 67
SIXTH CIRCUIT									
PERRY COUNTY Equity Domestic Relations Reciprocals IN Reciprocals OUT TOTALS	47 40 5 0 92	44 93 2 5	30 85 2 5	61 48 5 0	27 31 2 0 60	16 14 3 0 33	18 3 0 0	29.51 6.25 0.00 0.00 18.42	- 14 - 8 + 0 + 0 - 22
PULASKI COUNTY DIVISION I Equity Domestic Relations Reciprocals IN Reciprocals OUT TOTALS	542 1931 265 0 2738	349 1055 64 79 1547	498 2190 272 79 3039	393 796 57 0 1246	193 588 46 0 827	89 160 1 0 250	111 48 10 0 169	28.24 6.03 17.54 0.00 13.56	+ 149 +1135 + 208 + 0 +1492
PULASKI COUNTY DIVISION 2 Equity Domestic Relations Reciprocals IN Reciprocals OUT TOTALS	603 2726 163 0 3492	297 1021 76 73 1467	557 2834 156 73 3620	343 913 83 0	148 468 78 0 694	81 179 0 0 260	114 266 5 0 385	33.24 29.13 6.02 0.00 28.75	+ 260 +1813 + 80 + 0 +2153
PULASKI COUNTY DIVISION 3 Equity Domestic Relations Reciprocals IN Reciprocals OUT TOTALS	569 2095 161 0 2825	322 1039 69 53 1483	466 2094 128 53 2741	425 1040 102 0 1567	175 770 55 0 1000	75 64 31 0	175 206 16 0 397	41.18 19.81 15.69 0.00 25.34	+ 144 +1055 + 59 + 0 +1258
PULASKI COUNTY DIVISION 4 Equity Domestic Relations Reciprocals IN Reciprocals OUT TOTALS	284 720 3 0	296 1036 60 82 1474	344 1184 6 82 1616	236 572 57 0 865	134 415 57 0 606	78 155 0 0 233	24 2 0 0 26	10.17 0.35 0.00 0.00 3.01	+ 48 + 148 54 + 0 + 142

Circuit and County	Cases Pending Start	Cases Filed	Cases Termi- nated	Cases Pending At End	Less	All Cases	Pending Over 2 Yrs.	% Over 2 Yrs.	Currency Gain or Loss
PULASKI COUNTY TOTALS Equity Domestic Relations Reciprocals IN Reciprocals OUT TOTALS	1998	1264	1865	1397	650	323	424	30.35	+ 601
	7472	4151	8302	3321	2241	558	522	15.72	+4151
	592	269	562	299	236	32	31	10.37	+ 293
	0	287	287	0	0	0	0	0.00	+ 0
	10062	5971	11016	5017	3127	913	977	19.47	+5045
SIXTH CIRCUIT TOTALS Equity Domestic Relations Reciprocals IN Reciprocals OUT TOTALS	2045	1308	1895	1458	677	339	442	30.32	+ 587
	7512	4244	8387	3369	2272	572	525	15.58	+4143
	597	271	564	304	238	35	31	10.20	+ 293
	0	292	292	0	0	0	0	0.00	+ 0
	10154	6115	11138	5131	3187	946	998	19.45	+5023
SEVENTH CIRCUIT									
GRANT COUNTY Equity Domestic Relations Reciprocals IN Reciprocals OUT TOTALS	37	28	23	42	17	12	13	30.95	- 5
	83	129	107	105	52	21	32	30.48	- 22
	12	7	5	14	4	2	8	57.14	- 2
	0	3	3	0	0	0	0	0.00	+ 0
	132	167	138	161	73	35	53	32.92	- 29
HOT SPRING COUNTY Equity Domestic Relations Reciprocals IN Reciprocals OUT TOTALS	53	75	60	68	43	21	4	5.88	- 15
	148	238	268	118	79	37	2	1.69	+ 30
	15	24	22	17	12	5	0	0.00	- 2,
	0	1	1	0	0	0	0	0.00	+ 0
	216	338	351	203	134	63	6	2.96	+ 13
SALINE COUNTY Equity Domestic Relations Reciprocals IN Reciprocals OUT TOTALS	84	190	155	119	58	33	28	23.53	- 35
	237	635	523	349	173	78	98	28.08	- 112
	14	58	25	47	17	10	20	42.55	- 33
	0	16	16	0	0	0	0	0.00	+ 0
	335	899	719	515	248	121	146	28.35	- 180
SEVENTH CIRCUIT TOTALS Equity Domestic Relations Reciprocals IN Reciprocals OUT TOTALS	174	293	238	229	118	66	45	19.65	- 55
	468	1002	898	572	304	136	132	23.08	- 104
	41	89	52	78	33	17	28	35.90	- 37
	0	20	20	0	0	0	0	0.00	+ 0
	683	1404	1208	879	455	219	205	23.32	- 196
EIGHTH CIRCUIT									
HEMPSTEAD COUNTY Equity Domestic Relations Reciprocals IN Reciprocals OUT TOTALS	43 111 18 0 172	65 184 12 2 263	55 189 5 2 251	53 106 25 0	35 72 10 0 117	12 25 10 0 47	6 9 5 0 20	11.32 8.49 20.00 0.00 10.87	- 10 + 5 - 7 + 0 - 12
LAFAYETTE COUNTY Equity Domestic Relations Reciprocals IN Reciprocals OUT TOTALS	23 34 16 0 73	32 116 13 0 161	21 98 20 0 139	34 52 9 0 95	15 41 9 0 65	7 8 0 0	12 3 0 0	35.29 5.77 0.00 0.00 15.79	- 11 - 18 + 7 + 0 - 22

CHANCERY CIRCUITS FROM 01/01/80 TO 12/31
------------------------------------------

Circuit and County	Cases Pending Start	Cases Filed	Cases Termi- nated	Cases Pending At End	Age of Less 1 Yr.	All Cases	Pending Over 2 Yrs.	% Over 2 Yrs.	Currency Gain or Loss
MILLER COUNTY Equity Domestic Relations Reciprocals IN Reciprocals OUT	45 100 7 0	77 563 21 17	90 485 20 17	32 178 8 0	26 171 6 0	5 7 2 0	1 0 0 0	3.13 0.00 0.00 0.00	+ 13 - 78 - 1 + 0
TOTALS  NEVADA COUNTY  Equity  Domestic Relations  Reciprocals IN  Reciprocals OUT  TOTALS	152 13 31 7 0 51	24 75 9 2 110	27 72 8 2 109	10 34 8 0 52	203 7 25 6 0 38	3 9 2 0 14	0 0 0 0 0	0.46 0.00 0.00 0.00 0.00 0.00	- 66 + 3 - 3 - 1 + 0 - 1
EIGHTH CIRCUIT TOTALS Equity Domestoc Relations Reciprocals IN Reciprocals OUT TOTALS	124 276 48 0 448	198 938 55 21 1212	193 844 53 21	129 370 50 0 549	83 309 31 0 423	27 49 14 0 90	19 12 5 0 36	14.73 3.24 10.00 0.00 6.56	- 5 - 94 - 2 + 0 - 101
NINE EAST CIRCUIT									:
CLARK COUNTY Equity Domestic Relations Reciprocals IN Reciprocals OUT TOTALS	43 111 6 0 160	37 211 10 4 262	40 176 2 4 222	40 146 14 0 200	30 135 14 0 179	8 7 0 0	2 4 0 0 6	5.00 2.74 0.00 0.00 3.00	+ 3 - 35 - 8 + 0 - 40
PIKE COUNTY Equity Domestic Relations Reciprocals IN Reciprocals OUT TOTALS	16 38 2 0 56	24 95 5 5 129	14 77 2 5 98	26 56 5 0 87	15 37 5 0 57	8 16 0 0 24	3 3 0 0 6	11.54 5.36 0.00 0.00 6.90	- 10 - 18 - 3 + 0 - 31
NINE EAST CIRCUIT TOTALS Equity Domestic Relations Reciprocals IN Reciprocals OUT TOTALS	59 149 8 0 216	61 306 15 9 391	54 253 4 9 320	66 202 19 0 287	45 172 19 0 236	16 23 0 0 39	5 7 0 0 12	7.58 3.47 0.00 0.00 4.18	- 7 - 53 - 11 + 0 - 71
NINE WEST CIRCUIT									
HOWARD COUNTY Equity Domestic Relations Reciprocals IN Reciprocals OUT TOTALS	7 40 0 0 47	29 119 8 2 158	22 123 6 2 153	14 36 2 0 52	11 29 2 0 42	2 6 0 0 8	1 1 0 0 2	7.14 2.78 0.00 0.00 3.85	7 + 4 2 + 0 5
LITTLE RIVER COUNTY Equity Domestic Relations Reciprocals IN Reciprocals OUT TOTALS	28 37 0 0	42 200 15 0 257	64 216 11 0 291	6 21 4 0 31	5 21 4 0 30	1 0 0 0	0 0 0 0	0.00 0.00 0.00 0.00 0.00	+ 22 + 16 - 4 + 0 + 34

	CHAN		INCUI							Com	on oly
Circuit and County		Cases Pending Start	Cases Filed	Cases Termi- nated	Cases Pending At End		All Cases 1-2 Yrs.	Over 2 Yrs.	% Over 2 Yrs.	Gai	ency n or oss
SEVIER COUNTY		22	57	61	18	15	2	1	5.56	+	4
Equity  Domestic Relations		22	155	142	35	32	3 '	0	0.00		13
Reciprocals IN		0	19	. 8	11	11	0	0	0.00	-	11
Reciprocals OUT		0	3	3	0	0	. 0	0	0.00	+	0
TÖTALS		44	234	214	64	58	5	1	1.56		20
NINE WEST CIRCUIT TO	OTALS							,			
Equity		57	128	147	38	31	5	2	5.26 1.09	+	19 7
Domestic Relations		99	474	481 25	92 17	82 17	, 9 0	1 0	0.00		17
Reciprocals IN		0	42	5	0	1 0	0	0	0.00	+	Ô
Reciprocals OUT TOTALS		156	649	658	147	130	14	3	2.04	+	9
TENTH CIRCUIT											
ASHLEY COUNTY											
					73	20	27	8	10.96		19
Equity		54	66	47 275	73	38 193	94	8 19	6.21	_	153
Domestic Relations		153 34	428 15	17	306 32	12	17	3	9.38	+	2
Reciprocals IN		. 0	0	0	0	0	0	0	0.00	+	0
Reciprocals OUT TOTALS		241	509	339	411	243	138	30	7.30		170
BRADLEY COUNTY							-				
Equity		20	31	28	23	11	4	8	34.78		3
Domestic Relations		30	105	105	30	18	. 6	6	20.00	. +	0
Reciprocals IN		10	10	1.0	10	3	7	. 0	0.00	+	0
Reciprocals OUT		0	5	5	0	0	0	0	0.00	+	0
TOTALS		60	151	148	63	32	17	14	22.22		
CHICOT COUNTY								1.6	20.65		
Equity		54	43	48	49	25	8:	16	32.65	+	
Domestic Relations		95	183	159	119	67	. 28	24	20.17	+	
Reciprocals IN		22	6	16 5	. 12	4 0	8 0	. 0	0.00	+	_
Reciprocals OUT		0 171	5 237	228	180	96		40	22.22		
TOTALS		1/1	251	- 220	100	1 70		<u>``</u>			
DESHA COUNTY		43	46	. 52	37	20	13	4	10.81	+	6
Equity Domestic Relations		91	155	184	62	47		4	6.45	+	
Reciprocals IN		26	20	31	15	10		1	6.67	+	
Reciprocals OUT		0	3	3	0	0		. 0	0.00	+	
TOTALS		160	224	270	114	77	28	9	7.89	+	46
DREW COUNTY	:								:		
Equity		24	38	36	26	21		4			2
Domestic Relations		78	132	142	68	52		1	1.47	4	
Reciprocals IN		10	23	23	10	10		0		+	
Reciprocals OUT		. 0	5	5	104	83		5		4	
TOTALS		112	198	206	104	- 63	10		7.01		
TENTH CIRCUIT TOT	ALS	106	. 224	211	208	115	5 53	40	19.23		- 13
Equity		195 447	224 1003			377		. 54		_	
Domestic Relations Reciprocals IN		102	74			39		4			+ 23
Reciprocals OUT		0	18					0	0.00	•	+ 0
TOTALS		744	1319			531	243	98	11.24	-	128

Circuit and County	Cases Pending Start	Cases Filed	Cases Termi- nated	Cases Pending At End	Age of Less 1 Yr.	All Cases	Pending Over 2 Yrs.	% Over 2 Yrs.	Currency Gain or Loss
ELEVENTH CIRCUIT									
ARKANSAS COUNTY Equity Domestic Relations Reciprocal: IN Reciprocals OUT TOTALS	46 109 34 0 189	46 221 21 28 316	58 226 38 28 350	34 104 17 0 155	23 82 11 0	7 11 3 0 21	4 11 3 0 18	11.76 10.58 17.65 0.00 11.61	+ 12 + 5 + 17 + 0 + 34
JEFFERSON COUNTY  ***Equity  ***Domestic Relations  ***Reciprocals IN  Reciprocals OUT  ***TOTALS	252 430 41 0 723	198 1098 57 23 1376	173 988 42 23 1226	236 560 85 0 881	110 470 41 0 621	43 76 24 0 143	83 14 20 0 117	35.17 2.50 23.53 0.00 13.28	- 25 - 110 - 15 + 0 - 150
LINCOLN COUNTY Equity Domestic Relations Reciprocals IN Reciprocals OUT TOTALS	37 51 14 0 102	64 87 4 3 158	49 80 12 3 144	52 58 6 0	38 38 4 0 80	5 16 2 0 23	9 4 0 0	17.31 6.90 0.00 0.00 11.21	- 15 - 7 + 8 + 0 - 14
ELEVENTH CIRCUIT TOTAL Equity Domestic Relations Reciprocals IN Reciprocals OUT TOTALS	335 590 89 0 1014	308 1406 82 54 1850	280 1294 92 54 1720	322 722 108 0 1152	171 590 56 0 817	55 103 29 0 187	96 29 23 0 148	29.81 4.02 21.30 0.00 12.85	- 28 - 112 + 10 + 0 - 130
TWELFTH CIRCUIT			:						
CRAWFORD COUNTY Equity Domestic Relations Reciprocals IN Reciprocals OUT TOTALS	107 53 11 0 171	86 436 25 11 558	141 354 14 11 520	52 135 22 0 209	41 130 20 0 191	11 5 2 0 18	0 0 0 0	0.00 0.00 0.00 0.00 0.00	+ 55 - 82 - 11 + 0 - 38
SEBASTIAN COUNTY Equity Domestic Relations Reciprocals IN Reciprocals OUT TOTALS	125 341 77 0 543	207 1308 81 75 1671	210 1237 113 75 1635	122 412 45 0 579	90 388 34 0 512	24 23 11 0 58	8 1 0 0 9	6.56 0.24 0.00 0.00 1.55	+ 3 - 71 + 32 + 0 - 36
TWELFTH CIRCUIT TOTALS Equity Domestic Relations Reciprocals IN Reciprocals OUT TOTALS	232 394 88 0 714	293 1744 106 86 2229	351 1591 127 86 2155	174 547 67 0 788	131 518 54 0 703	35 28 13 0 76	8 1 0 0 9	4.60 0.18 0.00 0.00 1.14	+ 58 - 153 + 21 + 0 - 74

Circuit and County	Cases Pending Start	Cases Filed	Cases Termi- nated	Cases Pending At End		All Cases	Pending Over 2 Yrs.	% Over 2 Yrs.	Currenc Gain o Loss	ı
THIRTEENTH CIRCUIT									· · · · · · · · · · · · · · · · · · ·	-
CALHOUN COUNTY Equity Domestic Relations Reciprocals IN Reciprocals OUT TOTALS	14 27 5 0 46	15 53 5 4 77	12 48 5 4 69	17 32 5 0 54	10 22 4 0 36	5 7 1 0 13	2 3 0 0 5	11.76 9.38 0.00 0.00 9.26	+ +	3 5 0 0 8
CLEVELAND COUNTY Equity Domestic Relations Reciprocals IN Reciprocals OUT TOTALS	16 20 2 0 38	13 40 6 0 59	16 29 1 0 46	13 31 7 0 51	8 22 5 0 35	3 9 2 0 14	2 0 0 0 2	15.38 0.00 0.00 0.00 3.92	- 1 - +	3 1 5 0 3
COLUMBIA COUNTY Equity Domestic Relations Reciprocals IN Reciprocals OUT TOTALS	59 108 28 0 195	64 207 33 17 321	37 181 18 17 253	86 134 43 0 263	38 67 21 0 126	22 38 8 0 68	26 29 14 0 69	30.23 21.64 32.56 0.00 26.24	- 2 - I	7 6 5 0 8
DALLAS COUNTY Equity Domestic Relations Reciprocals IN Reciprocals OUT TOTALS	36 44 11 0 91	22 86 12 1	33 95 12 1	25 35 11 0 71	9 31 10 0 50	6 4 1 0	10 0 0 0	40.00 0.00 0.00 0.00 14.08	+ +	1 9 0 0
OUACHITA COUNTY Equity Domestic Relations Reciprocals IN Reciprocals OUT TOTALS	55 174 30 0 259	102 315 27 2 446	85 267 25 2 379	72 222 32 0 326	31 104 10 0 145	18 50 10 0 78	23 68 12 0 103	31.94 30.63 37.50 0.00 31.60		8 2 0
UNION COUNTY Equity Domestic Relations Reciprocals IN Reciprocals OUT TOTALS	143 420 48 0 611	148 727 51 11 937	136 731 51 11 929	155 416 48 0 619	85 209 28 0 322	40 130 8 0 178	30 77 12 0 119	19.35 18.51 25.00 0.00 19.22	+ (	2 4 0 0 8
THIRTEENTH CIRCUIT TOTALS Equity Domestic Relations Reciprocals IN Reciprocals OUT TOTALS	323 793 124 0 1240	364 1428 134 35 1961	319 1351 112 35 1817	368 870 146 0	181 455 78 0 714	94 238 30 0 362	93 177 38 0 308	25.27 20.34 26.03 0.00 22.25	- 7 - 2	5 7 2 0 4

Circuit and County	Cases Pending Start		Cases Termi- nated	Cases Pending At End	Age of	All Cases 1-2 Yrs.	Pending Over	% Over 2 Yrs.	Currency Gain or Loss
FOURTEENTH CIRCUIT							:		
BAXTER COUNTY Equity Domestic Relations Reciprocals IN Reciprocals OUT TOTALS	68	138	133	73	61	11	1	1.37	- 5
	69	226	214	81	76	4	1	1.23	- 12
	17	17	11	23	16	7	0	0.00	- 6
	0	5	5	0	0	0	0	0.00	+ 0
	154	386	363	177	153	22	2	1.13	- 23
BOONE COUNTY  Equity  Domestic Relations  Reciprocals IN  Reciprocals OUT  TOTALS	65 65 12 0 142	82 236 16 11 345	96 222 10 11 339	51 79 18 0 148	42 70 13 0 125	6 8 3 0	3 1 2 0 6	5.88 1.27 11.11 0.00 4.05	+ 14 - 14 - 6 + 0 - 6
MARION COUNTY Equity Domestic Relations Reciprocals IN Reciprocals OUT TOTALS	72	108	117	63	51	11	1	1.59	+ 9
	54	90	117	27	25	2	0	0.00	+ 27
	0	2	0	2	2	0	0	0.00	- 2
	0	0	0	0	0	0	0	0.00	+ 0
	126	200	234	92	78	13	0	1.09	+ 34
NEWTON COUNTY Equity Domestic Relations Reciprocals IN Reciprocals OUT TOTALS	21 9 I 0 31	44 51 1 1 97	39 38 1 1 79	26 22 1 0 49	25 19 1 0 45	1 3 0 0 4	0 0 0 0	0.00 0.00 0.00 0.00 0.00	- 5 - 13 + 0 + 0 - 18
FOURTEENTH CIRCUIT TOTALS Equity Domestic Relations Reciprocals IN Reciprocals OUT TOTALS	226	372	385	213	179	29	5	2.35	+ 13
	197	603	591	209	190	17	2	0.96	- 12
	30	36	22	44	32	10	2	4.55	- 14
	0	17	17	0	0	0	0	0.00	+ 0
	453	1028	1015	466	401	56	9	1.93	- 13
FIFTEENTH CIRCUIT									
CONWAY COUNTY Equity Domestic Relations Reciprocals IN Reciprocals OUT TOTALS	64	26	48	42	9	18	15	35.71	+ 22
	94	211	189	116	87	21	8	6.90	- 22
	15	6	11	10	6	4	0	0.00	+ 5
	0	6	6	0	0	0	0	0.00	+ 0
	173	249	254	168	102	43	23	13.69	+ 5
LOGAN COUNTY Equity Domestic Relations Reciprocals IN Reciprocals OUT TOTALS	63	86	79	70	46	12	12	17.14	- 7
	67	210	217	60	51	8	1	1.67	+ 7
	19	12	18	13	12	1	0	0.00	+ 6
	0	0	0	0	0	0	0	0.00	+ 0
	149	308	314	143	109	21	13	9.09	+ 6

Circuit and County	Cases Pending Start		Cases Termi- nated	Cases Pending At End	Age of	All Cases 1-2 Yrs.		% Over 2 Yrs.	Currency Gain or Loss
SCOTT COUNTY Equity	19	31	25	25	13	7	5	20	
Domestic Relations Reciprocals IN Reciprocals OUT	28 8 0	99 6 3	95 5 3	32 9 0	30	2	0 0	0.00	- 4 - 1
TOTALS	55	139	128	66	0 48	0 13	0 5	0.00 7.58	+ 0
YELL COUNTY Equity	66	65	60	71	52	10	9	12.68	- 5
Domestic Relations Reciprocals IN	56 15	246 19	221 11	81 23	76 23	0	4	4.94	- 25
Reciprocals OUT	0	2	2	0	0	. 0	0	0.00	- 8 + 0
TÖTALS	137	332	294	175	151	11	13	7.43	38
FIFTEENTH CIRCUIT TOTALS									
Equity  Domestic Relations	212 245	208 766	212 722	208 289	120	47	41	19.71	+ 4
Reciprocals IN	57	43	45	55	244 46	32 9	13	4.50 0.00	- 44 + 2
Reciprocals OUT	0	11	11	. 0	0	0	0	0.00	+ 0
TOTALS	514	1028	990	552	410	88	54	9.78	- 38
SIXTEENTH CIRCUIT									
CLEBURNE COUNTY									
Equity  Domestic Relations	44 79	45 179	52 168	37 90	20 53	13 22	4 15	10.81 16.67	+ 7
Reciprocals IN	13	32	24	21	7	8	6	28.57	– II – 8
Reciprocals OUT	0	12	12	0	0	0	. 0	0.00	+ 0
TOTALS	136	268	256	148	80	43	25	16.89	- 12
FULTON COUNTY Equity	14	21	24.	- 11	5			0.00	
Domestic Relations	18	87	82 82	23	21	5 1	· I	9.09 4.35	+ 3 · - 5
Reciprocals IN	5	17	21	1	0	İ	ó	0.00	+ 4
Reciprocals OUT	0	5	5	0	0	0	0	0.00	+ 0
TOTALS	37	130	132	35	26	7	2	5.71	+ 2
INDEPENDENCE COUNTY Equity	73	91	67	97	50	20	27	27.84	- 24
Domestic Relations	125	308	261	172	91	42	39	22.67	- 2 <del>4</del> - 47
Reciprocals IN	26	23	26	23	10	7	6	26.09	+ 3
Reciprocals OUT TOTALS	0 224	28 450	28 382	0 292	0 151	0 69	0 72	0.00 24.66	+ 0
IZARD COUNTY			332					27.00	
Equity	27	59	38	48	34	7	7	14.58	- 21
Domestic Relations Reciprocals IN	57 7	74 11	84 11	4.7 7	31	12 0	4 0	8.51	+ 10
Reciprocals OUT	. 0	3 :	3	· 0	. 7 0	0	0	0.00	+ 0
TOTALS	91	147	136	102	72	19	11	10.78	- 11
STONE COUNTY									
Equity  Domestic Relations	51 55	37 68	56 89	32 34	18 22	3	11	34.38	+ 19
Reciprocals IN	35 11	10	15	6	6	6 0	6 0	17.65 0.00	+ 21 + 5
Reciprocals OUT	0	11	- 11	0	0	0	0	0.00	+ 0
TOTALS	117	126	171	72	46	. 9	17	23.61	+ 45

Circuit and County	Cases Pending Start	Cases Filed	Cases Termi- nated	Cases Pending At End	Age of Less 1 Yr.	All Cases 1-2 Yrs.	Pending Over 2 Yrs.	% Over 2 Yrs.	Curro Gair Lo	ı or
SIXTEENTH										
CIRCUIT TOTALS										
Equity	209	253	237	225	127	48	50	22.22	-	16
Domestic Relations	334	715	684	366	218	83	65	17.76	-	32
Reciprocals IN	62	93	97	. 58	30	16	- 12	20.69	+	4
Reciprocals OUT	0	. 59	59.	0	0	0	. 0	0.00	+	.0
TOTALS	605	1121	1077	649	375	147	127	19.57		44
SEVENTEENTH CIRCUIT				·		· · ·				_==
LONOKE COUNTY										
Equity	83	91	110	64	39	13	.12	18.75	. +	19
Domestic Relations	135	322	364	93	86	5	2	2.15	. +	42
Reciprocals IN	11-	11	13	. 9	5	4	0	0.00	+	2
Reciprocals OUT	0	16	16	0	0	0	. 0	0.00	+	0
TOTALAS	229	440	503	166	130	22	· 14	8.43	+	63
PRAIRIE COUNTY										
Equity	38	14	34	18	11	3	4	22.22	+	20
Domestic Relations	71	104	140	35	33	1	1	2.86	+	36
Reciprocals IN	. 5	10	11	4	3	0	1	25.00	+	. 1
Reciprocals OUT	0	3	3	0	0	0	. 0	0.00	+	0
TOTALS	114	131	188	57	47	4	6	10.53	+	57
WHITE COUNTY										
Equity	74	128	142	60	47	3	10	16.67	+	14
Domestic Relations	103	479	495	87	84	1	. 2	2.30	+	16
Reciprocals IN	13	42	46	, 9.	9	0	0	0.00	+	4
Reciprocals OUT	0	11	11	0	0	0	0	0.00	+	0
TOTALS	190	660	694	156	140	4	12	7.69	+	34
SEVENTEENTH CIRCUIT TOTALS										
Equity	195	233	286	142	97	19	26	18.31	+	53
Domestic Relations	309	905	999	215	203	7	5	2.33	+	94
Reciprocals IN	29	63	70	22	17	4	1	4.55	· +	7
Reciprocals OUT	0	30	30	0	ő	0	0	0.00	+	ó
TOTALS	533	1231	1385	379	317	30	32	8.44	+	154
			===							<del></del>
EIGHTEEN EAST CIRCUIT						:				
GARLAND COUNTY			<u> </u>			1				
Equity	165	321	272	214	187	25	2	0.93	-	49
Domestic Relations	360	795	853	302	291	11	. 0	0.00	+	58
Reciprocals IN	36	78	61	53	38	15	0	0.00	· -	17
Reciprocals OUT	0	27	27	0	. 0	. 0	0	0.00	٠ +	0
TÔTALS	561	1221	1213	569	516	- 51	2	0.35		8
EIGHTEEN WEST CIRCUIT										
MONTGOMERY COUNTY										
Equity	21	22	27	16	15	0	1	6.25	+	5
	36	71	83	24	23	1 -	0	0.00	+	12
Domestic Relations										
Reciprocals IN	9	6	. 10	5	5	0	. 0	0.00	, +	4
		6 0	. 10 0	5 0 45	5 0	0	0	0.00	+	4

Circuit and County	Cases Pending Start	Cases Filed	Cases Termi- nated	Cases Pending At End	Age of Less 1 Yr.	All Cases	Pending Over 2 Yrs.	% Over 2 Yrs.	Currency Gain or Loss
POLK COUNTY Equity Domestic Relations Reciprocals IN Reciprocals OUT TOTALS	30 79 6 0	56 231 13 3 303	45 234 9 3 291	41 76 10 0 127	31 66 9 0 106	7 8 0 0 15	3 2 1 0 6	7.32 2.63 10.00 0.00 4.02	- 11 + 3 - 4 + 0 - 12
EIGHTEEN WEST CIRCUIT TOTALS Equity Domestic Relations Reciprocals IN Reciprocals OUT TOTALS	51 115 15 0 181	78 302 19 3 402	72 317 19 3 411	57 100 15 0 172	46 89 14 0 149	7 9 0 0 16	4 2 1 0 7	7.02 2.00 6.67 0.00 4.07	- 6 + 15 + 0 + 0 + 9
NINETEENTH CIRCUIT	-							· · · · · ·	
BENTON COUNTY Equity Domestic Relations Reciprocals IN Reciprocals OUT TOTALS	107 187 30 0 324	298 1011 123 66 1498	273 907 118 66 1364	132 291 35 0 458	110 286 34 0 430	20 5 1 0 26	2 0 0 0 2	1.52 0.00 0.00 0.00 0.44	- 25 - 104 - 5 + 0 - 134
CARROLL COUNTY Equity Domestic Relations Reciprocals IN Reciprocals OUT TOTALS	22 43 7 0 72	46 166 11 1 224	46 169 10 1 226	22 40 8 0 70	15 37 8 0 60	7 3 0 0 10	0 0 0 0	0.00 0.00 0.00	+ 0 + 3 - 1 + 0 + 2
NINETEENTH CIRCUIT TOTALS Equity Domestic Relations Reciprocals IN Reciprocals OUT TOTALS	129 230 37 0 396	344 1177 134 67 1722	319 1076 128 67 1590	154 331 43 0 528	125 323 42 0 490	8 1 0	2 0 0 0 0 2	0.00 0.00 0.00	- 25 - 101 - 6 + 0 - 132
TWENTIETH CIRCUIT					_				
FAULKNER COUNTY Equity Domestic Relations Reciprocals IN Reciprocals OUT TOTALS	160 284 38 0 482	104 432 22 16 574	130 419 29 16 594	134 297 31 0 462	45 172 13 0 230	108	46 17 9 0 72	5.72 29.03 0.00	+ 26 - 13 + 7 + 0 + 20
SEARCY COUNTY Equity Domestic Relations Reciprocals IN Reciprocals OUT TOTALS	37 21 15 0 73	44 48 5 5 102		30 14 0	31 10 7 0 48	20 7 7 0	3 0 0 0	0.00 0.00 0.00	- 9 + 1 + 0

Circuit and County	Cases Pending Start	Cases Filed	Cases Termi- nated	Cases Pending At End		All Cases 1-2 Yrs.	Pending Over 2 Yrs.	% Over 2 Yrs.	Curre Gair Lo	ı or
VAN BUREN COUNTY										
Equity	64	84	. 42	106	63	22	21	19.81		42
Domestic Relations	54	117	91	80	51	17	12	15.00	, -	26
Reciprocals IN	21	6	. 1	- 26	6	13	7	26.92		. 5
Reciprocals OUT	0	14	14	0	0	0	. 0	0.00	+	0
TOTALS	139	221	148	212	120	52	40	18.87	_	73
TWENTIETH CIRCUIT TOTALS				-						
Equity	261	232	206	287	139	78	70	24.39	_	26
Domestic Relations	359	597	549	407	233	145	29	7.13	_	48
Reciprocals IN	74	33	36	71	26	29	16	22.54	+	3
Reciprocals OUT	0	35	35	0	0	0	0	0.00	+	0
TOTALS	694	897	826	765	398	252	115	15.03	٠ ـ	71
STATE TOTALS										
Equity	6354	7356	7776	5893	3456	1276	1161	19.70	+	420
Domestic Relations	15740	24981	28216	12525	9012	2238	1275	10.18		235
Reciprocals IN	2304	2073	2487	1919	1113	449	357	18.60		414
Reciprocals OUT	0	1390	1390	0	0	0	0	0.00	+.	0
TOTALS	24398	35800	39869	20337	13581	3963	2793	13.73		069
						2,05	-175	. 5.75	' "	007

<sup>\*\*\*</sup>An audit was conducted in Jefferson County chancery cases in 1980 to transfer the cases from a manual reporting system to an automated one. This is resulting in a more accurate count of cases in all categories.

#### PROBATE CIRCUITS FROM 01/01/80 TO 12/31/80

					DEC	CEDEN	TS EST	ATES	_
Circuit and County	Guard- ianship	Alco- holics & Mental	Adoption	Misc.	Pending Start	Filed	Termi- nated	Pending At End	Total Probate Filings
FIRST CIRCUIT Cross Lee Monroe Phillips St. Francis Woodruff CIRCUIT TOTALS	12 15 11 25 26 9	18 7 30 30	20 6 10 13 26 6 81	10 15 8 11 11 6	148 205 92 331 203 137 1116	33 32 76 77 76 20 314	22 33 2 51 57 21 186	159 204 166 357 222 136 1244	98 86 112 156 169 52 673
SECOND CIRCUIT Clay Craighead Crittenden Greene Mississippi Poinsett CIRCUIT TOTALS	11 46 46 20 34 17	36 22 6 16	23 62 12	13 21 27 5 89 14 169	278 462 213 180 571 125 1829	62 100 79 71 97 39 448	35 96 57 37 130 43 398	305 466 235 214 538 121 1879	110 265 198 125 298 92 1088
THIRD CIRCUIT Jackson Lawrence Randolph Sharp CIRCUIT TOTALS	22 8 3 5 38	8 2 3	11 9 10 4 34	17 22 1 4 44	277 41 63 60 441	64 33 33 29 159	50 43 12 16 121	291 31 84 73 479	128 80 49 45 302
FOURTH CIRCUIT  Madison  Washington  CIRCUIT TOTALS	29 65 94	44	9 96 105	2 37 39	195 674 869	52 137 189	38 106 144	209 705 914	93 379 472
FIFTH CIRCUIT Franklin Johnson Pope CIRCUIT TOTALS	14 9 33 56	9 12	9 17 29 55	10 1 11 22	43 228 135 406	24 32 62 118	9 20 37 66	58 240 160 458	59 68 147 274
SIXTH CIRCUIT Perry Pulaski CIRCUIT TOTALS	5 454 459	244	6 293 299	1 202 203	46 2032 2078	10 566 576	4 194 198	52 2404 2456	26 1759 1785
SEVENTH CIRCUIT Grant Hot Spring Saline CIRCUIT TOTALS	15 20 64 99	18 15	23 45	3 5 19 27	49 463 213 725	19 102 68 189	15 10 1 26	53 555 280 888	47 168 211 426
EIGHTH CIRCUIT  Hempstead  Lafayette  Miller  Nevada  CIRCUIT TOTALS	20 6 40 5	5 3 ) 28 5 11	4 26 5	9 9 29 8 55	168 195 125 59 547	64 27 53 61 205	37 36 43 29 145	195 186 135 91 607	145 49 176 90 460
NINE EAST CIRCUIT Clark Pike CIRCUIT TOTALS	22 8 30	3 4	. 7	12 2 14	251 27 278	48 18 66	53 9 62	246 36 282	114 39 153

#### PROBATE CIRCUITS FROM 01/01/80 TO 12/31/80

			4.1	· ·		DEC	CEDEN	TS EST	ATES	Total
Circuit and County		Guard- anship	Alco- holics & Mental	Adoption	Misc.	Pending Start	Filed	Termi- nated	Pending At End	Probate Filings
NINE WEST CIRCUIT Howard Little River Sevier		6 5 8	8 3 12	5 11 16	1 10 3	40 78 44	20 56 28	10 31 29	50 103 43	40 85 67
CIRCUIT TOTALS		19	23	32	14	162	104	70	196	192
TENTH CIRCUIT Ashley Bradley Chicot Desha Drew CIRCUIT TOTALS		19 9 17 23 10 78	7 10 7 16 11 51	26 7 7 12 12 64	2 7 9 6 7 31	128 139 106 107 145 625	50 19 25 35 22 151	41 26 30 17 0 114	137 132 101 125 167 662	104 52 65 92 62 375
ELEVENTH CIRCUIT Arkansas Jefferson Lincoln CIRCUIT TOTALS		14 68 8 90	9 117 7 133	12 55 5 72	13 60 5 78	338 679 95 1112	62 155 21 238	53 129 19 201	347 705 97 1149	110 455 46 611
TWELFTH CIRCUIT Crawford Sebastian CIRCUIT TOTALS	1	33 102 135	32		12 56 68	106 308 414	58 160 218	110 171 281	54 297 351	137 441 578
THIRTEENTH CIRCUIT Calhoun Cleveland Columbia Dallas Ouachita Union CIRCUIT TOTALS		2 5 24 8 32 34 105	9 20 11 5 50	7 8 2 27 32	4 3 22 4 22 36 91	101 31 293 44 478 682 1629	14 34 38 7 48 98 239	20 29 15 13 40 69 186	95 36 316 38 486 711 1682	25 58 112 32 134 250 611
FOURTEENTH CIRCUIT  Baxter  Boone  Marion  Newton  CIRCUIT TOTALS		26 20 6 4 56	13 6 2	18 12 5	22 16 6 8 52	120 154 118 32 424	94 53 32 1 180	37 48 21 14 120	177 159 129 19 484	164 120 62 20 366
FIFTEENTH CIRCUIT Conway Logan Scott Yell CIRCUIT TOTALS		22 17 11 16 66	10 2 5	14 7 13	12 13 4 7 36	109 255 28 64 156	38 52 6 23 119	13 5 15 24 57	134 302 19 63 518	106 106 30 64 306
SIXTEENTH CIRCUIT Cleburne Fulton Independence Izard Stone CIRCUIT TOTALS		11 6 21 4 5	0 31 9 10	5 18 2 1	1 0 13 5 1 20	59 26 70 18 47 220	32 44 33 13 13 135	18 32 23 11 3 87	73 38 80 20 57 268	55 55 116 33 30 289

#### PROBATE CIRCUITS FROM 01/01/80 TO 12/31/80

		Alco-			DECEDENTS ESTATES				Total
Circuit and County	Guard- ianship	holics &	Adoption	Misc.	Pending Start	Filed	Termi- nated	Pending At End	Probate Filings
SEVENTEENTH CIRCUIT									
Lonoke	38	16	31	6	116	69	120	65	160
Prairie	0	5	3	0	68	25	4	89	33
White	41	9	38	27	160	60	57	163	175
CIRCUIT TOTALS	79	30	. 72	33	344	154	181	317	368
EIGHTEEN EAST CIRCUIT ***Garland	78	32	49	112	300	184	242	350	455
EIGHTEEN WEST CIRCUIT Montgomery		3	5	3	30	12	24	18	28
Polk	19	13	17	9	92	39	6	125	97
CIRCUIT TOTALS	24.	16	22	12	122	51	30	143	125
NINETEENTH CIRCUIT									
Benton	-52	19	67	54	243	170	212	201	362
Carroll	. 14	10	. 5	21	77	52	48	81	102
CIRCUIT TOTALS	66	29	72	75	320	222	260	282	464
TWENTIETH CIRCUIT									
Faulkner	40	31	21	14	189	54	32	211	160
Searcy	6	4	8	4	198	17	0	215	39
Van Buren	-7	11	1	11	54	19	24	49	49
CIRCUIT TOTALS	53	46	30	29	441	90	56	475	248
STATE TOTALS	2015	1303	1669	1285	14858	4349	3231	16084	10621

<sup>\*\*\*</sup>The probate clerk of Garland County conducted an audit of Probate cases for the fourth quarter of 1980. An error was discovered in pending decedents'estates. There were more pending than actually reported in preceding reports. The annual report figures reflect the correction of that error.

# COURTS OF LIMITED JURISDICTION

Courts of limited jurisdiction in Arkansas are County Courts, Courts of Common Pleas, Municipal Courts, City Courts, Police Courts and Justice of the Peace Courts. These are Arkansas "local courts," and they play a vital role in the maintenance of peace and order in the various communities of the state and in providing safety on our streets and highways.

According to the Task Force Report on the Courts made by the President's Commission on Law Enforcement and Administration of Justice in 1967, 90 percent of the Nation's criminal cases are heard in the courts of limited jurisdiction. The report stated that as a deterrent to crime, the courts of limited jurisdiction are more important than any other of our institutions with the possible exception of the police force, and concluded that no program of crime prevention will be effective without a massive overhaul of the local criminal courts.

#### **COUNTY COURTS**

County Courts were established by Article 7, Sections 1 and 28 of the Arkansas Constitution. The Court is presided over by the County Judge, who, in addition to his duties as Judge of the county Court, is the business manager of the County. The County Judge is elected by the voters of his county for a two-year term, and is required to be at least twenty-five years of age, a citizen of the United States, a man of upright character, of good business education and a resident of the State for two years before his election, and a resident of the county at the time of his election and during his continuance in office. (Ark. Const. Art. 7, Sec. 29).

Act 742 of 1977 provides that the county court of each county in this State shall have the following powers and jurisdiction: exclusive original jurisdiction in all matters relating to county taxes, in all matters relating to roads, the appointment of viewers, reviewers and overseers of roads; to order the erection of bridges, and direct the repairing of same; to superintend all ferries, paupers, bastardy cases. vagrants and the apprenticeship of minors; to fix the places of holding election, to audit, settle and direct the payment of all demands against the county; to have the control and management of all the property, real and personal, for the use of the county; to disburse money for county purposes, and all other cases that may be necessary to the internal improvement and local concerns of the respective counties.

Juvenile and bastardy proceedings make up the majority of the case load of county courts.

#### JUVENILE COURT REFEREES

Beginning in 1927, Act 177 authorized the appointment of a Referee by the Judge of the Juvenile Court (County Judge), in those counties having a population of 50,000 or more. Because of this population requirement, only five counties were eligible under the law. Between 1927 and 1969, County Judges in three counties (Pulaski, Mississip, i, and Washington) appointed referees to handle juvenile cases.

In 1969 the Arkansas legislature, by Act 404, eliminated the population requirement and provided that all Juvenile Courts should appoint Referees with the power to hear and decide cases involving juveniles up to age sixteen. A Hiatus in the law resulted as to juveniles over sixteen but under eighteen years of age, but was remedied in 1973 with the passage of Act 537 authorizing Referees to hear all juvenile cases up to the age of eighteen.

Act 451 of 1975 superseded all previous legislation relating to juveniles by creating a new juvenile code. The code's purpose is best described by the Act itself:

In case of delinquency of juveniles in need of supervision, as far as practicable, the juvenile shall be treated not as a criminal, but as misdirected, misguided, and in need of aid, encouragement, assistance and counseling, and if such juvenile cannot be properly cared for and corrected in his own home with the assistance and help of a probation officer or other persons designated by the juvenile court, that he be placed in a suitable home, agency, institution, or other facility where he may be helped, educated, and equipped for useful citizenship.

A "juvenile" in the code is defined as any person who has not yet reached his eighteenth birthday, thus leaving no definitive problems open as to the class about which the act is concerned.

The new code places jurisdiction over a juvenile in the Juvenile Court presided over by the County Judge or, at his discretion, he may appoint a referee who serves at the judge's pleasure. A referee so designated is empowered with the same authority as the County Judge when acting as Judge of the Juvenile Court.

Every Juvenile Referee appointed after July 1, 1975 must be an attorney licensed to practice law in the

State of Arkansas. However, all those presently serving as Juvenile Referees who are not attorneys may be reappointed to their positions.

Act 451 further provides that each Prosecuting Attorney or his deputy, when so requested by the Juvenile Court, shall prosecute juvenile cases. Moreover, the Act empowers a juvenile judge to appoint defense counsel in appropriate cases. County Judges are also given the power to designate probation officers for a Juvenile Court.

The Juvenile Court Judge may, at his discretion, transfer a criminal violation committed by a juvenile to any other court having jurisdiction over the matter.

The new code provides that a juvenile, while incarcerated awaiting trial, shall not be confined in a cell with adult convicts and that any juvenile taken into custody is entitled to bond within the discretion of the judge having jurisdiction over the matter.

Act 447 of 1977 states that: The decisions of the juvenile referee shall be binding upon the county judge, who shall sign any order or judgment delivered by the juvenile referee, and such order or judgment shall be a decision of the county judge. Appeals from any decision of the county judge may be taken as a matter of right to the circuit court in the county in which the case was decided. A trial de novo without jury shall then be conducted by the judge of the circuit court

Act 363 of 1977 authorized the appointment of a referee by the county court to hear proceedings in bastardy. The Act provided that the county judge should make the final determination in such cases.

Acts 26 and 815 of 1979, provided some substantive changes in the juvenile code. Act 26 of 1979 provides that Juvenile Court shall not commit any juvenile adjudged dependent-neglected to any institution or facility used to imprision delinquent juveniles or adult criminals.

Act 815 of 1979 provided that: a state policy be adopted utilizing delinquent juveniles in public service jobs and requiring restitution of juveniles for delinquent acts; Juvenile Courts retain jurisdiction of Juvenile delinquents beyond their eighteenth birthday, if the delinquent act was committed prior to

the eighteenth birthday, and may sentence such juveniles to probation for not more than one year beyond date of sentencing; Juvenile Courts may not commit a delinquent juvenile to the Division of Youth Services of the Department of Human Services after his eighteenth birthday; Juvenile Courts exercise continuing jurisdiction over juveniles paroled by the Youth Services Division; and Juvenile Court may expunge at any time the records of a juvenile on its own motion or that of any interested party.

Act 815 of 1979 also authorizes the Juvenile Court to commit juveniles after a probable cause hearing to an appropriate treatment facility for not more than 48 hours for psychiatric purposes; and to commit delinquent juveniles to any other juvenile facility for no more than 30 days as an alternative to commitment to the Division of Youth Services.

The use of Juvenile Court Referees has been initiated in 55 counties, not only for the purpose of handing the large juvenile court caseloads in the counties where such exist, but also to provide experienced and capable personnel for the Juvenile Courts. Juvenile problems in our modern society are varied and complex. This fact, coupled with the fact that a juvenile proceeding is a type of judicial hearing, makes it desirable that Juvenile Courts be administered by legally trained persons experienced with juvenile law and familiar with juvenile problems. Even though a county may not presently have a heavy caseload in the juvenile area, the appointment of a qualified referee by the County Judge can provide this capable administration for the Juvenile Court.

The use of the referee in Juvenile Courts provides at least three advantages:

- 1. Through the proper selection of the referee, the services of a person trained and experienced in the field of law, juvenile relations, or both may be utilized.
- 2. The workload of the County Judge is reduced somewhat by the delegation of this responsibility.
- 3. The workload of some Circuit and Municipal Judges who have been trying juvenile cases can also be relieved by shifting these matters to the referee.

#### COUNTY JUDGES-1981

Officers of the Arkansas County Judges' Association are:
President—Hoye Horn, Little River County, Ashdown
First Vice-President—Charles Whorton, Jr., Madison County, Huntsville
Second Vice-President—W.E. (Bill) Beaumont, Jr., Pulaski County, Little Rock
Secretary-Treasurer—Bob Henderson, Columbia County, Magnolia

COUNTY	JUDGE	COUNTY	JUDGE
Arkansas	Bobby Ashcraft	Lawrence	D.S. "Rosie" Foley
Ashley	Don Hartley	Lee .	Kenneth Hunter
Baxter	Joe Dillard	Lincoln	Charles Green
Benton	A.E. "Al" Norwood	Little River	Hoye Horn
Boone	Clifford Tomlinson	Logan	Jim Boyd
Bradley	Joe T. Fowler	Madison	Charles Whorton, Jr.
Calhoun	Bill Wylie	Marion	Berry Burleson
Carroll	Wayne Farwell	Miller	Lee Overstreet
Chicot	J.R. Burchfield	Mississippi	Joe Gurley
Clark	R.W. Stevenson	Monroe	Tom Catlett
Clay	Rue C. "Cuppie" Mack	Montgomery	Ted Abernathy
Cleburne	Dan Verser	Nevada	Bobby Taylor
Cleveland	Tom P. Taylor	Newton	Alton L. Campbell
Columbia	R.W. "Bob" Henderson	Ouachita	John Marlar
Conway	David Trafford	Perry	James E. Brown
Craighead	Roy Bearden	Phillips	A.Y. Gordon
Crawford	George Willmuth	Pike	Harlon Duren
Crittenden	Jack Brawley	Poinsett	Steve Ryan
Cross	William J. Wood	Polk	Wingo Johnson
Dallas	Joe Bill Meador	Pope	Samuel "Bus" Rye
Desha	Bonnie Zook	Prairie	Guyman DeVore
Drew	Ordie A. Watts	Pulaski	W.E. Beaumont, Jr.
Faulkner	Gerald Ward	Randolph	Earl Chester
Franklin	Joe Powell	St. Francis	Carl Cisco
Fulton	Leonard Mooney	Saline	Wayne Bishop
Garland	Earl R. Wells	Scott	Worman Owens
Grant	Veo Easley	Searcy	Dale Horton
Greene	Jerry Shipman	Sebastian	Bob Boyer
Hempstead	Wayne Bohanon	Sevier	O.H. "Rusty" Durham
Hot Spring	Henry Efird	Sharp	Franklin Arnold
Howard	Conrad Bagley	Stone	Coleman Gammill
Independence	Jim Pearson	Union	Mike Dumas
Izard	Larry Arnold	Van Buren	Bobby Woodard
Jackson	Joe Coe	Washington	Charles A. Johnson
Jefferson	Earl Chadick	White	Jimmy Miller
Johnson	Bobby Joe Wilkins	Woodruff	John Davis
Lafayette	Jesse Sanders	Yell	James Lee Witt

#### CASES FILED IN COUNTY COURTS—1980

County		Juvenile Cases	Bastard Cases	<b>y</b> .	County		Juvenile Cases	Bastardy Cases
Arkansas		71	2		Lee		126	65
Ashley		49	38		Lincoln		37	27
Baxter		54	98		Litle River		9	. 0
Benton		300	II.		Logan		37	Ö
Boone		79	0		Lonoke		350	0
Bradley		15	18		Madison		- 11	o o
Calhoun		8	0		Marion		39	0
Carroll		29 -	0		Miller		98	69
Chicot		134	7		Mississippi .		75	72
Clark		68	5		Monroe		71	, 2
Clay		13	3		Montgomery		9	Ö
Clay		21	0		Nevada		23	2
Cleveland		6	0		Newton		13	õ
Columbia		48	21		Ouachita		203	Ö
Conway		47	.5		Perry		23	ŏ
		264	14		Phillips		161	400
Craighead Crawford		129	3		Pike		9	0
Crittenden		303	205		Poinsett		81	24
Cross		46	15		Polk		29	. 0
Dallas		26	3		Pope		87	8
Danas Desha		59	0		Prairie		34	Ö
Drew		66	26		Pulaski		3,812	313
Faulkner		84	0		Randolph		32	4
Franklin		102	0		St. Francis		100	4
Fulton		102	ŏ		Saline		538	23
Garland		912	15		Scott		29	. 0
Grant		48	0		Searcy		11	1
Greene		76	0		Sebastian		486	36
Hempstead		79	2		Sevier		30	0
Hot Spring		152	1.		Sharp	:	35	Ö
Howard		6	Ô		Stone		40	0
Independence		90	ĺ		Union		163	11
Izard		9	0		Van Buren		14	. 0
Jackson		45	3		Washington		479	30
*Jefferson		784	111		White		124	9
Johnson		238	0		Woodruff		44	12
Lafayette		14	7		Yell		35	2
Lawrence		73	. 0		STATE TOTALS		11,835	1,628
Lawience		 , 5	Ū		5 10		,000	.,,,,

<sup>\*</sup>October 1979 to October 1980

The number of Juvenile Cases filed in 1979 was 11,786 and in 1980 the number of Juvenile Cases filed was 11,835 which was less than a 1% increase in 1980 filings. The number of bastardy cases filed in 1979 was 1,886 and in 1980 the number filed was 1,628. This resulted in a 14% decrease in bastardy filings in 1980.

#### JUVENILE COURT REFEREES 1981

COUNTY Ashley Baxter Benton Boone Bradley Calhoun Carroll Chicot Conway Craighead Crawford Crittenden Cross Desha Drew Faulkner Franklin Fulton Garland Grant Green Hempstead Hot Spring Howard Jefferson Johnson Lee Logan Lonoke Madison Miller Mississippi Monroe Ouachita Phillips Poinsett Polk Pope Prairie Pulaski

Randolph St. Francis Saline Searcy Sharp Stone Union Van Buren Washington White

CITY. Hamburg Mountain Home Bentonville Harrison Warren Hampton Berryville Lake Village Morrilton Jonesboro Van Buren Marion Wynne Arkansas City Monticello Conway Ozark Salem Hot Springs Sheridan Paragould Hope Malvern Nashville Pine Bluff Clarksville Marianna Paris Lonoke Huntsville Texarkana Blytheville Clarendon Camden Helena Harrisburg Mena Russellville Des Arc Little Rock

Pocahontas
Forrest City
Benton
Marshall
Ash Flat
Mountain View
El Dorado
Clinton
Fayetteville
Searcy

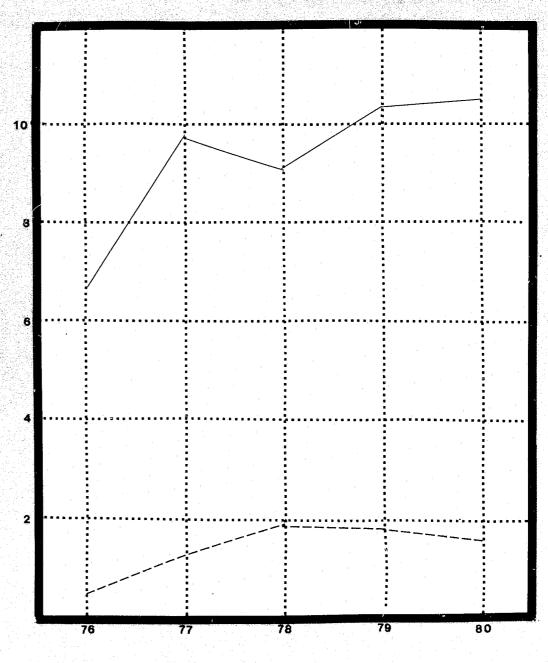
REFEREE Tim Tarvin Ronald P. Kincade David Meyers Bill Doshier Robert E. Garner Ronnie Phillips W.Q. Hall Ohmer C. Burnside Howard C. Yates Donald F. Seav Paul D. Gant W. Pal Rainey Robert Bassham Billy Hubbell Michael W. Lonsberry Ron Burton A. Jack King Dan Orr David B. Switzer J. Larry Allen David R. Goodson O.A. Graves Donald M. Spears Edwin Alford Jimmy D. Joyce Roald G. Harris Daniel H. Felton, III Billy G. Stockton Edgar R. Thompson H.Q. Hall Philip B. Purifoy Max B. Harrison Steve Elledge Harry Barnes John M. Pittman Edward S. Maddox Robert Shaw Dale Finley Elmer C. Clark Judith Rogers Phil Peters John Burris Michael B. Easley Ray Baxter John B. Driver Dan Orr John Dan Kemp, Jr. Ronald Griggs Jim Burnett

Bob I. Mayes

Watson Bell

# COUNTY COURTS 1976-1980

147



thousands

\_\_\_\_ juvenile cases filed \_\_\_\_ bastardy cases filed

# **COURTS OF COMMON PLEAS**

Courts of Common Pleas have been established in various counties by special acts. Presently, there are twelve such courts existing in the state. These courts are authorized by Article 7, Section 32 of the present Constitution, which reads as follows:

The General Assembly may authorize the judge of the court of any one or more counties to hold severally a quarterly court of common pleas in their respective counties, which shall be a court of record with such jurisdiction in matters of contract and other civil matters not involving title to real estate as may be vested in such court.

Jurisdiction of Courts of Common Pleas is generally limited to civil actions in which the amount in controversy does not exceed \$1,000. These Courts are presided over by the county judge and appeal may be taken to the circuit court, where trials are de novo. The courts exist in the following counties:

Ashley, Chicot, Crittenden, Cross, Desha, Garland, Lee, Lonoke, Madison, Mississippi, Nevada, and Prairie.

#### TABLE OF CASES FILED IN COURTS OF COMMON PLEAS

COUNTY	1971	1972	1973	1974	1975	1976	1977	1978	1979	1980
Ashley	123	123	99	162	206	39	77	103	87	52
Chicot	0	0	0	0 -	0	0 -	NR	NR	0	0
Crittenden	2	0	1	1	0	0	. 0	0	. 0	0
Cross	22	0	0	0	0 ,	0	1	0	41	0
Desha	4	.4	6	15	- 5	5	. 1	3	4	0
Garland	40	40	44	78	58	74	64	44	196	. 4
Lee	0	0	0	0	0	0	NŖ	59	65	126
Lonoke	28	48	49	49	78	96	107	145	84	1.63
Madison	0	0	38	49	0	0	0	.0	. 0	0
Mississippi	21	30	8	11	17	26	0	23	31	42
Nevada	1	. 3	3	. 2	0	1	0	0	0	. 0
Prairie	0	0	0	0	0	0	. 0	0	0	0
TOTALS	241	248	248	367	364	241	250	377	508	387

NR-No Report

The only counties that had any court activity for 1980 were: Ashley, Garland, Lee, Lonoke, and Mississippi.

### **MUNICIPAL COURTS**

Municipal Courts constitute the principal courts of limited jurisdiction. The courts are authorized in cities of 2,400 persons or more and a city of less than 2,400 may establish a Municipal Court if it is the county seat or is located in a county that did not have an established Municipal Court prior to March 7, 1973. The court's subject matter jurisdiction is basically the same as that of Justices of the Peace. Territorially, the court has countrywide jurisdiction except in those counties having two county seats.

It is the only court of limited jurisdiction in which the judge is required to be an attorney. He is required to have practiced law for six years except in cities of less than 15,000 in which any licensed, practicing attorney is eligible. He must be at least 25 years of age, of good moral character, and a resident of Arkansas for at least two years. Salaries range from \$2,400 to \$24,500 per annum and are set by the legislature. In most cases, the court budgets are financed equally by the city and the county. Judges are allowed to practice law with the exception of those in Little Rock and Pine Bluff.

These courts handle the bulk of all misdemeanors, ordinance violations, and small claims. During 1979 Municipal Courts in Arkansas handled a record 528,043 cases, assessed over twelve million in fines and over five million in costs, and collected over 16 million dollars in fines and costs.

#### THE MUNICIPAL JUDGES' COUNCIL

President	Honorable Charles Goldberger Pine Bluff
1st Vice-President	Jacksonville
2nd Vice-President	Honorable Richard Proctor Wynne
Secretary-Treasurer	Honorable John Dan Kemp Mountain View

#### THE MUNICIPAL CLERKS' ASSOCIATION

President	 	
		Siloam Springs
Vice-President	 	Barbara Collier
		Sherwood
Secretary	 	Georgia Bledsoe
		Норе
Treasurer	 •••••••	Donna McKelvey
		Prescott

#### MUNICIPAL COURTS-1981

City Arkadelphia Ashdown Ash Flat Augusta Batesville Belleville Benton Bentonville Berryville Biscoe Blytheville Booneville Brinkley Bryant Cabot Camden Charleston Clarendon Clarksville Clinton Conway Corning Crossett Danville Dardanelle DeQueen Dermott DeValls Bluff DeWitt Dumas El Dorado England Eudora Eureka Springs Fayetteville Fordyce Forrest City Fort Smith Gould Grady Greenwood Hamburg Hampton Harrisburg Harrison

Havana. Hazen Heber Springs Helena Hope Hot Springs Huntsville Jacksonville Jasper Jonesboro Lake City Lake Village

Lepanto

Yell

Prairie

Cleburne

Hempstead

Phillips

Garland

Madison

Pulaski

Newton

Craighead

Craighead

Chicot

Poinsett

County Judge Clark B.W. Sanders Little River Sharp Loyd Harper Woodruff Independence Yell Saline Benton Carroll Paul Jackson Prairie Mississippi Logan Monroe Saline Lonoke Ouachita Franklin A. Jack King Monroe Johnson Van Buren Jack Lewis Faulkner Clay Guy Brinkley Ashley Yell Yell Sevier Chicot Prairie Jim Bayne Arkansas Cecil Matthews Desha Union Lonoke Chicot Carroll Alan D. Epley Washington Dallas St. Francis Sebastian Don Langston Lincoln Lincoln Sebastian Ashley Calhoun Ronnie Phillips Poinsett Edward S. Maddox Boone Buford Gardner

Benjamin Fawcett James F. Daugherty Roy Edward Thomas William Bullock Sam Ed Gibson Stephen P. Sawyer W.B. Guthrie, Jr. Max B. Harrison Ronald Gene Killion James D. Sprott D. Derrell Davis Edgar R. Thompson Harry F. Barnes James D. Sprott John S. Patterson Ronald L. Burton W.P. "Billy" Switzer William R. Bullock William R. Bullock Henry C. Morris R. Bynum Gibson L. David Stubbs Edwin Alderson Joseph Svoboda David F. Gillison, Jr. Charles N. Williams Thomas D. Wynne, Jr. John D. Bridgforth Murray F. Armstrong Murray F. Armstrong Wayland Parker Herman L. Hamilton, Jr.

Charline Fitzpatrick Vera Combs Dorothea Trotter Donna Boardman Beverly Bryan Hazel Henderson Dixie A. Grim Shirley Lamb Peggy Vines and Sharon Wilson

Ruth Baker

Cecilia Jasay

Betty Maffei

Tammy Keck

Ellen Stewart Patricia M. Roberson Mildred Sallis Georgia Bledsoe Hazel E. Gossett Martha Bachmann Leon Sorrells Ruth Wilson Shirley Powell Pat Fleetwood Cecilia Jasav Linda Powell

Clerk

Mary Bollen Janice Fawcett Phyllis Fielder Merle Montague Dorothy Pearson Lea Ellen Witt Diane Mattison Brenda Ward Thelma Bohannan Florene Tipton Dorothy Besharse Ladonna Roberts Jackie Davis Dianne Pittman Melissa Wilson Corin Blackwood Dorena J. Smith Sandra Booker Roberta Elkins Carol Simmons Shirley Garrett Denzil Wright Dana E. Williams Lea Ellen Witt Lea Ellen Witt Marceline Robinson Linda B. Bolding Peggy Murphy Willene Miller Mary Howard Catherine Ann McVay

City Lewisville Little Rock

Little Rock

Little Rock Pulaski Lonoke Lonoke Desha McGehee Magnolia Columbia Malvern Hot Spring

County

Pulaski

Pulaski

Jackson

Pulaski

Benton

Pope

Fulton

White

Grant

Pulaski

Benton

Lincoln

Miller

Poinsett

Arkansas

Washington

Lafavette

Mammoth Spring Fulton Manila Mississippi Marianna Lee Marianna Lee

Marion County Municipal Court

Marshall Searcy Melbourne Izard Polk Mena Monticello Drew Morrilton Conway Mount Ida Montgomery Mountain Home Baxter Mountain View Stone Murfreesboro Pike Nashville Howard

Newport

N. Little Rock

N. Little Rock Pulaski

Ola Yell Osceola Mississippi Ozark Franklin Paragould Greene Paris Logan Perryville Perry Piggott Clay Pine Bluff Jefferson Plainview Yell Pocahontas Randolph Prairie Grove Washington Prescott Nevada Pulaski County Municipal Court Rector Clay Cleveland

Rison Rogers Russellville Salem Searcy Sheridan Sherwood Siloam Springs Springdale Star City Stuttgart Texarkana

Trumann

Patsy Robinson Allan Dishongh

Allan Dishongh

Judge

William R. butler

James Burnett Robert M. Smith William A. Eckert William C. Gilliam Lovd Harper Edsel Harber Dan Felton, III Dan Felton, III Michael E. Kelly

John B. Driver L. Gray Dellinger James D. Stoker Clifton Bond W.J. Cree, Jr. Hal Barnes G. Fred Engeler, Jr. John Dan Kemp, Jr. Jimmy L. Featherston Edwin J. Alford Larry Hartsfield Dean R. Morley (Traffic) Joel C. Cole (Criminal/Civil) William R. Bullock James E. Hyatt, Jr. A. Jack King Michael E. Todd Coy J. Rush, Jr. Herby Branscum Guy Brinkley Charles S. Goldberger William R. Bullock Harrell Simpson, Jr. Robert L. Whitlock A. Glenn Vasser David Hale 'Guy Brinkley Ronnie A. Phillips John Jenning Richard L. Peel Loyd Harper Charles E. Yingling, Jr. J. Larry Allen Milas Hale Kent Watson James E. Evans, Sr. Murray F. Armstrong

Clerk

June C. Alexander Gavla D. Ison and Susan D. Bush Mary Lou Douthit and Judy Yongren Pat Buell and Debbie Williams Carole Tefteller Barbara Wood Chervl L. Rabb Shelia Crain Kathy Autry

Mary Jo Caruth Hallie Smithsome Jovce Newton Jean Marshall Myrtle Lockwood Frances R. Driver Bonnie Rush Lavena Rackley Robert E. Ellis, Jr. Diane Cambiano Rae Barnes Dee Byrd Donna Sullivan Barbara Cherry Becky Hosey J. Paul Heard Betty Mathes

Deanie Dunn

Lea Ellen Witt Gloria Rapert Robbie Black Emma Jean Cole Annette Watts Shirley Eubanks Janie Brinkley Dale H. Shepard Lea Ellen Witt Elizabeth Penn Wanda Allen Donna McKelvey Linda Crow, Chief Clerk Laura Foster Judy King Jean Lance Esther Shuffield Marcia Batterton Linda Hannah Jean Duck Barbara Collier Marty Burnett Paul F. Burgess Donna Boardman Vicky Cash Mary Pankey Florene Wright

Cecil C. Matthews

Edward S, Maddox

Philip B. Purifov

William R. Bullock

W.B. Guthrie, Jr.

Earl N. Olmstead

Edward Grauman

Earl J. Mazander

W.Q. Hall

Robert Batton

Bill Webster

Bill Webster

Fred F. Fennell

Arlon Woodruff

James H. Pilkinton, Jr.

David F. Gillison, Jr.

		•	g man en	<ul> <li>Domination of the property of the property of the property of the property of the property of the property of the property of the property of the property of the property of the property of the property of the property of the property of the property of the property of the property of the property of the property of the property of the property of the property of the property of the property of the property of the property of the property of the property of the property of the property of the property of the property of the property of the property of the property of the property of the property of the property of the property of the property of the property of the property of the property of the property of the property of the property of the property of the property of the property of the property of the property of the property of the property of the property of the property of the property of the property of the property of the property of the property of the property of the property of the property of the property of the property of the property of the property of the property of the property of the property of the property of the property of the property of the property of the property of the property of the property of the property of the property of the property of the property of the property of the property of the property of the property of the property of the property of the property of the property of the property of the property of the property of the property of the property of the property of the property of the property of the property of the property of the property of the property of the property of the property of the property of the property of the property of the property of the property of the property of the property of the property of the property of the property of the property of the property of the property of the property of the property of the property of the property of the property of the property of the property of the property of the property of the property of the</li></ul>
City	County	Judge	Clerk	
Ulm Van Buren Waldron Walnut Ridge Warren West Helena West Memphis Wynne	Prairie Crawford Scott Lawrence Bradley Phillips Crittenden Cross	W.B. Guthrie, Jr. Floyd G. Rogers Dewain W. Hodge Harry L, Ponder Robert E. Garner Harvey Yates Lindsey J. Fairley Richard L. Proctor	Barbara Houvener Donna Parish Kathy Morgan Benson Hart Carolyn Lathan Julia Adkins Jean Baratti Olive Bock	
		•		
		•		

# MUNICIPAL COURTS—SMALL CLAIMS DIVISIONS 1981

City	County	Judge	Clerk
Ash Flat	Sharp	Loyd Harper	Patti Sullivan
Benton	Saline	Sam Ed Gibson	Diane Mattison
Cabot	Lonoke	Edgar R. Thompson	Rachel Schmidt
Clarksville	Johnson	John Patterson	Roberta Elkins
Clinton	Van Buren	Jack Lewis	Carol Simmons
Conway	Faulkner	Ronald L. Burton	Shirley Garrett
Eureka Springs	Caroll	Alan D. Epley	Vicki J. Kell
Fayetteville	Washington	Charles N. Williams	Tammy Keck
Hampton	Calhoun	Ronnie Phillins	Dixie A. Grim
Harrison	Boone	Buford Gardner	Peggy Vines,
			Sharon Wilson
Hope	Hempstead	James Pilkinton, Jr.	Georgia Bledsoe
Jasper	Newton	Fred Fennell, Sr.	Ruth Ann Wilson
Lonoke	Lonoke	TBE	
McGehee	Desha	Robert M. Smith	Barbara Wood
Magnolia	Columbia	William A. Eckert	Shelley Henry
Malvern	Hot Spring	William C. Gilliam	Joan Vick
Marianna	Lee	Dan Felton II	Mary Jo Caruth,
			Hallie Smithson
Morrilton	Conway	W.J. Cree, Jr.	Diane Cambiano
Mount Ida	Montgomery	Hal Barnes	Rae Barnes
Mountain Home	Baxter	G. Fred Engeler, Jr.	Dee Byrd
Mountain View	Stone	John Dan Kemp, Jr.	Mary Lou Looney
Nashville	Howard	Edwin J. Alford	Bonnie Reich
Newport	Jackson	Larry Hartsfield	J. Paul Heard
Ozark	Franklin	A. Jack King	Robbie Black
Paris	Logan	Herschel Cleveland	Vicky Dorrough
Pine Bluff	Jefferson	Charles Goldberger	Dale H. Shepard
Pocahontas	Randolph	Harrell Simpson, Jr.	Lavada Acree
Prescott	Nevada	A. Glenn Vasser	Donna McKelvey
Pulaski County		David Hale	Jane Sulcer
Rison	Cleveland	Ronnie Phillips	Judy King
Searcy	White	Charles Yingling, Jr.	Linda Hannah
Siloam Springs	Benton	Kent Watson	Marty Burnett
Star City	Lincoln	Murray Armstrong	Donna Boardman
Texarkana	Miller	Philip B. Purifoy	Mary Pankey
Van Buren	Crawford	Floyd Rogers	Donna Parrish
West Memphis	Crittenden	Lindsey J. Fairley	Jean Baratti
Wynne	Cross	Richard Proctor	Olive Bock
TRE TO RE ESTARI IS	CHED		

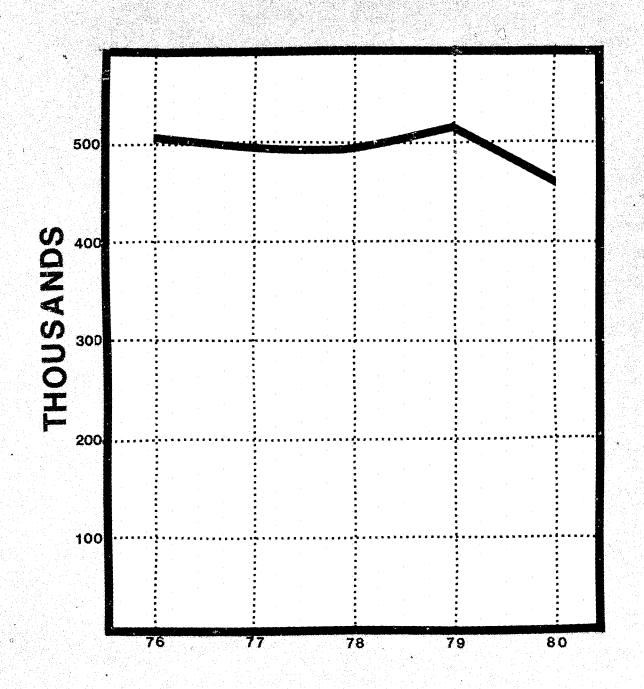
#### TBE-TO BE ESTABLISHED

The following courts did not submit a reply on the Small Claims Division Survey:

Ashdown, Batesville, Belleville, Berryville, Blytheville, Booneville, Bryant, Camden, Clarendon, Corning, Danville, Dardanelle, DeQueen, Dermott, England, Eudora, Forrest City, Gould, Grady, Greenwood, Havana, Heber Springs, Hot Springs, Huntsville, Jonesboro, Lake City, Lake Village,

Lepanto, Lewisville, Manilla, Marion County Municipal Court, Melbourne, Mena, Montocewllo, Murfreesboro, Ola, Osceola, Paragould, Perryville, Piggott, Plainview, Prairie Grove, Rector, Rogers, Russellville, Sheridan, Springdale, Waldron, Walnut Ridge, Warren, West Helena.

# MUNICIPAL COURTS 1976 -- 1980



-cases filed

#### ARKANSAS JUDICIAL DEPARTMENT MUNICIPAL COURTS—CASES FILED, FINES ASSESSED, FINES COLLECTED—1980

City/County	D.W.I.	Other Moving Traffic	Other Traffic	Criminal	Civil	Total	Total Costs Assessed	Total Fines And Costs Collected
•	D	Transc	Tranic	Ciliniai	Civil	1 Olai	Assessed	Conected
Arkadelphia/Clark Cases Fines	164 \$ 36,606	2,904 \$ 91,222	1,536 \$ 64,656	0 \$ 000	200	4,804 \$ 192,484	\$ 6,438	\$ 198,922
Ashdown/Little River	4 50,000	<b>*</b>	0.,000			Ψ 172,404	Ψ 0,436	9 170,722
Cases	59	389	546	386	19	1,399		
Fines	000	000	000	000		40,073	44,085	000
Ash Flat/Sharp						10,0.2	11,005	000
Cases	106	533	450	85.	130	1,304		
Fines	5,800	22,500	18,025	2,025		48,350	30,750	83,275
Augusta/Woodruff				,-				
Cases	96	675	321	512	10	1,614		
Fines	19,010	12,754	4,226	19,305		55,295	29,633	73,585
Bald Knob/White				•			7	1
Cases	63	334	377	256	0	1,030		
Fines	23,257	47,720	38,293	26,915		136,185	13,742	96,097
Batesville/Independence							,	
Cases	302	2.465	1,532	642	89	5,030		
Fines	61,100	40,148	24,308	50,725		176,281	76,844	253,126
Benton/Saline	•	•		- 7			, 0,0 . 1	255,120
Cases	370	2,205	1,142	1,344	175	5,236		
Fines	10,385	44,755	47,277	34,051		136,468	61,008	148,717
Bentonville/Benton							,	, , . ,
Cases	40	1,664	336	475	148	2,663		
Fines	8,760	30,612	4,404	14,400		58,176	34,593	92,771
Berryville/Chicot							,	, ,
Cases	41	845	383	0	105	1,374		
Fines	6,150	28,394	000	000		34,544	7,940	40,694
Biscoe/ Prairie								•
Cases	11	246	64	15	. 0	336		
Fines	2,664	7,605	2,430	1,173		13,872	5,614	19,486
Blytheville/ Mississippi						1		
Cases	480	3,794	1,863	2,356	75	8,568		
Fines	87,595	64,068	92,639	119,076		363,378	196,260	000
Booneville/Logan								
Cases	698	0	. 0	245	. 0	943		
Fines	18,930	000	000	22,259		41,189	000	000
Brinkley/ Monroe						1		
Cases	54	1,416	510	264	68	2,312		

ARKANSAS JUDICIAL DEPARTMENT
MUNICIPAL COURTS—CASES FILED, FINES ASSESSED, FINES COLLECTED—1980

		Other Moving	Other		· · · · · · · · · · · · · · · · · · ·		Total Costs	Total Fines And Costs
City/County	D.W.I.	Traffic	Traffic	Criminal	Civil	Total	Assessed	Collected
Fines	6,950	34,004	27,007	3,598		71,559	38,406	109,965
Bryant/Saline							55,100	102,505
Cases	42	1,094	285	197	0	1,618		
Fines	000	000	000	000		000	000	61,443
Cabot/Lonoke								
Cases	76	653	354	254	57	1,394		
Fines	21,197	25,744	10,601	17,225		74,767	6,151	68,968
Camden/Ouachita			ديدذ					•
Cases	99	806	696	573	98	2,272		
Fines	000	000	000	000		70,994	34,697	77,087
Charleston/Franklin			. 26	40	·			
Cases	13	69	36	40	5	163		
Fines	2,864	1,381	577	3,618		8,440	3,280	11,069
Clarendon/Monroe	107	460	240	£40	1.5			
Cases	107	462	349	542	15	1,475		
Fines	22,475	10,770	5,795	18,359	·	57,399	25,150	76,379
Clarksville/Johnson	100	1.207	410	(17	21	2.550		
Cases	177	1,326	418	617	21	2,559	42.124	07.007
Fines	30,509	16,796	5,315	19,903		72,523	42,124	86,896
Clinton/Van Buren	76	259	255	480	115	1,185		
Cases Fines	7,969	5,001	2,075	14,504	113	29,549	11,955	36,429
Conway/ Faulkner	7,909	3,001	2,073	14,504		29,349	11,933	30,429
Cases	329	3,722	1,269	2,683	307	8.310		
Fines	41,500	552,560	13,920	44,337	307	155,013	150,387	305,400
Corning/Clay	41,500	332,300	13,920	44,557			150,507	202,400
Cases	28	392	59	284	21	784		
Fines	3,751	1,326	736	8,740		14,553	14,265	31,818
Crossett/Ashley	. 5,751	1,520	750	0,710		. 1,000	. 1,200	5.1,0.10
Cases	89	1,103	710	1,342	766	4,010		
Fines	20,394	28,507	24,595	62,722		136,218	31,437	142,171
DeQueen/Sevier	-0,27		_,,,,,,	,			, - , - , - , - , - , - , - , - , - , -	
Cases	158	1,065	0	1,163	35	2,421		
Fines	25,750	11,561	000	28,201		65,512	53,621	122,371
Dermott/Chicot		,					•	
Cases	97	0	936	227	6	1,266		
Fines	. 000	000	000	000		56,675	11,018	67,694
DeValls Bluff/Prairie								
Cases	21	185	80	0	0	286		
Fines	4,849	4,616	2,135	000		11,600	4,956	11,261
		•						

\_

ARKANSAS JUDICIAL DEPARTMENT	
MUNICIPAL COURTS—CASES FILED, FINES ASSESSED, FINES COLLECTED—1980	

City/County	D.W.I.	Other Moving Traffic	Other Traffic	Criminal	Civil	Total	Total Costs Assessed	Total Fines And Costs Collected
DeWitt/Arkansas	<b>D.</b> W.11.	Tranic	Traine	Cilimiai	Civii	Total	Assesseu	Conected
Cases	1,400	0	. 0	300	0	1,700		
Fines	25,336	000	000	13,186	· U	38,522	000	000
Dumas Desha	23,330	000	000	13,100		30,322		000
Cases	66	733	206	98	. 0	1,103		
Fines	13,370	35,440	8,765	9,495	, <b>U</b>	670,700	000	67,070
El Dorado/ Union	13,370	33,440	6,703	9,493		070,700	000	07,070
Cases	418	3,237	1,936	2.7/2	1.000	9,355		
Fines				2,762	1,002	375,912	118,355	428,092
	109,075	57,028	18,693	191,116		3/3,912	110,333	420,092
England Lonoke	70	. 140	1.40			447		
Cases	72	149	149	77	0		0.040	20.102
Fines	18,648	9,155	6,718	7,187		41,708	8,940	30,192
Eureka Springs, Carroll						221		
Cases	31	115	62	95	28	331		
Fines	4,659	3,494	252	5,856		14,261	723	14,985
Fayetteville Washington								
Cases	806	4,276	3,384	2,708	324	11,498		
Fines	128,095	79,721	13,962	52,495		274,273	114,612	368,681
Fordyce/Dallas								
Cases	116	0	1,199	0	. 0	1,315		
Fines	2,900	000	60,383	000		63,283	000	000
Forrest City/St. Francis	•		- · ·					
Cases	435	4,961	101	3,029	307	8,833		
Fines	122,526	99,266	315	201,007	-,-,-,-,-,-,-,-,-,-,-,-,-,-,-,-,-,-,-,-,	423,114	164,698	458,545
Fort Smith Sebastian		,=						
Cases	1,070	11,820	. 0	2,704	591	16,185		
Fines	000	000	000	000		000	000	245,855
Greenwood: Sebastian	,000	000	000					,
Cases	182	1,975	633	983	175	3,948		r in the second
Fines	12,931	24,745	1,920	9,607	1/3	49,203	127,625	000
Hamburg/ Ashley	12,931	24,743	1,920	9,007		,,,_,,	,020	
Cases	70	1,544	889	514	39	3,056		
Fines		49,974			. 39	107,239	35,032	140,989
	14,391	49,974	9,622	33,252		10/,227	33,032	140,202
Hampton/Calhoun	30	200	277	107	,	830		
Cases	28	308	277	186	31	28,642	19,081	39,529
Fines	5,062	4,507	5,686	13,387		20,042	17,001	39,349
Harrisburg/Poinsett								
Cases	73	514	226	434	. 77	1,324		
Fines	3,505	6,770	1,311	7,761		19,347	13,519	32,867

ARKANSAS JUDICIAL DEPARTMENT
Other
Other

Cit/C		Monin		7 11 125 COLLECTED—1980					
City/County Harrison/Boone Cases	D.W.I.	Moving Traffic	Other Traffic	Criminal	Civil	Total	Total Costs Assessed	Total Fines	
Fines	50	1,695	434	0.10			vascased	Collected	
Hazen/Prairie	10,857	35,044	5,731	212	266	2,657			
Cases			5,751	15,155		66,787			
Fines	44	879	389	•		00,767	43,265	110,052	
Heber Springs/Cleburne	9,737	26,738	17,287	0	0	! 312		7,002	
Cases			17,207	000		53,762			
Fines	208	1,543	29			33,702	22,363	76,125	
Helena/Phillips	66,425	29,476	1,015	651	190	2,621		,	
Cases			1,015	45,403		142,319			
Fines	87	1,813	647			142,319	32,958	115,061	
Hope/ Hempstead	20,161	22,271		598	840	2000		,001	
Cases		_,_,	9,300	31,763		3,985			
Fines	286	1,612	2 202			83,495	68,713	152,209	
Hot Springs/Garland	68,327	37,347	3,323	1,193	292		,	132,209	
Cases Carland		57,547	275,523	111,318	-72	6.706			
Fines	0	11,670	3 = 0 =	•		492.515	138,808	567.054	
Huntarille	. 000	000	3,583	4,496	<b>355</b>		- 1000	567,954	
Huntsville/ Madison		000	000	000	755	20,304			
Cases	91	923				000	000	540 501	
Fines	21,338		144	298	27		000	562,506	
Jacksonville/Pulaski	-1,000	18,771	2,333	14,962	21	1,483			
Cases	310	2.055		.,,,,,,,,,,,,,,,,,,,,,,,,,,,,,,,,,,,,,,		574,040	16,906		
Fines	46,822	2,255	1,039	1,370			10,500	74,581	
Jasper/ Newton	10,022	98,320	29,801	101,560	61	5,035			
Cases	33			.01,500		276,503	91,833		
Fines	8,500	236	168	98			91,033	357,383	
Jonesboro/Craighead	0,500	3,540	1,545	5,100	15	550			
Cases	202	•		2,100		18,685	5.040		
Fines	283	4,126	1,032	2 212		,	5,969	18,632	
Lake City/Craighead	42,380	85,980	16,832	2,313	404	8,158			
Cases			- 5,552	56,320		201,512	10.10-		
Fines	179	135	35			-01,012	42,182	199,860	
Lake Village, Chicot	000	000	000	134	55	<i>5</i> 38		,	
Cases			. 000	000		13,646			
Fines	128	744	441	and the second second	'	1.7,040	6,435	8,491	
Lee County/Lee	000	000	000	965	86	2,364		-1	
Cases		000	000	000					
Fines	25	232			1	000	000	144,988	
- 11103	4,550	4,542	66	414	0	72~			
		7,274	1,024	10,761	·	737			
					ı	20,877	15,260	28,009	
								20,009	

# ARKANSAS JUDICIAL DEPARTMENT MUNICIPAL COURTS—CASES FILED, FINES ASSESSED, FINES COLLECTED—1980 Other

City/County	D.W.I.	Other Moving Traffic	Other Traffic	Criminal	Civil	Total	Total Costs Assessed	Total Fines
Lepanto/Poinsett						i Giai	Assessed	Collected
Cases	24	39	. 18	94	0	175		
Fines	4,200	470	492	1,943		7,105	4,452	12,867
Lewisville/Lafayette				,,.		7,105	1,152	12,007
Cases	137	780	39!	466	100	1,874		
Fines	13,946	10,567	7,832	25,731		58,076	50,928	90,503
Little Rock (Civil), Pulaski	,		,,,			30,070	50,720	70,505
Cases	. 0	0	0	0	6,449	6,449		
Fines	000	000	000	000	,,,,,	000	000	000
Little Rock (Crim.)/ Pulaski			4.00	000			000	000
Cases	0	0	. 0	7,270	ο	7,270		
Fines	000	000	000	80,531	**	80,531	168,981	000
Little Rock (Traffic)/Pulaski	000	. 000	000	00,551		17,2,00	100,701	000
Cases	429	28,860	45,878	0	0	75,167		
Fines	22,300	63,026	124,066	000	· ·	209,392	195,854	805,246
Lonoke Lonoke	22,500	05,020	124,000	, , , , , , , , , , , , , , , , , , , ,	}	207,372	175,054	005,240
Cases	. 77	1,006	223	84	0	1,390		
Fines	14,360	19,839	6,985	4,394	· ·	45,578	32,434	78,013
Magnolia/ Columbia	14,500	17,057	. 0,703	7,277		45,570	32,737	70,013
Cases	174	512	924	137	511	2,258		
Fines	20,547	15,283	21,209	25,041	311	82,080	7,641	89,721
Malvern/Hot Spring	20,577	12,203	21,209	23,041		02,000	7,041	09,721
Cases	252	2,969	885	852	91	5,049		
Fines	41,475	68,637	18,467	17,571	71,	146,150	34,992	217,851
Mammoth Springs Fulton	71,475	00,037	10,407	17,571		140,150	34,772	217,031
Cases	107	119	22	79		328		
Fines	9,458	2,232	255	3,906	' '	15,851	4,175	9,439
Marianna Lee	7,430	2,232	233	3,900		1.00,001	4,175	7,437
Cases	77	444	567	207	0	1,295		
Fines	19,288	14,626	19,458	21,288	u j	74,660	26,197	100,856
Marion County/ Marion	19,200	14,020	19,436	21,200		74,000	20,197	100,830
Cases	61	784	170	323	122	1,471		
Fines	9,512	13,557	1,847		133	34,661	8,299	42,960
Marshall/Searcy	7,012	10,00	1,047	9,745		100,40	0,277	42,900
Cases	27	522	60	121	,	737		
Fines	3,060	322 11,177			7	18,904	000	23,182
McGehee/ Desha	3,000	11,1//	1,244	3,423		10,704	000	23,102
Cases	0	679		155	٠,	885		
Fines	000		0		51	36,046	000	000
1 IIICS	. 000	24,627	000	11,419	. 1	20,040	000	000

ARKANSAS JUDICIAL DEPARTMENT
MUNICIPAL COURTS—CASES FILED, FINES ASSESSED, FINES COLLECTED—1980

		Other						
City/County Melbourne/Izard	D.W.I.	Moving Traffic	Other Traffic	Criminal	Civil	Total	Total Costs Assessed	Total Fines And Costs Collected
Cases Fines Mena/Polk	37 7,265	217 5,121	172 4,565	95 2,474	88	609 19,425	9,304	28,729
Cases Fines Monticello/Drew	172 29,264	861 9,835	000	356 8,952	2!	1,410 48,051	25,931	73,983
Cases Fines Morrilton/Conway	194 000	1,894 000	350 000	450 000	695	3,583 91,045	15,660	106,704
Cases Fines Mount Ida/ Montgomery	290 37,723	815 32,737	1,175 25,951	1,080 8,857	344	3,704 105,268	182,000	000
Cases Fines Mountain Home/Baxter	306 7,650	408 10,200	510 9,180	1,224 18,604	0	2,448 45,634	22,016	67,650
Cases Fines Mountain View/Stone	162 29,350	1,020 12,554	350 5,042	425 8,484	124	2,081 55,430	39,039	87,372
Cases Fines Murfreesboro/Pike	70 8,162	184 3,037	154 1,484	362 17,455	25	795 30,138	10,570	37,961
Cases Fines NashvilleHoward	98 000	441 000	242 000	439 000	7	1,227 50,724	33,819	86,036
Cases Fines Newport/Jackson	23 6,175	170 3,160	272 5,295	126 6,130	60	651 20,760	8,100	24,172
Cases Fines N.L.R. (Civ/Crim)/ Pulaski	282 50,925	1,961 35,273	1,808 13,147	937 44,059	20	5,008 143,404	102,594	547,679
Cases Fines N.L.R. (Traffic)/ Pulaski	000	000	0 000	5,048 121,309	1,866	6,914 121,309	26,817	157,627
Cases Fines Osceola/ Mississippi	383 000	3,407 000	733 000	000	0	4,523 196,884	96,545	289,152
Cases Fines	268 48,551	1,693 24,718	389 10,737	1,201 60,481	51	3,602 144,487	115,987	231,072

# ARKANSAS JUDICIAL DEPARTMENT MUNICIPAL COURTS—CASES FILED, FINES ASSESSED, FINES COLLECTED—1980

City/County	D.W.I.	Other Moving Traffic	Other Traffic	Criminal	Civil	Total	Total Costs Assessed	Total Fines And Costs Collected
Ozark/Franklin	2	Transc	Tanic	Ciminai	CIVII	Total	Assessed	Conected
Cases	127	862	226	642	251	2,108		
Fines	25,447	15,009	3,751	25,598	20.	69,805	35,044	69,200
Paragould/ Greene	25,741	15,007	3,731	23,370		07,003	33,044	09,200
Cases	294	1,558	1,328	1,521	437	5,138		
Fines	78,450	17,798	28,477	58,663	-137	183,388	72,417	189,477
	70,430	17,770	20,777	50,005		103,366	, 72,417	109,477
Paris/Logan Cases	204	660	683	592	6	2,145		
	8,099	7,076	4,090	16,157	. 0		15 (20	40.201
Fines Perryville/Perry	0,099	7,070	4,090	10,137		35,422	15,620	49,381
	359	, ,		379	25	773		
Cases Fines		. 0	0		35		000	000
	000	000	000	000		24,578	000	000
Piggott/Clay	10	156	0.6		•	206		• .
Cases	18	156	26	104	2	306		
Fines	3,353	2,289	308	2,270		8,220	4,407	14,016
Pine Bluff/Jefferson	200	<b>=</b> 0.44		,				
Cases	332	7,941	2,915	2,729	1,000	14,917		
Fines	44,612	151,251	42,759	81,182		319,804	132,010	449,924
Pocahontas/Randolph								
Cases	125	1,710	149	426	14	2,424		
Fines	31,250	25,222	2,197	97,227		155,896	52,552	139,006
Prairie Grove/Washington								
Cases	53	299	102	. 88	8	550		
Fines	10,680	6,776	2,087	2,237		21,780	7,010	23,159
Prescott/Nevada								
Cases	121	2,060	633	595	464	3,873		
Fines	26,550	27 260	7,489	33,247		94,546	57,589	131,219
Pulaski County/Pulaski								
Cases	25	8,043	3,072	6,497	1,345	18,982		
Fines	5,625	304,854	127,366	658,999		1,096,844	267,742	611,026
Rector/Clay						,		
Cases	37	344	40	113	0	534		
Fines	8,708	5,395	470	5,375	-	19,948	8,058	21,486
Rison/Cleveland				0,0.0		12,7		
Cases	68	1,027	568	38	47	1,748		
Fines	14,955	11,290	19,334	1,780		47,359	46,393	69,413
	. 1,200	, , -, -, -, -, -, -, -, -, -, -, -, -, -	17,551	1,700			,.,.	5,1,15
Rogers/Benton	5,969	0	0	954	522	7 445		
Cases Fines	000	000	000	000	JZZ	7,445 131,907	74,690	206,598
rines	000	000	000	UUU		131,507	74,090	200,398

ARKANSAS JUDICIAL DEPARTMENT
MUNICIPAL COURTS—CASES FILED, FINES ASSESSED, FINES COLLECTED—1980

	MONTON AL COURTS—CASES FILED, FINES ASSESSED, FINES COLLECTED—1980								
City/County	D.W.I.	Other Moving Traffic	Other Traffic	Criminal	Civil	Total	Total Costs Assessed	Total Fines And Costs Collected	
	20,111,121	1141110	Tante	Cilililai	Civil	TOTAL	Assessed	Conected	
Russellville/Pope			0.55	500	2.0	2.210			
Cases	157	1,220	877	593	363	3,210	26.760	04 202	
Fines	000	000	000	000		67,534	26,768	94,302	
Salem†/Fulton					{	753			
Cases	0	0	0	0	0	753	14.040	000	
Fines	000	000	000	000		31,284	14,040	000	
Searcy/White						£ 007			
Cases	204	3,482	533	1,586	92	5,897	77.516	210 600	
Fines	30,933	74,990	8,136	40,319		154,378	77,516	218,608	
Sheridan/Grant	• • • • • • • • • • • • • • • • • • • •				1	5 206			
Cases	209	3,371	1,049	674	3	5,306	15 455	252 152	
Fines	000	000	000	000	. 1	207,502	45,657	253,159	
Sherwood/Pulaski		, ,				<b>7.00</b>			
Cases	554	3,097	1,899	1,832	4	7,386	10.050	0.40.1.40	
Fines	17,810	121,723	37,057	66,572		243,162	12,058	243,162	
Siloam Springs/Benton									
Cases	182	1,549	462	332	.13	2,538			
Fines	31,543	52,153	10,418	17,129		111,243	25,249	106,697	
Springdale/Washington	1								
Cases	249	3,092	1,063	765	32	5,201			
Fines	29,794	41,859	25,381	20,674	1	117,708	52,700	170,409	
Star City/Lincoln	•								
Cases	48	1,160	345	39	107	1,699			
Fines	6,343	28,319	17,174	5,373		57,209	22,600	69,089	
Stuttgart/ Arkansas					}				
Cases	160	817	661	862	110	2,610	10.004		
Fines	19,840	000	37,122	000	•	56,962	13,974	90,777	
Texarkana/ Miller					1				
Cases	628	3,538	2,032	5,019	33	11,250			
Fines	81,735	32,043	49,549	156,922	ł	320,249	183,597	577,938	
Trumann/Poinsett					,				
Cases	85	550	588	361	112	1,696			
Fines	000	000	000	000		49,655	20,788	70,443	
Ulm/ Prairie									
Cases	6	271	5	16	0	298			
Fines	960	5,680	160	1,150		7,950	4,191	11,431	
Van Buren/Crawford									
Cases	125	565	670	2,123	381	3,864		•	
Fines	20,661	11,012	13,344	90,473	. 1	135,490	23,370	168,106	

ARKANSAS JUDICIAL DEPARTMENT
MUNICIPAL COURTS—CASES FILED, FINES ASSESSED, FINES COLLECTED—1980

		Other Moving	Other				Total Costs	Total Fines And Costs
City/County	D.W.I.	Traffic	Traffic	Criminal	Civil	Total	Assessed	Collected
Waldron/Scott								
Cases	100	827	113	274	64	1,378		
Fines	17,934	11,732	1,438	9,831		40.935	14,395	52,628
Walnut Ridge Lawrenc	e '							
Cases	240	1,747	434	775	65	3,261		
Fines	55,800	17,534	6,831	33,491		113,656	85,224	141,581
Warren/Bradley								
Cases	117	1,998	432	593	575	3,715		
Fines	19,805	35,569	14,238	23,147		92,759	31,469	121,862
West Helena Crittendo	n							
Cases	62	387	170	391	98	1,108		
Fines	13,447	7,646	2,468	14,196		37,757	14,877	57,267
West Memphis Critten	don							
Cases	681	6,438	3,301	4,467	472	15,359		
Fines	146,323	151,370	567,619	106,013		971,325	268,379	908.575
Wynne/Cross						•		
Cases	111	942	8	1,060	690	2,811		
Fines	23,290	27,597	080	54,012		104,979	43,415	106,021
Yell County/Yell								
Cases	31	414	226	323	50	1,044		
Fines	3,567	10,635	3,077	9,948		27,227	3,221	000
STATE TOTALS								
Cases	25,618	196,011	114,802	99,908	25,869	462,961		
Fines	\$2,388,785	\$2,901,627	\$2,186,708	\$3,581,609	· ·	\$12,091,230	\$5,000,986	\$15,103,015

†—Totals only submitted, case breakdown unavailable

# **CITY COURTS**

Mayors of towns and second class cities are vested with judicial powers of justices of the peace and at least in second class cities, have exclusive jurisdiction of violations of city ordinances. Formerly called "Mayors' Courts," these courts were designated "City Courts" by Act 153 of 1971.

There are no special qualifications for holding City Court other than being mayor and thus, the mayor is given broad powers to allow someone else to hold court for him, or in case of absence or incapacity, the recorder is authorized to perform the functions of

Unlike justice of the peace courts, there is no right to a jury trial. Judges of City Courts are compensated from the general fund of the city for the trial of criminal cases, but remuneration may not be based upon convictions.

## POLICE COURTS

Police Courts were first created by Act No. 1 of 1875 for cities of the first class and since 1949 have been permitted for cities of the second class at the option of the city council. These courts serve a similar function and have jurisdictions similar to that of City Court, but the Police Court Judge is elected as a judge rather than as an administrative officer and ex-officio judge.

Police Court Judges are not, however, required to

have any particular qualifications for the office. As in the case of City Courts, jury trial is prohibited in prosecutions for violations of city ordinances. Police Courts are automatically abolished by the creation of a Municipal Court. Presently, there are only three such courts existing in the state, and those are the Police Courts in Atkins, Barling and Beebe. Their reports are included in City Court statistics.

# JUSTICE OF THE PEACE COURTS

The Justices of the Peace are both judicial and. through their function on the County Court. legislative officers. Their jurisdiction as judicial officers is, basically, to hear misdemeanor cases and civil cases when the amount in controversy does not exceed three hundred dollars.

Justices of the Peace have in the past been elected by popular vote on a township basis, one justice for every 200 electors but at least two for each township. Amendment 55 to the Arkansas Constitution, adopted November 5, 1974, and now in full effect, changed the number of Justices of the Peace who may serve on the Quorum Court and their manner of election. Section 2 (a) of that Amendment provides: "No county's Quorum Court shall be comprised of fewer than nine (9) Justices of the Peace, nor comprised of more than fifteen (15) Justices of the Peace. The number of Justices of the Peace that comprise a country's Quorum Court shall be determined by law. The county's Election Commission shall, after each decennial census, divide the country into convenient and single member districts so that the Quorum Court shall be based upon the inhabitants of the county with each member representing, as nearly as practicable, an equal number thereof."

Compensation of justices for their judicial functions has been on a fee basis for the last one hundred years, but this was held unconstitutional in criminal cases where the payment of the fee depended on a conviction. Legislation has been passed authorizing the County Quorum Court to provide compensation in those cases.

Presently, there are only two such courts existing in the state and those are the Justice of The Peace Courts in Carthage and DesArc. Their reports are included in City Court Statistics.

#### CITY COURTS

White

Lonoke

Baxter

Benton

Nevada

Benton

Benton

Carroll

Jackson Clark

Monroe

Izard

Union

White

Union

White

Sevier

Benton

White

Logan

Poinsett

Phillips

Desha

Union

White

Ashley

Cross

Woodruff

County City Altheimer Jefferson Austin Lonoke Bald Knob White Ouachita Bearden Bradford Bradley Buckner Calico Rock Izard Carlisle Cotter Cotton Plant Crawfordsville Decatur Des Arc Prairie Diaz Jackson Earle East Camden Emmet Enola Farmington Gentry Gillett Gosnell Gravette Greenbriar Green Forest Greenland Grubbs Gurdon Holly Grove Horseshoe Bend Hoxie Hughes Humphrey Huttig Johnson Judsonia Junction City Kensett Leachville Lincoln Lockesburg Lowell McCrory McRae Madison Magazine Marked Tree Marvell Mitchellville Mountainburg Mulberry Newark Norphlet Palestine Pangburn Parkdale Parkin

Patterson

Paul Petty Mike Millar Lafayette Lafavette Woodruff Crittenden Crittenden Ouachita Faulkner Washington Dale Evans Arkansas Mississippi Faulkner Washington Lawrence St. Francis Joe Burch Arkansas Washington Mississippi Washington Woodruff St. Francis Crawford Crawford Independence St. Francis

Judge Charles S. Goldberger Lance Hanshaw Ralph Faulkner James T. Grav Roy Kimbell John Dan Kemp Joseph V. Svoboda Rex Bayless James F. Daugherty William Howe Georgia Elrod Elmer C. Clark Richard Allen James H. King David Herbage Dale Booker Jack Roberts Georgia Elrod Russell Rogers Richard A. Reid Gary Kennan Jack Roberts Steven E. Vowell Truman E. Yancey Joe Phillip James Russell H. McClian Robert Serio Dwayne Plumlee Tom Hilburn Charles S. Goldberger Thomas A. Cain David Herdlinger Mike Beebe James E. Brantley Donald P. Raney Everett E. Harber Larry Snodgrass Harold E. Bradshaw David R. Matthews James F. Daugherty Clarence P. Shoffner Willard Whitaker Ronald G. Killion E.P. Blanton Garland Ridenour **Emily Bowens** Ray Hodnett Gary R. Cottrell J.T. Skinner James A. Sturdivant John D. Brideforth Watson Bell Timothy Tarvin James Luker

Clerk Elsie Lybrand Jean Boyd Mary Putman Mary F. Anthony C.M. Goad Billie E. Gray

Ray Von Cantrell Vickie Elder Pamela Wright Margaret Miller Julie Alpe Marty Burnett Linda Felty Jean Sullins Sylvia Layton Virginia Glass Frank Prescott Paul Tapia Martha L. Campbell Edith Hinds Sharon Beverburg Janice Gray Alberta Mason Zelda L. Holloway Janice Roberts Patricia Watkins Hollis Cook Blanche Smith Jeanie Helms Nancy C. Brown Terrell Downing Len Bartee Mary Montgomery Marie Ward Joan Miller Brenda Miller Tom Johnson Charles Stake Robert Lee Nell Hannah Donna D. Gallaher Helen Norwood Sue Tiner Lela Tidwell Alice M. Reese Mary L. McConnell Mary Lewis Ruth Yahnke Callie Portis

Nita Bennett

Sandra S. Smith Joyce Jones Everett Edwards Diane Harrell Rita Simpson Francis Garner

James F. Daugherty

City	County	Judge	Clerk
Pea Ridge	Benton	Daniel F. McConnell	Sandy Easley
Redfield	Jefferson	Fred D. Davis III	Mabel Morris
Rose Bud	White	A. Watson Bell	Marie Kahland
Russell	White	John Patterson	Florene Davis
Smackover	Union	J.H. Kinder	Cassandra Phillips
Stamps	Lafayette	Irviin Wilson	Billie Nichols
Stephens	Ouachita	V. Benton Rollins	
Sulpher Springs	Benton	Kent Watson	Elizabeth Newell
Sunset	Crittenden	Lenice Watkins	Maple R. Scott
Swifton	Jackson	Alfred N. Moon	Ruth Kilgor
Taylor	Columbia	Charles Ogle	
Thornton	Calhoun	James W. O'Dell	Hartsell Cayce
Traskwood	Saline	Ben Frank	
Tuckerman	Jackson	Steve Howard	James D. Poe
Tyronza	Poinsett	Edward J. Maxia	
Waldo	Columbia	William A. Eckert	Patricia Kimbell
Ward	Lonoke	Lance L. Hanshaw	Dana Alford
West Fork	Washington	Rick Beye	Paula Caudle
White Hall	Poinsett	W.F. Moody	
Wilmot	Ashley	Timothy Tarvin	Kitty McCain
Wilson	Mississippi	Claude E. Lynch	Otto Warhurst
Wilton	Little River	George S. Nixon, Jr.	Sally M. Wheeler
	POLI	CE COURTS—1981	
City	County	Judge	Clerk
Atkins	Pope	Dale S. Braden	Brenda Graves
Barling	Sebastian	Steve Sharum	Sheila Forgit
Beebe	White	Richard B. Berry	Lillian Culwell
	JUSTICE OF	THE PEACE COURTS—1981	
City	County	Judge	Clerk
Carthage	Dallas	George Matthews	
Des Arc	Prairie	Elmer C. Clark	Linda Felty

## ARKANSAS JUDICIAL DEPARTMENT JUSTICE OF THE PEACE, CITY AND POLICE COURTS CASES FILED, FINES ASSESSED, FINES COLLECTED—1980

	CA	SES FILED, F	INES ASSES	SSED, FINES	COLLECTED-	1980	Total	Total Fines
City/County	D.W.I.	Other Moving Traffic	Other Traffic	Criminal	✓ Civil	Total	Costs Assessed	And Costs Collected
Alma†/Crawford Cases Fines	0 \$ 000	0 \$ 000	\$ 000	\$ 000	0	\$ 000	\$ 000 \$	47,048
Altheimer/Jefferson Cases Fines	4 1,000	70 3,205	000	43 3,150	0	117 7,355	000	7,355
Arkansas City†/Desha Cases Fines	000	0 000	000	000	0	65 000	089	000
Atkins†/Pope Cases Fines	0 000	0 000	000	000	0	297 000	1,880	18,127
Austin†/Lonoke Cases Fines	0 000	000	000	0 000	0	64 000	000	2,648
Barling*/Sebastian Cases Fines	25 3,315	331 8,981	147 1,999	94 1,890	0	597 16,185	2,694	17,475
Bearden*/Ouachita Cases Fines	3 587	17 250	13 274	32 1,444	0	65 2,555	956	2,572
Beebe/White Cases Fines	112 32,585	448 15,515	131 3,856	259 16,398	0	950 68,354	7,693	40,123
Bradford/White Cases Fines	17 3,745	12 608	8 075	39 1,800	0	76 6,228	691	6,919
Bradley/Lafayette Cases Fines	39 6,949	34 1,102	9 396	93 7.166	0	175 15,613	000	17,358
Calico Rock/Izard Cases	12 1,960	137 2,957	12 230	17 780	0	178 5,927	3,058	8,972
Fines Cammack Village†/Pulasl Cases Fines		0 000	000	000	0	1,004 36,462	000	212

\_

City/County Carlisle/Lonoke	D.W.I.	Other Moving Traffic	Other Traffic	Criminal	Civil	Total	Total Costs Assessed	Total Fines And Costs Collected
Carriste/ Lolloke Cases	12							Concettu
Fines	16	229	37	65	0	347		
Cotter/ Baxter	4,233	5,379	1,990	5,527		17,129	8,076	25,205
Cases	44							25,205
Fines	8,145	69	21	159	0	293		
Cotton Plant/Woodruff	6,145	1,799	380	4,908		15,232	5,064	17,645
Cases	2	0.7						, 17,0 <del>.1</del> 3
Fines	850	27	3	25	0	57		
Crawfordsville/Crittendo	υ <b>υ</b>	688	, 185	1,460	·	3,183	1,036	4,229
Cases	5		10				.*	1,22,
Fines	975	6 168	10	22	0	43		
Decatur/Benton	913	100	150	550		1,843	042	1,999
Cases	. 11	251	4.5					
Fines	725	5,736	45	23	0	330		
Des Arc/Prairie	123	3,730	771	630		7,862	3,652	13,767
Cases	62	99			_			
Fines	13,091	1,781	60	174	0	395		
Diaz/Jackson	15,071	1,761	2,550	7,567		24,989	7,299	32,987
Cases	NR	NR	NR	ND				
Fines	NR	NR	NR NR	NR	NR	NR	NR	NR
Dierks/Howard		·	INIC	NR	NR	NR	NR	: NR
Cases	2	118	51	•				
Fines	465	3,290	3,626	0 000	0	171		
Earle/Crittendon	, ,,,,,,,,,,,,,,,,,,,,,,,,,,,,,,,,,,,,,	3,270	5,020	000	'	7,381	2,254	9,635
Cases	0	28	9	0		27		
Fines	000	742	238	000	. 0	37		
East Camden/Ouachita			250	000	'	980	240	1,221
Cases	2	17	3	5	_	27		
Fines	385	203	088	134	0	27		
Emmet/Nevada		- <b></b>	000	134		810	135	945
Cases	0 .	2	3	8	0	13		
Fines	000	051	052	608	0	711		
Enola/Faulkner			, , , , ,	000	· .	711	102	813
Cases	0	28	9	0	0	37		
Fines	000	742	238	000	· · ·	980	040	
Farmington/Washington				<b>300</b>		<b>70U</b>	240	1,221
Cases	NR	NR	NR	NR	NR	NR	ND	1. 1. 1. 1. 1. 1. 1. 1. 1. 1. 1. 1. 1. 1
Fines	NR	NR	NR	Nr	NR NR	NR NR	NR	NR
				• • • •	1417	1417	NR	NR

#### ARKANSAS JUDICIAL DEPARTMENT JUSTICE OF THE PEACE, CITY AND POLICE COURTS CASES FILED, FINES ASSESSED, FINES COLLECTED—1980

		Other Moving	Other		G: !!		Total Costs	Total Fines And Costs
City/County	D.W.I.	Traffic	Traffic	Criminal	Civil	Total	Assessed	Collected
Gentry/ Benton					1			
Cases	5	145	52	51	0	253		
Fines	640	6,027	325	931		7,923	2,346	7,047
Gillett/ Arkansas								
Cases	46	317	82	86	36	567		
Fines	5,368	9,013	806	2,781	İ	17,968	5,985	23,953
Glenwood+/Pike								
Cases	0	. 0	0	0	0	482		
Fines	000	000	000	000	į.	000	000	34,920
Gosnell/Mississippi								
Cases	6	133	42	20	0	201		
Fines	758	2,178	999	254	•	4,189	2,079	5,827
Gould Lincoln								
Cases	59	395	83	163	0	700		
Fines	11,210	16,840	4,000	18,475		50,525	12,185	50,525
Grady/ Lincoln								
Cases	25	558	121	10	0	714		
Fines	3,492	17,934	6,434	890		28,750	8,755	34,437
Gravette/Benton		•			1			•
Cases	NR	NR	NR	NR	NR	NR	NR	NR
Fines	NR	NR	NR	NR	NR	NR	NR	NR
Green Forest Carroll								
Cases	11	164	60	97	0	332		
Fines	640	2,778	443	1,213		5,074	1,908	6,982
Greenbriart/Faulkner		2,		1,-15		- 1	- ,	
Cases	0	0	0	0	0	273		
Fines	000	000	000	000		000	000	9,409
Greenland/Washington	, 000			, , , , ,	ļ			- 1 · ·
Cases	21	993	29	41	0	1,084		
Fines	6,997	19,929	225	590	· .	27,741	12,750	36,998
Grubbs/Jackson	0,77	.,,,,,				~,,	,	00,770
Cases	. 2	26	17	0	0	45		
Fines	250	873	072	000		1,195	000	1,195
Gurdon/Clark	250	073	012	000		1,175	, OOQ	1,175
Cases	47	287	214	0	0	548		
Fines	14,550	11,469	20,132	000		46,151	3,680	40,881
Holly Grovet/Monroe	17,550	11,707	20,132	000		70,131	2,000	100,001
Cases	0	0	0	0	0	155		
Fines	000	000	000	000	, ,	000	000	5,213
1 Hics	UUU	000	,000	. 000	'	000	000	3,413

City/County	D.W.I.	Other Moving	Other	Code de la Code	C' '1	Total	Total Costs Assessed	Total Fines And Costs Collected
•	D.W.I.	Traffic	Traffic	Criminal	Civil	Total	Assessed	Collected
Horseshoe Bend/Izard		120	0	0		157		
Cases	5	130	8	0	14		2.510	( 100
Fines	875	2,737	000	000		3,612	2,510	6,122
Hoxie, Lawrence	0.5					1.022		
Cases	85	746	46	155	0	1,032	16.400	74.636
Fines	29,239	25,117	1,792	11,232		67,380	16,482	74,636
Hughes/St. Francis				. = 0		200		
Cases	33	. 75	103	178	0	389	4.476	00.450
Fines	4,951	2,354	3,461	14,435		25,201	4,476	29,678
Humphrey†/Arkansas								
Cases	0	0	0	0	0	99		
Fines	000	000	000	000		2,691	000	1,036
Huttig/ Union								
Cases	3	3	40	5	0	51		
Fines	450	060	675	218		1,403	450	1,853
Johnson/Washington								
Cases	93	137	529	218	81	1,058		
Fines	3,067	805	7,554	11,164		22,590	9,575	000
Judsonia/White								
Cases	41	186	95	28	0	350		
Fines	8,636	7,496	3,397	3,661		23,190	2,812	21,250
Junction City/ Union								
Cases	1	0	10	4	0	15		
Fines	092	000	237	356		685	120	805
Kensett/White								
Cases	62	79	37	0	0	178		
Fines	15,074	3,552	1,515	000		20,141	1,926	24,016
Leachville/Mississippi								
Cases	28	63	175	0	0	206		
Fines	4,509	2,230	5,052	000		11,791	2,262	13,509
Lincoln/ Washington	,,-	,						
Cases	34	339	96	185	0	654		
Fines	7,207	4,005	1,849	12,617		25,678	6,141	33,820
Lockesburg/Sevier	,,	.,	,,,				,	,
Cases	5	9	27	. 0	0	41		
Fines	1,274	117	791	000		2,182	410	2,592
Lowell/Benton	• •••	• • •		, 000				
Cases	63	896	173	139	0	1,271		
Fines	8,134	13,383	1,595	3,473	· ·	26,585	10,085	35,729
r mes	0,137	,505	.,575	5,175		• • • • • • • • • • • • • • • • • • • •	,	

#### ARKANSAS JUDICIAL DEPARTMENT JUSTICE OF THE PEACE, CITY AND POLICE COURTS CASES FILED, FINES ASSESSED, FINES COLLECTED—1980

City/County	D.W.I.	Other Moving Traffic	Other Traffic	Criminal	Civil	Total	Total Costs Assessed	Total Fines And Costs Collected	
Madison/St. Francis			•						
Cases	33	14	20	6	0	73			
Fines	3,974	664	448	279		5,365	074	5,439	
Magazine†/Logan					Ì				
Cases	. 0	, 0	0	0	0	144			
Fines	000	000	000	000	ł	000	000	4,579	
Manila/Mississippi									
Cases	10	51	13	100	0	174			
Fines	1,350	873	485	4,410		7,118	1,706	8,015	
Marion/Crittendon									
Cases	NR	NR	NR	NR	NR	NR	NR	NR	
Fines	NR	NR	NR	NR	NR	NR	NR	NR	
Marked Tree/Poinsett					1				
Cases	37	376	110	366	3	892			
Fines	6,374	6,333	1,292	6,056		20,055	000	000	
Marvell*/Phillips									
Cases	9	97	0	99	8	213			
Fines	1,026	2,455	000	1,814		5,295	2,006	7,301	
Mayflowert/Faulkner					İ				
Cases	0	0	0	0	0	1,465			
Fines	000	000	000	000		000	000	39,069	
McCrory/Woodruff									
Cases	24	67	8	79	0	178			
Fines	3,500	2,207	1,600	4,455	. }	11,762	3,440	10,587	
McRae/White	E	113	68	13	3	202			
Cases	5		3,089	1,198	3 ]	202		10.160	
Fines	1,500	3,691	3,069	1,190	1	9,478	1,021	10,162	
Mitchellville/ Desha	0	0	0	10	0	10			
Cases Fines	000	000	100	1,372	· · · · · · · · · · · · · · · · · · ·	10	000	1 500	
	000	000	100	1,372	1	1,472	028	1,500	
Mountainburg/Crawford Cases	NR	NR	NR	NR	NR	NR	NID	NtD.	
Fines	NR	NR	NR NR	NR	NR	NR NR	NR NR	NR	
Mulberry/ Crawford	INIX	IVIX	1414	1110		NK	NK	NR	
Cases	12	185	25	33	0	255			
Fines	1,037	2,278	269	752	Ĭ	4,336	1 041	6,296	
Newark/Independence	1,057	2,210	207	1 44		4,330	1,961	0,290	
Cases	4	0	18	3	0	88			
Fines	800	000	5,619	1,168	× 1	7,587	510	0 000	
T.HIC2	600	000	5,015	1,100	ı	1,001	210	8,098	

Norphiet   Union   Cases   0	City/County	D.W.I.	Other Moving Traffic	Other Traffic	Criminal	Civil	Total	Total Costs Assessed	Total Fines And Costs Collected
Cases Fines         0         19         8         27         0         54         1         108         309           Pangburn. White         Cases         6         18         13         8         0         45         3         1         108         309         1         108         309         309         108         309         108         309         108         309         108         309         108         309         108         309         108         309         108         309         108         309         108         309         108         309         108         309         109         309         426         3,150         31,100         31,100         309         31,100         309         309         33,547         31,547         309         309         309         309         309         309         309         31,547         309         309         309         309         309         309         309         309         309         309         309         309         309         309         309         309         309         309         309         309         309         309         309         309         309		<b>D.W.I.</b>	Traine	Tiurre		<b></b>		12000000	Conceted
Fines 000 325 077 409 811 108 309  Pangburn: White Cases 6 18 13 8 0 45  Fines 1,254 675 517 703 3149 426 3,150  Parkdale/Ashley  Cases 6 6 792 22 23 10 853  Fines 1,221 779 26,650 1,046 29,696 3,850 33,547  Parkin: Cross  Cases 67 177 66 79 0 389  Fines 13,919 5,487 2,970 4,523 26,899 8,319 27,612  Patterson*: Woodruff Cases 0 0 0 0 0 0 0 50  Fines 000 000 000 000 000 000 000 000 000 0		n	10	. <b>2</b>	27	. 0	54		
Pangburn/White   Cases   6				077		· ·		108	309
Cases Fines         6         18         13         8         0         45 states         3,149         426         3,150           Parkdale/ Ashley         Cases         6         792         22         23         10         853         29,696         3,850         33,547           Parkini Cross         1,221         779         26,650         1,046         29,696         3,850         33,547           Parkini Cross         12,21         779         26,650         1,046         29,696         3,850         33,547           Parkini Cross         6         13,919         5,487         2,970         4,523         26,899         8,319         27,612           Pattersont*/ Woodruff         0         0         0         0         50         50         50         51         51         54         54         54         54         54         54         54         54         54         54         54         54         54         54         54         54         54         54         54         54         54         54         54         54         54         54         54         54         54         54         54         54         54 </td <td></td> <td>000</td> <td>343</td> <td>077</td> <td>70,7</td> <td></td> <td></td> <td></td> <td>:</td>		000	343	077	70,7				:
Fines	Cases	. 6	18	13	8	.0	45		
Parkdale / Ashley						Ü		426	3,150
Cases 6 792 22 23 10 853 Fines 1,221 779 26,650 1,046 Parkin: Cross Cases 67 177 66 79 0 29,696 3,850 33,547 Parkin: Cross Cases 67 177 66 79 0 3389 Fines 13,919 5,487 2,970 4,523 26,899 8,319 27,612 Patterson' Woodruff Cases 0 0 0 0 0 0 0 50 Fines 000 000 000 000 000 000 000 000 000 0			0.0		, , ,				•
Fines 1,221 779 26,650 1,046 29,696 3,850 33,547  Parkin: Cross Cases 67 177 66 79 0 389 Fines 13,919 5,487 2,970 4,523 26,899 8,319 27,612  Patterson! Woodruff Cases 0 0 0 0 0 0 0 50 Fines 000 000 000 000 000 000 000 000 000 0		6	792	22	23	10			
Parkin   Cross   Cases   67   177   66   79   0   389   26,899   8,319   27,612     Patterson   Woodruff   Cases   0   0   0   0   0   0   0   0   0		1,221			1,046		29,696	3,850	33,547
Fines 13,919 5,487 2,970 4,523 26,899 8,319 27,612  Patterson' Woodruff Cases 0 0 0 0 0 0 0 0 0 0 0 0 0 0 0 0 0 0									
Patterson* Woodruff Cases 0 0 0 0 0 0 0 0 0 0 0 0 0 0 0 0 0 0	Cases					0			
Cases Fines         0         0         0         0         0         50 000         50 000         000         2,842           Pea Ridge/Benton Cases         6         133 865         26 1,947         344         444         3,600         2,240         6,777           Redfield/Jefferson Cases         2 2 5 Fines         35 000         22 914         15 388         0         74 1,548         360         1,908           Rosebud/White Cases         17 5 Fines         87 3,359         4 2,441         20 110         0         128 1,548         360         1,908           Russell/White Cases         7 5 Fines         3,359         2,441         110         477         6,387         1,102         6,199           Russell/White Cases         7 5 Fines         16,384         15,619         3,309         1,916         37,228         1,480         37,208           Smackover/Union Cases         6 5 7,688         6,723         3,232         3,423         21,066         000         21,066           Sparkman/Dallas Cases         0         0         0         1         4 4 5         5 6,768         102           Stamps/Lafayette Cases         35 5 6,700         68 7         450 7         9,578 <t< td=""><td>Fines</td><td>13,919</td><td>5,487</td><td>2,970</td><td>4,523</td><td></td><td>26,899</td><td>8,319</td><td>27,612</td></t<>	Fines	13,919	5,487	2,970	4,523		26,899	8,319	27,612
Fines 000 000 000 000 000 000 000 000 000 0						•			
Pea Ridge/ Benton Cases         6         133         26         37         0         202 Stamps/ Lafsyette Cases         6         133         26         37         0         202 Stephens/ Ouachita Cases         1         3,600         2,240         6,777           Redfield/ Jefferson Cases         2         35         22         15         0         74         2         74         74         74         74         74         74         74         74         74         74         74         74         74         74         74         74         74         74         74         74         74         74         74         74         74         74         74         74         74         74         74         74         74         74         74         74         74         74         74         74         74         74         74         74         74         74         74         74         74         74         74         74         74         74         74         74         74         74         74         74         74         74         74         74         74         74         74         74         74         74         74 <td></td> <td></td> <td></td> <td></td> <td></td> <td>, 0</td> <td></td> <td>222</td> <td>2012</td>						, 0		222	2012
Cases Fines         6         133         26         37         0         202 3,600         2,240         6,777           Redfield/Jefferson Cases         2         35         22         15         0         74 1,548         360         1,908           Rosebud/White Cases         17         87         4         20         0         128 6,387         1,102         6,199           Russell/White Cases         70         437         63         13         0         583 5 Fines         16,384         15,619         3,309         1,916         37,228         1,480         37,208           Smackover/Union Cases         60         259         267         220         0         806 5 Fines         21,066         000         21,066           Sparkman/Dallas Cases         0         0         0         1         4         5         5           Fines         000         000         000         038         038         065         102           Stamps/ Lafayette Cases         35         68         14         89         0         206 19,195         1,911         20,921           Stephens/Ouachita Cases         3         32         25         13         0 <td></td> <td>000</td> <td>000</td> <td>000</td> <td>000</td> <td>·</td> <td>000</td> <td>000</td> <td>2,842</td>		000	000	000	000	·	000	000	2,842
Fines 865 1,947 344 444 3,600 2,240 6,777  Redfield/Jefferson Cases 2 35 22 15 0 74 Fines 000 914 388 246 1,548 360 1,908  Rosebud/White Cases 17 87 4 20 0 128 Fines 3,359 2,441 110 477 6,387 1,102 6,199  Russell/White Cases 70 437 63 13 0 583 Fines 16,384 15,619 3,309 1,916 37,228 1,480 37,208  Smackover/Union Cases 60 259 267 220 0 806 Fines 7,688 6,723 3,232 3,423 21,066 000 21,066  Sparkman/Dallas Cases 0 0 0 0 1 4 5 5 Fines 000 000 000 038 038 038 065 102  Stamps/Lafayette Cases 35 68 14 89 0 206 Fines 6,700 2,467 450 9,578 19,195 1,911 20,921  Stephens/Ouachita Cases 3 3 32 25 13 0 73							202		
Redfield / Jefferson         Cases         2         35         22         15         0         74           Fines         000         914         388         246         1,548         360         1,908           Rosebud / White         Cases         17         87         4         20         0         128         1,102         6,199           Fines         3,359         2,441         110         477         6,387         1,102         6,199           Russell/ White         Cases         70         437         63         13         0         583         583         1,480         37,208         37,228         1,480         37,208         37,208         580         580         580         580         580         580         580         580         580         580         580         580         580         580         580         580         580         580         580         580         580         580         580         580         580         580         580         580         580         580         580         580         580         580         580         580         580         580         580         580         580						0		2.040	
Cases Fines         2 000         35 914         22 388         15 246         0 1,548         74 1,548         360         1,908           Rosebud/White Cases         17 Fines         87 3,359         4 2,441         20 110         0 477         128 6,387         1,102 6,199         6,199           Russell/White Cases         70 Cases         437 16,384         63 15,619         13 3,309         1,916         37,228         1,480         37,208           Smackover/Union Cases         60 Fines         259 7,688         267 6,723         220 3,232         0 3,423         806 21,066         000         21,066           Sparkman/Dallas Cases         0 00 00 00 00 00 00 00 00 00 00 00 00 0		865	1,947	344	444		3,000	2,240	6,///
Fines 000 914 388 246 1,548 360 1,908  Rosebud/White Cases 17 87 4 20 0 128 Fines 3,359 2,441 110 477 6,387 1,102 6,199  Russell/White Cases 70 437 63 13 0 583 Fines 16,384 15,619 3,309 1,916 37,228 1,480 37,208  Smackover/Union Cases 60 259 267 220 0 806 Fines 7,688 6,723 3,232 3,423 21,066 000 21,066  Sparkman/Dallas Cases 0 0 0 0 1 4 5 Fines 000 000 000 038 038 065 102  Stamps/Lafayette Cases 35 68 14 89 0 206 Fines 6,700 2,467 450 9,578 19,195 1,911 20,921  Stephens/Ouachita Cases 3 3 32 25 13 0 73		2					74		
Rosebud/White   Cases   17						, 0		260	1 000
Cases 17 87 4 20 0 128 Fines 3,359 2,441 110 477 6,387 1,102 6,199  Russell/White Cases 70 437 63 13 0 583 Fines 16,384 15,619 3,309 1,916 37,228 1,480 37,208  Smackover/Union Cases 60 259 267 220 0 806 Fines 7,688 6,723 3,232 3,423 21,066 000 21,066  Sparkman/Dallas Cases 0 0 0 0 1 4 5 5 Fines 000 000 000 038 038 038 065 102  Stamps/Lafayette Cases 35 68 14 89 0 206 Fines 6,700 2,467 450 9,578 19,195 1,911 20,921  Stephens/Ouachita Cases 3 3 32 25 13 0 73		000	914	388	246		1,546	ייסט	1,500
Fines 3,359 2,441 110 477 6,387 1,102 6,199  Russell/ White Cases 70 437 63 13 0 583 7,228 1,480 37,208  Fines 16,384 15,619 3,309 1,916 37,228 1,480 37,208  Smackover/ Union Cases 60 259 267 220 0 806 7,688 6,723 3,232 3,423 21,066 000 21,066  Sparkman/ Dallas Cases 0 0 0 0 1 4 5 5 6 6 6 6 6 6 6 6 6 6 6 6 6 6 6 6 6			0.7		00		128		
Russell/White Cases 70 437 63 13 0 583 Fines 16,384 15,619 3,309 1,916 37,228 1,480 37,208  Smackover/Union Cases 60 259 267 220 0 806 Fines 7,688 6,723 3,232 3,423 21,066 000 21,066  Sparkman/Dallas Cases 0 0 0 0 1 4 5 Fines 000 000 000 038 038 065 102  Stamps/Lafayette Cases 35 68 14 89 0 206 Fines 6,700 2,467 450 9,578 19,195 1,911 20,921  Stephens/Ouachita Cases 3 3 32 25 13 0 73						U		1 102	6 100
Cases Fines         70         437         63         13         0         583 37,228         1,480         37,208           Smackover/ Union Cases         60         259         267         220         0         806 21,066         000         21,066           Fines         7,688         6,723         3,232         3,423         21,066         000         21,066           Sparkman/ Dallas Cases         0         0         0         1         4         5         6         102           Stamps/ Lafayette Cases         35         68         14         89         0         206 206 206 206 209         19,195         1,911         20,921           Stephens/ Ouachita Cases         3         32         25         13         0         73		3,339	2,441	110	477	'	0,567	1,102	0,177
Fines 16,384 15,619 3,309 1,916 37,228 1,480 37,208  Smackover/Union Cases 60 259 267 220 0 806 Fines 7,688 6,723 3,232 3,423 21,066 000 21,066  Sparkman/Dallas Cases 0 0 0 0 1 4 5 Fines 000 000 000 038 038 065 102  Stamps/Lafayette Cases 35 68 14 89 0 206 Fines 6,700 2,467 450 9,578 19,195 1,911 20,921  Stephens/Ouachita Cases 3 3 32 25 13 0 73		70	427	62	12	0	583		
Smackover/Union       Cases       60       259       267       220       0       806         Fines       7,688       6,723       3,232       3,423       21,066       000       21,066         Sparkman/Dallas       Cases       0       0       0       1       4       5       5       65       102         Fines       000       000       000       038       038       065       102         Stamps/Lafayette       Cases       35       68       14       89       0       206       19,195       1,911       20,921         Stephens/Ouachita       Cases       3       3       32       25       13       0       73						. 0		1 480	37 208
Cases         60         259         267         220         0         806           Fines         7,688         6,723         3,232         3,423         21,066         000         21,066           Sparkman/Dallas         Cases         0         0         0         1         4         5         102         5         102         102         102         102         102         102         102         102         102         102         102         102         102         102         102         102         102         102         102         102         102         102         102         102         102         102         102         102         102         102         102         102         102         102         102         102         102         102         102         102         102         102         102         102         102         102         102         102         102         102         102         102         102         102         102         102         102         102         102         102         102         102         102         102         102         102         102         102         102		10,304	15,019	3,309	1,910		0,,220	.,,,,,	21,200
Fines 7,688 6,723 3,232 3,423 21,066 000 21,066  Sparkman/Dallas Cases 0 0 0 0 1 4 5 Fines 000 000 000 038 038 065 102  Stamps/Lafayette Cases 35 68 14 89 0 206 Fines 6,700 2,467 450 9,578 19,195 1,911 20,921  Stephens/Ouachita Cases 3 3 32 25 13 0 73		60	250	267	220	0	806		
Sparkman/ Dallas         Cases         0         0         0         1         4         5           Fines         000         000         000         038         038         065         102           Stamps/ Lafayette         Cases         35         68         14         89         0         206         5         19,195         1,911         20,921         20,921         20,921         3         3         32         25         13         0         73         73         73         73         73         73         73         73         73         73         73         73         73         73         73         73         73         73         73         73         73         73         73         73         73         73         73         73         73         73         73         73         73         73         73         73         73         73         73         73         73         73         74         74         74         74         74         74         74         74         74         74         74         74         74         74         74         74         74         74         74								000	21.066
Cases       0       0       0       1       4       5         Fines       000       000       000       038       038       065       102         Stamps/ Lafayette       35       68       14       89       0       206       206       19,195       19,195       1,911       20,921         Stephens/ Ouachita       Cases       3       32       25       13       0       73		7,000	0,725	3,232	5,125				,,
Fines 000 000 000 038 038 065 102  Stamps/ Lafayette Cases 35 68 14 89 0 206 Fines 6,700 2,467 450 9,578 19,195 1,911 20,921  Stephens/ Ouachita Cases 3 3 32 25 13 0 73		. 0	0	0	1	4	5		
Stamps/ Lafayette       206         Cases       35       68       14       89       0       206         Fines       6,700       2,467       450       9,578       19,195       1,911       20,921         Stephens/ Ouachita       Cases       3       32       25       13       0       73					038		038	065	102
Cases 35 68 14 89 0 206 Fines 6,700 2,467 450 9,578 19,195 1,911 20,921 Stephens/Ouachita Cases 3 3 32 25 13 0 73			000				4		
Fines 6,700 2,467 450 9,578 19,195 1,911 20,921 Stephens/Ouachita Cases 3 32 25 13 0 73		35	68	14	89	0			
Stephens/ Ouachita         Cases         3         32         25         13         0         73							19,195	1,911	20,921
Cases 3 32 25 13 0 73			,		<b>3</b>	:			
		. 3	32	25	13	0			
							3,948	328	4,277

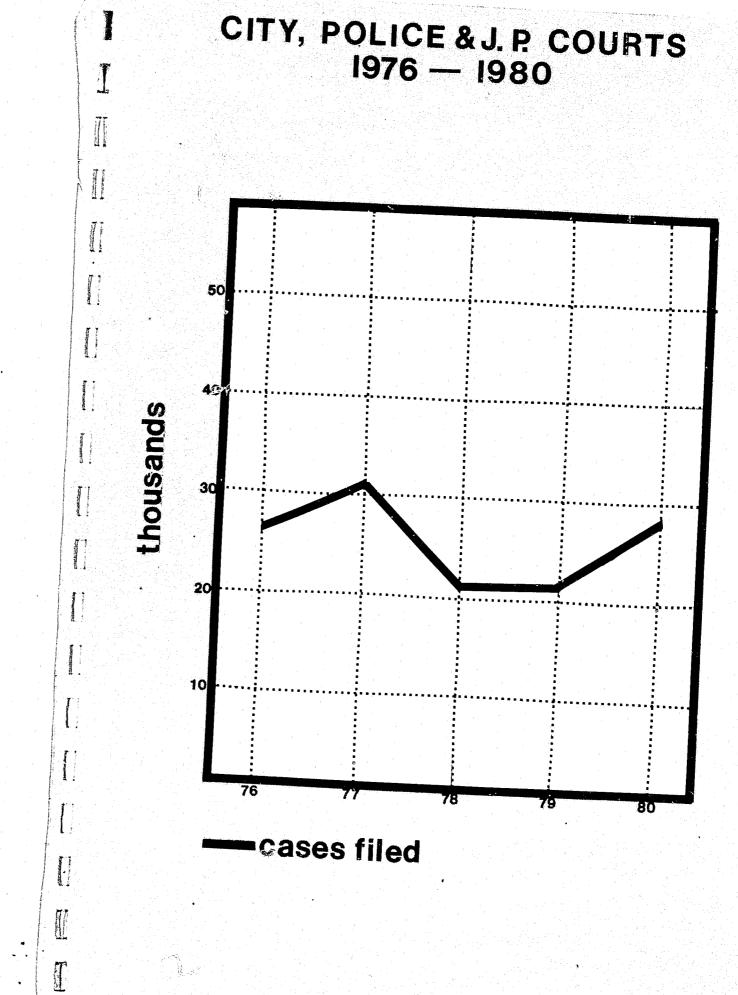
17

1

City/County Sunset/Crittendon	D.W.I.	Other Moving Traffic	Other Traffic	Criminal	Civil	Total	Total Costs Assessed	Total Fines And Costs Collected
Cases	0	18	16					
Fines	000	603	102	37	0	71		
Swifton/Jackson		005	102	1,211		1,916	112	2,028
Cases	NR	NR	NR	ND				-,
Fines	NR	NR	NR NR	NR	. N.D.	NR	NR	NR
Taylor/Columbia		1410	INIX	NR	NR	NR	NR	NR
Cases	0	18	0					
Fines	000	000	0	0	0	18		
Thornton/Calhoun	000	000	000	000		771	063	833
Cases	NR	ND	ND	2.22				055
Fines	NR NR	NR	NR	NR	NR	NR	NR	NR
Tuckerman/Jackson	IVIX	NR	NR	NR	NR	NR	NR	NR
Cases	17	74					• • • • • • • • • • • • • • • • • • • •	MIX
Fines	1,828	74	45	135	0	271		
Tyronza/Poinsett	1,020	2,322	488	1,683		6,321	1,010	4,892
Cases	21	470					1,010	4,092
Fines	31	678	182	, 0.	0	891		
Ward/Lonoke	6,362	18,591	4,021	000		28,974	2,625	20.224
Cases							2,023	29,334
Fines	0	120	18	8	0	146		
West Fork/Washington	000	3,497	495	250		4,242	920	5.660
Cases Cases						, 1,4 14	920	5,662
Fines	49	202	47	6	0	304		
White Diver Trees 1: (D	10,379	6,158	2,264	110		18,911	5,623	10.554
White River Township/Pra Cases	irie					10,711	3,023	19,756
Fines	16	139	50	28	o l	233		
	3,575	3,685	2,716	2,070		12,046	5 202	
Whitehall/Poinsett				-,070		12,040	5,393	17,439
Cases	NR	NR	NR	NR	NR	NR .		
Fines	NR	NR	NR	NR	NR NR		NR	NR
Wilmot/ Ashley				IVIX	INK	NR	NR	NR
Cases	4	0	414	34	,	450	, '	
Fines	1,020	000	9,368		0	452		
Wilson†/Mississippi	•		7,500	2,568	,	12,956	5,875	18,831
Cases	0	0	0	•		·		
Fines	000	000	000	0	0	15		
		000	000	000		000	000	261

City/County	D.W.I.	Other Moving Traffic	Other Traffic	Criminal	Civil	Total	Total Costs Assessed	Total Fines And Costs Collected
Wilton/Little Rock Cases Fines	22 4,532	414 14,936	377 13,329	0 000	0	813 32,797	2,720	28,361
STATE TOTALS Cases Fines	1,576 \$305,671	12,227 \$309,197	4,554 \$163,055	3,940 \$189,544	159	27,852 \$1,007,391	\$207,414	\$1,175,270

NR—No Report \*—6 Month Total Only †—Totals only submitted, case breakdown unavailable



## BUDGET SUMMARY

The Arkansas Court System has budgeted total revenues of \$6,832,384 in fiscal year 1981-82. In fiscal year 1979-80, the state revenue expenditures for the Judicial Branch of Government was .16% of all revenue expenditures excluding cash fund and federal expenditures.

The \$6,832,384, if appropriated in total, will cover the salaries and operating expenses for the Supreme Court, Court of Appeals, and the Judicial Department. The salaries and expense allowances of the Circuit and Chancery Judges are also included in this sum. The Judicial Retirement Fund for all judges except Limited Jurisdiction Courts is, also, included.

All other salaries of court personnel and operating expenses of the General Jurisdiction Courts are paid by the counties of each judicial district on a proportionate basis of population and caseload.

Limited Jurisdiction Court salaries and expenses are paid by the counties and cities on an equal basis.

The Fiscal Year 1981-82 state level budget projection for Arkansas courts is as follows:

Supreme Court Court of Appeals Circuit Judges and Chancellors Judicial Retirement Fund Judicial Department	\$1,198,345.00 719,836.00 3,606,688.00 790,425.00 517,090.00
	\$6,832,384,00

Chart I points out by percentages the state level budget projection for Arkansas Courts.

Chart II compares the state revenue expenditures for FY 1979-80.

# CHART I JUDICIAL DEPARTMENT FISCAL YEAR 1981-82 GENERAL REVENUE FUND BUDGET REQUEST

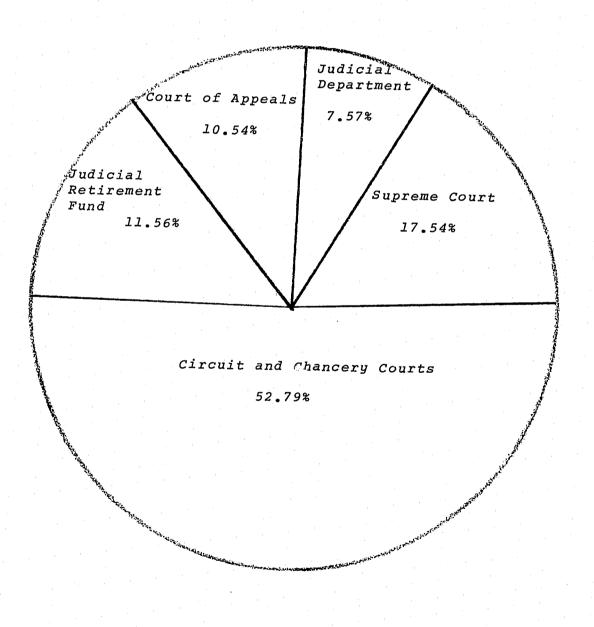
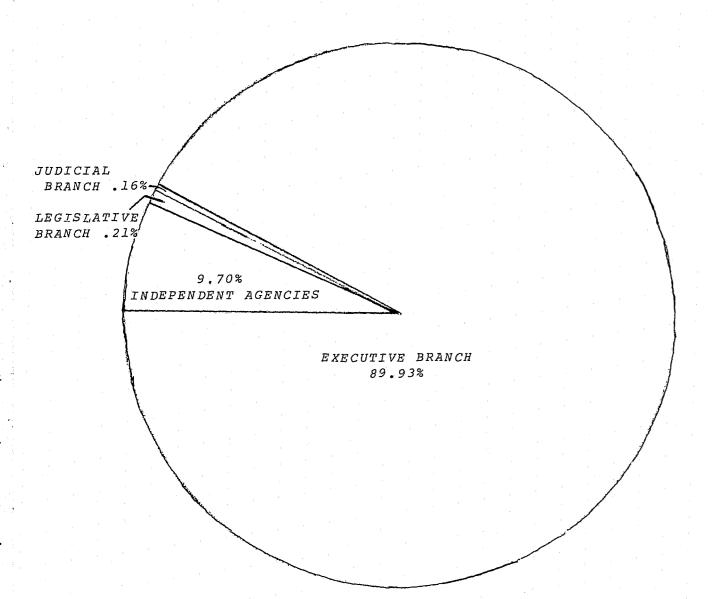


CHART II
State Revenue Expenditures
FY 1979-80
\*Excluded Cash & Federal Expenditures



SOURCE: Accounting/Federal Grants Management Systems Year End Reports 1979/80 Fiscal Year

# END