
National Criminal Justice Reference Service

# ncjrs

This microfiche was produced from documents received for inclusion in the NCJRS data base. Since NCJRS cannot exercise control over the physical condition of the documents submitted, the individual frame quality will vary. The resolution chart on this frame may be used to evaluate the document quality.



MICROCOPY RESOLUTION TEST CHART NATIONAL BUREAU OF STANDARDS-1963-A

Microfilming procedures used to create this fiche comply with the standards set forth in 41CFR 101-11.504.

Points of view or opinions stated in this document are those of the author(s) and do not represent the official position or policies of the U. S. Department of Justice.

4-12-82

National Institute of Justice United States Department of Justice Washington, D. C. 20531

# AUSTIN POLICE DEPARTMENT ANNUAL STATISTICAL REPORT 1980





#### **AUSTIN CITY COUNCIL**

Mayor Carole Keeton McClellan

Council Members
Lee Cooke
Richard Goodman
Betty Himmelblau
Ron Mullen
Jimmy Snell
John Treviño, Jr.
City Manager

Dan H. Davidson

Front Cover: City of Austin Police Headquarters, projected completion early 1982.

> Prepared by: Research and Planning Division



# City of Austin

Founded by Congress, Republic of Texas, 1839 Police Department, 700 East 7th Street, Austin, Texas 78701 Telephone 512 / 476-3541

Dan Davidson, City Manager City Manager's Office Municipal Building, Room 100 Austin, Texas 78701

Dear Mr. Davidson:

Our Annual Statistical Report for 1980 reflects a 10% increase in reported index crime. Unlike 1979, the increase was in crimes of violence. Homicide, rape, robbery, and aggravated assault climbed 15%. The largest increase in violent crimes was in robbery and aggravated assaults. The property crimes of burglary and motor vehicle theft showed a very encouraging decrease over the previous year. The largest increase in property crime was theft with 19%. Per capita crimes in Austin reached 85.4 index crimes per 1,000 population. Statewide for cities of 250,000 and over it was 95.3.

In our efforts to combat the continuing rise in index crimes, the department has added new programs that have had a significant impact. The Crime Stoppers Program has been invaluable providing assistance in solving some of the department's most complex offenses. A Tele-Serv Program allowing police officers to take reports over the telephone on certain offenses has resulted in less calls being dispatched to patrol officers thus providing more time for directed activities. The Crime Reduction Committee continues to coordinate activities directed towards crime prevention, case clearance, and crime reduction. The department cleared 23% of all index crimes reported during 1980. This was slightly less than the 24% cleared in 1979.

The improvement of police services has been actively pursued during the past year. The first phase of complete automation began April 1, 1980. A Criminal Investigations Bureau survey was started in October resulting in recommendations for managing criminal investigations that are being considered for implementation. The duties of the line Captain and Lieutenant were realigned to improve managerial functions. The City's Affirmative Action Plan was adopted and implemented.

The construction of the new Police Academy and Police Building are being completed on schedule.

I wish to extend my appreciation to you and the City Council for your continued support of the Police Department during 1980. I am looking forward to working with you in 1981.

Sincerely,

Trank Dyon

Frank Dyson Chief of Police

BALDA

JUL 8 10 81

ACQUIRT: ANS

# **Organizational Structure**

The Chief of Police is appointed by and directly responsible to the City Manager for the efficient operation and conduct of the Austin Police Department.

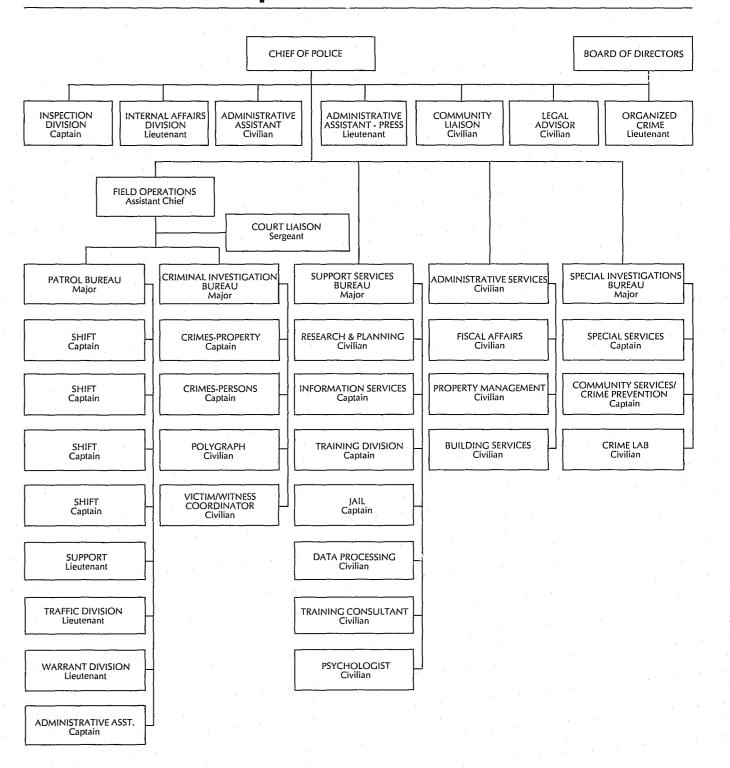
The Assistant Chief of Police is responsible for the operation and conduct of the Austin Police Department in the absence of the Chief.

After the Chief and the Assistant Chief, the line of succession in the Austin Police Department is by rank and seniority in rank beginning with Major.

The Chief has divided the Austin Police Department into five major operations:


- I. Staff Services—The Chief of Police, Assistant Chief, Bureau Commanders, Lieutenant in charge of Internal Affairs, Legal Advisor, Community Liaison, Organized Crime Unit, Press Information Office, Inspections Division, and their respective personnel comprise the Staff Services program within the Austin Police Department. This program is responsible for establishing departmental policy, directing law enforcement activities, suppressing crime, apprehending offenders, recovering property, enforcing State and Federal laws as well as ordinances of the City.
- 11. Field Operations—The Assistant Chief of Police is directly responsible for the Field Operations. Under Field Operations is the Court Liaison and two of the department's major Bureaus: the Criminal Investigation Bureau (CIB) and Patrol Bureau commanded by majors.
- III. Support Services Bureau—The Support Services Bureau under command of a major has among its responsibilities the direction of Data Processing Batch Reports and On-Line Development, Research and Planning, Counseling Services, Jail Operations, Training Division, and Information Services that includes Central Records, Communications, and Identification Division.
- IV. Administrative Services—The Administrative Services Division, under a civilian director, is responsible for the functions of Administration and Personnel, Fiscal Affairs, Property Management and Building Services.
- V. Special Investigations Bureau—The Special Investigations Bureau, under the command of a major, is responsible for the activities of Narcotics, Special Crimes, Special Missions, Criminal Intelligence, Community Relations, Crime Prevention, Crime Stoppers, and Crime Lab.

# **Austin Police Department**



# budget appropriations 1980-81

DIVISION TITLE	TOTAL BUDGET	PERCENT OF BUDGET	DIVISION TITLE	TOTAL BUDGET	PERCENT OF BUDGET
STAFF SERVICES Headquarters	\$976,113	4.22	JAIL OPERATIONS	876,298	3.79
Internal Affairs Community Liaison			PATROL BUREAU Line Operations	11,060.710	47.82
Court Liaison Organized Crime Unit Press Information			Traffic-Leaving the Scene Motorcycles K-9 Unit		
Emergency Communication	s Coord.		Warrant		
ADMINISTRATIVE SERVICES Administrative	844,447	3.65	CRIMINAL INVESTIGATIONS BUREAU	3,238,682	14.00
Fiscal Affairs Building Services			Headquarters Burglary		
Property Management			Auto Theft Forgery		
SUPPORT SERVICES Headquarters	994,997	4.30	Homicide Robbery		
Data Processing-Batch Data Processing-On-Line Research and Planning			General Assignments Detail Youth Services	:	
Counseling Services Crime Analysis			Polygraph  SPECIAL INVESTIGATIONS		
Career Criminal			BUREAU  Headquarters	2,092,446	9.05
INFORMATION SERVICES Central Records	2,386,251	10.32	Narcotics Special Crimes		
Identification Communications			Special Missions Criminal Intelligence Hdqtrs		
Tele-Serv			Criminal Intelligence Spec. F Criminal Intelligence, Adm.	Proj.	
TRAINING In-Service Training Cadet Training	659,267	2.85	Community Services Community Relations		
Recruiting			Crime Prevention Crime Laboratory		





19.0% OPERATING EXPENSES

GRAND TOTAL

81.0% Wages and Salaries 19.0% Operation and Maintenance Less External Funds

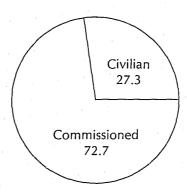
\$18,906,583 4,443,668 (221,040)

\$23,129,211

# Resources

# actual strength

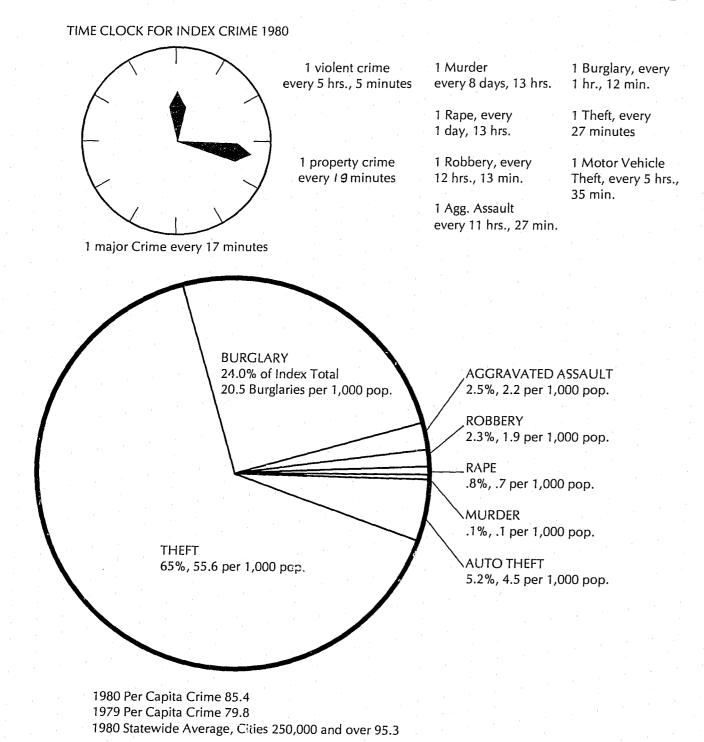
#### sworn personnel changes



Total Appl	icants		241
Backgrour	nd Investigations		238
Officers Er	nployed		24
Officers Te	erminated:		
Resigned	d ·		. 21
Retired			4
Decease	ed		_ 2

	Chief	Assistant Chief	Major	Captain	Lieutenant	Senior Sergeant	Sergeant Investigator	Police Officer	Civilian	Part-Time	TOTAL	Percent
Staff Services	1	1	-	1	3	2	5	7	11		31	4.0
Training Division				1	2	2	5	4	4		18	2.3
Support Services Administration	1		1				_					
			ŧ				2	1	23		27	3.5
Patrol Bureau			. 1	5	7	31	8	1 305	23 7		364	47.0
Patrol Bureau Criminal Investigation Bureau			. 1	2	7	9	· 8 · 68	2			364 102	47.0 13.2
Patrol Bureau Criminal Investigation Bureau Special Investigations Bureau			1 1		10 4		8		7 10 7		364 102 59	47.0 13.2 7.0
Patrol Bureau Criminal Investigation Bureau Special Investigations Bureau Jail Operations			1 1	2	10 4 5	9	8 68 8	2	7 10 7 32		364 102 59 38	47.0 13.2 7.0 4.9
Patrol Bureau Criminal Investigation Bureau Special Investigations Bureau Jail Operations Information Services			1 1	2	10 4	9	· 8 · 68	2	7 10 7 32 84		364 102 59 38 102	47.0 13.2 7.0 4.9 13.2
Patrol Bureau Criminal Investigation Bureau Special Investigations Bureau Jail Operations			1	2	10 4 5	9	8 68 8	2	7 10 7 32		364 102 59 38	47.0 13 7.0 4.9
Patrol Bureau Criminal Investigation Bureau Special Investigations Bureau Jail Operations Information Services	1	1	1 1 1	2	10 4 5	9	8 68 8	2	7 10 7 32 84		364 102 59 38 102	47. 13. 7. 4. 13.

# **Crime Clock**



# **Crimes and Arrests**

#### index crime

CATEGORY		OFFENSES			CLEAR	ANCES	
	1070	1000	Percent	19	)79	19	80
	1979	1980	Change	Total	Percent	Total	Percent
Murder	43	43	N.C.	37	86%	39	91%
			) 	-			
Rape	216	237	+ 10%	123	57%	154	65%
						ļ. ·	
Robbery	577	678	+18%	305	53%	412	61%
Aggravated Assault	659	765	+ 16%	563	85%	624	82%
					, .		
Burglary	7,766	7,216	— 7%	1,537	18%	1,309	18%
Theft	16,390	19,558	+ 19%	3,541	22%	4,116	21%
. Helt	1 3,330	. 3,330		3,3 11	12,10	,,,,,	21 %
Auto Thoff	1 596	1 560	— 1%	465	209/	409	269
Auto Theft	1,586	1,569	— 17 <sub>0</sub>	465	29%	408	26%
TOTALS	27,237	30,066	+ 10%	6,571	24%	7,062	23%

				-						AGE							-	RACE			INIC GIN	
OFFENSE	1979	1980	Percent CHANGE	SEX	17 and under	18-24	25-29	30-34	35-39	40-44	45-49	50-54	55-59	60-64	65 and over	TOTAL	White	Black	Other	His- panic	Non His- panic	CASES FILED
				Male	11	14	7.	6	1	1		1				40						
Murder	36	45	+ 25	Female		1	1			2	1		-			5	33	12		21	24	21
-				Male	14	29	19	11	3	-	1	1				78						
Rape	83	78	- 6	Female		l	]						L				34	44		15	63	23
	_	-		Male	47	89	30	13	4			2	<u> </u>			185						1 - 1
Robbery	179	204	+ 14	Female	2	8	7	1		1			<u> </u>	<u> </u>		19	98	106		43	161	104
				Male	.31	101	53	20	24	7	7	2	2	2		249						1 1
Agg. Assault	285	292	+ 2	Female	10	12	6,	6	5	ļ	4		<u> </u>			43	177	114	1	93	199	82
				Male	368	257	93	32	26	7	2	3			1	789						
Burglary	815	836	+ 3	Female	16	17	9	2	2			1	<u> </u>	1		47	579	244	2	246	590	603
				Male	881	749	312	156	72	55	34	24	20	7	5	2,315						
Theft	3,565	3,298	- 7	Female	403	319	111	58	40	19	20	9	4		<u> </u>	983	2,256	1,020	22	730	2,568	1,519
Motor Vehicle				Male	127	93	27	23	7	1						278				· _	1	
Theft	291	302	+ 4	Female	17	3	3	. 1			<u> </u>		, .	1		24	223	79		71	231	198
Other				Male	106	301	130	79	30	19	6	14	4	4	1	694						
Assaults	700	814	+ 16	Female	34	37	17	14	6	4	1	3	1	1	2	120	603	209	2	218	596	139
				Male	10	4	4	2					1		1	22						
Arson	9	24	+ 166	Female		1	1						<u></u>			2	19	5		6	18	11
				Male	1,595	1,637	675	342	167	90	50	46	27	13	8	4,650			-			4 700
TOTAL	5,963	5,893	- 1	Female	482	398	155	82	53	26	26	13	5	1	2	1,243	4,022	1,844	27	1,443	4,450	2,700

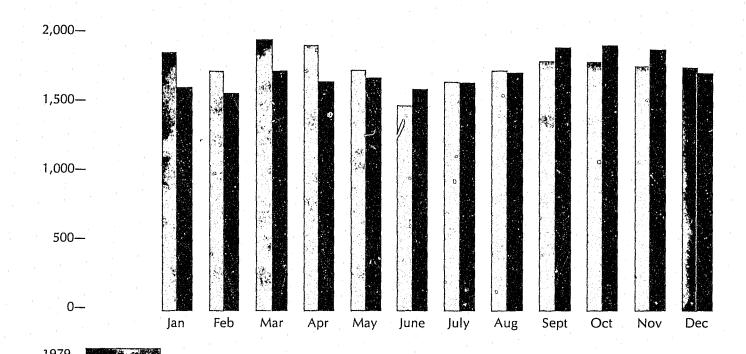
# part II arrests — 1980

					"		-	AGE		-						RACE			INIC IGIN	
OFFENSE	Total 1980	SEX	17 and under	18-24	25-29	30-34	35-39	40-44	45-49	50-54	55-59		65 and over	TOTAL	White	Black	Other	His- panic	Non His- panic	CASES
		Male	19	52	18	24	6	2	2	2				125						
Forgery	188	Female	12	27	12	10	2							63	118	69	1	28	160	73
		Male			2	1	1	1						5						
Fraud	6	Female					- 1							1	3	3			6	1
		Male						(				1								1
Embezzlement	0	Female																		
Stolen Property: Buying,		Male	1						T					1						
Receiving, Possession	. 1_	Female													1				1	
		Male	114	127	47	_29	20	7_	4	3	2		1	354						
Vandalism	400	Female	10	14	8	9	2	2			T -	1		46	328	71	1	101	299	163

Weapons: Carrying,	Male	41	136	74	54	28	13	12	5	7	4	1	375						
Possession, etc. 413	Female	3	11	9	6	2	5		- 1		1		38	135	98		102	311	104
Prostitution and	Male	1	10	3									14						
Commercial Vice 72	Female		_37_	15	5		_ 1_						58	32	35	5	5	67	40
	Male	15	21	17	10	7	7	5	1	1	1		85						
Sexual Offenses (Except Rape) 89	Female	1	. 1	1				L	11_			·	4	70	19		22	67	19
	Male	113	405	201	125	37	11	5	3_	2		1	903						
Drug Abuse Violations—(Total) 1,089	Female	17_	101	_38	24	- 3	2_		1_				186	938	150	1	159	930	400
	Male	95	219	83	44	9	11	2	2	1			456						
Marijuana 511	Female	11	33	8	2	1				L	L		55	429	81	1	106	405	
	Male	3	19	20	14	6	3						65			-			
Opium, Cocaine, Derivatives 81	Female	2	88	4	2								16	78	2		7	74	
Syn. Narc. (Mfg. Narc.,	Male	14	160	90	62	21	. 7	. 3	1	1_		11	360						
e.g. Dimerol) 455	Female	3.	53	21	14	1	2		1				95	402	53		45	410	
Other (Dangerous—Non-	Male	1	7	8	5	1							22						
Narc.,e.g., Benzedrine) 42	Female	1	7	5	6	1							20	29	-13		1	41	
	Male	5	8	6	2	1	1	3	2	1_	1	3	33						
Gambling—Total 33	Female													1	32			-33	_ 4
Booking (Horse &	Male																		
Sport Bk.)	Female																		
	Male							1											
Numbers & Lottery	Female																		
	Male	5	8	6	2	1	1	3	.2	1	1	3	33						
All Other Gambling 33	Female													1	32			_ 33	
Offenses Against	Male	1	7	3			1						12						
Family & Children 13	Female					1							1	10	3	- ]	6	7.	2
	Male	34	475	305	160	100	72	67	55	28	19	12	1,327		_				
Driving Under the Influence 1,514	Female	4	81	40	27	11	7	4	6	- 6	. 1		187	1,402	109	3	417	1,097	1,590
	Male	62	10	-	1.								73						
Liquor Laws 86	Female	. 12	1										13	79	7		17	69	59
	Male	210	1,226	878	487	383	278	311	302	193	103	95	4,466			-		-	
Public Intoxication 4,896	Female	24	158	. 93	56	28	21	25	9	10	1	4	430	4,323	570	3	1,656	3,240	
	Male	73	204	72	46	17	14	7	- 11	- 6	. 3	_ 2	455						
Disorderly Conduct 573	Female	27	37	19	14	9	4	5	2		1		118	444	129		151	422	
All Other Offenses	Male	241	681	419	220	106	37	29	11	11	3	- 10	1,768						
(Except Traffic) 2,103	Female	99	120	52	30	12	3	9	4.	4	1	1	335	1,504	593	6	402	1,701	1,281
Curfew and Loitering	Male												-						
Law Violations 4	Female	4								-			4	4			2	2	
	Male	128				-							128						
Runaways 390	Female	262										-	262	317	73	ı	118	272	
	Male	1,058	3,362	2,045	1,159	706	444	445	395	251	134	125	10,124						
TOTALS 11,870	Female	476	588	287	181	71	45	43	24	20	6	5	1,746	9,889	1,961	20	3,186	8,684	3,736

# Traffic

# total motor vehicle collisions by month (major—minor)



	1979	1980		1	Percent Change
Persons Killed	65	54			16.9%
Persons Injured	6,549	7,094			+ 8.3
Pedestrians Killed	11	9			-18.2
Pedestrians Injured	191	147		1	-23.0
Fatal Collisions	59	50			-13.6
Injury Collisions	4,686	4,902			+ 4.6
Property Damage Collisions	9,260	9,322			+ .7
Total Major Collisions	14,004	14,274			+ 1.9
Moving Violation Citations	106,965	112,392			+ 5.1
Parking Violation Citations	230,544	244,875			+ 6.2
Warning Violation Citations	39,270	37.418	1		<b>—</b> 4.7

# traffic violations arrests and citations

OFFENSE				1979			1980
Violations Contributing to Collisi	ons			( 9,175 )	1		( 8,781)
Speeding				35,063			37,219
Fail to Yield Right of Way				2,955			2,882
Wrong Way on One Way				723			890
Illegal Overtaking				951			947
Stop Sign				3,242			3,507
Traffic Signal				6,325			6,304
Following too Closely				119			88
Illegal Turns				4,410			4,930
Other Hazardous				400			349
Driving While Intoxicated (DWI)				1,859			1,553
Illegal Lights				376			334
Illegal Brakes				124			95
Other Non-Hazardous				50,209			53,109
Driving While License Suspender	d (DWLS)			197			185
Parking: Police				21,839			14,421
Parking: Parkaidettes				149,323			181,628
Parking: Other				59,382			48,826
Warnings				39,270			37,418
Others				12			0
TOTALS				376,779			394,685

# contributing circumstances to collisions

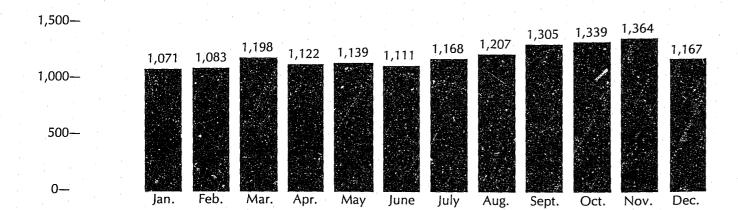
		1979		1980
Speeding	4,580	32.6%	4,267	29.3%
Right of Way to Vehicle	3,453	24.6%	3,464	23.7%
Disregard Stop Sign, Light	323	2.3%	369	2.5%
Disregard Stop and Go Signal	1,026	7.3%	1,034	7.1%
Disregard Flashing Yellow	1	.0%	1	.0%
Improper Turn Violations	584	4.2%	607	4.2%
Wrong Side not Passing	317	2.3%	298	2.1%
Wrong Way on One Way Road	46	.3%	46	.3%
Following too Closely	720	5.1%	1,230	8.4%
Overtaking and Passing	159	1.1%	193	1.3%
No Signal and Wrong Signal	36	.3%	32	.2%
Improper Start from Parked Position	310	2.2%	249	1.7%
Fail to Yield to Pedestrian	34	.2%	26	.2%
Improper Parking	44	.3%	35	.2%
Driving under Influence	909	6.5%	974	6.7%
Other Violations	1,504	10.7%	1,766	12.1%
TOTALS	14,046	100.0%	14,591	100.0%

	1	F	٠		٠			
CO	Ŧ	I	8	C	1	n	n	C
···	ı	ı	ı	J	ı	v		Э

# enforcement (except parking)

<del></del>					
Fatal Collisions	· · · · · · · · · · · · · · · · · · ·	50	DWI Arrests		1,553
Personal Injury Collisions		4,902	Other Hazardous		57,116
Property Damage Collision	ns ·	9,322	Total Hazardous		58,669
Total Major Collisions		14,274	Non-Hazardous		53,723
Total Minor Collisions		6,062	Total Warnings		37,418
Total All Collisions		20,336	Total Traffic		149,810
AGE OF DRIVERS (Male a	nd Female)		AGE OF DRIVERS (Male	e and Female)	
		%			%
15 Yrs. & under	70	.3	15 Yrs. & under	121	.2
16	280	1.1	16	563	1.0
17	650	2.6	17	1,451	2.5
18-19	2,085	8.2	18-19	5,730	10.0
20-24	6,202	24.2	20-24	17,403	30.4
25-34	7,934	31.2	25-34	19,219	33.6
35-44	2,804	11.0	35-44	6,101	10.7
45-54	1,743	6.9	45-54	3,039	5.3
55-64	1,304	5.1	55-64	1,913	3.4
65-74	747	2.8	65-74	871	1.5
75 Yrs. & Over	344	1.4	75 Yrs. & Over	303	.5
Not Stated	1,277	5.0	Not Stated	540	.9
	25,437	100%		57,254	100%
	,				
RACE AND SEX			RACE AND SEX		
White Male	11,234	44.2	White Male	29,614	51.7
White Female	6,415	25.2	White Female	14,146	24.7
Black Male	2,036	8.0	Black Male	3,754	6.6
Black Female	994	3.9	Black Female	1,808	3.2
Hispanic Male	2,382	9.4	Hispanic Male	5,253	9.2
Hispanic Female	898	3.5	Hispanic Female	1,804	3.1
Other Male	172	.7	Other Male	591	1.0
Other Female	78	.3	Other Female	124	.2
Unknown	1,228	4.8	Unknown	160	3
	25,437	100%		57,254	100%
major collisions by	month				
			 <del></del>		

2,000—



# **Departmental Activity by Census Tract**

	· · · · · · · · · · · · · · · · · · ·			<del> </del>		<del> </del>	·	
CENSUS	OFFE	NSES	CUSTODY	ARRESTS	RADIO DISPATCHED	TRAFFIC		
TRACT	Part I	Part Ii	16 & Under	17 & Over	CALLS	CITATIONS	TOTAL	PERCENT
1	268	300	11	67	1,518	1,230	3,394	1.0
2	1,148	980	26	552	5,474	4,991	13,171	3.7
3	1,474	1,204	57	535	5,910	7,188	16,368	4.6
4	953	626	32	308	3,938	2,950	8,807	2.5
5	283	227	2	73	1,660	1,165	3,410	1.0
6	1,116	1,146	26	613	6,587	9,372	18,860	5.3
7	517	629	41	392	3,073	3,604	8,256	2.3
8	2,375	1,496	201	1,232	8,683	2,794	16,781	4.7
9	1,292	1,183	175	951	7,423	3,678	14,702	4.2
10	457	444	100	269	2,829	810	4,909	1.3
11	1,576	2,809	319	2,785	9,912	6,358	23,759	6.7
12	391	341	13	113	2,245	2,350	5,453	1.5
13	2,262	2,177	190	1,310	11,879	7,925	25,743	7.3
14	640	633	34	292	3,530	2,816	7,945	2.2
15	2,034	1,592	258	1,020	8,808	6,459	20,171	5.7
16	642	628	28	226	3,476	3,779	8,779	2.5
17	2,548	2,084	347	827	10,578	8,510	24,894	7.0
18	4,731	3,766	312	1,921	19,859	13,028	43,617	12.3
19	407	416	27	164	1,959	1,565	4,538	1.3
20	851	785	98	380	4,322	2,830	9,266	2.6
21	3,139	2,395	266	1,005	13,242	6,656	26,703	7.6
22	349	227	35	73	1,319	184	2,187	1.0
23	2,927	2,116	194	1,324	11,781	6,209	24,551	6.9
24	1,702	1,757	204	500	8,414	4,105	16,682	4.7
204	6	13	0	3	323	32	377	.1
TOTALS:	34,088	29,974	2,996	16,935	158,742*	110,588	353,323	100%

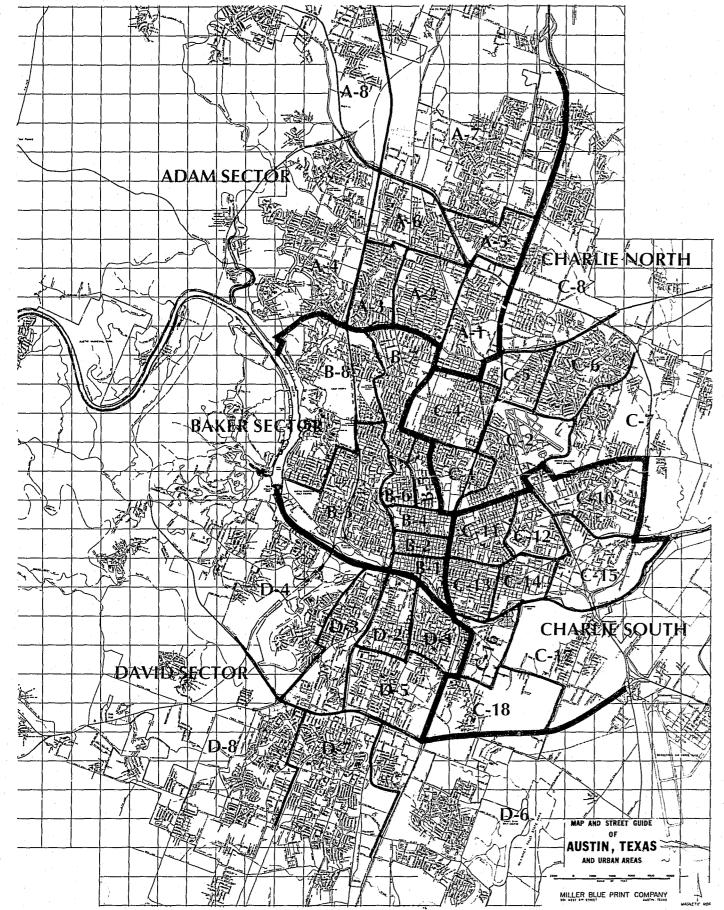
\*503 Dispatched Calls Tract Unknown

Census Tract 204 located in Williamson County; therefore, does not appear on this map.

Census Tract Map

Offenses Reported by Sector

OFFENSE	ADAM SECTOR (Northwest) App. Population: 79,200	BAKER SECTOR (Central) App. Population: 54,560	CHARLIE NORTH (Northeast) App. Population: 69,696	CHARLIE SOUTH (Southeast) App. Population: 55,264	DAVID SECTOR (Southwest) App. Population: 93,280
Index Crimes:					
Murder Rape Robbery Agg. Asslt. Burglary Theft Auto Theft	5 37 114 83 1,419 4,510 424	4 53 135 101 1,052 3,738 434	3 54 144 110 1,354 3,178 302	25 70 226 341 1,770 3,782 356	8 47 138 150 1,718 4,594 371
Total Index Crimes:	6,592	5,51 <i>7</i>	5,145	6,570	7,026
Index Crimes per 1,000 pop.:	83.2	101.1	73.8	118.9	75.3
Non-Indexed Crimes:	6,671	7,811	4,771	6,930	8,155
Non-Indexed Crimes per 1,000 pop.:	84.2	143.2	73.8	125.4	87.4
Total Offenses Reported:	13,263	13,328	9,916	13,500	15,181
Total Offenses per 1,000 pop.:	167.5	244.3	142.3	244.3	162.7



Police Sector and District Map

# Offenses Reported by District

# adam sector

DISTRICT NO.	MUR	DER RAFE	i, golfs	Start Kook	ARED BURG	JAR' THE	NO TH	Athick TOTA	LINDET	OTHINDET TO TANK	J. SILVE
1 2 3 4 5 6 7 8 TOTALS:	0 2 0 2 0 0 0 0	5 0 0 13 6 4 7 2	32 11 7 9 11 26 11 7	17 10 2 7 13 15 15 4 83	215 152 53 232 171 177 313 106 1,419	1,138 295 206 425 409 957 797 283 4,510	113 40 21 40 53 55 77 25 424	1,520 510 289 728 663 1,234 1,220 428 6,592	1,236 750 405 871 683 926 1,316 484 6,671	2,756 1,260 694 1,599 1,346 2,160 2,536 912 13,263	

#### baker sector

DISTRICT NO.	MUS	ADER PAR	k / golf	ggd kggg	ARTED BURG	JAR THE	NO THE	VEHICLE TOTA	LINDET TOTAL	OHLINDET TOTAL ON	BILE
1	2	4	45	24	125	668	103	971	1,526	2,497	
2	1	13	19	10	38	306	43	430	1,546	1,976	
3	0	5	5	9	226	561	56	862	868	1,730	
4	0	5	9	14	65	350	37	480	693	1,173	
5	0	2	4	- 5	80	344	34	469	463	932	
6	- 1	10	18	15	147	574	62	827	1,071	1,898	
7	0	9	21	20	255	661	77	1,043	1,104	2,147	
8	0	5	14	- 4	116	274	22	435	540	975	
TOTALS:	4	53	135	101	1,052	3,738	434_	5,517	7,811	13,328	

#### charlie north sector

DISTRICT NO.	huk	DER RAPE	, ROBB	EER LORE	WATED BURGS	ART THE	NO TH	VEHICLE TOTAL	LINDET	Orthode Tot of the	, INEC
1 2 4 5 6 7 8	0 0 0 0 0	3 6 12 6 9 9	26 15 27 20 17 14 25	12 12 20 8 12 26 20	145 196 254 104 211 220	353 402 594 369 491 366 603	35 60 64 25 38 33 47	574 691 971 532 778 669 930	404 655 986 545 692 636 853	978 1,346 1,957 1,077 1,470 1,305 1,783	
TOTALS:	3	54	144	110	1,354	3,178	302	5,145	4,771	9,916	

#### charlie south sector

DISTRICT NO.	MUR	JER RAP	, post	aged Rock	WATED BURGES	JAR THE	, to the	VEHICLE VEHICLE FT TOTAL	INDEX TOTAL	On HOUSE
				,						
10	2	9	16	51	206	231	30	545	688	1,233
11	5	12	57	85	299	675	46	1,179	1,008	2,187
12	2	6	16	34	238	527	34	857	904	1,761
13	7	9	59	79	283	568	61	1,066	1,431	2,497
14	0	4	5	17	95	244	22	387	508	895
15	0	7	19	17	149	226	23	441	436	877
16	3	15	22	27	241	871	87	1,266	974	2,240
17	6	7	1.7	29	153	265	35	512	684	1,196
18	0	1	15	.2	106	175	18	317	297	614
TOTALS:	25	70	226	341	1,770	3,782	356	6,570	6,930	13,500

#### david sector

		ADER RAF		BBERT KCG	AWATED SSAULT SSAULT BU	CLARE THE		AVEHICLE TOTAL	LIMDET TOTAL	Orthold Const
DISTRICT NO.	MU	PO. 6W	, <sup>¢</sup> c	Mar Acco	ST BY	ALIE LINE	40,44	xtx	101 ×	0 <sup>1</sup> /0 <sup>1</sup> /0 <sup>1</sup> /0 <sup>1</sup> /1
. 1	1	7	5	8	193	350	31	595	704	1,299
2	1.	10	21	28	169	465	62	756	1,040	1,796
3	1	4	28	20	243	. 665	59	1,020	1,091	2,111
4	1 1	1 .1 .	2	3	117	245	14	383	439	822
5	2	9	35	28	186	730	62	1,052	1,339	2,391
. 6	. 0	7	14	15	289	468	46	839	1,027	1,866
7	2	8	17	35	314	701	54	1,131	1,590	2,721
8	0	1	16	13	207	970	43	1,250	925	2,175
TOTALS:	8	47	138	150	1,718	4,594	371	7,026	8,155	15,181

# **Criminal Investigation Division**

# crimes, clearances, and property loss

	Actual Cases	Cleared	% Cleared	Property Loss
MURDER	43	39	89%	
RAPE	237	154	65%	
ROBBERY	678	412	61%	\$ 123,637
AGG. ASSAULT	766	625	82%	
RESIDENTAL BURGLARY	4,889	903	18%	\$1,437,547
NON-RESIDENTIAL BURGLARY	2,327	406	17%	\$ 750,017
FELONY THEFT	2,171	330	15%	\$1,645,299
THEFT	17,387	3,786	22%	\$ 453,581
MOTOR VEHICLE THEFT	1,569	408	26%	\$2,865,212
TOTALS	30,066	7,063	23%	\$7,275,293

#### type of property loss & value

Jewelry and Precious       1,198,055       60,173         Clothing and Furs       167,590       20,129         Locally Stolen Motor       2,955,834       2,426,800         Office Equipment       94,040       35         Television, Radios,       566,548       66,425         Firearms       75,364       519         Household Goods       371,299       51,482         Consumable Goods       40,211       4,305         Livestock       5,257       2         Miscellaneous       1,014,774       70,894			
Currency, Notes, etc.       \$1,360,722       \$ 143,023         Jewelry and Precious       1,198,055       60,173         Metals       1,198,055       60,173         Clothing and Furs       167,590       20,129         Locally Stolen Motor       2,955,834       2,426,800         Office Equipment       94,040       35         Television, Radios,       566,548       66,425         Firearms       75,364       519         Household Goods       371,299       51,482         Consumable Goods       40,211       4,305         Livestock       5,257       2         Miscellaneous       1,014,774       70,894	TYPE OF PROPERTY	VALUE OF	PROPERTY
Jewelry and Precious       1,198,055       60,173         Clothing and Furs       167,590       20,129         Locally Stolen Motor       2,955,834       2,426,800         Office Equipment       94,040       35         Television, Radios,       566,548       66,425         Firearms       75,364       519         Household Goods       371,299       51,482         Consumable Goods       40,211       4,305         Livestock       5,257       2         Miscellaneous       1,014,774       70,894		Stolen	Recovered
Metals       1,198,055       60,173         Clothing and Furs       167,590       20,129         Locally Stolen Motor       2,955,834       2,426,800         Office Equipment       94,040       35         Television, Radios,       566,548       66,425         Firearms       75,364       519         Household Goods       371,299       51,482         Consumable Goods       40,211       4,305         Livestock       5,257       2         Miscellaneous       1,014,774       70,894	Currency, Notes, etc.	\$1,360,722	\$ 143,023
Clothing and Furs       167,590       20,129         Locally Stolen Motor       2,955,834       2,426,800         Vehicles       2,955,834       2,426,800         Office Equipment       94,040       35         Television, Radios,       5566,548       66,425         Firearms       75,364       519         Household Goods       371,299       51,482         Consumable Goods       40,211       4,305         Livestock       5,257       2         Miscellaneous       1,014,774       70,894	Jewelry and Precious		
Locally Stolen Motor       Vehicles       2,955,834       2,426,800         Office Equipment       94,040       35         Television, Radios,       5566,548       66,425         Cameras, etc.       5566,548       519         Household Goods       371,299       51,482         Consumable Goods       40,211       4,305         Livestock       5,257       2         Miscellaneous       1,014,774       70,894	Metals	1,198,055	60,173
Vehicles       2,955,834       2,426,800         Office Equipment       94,040       35         Television, Radios,       5566,548       66,425         Cameras, etc.       75,364       519         Household Goods       371,299       51,482         Consumable Goods       40,211       4,305         Livestock       5,257       2         Miscellaneous       1,014,774       70,894	Clothing and Furs	167,590	20,129
Office Equipment       94,040       35         Television, Radios,       5566,548       66,425         Cameras, etc.       5566,548       66,425         Firearms       75,364       519         Household Goods       371,299       51,482         Consumable Goods       40,211       4,305         Livestock       5,257       2         Miscellaneous       1,014,774       70,894	Locally Stolen Motor		
Television, Radios,       Cameras, etc.       5566,548       66,425         Firearms       75,364       519         Household Goods       371,299       51,482         Consumable Goods       40,211       4,305         Livestock       5,257       2         Miscellaneous       1,014,774       70,894	Vehicles	2,955,834	2,426,800
Cameras, etc.       566,548       66,425         Firearms       75,364       519         Household Goods       371,299       51,482         Consumable Goods       40,211       4,305         Livestock       5,257       2         Miscellaneous       1,014,774       70,894	Office Equipment	94,040	. 35
Firearms       75,364       519         Household Goods       371,299       51,482         Consumable Goods       40,211       4,305         Livestock       5,257       2         Miscellaneous       1,014,774       70,894	Television, Radios,		
Household Goods       371,299       51,482         Consumable Goods       40,211       4,305         Livestock       5,257       2         Miscellaneous       1,014,774       70,894	Cameras, etc.	ಾ566,548	66,425
Consumable Goods         40,211         4,305           Livestock         5,257         2           Miscellaneous         1,014,774         70,894	Firearms	75,364	519
Livestock         5,257         2           Miscellaneous         1,014,774         70,894		371,299	51,482
Miscellaneous 1,014,774 70,894	Consumable Goods	40,211	4,305
· · · · · · · · · · · · · · · · · · ·		5,257	,2
TOTAL \$7,013,004 \$3,043,707	Miscellaneous	1,014,774	70,894
101AL \$7,013,094 \$2,043,707	TOTAL	\$7,813,694	\$2,843,787

# theft offenses, by type

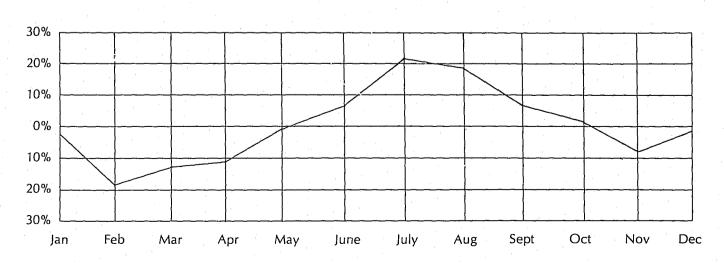
OFFENSE	Actual Cases	Clearances	% Cleared
Felony Theft	1,308	257	20%
Burglary of Vehicle	2,338	225	10
Theft from Auto	614	32	5
Theft of Auto Parts	2,420	79	3
Theft of Bicycles	2,023	174	9
All Other Thefts	10,855	3,349	31
TOTAL	19,558	4,116	21%

#### index crimes by month

MONTH	MURDER	RAPE	ROBBERY	AGGRAVATED ASSAULT	BURGLARY	THEFT	MOTOR VEHICLE THEFT	TOTAL
January	6	14	56	46	639	1,475	158	2,394
February	3	13	66	41	447	1,332	144	2,046
March	2	9	48	44	447	1,518	110	2,178
April	4	18	52	59	469	1,516	103	2,221
May	2	21	66	68	613	1,590	120	2,480
June	3	20	48	90	561	1,756	157	2,635
July	4	25	63	82	740	1,989	138	3,041
August	7	28	63	92	767	1,889	148	2,994
September	2 ·	32	55	73	682	1,663	165	2,672
October	2	19	63	55	641	1,670	134	2,584
November	6	21	57	62	51 <i>7</i>	1,533	104	2,300
December	<b>2</b> ,	17	41	53	693	1,,627	88	2,521
TOTAL	43	237	<i>67</i> 8	765	7,216	19,558	1,569	30,066

#### average index crimes per month

The average number of index crimes per month is 2,505. The percent above or below this number is recorded for each month on the graph below. As is normal, the warmer months have a higher incidence of crime.



# special services

NARCOTICS	Cases Filed	Amount Seized
Marijuana	362	748.44 pounds
Heroin	7	.18 pounds
Cocaine	78	15.56 pounds
Hashish	32	.99 pounds
Methamphetamine	268	28.99 pounds
· · · · · · · · · · · · · · · · · · ·		
VICE	Cases Filed	

# special crimes

Liquor Violations

Prostitution Gambling

Arrests: (Actually made or assisted in)		
FELONY		
Auto Theft		14
Burglary		22
Burglary of Auto		6
Criminal Instrument		1
Forgery		7
Murder		9
Possession of Controlled Substance		42
Possession of Marijuana		7
Rape		· 7
Robbery		14
Theft		. 11
Unlawfully Carrying Weapon		3
Assault		3
TOTAL FELONY ARRESTS		146
TOTAL MISDEMEANOR ARRESTS		62

## research and planning

General Orders Issued		3
General Orders Amended		44
Special Orders Issued		59
Surveys Completed:		
APD Initiated		3
National		8
Major Research Projects		10
Internships:		
Morehead Foundation		2
University of Texas/Law School		1

# organized crime

Number of Felony Arrests	290
Number of Misdemeanor Arre	sts 6
Dollar Value of Recovered Pro	perty \$1,748,244.00
Dollar Value of Seized Drugs	\$1,109,020.00
Type and Quantity of Drugs Se	ized:
MARIJUANA	3,079,5625 Pounds
COCAINE	1 Pound 1 ounce
BARBITURATES	9 Pounds 3 Oz., 16 gr.
ASSORTED PILLS	48,000
HASHISH	1 gram

#### polygraph

QUARTER		number of tests administered
1st 2nd 3rd		96 67 79
4th T	rotal .	<u>66</u> 308

Cases cleared for year: 46

Money and/or property recovered for year: \$2,825 — \$325 Cash; \$2,500 property.

#### internal affairs

TOTAL COMPLAINTS RECEIVED - 1980						377	
IAD INVESTIGATED	CON	иPL	AIN'	rs			99
SHIFT REFERRALS							278
DISPOSITIONS: Sustained Not Sustained Unfounded Exonerated Cancelled					57 32 2 7 1		
PENALTIES: Resignations Oral Reprimand Official Reprimand Disciplinary Suspension Indefinite Suspension Termination No Action					4 2 16 31 3 - (3)	resulti	ng in:

#### identification

Total Persons Fingerprinted	7,500
Total Prisoners Fingerprinted	6,756
Field Trips, Total	2,141
Total Eliminations and Identifications	655
Applicants Reprinted and Processed	24
Prisoners Reprinted and Processed	5,070
Inquiries Checked	293
Latents and/or Suspects Compared	178,700
Transcripts Prepared	9,838
Fingerprint Cards Filed	180,536
Total Index Cards on File, December 31	275,076

#### communications

Total Radio Dispatched Calls, 1980 159,245

#### leaving the scene

Total Leaving the Scene Cases		2,673
Total Cases Inactivated		1,270
Total Cases Cleared		1,367

#### crime lab

Total number of Narcotic, Drug, and Marijuana cases submitted for analysis. 1,129

Total number of preliminary analysis of Narcotic, Drug, and Marijuana cases submitted to identify compound for purposes of filing charges. 1,080

Total number of Non-Drug related cases submitted for analysis. 72

Total Breathalyzer Driving While Intoxicated cases certified by Chemist-Toxicologist. 930

Total number of Breathalyzer Operators Re-Certified in 1980.

#### warrants

Warrants on Hand January 1, 1980:		
Class C Misdemeanor	19,816	
Class A & B Misdemeanor	101	
Felony	154	
Telony	137	20,071
		20,071
Warrants Received During 1980:		
Class C Misdemeanor	40,158	
Class A & B Misdemeanor	551	
Felony	985	
		41,694
Warrants Cleared During 1980:		
Class C Misdemeanor	37,853	
Class A & B Misdemeanor	604	
Felony	1,032	
Telony	1,032	39,489
		33,403
Warrants on Hand December 31, 1980	:	
Class C Misdemeanor	22,121	
Class A & B Misdemeanor	48	
Felony	107	
		22,276
		,

#### jail

Total Persons Booked, Age 18 and over, 1980 14,152

# youth services

3,014
3,337
1,375 (46%)
1,761 (58%)
1,253 (42%)

#### central records

Collision Reports Processed	23,995
Total Collision Reports on File	49,211
Total Incident and Miscellaneous	
Incident Reports Processed	230,695
Vehicles Impounded	6,996
Collision/Offense Requests:	•
Victim	30,000 approx.
Insurance	37,500 approx.

Offense & Mi	scellaneous In	cident Reports by	Month
January	17,608	July	21,385
February	17,998	August	20,866
March	17,920	September	19,982
April	18,518	October	19,863
May	19,952	November	18,213
June	19,715	December	18,675

#### community services

#### CRIME PREVENTION & COMMUNITY RELATIONS

Police & Courts Building Tours Total Contacts	96 1,919
Speaking Engagements Total Attendance	1,850
	27,519
Total Visits to Schools, Recreation Areas Total Contacts	28,613
Crime Prevention Surveys (Business & Residential)	378
Other Contacts (Displays, Surveys, Interviews, Referrals, etc.)	27,01 <i>7</i>
Brochure Distribution	197,590
Operation Identification Participants to Date	1,000
Rider Release Files	194

#### career criminal unit

Total Career Criminals Identified	1,305
Total Cases Screened by APD	133
Total Cases Referred to D.A.'s Office	81
Total Case: Accepted by the D.A.'s Office	24
Total Cases Pending Acceptance	
by the D.A.'s Office	24
Total Convictions of Career Criminals	12
	2 years
Total Career Criminals Serving Penitentiary Time	104
*This average does not include a Life sentence.	

#### tele-serv

Total Dispatched Calls for Service	159,245
Total Tele-Serv Calls Total Percent by Tele-Serv	20,445 12.8%
Total Part I, Part II, and MI Percent Taken by Tele-Serv	9,863 6.2%
reicent raken by refe-serv	6.2%

#### court liaison

Subpoenas processed:	
Number of times all Courts subpoenaed	168
Number of times Offense Reports subpoenae	d 4,922
Number of times officers subpoenaed	9,092
Number of times Municipal Court subpoenae	ed 10,000 approx
Cancellations	1.919

#### crime stoppers

Crime Stoppers information lead to:	
Clearance of cases	25
Exceptional clearance cases	11
Arrests	93
Stolen Vehicles Recovered	25
Amount of Stolen Property Recovered	\$481,553*

<sup>\*</sup>Does not include stolen vehicles recovered

#### photo lab

Total number rolls of color film processed Total number rolls of black and white	3,475
film processed	89
Total number of color prints made	118,920
Total number of black and white prints made	14,414
Total number of color mug shots processed	11,161
Crime Scenes photographed	380

#### profile of apd officer education

Number of officers with 60 college hours or more	112
Number of Associate Degrees	17
Number of Bachelor's Degrees	117
Number of Master's Degrees	. 3
Number of Intermediate Certificates	136
Number of Advanced Certificates	272

#### canine unit

Total Building Searches			346
Total Field Searches			113
Provided Back-ups			238
Felony Arrests			71
Other Arrests			74
Unassisted Arrests			37

#### retirements

NAME	COMMISSION DATE	DATE OF HIGHEST RANK	DATE RETIRED
Bolton Gregory, Lieutenan Alvin Morgan, Sergeant Robert Scott, Lieutenant	3-26-51 10-16-48	10-3-69 8-3-60 3-28-66	6-11-80 12-17-80 3-31-80
Conrad Wisian, Sergeant	1-26-48	5-10-55	4-30-80

#### training

Cadet Training: Cadets completing 1,040 hours training	59
In-Service Training: Speciality courses offered No. of manhours of training received	7: 31,57

# crime analysis unit

Reports Issued:	
Police Activity Summaries	344
Crime Analysis Bulletins	105
Crime Statistics	29
Requests for Information (Written)	
Public	98
Patrol/Investigation Personnel	179
Crime Prevention Unit	39
Requests for Information (Verbal)	
Public	480
Police	750

## sworn personnel

Prospective Cadet Applicants	701
Cadet Exams Given:	191
Passed Written Exam	165
Failed Written Exam	26
Failed Oral Board	41
Physically Disqualified	- 1
Cadets Accepted into Police Academy	48
Cadet Vacancies Filled	48

# **Austin Police Code of Ethics**

As a law enforcement officer, my fundamental duty is to serve mankind; to safeguard lives and property; to protect the innocent against deception; the weak against oppression or intimidation, and the peaceful against violence or disorder; and to respect the constitutional rights of all persons to liberty, equality, and justice.

I will keep my private life ansullied as an example to all; maintain courageous calm in the face of danger, scorn or ridicule; develop self-restraint; and be constantly mindful of the welfare of others. Honest in thought and deed in both my personal and official life, I will be exemplary in obeying the laws of the land and the regulations of my Department. Whatever I see or hear of a confidential nature or that is confided to me in my official capacity will be kept ever secret unless revelation is necessary in the performance of my duty.

I will never act officiously or permit personal feelings, prejudices, animosities, or friendships to influence my decisions, with no compromise for crime and with relentless prosecution of criminals. I will enforce the law courteously and appropriately without fear or favor, malice or ill will, never employing unnecessary force or violence and never accepting gratuities.

I recognize the badge of my office as a symbol of public faith, and I accept it as a public trust to be held so long as I am true to the ethics of the Police Scrvice. I will constantly strive to achieve these objectives and ideals, dedicating myself before God to my chosen profession — Law Enforcement.

#### **OUR CREED**

"Courtesy, Honesty, Personal Integrity and at all times fair dealings"

# END