
National Criminal Justice Reference Service

ncjrs

This microfiche was produced from documents received for inclusion in the NCJRS data base. Since NCJRS cannot exercise control over the physical condition of the documents submitted, the individual frame quality will vary. The resolution chars on this frame may be used to evaluate the document quality.



Microfilming procedures used to create this fiche comply with the standards set forth in 41CFR 101-11.504.

Points of view or opinions stated in this document are those of the author(s) and do not represent the official position or policies of the U. S. Department of Justice.

National Institute of Justice

United States Department of Justice Washington, D. C. 20531

DATE FILMED

2-16-82

82

AUSSOURUS);
PUBLIC:
PUBLIC:
APPOINTED;
PROCERAN

Amoral Statistical Report July 1, 1979—June 30, 1980

": " Members of the Public Defender Commission

Appointments by the Suprime Courts - Teims Expire 12/31/05

== Vies Chailman

- Challandia

Chief Justice John E. Bardgett Suprame Court Building P. O. Box 150 Jefferson City, Wissouri 65101. (314). 751–2504

Willard B. Bunch Traders Nacional Bank Swite 1612 1125 Grand Avenue Kansas City, Missouri 64106 (816), 221—2211

Dr. William H. Jones 1302 North Kingshighway St. Lowis, Missouri 63113 (314) 267-1434

Aggolutuents by the Aggoliate Johiolal Countesion — Tegus 1837-11-21/30//31

Burton H. Shostek Shostek & Witzel Suite 830 818 Olive Street St. Louis, Missouri 63101 (314) 231-5775

Avis 6, Tusker The Devily Stee - Journal 235 Base Nerket Warrensburg, Missouri (64093 (1816) 747—8123

Appointmented by the Covernor - Teims Typilia 12/30/83

Beiser K. Wilson 317-Eultair Building Pr O. Box 977 Columbia, Missouri GS201 (304) *443-3134;

Devid T. Manuilen. 13044 Merine Avenue St. Louis, Missonal 63141 (314), 434-4535

U.S. Department of Justice National Institute of Justice

This document has been reproduced exactly as received from the person or organization originating it. Points of view or opinions stated in this document are those of the authors and do not necessarily represent the official position or policies of the National Institute of Justice.

granted by

L. P. Shuttell

Missouri Public De-ender

Commission

to the National Criminal Justice Reference Service (NC IRS)

Further reproduction outside of the NCJRS system requires permission of the copyright owner.

Missouri's Public Defender and Appointed Counsel Program

Annual Statistical Report July 1, 1979 - June 30, 1980

Prepared for the Public Defender Commission by the Office of State Courts Administrator 1105 R. Southwest Boulevard Jefferson City, Missouri 65101

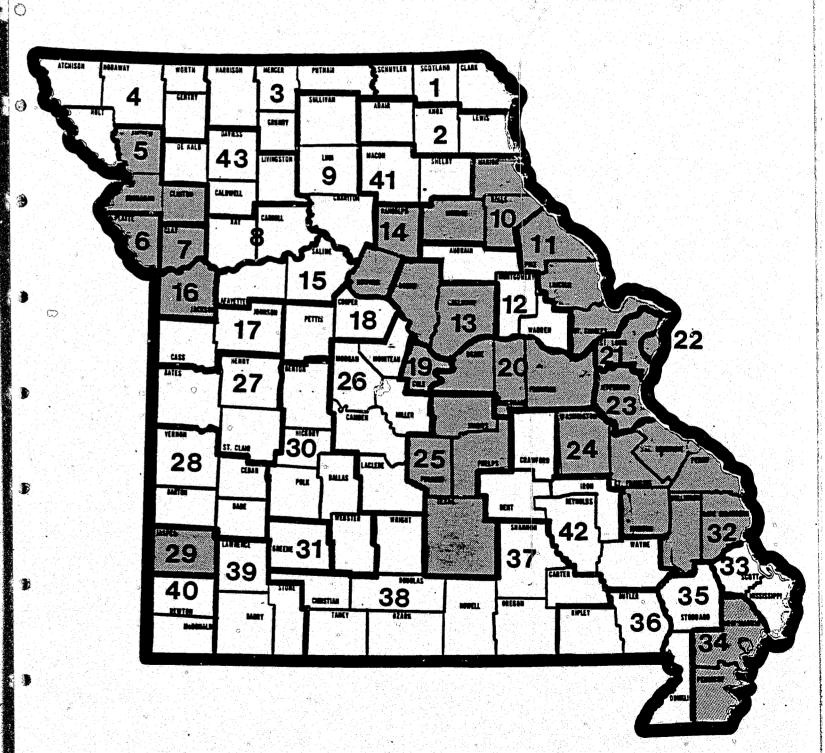
NCJRS

JUL 24 1081

ACQUISITIONS

Missouri's Public Defender Circuits

Gray shaded areas indicate judicial circuits authorized to have public defender offices during FY 1979-1980



1979 - Public Defender Commission, 1105 Rear Southwest Boulevard, Jefferson City, MO 65102

TABLE OF CONTENTS

		된 보고는 경험에 마음하면 이 역사를 모르는 이렇게 모르는 말을 했습니?	Page
Missour	TO LEGA i's guar ntation	AL COUNSEL" cantee of legal	1
"CONSIDERE	DASA	[18] (2) 20 2일 : 19 2일 1일 (1) 19 2일 :	
Overvie	w of the	Public Defender Counsel Program	
Figure	•	Public Defender and Appointed Counsel Program Expenditures	4
Figure	II	Public Defender and Appointed Counsel Recovered Fees	6
Table		Public Defender and Appointed Counsel Caseloads and Costs Five-Year Summary	
Figure	III .	Public Defender and Appointed Counsel Disposed Cases FY 1975-1976 through FY 1980-1981	ġ
Figure	IV	Public Defender and Appointed Counsel Cost Per Case FY 1975-1976 through FY 1980-1981	9
Table	II	Public Defender and Appointed Counsel Disposition Activity	11
Table	III	Public Defender and Appointed Counsel Program Cost Per Case	12
Table	IV	Public Defender and Appointed Counsel Program Dispositions as Percent of Total Circuit & Associate Circuit Criminal Dispositions	13
"MISSOURI'S	PUBLIC	DEFENDERS"	14
Figure	. v	Public Defender Expenditures	14
Table	v /	Public Defender Caseloads Assigned and Disposed	17

Table of Contents (Cont'd)

0	Table		Public Defender Caseloads Status	P .
	Table		Public Defender Dispositions by Type	
ð	Table	AIII	Summary of Public Defender Expenditures	
	Table	IX	Operational Statistics for Public Defender Offices	20
Ð	Table	*	Comparie	21
	TOSOURI	S APPO	INTED COUNSEL	22
	Table	XI	Appointed Coursel Program Total Caseload	0 23
		XII	Appointed Counsel Program Caseload Costs by Type of Case	25
	"APPENDICES		Ty type of Case	26
		İ	Public Defender Roster	
		II	Public Defender Data, All Circuits	
		II	Public Defender Data, By Circuit	iii
		IV	of Public Instructions for Co	v
			Glossary of Other Terms	xxiii
		V	Public Defender Caseload Report Fa	
			TIMM COLUMN A PROPERTY OF THE	xxix
			For Appointed Counsel Services Form	xxx

THE RIGHT TO LEGAL COUNSEL...

. . . is guaranteed by both the United States and the Missouri Constitutions to persons accused of committing a crime. For those defendants who are unable to pay for private legal assistance, Missouri provides a state-funded public defender and appointed counsel program.

Missouri's system for defending indigents was first established by the General Assembly in 1972. At that time, Chapter 600 RSMo authorized public defender offices in 14 of the state's 43 judicial circuits to provide legal assistance to persons accused of felonies. Amendments passed in 1976 authorized public defender offices in four additional circuits, extended legal services to juveniles and persons accused of misdemeanors and created the Public Defender Commission.

Most recently, the 1980 General Assembly enacted House Bill 1665 to provide public defender services in six additional circuits. House Bill 1665 establishes two new offices and expands the services of two existing offices. The law creates one new public defender position in the 33rd circuit. The second new office, a regional public defender office, will cover the 8th, 15th and 18th circuits. This six-county office is designed to determine whether the

regional concept of public defense is feasible for transfer to other areas of the state. The services of the public defender in the 10th circuit and the 14th circuit will be expanded to defend indigents in the 41st circuit. Finally, the public defenders in the 10th, 11th and 13th circuits are authorized to defend persons in the 12th circuit.

These provisions of House Bill 1665 will be implemented in FY 1981-1982 if the next session of Missouri's General Assembly provides funding for the changes. With the implementation of this law, the public defender program will serve 272,000 more Missourians. The expanded services of the public defender program will be available to over 3.7 million people, or 76 percent of Missouri's population (1980 preliminary population figures).

House Bill 1665 also increases the ceiling on annual expenditures from \$3.5 million to \$5 million for the combined public defender and appointed counsel program. If appropriated by the legislature, the increased funding will become available in FY 1981-1982. Within the statutory ceiling, funds are appropriated separately to the public defender and the appointed counsel portions of the program.

The Public Defender Commission was created by the legislature in 1976. The Commission is charged with the administration of budgets, staffing patterns and program operations. The Commission's seven members, at least four of whom must be lawyers, serve staggered six-year terms without pay. Members are appointed by:

the Supreme Court, which chooses three members including one from its own number and at least one other lawyer;

the Governor, who appoints two members one of whom must be a lawyer; and

the Appellate Judicial Commission, which appoints two members, including at least one lawyer.

As required by Section 600.015 RSMo, staff support to the Public Defender Commission is provided by the Office of State Courts Administrator. The Office of State Courts Administrator submits the Commission's budget request as part of the Judicial Department's annual budget, processes all program funds, distributes monthly financial reports, and produces yearly statistical reports. The office coordinates communication among the defenders, courts and the Commission and provides other services as requested by the Commission.

Statistics included in this document reflect program activity from July 1, 1979 through June 30, 1980. Cost and caseload data were reported by public defenders and by attorneys participating in the appointed counsel program. Appendices include summary data for individual public defender offices, a glossary of terms and sample reporting forms. For further information regarding the public defender and appointed counsel program, contact the Public Defender Commission, 1105 R. Southwest Boulevard, Jefferson City, Missouri 65101; (314) 751-4377.

CONSIDERED AS A WHOLE...

. . . the public defender and appointed counsel program was allotted approximately 3.4 million in general revenue funds by the state legislature in FY 1979-1980. Nearly \$2.3 million (57 percent) was expended for public defender operations, and just over \$1.1 million (33 percent) financed appointed counsel activities.

Figure I Public Defender and Appointed Counsel Program Expenditures

Appointed Counsel Expenses	Public Defender Expenses
.33%	67%
(\$1,126,820)	(\$2,280,347)

When a person accused of a crime comes before a court without representation the judge must determine if the person has the means to employ counsel. Missouri statutes do not set forth conditions that determine indigency; consequently, the judge must make a decision based on the facts in each case. A form distributed by the Public Defender Commission is used to collect information on a defendant's assets and obligations and to authorize verification of the information.

0

0

If a judge in one of Missouri's 18 public defender circuits determines that a defendant is indigent, the public defender is appointed to handle the case unless there is reason to believe that a conflict of interest or inadequate representation would result. In those cases, the court appoints a member of the private bar. In the 25 circuits without public defenders, the judge appoints private counsel.

If a defendant's financial position improves after the appointment of counsel, Section 600.090 RSMo requires the court to terminate public counsel or to require full or partial repayment of the cost for representation. At the conclusion of criminal proceedings, the court again reviews the defendant's financial position and may require the defendant to repay all or part of the cost of representation.

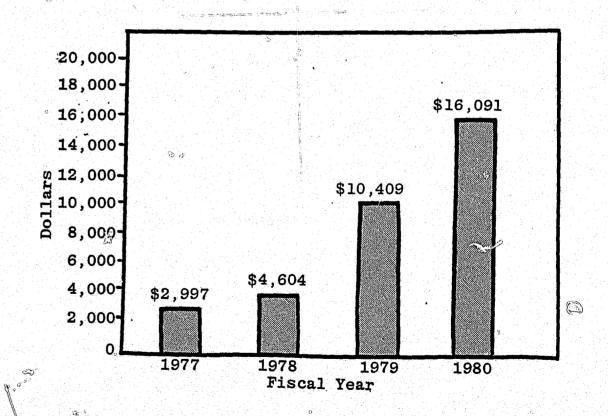
The amount of costs recovered each fiscal year has increased dramatically since September 1976 when circuit courts first began collecting public defender and appointed

counsel fees. The amount of costs returned to the state in FY 1979-1980 was two and one-half times the costs recovered in FY 1977-1978—the first full year of the collection program. The number of counties in which fees are collected has increased from 13 in FY 1976-1977 to 19 in FY 1979-1980. From July 1979 to June 1980 more than \$16,000 in such costs was recovered and returned to Missouri's general revenue fund, according to the Department of Revenue.

Figure II

Public Defender and Appointed Counsel

Recovered Fees



Activity in the public defender and appointed counsel program is measured by reports submitted by the public defender offices and appointed counsel. The following table and graphs summarize the reports from FY 1975-1976 through FY 1979-1980 and present historical data and trends in public defender and appointed counsel caseloads and expenditures. The shaded areas in the table and graphs indicate information that was collected before a new reporting method was implemented with the FY 1979-1980 reports.

TABLE I
PUBLIC DEFENDER AND APPOINTED COUNSEL CASELOADS AND COSTS
FIVE-YEAR SUMMARY

	DIS	DISPOSED CASES		TOTAL	EXPENDITU	RES	CO:	COST PER CASE		
FISCAL YEAR	PUBLIC DEFENDER	APPOINTED Counsel	TOTAL	PUBLIC DEFENDER	APPOINTED Counsel	TOTAL	PUBLIC Defender	APPOINTED Counsel	TOTAL	
1975-76	13,968	2,216	16,184	1,365,73	\$411,754	1,777,487	\$ 98	\$ 186	\$ 110	
1976-77	24,136	2,932	27,068	1,417,630	865,485	2,283,121	59 ₂	. 296	84	
1977-78	22,963	3,374	26,337	1,817,47	73 5,000	2,552,473	79	218	97	
1978-79	28,338	.3,305	31,643	1,948,23	776,000	2,724,23	.:69	235	85	
1979-80	20,810	3,194	24,004	\$2,280,347	\$1,126,820	\$3,407,167	110	353	142	
1980-81	23,030	5,292	28,322	\$2,345,940	\$1,545,657	\$3,891,597	\$ 102	\$ 292	\$ 137	

Caseload projections are based on the number of disposed cases from July 1, 1980 through November 30, 1980. The cost data reflect the FY 1980-1981 public defender and appointed counsel program appropriations. The estimate of \$1,545,657 is based upon the assumption of a \$415,703 emergency or supplemental appropriation during FY 1980-1981.

In FY 1979-1980 a new reporting form was developed and implemented to insure greater uniformity in public defender caseload reporting. The form was adopted by the Public Defender Commission and became effective on July 1, 1979. This new form improves the public defender program reports in two key areas.

First, using the new form, all public defender offices are now required to report activity by the number of cases. Under previous reporting methods, some offices reported caseload activity by the number of cases and other offices reported the number of separately filed counts involved. Consequently, the caseload figures tended to be inflated and somewhat misleading.

Second, the new form establishes uniformity between the reporting methods of the circuit courts and the public defender offices. The new reporting system conforms to similar changes that have been implemented in the reports submitted by Missouri's circuit courts.

The improved reporting format resulted in caseload figures and associated cost figures for FY 1979-1980 that vary significantly from data collected in previous fiscal years. It is important to recognize that this disparity is due to caseloads being counted more accurately now than in past years. As a result, the statistical reports produced by the Office of State Courts Administrator more accurately reflect caseload activity and costs in Missouri's public defender offices.

Figure III

PUBLIC DEFENDER AND APPOINTED COUNSEL PROGRAM

Disposed Cases FY 1975-1976 through FY 1980-1981

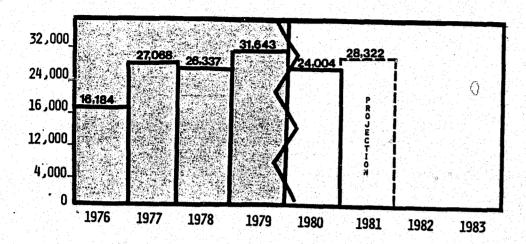


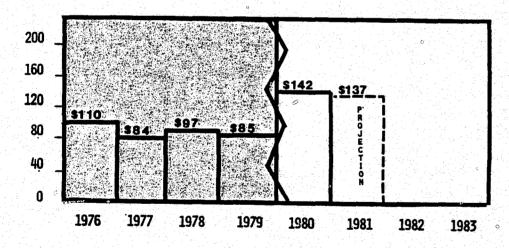
Figure IV

()

Ó

PUBLIC DEFENDER AND APPOINTED COUNSEL PROGRAM

Cost Per Case FY 1975-1976 through FY 1980-1981



The shaded areas in the graphs indicate information that was collected before a new reporting method was implemented July 1, 1979. Caseload projections are based on the number of disposed cases from July 1, 1980 through November 30, 1980. The cost data reflect FY 1980-1981 public defender and appointed counsel program appropriations as noted on page seven.

The public defender and appointed counsel program disposed over 24,000 cases in FY 1979-1980 and almost 87 percent of the dispositions were by public defender offices. The cases were disposed at an average cost per case of \$142.00. The following tables provide further detail of the FY 1979-1980 public defender and appointed counsel program.

Table II displays public defender and appointed counsel disposition breakdowns by the type of case. The table indicates that felony cases represented almost half (47 percent) of the total program dispositions, misdemeanors 26 percent and juvenile 18 percent. Appeals, post-conviction relief and other cases accounted for the remaining nine percent of the program dispositions.

Table III presents cost per case information for the 43 judicial circuits and the state. Cases were disposed by the public defenders at an average cost per case of \$110.00, while the average cost per case for appointed counsel was \$353.00. The average appointed counsel cost per case was three times greater than the average public defender cost per case.

Table IV details the public defender and appointed counsel program dispositions as a proportion of FY 1979-1980 felony and misdemeanor dispositions at the circuit and associate circuit court level. It should be noted, however, that the actual proportion of court cases handled by the program is higher than indicated. The total number of circuit criminal dispositions is inflated because any felony matter heard at the associate division level and subsequently bound over to the circuit level is counted twice. As the circuit court reporting systems continue to improve, the proportion of court cases disposed by the public defender and appointed counsel program will increase significantly.

TABLE II

PUBLIC DEFENDER AND APPOINTED COUNSEL DISPOSITION ACTIVITY

JULY 1, 1979 - June 30, 1980

	FELONY	MISDEMEANOR	JUVENILE	APPEALS	P.C.R.	OTHER	TOTAL
PUBLIC DEFENDER	8,820	5,867	4,026	192	187	1,718	20,810
	(43%)	(28%)	(19 %)	(1 %)	(1 %)	(8 %)	(100%)
APPOINTED COUNSEL (%)	2,545 (80%)	384 (12%)	265 (8%)				3,194 (100%)
TOTAL PROGRAM	11,365	6,251	4,291	192	187	1,718	24,004
	(47%)	(26%)	(18 7)	(1 2)	(1 2)	(7%)	(100%)

TABLE III
PUBLIC DEFENDER AND APPOINTED COUNSEL PROGRAM COST PER CASE
JULY 1, 1979 - June 30, 1980

	Public	Defender	APPOINT	ED COUNSEL	COMBIN	ED TOTAL
IRCUIT	NUMBER OF CASES	COST PER CASE	NUMBER OF CASES	COST PER CASE	NUMBER OF CASES	COST PER CASE
1			26	\$ 211	26	\$ 211
1 2 3 4			48	294	48	294
3			53	318	53	318
4			77	314	77	314
5	457	\$ 172	19	224	476	174
6	208	208	i i	395	219	218
5 6 7	484	140	25	372	509	151
8			47	243	47	243
9			28	320	28	320
10	278	156	u	202	289	158
11	583	177	13	607	596	186
8 9 10 11 12 13 14 15 16 17 18			69	214	69	214
13	1,017	77	52	421	1,069	94
14	229	203	12	513	241	219
15			47	409	47	409
16	2,665	156	202	596	2,867	187
17			71	406	71	406
18			72	341	72	341
19 20	219	302	14	517	233	315
20	250	236	21	427	271	251
21 22 23	2,248	146	205	472	2,453	173
22	9 <i>,7</i> 37	59	180	933	9,917	74
23	394	160	16	614	410	178
24 25	372	165	27	284	399	173
25	541	150	1	48	542	150
26 27			133	202	133	202
2/			33	205	33	205
28 29	770	170	67	286	67	286
30	370	172	16	730	386	195
31			96 472	254	96	254
	374	177		304	472	304
32 33)/ 4	173	11 244	252 230	385	175
34	384	124	12	230 798	244 206	230
35	704		135	206	396	145
36			1 110	337	135 110	206 337
37			88	123	110	123
34 35 36 37 38			63	284	88 63 53 71 23	284
39			63 53 71	215 "		215
40			5	317	1 5	317
41			23	199	23	199
42			150	232	150	232
43			70	227	70	227
OTAL	20,810	\$ 110	3,194	\$ 3 53	24,004	\$ 142

TABLE IV

PUBLIC DEFENDER AND APPOINTED COUNSEL PROGRAM DISPOSITIONS

S PERCENT OF TOTAL CIRCUIT & ASSOCIATE CIRCUIT CRIMINAL DISPOSITIONS

AUT. 1, 1979 - June 30, 1980

	TOTAL CODOLOG	PUBLIC DI	FENDER		D COUNSEL	PROGRAM	TOTAL
RCUIT	TOTAL CIRCUIT CRIMINAL COURT DISPOSITIONS	NUMBER OF CASES	7	NUMBER OF CASES	Z	NUMBER OF CASES	7
1	398			26	6,5	0 c	<i>e</i> =
	735				6.5	26	6.5
2	1,216			48 53		48	6.5
i l	836			77	4.4	53	4.4
2 3 4 5 6 7	1,890	457	24.2	77 19	9.2	77	9.2
2	696	208		19	1.0	476	25.2
7	3,715	484	29.2	l ii	1.6	219	31.5
8	57/15 533	404	13.0	25	.7	509	13.7
9				47	8.8	47	8.8
,9	618			28	4.5	28	4.5
10	634	278	43.8	11 13	1.7	289	45.6
11	2,166	583	26.9	13	.6 6.8	596	27.5
12 13 14	1,010	[<u> </u>		69	6.8	69	6.8
13	2,877	1,017	35.3	52	1.8	1,069	37.2
14	930	229	24.6	12	1.3	241	25.9
15 16	1,048			47	4,5	47	4.5
16	7,128	2,665	37.4	202	2.8	2,867	40.2
17	1,207			71	5.9	71	5.9
18	680			72	10.6	72	10.6
19	2,083	219	10.5	14	.7	233	11.2
20	1,070	250	23.4	21	2.0	271	25.3
19 20 21 22 23	7,227	2,248	31.1	205	2.8	2,453	33.9
22	13,001	9,737	74.9	180	1.4	9,917	76.3
23	1,282	394	30.7	16	1.2	410	32.0
24	2,612	372	14.2	27	1.0	399	15.3
25	1,887	541	28.7	l í	i	542	28.7
26	2,205		20,7	133	6.0	133	6.0
26 27	1,238			33	2.7	33	2.7
28	1,452			67	4.6		
29	1,134	370	32.6	10/		67 700	4.6
Z0	2,111]	22.0	16	1.4	386	34.0
<i>7</i> 0	1,889			96	4.5	96	4.5
30 31 32	1,042	2711	35.9	472	25.0	472	25.0
		374	22.9	11	1.1	385	36.9
33 20	1,067	701	70 0	244	22.9	244	22.9
34 35 36 37	1,062	384	36.2	12	1.1	396	37.3
33	788			135	17.1	135	17.1
מכ	1,655		6	110	6.6	110	6.6
5/	1,688			88 63 53 71	5.2	88	5.2
38	1,502			63	4.2	63 53 71	4.2
39	1,719			53	3,1	53	3,1
40	804			71	8.8	71	8.8
41	465			23	4.9	23	4.9
42	1,679			150	8.9	150	8.9
43	919			70	7.6	<i>7</i> 0	7.6
TOTAL	81,898	20,810	25.4	3,194	3,9	24,004	29.3

MISSOURI'S PUBLIC DEFENDERS...

. . . are appointed by the Public Defender Commission to serve four-year terms. Public defender salaries are set by statute. Legislation granting the first salary increase since the beginning of the program became effective July 1, 1979. Salaries of defenders in the metropolitan areas (the 16th, 21st and 22nd judicial circuits) rose from \$22,000 to \$29,500; defenders' salaries in the other 15 circuits were increased from \$17,500 to \$24,000.

Each public defender may employ assistants, whose number and maximum salaries are set by statute. The number of assistants a public defender may employ ranges from three part-time assistants to a high of 21 full-time assistants in St. Louis City.

In FY 1979-1980 expenditures for operating the 18 offices totaled \$2,280,346.67 of which \$1,993,891.05 (87 percent) was for personal services and \$286,455.62 (13 percent) was for operating expenses and equipment.

Figure V



PUBLIC DEFENDER EXPENDITURES

- \$ 1,993,891.05 Personal Service
- \$ 286,455.62 Expense & Equipment
- \$ 2,280,346.67 Total Expenditures

A total of 137 full-time equivalent employees were authorized by Section 600.035 RSMo. The majority of the budget increase from FY 1978-1979 to FY 1979-1980 is attributable to the higher statutory salaries authorized by the General Assembly in July 1979.

The actual costs and workload for each case handled by public defenders vary greatly. The data does not adequately reflect the workload dealing with issues under the new criminal code, the greater volume of work required in capital punishment cases and public defender efforts to provide the best representation possible for each defendant.

Not only do individual cases vary in complexity, but local conditions aftect costs in public defender offices. For example, housing a prisoner in another county's jail increases travel costs for the defender. Each of these conditions may alter the time and expense required to provide effective legal representation.

The following tables summarize financial and caseload statistics for each public defender office during by 1979-1980, although these tables cannot possibly reflect all the variables which affect the workload and costs each circuit incurs in providing public defender services.

Table V details the types of cases that were assigned to and disposed by the public defenders in the 18 circuits.

Table VI measures the percent change in pending cases for each public detender circuit and concludes that total public detender pending caseloads increased by 17 percent during the last fiscal year.

Table VII highlights, by circuit, what proportion of public defender dispositions were obtained by trial and by guilty plea. An average of 38 percent of the dispositions were through a plea of guilty and eight percent through trial.

Table VIII presents a summary of public defender expenditures by the categories of "personal service" and "expense and equipment".

Table IX summarizes three broad areas of operational information for each public defender office - caseload, personnel and expenditures. Missouri's 18 public defender circuits averaged 260.3 disposed cases per full-time equivalent legal employee.

Table X compares and ranks Missouri's public defender offices by assignment/disposition ratio, cost per case and disposed cases per legal FTE.

TABLE V
PUBLIC DEFENDER CASELOADS ASSIGNED AND DISPOSED
JULY 1, 1979 - JUNE 30, 1980

		AS:	SIGNED CASI	: S			
CIRCUIT	FELONY	MISDEMEANOR	JUVENILE	APPEALS	P.C.R.	OTHER	TOTAL
5	216	150	35	1	7	95	504
6 7	87	76	12	2	3	3 0	210
7	457	46	52	,3	4	1	563
10	179	69	7	3	1	4	263
11	422	232	32	8	4	1	699
13	428	365	80	15	18	157	1,063
14	137	41	18	3	30	15	244
16	1,138	81	1,523	66	24	14	2,783
19	154	92	0	1	19	15	281
20	134	99	14	2	2	45	296
21	1,416	658	197	30	3 5	4	2,340
22	2,795	3,616	2,029	74	46	1,219	9,779
23	190	87	15	3	3	145	443
24	272	136	36	5	9	1	459
25	311	181	8	10	10>>	2	522
29	249	80	0	5	8	22	364
32	170	124	6	10	6	60	376
34	282	75	26	5	2	42	432
TOTAL	9,037	6,145	4,090	246	231	1,872	21,621

		DIS	SPOSED CASE	S			
CIRCUIT	FELONY	MISDEMEANOR	JUVENILE	APPEALS	P.C.R.	OTHER	TOTAL
5	193	142	35	4	3	80	457
6	87	74	15	5	0	27	208
7	396	29 [52	3	3	1 1	484
10	185	82	6	1	0	4	278
11.	372	180	24	4	2	1	583
13	407	348	80	9	11	162	1,017
14	130	36	17	3	26	17	229
16	1,103	18	1,478	34	20	12	2,665
19	125	74	0	1	10	9	219
20	124	79	6	_1	3	37	250
21	1,393	673	132	13	33	4	2,248ء
22	2,895	3,494	2,095	80	45	1,128	9,737
23	189	71	20	1	1	112	394
24	225	118	23	3	3	0	372
25	338	170	10	13	6	4	541
29	247	87	2	11	3	20	370
32	163	123	_€	4	13	65	374
34	248	69	25	2	5	35	384
TOTAL	8,820	5,867	4,026	192	187	1,718	20,810

TABLE VI
PUBLIC DEFENDER CASELOADS STATUS REPORT
JULY 1, 1979 - JUNE 30, 1980

CIRCUIT	PENDING BEGINNING	ASSIGNED	DISPOSED	PENDING AT END	% CHANGE PENDING
5	104	504	457	1	
6	38	210	208	151 40	+45% +5%
7	72	563	484	151	+1107
10	99	263	278	84	-15X
11	255	699	583	371	+46%
13	108	1,063	1,017	154	+43%
14	30	244	229	45	+50%
16	493	2,783	2;665	611	+24%
19	90	281	219	152	+69%
20	99	296	250	145	+47%
21	1,021	2,340	2,248	1,113	+9%
22	1,497	9,779	9,737	1,539	+3%
23	148	443	394	197	+33%
24	137	459	372	224	+64%
25	299	522	541	280	6%
29	111	364	370	105	-5%
32	71	376	37 4	73	+3%
34	119	432	384	167	+40%
TOTAL	4,791	21,621	20,810	5,602	+17%

18

TABLE VII
PUBLIC DEFENDER DISPOSITIONS
By Type of Disposition
July 1, 1979 - June 30, 1980

0

		BY ACTUAL	TRIALS	В	Y GUILTY PLE	A
CIRCUIT	# DISPOSED CASES	7 TOTAL "	% Jury	7 TOTAL	Z ORIGINAL	% REDUCE
5	457	12 %	17	34 %	19 %	14 %
6	208	7	1	36	25	11
7	484	3	3	23	7	16
10	278	2	0.4	43	37	5
11	583	2	1	27	15	12
13	1,017	7	2	40	22	17
14	229	3	2	31	24	6
16	2,665	3	2	25	17	8
19	219	7	2	53	51	i
20	250	2	1	40	35	5
21	2,248	11	2	42	34	8 3
22	9,737	11	1	39	36	3
23	394	2	2	48	35	12
24	372	10	1	55	37	18
25	541	4	2	28	19	9
29	370	5	4	50	29	20
32	374	1	1.	50	33	16
34	384	12	1	65	59	• 6
TOTAL	20,810	87	2 %	38 %	31 %	7 z

TABLE VIII
SUMMARY OF PUBLIC DEFENDER EXPENDITURES
JULY 1, 1979 - June 30, 1980

CIRCUIT	PERSONAL SERVICE	PERCENT OF TOTAL	EXPENSE AND EQUIPMENT	PERCENT OF TOTAL	Total "
5	\$ 67,307.04	86%	\$ 11,098.95	14%	\$ 78,403,99
	35,540.92	82	7,750.34	18	43,291.26
7	61,235,97	91	6,317.21	9	67,553,18
10	34,243,46	<i>7</i> 9	9,155.11	21	43,398,57
11	85,813.50	83	17,099.94	17	102,913,44
13	66,615.54	85	11 <i>.7</i> 01.93	15	78,317.47
14	41,040.00	88	5,536.45	12	46,576,45
16	364,052.64	88	51,530.01	12	415,582,65
19	58,729.80	89	7,329.00	11	66,058,80
20	47,547.62	81	11,389.60	19	58,937,22
21	299,973.94	92	27,293,48	8	327,267,42
22	512,196.64	90	58,000.00	10	570,196,64
23	52,226.40	83	10,918.90	17	63,145,30
24	47,726.90	78	13,550.00	22 ″	61,276.90
25	68,402.42	84	12,974.59	16	81,377.01
29	56,209.32	88	7,500.00	12	63,709,32
32	52,862.98	82	11,700.00	18	64,562.98
34	42, 165.96	88	5,612.11	12	47,778.07
TOTAL	\$1,993,891.05	87%	\$286,455.62	13%	\$2,280,346.67

20

TABLE IX
OPERATIONAL STATISTICS FOR
PUBLIC DEFENDER OFFICES
JULY 1, 1979 - JUNE 30, 1980

CIRCUIT	CASELOAD				PERSONNEL				URES
	ASSIGNED	DISPOSED	A/D RATIO	LEGAL	DISPO. RATE	TETEL	Dispo. Rate	TOTAL EXPEND.	Cost Per Case
5	504	457	0.91	3,8	120,3	5,3	86,2	\$ 78,403.99	\$ 171.56
6	210	208	0.99	1.1	189.1	2.1	99.0	43,291.26	208.13
7	563	484	0.86	3.0	161.3	4.5	107.6	67,553.18	139.57
10	263	278	1.06	1.1	252.7	2.1	132.4	43,398.57	156.11
11	699	583	0.83	2.8	208.2	5.8	100.5	102,913.44	176.52
13	1,063	1,017	0.96	3.5	290.6	5,1.	199.4	78,317.47	77.00
14	244	229	0.94	1,4	163.6	2,4	95,4	46,576.45	203.39
16	2,783	2,665	0.96	14.3	186.4	21.3	125.1	415,582.65	155.94
19	281	219	0.78	2.0	109.5	4.0	54.8	66,058.80	301.64
20	296	250	0.84	2.2	113.6	3.4	<i>7</i> 3.5	58,937.22	<i>23</i> 5.75
21	2,340	2,248	0.96	11.5	195.5	17.8	126.3	327,267,42	145.58
22	9,779	9,737	1.00	21.2	459.3	/ 34,2	284.7	570,196,64	58,56
23	443	394	0.89	2.5	157.6	3,5	112.6	63,145.30	160.27
24	459	372	0.81	1.2	310.0	2.6	143.1	61,276,90	164.72
25	522	541	1.04	2.5	216.4	4.5	120.2	81,377.01	150,42
29	364	370	1.02	2.0	185.0	3,4	108.8	63,709.32	1 7 2.19
32	376	374	0.99	1.8	207.8	3.6	103.9	64,562.98	172.63
34	432	384	0.89	2.0	192.0	3.0	128.0	47,778.07	124.42
TOTAL	21,621	29;819	0.96	<i>7</i> 9.9	260,5	128,6	161.8	\$2,280,346.67	\$ 109,58

TABLE X
COMPARISONS OF PUBLIC DEFENDER OFFICES
JULY 1, 1979 - JUNE 30, 1980

CIRCUIT	Assignment/ Disposition Ratio
10	1.06
25	1.04
29	1.02
22	1.00
6	0.99
32	0.99
13	0.96
16	0.96
21	0.96
14	0.94
5	0.91
23	0.89
34	0.89
7	0.86
20	0.84
n	0.83
24	0.81
19	0. <i>7</i> 8
TOTAL	° 0. 96

	CIRCUIT	Cost Per Case		CIRC
	22	\$ 58,56		· 2
	13	77.00		2
	34	124.42		1
	7	139.57		1
	21	145.58		2
	25	150.42		1
	16	155.94		.,3
	10	156.11		2
	23.	160.27		3/
	24	164.72		(
	5	171.56		16
	29	172.19		29
- 1	32	172.63		1/
	11	176.52		7
	14	203.39		23
	6	208.13	1	
- [20	235.75		20
	19	301.64		19
ľ	TOTAL	\$109,58		TOTA

	1	
	CIRCUIT	Cases Per Legal FTE
	22	459.3
1	24	310.0
	13	290.6
	10	252.7
	25	216.4
	11	208,2
	32	207.8
	21	195.5
	34	192.0
1	6	189.1
	16	186.4
	29	185.0
	14	163.6
	7	161.3
	23	157.6
1	5	120.3
	20	113.6
	19	109.5
	TOTAL	260.5

22 ·

MISSOURI'S APPOINTED COUNSEL..

public defenders and in those circuits where the use of a public defender on a particular case would result in conflict of interest or inadequate representation. In FY 1979-1980 approximately one-fourth of the billings for appointed counsel services were from circuits which have public defenders. These 848 appointed counsel billings accounted for nearly one-half (44 percent) of the total cost for appointed counsel cases.

The General Assembly appropriated \$1,129,954 for the appointed counsel program during FY 1979-1980. This dollar amount includes a \$193,396 supplemental appropriation and accounts for 33 percent of the total budget for the public defender and appointed counsel program. Even with the increased funds from the supplemental appropriation, the billings certified by the state's judges exceeded the funds available. While the statute places a limit on available funds, it does not provide controls over the number of appointments Missouri's judges may make.

Although Section 600.150 RSMo authorizes the judge to set a reasonable fee for appointed counsel services, payment rates for appointed counsel were established by the Supreme Court in 1974. The Public Defender Commission continued the

rate in 1976. Attorneys receive \$20.00 per hour for time spent in court and \$15.00 per hour for out-of-court services.

To obtain reimbursement for services, an attorney submits a claim to the court where the case was tried or heard. The court reviews the bill and may modify it prior to certifying the billing for processing by the Office of State Courts Administrator. The Office of State Courts Administrator requests payment from state funds and forwards a check to the attorney. Appropriations for court appointed counsel payments frequently have not been sufficient to meet the demand for all the cases certified for payment.

The following tables present expenditure and caseload summaries for all circuits during FY 1979-1980. The data is based on billings submitted by attorneys participating in the appointed counsel program.

Table XI presents the number of cases billed through the Office of State Courts Administrator and indicates the total cost per case for each judicial circuit.

Table XII provides a further breakdown of appointed counsel caseload and cost per case figures by felony, misdemeanor and juvenile case dispositions.

TABLE XI
APPOINTED COUNSEL PROGRAM TOTAL CASELOAD COSTS SUMMARY
JULY 1, 1979 - June 30, 1980

IRCUIT	BILLED Number of Felony Cases	BILLED Number of Misdemeanor Cases	BILLED NUMBER OF JUYENILE CASES	Total Cases	Amount PAID	Cost Per Case
1	24	2	0	26	\$ 5,489	\$ 211
2	3 6	2	10	48	14,092	294
3	42	8	3	53	16,828	318
3 4	59	16	2	77	24,170	314
5	18	1	0	19	4,252	224
5 6 7	11	0	0	11	4,345	395
7	13	0	12	25	9,302	372
8	42	0 5	5	47	11,430	243
9	19		<u>.</u>	28	8,962	320
10	9	0		11	2,227	202
11 12	10 55	1	12 5 4 2 2 2 2 3 0	13 69	7,888 14,774	607 214
13	55 44	12 5		52	21,887	421
14	12	0	ń	12	6,161	513
15	39	4	4	117	19,240	409
16	165		36	202	120,382	· 596
17	64	7 .	0	71	28,832	406
18	66	1	5	72	24,567	341
19	13	1 1	0	14	7,238	517
20	19	2	0	21	8,964	427
21 22	142	18	45 3 0	205	96,805	472
22	167	10	3	180	167,981	933
23	16	0	0	16	9,831	614
24 25	25	2	0	27	7,676 48	284 48
26	1 99	0 33	0 1 0 3	1 133	26,816	202
27	23	10	l i	33	6,756	205
28	49	Ĭ	3	67	₅ 19,137	286
29	16	0	Ō	16	11,683	730
30	85	7	4	96	24,352	254
31 .	348	94	30	472	143,565	304
32 33 34 35 36 37 38	10	1 1	. 0	11	2,768	252
33 71:	178	1 26 0 13 3 15 5 4 7 5 3 37 15	40	244	56,129 9,575	230
24 ZE	11	0	1 1	12	9,575	798
25 36	108	1 13	14 12 2 2 4 2 1	135 130	27,778	206
70 37	95 71	1 2	17	110	37,026	337 123
38	56		2	88 63	10,861 17,911	2811
39	26 45	1	1 4	63 53 71 23	11,404	284 215
40	64		1 3	1 5	22,491	317
41	19	1 3	\mathbf{i}	23	4,568	199
42	107	37	6	150	34,756	199 232
43	50	15	6 5	70	15,873	227
TOTAL	2,545	384	265	3,194	\$1,126,820	\$ 353

. TABLE XII

APPOINTED COUNSEL PROGRAM CASELOAD COSTS BY TYPE OF CASE July 1, 1979 - June 30, 1980

	FELONY CASELOAD			b M	MISDEMEANOR CASELOAD			JUVENILE CASELOAD		
CIRCUIT	No. OF CASES	Amount Incurred	Cost PER Case	No. OF Cases	Amount. Incurred	Cost Per Case	No OF Cases	Amount Incurred	Cost PER Case	
1	24	\$ 5,308	\$ 221	2	\$ 181	\$ 91	0	\$ 0	\$ 0	
2	36	12,877	358	2	95	48	10	1,120	112	
3	42	15,843	377	8	827	. 103	3	158	3	
4	59	21,375	362	16	2,504	157	2	291	146	
5	18	4,010	223	1	242	242	0	0	0	
6	11	4,345	395	0	0	0	0	0	0	
7	13	8,436	649	0	0	0	12	866	72	
8	42	10,530	250	0	0	0	5	900	180	
9	19	7,917	417	5	690	138	4	355	89	
10	9	1,913	213	0	0	0	2	314	157	
11	10	6,168	617	1	103	103	2	1,617	809	
12	55	13,456	245	12	859	72	2	459	230	
13	44	21,022	478	5	549	110	3	316	105	
14	12	6,161	513	0	0	_0	0	_0	0	
15	39	18,607	477	4	278	70	4	∘355	89	
16 17	165 64	110,675 28,102	671 ·	1 7	103	103	36	9,604	267	
18	66	23,995	364	ĺí	730 64	104 64	0	0 508	0	
19	13	7,174	552	i	64	64	5 0		102 0	
20	19	8,474	446	2	490	245	0	0	Ö	
21	142	87,945	619	18	3,227	179	45	5,633	125	
22	167	165,356	990	10	2,216	222	3	409	136	
23	16	9,831	614 °	0	2,210	1 0	Ó	0		
24	25	7,551	302	2	125	63	Ö	ŏ	Ö	
25	1	48	48	ē	Ō	Ö	l o	Ö	Ō	
26	99	23,567	238	33	3,114	94	li	135	135	
27	23	5,380	234	10	1,376	138	0	0	0	
28	49	16,732	341	15	103ر2ے	140	3	302	101	
29	16	11,683	730	0	ິ 0	0	0	0	0	
30	85	23,140	272	7	944	135	4	268	67	
<i>3</i> 1	348	127,441	366	94	13,075	139	30	3,049	102	
32 33	10	2,688	269	1 1	80	80	0	0) 0	
33	178	48,954	275	26	2,707	104	40	4,468	112	
34 35	11	3,551	323	0	. 0	0	1 1	6,024	6,024	
35 76	108	26,599	246	13	479	37	14	700	50	
· 36	95 71	34,971	368	3	518	173	12	1,537	128	
37 30	71 56	9, 559	135	ូ 15 ទី 5	1,221 365	81 73	2	81 791	4 <u>1</u>	
38 39	56 //5	16,765	299	[265 41 <i>7</i>	104	2 .	781 200	391 60	
59 40	45 64	10,747 21,311	239 333	4	965	193	2	240 215	108	
41	19	3,773	199	5 3	370	123	1 1	425	425	
42	107	30,026	281	37	3,532	95	6	1,198	200	
43	50 50	13,036	261	15	2,583	172	5 *	254	51	
TOTAL	2,545	\$1,037,042	\$ 407	384	\$ 47,196	123 ຶ	265	\$42,582	\$ 161	

4

0

0

()

0

0

0

APPENDIX I

PUBLIC DEFENDERS Richard W. Dahms Frank Carlson 5th Judicial Circuit 20th Judicial Circuit Buchanan County Courthouse Court Annex St. Joseph, MO 64500 Union, MO 63084 816/233-9101 314/583-5197 James Fletcher * William J. Shaw 6th Judicial Circuit 21st Judicial Circuit Witt and Boggs Building Courthouse 4th and Main Clayton, MO 63105 P. O. Box 1000 314/889-2463 Platte City, MO 64079 816/431-5545 or 464-5731 Robert C. Babione 22nd Judicial Circuit Gerald Kiser 1320 Market Streetuit 7th Judicial Circuit St. Louis, MO 63103 7 South Water 314/622-4241 Liberty, MO 64068 816/781-7234 Theodore Guberman 23rd Judicial Circuit Fredrich J. Cruse * 10th Judicial Circuit P. O. Box 156 Hillsboro, MO 63050 Courthouse 314/789-35950 63050 Hannibal, MO 63401 314/221-1540 Kenneth Seufert 24th Judicial Circuit Timothy A. Braun 3 South Jefferson 11th Judicial Circuit Farmington, MO 63640 St. Charles County Gov't. Bldg. 314/756-6629 205 North Second Street St. Charles, MO 63301 Terry Daley 314/724-2118 or 946-4242 25th Judicial Circuit P. O. Box 507 David M. Strauss Rolla, MO 65401 13th Judicial Circuit 314/364-6878 2nd Floor Municipal Building 600 East Broadway H. David Robards Columbia, MO 65201 29th Judicial Circuit 314/433-0030 Joplin, MO 64801 Tom Marshall 417/781-4114

14th Judicial Circuit P. O. Box 627 Moberly, MO 65270 816/263-7665

Peter Sterling * 16th Judicial Circuit Suite 202--Community Justice Center 1305 Locust Street Kansas City, MO 64106 816/474-5811

Howard L. McFadden 19th Judicial Circuit 531 Capitol Avenue Jefferson City, MO 65101 314/751-3424

201 Jasper Co. Courts Bldg.

Gary Robbins 32nd Judicial Circuit Courthouse Jackson, MO 63755 314/243-3949 or 243-3940

Blair Buckley 34th Judicial Circuit Courthouse Caruthersville, MO 63830 314/333-4006

As of December 31, 1980 *Will Change January, 1981

APPENDIX II Public Defender Data, ALL CIRCUITS

CATEGORY	PENDING BEGINNING	ASSIGNED	DISPOSED	PENDING AT END
FELONY	2,982	9,037	8,820	3,199
MISDEMEANOR	840	6,145	5,867	1,118
JUVENILE	494	4,090	4,026	558
DIRECT APPEALS	251	246	192	311
POST CONVICTION RELIEF (27,26 ETC.)	92	231	187	130
OTHER	132	1,872	1,718	286
TOTAL	4,791	21,621	20,810	5,602

General Information

ACTUAL TRIALS:

Jury 307 Non-Jury 1,327 OTHER 41 TOTAL 1,675

GUILTY PLEAS:

0

O

O

To ORIGINAL CHARGE 6,368

To REDUCED CHARGE 1,482

OTHER

____46

FELONY CASES BOUND OVER FOR TRIAL: 3,496

PRELIMINARY HEARINGS CONDUCTED: 3,917

OTHER HEARINGS (E.G., PROBATION, EXTRADITION, MOTION):

4,374

ADDITIONAL COURT APPEARANCES:

27,945

APPENDIX III Public Defender Data, 5th Circuit

CATEGORY	BEGINNING	ASSIGNED	DISPOSED	PENDING AT END
FELONY	73	216	193	96
MISDEMEANOR	16	150	142	24
JUVENILE	0	35	35	0
DIRECT APPEALS	11	1	3	9
POST CONVICTION RELIEF (27.25 ETC.)	4	7	4	7
OTHER	0	95	80	15
TOTAL	104	504	457	151

General Information

ACTUAL TRIALS:

JURY 5 NON-JURY 49 OTHER 0 TOTAL 54

GUILTY PLEAS:

To ORIGINAL CHARGE 89

To REDUCED CHARGE 66

OTHER

FELONY CASES BOUND OVER FOR TRIAL: 105

PRELIMINARY HEARINGS CONDUCTED: 67

OTHER HEARINGS (E.G., PROBATION,

EXTRADITION, MOTION):

166

ADDITIONAL COURT APPEARANCES:

398_

APPENDIX III Public Defender Data, 6th Circuit

CATEGORY	BEGINAING	ASSIGNED	DISPOSED	PENDING AT END
FELONY	22	87	87	22
MISDEMEANOR	6	76	74	8
JUVENILE	3	12	15	0
DIRECT APPEALS	O	2	0	2
POST CONVICTION RELIEF (27,26 ETC.)	6	3	5	4
OTHER	1	30	27	4
TOTAL	38	210	208	40

General Information

ACTUAL TRIALS: JURY 3 Non-JURY 6 OTHER 5 TOTAL 14

GUILTY PLEAS: To ORIGINAL CHARGE 51

To REDUCED CHARGE 23
OTHER 0

FELONY CASES BOUND OVER FOR TRIAL: 38

PRELIMINARY HEARINGS CONDUCTED: 28

OTHER HEARINGS (E.G., PROBATION,

EXTRADITION, MOTION):

ADDITIONAL COURT APPEARANCES: 174

APPENDIX III
Public Defender Data, 7th Circuit

CATEGORY	BEGINAING	ASSIGNED	DISPOSED	PENDING AT END
FELONY	57	457	396	118
MISDEMEANOR	9	46	29	26
JUVENILE	0	52	52	0
DIRECT APPEALS	4	3	3	4
POST CONVICTION RELIEF (27.26 FTC.)	2	4	3	3
OTHER	0	1	1	0
TOTAL	72	563	484	151

General Information

ACTUAL TRIALS: JURY 14 NON-JURY 0 OTHER 0 TOTAL 14

GUILTY PLEAS: TO ORIGINAL CHARGE 34

To REDUCED CHARGE 77
OTHER 0

FELONY CASES BOUND OVER FOR TRIAL: 82

PRELIMINARY HEARINGS CONDUCTED: 11

OTHER HEARINGS (E.G., PROBATION,

EXTRADITION, MOTION): 26

ADDITIONAL COURT APPEARANCES: 33

APPENDIX III Public Defender Data, ______ Circuit

CATEGORY	PENDING BEGINNING	ASSIGNED	DISPOSED	PENDING AT END
FELONY	66	179	185	60
MISDEMEANOR	30	69	82	17
JUVENILE	3	7	6	4
DIRECT APPEALS	0	3	1	2
POST CONVICTION RELIEF (27.26 ETC.)	0	1	0	1
OTHER	0	4	4	0
TOTAL	99	263	278	84

General Information

ACTUAL TRIALS: JURY 1 NON-JURY 5 OTHER 0 TOTAL 6

GUILTY PLEAS: TO ORIGINAL CHARGE 102

To REDUCED CHARGE 4

FELONY CASES BOUND OVER FOR TRIAL: 66
PRELIMINARY HEARINGS CONDUCTED: 9

OTHER HEARINGS (E.G., PROBATION,

EXTRADITION, MOTION): 50

ADDITIONAL COURT APPEARANCES: 478

APPENDIX III

Public Defender Data, 11th Circuit

CATEGORY	BEGINNING	ASSIGNED	DISPOSED	PENDING AT END
FELONY	147	422	372	197
MISDEMEANOR	77	232	180	129
JUVENILE	13	32	24	21
DIRECT APPEALS	11	8	4	15
POST CONVICTION RELIEF (27.26 ETC.)	5	4	2	7
OTHER	2	1	1	2
TOTAL	255	699	583	371

General Information

ACTUAL TRIALS: JURY 6 Non-JURY 7 OTHER 0 TOTAL 13

GUILTY PLEAS: TO ORIGINAL CHARGE 89

To reduced charge 68
Other 0

FELONY CASES BOUND OVER FOR TRIAL: 153
PRELIMINARY HEARINGS CONDUCTED: 90

OTHER HEARINGS (E.G., PROBATION,

EXTRADITION, MOTION): 6

ADDITIONAL COURT APPEARANCES: 1,448

APPENDIX III Public Defender Data, 13th Circuit

CATEGORY	BEGYNNYNG	ASSIGNED	DISPOSED	PENDING AT END
FELONY	61	428	407	82
MISDEMEANOR	25	365	348	42
JUVENILE	3	80	80	3
DIRECT APPEALS	4	15	9	10
POST CONVICTION RELIEF (27.26 ETC.)	4	18	11	11 ·
OTHER	11	157	162	6
TOTAL	108	1,063	1,017	154

General Information

JURY 17 NON-JURY 49 OTHER O TOTAL 66 ACTUAL TRIALS:

To ORIGINAL CHARGE 225 GUILTY PLEAS:

> To REDUCED CHARGE 175 OTHER

FELONY CASES BOUND OVER FOR TRIAL: 158

PRELIMINARY HEARINGS CONDUCTED:

OTHER HEARINGS (E.G., PROBATION,

232

EXTRADITION, MOTION): 709 ADDITIONAL COURT APPEARANCES:

APPENDIX III Public Defender Data, 14th Circuit

CATEGORY	PENDING BEGINNING	ASSIGNED	DISPOSED	PENDING AT END
FELONY	19	137	130	26
MISDEMEANOR	0	41	36	5
JUVENILE	0	18	17	1
DIRECT APPEALS	3	3	3	3
POST CONVICTION RELIEF (27.26 etc.)	.1	30	26	5
OTHER	7	15	17	5
TOTAL	30	244	229	45

General Information

Jury 4 Non-Jury 3 OTHER O TOTAL 7 ACTUAL TRIALS:

GUILTY PLEAS: To ORIGINAL CHARGE 55

To REDUCED CHARGE 14

OTHER

FELONY CASES BOUND OVER FOR TRIAL: 53

PRELIMINARY HEARINGS CONDUCTED:

OTHER HEARINGS (E.G., PROBATION,

EXTRADITION, MOTION):

265 ADDITIONAL COURT APPEARANCES:

APPENDIX III Public Defender Data, 16th Circuit

CATEGORY	BEGINAING	ASSIGNED	DISPOSED	PENDING AT END
FELONY	382	1,138	1,103	417
MISDEMEANOR	0	. 18	18	0
JUVENILE	52	1,523	1,478	97
DIRECT APPEALS	52	66	34	84
POST CONVICTION RELIEF (27.26 ETC.)	7	24	20	11
OTHER	0	14	12	2
TOTAL	493	2,783	2,665	611

General Information

ACTUAL TRIALS: JURY 52 NON-JURY 29 OTHER 0 TOTAL 81

GUILTY PLEAS: To ORIGINAL CHARGE 446

To REDUCED CHARGE 205
OTHER 1

PRELIMINARY HEARINGS CONDUCTED: 1.590

OTHER HEARINGS (E.G., PROBATION,

EXTRADITION, MOTION):

ADDITIONAL COURT APPEARANCES: 101

APPENDIX III
Public Defender Data, _____ Circuit

CATEGORY	BEGINNING	ASSIGNED	DISPOSED	PENDING AT END
FELONY	51	154	125	80
MISDEMEANOR	17	92	74	35 · ·
JUVENILE	o `	0	0	0
DIRECT APPEALS			1	1. 1. 1. 1. 1. 1. 1. 1. 1. 1. 1. 1. 1. 1
POST CONVICTION RELIEF (27.26 ETC.)	6	19	10	15
OTHER	15	15	9	21
TOTAL	90	281	219	152

General Information

ACTUAL TRIALS: JURY 5 NON-JURY 10 OTHER 0 TOTAL 15

GUILTY PLEAS: To ORIGINAL CHARGE 111

To reduced charge 2

Other 3

FELONY CASES BOUND OVER FOR TRIAL: 66

PRELIMINARY HEARINGS CONDUCTED: 18

OTHER HEARINGS (E.G., PROBATION,

EXTRADITION, MOTION):

10 245

ADDITIONAL COURT APPEARANCES:

.

Ó

O

0

0

()

0

0

0

0

0

xiii

xii

APPENDIX III Public Defender Data, 20th Circuit

0

()

CATEGORY	BEGINNING	ASSIGNED	DISPOSED	PENDING AT END
FELONY	67	134	124	77
MISDEMEANOR	24	99	79	44
JUVENILE	2	14	6	10
DIRECT APPEALS	1/	2	1	2
POST CONVICTION RELIEF (27.25 ETC.)	2	2	3	.
OTHER	3	45	37	11
TOTAL	99	296	250	145

General Information

JURY 3 NON-JURY 3 OTHER 0 TOTAL 6 ACTUAL TRIALS:

To ORIGINAL CHARGE 87 GUILTY PLEAS:

To REDUCED CHARGE 12

OTHER

FELONY CASES BOUND OVER FOR TRIAL: 51

PRELIMINARY HEARINGS CONDUCTED:

OTHER HEARINGS (E.G., PROBATION,

39 EXTRADITION, MOTION):

ADDITIONAL COURT APPEARANCES:

317

APPENDIX III Public Defender Data, 21st Circuit

CATEGORY	BEGINNING	ASSIGNED	DISPOSED	PENDING AT END
FELONY	513	1,416	1,393	536
MISDEMEANOR	300	658	673	285
JUVENILE	183	197	132	248
DIRECT APPEALS	17	30	13	34
POST CONVICTION RELIEF (27.26 ETC.)	8	35	33	10
OTHER	0	4	4	0
TOTAL	1,021	2,340	2,248	1,113

General Information

JURY 42 NON-JURY 164 OTHER 34 TOTAL 240 ACTUAL TRIALS:

To ORIGINAL CHARGE 760 GUILTY PLEAS:

To REDUCED CHARGE 178

OTHER

FELONY CASES BOUND OVER FOR TRIAL: 290

PRELIMINARY HEARINGS CONDUCTED:

OTHER HEARINGS (E.G., PROBATION, EXTRADITION, MOTION):

1,455 ADDITIONAL COURT APPEARANCES:

xiv

APPENDIX III Public Defender Data, 22nd Circuit

0

0

0

0

0

CATEGORY	BEGINAING	ASSIGNED	DISPOSED	PENDING AT END
FELONY	940	2,795	2,895	840
MISDEMEANOR	150	3,616	3,494	272
JUVENILE	210	2,029	2,095	144
DIRECT APPEALS	113	74	80	107
POST CONVICTION RELIEF (27.26 ETC.)	26	46	45	27
OTHER	58	1,219	1,128	149
TOTAL	1,497	9,779	9,737	1,539

General Information

Jury 112 Non-Jury 906 OTHER 2 TOTAL 1,020 ACTUAL TRIALS:

To ORIGINAL CHARGE 3,480 GUILTY PLEAS:

To REDUCED CHARGE ___329 26 OTHER

FELONY CASES BOUND OVER FOR TRIAL: 1,041

PRELIMINARY HEARINGS CONDUCTED:

OTHER HEARINGS (E.G., PROBATION,

1,825

EXTRADITION, MOTION): 18,063 ADDITIONAL COURT APPEARANCES:

APPENDIX III Public Defender Data, 23rd Circuit

CATEGORY	BEGINAING	ASSIGNED	DISPOSED	PENDING AT END
FELONY	100	190	189	101
MISDEMEANOR	15	87	71	31
JUVENILE	6	15	20	1
DIRECT APPEALS	2	3	1	4
POST CONVICTION RELIEF (27.26 FTC.)	1	3	. 1	3
OTHER	24	145	112	57
TOTAL	148	443	394	197

General Information

ACTUAL TRIALS: JURY 6 NON-JURY 2 OTHER O TOTAL 8

GUILTY PLEAS: To ORIGINAL CHARGE 138

> To REDUCED CHARGE 49 OTHER

FELONY CASES BOUND OVER FOR TRIAL:__ PRELIMINARY HEARINGS CONDUCTED: 59

OTHER HEARINGS (E.G., PROBATION,

EXTRADITION, MOTION): ADDITIONAL COURT APPEARANCES: 47

APPENDIX III Public Defender Data, 24th Circuit

CATEGORY	BEGINAING	ASSIGNED	DISPOSED	PENDING AT END
FELONY	76	272	225	123
MISDEMEANOR	42	136	118	60
JUVENILE	12	36	23	25
DIRECT APPEALS	6	5	3	8
POST CONVICTION RELIEF (27.25 ETC.)	1	9	3	7
OTHER	0	1	0	1
TOTAL	137.	459	372	224

General Information

JURY 5 NON-JURY 33 OTHER 0 TOTAL 38 ACTUAL TRIALS:

To ORIGINAL CHARGE 139 GUILTY PLEAS:

To REDUCED CHARGE __65 OTHER

FELONY CASES BOUND OVER FOR TRIAL: 132 PRELIMINARY HEARINGS CONDUCTED:

OTHER HEARINGS (E.G., PROBATION, EXTRADITION, MOTION):

198 ADDITIONAL COURT APPEARANCES:

APPENDIX III Public Defender Data, 25th Circuit

CATEGORY	BEGINNING	ASSIGNED	DISPOSED	PENDING AT END
FELONY	225	311	338	198
MISDEMEANOR	56	181	170	67
JUVENILE	4	8	10	2
DIRECT APPEALS	9	10	13	6
POST CONVICTION RELIEF (27.26 ETC.)	3	10	6	7
OTHER	2	2	4	Ó
TOTAL	299	522	541	280

General Information

JURY 11 NON-JURY 13 OTHER 0 TOTAL 24 ACTUAL TRIALS:

GUILTY PLEAS: To ORIGINAL CHARGE 104

To REDUCED CHARGE ___46 OTHER

FELONY CASES BOUND OVER FOR TRIAL: 113

PRELIMINARY HEARINGS CONDUCTED:

OTHER HEARINGS (E.G., PROBATION,

0

O

0

EXTRADITION, MOTION): 30

257 ADDITIONAL COURT APPEARANCES:

APPENDIX III Public Defender Data, _____ Circuit

CATEGORY	BEGINATING	ASSIGNED	DISPOSED	PENDING AT END
FELÒNY	67	249	247	69
MISDEMEANOR	26	80	87	19
JUVENILE	2	0	2	0
DIRECT APPEALS	13	5	11	7
POST CONVICTION RELIEF (27.26 etc.)	3	8	3	8
OTHER	0	22	20	2
TOTAL	111	364	370	105

General Information

JURY 14 NON-JURY 5 OTHER 0 TOTAL 19 ACTUAL TRIALS:

To ORIGINAL CHARGE 108 GUILTY PLEAS:

To REDUCED CHARGE __75 OTHER

() () ()

FELONY CASES BOUND OVER FOR TRIAL: 53 PRELIMINARY HEARINGS CONDUCTED:

OTHER HEARINGS (E.G., PROBATION, 233

EXTRADITION, MOTION): ADDITIONAL COURT APPEARANCES:

506

APPENDIX III Public Defender Data, 32nd Circuit

CATEGORY	BEGINNING	ASSIGNED	DISPOSED	PENDING AT END
FELONY	30	170	163	37
MISDEMEANOR	21	124	123	22
JUVENILE	0	6	6	0
DIRECT APPEALS	1	10	4	7
POST CONVICTION RELIEF (27.26 etc.)	10	6	13	3
OTHER	9	60	65	4
TOTAL	71	376	374	73

General Information

ACTUAL TRIALS: JURY 3 NON-JURY 2 OTHER 0 TOTAL 5

To ORIGINAL CHARGE 125 GUILTY PLEAS:

TO REDUCED CHARGE OTHER

FELONY CASES BOUND OVER FOR TRIAL: PRELIMINARY HEARINGS CONDUCTED:

OTHER HEARINGS (E.G., PROBATION,

EXTRADITION, MOTION): 61

ADDITIONAL COURT APPEARANCES: 69

APPENDIX III

Public Defender Data, 34th Circuit

CATEGORY	BEGINNING	ASSIGNED	DISPOSED	PENDING AT END
FELONY	86	282	248	120
MISDEMEANOR	26	75	69	32
JUVENILE	1	26	25	2
DIRECT APPEALS	3	5	2	6
POST CONVICTION RELIEF (27.26 ETC.)	3	2	5	o .
OTHER	0	42	35	7
TOTAL	119	432	384	167

General Information

ACTUAL TRIALS: JURY 4 NON-JURY 41 OTHER 0 TOTAL 45

GUILTY PLEAS: TO ORIGINAL CHARGE 225

OTHER ______O

FELONY CASES BOUND OVER FOR TRIAL: 193
PRELIMINARY HEARINGS CONDUCTED: 127

OTHER HEARINGS (E.G., PROBATION,

EXTRADITION, MOTION): 63

ADDITIONAL COURT APPEARANCES: 817

APPENDIX IV

GUIDELINES/INSTRUCTIONS FOR COMPLETION OF PUBLIC DEFENDER MONTHLY CASELOAD REPORT

Category of Case:

0

Listed categories of cases are basically selfexplanatory. Each case should be listed only once--for
example, an appeal should not be listed as a felony case and
an appeal but as an appeal only. The category of "Other"
cases should not be used unless a specific case cannot be
listed within one of the established categories; examples of
such reported cases are writs, hearings, grand jury
proceedings, etc., which are not reported in another
category. Cases are to be reported by cases and not by
individual count, charge, etc.

Pending Beginning:

This number should be the same as the "Pending at End" reported for the previous month. Cases listed as "Pending Beginning" are to be those active cases assigned to the Public Defender office which have not been reported as dispositions. If a discrepancy exists between the number shown pending at the end of one period and that shown pending at the beginning of the following period, it must be explained on an attached sheet.

Assigned:

0

0

0

All cases assigned by a court to the Public Defender office for appropriate action. Assigned cases are reported only for the month in which they are assigned and are to be reported by case rather than by count.

Disposed:

All cases for which the Public Defender office has no further obligation. If a case is removed from the Public Defender Caseload, it is reported as disposed even though final disposition of the case in the judicial system has not yet occurred.

Pending at End:

This number represents all cases for which the Public Defender is responsible and have not been reported as dispositions. The listed number (the same as physical cases present) is determined by adding assigned cases (A) to cases pending (PB) and subtracting cases disposed (D). PB+A-D=PE.

0

()

0

0

0

0

General Information:

Requested information in this section of the report is not limited to disposed cases only. In addition to satisfying statutory reporting requirements for "type of representation", the general information should more clearly indicate the workload of an office than is done by simple listing of the caseload. The information requested is for the reporting month only, information in previous months is not to be included.

Most requested information, both caseload and general, is self-explanatory. Some specific matters need more detailed explanation:

Cases reported as disposed by the public defender office but not by courts include dispositions by entry of other attorney, inactive cases, withdrawal of defender, etc., but do not include cases wich are appealed or transferred after disposition is reported.

The number of trials reported is to be the number of trials actually conducted. Preliminary hearings are not to be reported as non-jury trials. A single trial, ncompassing several matters, counts or days, is to be reported as one trial.

The number of guilty pleas reported is to be the actual number of pleas. If a defendant enters two separate pleas, two pleas are to be reported.

The number of felony cases bound over for trial is to include cases involving waivers of preliminary hearings as well as cases going to circuit court after a preliminary hearing was conducted. A case with several counts is to be reported as one case; if there are dismissals, guilty pleas or other dispositions but with one or more counts bound over, one case is to be reported as bound over. By counting only cases bound over, the number of cases going from associate circuit court can be shown separately from the total number of cases.

Preliminary hearings are to be reported by the actual number of preliminary hearings conducted.

Preliminaries are not to also be reported as trials, additional court appearances, other hearings or in any other category.

Other hearings include all hearings other than preliminary hearings, but reported numbers are not to include items reported in other categories. Some examples of these hearings are motions, extradition hearings and probation hearings. If a juvenile hearing is reported in the category of other hearings, it is

APPENDIX IV

also not to be reported as a trial.

Additional court appearances are those court appearances that aren't reported in another category, but do require the physical presence of the defender. Examples of additional court appearances are arraignments, separate sentencing procedures, etc.

All reported information is not to duplicate previously reported information or information reported in another category. For example, a trial beginning in one month and ending in another month, is not to be reported as a trial for each month; a defendant with multiple cases is not to be counted separately for each case or in each month. The number of trials, defendants, etc., when totaled at the end of the reporting year should represent an accurate annual amount.

Upon completion of the form, the sheet can be folded, stapled, stamped, return address entered, and mailed; a separate envelope is not needed.

If this form works in the manner hoped and expected, there should be no need for annual reports or auxiliary reports except for specific requests by the Public Defender Commission.

The following definitions are derived from state statutes, when possible, and are to be utilized when completing the report.

xxiv

XXV

APPENDIX IV

Applicable Definitions

- 1. Assigned Cases
 Those cases assigned by a court to the public defender office, "Cases" are cases as specified by the assigning court; cases are not listed by individual count, charge, indictment, etc.
- 2. Disposed Cases
 Those cases for which the public defender office has no further obligation. Cases reassigned to other offices or other attorneys are considered dispositions. Cases which no longer require active participation by the public defender office are considered dispositions.

0

 \bigcirc

- 3. Pending Cases
 Those cases which, after assignment to the public defender office, have not been disposed and are thus part of the active caseload.
- 4. Associate Circuit Courts
 Those divisions of circuit court presided over by an associate circuit judge; prior to January 2, 1979 were known as magistrate courts.
- 5. Circuit Courts
 The basic trial courts in the state; presided over by a circuit judge.
- 6. Other Courts
 All courts, both state and federal, which are not circuit or associate circuit courts (includes appellate courts and supreme courts).
- 7. Felony
 Any crime so designated by statute or if persons convicted thereof may be sentenced to death or imprisonment for a term which is in excess of one year.
- 8. Misdemeanor
 Any crime so designated by statute or if persons convicted thereof may be sentenced to imprisonment for a term of which the maximum is one year or less.
- 9. Juvenile
 Generally, those offenses for which the defendant is under 17 years of age unless the court rules that the defendant is to be judicially considered an adult.

APPENDIX IV

- 10. Appeal Direct attack on conviction.
- 11. Post Conviction Relief (27.26, etc.)

 Collateral attack (civil in nature) on the imposition of an alleged unlawful sentence; the conviction may be only indirectly attacked.
- 12. Grand Jury Hearings
 All proceedings conducted by a grand jury.
- 13. Defendant
 Party against whom a crime or crimes is charged and has been assigned to public defender for legal representation.
- 14. Trial Proceedings in open court after the pleadings are finished, down to and including the rendition of the verdict.
 - a. Jury Trial: Trial in which a verdict is rendered by a jury.
 - b. Non-Jury Trial: Trial in which a verdict is rendered by a judge.
 - c. Other Trials: Trial which is terminated prior to rendering of verdict. Examples include mistrials, plea prior to verdict and incomplete trials (death of defendants, etc.).
- Proceedings dealing with a wide range of matters (evidentiary hearings, motions, etc.) which differ from trials in that hearings do not usually result in final adjudication or verdicts.
- 16. Pleas Confessions of guilt in open court.
- 17. Writs
 Commands issuing from a court of justice.

APPENDIX IV

Glossary of Other Terms

ASSIGNMENT/DISPOSITION RATIO - describes the proportion of cases assigned to a public defender in relationship to the number disposed. The ratio "one to .93", for example, expresses assignments as "one". If the second number is greater than one, backlog of cases is being reduced. If the number is less than one, as shown in the example, a backlog is being produced.

COST DATA - All data on program costs are based upon expenditures for the period from July 1, 1979 through June 30, 1980.

COST PER CASE - This figure is computed by dividing the total program expenditures from July 1, 1979 through June 30, 1980 by the number of disposed cases.

EXPENSES AND EQUIPMENT - Includes office supplies, contracts for professional assistance, printing, postage, travel, telephone and purchase or repair of office equipment.

()

6

LEGAL FTE - The data is based upon the monthly payrolls of the public defenders and assistant public defenders and refers to full-time equivalent legal staff. The FTE figure represents the total number of legal staff paid per month divided by twelve.

PERSONAL SERVICE - Services rendered by the employees of the public defender offices.

APPENDIX V

Public Defender Caseload Report

Felony Misdemeanor Juvenile Direct Appeals Post Conviction Relief (27.26 etc.)	그는 그는 살 때문에는 걸었다.	ROUGH, 1980		ed by	
Misdemeanor Juvenile Direct Appeals Post Conviction Relief (27.26 etc.) Other Total for Month NOTE: Caseloads are to be reported by cases — not by counts, charges, indictm GENERAL INFORMATION Actual Trials: Associate Circuit Court: Jury Non-Jury Other Total: To original charge: Other pleas: (please define To reduced felony: To reduced misdemeanor plea: (please define To reduced misdemeanor: Felony cases bound over for trial: Preliminary hearings conducted: Other hearings (e.g., probation, extradition, motion): Additional court appearances: Number of defendants (disposed cases only): Number of cases reported as disposed by the public defender which are not	Category	Pending Beginning	Assigned	Disposed	Pending
Direct Appeals Post Conviction Relief (27.26 etc.) Other Total for Month NOTE: Caseloads are to be reported by cases — not by counts, charges, indictm GENERAL INFORMATION Actual Trials: Associate Circuit Court: Jury Non-Jury Other Toure Sury Non-Jury Other Sury Non-Jury Other Toure Sury Non-Jury Non-Jury Other Toure Sury N	Felony				
Direct Appeals Post Conviction Relief (27.26 etc.) Other Total for Month NOTE: Caseloads are to be reported by cases — not by counts, charges, indictm GENERAL INFORMATION Actual Trials: Associate Circuit Court: Jury Non-Jury Other Touried Court Court: Jury Non-Jury Other Touried Court Court: Jury Non-Jury Other Touried Court	Misdemeanor				
Post Conviction Relief (27.26 etc.) Other Total for Month NOTE: Caseloads are to be reported by cases — not by counts, charges, indictm GENERAL INFORMATION Actual Trials: Associate Circuit Court: Jury Non-Jury Other Tocincuit Court: Jury Non-Jury Other Tocincuit Court: Jury Non-Jury Other Tocal: Other pleas: (please define To reduced felony: To reduced misdemeanor plea: (please define To reduced misdemeanor: Preliminary hearings conducted: Other hearings (e.g., probation, extradition, motion): Additional court appearances: Number of defendants (disposed cases only): Number of cases reported as disposed by the public defender which are not	Juvenile				
Other Total for Month NOTE: Caseloads are to be reported by cases — not by counts, charges, indictm GENERAL INFORMATION Actual Trials: Associate Circuit Court: Jury Non-Jury Other Touries Other pleas: (please define Touries To	Direct Appeals				
Other Total for Month NOTE: Caseloads are to be reported by cases — not by counts, charges, indictm GENERAL INFORMATION Actual Trials: Associate Circuit Court: Jury Non-Jury Other Tourit Court: Jury Non-Jury Other Tourit Court: Jury Non-Jury Other Tourit Court: Jury Non-Jury Other Tourit: Other pleas: To original charge: Other pleas: (please define To reduced felony: To reduced misdemeanor: Felony cases bound over for trial: Preliminary hearings conducted: Other hearings (e.g., probation, extradition, motion): Additional court appearances: Number of defendants (disposed cases only): Number of cases reported as disposed by the public defender which are not		:			
NOTE: Caseloads are to be reported by cases — not by counts, charges, indictm GENERAL INFORMATION Actual Trials: Associate Circuit Court: Jury Non-Jury Other Toure Jury Non-Jury Non-J	Other				
NOTE: Caseloads are to be reported by cases — not by counts, charges, indictm GENERAL INFORMATION Actual Trials: Associate Circuit Court: Jury Non-Jury Other Toure Jury Non-Jury Non-J	Total for Month				
Felony charge, misdemeanor plea:	Circu	it Court: Ju	ry Non-,	Jury Othe	er To
Felony cases bound over for trial: Preliminary hearings conducted: Other hearings (e.g., probation, extradition, motion): Additional court appearances: Number of defendants (disposed cases only): Number of cases reported as disposed by the public defender which are not	Circu: All O Total:	lt Court: Ju ther Courts: Ju Ju	Non-	Jury Othe Jury Othe Jury Othe	er To er To
Preliminary hearings conducted: Other hearings (e.g., probation, extradition, motion): Additional court appearances: Number of defendants (disposed cases only): Number of cases reported as disposed by the public defender which are not	Circu: All Of Total: Guilty Pleas: To or: Felony To red	tt Court: Ju ther Courts: Ju ginal charge: charge, misdemeanor pl uced felony:	Non Non Non Non Other ple	Jury Other	er To er To
Other hearings (e.g., probation, extradition, motion): Additional court appearances: Number of defendants (disposed cases only): Number of cases reported as disposed by the public defender which are not	Circu: All Of Total: Guilty Pleas: To ori Felony To red To red	ther Courts: Juginal charge: charge, misdemeanor pluced felony: uced misdemeanor:	Non Non Non Non Other ple	Jury Other	er To er To
Additional court appearances:	Circu: All Of Total: Guilty Pleas: To ori Felony To red Felony cases bound ove	ther Courts: Justiner Courts: Justiner Courts: Justine	Non Non Non Non Other ple	Jury Other	er To er To
Number of cases reported as disposed by the public defender which are not	Circu: All Of Total: Guilty Pleas: To or: Felony To red To red Felony cases bound ove Preliminary hearings o	it Court: Ju ther Courts: Ju Ju ginal charge: charge, misdemeanor pl uced felony: uced misdemeanor: r for trial: onducted:	nry Non-	Jury Other	er To er To
Number of cases reported as disposed by the public defender which are not actually disposed by the courts:	Circu: All Of Total: Guilty Pleas: To ori Felony To red To red Felony cases bound ove Preliminary hearings co	ther Courts: Juginal charge: charge, misdemeanor pluced felony: uced misdemeanor: r for trial: onducted: probation, extradition,	nry Non-	Jury Other	er To er To
	Circu: All Of Total: Guilty Pleas: To ori Felony To red To red Felony cases bound ove Preliminary hearings c Other hearings (e.g., Additional court appea	ther Courts: Juginal charge: charge, misdemeanor pluced felony: uced misdemeanor: r for trial: onducted: probation, extradition, rances:	nry Non-	Jury Other	er To er To
뇬쳁궦궦궦궦궦궦궦궦궦궦궦궦궦궦궦궦궦궦궦궦궦궦궦궦궦궦궦궦궦궦궦궦궦궦궦궦	Circu: All On Total: Guilty Pleas: To ori Felony To red To red Felony cases bound ove Preliminary hearings c Other hearings (e.g., Additional court appea Number of defendants (it Court: Ther Courts: Juginal charge: charge, misdemeanor pluced felony: uced misdemeanor: r for trial: onducted: probation, extradition, rances: disposed cases only): ed as disposed by the pro-	motion):	Jury Other	er To er To ease define
。这一种大大是最大的,这一是一种被人提出,你只要做你的人,我们就不知识,也是你的人,我们也不是你的人,我们还不是不是,只有人的人,这个人,我们的人,只是你们不知	Circu: All On Total: Guilty Pleas: To ori Felony To red To red Felony cases bound ove Preliminary hearings c Other hearings (e.g., Additional court appea Number of defendants (it Court: Ther Courts: Juginal charge: charge, misdemeanor pluced felony: uced misdemeanor: r for trial: onducted: probation, extradition, rances: disposed cases only): ed as disposed by the pro-	motion):	Jury Other	er To

xxviii

xxix

0 APPENDIX VI Please follow carefully the in-structions outlined on the re-REQUEST FOR PAYMENT OF FEES AND EXPENSES 0 FOR APPOINTED COUNSEL SERVICES verse side of the pink copy. Type of Case as Circuit Or County Of Original STATE OF MISSOURI ☐ Mindoma Date of Final Disp 0 Amount Date Item OFFICE OF STATE COURTS ADMINISTRATOR The following people help administer the public defender and appointed counsel program. Contact them for further information. Direct correspond-O Description of Services Rendered (use additional sheet if a lours Out \$15.00 Per Q \$20.00 Per Public Defender Commission 1105 R. Southwest Boulevard Jefferson City, MO 65101 O Call 314-751-4377 to reach: 0 O William Abrams Budget Director O Lorri Shurtleff Public Defender Administrator C I hereby certify the above are expenses incurred and services rendered in serving as Appointed Counsel in said case: To Be Completed By Judge Of Court In Which Disposition Occurred Hrs. x \$15.00 = 0 Total Expenses For Services Randered and Expenses Incurred Firm Tax ID # Form prepared pursuant to Supreme Court Order of February 25, 1974, PLEASE PROVIDE ALL REQUESTED INFORMATION WHITE, YELLOW AND GREEN COPIES TO ST. CT. ADM. XXX

£3

END