
ncjrs

This microfiche was produced from documents received for inclusion in the NCJRS data base. Since NCJRS cannot exercise control over the physical condition of the documents submitted, the individual frame quality will vary. The resolution chart on this frame may be used to evaluate the document quality.



MICROCOPY RESOLUTION TEST CHAR NATIONAL BUREAU OF STANDARDS-1963-A

Microfilming procedures used to create this fiche comply with the standards set forth in 41CFR 101-11.504.

Points of view or opinions stated in this document are those of the author(s) and do not represent the official position or policies of the U. S. Department of Justice.

DATE FILMED

2-10-82

National Institute of Justice

United States Department of Justice Washington, D.C. 20531

Ial Association of State

Statistical Analysis

CRIMINAL JUSTICE STATISTICS ASSOCIATION, INC.

STATUS OF

OFFENDER BASED TRANSACTION STATISTICS (OBTS)

SYSTEM DEVELOPMENT IN THE STATES

42908

August, 1981

U.S. Department of Justice National Institute of Justice

This document has been reproduced exactly as received from the person or organization originating it. Points of view or opinions stated in this document are those of the authors and do not necessarily represent the official position or policies of the National Institute of Justice.

Permission to reproduce this control material has been presented by

Public Domain, Bureau of Statistics, U.S. Dept. of Justig

to the National Criminal Justice Reference Service (NCJRS).

Further reproduction outside of the NCJRS system requires permission of the constant owner.

STATUS OF OFFENDER BASED TRANSACTION
STATISTICS (OBTS) SYSTEM DEVELOPMENT
IN THE STATES

Principal Author Rita Folan

with contributions by Michel A. Lettre

A Publication of:

Criminal Justice Statistics Association, Inc.

Michel A. Lettre, Project Director (1/80 - 2/81) Rita Folan, Project Director (4/81 - Present) Owen Dall, Research Analyst Adele Ellis, Administrative Assistant

> 444 N. Capitol Street Suite 305 Washington, DC 20001

NCJRS

OCT 22 1381

ACQUISMO

This project was supported by Grant #79-SS-AX-0016 awarded by the Bureau of Justice Statistics, U.S. Department of Justice. Points of view or opinions expressed in this document represent the views of the authors and not necessarily the views of the Bureau of Justice Statistics.

ACKNOWLEDGEMENTS

This project was supported by Grant #79-SS-AX-0016 awarded by the Bureau of Justice Statistics. Under this grant, data was collected on the status of Offender Based Transaction Statistics (OBTS) system development in the states. Questionnaires were sent to the Statistical Analysis Center (SAC) Director in each state with a SAC and to the Criminal Justice Council (CJC) Director in each state without a SAC. These persons in turn coordinated the completion of the questionnaire with other appropriate people (e.g., law enforcement data system personnel) in their state.

This report summarizes the results of the survey. We would appreciate any comments and/or corrections on the report's contents. OBTS systems, while simple in concept, are difficult to implement and vary greatly from state to state. As such, completion as well as compilation of the questionnaire results was extremely difficult, particularly with respect to the manner of reporting, the tracking mechanisms used, as well as the timeliness of OBTS data reporting and file updates. We apologize for any misrepresentation of your states' responses and would appreciate your letting us know of any corrections.

Finally, we wish to thank those personnel in the states where a site visit was made for taking the time to meet with the CJSA project staff as well as in general all those who assisted in their states' completion of the questionnaire.

TABLE OF CONTENTS

<u>TITLE</u>	PAGI
INTRODUCTION	. 1
PART I: OVERVIEW OF THE DEVELOPMENT AND USE OF OFFENDER PROCESSING STATISTICS IN THE STATES	15
Section I: INFORMATION SYSTEM OVERVIEW	15
-OBTS and CCH Development	15
-Commitment of the States to Continue OBTS Development	17
-OBSCIS, SJIS, PROMIS System Status	20
SECTION II: OFFENDER STATISTICS DEVELOPMENT AND USE	35
-State Use of Various Methods to Generate Offender Processing Statistics - Aggregate Criminal Justice Processing Statistics, Offender Processing Statistics from Manual Files, Merging of Offender Oriented Data Bases	35
-State Interest in Questions on Offender Processing	40
-State Development of Capability to Perform Certain Classes of Analysis	42
-Relationship Between Questions on Offender Processing and Classes of Analysis	47
-Analytic Models Useful for Display of OBTS	47
-Issues or Concerns in the States Where Offender Statistics Have Played a Role in Formulating Policy Recommendations	49
PART II: OFFENDER BASED TRANSACTION STATISTICS (OBTS) SYSTEM DEVELOPMENT IN THE STATES	51
SECTION III: STAGE OF DEVELOPMENT OF OFFENDER BASED TRANSACTION STATISTICS	53
SECTION IV: MANNER OF REPORTING OBTS	55
SECTION V: OBTS TRACKING MECHANISM AND TRACKING ACCOUNT-ING UNIT	59
-OBTS Tracking Mechanism	61
-OBTS Tracking Accounting Unit	62

TITLE	PAGE
SECTION VI: OBTS CHARGE, OFFENSE AND DISPOSITION INFORMATION	65
-Charge and Disposition Tracking	65
-Offenses Reported	67
-Dispositions Reported	70
SECTION VII: OBTS DATA ELEMENTS	73
SECTION VIII: TIMELINESS OF OBTS DATA REPORTING AND FILE UPDATE	77
-Reporting Requirements	77
-Frequency and Timeliness of OBTS File Update	77
SECTION IX: COMPLETENESS OF OBTS DATA REPORTING	81
-Reporting of Arrests	81
-Reporting of Court Dispositions - Upper Court	83
-Reporting of Court Dispositions - Lower Court	83
SECTION X: OBTS DATA QUALITY CONTROL AND AUDITS	89
-Data Quality Control	89
-Field Staff	89
-Audits	91
SECTION XI: OBTS ANALYSIS	93
-OBTS Computerized Output Reports	93
-OBTS Data Users	9.3
-OBTS Analytic Reports	9.5
PART III: STATE EXAMPLES OF DIFFERENT APPROACHES TO OFFENDER PROCESSING STATISTICS DEVELOPMENT AND IMPLEMENTATION	97
A. OREGON: OBTS EXTRACTED FROM A CCH/REPORTING TO THE CCH IS VIA FORM	103

FITLE	PAGE
B. NEW YORK: OBTS IS EXTRACTED FROM THE CCH AND REPORTING TO THE CCH IS VIA FORM, OR BY DIRECT TERMINAL	
ENTRY (AND COMPUTER TO COMPUTER LINK)	113
C. PENNSYLVANIA: OBTS COLLECTED AS A BY-PRODUCT OF AGENCY MANAGEMENT INFORMATION SYSTEMS	121
APPENDICES	
APPENDIX A: SAMPLE QUESTIONNAIRE ON OFFENDER BASED TRANSACTION STATISTICS	

APPENDIX B: RESPONSE OF PUERTO RICO TO OBTS QUESTIONNAIRE

APPENDIX C: LISTING OF STATE GROUPINGS

FIGURES AND TABLES

TITLE		PAGE
PART I - SECTION		
Table I.1:	Overview of OBTS Development in the States	16
Figure I.lA:	Estimated Level of Federal Assistance Needed by the States in Order to Assure Continued OBTS Development	18
Figure I.lB:	Estimated Level of Support Existing in States for OBTS Development Should Fed- eral Assistance be Restricted at the Conclusion of on-going Funding	18
Figure I.2:	Dependency of States with Respect to OBTS Development on Continued Progress with Respect to CCH Development and Implementation	19
Figure I.3A:	Commitment of States to Providing the Resources Needed to Operate OBTS (or CCH if the Same)	21
Figure I.3B:	Commitment of States to Providing the Resources Needed for Generating OBTS Output Reports and Analyzing and Disseminating the Information Once OBTS is Operational	21
Table I.2A:	OBSCIS, SJIS, PROMIS System Status	22
Table I.2B:	Other Information Systems (County/ Statewide) in States Either Opera- tional or Under Development Which are or Could Contribute to OBTS Development	23
PART I - SECTION	11	
Figure II.1:	State Use of Offender Processing Statis- tics Developed by Various Means	36
Table II.1:	Development and Use of Offender Process- ing Statistics in the States by State Grouping	38
Table II.2:	Summary of State Responses Concerning the Questions They Felt Their State Would Have an Interest in Addressing, the Importance of OBTS in Addressing the Question and Other Data Bases That	
	are Important to Addressing the Question	41

TITLES		PAGE
Figure II.2:	Extent to Which the States/SACs are Performing, or Developing the Capacity to Perform Certain Types of Analysis	43
Table II.3:	Extent to Which States are Developing the Capacity to Perform Certain Types of Analysis by State Grouping	45
Table II.4:	Impact that a State OBTS Would Have on the Development of the Capacity to Per- form Certain Types of Analysis by State Grouping	46
Table II.5:	Frameworks for the Organization and Representation of Offender Processing Statistics That can Assist in Addressing the Question	48
Figure II.3:	State Rating of Certain Methods for Improving the Awareness of Analytic Techniques in Support of OBTS	50
PART II - SECTIO	ON III	
Table III.1:	Stage of Development of OBTS by Data Segment	54
PART II - SECTIO	ON IV	
Table IV.1:	Manner of Reporting OBTS	56
PART II - SECTIO	V. NO	
Table V.1:	OBTS Tracking Mechanism and OBTS Track- ing Account Unit	60
Figure V.l:	Difficulty Experienced by the States in Linking Together the Data Element Segments Associated With a Given Offender Processing	63
Figure V.2:	Difficulty Experienced by the States in Linking Multiple Trackings Associated With the Same Offender Together	63
PART II - SECTIO	N VI	
Table VI.1:	OBTS Charge Information - Charge(s) Included in File: Stages at Which Charge(s) are Reported	66
Table VI.2:	Inclusion of NCIC Codes on State OBTS Files	68

TIT LES		PAGE
Table VI.3:	Description of Offense Types Included in State Level OBTS Systems	69
Table VI.4:	Special Dispositions Reported to OBTS - Dispositions Excluded from OBTS	71
PART II - SECTIO	ON VII	
Table VII.l:	Data Elements Included in State OBTS	74
Table VII.2:	Description of Types of Court Segments (Separate-Lower & Upper Court, Combined) and Corrections Segments (e.g., Provide for More Than One Cycle) in State OBTS Data Bases	
PART II - SECTIO		76
Table VIII.1:	Requirements Governing the Reporting of Arrest and Disposition Information in Support of OBTS and the Timeliness With Which Disposition Events Must be Reported	78
Table VIII.2:	Frequency of OBTS File Update	80
PART II - SECTIO	ON IX	
Figure IX.1:	Estimated Level of Reporting of Arrest Data to State OBTS Files	82
Table IX.1:	Estimated Level of Arrests Reported to State OBTS Files	84
Figure IX.2A:	Estimated Level of Reporting of Final Upper Court Dispositions to State OBTS Files	85
Figure IX.2B:	Estimated Level of Reporting of Final Lower Court Dispositions to State OBTS Files	85
Table IX.2:	Estimated Level of Dispositions Reported to State OBTS	87
PART II - SECTION	X NC	
Table X.1:	Description of OBTS Data Quality Control Procedures by Component	90
PART II - SECTION	IX NC	
Table XI.1:	Description of Software Packages to be Used in Analysis and Display of OBTS/ Types of Reports to be Generated from OBTS Data	94

: ,, -

1 1

TITLE		PAGE
PART III		
Figure 0.1:	Sample OBTS Charge and Disposition Selection Criteria	100
PART III - A		
Figure A.l:	Oregon CCH/OBTS Form Flow	105
Figure A.2:	Example of Selection of OBTS Record and Charge and Disposition - Oregon	1.07
PART III - B		
Figure B.l:	New York OBTS/CCH Form Flow	114
Figure B.2:	Example of Selection of OBTS Record and Charge and Disposition Information - New York	117
PART III - C		
Figure C.l:	Pennsylvania OBTS Form Flow (Current and Proposed)	122
Figure C.2:	Selection of OBTS Records and Charge and Disposition (From Court Data Base) for NOBTS Tape Submission - Pennsylvania	126

INTRODUCTION

In September, 1980 the Criminal Justice Statistics Association, Inc. (CJSA) administered a survey on the status of Offender Based Transaction Statistics (OBTS) system development in the states. The purpose of the survey was two-fold: (1) to assess the status of OBTS development in the states and (2) to assess the level of analysis that can realistically be expected given current and planned data availability.

In theory an OBTS system is designed to track the movement of an offender from point of initial entry (e.g., arrest) to final departure or exit from the criminal justice system. The charge(s) leveled against the offender at the point of arrest, prosecutor or court filing, final court disposition, and corrections entry may be recorded as well as the disposition of each charge. Additionally, the dates of entry and exit from the system as well as dates at which intermediate processing events (e.g., pre-trial hearing) occur may be maintained so as to provide estimates of the elapsed time between events in an offender's processing.

When assessing the status of OBTS development several issues related to the various approaches to collecting OBTS data need to be addressed. One issue concerns the tracking mechanisms being used. In order to track an offender from point of entry (e.g., arrest) to final disposition or exit from the system requires the submission of data from various agencies: law enforcement, courts, corrections. Hence a mechanism must be developed which allows the records from the various agency files which are associated with a particular offender arrest incident to be linked. This may be done through the use of a multi-part form with a unique identification number which "follows" the offender as he moves through the system. Under this system, each agency records the events related to the offender's processing which occurred while the offender was under their jurisdiction (e.g., court clerk records charge(s) at court filing and disposition of each charge) and submits the appropriate part of the form to a central agency to be recorded on a

central data base. Alternatively, each agency may maintain separate automated management information systems which record information on offender processings but which use the same unique identification number on any records associated with a particular offender arrest. Data related to each offender processing may then be extracted from the separate management information systems and linked via the unique identification number in order to form a complete picture of an offender's processing through the criminal justice system. Alternatively, a state may choose to collect OBTS data on a sample of offenders by manually extracting data from the various agency files. How successful a state is in merging or tracking offender movement from one agency to another depends in large part on the cooperation of the agencies involved, and the compatibility of the data bases or record keeping procedures used by each agency.

Another criteria which should be addressed in assessing OBTS development concerns the data base accounting unit. That is, does each record or each form represent one charge leveled against an offender at arrest (charge accounting), those charges associated with a specific criminal incident for which the offender is accused as a result of the arrest (incident accounting), or all charges resulting from an arrest (offender accounting). If data is being extracted from separate agency systems, are the record accounting units of the various systems the same or compatible?

Additionally, the charge, disposition and sentence characterization of an offender arrest needs to be determined. For example, are the offender processings being described by the most serious charge at arrest and the resulting disposition (and where convicted, the sentence) associated with this charge; the most serious charge disposed of by the court and its disposition (and where convicted, the sentence); or the most serious charge with the most serious disposition (and sentence where convicted). Does the data base from which this information is extracted retain all the charges recorded against an offender at each stage or only the most serious according to one of the above characterizations?

The specific data elements which are being included in the OBTS

data bases should also be determined. The level of detail of the data elements included typically depends on the ability or willingness of the clerks to fill out the forms related to offender arrests, the data elements included in the individual agency systems, and/or the difficulty and cost associated with extracting these data elements and as such may vary from state to state.

Finally, the quality and reliability of the OBTS data collected should be assessed. That is, how timely is OBTS data reporting (e.g., how quickly are final court dispositions reported in support of an OBTS system) and subsequent file update (e.g., once received, how quickly are fingerprints etc. entered on the system); how complete is OBTS data reporting (e.g., what portion of required arrests are actually reported, what portion of required dispositions are actually reported).

As stated previously, the second, and perhaps more important, objective of the survey was to assess the level of analysis that can realistically be expected given current and planned data availability. The primary purpose of an OBTS system would appear to be to provide a comprehensive picture of offender processing in a state so as to be able to address issues of concern (e.g., prison overcrowding). Some states may be able to generate a comprehensive picture of offender processing dispositions from two or three information systems. However, it may not be practical for the state to literally merge or track offender movement from one agency to another. Hence in order to address this objective, it was felt to be important not only to determine the status of OBTS system development according to the criteria outlined above, but also to identify the types of issues, questions which the states are interested in addressing and to determine the types of information systems (in addition to OBTS systems) and data generally available in the states which can be used to address these questions on offender processing.

Description of Survey

Questionnaires were sent to the Statistical Analysis Center (SAC) Director in each state with a SAC (i.e. 40 states) and to the Criminal Justice Council (CJC) Director in each state without a SAC. These individuals were asked to coordinate the completion of the questionnaire with the appropriate people in their state.*

The questionnaire consisted of eleven sections. Only the first two sections were applicable if a state was not currently operating or developing a state OBTS or did not have active plans to develop a state OBTS. States with an OBTS in the planning, design, development, implementation or operational stages were asked to complete all sections of the questionnaire.

Essentially the sections of the questionnaire corresponded to the major areas or concerns related to OBTS development discussed above, namely:

- 1) Information system overview
- 2) Offender statistics development and use
- 3) Stage of development of offender based transaction statistics
- 4) Manner of reporting OBTS
- 5) OBTS tracking mechanism and tracking accounting
- 6) OBTS charge, offense and disposition information
- 7) OBTS police, courts and corrections data elements 8) Timeliness of OBTS data reporting and file update
- 9) Completeness of OBTS data reporting
- 10) OBTS data quality control and audits
- 11) OBTS analysis

A copy of the questionnaire is included in Appendix A.

Survey Highlights - Status of OBTS System Development

Responses were received from forty-seven of the fifty-two states (includes District of Columbia and Puerto Rico) who received a questionnaire.*

Some highlights of the survey results are the following:

- 1. Thirty-one of the forty-seven states indicated they were developing, or had developed, some type of OBTS system. Of these thirty-one states, eleven indicated that they had an operational OBTS system. However, it should be noted that operational means simply that the reporting and design of the OBTS system has been completed and data may be entered; it does not mean that accurate or complete reporting is occurring. Additionally, the data segments of a state OBTS may be at different stages of development and/or some states may have chosen to implement only certain segments based on their needs and availability of data. For example, the survey results indicated that 17 states have an operational police/ fingerprint segment, 18 have an operational arrestcharge police disposition segment, 10 have an operational prosecutor segment, 17 have an operational court segment, 16 have operational state custody/parole segments, 5 have an operational local custody segment, and 9 states have an operational probation segment. The differences in the number of segments that are operational could reflect the fact that a state may be using a phased approach to implementing OBTS or that a state may have chosen not to implement (or not to link to their OBTS) a particular data segment.
- 2. The principal means of reporting data to the state OBTS systems would appear to be via prescribed form for the police, prosecutor and court segments, with the second most frequent means of reporting court data being as a by-product of a court management information system.

^{*}In a survey conducted last fall it was found that SACs are typically involved in all phases of OBTS development in their state, and, in particular, in the planning, design, and analysis phases (see State of the States, Statistical Analysis Centers, April, 1980; Criminal Justice Statistics Assoc., Inc.). Hence it was felt appropriate that the SAC Directors coordinate completion of the survey in their states. For the most part, states without a SAC are not involved in OBTS system development and it was felt that the CJC Director would be the best person to coordinate completion of the sections related to information system development and analysis in their state.

Nevada, Texas, Tennessee and Vermont did not return questionnaires. Puerto Rico returned a questionnaire after the results from the remaining states had been analyzed and the tables had been printed up. Since they indicated they were not developing an OBTS system, and as such, only completed the first two sections of the questionnaire, no attempt was made to include them in the general discussion of the survey results, nor in the tables or displays. Their responses to Sections I & II of the questionnaire are included in Appendix B.

- 3. The states are using varied types of tracking mechanisms to link the data segments of their OBTS. About half of the 31 states developing an OBTS system would appear to have a tracking mechanism whereby each component (e.g., law enforcement, courts) uses the same number to refer to an offender arrest processing. The remaining states would appear to rely on the use of several identifiers (e.g., state criminal history identification #, date of birth, date of arrest) to track the processing of an offender, or do not have an official tracking mechanism (e.g., they manually link events associated with an offender arrest).
- 4. The majority of the states (19 out of 31) use an offend-er-arrest accounting unit for their OBTS system. Under this system one reporting form (or medium) is completed which includes all the charges placed against an individual as the result of a particular arrest. The remaining states use a charge accounting system where separate forms (or mediums) are completed for each charge, an offense-incident accounting system where all the charges related to a crime incident resulting from a particular arrest are reported on the same form (or medium), or some combination of the three types of accounting units.
- 5. Almost half (45%) of the states with an OBTS system currently record all charges at one or more points in an offender's processing. In nine of the states only information on the most serious charge is included in their OBTS file. The remaining states indicated that they plan to include all charges at one or more points in processing in their OBTS file even though they may currently be collecting information only on the most serious charge.

Furthermore, the survey results indicated that, in general, where an OBTS file includes information on all charges associated with a given offender processing, the respective court disposition associated with each charge is reported and maintained as well, to the extent possible.

6. With respect to the types of felony offenses included, about half of the states are either currently or planning to include information only on fingerprinted felony offenses* (which may in some instances be all

felony offenses). Similarly, about half of the states who are, or will be, including misdemeanors in their OBTS file (about 80% of the states with an OBTS) will only accept fingerprinted misdemeanor level offenses.

- 7. In general, the state OBTS files would appear to be designed to include most of the data elements listed in the Bureau of Justice Statistics (BJS) OBTS tape submission standards.* Dates other than the dates of arrest and final disposition, as well as data on the type of counsel and types of trial tend to be excluded.
- 8. The level of reporting data to the state OBTS files would appear to vary from state to state. Twenty-five states indicated that arrest data was being reported to their OBTS file; in eleven states more than 90% of their total FY 1979 arrests (required to be reported for OBTS or CCH purposes) were reported to their state OBTS with three states indicating that 71-90% of the required arrests were reported. The survey results further indicated that reporting levels of less than 90% were, in general, due to the fact that specific jurisdictions were not reporting all or some of their arrests, or that specific jurisdictions were not yet required to report due, for example, to phased implementation of the OBTS system.
- 9. At the time of the survey, only about one-third of the 25 states where data is being reported and included in their state OBTS file indicated that more than 90% of the offender dispositions disposed of by their upper court in FY 1979 were reported and included on their state OBTS with approximately 12% of the 25 states estimating that 71-90% of their final upper court dispositions were reported and included in their OBTS files. Lower court dispositions would appear to be, in general, less consistently reported than upper court dispositions.**

For purposes of the survey a felony level offense was defined as an offense which carries the possibility of imprisonment for a year or more and a misdemeanor level offense as one which carries a lessor penalty.

See Attachment A to the OBTS questionnaire included in Appendix A for a listing of the BJS OBTS tape submission standards as well as the SEARCH Technical Report #4 OBTS data elements.

In some states only felonies are required to be reported to the OBTS (or CCH if the same) system and felonies are primarily handled only at the upper court level. Additionally, some states have only one trial court. In those states with only one trial court, the estimated percentage of dispositions reported was included under the percentage of upper court dispositions reported but may refer to both felonies and misdemeanors.

In those states where less than 90% of the final court dispositions were reported the respondents generally indicated that the level of reporting was due primarily to the fact that specific jurisdictions were not reporting all or some required court dispositions, or were not yet required to report.

Survey Highlights - Analysis of OBTS Data

- 10. When asked to indicate the types of questions or concerns which their state had in regard to the processing of offenders, most respondents felt it was important to monitor the elapsed time between arrest and trial and the impact of delay in processing on court dispositions, the number of offenders processed through the various components of the system, how many people released from the system return and how far they will penetrate upon return, the cost of processing an offender through the criminal justice system, how many rearrests occur while people are active in the system, how many people are active in the various stages of the system at a given point in time, and how many offenders their state corrections department should plan for in the future.
- 11. Similarly the areas of analysis which would appear to provide the most utility to the states in addressing these questions (based on the number of states who have done work in the area in the past and the number who are currently doing work in the area) are providing system "offender" processing descriptions and system rates of processing followed to a lessor extent by providing trends in system processing and forecasts/projections of future processing, providing a system resource, workload and cost description as it relates to offender processing, analysis of elapsed time between events in processing and the effect on backlogs, analysis of length of offender stay in various sentencing alternatives, and analysis of offender return to the system.
- 12. The majority of respondents felt that an OBTS file would be useful in addressing questions on offender processing in their states, however, they also mentioned other types of data bases which would be critical to, or of assistance in, addressing the questions (e.g., state judicial management information system, corrections management information system, population/demographic data).

Furthermore, some states have performed analysis in a particular area (e.g., analysis of elapsed time between events in processing) without the aid of an OBTS system per se, by using available data on offender processing (e.g., aggregate statistics, one-time study using offender tracking data on a sample of offenders).*

These same states may currently be developing an OBTS system.

Survey Analysis - Final Reports

This report summarizes the results of the survey. For comparative purposes, the states were grouped by type of OBTS system they are developing, if any. However, very little formal analysis of the data by state grouping is given.

Essentially Grouping 1 represents those states who extract OBTS data from a CCH (Computerized Criminal History) file and reporting to the CCH is mainly via form. States in Grouping 2 are those states where OBTS is extracted from the CCH and reporting to the CCH is via form or by direct terminal entry. Grouping 3 represents those states where OBTS is collected mainly as a by-product of management information systems (e.g., state judicial management information system, state corrections management information system). Groupings 4A and 4B represent those states who do not have active plans to develop an OBTS system with states in Grouping 4A being those states with SACs and states in Grouping 4B being those states without SACs.* A listing of the state groupings included in Appendix C.

This report is organized into three parts:

- 1. Part I is an overview of the development and use of offender processing statistics in general (e.g., with or without an OBTS system) in the states and summarizes the responses to Sections I and II of the questionnaire;
- 2. Part II describes the status of OBTS system development in the states and summarizes the responses to Sections III-XI of the questionnaire; and
- 3. Part III gives state examples of different approaches to offender processing statistics development and implementation.

More specifically, included in Part I of the report is an overview of information system development in the states as it relates to offender processing data, a summary of the major issues or questions on criminal justice offender processing which concern the

states (e.g., how many offenders state corrections should plan for in the future), and a description of the types of information systems which can be used to address a particular question (e.g., court system). Part I also shows the types of frameworks or structures for representing offender processing data (e.g., rates of return - recidivism) that can assist in addressing questions on criminal offender processing. Included in Part II of the report is a summary of the stage of development of OBTS by state; the manner of reporting OBTS by state; a description of the tracking mechanisms (e.g., traveling form which follows the offender from one stage to the next) and accounting units (e.g., charge, offender) being used; the types of charge, offense, and disposition information included; the timeliness of OBTS data reporting and file update; the completeness of data reporting to the state OBTS systems; the types of data quality control measures being used to insure accurate reporting; and the types of analysis done or being planned for OBTS data. Part III describes, in some detail, three state OBTS systems. The systems described were selected to represent the different approaches being used to collect OBTS data, e.g., from a CCH, as a by-product of agency management information systems.

As stated previously the two objectives of the survey were to 1) assess the status of OBTS development in the states and 2) to assess the level of analysis which can reasonably be expected given current and planned data availability. This report summarizes the overall results of the survey. A second report entitled "Analytic Plan for the Representation and Use of Offender Processing Statistics" has also been written.* The survey results, as well as examples of work done at the state level, were used as a base of information in writing the analytic plan report.

Specifically, based on the state interest in addressing questions related to offender processing and the availability of OBTS data and aggregate offender processing data in general, as indicated by the survey results, an analytic plan for the representation and use of offender processing statistics was developed. Essentially the analytic plan report describes six structures for the representation and use of

The classification of each state into a Grouping was made based on the survey results and in some instances the choice may not have been entirely clear-cut. A state may have indicated they currently collect OBTS data one way but plan to switch to another method or they may use a combination of methods. Additionally, the classification of states into Groupings 4A and 4B (with and without a SAC) was made based on the known current status of the SAC within the state. Louisiana and Missouri both had SACs at one time, but at the time of the survey it was not clear they were still in operation.

The report is entitled "Analytic Plan for the Representation and Use of Offender Processing Statistics"; Criminal Justice Statistics Assoc., July, 1981.

offender processing statistics, illustrates their use at the state level, and describes data bases (e.g., OBTS/CCH) or information sources which support the structures.

The structures correspond to the major areas of analysis which the survey results indicated would appear to provide the most utility to the states. They are:

1. Offender Processing Flows and Stocks - e.g., manner and outcome of process, offender characteristics, number of offenders active in the system at given points in time or waiting to be processed.

2. Elapsed Time Between Events in Processing and Impact on Processing Stocks - e.g., number of days between events, analysis of pending population, effect of court backlog on pre-trial detainee and corrections populations.

3. Corrections Intake, Length of Sentence and Length of Stay and Its Impact on Corrections Population - e.g., impact of sentencing decisions on size of corrections population.

4. Rates of Return of the Offender to the Justice System (Recidivism) - e.g., from state custody, state supervision, rearrest.

5. Projections of Future Volume and Manner of Criminal Justice Processing - e.g., arrest projections, projections of number of offenders active at various processing points.

*6. Justice System Resources and Costs - e.g., cost of processing offenders, level of government services.

The report is organized into six chapters corresponding to each of the six structural areas listed above. Each chapter contains a conceptual definition of the framework (e.g., rates of return); an illustration of the use and display of the framework based primarily

on individual state work in the area; identifies issues in data collection, extraction, and aggregation related to the framework (e.g., unit of count for analysis-offender vs. charge); identifies alternative sources of data to support the framework; and finally displays data files and output reports in support of the framework.

Taken together, the two reports (i.e., this report and the analytic plan) attempt to describe the state of the art in offender based transaction statistics tracking systems and the use of offender processing data in general. They identify issues related to the collection and aggregation of offender processing data, illustrate different state approaches to collecting and aggregating the data, and describe ways of using the information at the state level. The illustrations of the uses of offender processing data are made based on the types of data generally available and the work which has been done at the state level. Neither report is meant to provide the final word in the type of OBTS system which should be developed or the types of analysis which should be performed. Rather they are meant to illustrate different approaches which can be, and have been, used in the different states and in this way it is hoped that they can contribute to the states building a strong capacity for systemic justice analysis.

This chapter of the report was not available at the time of initial distribution. It will be disseminated later as an addendum to the report.

PART I: OVERVIEW OF THE DEVELOPMENT AND USE OF OFFENDER PROCESSING

SECTION I: Information System Overview

The purpose of this section was to survey the status in the states of information systems in support of offender processing statistics and the likelihood of continued development of state OBTS systems in the absence of future federal funds.

OBTS and CCH Development

Table I.1 presents an overview of OBTS development in the states as indicated by the survey results, describing the types of OBTS systems being developed and the stage of development of both OBTS and CCH (may be the same) in the states.

Specifically, thirty one* of the 47 state respondents to the OBTS survey indicated that they were currently maintaining, in the process of developing, or presently planning to implement a statewide OBTS system. Of the 31 states, 81% indicated a combined OBTS/CCH development effort (45% of the 31 states indicated they extract OBTS from the CCH file, 26% create separate OBTS and CCH files when data is reported to the state and 10% indicated some other type of combined OBTS/CCH system).

Eleven (11) states indicated that their OBTS system was operational. However it should be noted that operational means simply that the programming and design of the OBTS (or CCH) system has been completed and data may be input, it does not mean that accurate or complete reporting is occurring.

As stated above, the information in Table I.l is based entirely on the survey responses and as such may be subject to certain limitations (e.g. the "best" person(s) to respond for a state was not contacted, not all states responded). While it is believed that the information in Table I.l is representative of the actual (as of September 1980) status of OBTS and CCH development in the states, for comparative purposes, results from

^{*}In actuality, 33 respondents indicated that they were currently maintaining, developing, or planning for an OBTS. However, only 31 of these respondents went on to give more detailed information on their OBTS system development. Hence, only the 31 respondents' answers are included in any reference to states with an OBTS.

TABLE I.1: OVERVIEW OF OBTS DEVELOPMENT IN THE STATES

<u> </u>										
	CURRENTL THE PROC	ESS OF,	TYPE OF OB	TS SYSTEM	STAGE OF DEVELOPMENT					
	OR PLANN STATEWID		COMBINED O	BTS/CCH	-					
States			EXTRACTED FROM CCH	SEPARATE AT ENTRY	OTHER	SEPARA1E OBTS	ССН	OBTS		
1. California	x		х				OPERATIONAL :	OPERATIONAL		
Georgia	x			X			OPERATIONAL	IMPLEMENTATION		
Illinois	X		X				OPERATIONAL	OPERATIONAL		
lowa	х			x			OPERATIONAL .	IMPLEMENTATION.		
Michigan	х		Х				OPERATIONAL.	OPERATIONAL.		
Nebraska	x			X			OPERATIONAL	PLANNING		
New Jersey	X		Х				OPERATIONAL	OPERATIONAL		
Ohio	X		Х				OPERATIONAL	OPERATIONAL		
Oregon	X		х				OPERATIONAL	OPERATIONAL.		
Utah	x		х				OPERATIONAL	OPERATIONAL.		
Virginia	x			X	i		OPERATIONAL.	OPERATIONAL.		
Wisconsin	х		Х				INVESTIGATION	PLANNING		
Wyoming	X		X		Хª		DESIGN	DESIGN		
					:					
2. Arizona	X	j		·	1	X	OPERATIONAL	DEVELOPMENT		
Colorado	X			х			OPERATIONAL	PLANNING		
Connecticut	X		х				DEVELOPMENT	DEVELOPMENT		
Delaware	X		X				OPERATIONAL	IMPLEMENTATION		
Hawaii	×			X			OPERATIONAL.	OPERATIONAL.		
Massachusetts	х		x				DEVELOPMENT	PLANNING		
New Mexico	X	, 1	X				PLANNING	PLANNING		
New York	x	!	X		1		OPERATIONAL	IMPLEMENTATION		
Oklahoma	_x	;		x	1		OPERATIONAL	OPERATIONAL,		
		,		-						
3. Arkansas	x			l	<u></u>	x	N/A	OPERATIONAL		
DC	X X				_x		INVESTIGATION	INVESTIGATION		
Kansas	X	i				X	DESIGN	PLANNING		
Maine	X	. 1			X		PLANNING	PLANNING		
Maryland	Х		1 1	1	1	X	DEVELOPMENT	DEVELOPMENT		
Minnesota	X X			1	1	X	NOT PROGRESSING			
Pennsylvania	X				T	X	-	IMPLEMENTATION		
Rhode Island	X X			x			PLANNING.	INVESTIGATION		
South Carolina	X				Х		-	VARIES BY COMPONENT		
1_4A. Alabama	L	X		! 						
Alaska	х	-		1						
ldaho		Х		i	1					
Mississippi		<u>x</u> :			1					
Montana										
Nevada		Х		-i	1	1				
New Hampshire		Х	X				DESIGN	DESIGN		
Washington	L	Х		1			OPERATIONAL	PLANNING		
				T	T					
4B. Florida	L	X		1	1	<u> </u>	OPERATIONAL			
Indiana		Х _р								
Louisiana	L	χb					OPERATIONAL	IMPLEMENTATION		
Missouri		Х		1		1				
North Carolina	L	X			L					
North Dakota	<u> </u>	_ X		1	ļ					
South Dakota		X					1			
West Virginia	x		<u>L </u>		1	X	OPERATIONAL	PLANNING		
						1.				

^aThe corrections component of the Wyoming OBTS data base will be a by-product of their corrections system.

SCURCE: Questionnaire on OBTS administered by the CJSA in September, 1980 (see Appendix A - Questions 1,2,23).

a 1979 SRI International Survey Final Report entitled "An Assessment of the Status of the National Computerized Criminal History Program" is presented in Exhibits I.l and I.2. Specifically, Exhibit I.l summarizes criminal justice state planning agencies (SPA) responses with respect to information system development in their state, and with respect to CCH and OBTS system development in particular. Exhibit I.2 summarizes responses from state computerized criminal history agencies with respect to the current (1979) status and type of CCH system (e.g. integrated CCH/OBTS) operating or under development in their state.

Commitment of the States to Continue OBTS Development

A series of questions were asked about the commitment of the states toward continued OBTS development in the absence of future funds. Figure I.lA describes the estimated level of assistance needed by the states from BJS in order to assure continued OBTS development. As noted, approximately 32% of the 31 states with an OBTS indicated they needed no additional support from BJS in order to assure continued OBTS development while 35% of the states indicated the need for funds in the range of \$15,000 - \$40,000 or enough for extraction and analysis of the data. Another 19% indicated they needed at least \$100,000 and/or the continuation of current levels of grant support for system design and development.

Figure I.1B describes the estimated level of support existing in the states for OBTS development should federal assistance be severely restricted at the conclusion of any on-going funding. Specifically, approximately 61% estimated that their state would continue to support current levels of operational expenses for their OBTS system (or CCH system if the same) while 26% expected none to only minimal support from their state should federal assistance be restricted at the conclusion of on-going funding.

Figure I.2 displays the respondents' perception of the dependency of their state's progress with respect to OBTS development

^bLouisiana was in the process of implementing an OBTS system. During the summer of 1980 activities associated with OBTS development were terminated.

FIGURE I.1A: Estimated Level of Federal Assistance Needed by the States in Order to Assure Continued OBTS Development

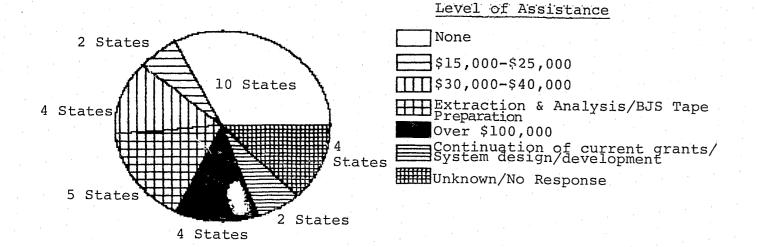
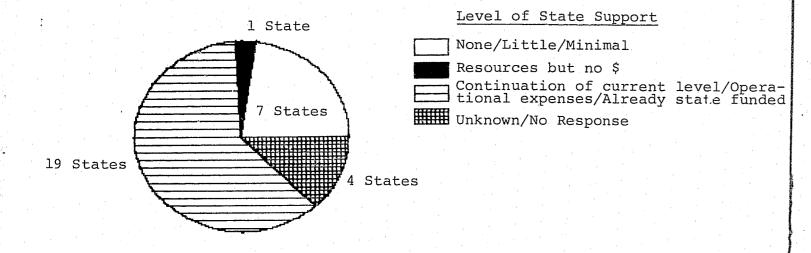


FIGURE I.lB: Estimated Level of Support Existing in States a for OBTS Development Should Federal Assistance be Restricted at the Conclusion of on-going Funding




^aBased on responses from the 31 states who indicated they had, or were planning to implement a state-wide OBTS.

SOURCE: Questionnaire on OBTS administered by the CJSA in September, 1980 (see Appendix A - Question 2(b) & (c)).

- 18 -

Question 2(D)

FIGURE I.2: Dependency of States with Respect to OBTS Development on Continued Progress with Respect to CCH Development and Implementation



^aBased on responses from the 31 states who indicated that they had, or were planning to implement, an OBTS system.

SOURCE: Questionnaire on OBTS administered by the CJSA in September, 1980 (see Appendix A - Question 3(b)).

on continued progress with respect to CCH development and implementation. More than half (about 57%) of the 31 states developing an OBTS capability felt that OBTS development in their state was very (18 states) or somewhat (3 states) dependent on continued CCH development and implementation.

States where OBTS is in the operational stage or will be operational at the conclusion of on-going grant support were asked to comment on whether or not their states were committed to providing the resources needed to operate the OBTS system (or CCH system if the same) and the resources needed for generating OBTS output reports and analyzing and disseminating the information consistent with state needs. Twenty-two states responded to this question. Figures I.3A and I.3B display the results.

Specifically, 16 respondents felt that their states were committed to providing the resources needed to operate OBTS (or CCH if the same) while 5 states were uncertain. On the other hand, only 12 respondents felt that their states were committed to providing the resources needed for generating OBTS output reports and analyzing and disseminating the information once OBTS is operational while 10 respondents were uncertain about their state's commitment.

OBSCIS, SJIS, PROMIS System Status

Questions were asked in the survey on the status of OBSCIS, SJIS and PROMIS* system development in the states, as well as on the status of other information systems either operational or under development which could contribute to offender oriented statistical development. The survey responses are summarized in Tables I.2A and I.2B.

Specifically, Table I.2A displays the stage of development of OBSCIS, SJIS and PROMIS in the states as indicated by the survey respondents, and indicates with an asterisk the systems that are anticipated to contribute as a by-product to OBTS development. As noted, thirty-four of the forty-seven respondents indicated that an OBSCIS (or its equivalent) system is,

FIGURE I.3A: Commitment of States to Providing the Resources Needed to Operate OBTS (or CCH if the Same)





FIGURE I.3B: Commitment of States to Providing the Resources Needed for Generating OBTS Output Reports and Analyzing and Disseminating the Information Once OBTS is Operational



^aBased on responses from the 31 states who indicated they had, or were planning to implement a state-wide OBTS

SOURCE: Questionnaire on OBTS administered by the CJSA in September, 1980 (see Appendix A - Questions 4(a) & (b)).

^{*}OBSCIS = Offender Based State Corrections Information System SJIS = State Judicial Information System

PROMIS = Prosecutor Management Information System

TABLE I.2A: OBSCIS, SJIS, PROMIS SYSTEM STATUSª

		STAGE OF DEVELOPMENT										
States		OBSCIS	SJIS	PROMIS; 1 ^b	2	3						
1.	California	c	c	C								
_ <u></u> _	Georgia											
	Illinois	OPERATIONAL		*PLANNING								
	lowa	*OPERATIONAL		*PLANNING								
	Michigan	01 21011 10111 1	IMPLEMENTATION	* DEVELOPMENT		 -						
	Nebraska		1111 1111111111111111111111111111111111	" DEAETOLESUL								
	New Jersey	DEVELOPMENT		DEVELOPMENT	<u> </u>							
	Ohio			DEVELOPMENT								
		OPERATIONAL										
	Oregon	*DEVELODNEN	+DDCTGN:	4713 57 50	<u> </u>							
	Utah	*DEVELOPMENT	*DESIGN	*VARIES								
	<u>Virginia</u>	*OPERATIONAL	PLANNING	DESIGN	DEVELOPMENT							
	Wisconsin	DEVELOPMENT			ļ							
	Wyoming		:=====================================									
A	A-i	+ODEDAMTOURT		* TNUE CONTO : MTC:								
2	Arizona	*OPERATIONAL		*INVESTIGATION								
	Colorado	*OPERATIONAL	*OPERATIONAL		counties)							
	Connecticut	IMPLEMENTATION	IMPLEMENTATION	PLANNING								
	Delaware	IMPLEMENTATION	*IMPLEMENTATION		<u> </u>							
	Hawaii	IMPLEMENTATION	*IMPLEMENTATION	INVESTIGATION	<u> </u>							
	Massachusetts	DEVELOPMENT	*IMP/OP									
	New Mexico	*OPERATIONAL										
	New York	*OPERATIONAL		*OPERATIONAL	IMPLEMENTATION	DEVELOPMEN						
	Oklahoma	*PLANNING	*PLANNING	 								
3.'	Arkansas		DEVELOPMENT									
	DC	*OPERATIONAL		*OPERATIONAL								
	Kansas	*OPERATIONAL		*PLANNING								
	Maine	DEVELOPMENT										
	Maryland	*OPERATIONAL	*OPERATIONAL	OPERATIONAL	INVESTIGATION							
	Minnesota	OPERATIONAL	OPERATIONAL	(- Carrier Carr							
	Pennsylvania	DEVELOPMENT	<u> </u>									
	Rhode Island	INVESTIGATION	OPERATIONAL	OPERATIONAL								
	South Carolina	OPERATIONAL	OLDMITTON W.	OPERATIONAL								
### # T	Dogin Gardina											
44	Alabama	ODEDARTONAT	TANDE DIADRIMA STORE	DETECT OFFERM	THAT CHENTA MEON	ODERRATO						
77.	Alaska	*DEVELOPMENT	_IMPLEMENTATION_	DEVELOPMENT *PLANNING	IMPLEMENTATION_	L OPERATIONA						
	Idaho	- DEVELOPMENT		- THURSTAN		· ·						
	Mississippi	J		·		.						
	Montana	OPERATIONAL		 	 	f						
		ļ		 	<u> </u>							
·	Nevada	DEVELOPMENT	INVESTIGATION	ļ	ļ	· ·						
	New Hampshire		*OPERATIONAL	ODDDAMTONA	ļ							
- <u>-</u>	Washington	PLANNING	PLANNING	OPERATIONAL		ļ						
40	m	1		į								
48.	Florida	OPERATIONAL	IMPLEMENTATION	OPERATIONAL	INVESTIGATION	ļ						
	Indiana			OPERATIONAL								
	Louisiana			OPERATIONAL								
	Missouri	OPERATIONAL	OPERATIONAL	OPERATIONAL								
	North Carolina	OPERATIONAL	IMPLEMENTATION									
	North Dakota											
	South Dakota	IMPLEMENTATION	OPERATIONAL	DEVELOPMENT								
	West Virginia	1		1	1	1						

^{*}System anticipated to contribute as a by-product to OBTS development (or CCH where the same).

TABLE 1.2B: OTHER INFORMATION SYSTEMS (COUNTY/STATEWIDE) IN STATES EITHER OPERATIONAL OR UNDER DEVELOPMENT WHICH ARE OR COULD CONTRIBUTE TO OHTS DEVELOPMENT

State)S	LAW ENF	COURTS	PAROLE/PROB	CORRECTIONS	OFFENDER TRACKING	JUVENILE TRACKING	OTHER
1. (California					(County Level)		T
!}	Georgia			 	 		 	
	illinois			 			\	
	IIIIOIS	X		 	*x		<u> </u>	
	owa	x		 	 	*x	}	
	Michigan	^		ļ	x			ļ
	Nebraska			ļ	X.	·	ļ	ļ
	New Jersey Ohio	Х		 	 	ļ	ļ	 _
				ļ	·		*X	
	Oregon			 		x	X	
٠. (Jtah		*X	 	X	ļ <u> — — — — — — — — — — — — — — — — — — — </u>		X_
	Virginia		 		 	x	 	
	Wisconsin		 	ļ	 		 -	ļ
	Myoming			X	X		 	
				1			}	1
	Arizona			ļ	 	X	 	
	Colorado			 		<u> </u>		
	Connecticut			ļ	 			<u> </u>
	Delaware	*X	·	 	<u> </u>		<u> </u>	
!	Hawaii							<u> </u>
!	Massachusetts			<u> </u>				<u> </u>
	New Mexico		<u></u>			<u></u>		<u> </u>
	New York	*X	*x	*x		*x		
	Oklahoma				L	<u> </u>		
				1	1		1	
<u>3. /</u>	Arkansas			<u> </u>	<u> </u>	<u></u>		
	OC	*X	X			x		1 .x
	Kansas	*x						<u> </u>
1	Maine							
1	Maryland	x	Х					i
	Minnesota							!
F	Pennsylvania	*x	x	Y .				
F	Rhode Island	X					1	X
	South Carolina	X !	X	X				
				 				1
4A. A	Alabama			į		}		1
	Alaska	X	*X	1			X	1
	daho	x	· · · · · · · · · · · · · · · · · · ·					1
1	Mississippi	*X	х	*X		1		1_
	Montana	Х	Х	1	1			
	Vevada			T	1			
1	New Hampshire	*x		*x	1		1	1
1	Washington			1	1	1	T	•
====		*=====		†		†	 	7
4B. F	Florida	İ		1.	1	<u> </u>	1	
<u></u> -	ndiana			 	 		 	
—- i	Louisiana			 		 		+
	Missouri	*X		 	1	 	 	
	North Carolina	X		 	-	*x		+
	North Dakota		X	x		 		
	South Dakota			 				
			*x	1	<u> </u>	1		

^{*}Systems anticipated to contribute as a by-product to OBTS development

SOURCE: Questionnaire on OBTS administered by the CUSA in September, 1980 (see Appendix A - questions 748)

^aIt should be noted that different states may be implementing different versions (or modules) of these systems. This table is only intended to provide a broad overview of OBSCIS, SJIS, PROMIS system status in the states. More detailed information on their status is given in Exhibits I.1.-I.4.

bPROMIS is typically implemented at the local or county level and as such the respondents to the questionnaire may not be up-to-date on all PROMIS development in their state. Some state respondents did indicate more than one PROMIS system being implemented in their state, at different levels of development. These are noted in the table under the PROMIS 1, 2, and 3 columns. Exhibit I.4. gives a more detailed description of PROMIS status by state.

 $^{^{\}mathbf{C}}$ Not under the jurisdiction of the California Bureau of Justice Statistics.

NOTE: A stage of development is listed only for those systems where a respondent indicated the status of the system. No response should imply that the state has never received funding for the system. (It could also mean that the respondent was unaware of the system status or chose not to respond.)

SOURCE: Questionnaire on OBTS administered by the CJSA in September, 1980 (see Appendix A - question 5).

^aThese systems may be at varying stages of development in the states. This table is only intended to provide a broad description of the types of information systems being developed in the states which are or could contribute to OBTS development.

or has been, funded in their state with the systems being at the following stages of development (as of 10/80): 56% of the systems are operational, 12% are being implemented, 24% are under development, and 9% are in the planning or investigation stages. Twenty-one of the 47 respondents indicated that an SJIS system (or its equivalent) is, or has been, funded in their state with 33% of the systems operational, 38% in the process of being implemented, 5% under development and 24% in the planning to design stage. Finally, 24 of the 47 respondents indicated at least one jurisdictional PROMIS system in their state with approximately 40% of the specified systems operational, 7% being implemented, 20% under development and 33% in the planning to design stages.

Of the respondents who indicated they are receiving or have received funds for an OBSCIS system, approximately 47% indicated the systems are anticipated to contribute as a by-product to OBTS. Similarly, 38% of the SJIS systems funded are anticipated to contribute as a by-product to OBTS development and 42% of the states with PROMIS systems anticipate these systems to contribute as a by-product to OBTS.

It should be noted that Tables I.2A and I.2B were compiled based entirely on the survey responses and may not be indicative of the actual status of information system development as it relates to offender oriented statistical development in the states. That is, the people who completed the questionnaire may not be completely up-to-date on the status of information system development (particularly on PROMIS development which typically occurs at the local or county levels) in their states and/or the questions as worded in the survey instrument on the status of these systems may not have been completely clear.

An attempt was made to compare the information on stage of development of OBSCIS, SJIS and PROMIS obtained as a result of the survey with information on the status of these systems obtained from the Bureau of Justice Statistics (for OBSCIS development), the National Center for State Courts (for SJIS

development) and INSLAW, Inc. (for PROMIS development). The status information maintained by the three agencies listed is very much more detailed than that requested in the survey. For comparative purposes, Exhibits I.3 - I.6 display the status of OBSCIS, SJIS and PROMIS development in the states based on information obtained from the Bureau of Justice Statistics, the National Center for State Courts and INSLAW, Inc., respectfully.*

Specifically, Exhibit I.3 displays the status of OBSCIS by component by state as of April, 1980 based on Bureau of Justice Statistics information. Exhibits I.4 and I.5 identify the states developing automated modules as part of state-level judicial information systems as of June 30, 1980, and for those states having operational state-level judicial modules, indicates whether they are non-automated, partially automated or fully automated as of June 30, 1980, based on a survey conducted by the National Center for State Courts.

Finally, Exhibit I.6 lists the status of PROMIS development in the states and the version(s) of PROMIS being implemented, based on data maintained by INSLAW, Inc.

The status of OBSCIS, SJIS, and PROMIS development listed in Exhibits I.3 - I.6 represents the status at a different point in time than that listed in Table I.2A; however, the status of each system is within six months of that referenced in Table I.2A. Additionally, the data in Exhibit I.3 reflects those states receiving federal dollars for OBSCIS development; the data in Exhibits I.4 - I.5 reflects responses from all states.

SUMMARY OF RESPONSES TO QUESTIONNAIRE SURVEY FOR SPAN

, C										lable	,								
	; ;)							SUPPIA	RY OF REST	OBSES TO QU FOR SPA	LST LONDATE	SURVLY							
••	· •	CJIS Mister Plan?	Date Plan Adopted	Date Last Update	CDS Plan?	Date Plan Adopted	Date Last Update	State Received CDS \$?	State Received CCH \$7	Block \$ Used for CCH/OBTS7	State Received SJIS \$7	State Received UNSCIS \$7	is CCH Opera- tional?	is OBTS Opera- tional?	Nonopera- tional CCH Status	CCII and	SPA System Specialists on Staff?	SPA Involve-	
An Ass Crimin Report	Alchama """	Yes Yes	1974 1963	Hoy	Act of Ac	1977	1978 1975	Yes	No	Yes	No d	Yes	Yes			Yes	Yes	f, h •, f, g	•
essmen al His , Nov.	Colorado (Connecticut Delaware Florida // Georgia Hawaii	Yes Yes Yes Yes Yes	liov "	.a. Nov	L. Yes	1974	1979	Yes	Yes	Yes Yes No	Yes	Yes Yes Yes Yes Yes		No No Yes	A B A COLOR	Yes Yes Yes Yes	Yes No- Yes No	e, g	
t or tory	Illinois Indiana	No		1979	· ·			Yes	•	Yes		Yes	Yes	Yes .	in the same	Yes	Yes	t, g	
the Pro 79.	Kansas Kentucky Louisiana j Huine	Yes No Yes	1976 1971	1978	Yes No Yes	1976	 ₋ ,.	Yes No Yes	No No Yes	Yes No No	No No No	Yes No No	No Yes No	No Yes Yes	a value of the	Yes Yes Yes	Yes Yes Yes	E f, g B	ΕX
Sta gram - 26	Heryland Hessachusetts Hichigan Hinnesota	Yes Yes	1975	1977	Yes No	: 1973 ^(*) Main sant (*) 1972	1976	Yes Yes	Yes , Yes ', Yes	Yes No	Ho Yes		Yas No Yes	No Yes	in the state of t	Yes	Yes Yes	i, i	EXHIBIT
tus tus	Hissouri	Yes	1977		. Yes .	1977		Yes Yes	Yes '	Yes No	Yes :	-	No.	No No	4	The Yes		e, g	TH.
RI,	New Hampshire New Jersey		1976	. /1079 :-	Yes	1974	Nov	Yes	Yes No '	Yes	No	Yes	No	No	u Pasiitt	Yes	No	•	۳
Int	North Dakota	Yes Yes No	1,1974 3,1 1,1975 1,1974	1976	Yes No No Yes	1974	7.	Yes No.	Yes No Yes	No	Yea No No	Yes Yes No No	Yes Yes Yes	No Yes No No	No	Yes Yes Yes	Yes Yes	\$ •, \$ •, \$	
Natio	Oklahoma Oregon Punnsylvania	No Yes	1976	1978	Yes	1972	Nour .	Yes tie.	Y No Yes	No No		No	Yes Yes No	Yes No No		Yes	Yes Yes No	e, [, g 8	
nal iona	South Carolina South Dakota	Yes No Yes	1974 1975 1972	1976	Yes Yes No	1974 1976	1978	Yes Yes No Yes	Yes No No No Yes	Yes Yes Yes	No No	Yes Yes No	Yes No No	No No No		Yes Yes Yes	Yes Yes No	e, f, g f, g e, g	
Comp 11; F	Vermont	Yes		Yrly	Yes .		Yrly	Yes No	Yes	Yes "No	Ho Yas	No Yes	Yes Yes	Ho Yee		Yes	No Yes No	i, f, g	
uteri: inal	West Virginia Visconsin Vyouing		i i a a l	ina njera Mariana		10 12)	7 4.1 	*****		5 -10-40	•	•		•					

Note: a - under development b = running parallel g - multi-agency coordination c - not planned h - other c - funding only

Source: SKI International, 1979

Table 6

JOHARY OF RESPONSES TO QUESTIONNAIRE SURVEY FOR COMPUTERIZED CRIMINAL HISTORY AGENCI

In Opo	us			SUIDI	ARY OF RESPONSI	ES TO QUE	STIONNAIRE	SURVEY FOR	COMPUTERIZE	D CRIMINAL HIST	TORY AGENCIES		
In Planning In Development Operational in	of CC		Current CCII Status	Expected Operational Date	CCN Avaliable On-Line?	Update NCIC- CCU?	CCII for Intra- state	CCH and SIB Same Agency?	Own CCH Computer?	Number of SIDs in CCH (thousands)	7, of Total SIDs In SIB	Number of Arrests in CCH (thousands)	7 of Arrests Having Dispositions
nin op ona	IH	Alabama Alaska	4		Yes		p ·	No	Yes	700	100	115	20
D M C	<u>~</u>	Arizona	4		Yes			Yes	Yes	273	50.2	273) 0
T. D	Co	Arkansas California					•				•		
ur tri	1	Colorado	_						100				
S	olumn	Connecticut Delaware	2	7/1/80	Yes	No .	, Р	Yes	No ·	1			l k
State	ם	Florida Georgia	5 3		Yes Yes	N	P	Yes Yes	Yes No	1,050 210	100	2,897	52
Ţ.	\vdash	ilnuali	3	6/19	Yes	No Yes	P P	No	No No	141	33.6 70	251	40 80-85
	,	Idaho Illinois	4		Yes		p	Yes .	Yes	629	45	962	1 22
only		Indlana		4.400.401							•	4.	-
H		Iowa Kansas	NCIC only	6/30/81	Yes YPartly	Yes Yes	, b	Yes Yes	No Yes	100	20	0	i o
K		Kentucky Louisians	2, 4	1980	Yes	No	P	Yes	No	180	90		65 🖽
		Hatne	ĺ	1990	Yes	Yes	Ρ	No	No	Jagorian Jan		•	EXHIB
		Haryland Hassachusetts	2	12/79	Yas	Но	p	No	Yes		•		
		Hichigan	5		Yes		p.	Yes	Yes	354	15	1,130	55 1⊣
S H	10.0	Minnesota Mississippi	5		Yes		p	Yes	No	100	100	40	90+ 円
11 11	CH A	Hissouri Hontana	1 6	1981	Yes Yes	No Yes	P.	Yes	Yes	500	100		; 60 ⊢
		Nebraska	Š		Yes			Yes	Но	25	10	•	1 35 N
n s X	As Lina	Nevada New Hampshire	1	1981	Yes	Yes	e e	Yes	Ye∎			•	
ji Ni	a L	New Jersey New Hexico	3	1985	Yes		· p	Yes	Yes	375	38	600	80
na.	0	New York	3	1303	Yes Yes	Yes	•	Yes Yes	No Yes	1,400	40	3,400	70
primary supplemental	ourc	North Carolina : North Dakota											
le Y	s t	Ohlo											
7	0	Oklahoma Oregon	4		Yes		p ·	Yes	No	183	43 .	552	1.72
ما	of fo	Pennaylvania Rhode Island	6						Yes				
		South Carolina	5		Yes	• •	ρ	Yes	Yes	461	100	132	48
	Inters Record	South Dakota • Tennessee											
	CC th	Texas Utah	5	•	Yes Yes	Но	p n	Yes Yes	Y40		100	2,400 196	40 i 50
	H H	Vermont				NO .	P P	1.7	NO		25	•	1
	LTT 03	Virginia Washington	5		Yes		•	Yes	Yes	65	14	121	78
	tat (C	West Virginia Wisconsin											
	0 0	Wyoming	2	1981	Yes		P	Yes	Yes				
	ate (Column	•											•
	ğ												
			L										
	5)												

= In Planning
= In Development
= Operational in State only
= Operational, includes NCICCCH access
= Operational, including NCICCCH updates
= Not Planned

SOURCE: "An Assessment of the Status of the National Computerized Criminal History Program"; SRI, International; Final Report,

Note: p = primary; s = supplementel; DO = "Day One" approach; BX = Back X number of years.

.00V .. 1979.

EXHIBIT 1.2 (cont'd)

Table 6 (Concluded)

		ا معرف العامل في والمعاد العوف الد	بقلون والواوان فالمالوان فا	angun ngganakan milingggan	. أمار وجاء تأسيح والمراجعة والمراجعة	المعاوفة فالمعاومة وأكلك	- attacker - destanda-
						Ve	สินาธอด์ส
ist	##X	ON	201			A	Wisconsin,
	and water of the said	ب بال ده نششنسين ب	ar tallar i milla mila		من سندسه	ت المعلى المسلم ، والمعالمة	
							West Virginia
							Washington
оŅ	OM	ON	Yes	Yes	Yes	Tad30	Virginia
ستويه بدچ د چه	are a green grap town as	المستريرة سترسه الاسترابيات		أحداثاها الماء والأالما	and the second	nd same and the	7. 3nc-2167
201	Yec	. rəz	897	¥÷Ž	12. TES	. 00	ucah.
£3.	Zez	. Ye∎	TOB .	ON.	ON	00	Texal
المؤسس الماطانية فيم		الماسيم المسابق الانامية	أحاديث كالمستحد والشايعات	and the state of the said	majanayan mada ar		Tennessee
			•				South Dakota
5≜ <u>X</u>	Xes X	χes	Xes.	Xes.	z=X	00	South Carelina
	المستنقل الاستنقارة فا	ومعمد شسوارهم بدأة فحشات وأما	alidadelli ali gi andapelin	erfamilier filt flefutfikmsalt.	n mark Carry	manage to the second	has el shodh.
			, tet				Permaylvants .
		29 <u>7</u>	168	IST LES	971	. i=u10	Oregon
ON :	OK	and the second	عقداميالينتراجه فحرير سنسوير وتسهيد		المنظ فالمنط في المواقعة المنط	A STATE OF THE STA	Oklahoma
							0110
							,
**************************************						4100 mg + 100 mg 100 p + 122; et	North Dakota
		4.4		ACCOUNTABLE AS	S 2 5		North Carolina
Tes.	, £57		. ON *	197 F. 2w	Tell .		Goff- Jack walt
10. EDX	#9A			A STATE OF THE PARTY OF THE PAR	OK	ر ن کا ۱۵۰ میروزیر بر	Seu Nextco
Z S Y	\$9 J	ON	Yes	Yes	Yes	100	New Jersey
fal	Yes	٥N	ge X	Yes	89 Y	20	Meu Hampshire
							Mevada
Lin ask . Eu	STORY PAR COMP	Taller All Market	M THE WALL TO	g graff sol and graff	TO A STREET OF THE	4. 7. 35d30- 2	жертавка 🚉 📑
	14.9 计图形图1		A. A SER A. A.	891 ""	· Feg.		Hontana
A.4.5				Tes Let	THE ON THE		Missourl
Mark a TTAL in plant	Control of the Contro	. Antirophic 12 more man	المذاعات المدار الساعب الماعد	and the contract of the contra	a Angelia a . The same	Carried March 1997	Hississippi
, jer	χes	Xes.	Yes	s ∌X	49 Y	. 00	#10sson#
##X		Yes	\$ D X	Yes	Yes	οα	Hichigen
	19 ¥	THE DESCRIPTION OF THE		erentani sol meresti	ayer hadi in t	ms;::aeqa0 :::¿m	Kassachusetts.
Language Language	T.	10 mg			ار الله الله الله الله الله الله الله ال		Raryland
							Halne:
المساح المتيساطية		Salat Same of Salat Cart	أبنية لأدلا إيرابا بتشه	أستناملناكنا وأأساسا	Sandaria .	ساميه معوران فرسا حاليم وسأ	Contstant
Yes	85Y	19 Y	Yes	ON	Yes		Kencucky
οK	ую	5)	za Y	Yes	Yes	XA	
197	Yes	Yes	\$2X	ON	ON	00	Kansa
77. ** X 7. T	961	OK.		25 x x x x x x x x x x x x x x x x x x x	4	TY TY	Toma, ", smol
	7-2 - 17 - 17 A				的对方,"这种的	1. 4. San	Indlens
The State of				5 × 6 × 6 × 6 × 6			lilinote
							Idaho
X T	¥e\$	Yes	g a g	£9]	##X	Xã	Lisual
zez.	■ D X	zey.	801	#9X	, sai	. 00	Ceorgia .
	The state of the s	TOWN TO LESS	TOTAL POST TOTAL	501	Teal To	22410	Plorida.
6.0	11 41-01 12 12 12		The Park of	7. T.			Delauere
	ATT A BET	381		9.0	Treatment of	00	Countertain
بهوالمتحج الساريند	manufacture and on the second	والمعارضين والارتوام المراهدة	The second secon	Stated	de Lambid. To be priviled	TOTAL CONTRACTOR	Colorado
							California
							Arkansas
The same Vinder				Parties (It made at a second	-		ALL SUBSTITUTE OF THE SECOND
				WELL TO THE	A The	THE WAY	Table Tamples
					15 15 15 15	7. 1. 1. 1. 1. 1. 1. 1. 1. 1. 1. 1. 1. 1.	CAN VARIABLE
Same Hair	100					times of the	sends IA
		· <u>· · · · · · · · · · · · · · · · · · </u>					
\$ \$ \$ \$ \$ \$ \$ \$ \$ \$	Collection?	Computer?	. Decei	Dispositions?	SVETER?	11417	
Data	Data	B ŢA	Provide	Provide	Collection	Conversion	
OBIZ/CCH	HDD/SI40	Disposicions	Corrections	Courts	B380	F114	
Integrated	Integrated	· · · · · · ·					
•	•						

EXHIBIT 1.3

OBSCIS STATE IMPLEMENTATION AS OF APRIL 1980

	the state of the s					· · · · · · · · · · · · · · · · · · ·	·		
OBSCIS States		Admissions	Assessment	Institution	Parole	Movement Status,	Legal Status	Management & Research	National Reporting
Alabama Alaska Arizona California Colorado Connecticut Delaware D.C. Florida Georgia Hawaii Illinois Iowa Kansas Maine Maryland Massachusetts Michigan Minnesota Missouri Montana Nevada New Hampshire New Jersey New Mexico New York North Carolina Ohio Penns: ania South Carolina South Carolina South Dakota Utah Virginia Vermont Wisconsin		ОРОООННОООООООНОООНОРОРОРОРО	O NA POPPPOPOIPPIOIPIA POPPPOPPIPPPP	O P O P P P I O O O O P O O O O I P O O I O P O P	OPOPOOOOOPOIIIDONOPPIOIPOPP	O P O O O O H O O O O O O O O O O O O O	O P O O O P O O O O O NA O I O O O O O O O O O O O P O P I P P NP	O P O P O P P P O O O I P I I O P O I O P O O O O	0 0 0 0 0 0 0 0 0 0 0 0 0 0 0 0 0 0 0 0

O = Operational

I = Implemented and being tested

P = Planned

NP = Not Planned

NA = Not Applicable

D = Design

SOURCE: Bureau of Justice Statistics

Table 4—States developing automated modules as part of state-level judicial information systems, as of June 30, 1980 *

			Case	eload modul	es		*	Resou	rce module	8
States	Appel	late	Genera jur isd	1		Limit jur is	diction ,	Financial module	Personnel module	Other ²
	Civil module	Criminal module	Civil module	Criminal module	Juvenile module ¹	Civil module	Criminal module			
labama	Х	х								X
California	x	x						X	X	X
Connecticut	X	х	Х	Х	х			X	X	_ ^
Delaware			Х		х	X	X		ļ	-
D. C.	X	x	X	X					X	-
Florida	X	X		X			-	X	 	-
Georgia			x.	Х			ļ	X	 	X
Hawaii			х			X	X	- X	X	+-
Kansas				Х	_		-		 	-
Louisiana	X						1	x	X	- x
Massachusetts			х	Х				-\-\-\^		- x
Mi chigan	_ х	Xوت	Х		-			X	X	+
Missouri							_		-	+
New Hampshire	Х	Х	X	X						+
New Jersey	:		X	X	x x	x	x			x
New Mexico	Х	Х	Х	X	X X	X	- x		х	X
New York	X	X	X	X		X	X			X
North Carolin	<u> </u>		X	^_				-	+	1
Pennsylvania	X	X	X	x	x		X			1
Rhode Island			X	X	x	 	1		1	
Tennessee	X	X	X	x		X	х	х	х	х
Utah			X	X	X	x	x	х		X
Virginia			X	, A						

l Juvenile cases are processed differently in individual states; some states use separate juvenile courts, other states use general jurisdiction courts, and others use limited jurisdiction courts.

2For a more complete description of "other" resource modules please refer to Tables #30, 31, 32, 33.

SOURCE: Tables appearing in SJIS State of the Art, 1980; National Center for State Courts; Williamsburg, Va.

1 1

Table 5—States having operational state-level judicial modules, and whether they are non-automated, partially automated, or fully automated, as of June 30, 1980 *

			Cas	eload modul	es			Resource modules			
States	Appe	llate	Genera jur isd	l iction		Limit juris	ed diction	Financial module	Personnel module	Other ²	
	Civil module	Criminal module	Civil module	Criminal module	Juvenile module ¹	Civil module	Criminal module.				
Alabama	N	N	P	P	P	P	P	F	F	F	
Alaska	N	N	F	F	N	F	F	F	F	F	
Arizona	N	N	N	N	N	Ŋ	N,	F	N	N	
Arkansas	N	N	P	P	N	N	N	N	N	N	
California	N	N	P	P	P	P	P	F	N	P	
Colorado	N	N	F	F	P	P	P	F	F	F	
Connect scut	N	N	Ī	P	P			P	F	F,P	
Delaware .	N	N	N	P	N	N	N	N	N	N	
D. C.	P	P	F	F	F	F	Ė	P	P	F	
Flor ida	N	N	N	N	N	N	N	N	N	N	
Georgia	N	N	P	P	F	P	P	N	N	N	
Hawaii	N N	⊸ N	N	P	N	N	N	N	N	N	
Idaho	F	F	P	P	P	P	P	N	F	P	
Illinois	N	N	N	N	N	N	N	N	N	N	
Indiana	N	N	N	N	N	Ŋ	N	N	N	N	
Iowa	N	N	N	N	N	 .	 	N	N	N	
Kansas	N	N	P	P	N		 	N	N	N	
Kentucky	N	N	P	P	P	P	P	F	F	N	
Louisiana	P	N	P	P	P	P	P	P	N	N	
Maine	N	N	P	P	N		 	P	N	N	
Maryland	· N	N	P	F,P	F,P	N	P	P	P	F,P	
Massachusetts	N	N	P	F	N	P	N	P	P	F	
Michigan	F	F	P	F	P	F	F	F	N	F,P	
Minnesota	N	N	P	P	P	P	P	N	N	P	
Mississippi	N	N	N	N	N	N	N	N	N	N	
Missouri	F	F	F	F	N	N	N	P	P	N	
Montana	N	N	F	F	F	N	N	N	N	N .	
Nebraska	N	N	N	N	N	P	P	N	N	N	
Nevada	N	N	N	N	N	N	N	N	N	N	

NOTE: Footnotes found at end of table.

^{*}Data reflects responses from all states and is not limited to the 23 states receiving federal SJIS funds.

		1	Cas	eload modul	es			Reso	urce modul	28
States	Appe	llate	Genera jur isd	1 iction		Limit jur is	ed diction	Fin an cial module	Personnel module	Other ²
•	Civil module	Criminal module	Civil module	Criminal module	Juvenile module ¹	Civil module	Criminal module			
New Hampshire	N	N	N	N	N	N	N	N	N	N
New Jersey	F	F	P	P	P	. Р	P	N	N	N
New Mexico	N	N	P	P	N	, N	N	N	N	P
New York	F,P	F,P	F	F,P	P	Ρ.	F,P	F	F	F,P
North Carolina	N	N	P	P	N	. P	F,P	N	N	F,P
North Dakota	N	'n	F	F	F	F	F	N	N	N, P
Ohio	P	Р	P	P	P	P	P	N .	N	N .
Oklahoma	N	N	P	P	P.	N	N	N	N	N
Oregon	F	F	F	F	N	F	F	N	N	N
Pennsylvania	P	P	P	P	N	P	P	F	P	Ň,
Rhode Island	N,	N	F	F	F	N	P	N	N -	F
South Carolina	N	N N	P	P	P	N ·	N	N	N	N
South Dakota	N	N	N	P	P	N	P	P	N	P
Tennessee	F	F	F	F	N	, N	N	N .	· N	N
Texas	N	N .	Р	P	P	P	P	N	р.	P
Utah	N	N	N	N	F	N	N	N	, N	N
Vermont	N	N	N	N	N .	N	N	Р	N	N
Virginia	N	N .	P	P	P	P	P	P	P	P
Washington	F	F	F	F	F	N	F	N	Ŋ	F
West Virginia	N	N	N	N	N	N	N	N	N	N
Wisconsin	P	P	F	F	Р	N	N	N	N.	N
Wyoming	ĸ	N	N	N	N	N	N	N	N	N

N = Non-Automated--State-level judicial information is manually generated; automated data processing is not

EXHIBIT I.6

PROMIS JURISDICTIONS (as of March 1981)

Juneau	JURISDICTION (County)	STATUS	CURRENT VERSION	PLANNED VERSION	JURISDICTION (County)	STATUS	CURRENT VERSION	PLANNED VERSION
6th Creuit, Selmes	Alabama				Florida			
Section Commission Commis	4th Circuit, Selma	0.	ORIG			т		DUIC
25th Circuit, Dothan	6th Circuit, Tuscaloosa	0.		*			NR	BUF
20th Creatl, Dothan	15th Circuit, Montgomery	0.	_				an	DUC
23rd Crecot, Deplate 0		0.						
Annicont, Upellas		0.			1st Judicial Circuit Pensacola			
Alasta Ancharage	37th Circuit, Opelika	0*			2nd Judicial Circuit Tallahassa		ORIG	BUF
Alsatia Ancholasing Ancholasing Ancholasing Ancholasing The BUF Fathonike The BUF Kenst Kenst The BUF Marietta (Cobb) O O RIG Georgia Savennah (Chatham) The BUF Astrones Gam Tucson (Pina) Corrections The BUF Astrones The BUF A							ONIG	Dit
## Anchorage T					14th Judicial Circuit Marianna			
Behel	Anchorage	T**		BUF	15th Judicial Circuit	•		PUF
Fairbanks		T				т••		DITE.
Juneau	Fairbanks							BOL
Renal	Juneau					T		
Retchilden	Kenai	-			Lauderdale	1.		BUF
Modelsk	Ketchikan							
Nome								
Arizona Tucson (Pims) Tu							ORIG	
Tucson (Plma)		•		DOI	Savannah (Chatham)	T		BUF
Tueson (Pima)	Arizona							
Tueson (Pimal Corrections T/JIS BUF Altoney General T BUF		T		prie	Guam			
Arkanass					Attorney General	T		PIIF
Linis Rock (Pulask)	- account may confections	1/013	•	DUF	· · · · · · · · · · · · · · · · · · ·	-		DOI:
Linis Rock (Pulask)	Arkansas				Hawaii			
California Francisco Fra		0	OBIC			T••		
California	Little NOCK (FulaSKI)	U	UKIG					
13 District Court of Appeals T	California					•		
2nd District Court of Appeals T		~		m	wanuku (Maui)	1		BUF
Size District Court of Appeals T	151 District Court of Appeals							
Substrict Court of Appeals T	District Court of Appeals							
Str.					Caldwell (Canyon)	T		BUF
Clos Angeles	4th District Court of Appeals							
Modesto (Stanislatus) T''					Illinois			
Colorable Colo			ORIG		Appellate Court, 1st District	T		DUE
Secure (State State Stat					Appellate Court, 4th District			
Reduction City (San Mateo) 1				BUF				
Saramento		. T		BUF			ORIC	
San Diego 0			NB		Sameta (Maile)	U	Onio	БОР
Description		-		BUF	Indiana			
Indianapolls Juvenile (Marion) O NB BUF	San Diego	0	ORIG	. •	-			
Office		0	ORIG					
San Luls Obispo	San Diego U.S. Attorney's				Indianapolis Juvenile (Marion)	0	NB	BUF
Sania Ana (Orange)	Office	0	BUF					
Santa Ana (Orange)		T		BUF			44	
	Santa Ana (Orange)	T''	•,		7th Judicial District, Davenport	0	ORIG	
Supreme Court T		T/JIS			Des Moines (Polk)			ORIG
Wendland (Yolo)	Supreme Court				Iowa City (Johnson)	T**		
Second Colorado Second					Mason City (Cerro Gordo)			
Colorado State Judicial District, Golden O' BUF Louisville (Jefferson) O ORIG BUF Louisville (Jefferson) O ORIG BUF Louisville (Jefferson) O ORIG BUF Louisville (Jefferson) T BUF Louisvi								
Ist Judicial District, Golden O* BUF Louisville (Jefferson) Louisville (Jefferson) Springs O* BUF Corrections T/JIS BUF Louisville (Jefferson) T/JIS BUF Louisville (Jefferson) T/JIS BUF Corrections T/JIS BUF State Courts T BUF Louisville (Jefferson) T/JIS BUF Louisville (Jefferson) T/JIS BUF State Courts T BUF Louisville (Jefferson) T/JIS BUF State Courts T BUF Louisville (Jefferson) T BUF Louisville (Jefferson) T BUF Louisville (Jefferson) T BUF State Courts T BUF Louisville (Jefferson) T BUF Louisville (Jefferson) T BUF Louisville (Jefferson) T BUF State Courts T BUF Louisville (Jefferson) Louisville (Jefferson) T BUF Louisville (Jefferson) T BUF Louisville (Jefferson) T BUF Louisville (Jefferson) T BUF Louisville (Jefferson) T BUF Louisville (Louisville Courts) T BUF Louisville (Jefferson) T BUF Louisville (Jefferson) T BUF Louisville (Jefferson) T BUF Louisville (Jefferson) T BUF Louisville (Louisville Courts) T BUF Louisville (Jefferson) T BUF Louisville (Jefferson) T BUF Louisville (Louisville Courts) T BUF Louisville (Jefferson) T BUF Louisvill		•		DOI	(5.6.9)	•		DOF
Ist Judicial District, Golden O* BUF Louisville (Jefferson) Louisville (Jefferson) Springs O* BUF Corrections T/JIS BUF Louisville (Jefferson) T/JIS BUF Louisville (Jefferson) T/JIS BUF Corrections T/JIS BUF State Courts T BUF Louisville (Jefferson) T/JIS BUF Louisville (Jefferson) T/JIS BUF State Courts T BUF Louisville (Jefferson) T/JIS BUF State Courts T BUF Louisville (Jefferson) T BUF Louisville (Jefferson) T BUF Louisville (Jefferson) T BUF State Courts T BUF Louisville (Jefferson) T BUF Louisville (Jefferson) T BUF Louisville (Jefferson) T BUF State Courts T BUF Louisville (Jefferson) Louisville (Jefferson) T BUF Louisville (Jefferson) T BUF Louisville (Jefferson) T BUF Louisville (Jefferson) T BUF Louisville (Jefferson) T BUF Louisville (Louisville Courts) T BUF Louisville (Jefferson) T BUF Louisville (Jefferson) T BUF Louisville (Jefferson) T BUF Louisville (Jefferson) T BUF Louisville (Louisville Courts) T BUF Louisville (Jefferson) T BUF Louisville (Jefferson) T BUF Louisville (Louisville Courts) T BUF Louisville (Jefferson) T BUF Louisvill	Colorado				Kentucku			
4th Judicial District, Colorado Springs O'BUF Corrections T/JIS BUF Louisville (Jefferson) Corrections T/JIS BUF Louisville (Jefferson) State Courts T BUF State Courts T BUF Louisville (Jefferson) T/JIS BUF State Courts T BUF Louisville (Jefferson) T BUF State Courts T BUF Louisville (Jefferson) T BUF State Courts T BUF Corrections T/JIS BUF BUF Louisville (Jefferson) T BUF Corrections T/JIS BUF BUF Courts T BUF Courts T BUF Courts T BUF Courts T BUF Courts State Courts T BUF Courts T BUF Corten (Jefferson) Juperalise T BUF Corten (Jefferson) T BUF Corten (Jeffers		0.	BUF		• .			
Springs 0. BUF Corrections T/JIS BUF TIME dudicial District. Pueblo 0. BUF Courts T BUF TIME dudicial District. Canon City 0. BUF Courts T BUF Courts T BUF Courts T T BUF Courts T BUF Court (Agriculture) T BUF Court (Agriculture			DO 1			U	ORIG	BUF
Str. Ladical District, Fort Collins 0* BUF		. n• ·	RITE					
Dir. dudicial District, Pueblo O* BUF State Courts T BUF	Sin in the last of For Collins							BUF
Tith Judicial District, Canon City City O* BUF Louislana 17th Judicial District, Brighton O* BUF 13th Judicial District, Littleton O* BUF 19th Judicial District, Littleton O* BUF 19th Judicial District, Greeley O* BUF 20th Judicial District, Boulder O* BUF 20th Judicial District, Littleton New Orleans (Calcasleu) T New Orleans Orle	10th Judicial District Pueble	-						BUF
City 17th Judicial District. Brighton 17th Judicial District. Littleton 18th Judicial District. Littleton 18th Judicial District, Littleton 18th Judicial District, Littleton 18th Judicial District, Greeley 18th Judicial District, Boulder 18th Judicial District, Greeley 18th Judicial District, Littleton 18th Judicial District, Pour District, Po		, 0	DOL		State Courts	T		BUF
17th Judicial District. Brighton 0° BUF Alexandria (Rapides) T° BUF 18th Judicial District, Littleton 0° BUF Gretna (Jefferson) T BUF 19th Judicial District, Greeley 0° BUF Lake Charles (Calcasieu) T BUF 20th Judicial District, Boulder 0° BUF Lake Charles (Calcasieu) T BUF 19th Judicial District, Greeley 0° BUF Lake Charles (Calcasieu) T BUF 19th Judicial District, Greeley 0° BUF Lake Charles (Calcasieu) T BUF 19th Judicial District, Greeley 0° BUF 19th Judicial District, Littleton T BUF 19th Judicial District, Greeley 0° ORIG 19th Judicial District, Gree		0.	RITE					100
1Sth Judicial District, Littleton 0° BUF Gretna (Jefferson) T BUF Surf Judicial District, Greeley 0° BUF Gretna (Jefferson) T BUF Surf Judicial District, Boulder 0° BUF Lake Charles (Calcasieu) T BUF New Orleans (Orleans) 0 ORIG BUF Shreveport (Caddo) T°° BUF ORIG Shreveport (Caddo) T°° Shreveport								
19th Judicial District, Greeley 0° BUF Surface (Calcasieu) T BUF Shreveport (Caddo) T° Shreveport (Caddo) T° Shuff Shreveport (Caddo) T° Shreveport (Caddo) T° Shuff Shuff Shreveport (Caddo) T° S					Alexandria (Rapides)	T**		RUF
District of Columbia District, Boulder O* BUF BUF Lake Charles (Calcasieu) T BUF								
District of Columbia U.S. Attorney's Office D.C. Court of Appeals D.C. Caddo) D.C.								
District of Columbia U.S. Attorney's Office D.C. Court of Appeals	com Judicial District, Boulder	U-	BOL			-	ORIG	BUF
U.S. Attorney's Office 0 ORIG BUF D.C. Court of Appeals 0 NB Maryland Executive Office for U.S. Attorneys T BUF Rockville (Montgomery) T* BUF Communications Communications Commission T BUF George's) 0 BUF Land and Natural Resources D vision, U.S. Department of Justice 0 BUF Corp status Safety and Health Review Commission T BUF (Worcester) 0 NB BUF Maryland Towson (Baltimore) T* BUF Rockville (Montgomery) T* BUF George's) O BUF Cambridge (Middlesex) Dedham (Norfolk) O NB NB	District of Columbia						Onio	מוזם
D.C. Court of Appeals 0 NB Maryland Executive Office for U.S. Attorneys T BUF Rockville (Montgomery) T* BUF Communications Commission T BUF George's) 0 BUF Land and Natural Resources D vision, U.S. Department of Justice 0 BUF Coccur atteins. Safety and Health Review Commission T BUF (Worcester) 0 NB BUF Massachusetts Cambridge (Middlesex) 0 NB Dedham (Norfolk) 0 NB Review Commission T BUF (Worcester) 0 NB		0	ODIO	DUE	(ouddo)	•		DUF
Executive Office for U.S. Attorneys T BUF Rockville (Montgomery) T BUF Ro	U.S. Aπorney's Office			BUF	Marriand			
Atterneys T BUF Rockville (Montgomery) T BUF Federal Communications Commission T BUF George's) 0 BUF Land and Natural Resources Division, U.S. Department of Justice 0 BUF Cambridge (Middlesex) 0 NB Coccur nuclear Safety and Health Review Commission T BUF (Worcester) 0 NB	C Coun of Appeals	Ü	NB	100			100	
Decir Communications Communications Commission T BUF George's O BUF						<u>T</u> .		
Commission T		T		BUF		T*	+ + + + + + + + + + + + + + + + + + +	BUF
Land and Natural Resources Division, U.S. Department of Justice Occirc atteins. Safety and Health Review Commission T BUF Massachusetts Cambridge (Middlesex) Dedham (Norfolk) NB NB NB NB NB NB		1 × 2						
Land and Natural Resources Division, U.S. Department of Sustice O BUF Cambridge (Middlesex) Dedham (Norfolk) Review Commission T BUF Massachusetts Cambridge (Middlesex) Dedham (Norfolk) NB NB NB		T		BUF	George's)	0	BUF	
of Nastoe 0 BUF Cambridge (Middlesex) 0 NB Occur attend. Safety and Health Dedham (Norfolk) 0 NB Review Commission T BUF (Worcester) 0 NB								
of Nastoe 0 BUF Cambridge (Middlesex) 0 NB Occur attend. Safety and Health Dedham (Norfolk) 0 NB Review Commission T BUF (Worcester) 0 NB	Division, U.S. Department			400	Massachusetts			
Coordinational Safety and Health Dedham (Norfolk) 0 NB Review Commission T BUF (Worcester) 0 NB	of fustice	0	BUF		Cambridge (Middlesex)	0	NB	
Review Commission T BUF (Worcester) 0 NB	Occur attena. Safety and Health							
	Review Commission	T		BUF				
			100			-		Fig.

P = Partially Automated -- A portion of state-level judicial information system functions is accomplished through the use of automated data processing equipment, e.g., statistical accounting of cases. Other functions, some of which could be automated, are done manually.

F = Fully Automated — The majority of all state-level judicial information system functions is accomplished through the use of automated data processing equipment, e.g., statistical accounting of cases, case tracking, day-today operational support, etc.

^{---:} not applicable

¹ Juvenile cases are processed differently in individual states; some states use separate juvenile courts, other states use general jurisdiction courts, and others use limited jurisdiction courts.

2For a more complete description of "other" resource modules please refer to Tables #30, 31, 32, 33.

^{*}Data reflects responses from all states and is not limited to the 23

states receiving federal SJIS funds. SOURCE: Tables appearing in SJIS, State of the Art, 1980; National Center for State Courts; Williamsburg, Va.

EXHIBIT I.6 (Cont'd)

JURISD CTION (County)	STATUS	CURRENT	PLANNED VERSION	JURISDICTION (County)	STATUS	CURRENT	PLANNED
wo mobile from (county)	O I I I I O						
Michigan				Oregon		BUF	
Detroit (Wayne)	0.		BUF	Portland (Multnomah)	0 T/JIS	DUF	BUF
Flint (Genosee)	<u>T'</u>		BUF	(Multnomah) Corrections	1/015		DOL
Grand Rapids (Kent)	T.	57 IF	BUF	Pennsylvania			
(Kalamazoo)	0.	BUF	BUF	Administrative Office of			
Lansing (Ingham)	T. O.		BUF	the Courts	0	BUF	
(Marquette)	Ť		BUF	me Counts		20.	
Mt. Clemens (Macomb) (Saginaw)	Ť•		BUF	Rhode Island			
St. Joseph (Berrien)	0.	ORIG	BUF	State Courts	0.	ORIG	BUF
or. bosepii (Demen)	v	Oilio	20.	Attorney General — CCH	T		BUF
Minnesota							
	т		BUF	South Carolina			
Rochester (Olmsted)	T T		BUF	Columbia (Richland)	0	ORIG	
St. Paul (Ramsey)	. 1		, DOI	, , , , , , , , , , , , , , , , , , , ,			
321				Texas			
Missouri		OPIC		Attorney General	T		DUP
St. Louis Circuit Court	0 T	ORIG	BUF				
(St. Louis)	1		DUF	Utah			
				Salt Lake City (Salt Lake)	0	ORIG	BUF
Nevada				Ogden (Weber)	T		BUF
Las Vegas (Clark)	0	ORIG	BUF	Provo (Utah)	T		BUF
New Jersey**				Virginia			
Atlantic City (Atlantic)	Т.		BUF	Hampton	T • •		BUF
(Camden)	0.	NB		Lynchburg	Τ		BUF
Elizabeth (Union)	7.		BUF	Newport News	Ţ		BUF
Freehold (Monmouth)	Т.		BUF	Portsmouth	0	BUF	
Hackensack (Bergen)	Ţ.		BUF				
Jersey City (Hudson)	T.		BUF	Virgin Islands			DUID
Jersey City (Hudson) Court	T.		BUF	St. Thomas	<u>T</u>		BUF
Merristown (Morris)	Ţ.		BUF	St. Croix	т		BUF
Mount Holly (Burlington)	Τ.		BUF	•••			
Newark (Essex)	Υ·	DUE	BUF	Washington			DUE
Newark U.S. Attorney's Office	Τ•	BUF	BUF	Seattle U.S. Attorney's Office	T .		BUF
New Brunswick (Middlesex)	. 1		БОГ	***	,		
New Brunswick (Middlesex) Corrections	T/JIS		BUF	Wisconsin	~		DUE
Paterson (Passaic)	T*		BUF	Madison (Dane)	T	OBIC	BUF
Somerville (Somerset)	T* .		BUF	(Milwaukee)	0	ORIG	
Trenton (Mercer)	Τ•		BUF	C1-			
Toms River (Ocean)	Ť·		BUF	Canada			BUF
Toms Tilver (Occur)	•			Province of Alberta Province of Manitoba	0 T		BUF
New Mexico				Province of New Brunswick	Ť		BUF
Albuquerque (Bernalillo)	т		BUF	Province of frew prunswick			DOI
State Courts	Ť		ORIG	Ireland			
Ciale Goalis				Dublin Metropolitan Court	т .		BUF
New York				Land Register	Ť		BUF
(Albany)	T.		BUF	Land Hegister	•	100	20.
The Bronx (Bronx)	Ť		ORIG	Scotland			
Brooklyn (Kings)	Ť		ORIG	Procurator Fiscal	Т		BUF
Buffalo (Erie)	T.		BUF				
Legal Aid Society of New York	Т		ORIG	Operational 54			
Manhattan (New York)	0	ORIG	BUF	In Transfer 116			1
New City (Rockland)	Т•		BUF	Planning 108			
New York City Juvenile	T	Control of	BUF	Total 278			
New York State Attorney					•		
General	T		BUF				
New York City Department	_		D. 15				
of Law	T		BUF				
(Queens)	Ţ		ORIG	LEGEND			
Staten Island (Richmond)	T T•		ORIG BUF			$\frac{\partial f_{ij}}{\partial t} = \frac{1}{2} \frac{1}{2} \frac{\partial f_{ij}}{\partial t} = \frac{1}{2} \frac{\partial f_{ij}}{\partial t}$	•
Syracuse (Onondaga)	T•			0 — Operational			
White Plains (Westchester)	1		BUF	T — In Transfer			
Ohio				 Incentive Funding 			
Ohio	•		Dite	- National Priority Pr			
Akron (Summit)	T T		BUF BUF	ORIG - Based on original		ome users have	made major
Cleveland Municipal Court	1		DUF	changes for on-line		- 40	
011 5				NB — New On-line PRO		ea)	
Oklahoma			NID	BUF — New On-line PRON	viio (bullered)	Init Masses	mb augtam
(Tulsa)	Τ,		NB	JIS - Pilot site for On-lin	e pooking and	i Jaii Manageme	int system
		•					

SOURCE: PROMIS Newsletter, Vol. 5, Number 2, March 1981; INSLAW, INC.

This section of the questionnaire attempts to determine the extent to which the states/SACs are using offender processing statistics in their work and the means by which the offender processing statistics are developed (e.g., aggregate statistics from agency information systems). An attempt was also made to determine questions related to criminal justice processing and the management of a criminal justice system that the states have an interest in addressing and the importance of OBTS (or offender processing statistics) in addressing the questions. Finally, this section was designed to identify the level and classes of analyses actually being performed in the states and the perceived contribution of OBTS to performing the analyses.

State Use of Various Methods to Generate Offender Processing Statistics - Aggregate Criminal Justice Processing Statistics, Offender Processing Statistics from Manual Files, Merging of Offender Oriented Data Bases

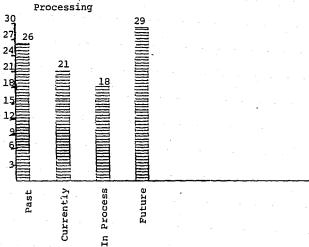
Figure II.1 describes the state use of offender processing statistics by method of generating the statistics (e.g., merging offender oriented data bases). Generally speaking the states use aggregate statistics from various agency information systems to provide a picture of criminal justice processing in their state but do not (at least currently) merge offender oriented data bases or generate offender processing statistics from manual files to any great extent. Specifically, the majority of the states who responded to the survey have in the past (26 states), are currently (21 states), are in the process of (18 states), or plan in the future (29 states) to prepare reports or analyses in which the aggregate statistics from agency information systems are combined to provide an overall picture of criminal justice processing. While differences in the "unit of count" may exist across the data sources, the states do not in general appear to attempt to reconcile these differences other than to discuss data inconsistencies or problems in the narrative (20 states).

While 16 states have in the past used agency manual files to construct ex post facto "OBTS" records, only 5 are currently doing so, 8 are in the process of doing so, and only 11 plan to do so in the future.

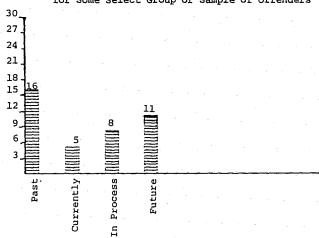
FIGURE II.1: State Use of Offender Processing Statistics
Developed by Various Means

1

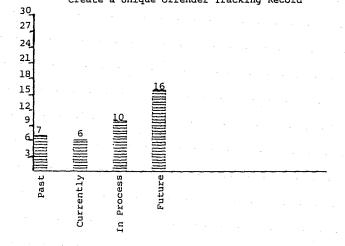
I. Number of States Who Prepare Reports or Analysis in Which the Aggregate Statistics from Several Agency Information Systems are Combined to Provide an Overall Picture of Criminal Justice



II. Number of States Who Use Various Agency Manual Files to Construct Ex Post Facto "OBTS" Records for Some Select Group or Sample of Offenders



III. Number of States Who Make an Effort to Link Together The Information on the Same Offender Maintained on Various Agency or Subsystem Data Bases in Order to Create a Unique Offender Tracking Record



The major reasons for using manual files to construct "OBTS" records as indicated by the survey responses are to answer specific questions (e.g., for a special study, 9 states) or to illustrate the OBTS concept (6 states).

While only about 15% of the states who responded to the questionnaire have made any effort in the past to link together the information on the same offender maintained on the various agency or subsystem
data bases in order to create a unique offender tracking record, about
21% are in the process of doing so, and 34% plan to do so in the future.
The majo perceived difficulty in doing so (noted by 12 states in
their survey response) is the inconsistent identification numbers for
a particular offender processing used by the different components of
the criminal justice system.

In spite of the difficulties the states would appear (based on the responses) to find the merging of offender oriented data bases a reliable way of constructing an OBTS data base (15 reliable, 5 not currently reliable, 3 not reliable).

Table II.1 describes the development (by each of the three methods surveyed) and use of offender processing statistics in the states.

The results are depicted by state grouping.

As noted, states in Groupings 1, 2 and 3 (i.e., the states who have, or are planning to implement, a statewide OBTS) all have to a

^{*}In ranking the states development and use of offender processing statistics, the total number of positive responses to each question (e.g., used aggregate statistics in the past, currently, in process or planned) was determined for each grouping of states and divided by the number of states in the grouping. The high (H), medium (M), and low (L) rankings were determined by looking at the range of scores across the groupings and dividing the range into three equally sized groupings (i.e., H = score of 1.49-2.23, M = score of .75-1.48, L = score of 0-.74).

TABLE II.1: Development and Use of Offender Processing Statistics in the States by State Grouping

 	<u>, </u>		
		Development and Use rocessing Statistics	of Offender
State Grouping	Combine Aggregate Statistics from Several Agency Information Systems to Provide an Overall Picture of Criminal Justice Processing	Use Various Agency Manual Files to Construct Ex Post Facto "OBTS" Records for Some Select Group or Sample of Offenders	Make an Effort to Link Together the Information on the Same Offender Maintained on Various Agency or Subsystem Data Bases in Order to Create a Unique Offender Tracking Record
1	Н	L	М
2	Н	М	M
3	Н	М	М
4A	М	М	L
4B	М	L	L
Overall	Н	М	М

For each method, the total number of positive responses (e.g., used in the past, currently, in process or planned) was determined for each state grouping and divided by the number of states in the grouping. The resulting weights were then divided into three equally sized categories, i.e., high (H) = score of 1.49-2.23, medium (M) = score of .75-1.48, low (L) = score of 0-.74.

high extent prepared reports or analyses using aggregate processing statistics from agency information systems. States in Grouping 4A and 4B (i.e., the states without an OBTS) have to a medium extent prepared reports or analysis which combined aggregate statistics to provide a picture of criminal justice processing.

While Groupings 1, 2 and 3 have made a medium effort to merge offender oriented data bases, Groupings 4A and 4B have made little to no effort.

Efforts to construct ex post facto "OBTS" records on some group of offenders would appear to be mixed (between the states with an OBTS and without an OBTS). Specifically, Groupings 1 (i.e., states with an OBTS) and 4B (i.e., states without an OBTS) have made little effort to construct ex post facto "OBTS" records on some group of offenders, while states in Groupings 2 and 3 (i.e., states with an OBTS) and 4A (i.e., states without an OBTS) have made a medium effort.

Generally speaking, the states in Grouping 3 (i.e. those states who are taking a by-product approach to OBTS development) have used offender processing statistics more frequently than those in the other state groupings. * States in Groupings 1, 2, and 3 have used offender processing statistics more frequently than the states in Groupings 4A and 4B, while states in Grouping 4A have used offender processing statistics more frequently than the states in Grouping 4B. In other words, it would appear that states who currently have, or are planning to implement, a statewide OBTS have developed and used offender processing statistics more frequently than states with no plans to implement an OBTS. Of the states with plans for an OBTS, the states who have taken a by-product approach have developed and used offender processing statistics the most frequently. Finally, of the states without an OBTS, the states with a SAC have developed and used offender processing statistics more frequently than the states without a SAC.

While it is not obvious in Table II.1 it would appear, based on the actual scores, that Grouping 3 has used offender processing statistics more frequently than Grouping 2.

State Interest in Questions on Offender Processing

Table II.2 summarizes the state responses concerning questions on criminal offender processing their state would have an interest in addressing, the importance of OBTS in addressing the questions, and lists other data bases the survey respondents felt were important to addressing the questions.

Generally speaking, the questions that most respondents (more than 85%) felt their state would have an interest in addressing concerned the elapsed time between arrest and trial and the impact of delay in processing on court disposition (44 states), the number of offenders processed through the various components of the system (42 states), how many people released from the system return/how far they will penetrate upon return (41 states) and the cost of processing an offender through the criminal justice system (41 states). Additionally, more than 80% of the respondents felt that their state would be interested in knowing how many offenders corrections should plan for in the future (40 states), how many rearrests occur while persons are active in the system, and how many people are active in the various stages of the criminal justice system at a given point in time (40 states).

The respondents felt that an OBTS file would be of the most importance in addressing questions related to volumes of offenders processed (36 important, 5 somewhat important), the number of people released who subsequently return/how far they penetrate upon return (35 important, 7 somewhat important), the number of people active in the system at various stages (33 important, 7 somewhat important), the number of rearrests that occur while people are active/the stage at which they are active when rearrested (31 important, 10 somewhat important), the elapsed time between arrest and trial and the impact of delay in processing on court disposition (30 important, 11 somewhat important), where the criminal justice system should allocate new resources (27 important, 16 somewhat important) and finally how many offenders corrections should plan for in the future (28 important, 12 somewhat important).

Those questions which at least 40 states (or 85% of the state respondents) were interested in addressing are noted in Table II.2 by a circle around the number of respondents. Similarly, those questions which at least 40 states felt could be better addressed with the aid of an OBTS file (i.e., they felt an OBTS file would be important or

TABLE II.2: Summary of State Responses Concerning the Questions They Felt
Their State Would Have an Interest in Addressing, the Importance
of OSTS in Addressing the Question and Other Data Bases that are
Important to Addressing the Question

	olt an the	OBTS dres	rtanc in A sing tion	the						Imp Que			to	
QUESTION	ø of Respondents who Pelt Their State Hould Have an Interest in Addressing th Question	Important G	Somewhat pr	Not Important	UCR	ССН	PROSECUTOR/PROMIS	COURT/SJIS	CORRECTIONS/OBSCIS	PAROLE/PROBATION	SUBJECT-IN PROCESS/ CJIS	INDIVIDUAL AGENCY FILES	BUDGET FILES	CENSUS/POPULATION
 How many criminals are there in your state? 	31	26	7	3	(7)	(7)	(2)	(3)	(4)	(2)	(2)			
2. How many unique persons are arrested in your state in a year?	35	24	12	2	(7)	(8)	(2)	(2)			(2)			(1)
3. What percentage of total arrests are caused by what percentage of the arrestees?	38	28	7	5	(3)	(6)	(2)	(2)	(3)		(2)			
4. How many people are active at various stages in the criminal justice system?	39	33	77	1	(1)						-	(2)		
5. How many people are processed through various components of	(3)													
the system? 6. How many people released from various points in the system return (e.g., are subsequently arrested again) and how far do they penetrate the system upon return (e.g., acquitted, convicted and sentenced to imprisonment)?	42	35	5]	3	(1)					(1)		(1)		
7. How does sentencing Vary from jurisdiction to jurisdiction (controlling for defendant characteristics)?	33	22	14	1		(5)	(4)	(9)	(5)	(1)	(2)			
8. How many offenders should state corrections plan for in future years? State probation? Local jails?	40	28	12	6	(6)	(3)	(2)	(7)	19)	(1)	(2)			(3)
9. How has the processing of offenders (women, youthful, seri- ous) changed over time?	35	23	14	1	(2)	(1)	(2)	(6)	(8)	(1)	(1)	(2)		_
10. Where should the criminal justice system allocate new resources (e.g., jalls, judgeships, prosecutors)?	(12)	27	15	2	(3)	(2)	(5)	(7)	10)	(2)	(2)	(3)		(4)
11. What offenders are better risks for certain types of corrections programs (e.g., community correc- tions, work release, probation)?	38	25	10	6		(3)	(2)	(4)	17)	(2)	(1)	(2)		
12. How many rearrests occur while persons are active in the crim- inal justice system? At what stage are they active when re- arrested?	•	51	10	2	(1)	10)	(3)	(3)	(5)	(2)	(2)			
13. What is the time between arrest and trial? What is the impact of delay in processing on court disposition?	€	30	11	5		(4)	(6)	(9)	(2)	(1)	(2)	(1)		
14. What does it cost to process a person through the criminal justice system? For various offenses? For various dispositional alternatives?	4	18	20	5	(2)		(3)	7)	(9)	(1)	(2)	(3)	(6)	
15. What comparisons can be made between offender volumes through the system and the corresponding costs of processing?	34	12	21	3	(1)		(2)	(5)	(7)	(1)	(2)	k3)	(3)	

\circ	- Questions that	at least 85%	of the respondents	felt their st	te would	have an	intere
_	in addressing						

⁼ At least 85% of the respondents felt CBTS would be important or somewhat important to addressing the question

^{() = =} of respondents who felt the data base referenced was important to addressing the

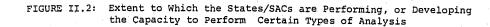
by a box around the number of respondents. Generally speaking, the questions the states were most interested in addressing (questions are listed above in the narrative) are the same questions the respondents felt an OBTS file would be most important to addressing.

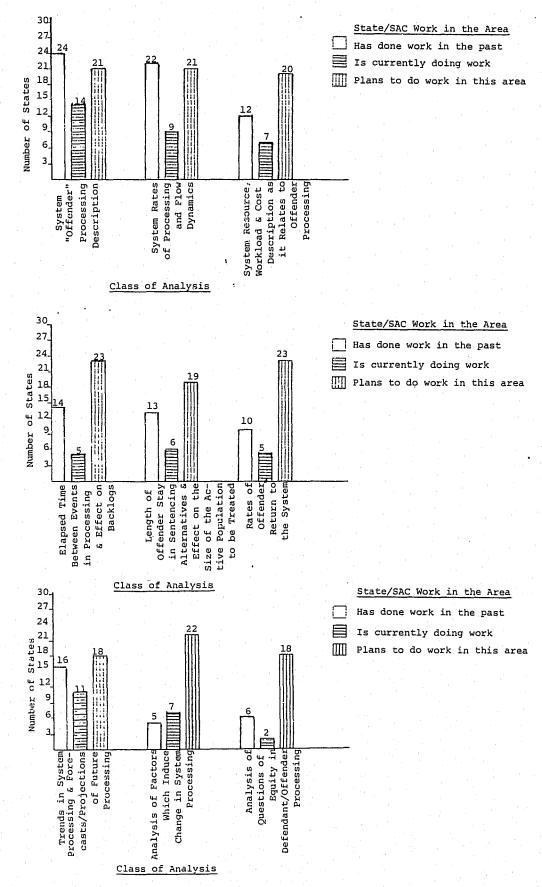
State Development of Capability to Perform Certain Classes of Analysis

As stated previously, this section of the survey also attempted to determine the extent to which the states are developing the capacity to perform some broad areas or classes of analysis. Figure II.2 displays the extent to which the states/SACs are performing these types of analyses. For each class of analysis, the number of states who have done work in the area in the past, the number who are currently doing work in the area, and the number of states who plan to do work in the area in the future are displayed.

Generally speaking, the areas of analysis which appear to provide the most utility to the states (based on the number of states who have done work in the area in the past and the number who are currently doing work in the area) are providing system "offender" processing descriptions (24 states have done this in the past, 14 are currently doing it) and system rates of processing (22 past, 9 currently) followed to a lesser extent by providing trends in system processing and forecasts/projections of future processing (16 past, 11 currently), providing a system resource, workload and cost description as it relates to offender processing (12 past, 7 currently), analysis of elapsed time between events in processing and the effect on backlogs (14 past, 5 currently), analysis of length of offender stay in various sentencing alternatives (13 past, 6 currently), and analysis of offender return to the system (10 past, 5 currently). The classes of analysis least looked at by the states concern analysis of factors which induce change in system processing (5 past, 7 currently) and analysis of questions of equity in defendant/offender processing (6 past, 2 currently).

In the future, the state respondents plan to analyze elasped time between events in processing (23 states), rates of offender return to the system (23 states), and factors which induce change in system processing (22 states), as well as provide a system "offender" processing description (21 states), and a system resource, workload, and cost description as it relates to offender processing (20 states).





Lastly, the states plan to describe trends in system processing and forecasts/projections of future processing (18 states), analyze the length of offender stay in sentencing alternatives (19 states) and analyze questions of equity in defendant/offender processing (18 states).

Table II.3 compares the extent to which the states in different state groupings are developing the capacity to perform the above types of analyses. A weight was developed for each state grouping based on the extent to which the states in the grouping performed the type of analysis in the past, are currently performing the type of analysis, or plan in the future to do work in the area.*

Generally speaking, states in Groupings 1, 2, and 3 (i.e., the states who are developing an OBTS capability) would appear to have done more or are developing the capacity to perform these types of analysis to a greater extent than the states in Groupings 4A and 4B (i.e., the states with no OBTS capability) with emphasis primarily being placed on providing system "offender" processing descriptions, system rates of processing and flow dynamics, rates of "offender" return to the system and trends in system processing, forecasts/projections of future processing, and analyses of elapsed time between events in processing.

Table II.4 compares the perceived impact across the state groupings that a state OBTS would have on the development of the capacity to perform certain types of analysis. In general, states in Groupings 1, 2, and 3 (i.e., states developing an OBTS capability) rated the impact that a state OBTS would have on the development of the capacity to perform certain types of analysis higher than the states without an OBTS capability (states in Groupings 4A and 4B).

The total number of positive responses to each question (e.g., have in the past, are currently, plan in the future) was determined for each grouping of states and divided by the number of states in the grouping. The resulting weights were then divided into three equally sized categories, i.e. high (H) = weights of 1.31-1.95, medium (M) = weights of .66-1.30, low (L) = weights of 0-.65.

			•			CLASS OF ANALYSIS				
	State Grouping	System "Offender" Processing Description	System Rates of Processing and Flow Dynamics	System Resource, Workload and Cost Description as it Relates to Offender Processing	Elapsed Time Between Events in Processing & Effect on Backlogs	Length of Offender Stay in Various Sentencing Alternatives & Effect on the Size of the Active Population to be Treated	Rates of "Offender" Return to the System	Trends in System Process- ing & Forecasts/Projec- tions of Future Process- ing	Analysis of Factors Which Induce Change in System Processing	Anaylsis of Questions of Equity in Defendant/ Offender Processing
	1	Н	H	М	М	М	М	М	М	L
٦ ا	2	Н	M	М	М	М	М	Н	Н	М
1	3	М	М	М	M	М	М	М	L	L
	4A	М	М	М	М	L	L	L	L	L
	4B	М	М	L	L	L	L	М	L	L
	TOTAL	М	М	М	М	М	М	М	М	L

For Each class of analysis, a weight of 1 was assigned to each repondent that indicated they did this in the past. Similarly, weights of 1 were assigned to each respondent that indicated they were currently doing work in the area or planned to in the future. A cumulative score was then determined for each grouping of states and divided by the number of states in the grouping. The resulting weights were then divided into three equally sized categories, i.e., high (H) = scores of 1.31-1.95, medium (M) = scores of .66-1.30, low (L) = scores of 0-.65.

TABLE II.4: Impact that a State OBTS Would Have on the Development of the Capacity to Perform Certain Types of Analyses by State Grouping

				C	LASS OF ANALYSIS				
State Grouping	System "Offender" Processing Description	System Rates of Processing and Flow Dynamics	System Resource, Workload and Cost Description as it Relates to Offender Processing	Elapsed Time Between Events in Processing & Effect on Backlogs	Length of Offender Stay in Various Sentencing Alternatives & Effect on the Size of the Active Population to be Treated	Rates of "Offender" Return to the System	Trends in System Processing & Forecasting/Projections of Future Processing	Analysis of Factors Which Induce Change in System Processing	Analysis of Questions of Equity in Defendant/ Offender Processing
1	Н	Н	М	Н	M	М	М	М	М
2	M/H	Н	М	М	М	м/н	М	М	М
3	Н	Н	М	М	М	M	М	М	М
4A	М	М	М	М	М	М	М	М	L
4B	L	М	М	М	М	М	L	М	Ŀ
TOTAL	М	М	М	М	М	M	М	М	L

A weight of 2 was assigned to a respondent that indicated that OBTS would enhance the capacity building in the state and a weight of 1 was assigned to a respondent that indicated OBTS would somewhat enhance the capacity building in the state. The cumulative score was then determined for each state grouping and divided by the number of states in the grouping. The resulting weights were then divided into three equally sized categories i.e., high (H) = weights of 1.68-2.50, medium (M) = weights of .84-1.67 and low (L) = weights of 0-.83.

- 46 -

Relationship Between Questions on Offender Processing and Classes of Analysis

Table II.5 presents some recommended frameworks for the organization and representation of offender processing statistics that can assist in addressing the questions on criminal offender processing. Essentially, the frameworks presented are the major classes of analysis discussed above (e.g., offender processing flows and stocks). For each question on criminal justice processing, the relevant frameworks for organizing and representing offender processing statistics that can assist in addressing the question are marked. For example, if one was interested in determining how many people are active at various stages in the criminal justice system it might be appropriate to consider offender processing flows and stocks, the elapsed time between events in processing and its impact on processing stocks, and the length of sentence/duration of stay of offenders in varying sentence alternatives and its impact on corrections stocks. Similarly, structured displays depicting offender processing flows and stocks, length of sentence/duration of stay of offenders in various sentencing alternatives as well as projections of future processing, could assist in estimating how many offenders a state corrections department should plan for in future years.

Analytic Models Useful for Display of OBTS

The types of analytic techniques the respondents felt would be of the most help in better managing OBTS data for purposes of display and use included forecasting and arrest-demographic/prison population projection techniques (6 states), simulation/ queueing models (5 states) and computer graphics (3 states).

Over 90% of the state respondents felt that the degree of emphasis placed on identifying, documenting and disseminating information on specific analytic techniques or frameworks for managing and displaying OBTS and related data should be increased (74%) or remain about the same (17%).

Additionally, they felt the best method for improving the awareness of analytic techniques in support of OBTS is the preparation of specific analytic technique packages which describe the technique, the data requirements, and the outputs to be obtained (36 states high emphasis, 5 states medium emphasis) followed by documenting and preparing for dissemination information on actual computer programs that

TABLE II.5: Frameworks for the Organization and Representation of Offender Processing Statistics that can Assist in Addressing the Question

	Frameworks for the Organization and Representation' Offender Processing Statistics in Support of Analys					
QUESTION	Offender Processing Flows and Stocks	Elapsed Time Between Events in Processing & Impact on Processing Stocks	Length of Sentence, Duration of Stay, & Impact on Corrections Stocks	System Resources 6 Costs Associated with Offender Processing	Rates of System Return	Projections of Future Processing
How many criminals are there in your state?	x		x		х	
How many unique persons are arrested in your state in a year?	x				x	
3. what percentage of total arrests are caused by what percentage of the arrestees?	x				x	- 1
 How many people are active at various stages in the criminal justice system? 	x	х	x			:
5. How many people are processed through various components of the system?	х					
6. How many people released from various points in the system re- turn (e.g., are subsequently ar- rested again) and how far do they penetrate the system upon return (e.g., acquitted, convicted and sentenced to imprisonment)?	x				x	
 How does sentencing vary from jurisdiction to jurisdiction (controlling for defendant characteristics)? 	х		x		:	
8. How many offenders should state corrections plan for in future years? State probation? Local iails?	x		·			x
 How has the processing of offen- ders (women, youthful, serious) changed over time? 	x		x	•		
10. Where should the criminal justice system allocate new resources (e.g., jails, judgeships, pro-				,		
secutors)? 11. What offenders are better risks for certain types of corrections programs (e.g., community correc- tions, work release, probation)?	X	<u> </u>	X	X	x	X
12. How many rearrests occur while persons are active in the criminal justice system? At what stace are they active when rearrested?	x				x	
13. What is the time between arrest and trial? What is the impact of delay in processing on court disposition?	x	x				
14. What does it cost to process a person through the criminal justice system? For various offenses? For various dispositional alternatives?	·x		x	x		-
15. What comparisons can be made between offender volumes through the system and the corresponding costs of processing?	11			Ä		

support the techniques (26 states high emphasis, 9 states medium emphasis). Next the respondents felt that seminars/training programs regarding specific OBTS analytic methodologies should be conducted (23 states high emphasis, 14 states medium emphasis). Of less interest to the respondents was the identification of and access to national resources which maintain expertise in the state of the art of OBTS analytic techniques and methodologies (19 states high emphasis, 17 states medium emphasis) and lastly having programs of interest operating on the Michigan Terminal System (e.g., unsupported file) where they can be accessed remotely via terminal (9 states high emphasis, 18 states medium emphasis, 15 states low emphasis). Figure II.3 displays these results.

Issues or Concerns in the States Where Offender Statistics Have Played a Role in Formulating Policy Recommendations

According to the survey responses, the major issues where offender statistics have played a role in formulating policy recommendations in a state concern prison overcrowding and/or the preparation of a corrections Master Plan (14 states), the effect and/or establishment of mandatory sentencing guidelines, plea bargaining or parole guidelines (14 states) followed by analysis of the effect of legislative changes in sentences for specific crimes and/or the establishment of a new criminal code (7 states), identification of problems, bottlenecks in criminal justice offender processing through system description (5 states), and court delay/backlog measurement/analysis of speedy trial legislation (5 states).

Preparation of Specific Analytic Technique Packages Which Describe the Technique, the Data Requirements and the Outputs

- 05 -

Document and Prepare for Dissemination Information on Actual Computer Programs that Support the Technique

Have Such Programs Operating on the Michigan Terminal System Where They can be Accessed Remotely via Terminal

Identify and Provide Access to National Resources Which Maintain Expertise in the State of the Art of OBTS Analytic Techniques and Methodologies

Conduct Seminars/Training Programs Regarding Specific OBTS Analytic Methodologies




FIGURE II.3: State Rating of Certain Methods for Improving the Awareness of Analytic Techniques in Support of OBTS

Low

PART II: OFFENDER BASED TRANSACTION STATISTICS (OBTS) SYSTEM DEVELOPMENT IN THE STATES

The remaining sections of the questionnaire dealt specifically with the types of OBTS systems being developed and were only applicable and completed by those states with an OBTS in the planning, design, development, implementation or operational stage. Due to the "uniqueness" of most state OBTS systems and the varying stages of development both within (e.g., of the data segments of an individual OBTS) and across the states very little commentary is provided on the survey responses.

In general, the responses from each state are displayed with the states arranged according to the broad type of OBTS system being developed. The three broad types of OBTS systems used to categorize the states are as stated previously a form driven CCH with OBTS extracted from CCH (Grouping 1); OBTS data extracted from CCH with CCH data submitted both manually and by direct terminal entry (Grouping 2); OBTS as a by-product of agency management information systems (Grouping 3). Only overall summaries of the results are given, no comparisons across the state groupings are made.

It should be noted that some states may not be developing an OBTS "system" per se but are developing offender oriented data bases which will provide both operational and statistical information on offender processing. The data bases are maintained separately by the appropriate agencies (e.g., courts, corrections). If necessary, an offender can be tracked from one system to another via numbers common to each system (e.g., warrant #'s) but in general a separate data base of just offender tracking data generated from the individual component systems (e.g., state court system, state corrections system) is not maintained and updated on a regular basis. The respondents' answers for these states refer to the separate component systems being maintained.

SECTION III: Stage of Development of Offender Based Transaction Statistics (OBTS)

Table III.1 displays the stage of development of OBTS nation-wide by data segment (e.g., police, courts, corrections). As indicated in the table, the data segments of a state OBTS may be at different stages of development. Additionally, it should be noted that while a state may have indicated a particular segment of their system was operational the link or tie in to OBTS may not be established.

Specifically, the survey results indicated that of the 31 states developing an OBTS capability, 17 have an operational police identification/fingerprint segment, 18 have an operational arrest-charge police disposition segment, 10 have an operational prosecutor segment, 17 have an operational court segment, 16 states indicated their state custody/parole segment was operational, 5 have an operational local custody segment and 9 states have an operational probation segment.

TABLE III.1: STAGE OF DEVELOPMENT OF OBTS BY DATA SEGMENT

		POLICE SEGME	TVI			CORRE	CTIONS SEGMENT	
States		ID/Finger- print	Arrest	Prosecutor	Court a	State Custody/ Parole	Local Custody	Probation
. Cal	ifornia	Operational	Operational	Operational	Operational	Planning	Planning	Planning
Geo	orgia	Operational	Operational	Development	Development	Development	Development.	Development
Illine		Operational	Operational	Operational	Operational	Operational	Operational	Operational
low	a	Implementation	Implementation	Implementation	Implementation	Operational	Planning	Planning
	higan		Operational	Design	Design	Operational	Operational	No Plans
	oraska	Planning	Planning	Planning	Planning	No Plans	No Plans	No Plans
	w Jersey	Operational.	Operational	Operational	Operational	Operational	Operational	Operational
Ohi		Operational	Operational	No Plans	Operational	Operational	No Plans	Planning
Ore	egon	Operational	Operational		Operational	Operational		
Uta		Operational	Operational		Operational	Operational		Operational
Viro	ninia	Operational	Operational	Operational	Operational	Operational	No Plans	Operational
	consin	Operational	Operational	Operational	Operational	Planning	N/A	Operational
	oming	Implementation	Impementation	Implementation	Implementation	Implementation	Implementation	Development
A.:		_ ,						
	zona orado	Implementation Operational	Implementation Operational	Implementation	Implementation		Implementation	Implementati
				Operational	Operational	Operational		Planning
	nnecticut	Implementation	Implementation	No Plans	Development	Implementation	N/A	Implementati
	aware	Operational	Operational	Development	Des/Dev	Development	N/A	Develorment
Hay		Operational	Operational	Operational	Operational	Operational		Ocerational
	ssachusetts	Planning	Planning	Planning	Planning	Planning	Planning	Planning
	w Mexico		Planning		Design	Operational	Planning	Design
	w York	Operational	Operational	Planning	Operational	Operational	No Plans	Operational
ÜKI	ahoma	Operational	Operational	Operational	Operational	Implementation	No Plans	Plannirg
Adk	ansas		Operational	Planning	Operational	Operational		
DG	7177	Design	Design	Operational		Operational	Operational	• • • •
Kar	nsas	Operational	Implementation	Planning	Planning	Implementation	Planning	Design
Mai		Planning	Planning	Planning	Planning	Development	Planning	Develorment_
	ryland	Design	Design		Operational	Planning	Planning	Planning
	nesota	Operational	Operational	Operational	Operational			
	nnsylvania	Planning	Planning	No Plans	Operational	Operational	Operational	Operational
	ode Island	Design	Design	Planning	Plan/Des	Planning	No Plans	Planning
Sai	uth Carolina	Operational	Operational	Design	Des/Oper	Operational	Planning	Operational

Some states have separate data element segments for their lower and upper courts. Other states either have only one trial court or only include upper court dispositions on their OBTS file. For this table the responses on the stages of development for lower and upper court are listed under the broader category "court". If a state specified different stages of development for their lower and upper courts it is noted in the table as lower court stage of development/upper court stage of development.

CURCE: Questionnaire on OBTS administered by the CUSA in September, 1980 (see Appendix A - Question 17).

SECTION IV: Manner of Reporting OBTS

This section of the survey looks at the manner of reporting each of the OBTS data element segments (i.e., police, prosecutor, courts, corrections) across the states, as well as identifies the agencies responsible for reporting each of the data segments. The primary means of reporting are directly to the state OBTS via a prescribed form, directly via terminal entry and as a by-product of agency management information systems which support applications in addition to the state OBTS/CCH.

The manner of reporting OBTS data was, as stated previously, the means for determining the state groupings. States in Grouping 1 are those states where data is primarily reported directly to the state OBTS via a prescribed form. States in Grouping 2 are those states where data is reported to the state OBTS primarily via terminal entry. Finally, states in Grouping 3 are those states where OBTS data is primarily reported as a byproduct of agency management information systems which support applications in addition to the state OBTS/CCH. Table IV.1 summarizes the manner by which each state reports OBTS data.

Generally speaking, the principal means of reporting data to the state OBTS both currently and planned, would appear to be via prescribed form for the police, prosecutor and court segments. Direct terminal entry would appear to currently be the second most frequent means of reporting police and prosecutor segment data while the second most frequent means of reporting court data is as a by-product of a court MIS. The corrections segment data and, in particular state custody/parole data, is similarly reported at the present (i.e., 8 states report state custody/parole data by form, 5 directly via terminal entry and 6 as a by-product of an agency MIS). However, more states report corrections segment data (and in particular state custody/parole data) by either direct terminal entry or as a by-product of an agency MIS more frequently than the other OBTS data block segments (i.e., police, prosecutor, courts).

TABLE IV.1: MANNER OF REPORTING OBTS

	DII				ATE OF	ets '	VIA	DIR	ECT1	Y VI	A TE	RMINA	L EN	TRY	BY- WHIC IN 7	PROI	DUCT JPPOI FION	OF A	AGENCY APPLIC STATE	MIS ATION	NS /CCH
ı	POI	ICE			CORRI	Crì	ONS	POL	ICE			CORRI	CTI	ONS	POL	CE	-		CORR	ECTI(NS_
States	ID/FINGER	ARREST	PROSECUTOR	COURT	STATE CUST/ PARCLE	LOCAL CUSTODY	PROBATION	ID/FINGER	ARREST	PROSECUTIOR	COURT	STATE CUST/ PARCIE	LOCAL CUSTODY	PROBATION	ID/FINGER	ARREST	PROSECUTOR	COURT	STATE CUST/ PAROLE	LOCAL CUSTODY	PROBATION
1. California	c	С	С	С		NA -	_														
Georgia	С	C	С	P	I	I	I														
Illinois	C	С	С	C	C.	C	C								L		P	I	P		r
lowa	C	С	C	ŋ															P		P
Michigan	С	С	P	P		С						U]					
Nebraska	C.	C	С	С	С	P	I											<u>.</u>			
New Jersey	C	С	С	С	С	С	С	<u> </u>													L
Ohio	C	С		C	С			<u> </u>	\perp												
Oregon	C	С		С	C		C	<u> </u>													
Utah	C	C	<u></u>	C	C	<u> </u>		<u> </u>	_				<u> </u>					P	P	-	P
Virginia	C	С	لـــا	С				ll											Ca	Сª	Ca
Wisconsin	l c	С	C	С		C		<u> </u>						I_							
Wyoming	C	С	С	С	C	P	I		P	P	P	P							_ C	±	I
2. Arizona								I	I	I	I	I	I	I							
Colorado	C	C		С		ļ		<u></u>	<u></u>	P	C	С		P							
Connecticut	<u> </u>				L	Ĺ		I	I	P	P		NA	I	i						
Delaware	ــــ	<u> </u>						C	С	I	Ĭ	I		I							
Hawaii	<u> </u>			C			ļ	C	C	C	С	C	Ç	C					P	P	
Massachusetts	P	P	Р	P		ļ	<u> </u>	ļ <u>.</u>				- 1	P	Р							
New Mexico	Ļ.,			ļ			L	P	P		P		- F			↓			C		
New York	C	С		<u></u> .		C_		ļ	P	С	<u>_</u>	<u> </u>					_P_	ا۔۔۔ا	P		Ċ
Oklahoma	C	С	С	С							С	C						C		=====	
3. Arkansas DC															I	ī	-c-	c	- c		
Kansas	╁-	j	P	P	<u> </u>	P	I										p	P	č		~p
Maine		·	P	P	P	- <u>-</u> -	<u> </u>	P	P		P	P		- P	+				P-		P
Maryland			-	F		-	-								P	- P		c,I	P- ·	. p-	-p
Minnesota	-c						-	c	-c							亡	-c	c			
Pennsylvania	F		NA		<u> </u>			H-	┝┷╢	-							ا. ۲۰۰	- 눈 +	i	- _I -	
Rhode Island b	+-		140			-								- <u>-</u> -					f		
South Carolina	ŀσ	·č	·I	С		P	C	- <u>-</u> -			7					· · 🕂	- 1 +	~-		- p	-c
South Carolina	<u> </u>	L			<u></u>			L			_		- <u>-</u> -!		====			4			

^aData for the corrections segment is maintained separately on a state level OBSCIS file.

SCURCE: Questionnaire on OBTS administered by the CJSA in September, 1980 (see Appendix A - Question 8).

The survey results further indicated that local arresting agencies/police departments are responsible for reporting police segment data to the state OBTS (or CCH, if the same). Court clerks are generally responsible for reporting court disposition data. (In a few states, the prosecutor or state's attorney's office has the responsibility for reporting court disposition data.) Corrections segment data is generally reported by the state department of corrections and/or division of parole/probation.

b_Rhode Island and Maine were placed in Grouping 3 (instead of Grouping 2) since it appeared that OBTS data would eventually be derived at least in part as a by-product of agency management information systems.

C = Currently

P = Planned

I = In Process

N/A = Not Applicable

SECTION V: OBTS Tracking Mechanism and Tracking Accounting Unit

In this section of the survey the respondents were asked to briefly describe the tracking mechanism which enables the data element segments (i.e., police, prosecutor, lower court, upper court, corrections) associated with a given offender processing* in their state to be linked together. Based on the responses, the types of tracking mechanisms used were categorized in the following manner: one form with a unique tracking number which is used by all agencies processing the offender (i.e., the form actually follows an offender through the system), several agency-specific forms which can be uniquely linked (e.g., appropriate numbers transferred from form to form), each component uses the same arrest-specific number in their files (e.g., each component has the warrant number on their files), use of the state identification number (SID number which uniquely identifies an individual but not necessarily a specific arrest associated with an individual) and/or a combination of SID number and other identifiers. In several states, no real tracking mechanism exists, in which case the available information is used to link the stages of an offender's processing and/or the responsible individuals will manually link the data segments based on available information.

The states were also asked to identify the tracking accounting unit being used on their OBTS file, or in other words, they were asked to identify the way(s) in which the charges formally alleged against an individual at arrest would be recorded on the reporting forms (or medium) used for OBTS. Table V.1 summarizes the types of OBTS tracking mechanisms and tracking accounting units being used in the states.

^{*}By offender processing is meant the set of related events typically starting with arrest and following through court disposition and where convicted sentence which are reported and linked together for a specific offender.

TABLE V.1: OBTS TRACKING MECHANISM AND OBTS TRACKING ACCOUNT UNIT

	rn w/ Common	# Used By	ific Forms Fo Link Forms -	Uses ecific	n of						
	3	# Used B	ific F fo Lin forms	. Us eci	=	1 2		,			
	r z	# 경!	70 CT # 21	nent t Sp rren	ination Other	nk/Use Informa- Ily Link			rrest		
States	One Form	Tracking # Us All Agencies ^a	Agency-Specific Forms W/ Ability To Link Successive Forms - e.g. #'s Transferred	Each Component Uses Same Arrest Specific #, e.g. Warrent #	SID #/Combination SID # and Other Identifiers	No Real Link/Use Available Informa- tion/Manually Link	Other	Identifiers Available to Link Prior (or Future) Processing on the Same Offender	Offender-Arrest	Offense	Charge
1. California		ĸ į			İ			Currently	х		
Georgia		K						Currently	х		
Illinois			x					Currently	х		
lowa		ζ .						Planned	х		
Michigan					х			Currently			X
Nebraska			NA					Currently	Х		
New Jersey	V		x					Currently	Х	Х	
Ohio						X.		Currently	х		
Oregon	,	7						Currently	v		
Utah	7	,						Currently	v		
Virginia	7	,						Currently			y .
Wisconsin					x		_	Currently		v	
Wyoming	7	(Currently	x		
2. Arizona	. \	. }			x			Planned .	l x l		
Colorado					х		T	Currently	х		х
Connecticu	it				x			NR NR	X		
Delaware					×		<u> </u>	Currently	X	X	х
Hawaii	7							Currently	×	×	
Massachus	etts	: 1		7				Planned	х		· ··
New Mexico	o			NA			1	11 110	х		
New York								Currently	- x 1		
Oklahoma							:	Currently			х
==-						71.1.7.200		 			
3. Arkansas		.]		ŀ	:	×	i	NO			x
DC				NA-				Currently	- x		
Kansas		1			- x			Currently	X		
Maine						×		In Process		Х	
Maryland	-				х		;	Currently	х	X	
Minnesota				X				NO	×	1	
Pennsylvan	nia T			x			··	Currently	x		
Rhode Islar				NA			!	In Process	×		
South Caro	lina			х			i	Planned	×	x	х

NA = Not Applicable

NR = No Response

^aMay not include tracking through the state corrections component.

SCURCE: Questionnaire on OBTS administered by the CJSA in September, 1980 (see Appendix λ - Questions 20. 21 £ 23).

OBTS Tracking Mechanism

As noted in Table V.1, of the 31 states with, or planning an OBTS, only 51% (or 16 states) appear to have a tracking mechanism whereby each component uses the same number to refer to an offender-arrest processing. The means of offender tracking in these states are through the use of: a form with a unique processing number which follows the offender; a series of forms which can be linked (through transfer of appropriate identification numbers) to form a complete offender-arrest tracking; or a common number (e.g., warrant #) which is maintained by each of the agencies in their separate files and refers to a specific offender-arrest tracking. Approximately 26% of the states (i.e., 8 states) rely on either the state identification number (SID) used to identify unique offenders (but may not necessarily distinguish offender arrests) or some combination of name, date of birth, date of arrest, SID and other identifiers to aid in forming a complete offender arrest tracking. Approximately 10% of the states (i.e., 3 states) indicated there was no official mechanism that enabled the data element segments associated with a given offender processing to be linked and that linkages were primarily made on a manual basis. The remaining four states indicated that the question was not applicable or that they could not respond.

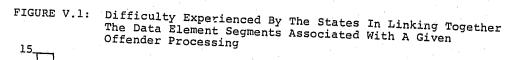
In conjunction with the above and as indicated in Figure V.1 almost half (48%) of the OBTS respondents indicated that they had experienced difficulties linking together the data element segments associated with a given offender processing. States in groupings 2 and 3 (states where OBTS is extracted from CCH and reporting to CCH is a mixture of forms, direct terminal entry, or computer to computer link (Grouping 2) and states where OBTS is a by-product of agency MIS systems (Grouping 3) appear to have experienced the most difficulty.

Table V.1 also indicates whether or not identifiers are available (or are planned) to link prior (or future) processing on the same offender. Specifically, about three-fourths of the

thirty-one states developing an OBTS capability, indicated that identifiers were currently available (or were in process) that enable a given processing for an offender to be linked to prior (or future) processings on the same offender and thus form a criminal history record. The survey results further indicated, however, that almost half (48%) of the 31 states had experienced difficulty in linking the multiple trackings associated with the same offender. Figure V.2 displays by state grouping the level of difficulty experienced by the states in linking the multiple trackings associated with the same offender.

OBTS Tracking Accounting Unit

The majority of the states (19 out of 31) use an offenderarrest accounting unit for their OBTS system. That is, one
reporting form (or medium) would be completed which includes
all the charges placed against an individual as the result of
a particular arrest. The remainder of the states use a charge
accounting system where separate forms (or medium) are completed
for each charge (4 states); an offense-incident accounting
system where all the charges related to a crime incident resulting from a particular arrest would be reported on the same
form (or medium) (2 states); or a combination of offender-offense,
offender-charge or offender-offense-charge accounting systems
(6 states).



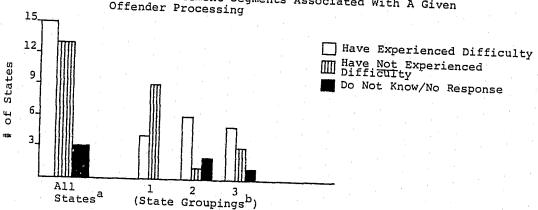
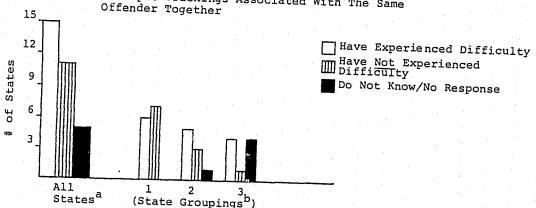


FIGURE V.2: Difficulty Experienced By The States In Linking Multiple Trackings Associated With The Same
Offender Together



^aBased on Responses from the 31 states who indicated they had, or were planning to implement a state-wide OBTS.

The 31 states developing an OBTS capability were classified into groupings based on the approach they are taking to OBTS development. Grouping 1 represents those states where OBTS is being extracted from a CCH system and reporting to the CCH is via forms; Grouping 2 represents those states where reporting to the OBTS is a mixture of forms and direct terminal entry; Grouping 3 represents those states where OBTS is a by-product of agency management information systems.

SOURCE: Survey on OBTS administered by the CJSA in September, 1980 (see Appendix A - Question 22).

SECTION VI: OBTS Charge, Offense and Disposition Information

This section of the survey was designed to determine the level of detail of the charge and disposition information being maintained on the state OBTS files. Specifically, an attempt was made to determine if all charges at various points in processing are being reported or only the most serious charge; if the respective court dispositions are reported and maintained for each charge in those instances where all charges for a given offender processing are maintained; and the points or stages in an offender's processing at which the charge(s) are reported. Additionally, an attempt was made to determine the types of offenses included in the state OBTS files (e.g., only finger-printed felony level, all felony level) as well as the types of dispositions (e.g., police disposition, grand jury disposition of no true bill).

Charge and Disposition Tracking

Table VI.1 describes the level of detail of the charge information (e.g., all charges) included on the state OBTS files and the stages at which the charges (or most serious charge) are reported. As noted in Table VI.1, 14 (or 45%) of the states with an OBTS currently include information on all charges at one or more points in the offender's processing in their OBTS file. In nine of the states only information on the most serious charge is included in their OBTS file because either only the most serious charge is reported (5 states) or only the most serious charge is selected for inclusion although all charges are reported (4 states). The remaining states (8 states) indicated that they plan to include all charges at one or more points in processing in their OBTS file even though they may currently be collecting information only on the most serious charge.

While not noted in Table VI.1, the survey results further indicated that in general, where an OBTS file includes information on all charges for a given offender processing, the

TABLE VI.1: OBTS CHARGE INFORMATION - CHARGE(S) INCLUDED IN FILE: STAGES AT WHICH CHARGE(S) ARE REPORTED

1		PROCESS	IVEN OFFENDE ING OBTS FIL INFORMATION	E .	CHA	RGFS	ARE 1	REPOR	TED AT	THE	FOLIA	WING	STAGE	s:		
Sta	tes	All Charges at one or more Points in an Of- fender's Processing	Only the Most Serious Charge at One or More Points in the Offender's Processing	Other	Arrest	Prosecutor Filing	Prosecutor Dis- position	Court Filing	Final Court Dispo- sition	Court Sentence	Other Court (e.g. Preliminary Hearing	Corrections Entry	Other Corrections (e.g. Prison Release)	All stages til Final Disposition is Reached	Other	
1.	California	P	С		x				x			•			ļ	
	Georgia	P			X		-		↓	ļ		X		-	·	
<u> </u>	Illinois	C-CCH			X			X	X	<u> </u>		:	 		}	
-	lowa	C-CCH	C-ORTS C-ORTS		X		X		<u> </u>	x		X	 		}	
	Michigan	1 - C-CC - 1	С-0612		x				1			 	-	 		
-	Nebraska	P				-				-		 	 		Х	
-	New Jersey	С	C		Х		X	_ <u>x</u>	X	X		Í	 			
	Ohio	С			X								 		-	
<u> </u>	Oregon	C-CCH	C-OBTS		X			х	1		<u> </u>	<u> </u>	 			
-	Utah	С			х			X	X		х	 	ļ		<u> </u>	
	Virginia	C			X				Х				1	-		
	Wisconsin	С			Х				X			X				
	Wyoming	С			Х			Х	Х	X		Х	1			
2.	Arizona		P		х											
	Colorado	С			Х			X	X			X				
	Connecticut	C			Х			X						ļ		
L	Delaware	P	С	:	Х			X	X	. X		X		l		
L	Hawaii	С			Х	Х		Х	Х		Х	Х	X]
L	Massachusetts	P										<u>L</u> _	ļ	X]
	New Mexico	P							<u> </u>	<u> </u>	<u> </u>	Хa		·-	<u> </u>	
	New York	С			X	L		X	X	Х		Х	X		<u> </u>	
= = = =	Oklahoma	С			Х	Х			X						<u> </u>	
3.	Arkansas		С										- '	х		.
	DC	С														
	Kansas	P	•		Х			Х	X			Х				
	Maine	Р			Х			Х	X							
	Maryland		С						X							
	Minnesota	С						Х		X						
	Pennsylvania	С			X			X	Х			Х				
	Rhode Island	P														
L	South Carolina	С								! 		<u> </u>	<u> </u>	Х		

^aOnly the state corrections component of the OBTS in New Mexico is currently operational.

SOURCE: Questionnaire on OBTS administered by the CJSA in September, 1980 (see Appendix A - questions 24&27).

respective court disposition is reported and maintained for each charge to the extent possible.

Finally, as noted in Table VI.1, the state OBTS files in general include the charges leveled against the offender at the arrest stage (25 states), the prosecutor or court filing stage (19 states), the final disposition stage (20 states) and, to a somewhat lesser extent, the corrections entry stage (14 states).

Table VI.2 indicates whether or not the state OBTS data collection instruments include the NCIC* code for the charge offense(s) at arrest and final court disposition. As noted in this table, approximately 68% of the state OBTS files include the NCIC* code for the charged offenses at arrest or have a table lookup which provides a crosswalk between the state charge codes and the corresponding NCIC code. Similarly, 68% of the state OBTS files (not necessarily representative of the same states as above) include the NCIC code for the charge offenses at final court disposition or have a table lookup which provides a crosswalk.

Offenses Reported

Table VI.3 lists the types of offenses included in state level OBTS files as well as indicates whether or not specific types of offenses are excluded from the state OBTS files. As noted, about half of the states currently or are planning to include information only on fingerprinted felony offenses (which may in some instances be all felony level offenses) in their OBTS files. The remaining states include (or are planning to include) information on all felony level offenses via arrest and/or indictment in their OBTS files.

About 80% of the state OBTS files would appear to include some information on misdemeanors either currently or planned, with more than half of these states only accepting finger-printed misdemeanor level offenses.

Almost two-thirds of the state respondents indicated specific types of offenses were excluded from their state's

C = Currently

P = Planned

^{*}NCIC (National Crime Identification Code) - Standardized coding system for crime types

TABLE VI.2: INCLUSION OF NCIC CODES ON STATE OBTS FILES

Michigan Nebraska New Jersey Ohio Oregon Utah Virginia Wisconsin Wyoming 2. Arizona Colorado Connecticut Delaware Hawaii Massachusetts New Mexico	x x x x x x	X X Table Lookup Exists to Provide Pro	est O _N X	Unknown/NR	X X X	X X Table Lookup Exists to Provide Crosswalk	Dispositi Q X	Unknown/NR
1. California Georgia Illinois Iowa Michigan Nebraska New Jersey Ohio Oregon Utah Virginia Wisconsin Wyoming 2. Arizona Colorado Connecticut Delaware Hawaii Massachusetts New Mexico	X X X X X X	Mo, But a Table Lookup Exists to Provide Crosswalk	ON X	Unknown/NR	X Xes	x x x Table Lookup Exists to Provide Crosswalk	O Z	
1. California Georgia Illinois Iowa Michigan Nebraska New Jersey Ohio Oregon Utah Virginia Wisconsin Wyoming 2. Arizona Colorado Connecticut Delaware Hawaii Massachusetts New Mexico	X X X X X X	x	x	Unknown/NR	X	X	X	Unknown/NR
Georgia Illinois Iowa Michigan Nebraska New Jersey Ohio Oregon Utah Virginia Wisconsin Wyoming 2. Arizona Colorado Connecticut Delaware Hawaii Massachusetts New Mexico	X X X	x	Х		X	X		
Georgia Illinois Iowa Michigan Nebraska New Jersey Ohio Oregon Utah Virginia Wisconsin Wyoming 2. Arizona Colorado Connecticut Delaware Hawaii Massachusetts New Mexico	X X X	x	Х		X	X		
Illinois lowa Michigan Nebraska New Jersey Ohio Oregon Utah Virginia Wisconsin Wyoming 2. Arizona Colorado Connecticut Delaware Hawaii Massachusetts New Mexico	X X X	x			X	X	X	
lowa Michigan Nebraska New Jersey Ohio Oregon Utah Virginia Wisconsin Wyoming 2. Arizona Colorado Connecticut Delaware Hawaii Massachusetts New Mexico	X X X					X	X	
Michigan Nebraska New Jersey Ohio Oregon Utah Virginia Wisconsin Wyoming 2. Arizona Colorado Connecticut Delaware Hawaii Massachusetts New Mexico	X X X					X	X	
Nebraska New Jersey Ohio Oregon Utah Virginia Wisconsin Wyoming 2. Arizona Colorado Connecticut Delaware Hawaii Massachusetts New Mexico	X X X				X	X	X	
New Jersey Ohio Oregon Utah Virginia Wisconsin Wyoming 2. Arizona Colorado Connecticut Delaware Hawaii Massachusetts New Mexico	X X X	Х			X			
Ohio Oregon Utah Virginia Wisconsin Wyoming 2. Arizona Colorado Connecticut Delaware Hawaii Massachusetts New Mexico	X X X	Х						
Utah Virginia Wisconsin Wyoming 2. Arizona Colorado Connecticut Delaware Hawaii Massachusetts New Mexico	X	X			l	 		
Utah Virginia Wisconsin Wyoming 2. Arizona Colorado Connecticut Delaware Hawaii Massachusetts New Mexico	X				11 .	Х		1 .
Virginia Wisconsin Wyoming 2. Arizona Colorado Connecticut Delaware Hawaii Massachusetts New Mexico	X	 		400		X ·		1
Wisconsin Wyoming 2. Arizona Colorado Connecticut Delaware Hawaii Massachusetts New Mexico		1			х	†		
Wyoming 2. Arizona Colorado Connecticut Delaware Hawaii Massachusetts New Mexico	Х			-		1	-	X
Colorado Connecticut Delaware Hawaii Massachusetts New Mexico		Х				X		
Colorado Connecticut Delaware Hawaii Massachusetts New Mexico	x				x			
Connecticut Delaware Hawaii Massachusetts New Mexico	X	1				1	X	1
Delaware Hawaii Massachusetts New Mexico				X	l		X	1
Hawaii Massachusetts New Mexico				X	х			1
Massachusetts New Mexico			х				Х	
New Mexico				х				х
				X	X			
	X					X		
Oklahoma		Х				Х		
3. Arkansas DC		х				x		
	<u>x</u>	ļ	X			 	<u> </u>	
Kansas Maine				<u> </u>	<u> </u>	X		
						- 		Х
Maryland Minnesota		 -		X	X	 		
Pennsylvania	<u>X</u>	x			x	x		
	i	^			<u> </u>		x	
South Carolina	X	j 1			IJ	1		

NR = No Response

SOURCE: Questionnaire on OBTS administered by the CJSA in September, 1980 (see Appendix A - question 28).

TABLE VI.3: DESCRIPTION OF OFFENSE TYPES INCLUDED IN STATE LEVEL OBTS SYSTEMS

		Offenses In	cluded (to b	e Included)	in State OBT	rs			
	All Felony Level via Arrest	All Felony Level via Arrest or Indictment	Only Fingerprinted Felony Level	All Misdemeanor Level via Arrest	All Misdemeanor Level via Arrest/ Citation or summons	Only Fingerprinted Misdemeanor Level		Than Fe Misdem Excl (to be from OB	es Other clony or meanors uded Exclude State
States	All via	All via Indi	Only	All	All r Leve Citat	Only	Other	Yesb	N N
1. California	C .	С		P	P	1		1	-
Georgia		 	P			 	P	X	
Illinois			c			P	 	x_	<u> </u>
lowa	P		c c	. P		<u> </u>	ca	x	·
Michigan	C		C	P		<u> </u>	 	X	ļ
Nebraska	С					P		X	<u> </u>
New Jersey			С					 	X
Ohio			Č			C		ļ	x
Oregon			С						_х
Utah			c			C C	Ca	 	X
Virginia			С			C		X	
Wisconsin			С			<u> </u>		X	
Wyoming		С				C	C	x	x
2. Arizona	P	P	P	P	P	P			
Colorado			С			F		ļI	X
Connecticut	C		c					X	
Delaware	C	С	77	c	c		Ca	X	
Hawaii	C	С	С	C	C			<u></u>	· •
Massachusetts	C						c		x
New Mexico	P	P	P	Р	P	c		x	
New York			С		F	c			X
Oklahoma		C	С		C	C		X	
3. Arkansas	С								
_ DC	·		P			P			x
Kansas	P		C	P		c		x	
Maine	P		P						_x
Maryland		c			C			x	
Minnesota	C	C	_ c					- X	
Pennsylvania			C			_ с	c l	N/R_ X	
Rhode Island South Carolina	PC	P				P		X	
South Carolina				P		c		X	

C = Currently
P = Planned
N/R = No Response

SOURCE: Questionaire on OBTS administered by the CJSA in September, 1980 (see Appendix A-questions 29&30).

^aAny offense submitted with fingerprints will be included

bIn general, the types of offenses excluded are violations of local ordinances, non felony traffic, certain low-level misdemeanors

OBTS files. The most common types of offenses excluded are violations of local ordinances (14 states), non-criminal traffic offenses (9 states), certain low level misdemeanors, offenses not required to be fingerprinted, offenses not required to be included on the criminal history file, and/or everything not a felony or misdemeanor (10 states).

Dispositions Reported

Table VI.4 identifies the states which report and maintain final police dispositions where charges are dropped and the offender is released, prosecutor dispositions of decline to prosecute and grand jury dispositions of ignored, no true bill or indictment quashed on their OBTS files. Additionally, Table VI.4 specifies whether or not certain dispositions are excluded from a state's OBTS or whether or not there are certain dispositions for which no reporting mechanism exists to collect. Specifically, 58% of the state OBTS files currently (or are in the process of being designed to) include police dispositions where the charges are dropped and the offender is released by the police, 77% of the state OBTS files currently (or are planning to) include the prosecutor disposition of decline to prosecute and 55% of the files include information on cases resulting in a grand jury disposition of ignored, no true bill, or indictment quashed. While not noted in Table VI.4, the survey results indicated that in general, where these dispositions are not included it is because the type of disposition is not applicable within a state rather than the fact that no reporting mechanism exists to collect the disposition. Finally, as noted in Table IV.4, most states do not in general, exclude specific types of dispositions from their OBTS files.*

TABLE VI.4: SPECIAL DISPOSITIONS REPORTED TO OBTS DISPOSITIONS EXCLUDED FROM OBTS

1		(or Planne	tions Reported d to be Reported) o OBTS		Speciāl Dispositi	ofs Excluded
Sta	tes	Police Disposition Where Charges are Dropped and Offender Released by Police	Prosecutor Disposition of Decline to Prosecute	Grand Jury Disposition of Ignored, No True Bill, Indictment Quashed	Dispositions (No to Left) Which a for, OBTS or for Reporting Mechan to Colle	re Excluded Which no ism Exists
					 	
1.	California	X	Х	N/A	X	
	Georgia	X	Х	N/A		Х
	Illinois	X	Х	X	х	
	lowa	X	X	N/A		Х
	Michigan	X	-		-	
	Nebraska	X	Х	N/A		X
	New Jersey	N/A	X	X		Х
	Ohio	X	Х	X		X
	Oregon	N/A	X	X		Х
	Utah	N/A	Х	x		XX
	Virginia	N/A	x	X		X
	Wisconsin	X	Х	X		y Y
	Wyoming	X	X	N/A		X
2.	Arizona	X.	x	N/A	•	X
	Colorado	N/A	X	N/A		X
	Connecticut	N/A	X	x		X
	Delaware	X	N/A	N/A		X
	Hawaii	X	X	X		X
	Massachusetts	N/A	х	X		X
-	New Mexico	N/A	N/A	N/A		X
-	New York	N/A	X	X	х	
	Oklahoma	X	X	X		X
3.	Arkansas	N/A	N/A	N/A		X
٠.	DC	X	X	N/A		X
	Kansas	^	X	X		<u>_</u>
٠,٠	Maine	X	X	Ŷ.		_
	Maryland	N/A	N/A	N/A		<u>^</u>
	Minnesota		- N/A	N/A		
	Pennsylvania	N/A	N/A	X		x
	Rhode Island	N/A	X	X	_	
	South Carolina	X	X	- X X		

N/A = Not applicable

SOURCE: Questionnaire on OBTS administered by the CJSA in September, 1980 (see Appendix A questions 31&32).

^{*} The types of dispositions which are excluded are: police releases to other agencies (1 state), appellate dispositions (2 states) and violation of probation/term of probation ended (1 state).

SECTION VII: OBTS Data Elements

This section of the survey was designed to identify the individual data elements included on the state level OBTS files. In particular, questions were asked about the standards used (e.g., SEARCH Technical Report #4 or BJS), if any, in determining the data elements to be included in the state OBTS files, and the level of detail of the data elements included as compared to the recommended Search Technical Report #4 data elements. Table VII.1 summarizes the state responses.

As indicated in this table, in planning and design for OBTS, almost half of the states (48% or 15 states) indicated that they used the SEARCH Technical Report #4 OBTS data elements minimum reporting standards in determining the data elements for inclusion in their state's OBTS, 5% (or 2 states) used the BJS national OBTS tape submission data element reporting standards* and 29% (or 9 states) used both the SEARCH Technical Report #4 and BJS national OBTS tape submission data element reporting standards. The remaining states did not use either set of standards (3 states) or did not respond to the question (2 states).

With respect to the specific data elements included, 19 of the state OBTS files contain all or most of the SEARCH Technical Report #4 data elements for the police/prosecutor segment, 19 of the state files contain all or most of the lower court data elements, 19 of the state files are designed to include all or most of the upper court data elements, and 17 of the state OBTS files include all or most of the SEARCH Technical Report #4 data elements for the corrections segment. Additionally, some state OBTS files contain other data elements for a particular data segment than the SEARCH Technical Report #4 data elements, with the remaining state files containing only some or none.

Seven states indicated that the BJS national OBTS tape submission data element reporting standards were not available when their OBTS system was initially developed.

TABLE VII.1: DATA ELEMENTS INCLUDED IN STATE OBTS

		Standard terminin Elements	g the D	ata	, ,	ire	Inc	to lud	Whi led	ch S	SEAL	RCH	Tecl Sta	hnic	al BTS	Repo	ort clud	#4 les	Da	ta I	Ele	men	tsa	
		in State	OBTS	. ——	Ļ.,	Mo	e	, i	L.,	A1.	l .		!	Mos	t			Son	ne	i	No	ne/	NA	
Sta	tes	SEARCH Technical Report #4 Standardsa	BJS National OBTS Tape Submission Standards ^a	BJS Standards Not Available When OBTS Developed	Police/Prosecutor	Lower Ct	Upper Ct	Corrections	Police/Prosecutor	Lower Ct	Upper Ct	Corrections	Police/Prosecutor	Lower Ct	Upper Ct	Corrections	Police/Prosecutor	Lower Ct	Upper Ct	Corrections	Police/Prosecutor	Lower Ct	Upper Ct	Corrections
1.	California	x			x		x			,				x									Ċ	
 ''-	Georgia	X			 	_			х				 	X	Х	x		-						X
 	Illinois		X		 				i i				x	<u> </u>	1	~		х	X	<u>x</u> :				\vdash
	lowa		X		<u> </u>				!				x			$\neg \parallel$!	X	X					X
	Michigan	х		Х	\Box								Х	Х	X									x
	Nebraska	NR	NR	NR		1	R			NB	t .			N	R		,	NF				N.	R	
	New Jersey	х											Х	Х	х	х								
	Ohio	Х							Х					Х	X					Χ.				
	Oregon			X					-								X !	Х						
	Utah	Х	Х			Х			X	Х					Х					X]
L	Virginia	Х			Х	Х	<u>x</u>						Х	х	X		!			-				X
	Wisconsin	х	X			-			х			х.			<u>x !</u>	$-\parallel$	i	:]
	Wyoming	X	Х					,					Х	<u>x</u>	<u>x</u>	\mathbf{x}		; 			_			
2.	Arizona	Dian	ot Use	rithor .												-	x		_x_	,				
<u>-</u>	Colorado	DIG N	DE USE	X	1-1				1				X				-^-		-			x		
	Connecticut	Х	<u> </u>		1			i	1					х	x	x			··			-		
-	Delaware	x		x	\vdash				x	х	х	X				2-#					· f			
	Hawaii	X							Х	х		X			Х			-		را بانست <u>ـــ</u>				
	Massachusetts	х	Х													-				1		\neg		
	New Mexico	X	Х									Х				1	×	x!	× .	-			1	
	New York	<u>X</u> X			×									Х	х	х								
	Oklahoma	Х		X	X		X				х	х.	7	х									I	
1				,												- 1						- 7	- 1	
3.	Arkansas	X							X	Χ.	x	_X_												
L.	DC	X		Χ	X			_x_											+-			x	ж. [.	
	Kansas	X	Х		L						i		X	X	X	X į	Ĺ				_1			
ļ	Maine	Х		Х					X		<u> </u>	_X_				4		: [.		41				
1	Maryland	x	x					LJ	Х		<u>x</u>	_x_			j.	#				4				
1	Minnesota	NR	NR	NR		N			!	Ŋ				N	<u> </u>	#	_ [NR		4		NR	1	
L	Pennsylvania	X	X			X	_X_		├	<u> </u>	X	Χ_			.	#	-	!		iP	۲			
L	Rhode Island	Х			Х.					X	_	<u>x</u> _				4			X	_#				
L, m	South Carolina	X	<u> </u>	l					X			<u>x</u> .		<u>X</u> _	ΧŢ	4		<u> </u>				- 1		

NR = No Response

SOURCE: Questionnaire on OBTS administered by the CJSA in September, 1980 (see Appendix A - questions 33&34).

The types of data elements which tend to be excluded from the state files include data elements not listed in the BJS national OBTS tape submission standards as well as dates other than date of arrest and final disposition, the type of counsel and type of trial.

Questions were also asked about whether the state OBTS data bases included separate data element segments for lower criminal courts and upper criminal courts and whether the corrections data element segments of the state OBTS files provided for the ability to report and maintain information on more than one correction cycle associated with a single offender processing. In response to these questions, the survey results indicated that about 39% of the state OBTS files include (or are planning to include) separate data element segments for the lower criminal court and upper criminal court, while about 42% do not include separate data element segments when more than one trial court exists. The remaining 19% indicated that there was only one trial court in their state or that they were not yet that far along in planning to decide.

About 84% of the state respondents indicated that the corrections segment of their state OBTS currently provides (61%) or plans to provide for (23%) the ability to report and maintain information on more than one correction cycle associated with a single offender processing. It should be noted that although the corrections cycle of a state OBTS might in theory provide for the reporting and maintaining of information on more than one correction cycle associated with a single offender processing, in practice subsequent cycles (e.g., release to parole prior to final release) may not be reported. Additionally, states typically maintain data on more than one correction cycle associated with a single offender processing in their state OBSCIS (corrections) file only and these state OBSCIS or corrections files may not link to the OBTS files. Table VII.2 displays the above results.

^aA listing of the SEARCH Technical Report #4 data elements is included in Appendix A (see last page of OBTS questionnaire). The BJS National OBTS tape submission data elements are noted on the listing.

CONTINUED 10F2

TABLE VII.2: DESCRIPTION OF TYPES OF COURT SEGMENTS (SEPARATE-LOWER & UPPER CT, COMBINED)

AND CORRECTIONS SEGMENTS (e.g., PROVIDE FOR MORE THAN ONE CYCLE) IN STATE OBTS DATA BASES

	Includes Element S	egments for minal Court	o Include) Data the	Provides (Plan for Ability to Report and Mai on More Than O	ta Element Segment is to Provide) notain Information one Correction Cycle th a Single Offender
States	Yes	No	N/A	Yesb	No
1. California		х			x
Georgia		x		X*	
Illinois		×		X	
lowa			x	x*	
Michigan		X			X
Nebraska	X*				^
New Jersey	X			x	
Ohio	 	x		X	
Oregon	 	 		X	
Utah	X			X*	
Virginia	x			X	
Wisconsin	 	 	X	X	
Wyoming		X	A	1 X	
2. Arizona		x		x	
Colorado	 	X		x x	
Connecticut			X	X	
Delaware	\x	<u> </u>			
Hawaii	X	-		x	
Massachusetts		olanning sta		x	
New Mexico	X*	branning and	ige	x	
New York	 	<u>x</u>		X	
Oklahoma				······································	
Chanonia	 		X	<u> </u>	
3. Arkansas	x 1			x	
DC	+	x		<u> </u>	
Kansas	 		X	$\frac{1}{x}$	
Maine	 	x		X v*	
Maryland	x			X*	
Minnesota	 	x		<u> </u>	x
Pennsylvania	x			354	1 x
Rhode Island	^ 			X*	
South Carolina				X*	
South Carolina	<u> </u>			<u> </u>	

^{*}Planned

SOURCE: Questionnaire on OBTS administered by the CJSA in Sept., 1980 (see Appendix A-questions 35&30

SECTION VIII: Timeliness of OBTS Data Reporting and File Update

Reporting Requirements

Table VIII.1 identifies those states which currently have (or are planning to have) requirements governing the reporting of arrest and disposition information in support of their state OBTS (or CCH if supported by the same data collection effort) and those states which have requirements governing the timeliness with which various disposition events must be reported in support of their state OBTS (or CCH). Specifically, twenty of the respondents indicated that their state had specific requirements governing the reporting of arrest and disposition information in support of their state OBTS (or CCH if supported by the same data collection effort) and 2 states are planning or in the process of drafting such requirements. Another 8 states do not have any reporting requirements, nor do they plan to have any.

Only 16 of the state respondents indicated that their state had specific requirements governing the timeliness with which various disposition events must be reported in support of their state OBTS (or CCH if supported by the same data collection effort), 1 state is planning or is in the process of drafting requirements, and 13 states do not currently or plan to have any such requirements.

Where requirements do exist in a state, either in support of reporting or the timeliness of reporting to the state OBTS (or CCH if supported by the same data collection effort), they are generally in the form of legislation (e.g., CCH legislation).

Frequency and Timeliness of OBTS File Update

Based on the survey responses, it would appear that the majority of the states maintain both "open and closed" records on their OBTS data base. Specifically, in 9 states an offender's processing is not added (or not planned to be added) to the state OBTS data base until the final court disposition has been reported (i.e., "closed records" only are maintained on the OBTS data base). In 21 states an offender's processing is included

N/A = Not applicable/only one trial court in state

st tes may only include the disposition and related information from the court of final disposition (either upper or lower) on their OBTS files. In other states only felony processings are included in the OBTS file. These are typically handled at the upper court level.

bWhile the corrections component of a state OBTS may provide for the ability to report and maintain information on more than one correction cycle associated with a single offender processing, the information may not be consistently reported in practice. Additionally, some states may maintain this information separately on an OBSCIS file. Hence a response of "yes" does not necessarily imply that information on more than one corrections cycle is readily available; it simply means that the corrections component of the OBTS provides for its receipt and maintenance either directly on the OBTS or indirectly on an OBSCIS or equivalent system.

TABLE VIII.1: REQUIREMENTS GOVERNING THE REPORTING OF ARREST AND DISPOSITION INFORMATION IN SUPPORT OF OBTS AND THE TIMELINESS WITH WHICH DISPOSITION EVENTS MUST BE REPORTED

	Requirements G the Reporting and Dispositio	of Arrest	Requirements Governin Timeliness With Which Events Must Be Report (if supported by same	Disposition
States	Yes/Planned	No	Yes/Planned	No
1. California	x			
	X		X	
Georgia Illinois	<u> </u>		X	
lowa	X X		X	
	X X		X	
Michigan	<u> </u>			X
Nebraska	X		X	
New Jersey	X	X		X
Ohio	X			x
Oregon	- x		10-11-11-11-11-11-11-11-11-11-11-11-11-1	X
<u>Utah</u>			X	
Virginia	X		X	
Wisconsin	X		X	
Wyoming	X			X
0 0:]		
2. Arizona	ļ	X		X
Colorado	X		X	
Connecticut			X	
Delaware	X		X	
Hawaii	X		X	
Massachusetts	x	X		<u> </u>
New Mexico	X			x
New York		X		<u> </u>
Oklahoma		X		<u> </u>
3. Arkansas		X		x
DC		Х		X
Kansas	X		X	
Maine	X		<u> </u>)
Maryland	X		X	
Minnesota		x		<u> </u>
Pennsylvania	X		X	
Rhode Island		N/R		N/R
South Carolina	X		X	

^aRequirements where they exist or are planned, are typically in the form of legislation

SOURCE: Questionaire on OBTS administered by the CJSA in September, 1980 (see Appendix A questions 37&38).

(or planned to be included) on the OBTS at the point of arrest or other entry to the system and is updated from time to time as the offender proceeds to final disposition (i.e., "open and closed" records are maintained on the OBTS data base).

The frequency of updates to the state OBTS data bases (or data bases from which OBTS is derived) varies across the states. About 40% of the states update daily, followed by weekly (10%), monthly (6%), quarterly (10%), and as data is received (10%). In the remainder of the states, updates to the OBTS data base (or the data base from which OBTS is derived) varies by component, is unknown, or not applicable (e.g., manual data collection efforts). In general, the states who update their files daily are those states where OBTS is extracted from the CCH data base and the updates are made to the CCH files. Table VIII.2 summarizes the above results.

With respect to the timeliness of the data on the OBTS data bases, almost 60% of the state OBTS respondents indicated that final court dispositions were reported to their OBTS files within three months of their occurrence, about 16% said it takes less than 6 but more than 3 months, and 6% said they would need to wait more than 6 months after the close of a year to be assured of receiving all final court dispositions on "offender trackings" that were terminated that year. The remaining 19% of the states could not currently specify the number of months delay between disposition and receipt on OBTS file.

It should be mentioned that the responses on timeliness of reporting final court dispositions may have been made based on the existence of state statutory requirements governing the timeliness of reporting data in support of the OBTS (or CCH if supported by the same data collection effort). While the time frame might be true in theory, it may not generally be true in practice.

TABLE VIII.2: FREQUENCY OF OBTS FILE UPDATE

		t Which Updates Are Made	
		Offender's Processing is	
		included on OBTS	
	Offender's Processing	at Arrest or other	
	not added until final Court Disposition	Entry and is updated	OBTS Data Base (or Data Base fi
States	has been reported	as offender proceeds to final Disposition	which OBTS is derived) is updated:
States	- nas seen reported	CO IIMAI DISPOSICION	upuatea:
1. California	Currently		Weekly
Georgia		Planned	Monthly
Illinois		Currently	As Received
lowa	Currently	Planned	Unknown
Michigan		Currently	Daily
Nebraska		Planned	Weikly
New Jersey		Currently	Qua berly
Ohio		Currently	Dai_,
Oregon		Currently	As Receive
Utah		Currently	a
Virginia		Currently	Daily
Wisconsin		Currently .	Daily
Wyoming		Currently	3/4
		1 1	
2. Arizona		Planned	Daily
Colorado		Planned	Quarterly
Connecticut		Currently	Daily
Delaware	Currently		Daily
Hawaii	Currently		Weekly
Massachusetts	4	Planned	Unknown
New Mexico	1	Planned	Daily
New York	Currently		Daily
Oklahoma	Currently		Daily
. Arkansas	ļ	Α	Bi-Yearly ^D
DC		Planned	Daily
Kansas	Planned		Unknown
Maine	Planned		Unknown
Maryland	Currently		Quarterly
Minnesota	1	Currently_	Monthly
Pennsylvania		Planned	. As Received
Rhode Island	1.	Planned	Daily
South Carolina			Week/Month

autah is currently under backlog

SOURCE: Questionnaire on OBTS administered by the CJSA in September, 1985 'see Appendix A - questions 39440;.

SECTION IX: Completeness of OBTS Data Reporting

This section of the survey attempted to identify the current level of reporting of arrest and final court dispositions to the state OBTS files and the reason(s) for the current reporting levels. Specifically, the states were asked to specify the percentage of their total FY 1979 arrests which were reported and included on their OBTS files and the percentage of offenders disposed of by their courts in FY 1979 for which final court dispositions had been reported and included on their OBTS files.

Reporting of Arrests

Figure IX.1 displays the estimated level of reporting of arrest data to the state OBTS files. As indicated in this figure, only 11 of the 31 states developing an OBTS capability had more than 90% of their total FY 1979 arrests (required to be reported for OBTS or CCH purposes) reported to their state OBTS; 3 of the states indicated that 71-90% of the required arrests were reported, and 6 states indicated that 51-70% of the required arrests were reported. The remaining states indicated that less than 50% of the required arrests were reported (4 states), that they did not know but it was less than 90% (1 state), that they did not know (1 state), or that they were not sufficiently far along in their state's OBTS development to specify or that the question did not apply (5 states).


Of the 25 states who specified some level of arrest reporting to their OBTS file, about two-thirds made their estimate based on a comparison of the number of known arrests received to other state arrest figures or based on the percentage of arrests which were expected to be received (e.g., from reporting jurisdictions, from arrestees expected to be fingerprinted). The remaining one-third simply gave their best guess.

Finally, the survey results indicated that in general reporting levels of less than 90% were due to the fact that specific jurisdictions were not reporting all or some of their arrests or specific jurisdictions were not yet required to report due, for example, to phased implementation of the OBTS system.

Parkansas manually collects OBTS data every two years

Couth Carolina does not maintain an GBTS data base per se. Rather each component (e.g., courts, law enforcement) maintains their own system. If need be, an offender's processing can be tracked using the warrant a which appears on each component's file.

FIGURE IX.1: Estimated Level of Reporting of Arrest Data to State OBTS Files



^aBased on responses from the 31 states who indicated they had, or were developing, an OBTS system.

SOURCE: Questionnaire on OBTS administered by the CJSA in September, 1980 (see Appendix A - Question 42).

Table IX.1 summarizes the above results for each state.

Reporting of Court Dispositions - Upper Court

Figure IX.2A displays the estimated level of reporting final upper court dispositions to the state OBTS files.

As indicated in this figure, only about one-third of the 25 states where data is being reported and included on the state OBTS (or CCH if appropriate) files, indicated that more than 90% of the final upper court dispositions* in their state were reported. Approximately 12% of the 25 states who indicated that data was being reported and included on their OBTS files estimated that 71-90% of their final upper court dispositions were reported and included while 12% estimated 51-70% were reported and included on their OBTS files. The remaining states estimated that less than 50% of their upper court dispositions which should have been reported in support of OBTS (e.g., the associated arrest was required to be reported and was included on the OBTS file) were actually reported or indicated that they just did not know.

Primarily the estimates were the best guesses of the respondents (8 states), or were made based on an analysis of the number of arrest records for which sufficient time had elapsed and no court disposition was received (7 states), or were made by comparing the number of dispositions received to some other independent data source (2 states).

In those states where less than 90% of the final upper court dispositions were reported the respondents generally indicated that the level of reporting was due primarily to the fact that specific jurisdictions were not reporting all or some required court dispositions or were not yet required to report.

Reporting of Court Dispositions - Lower Court

Figure IX.2B displays the estimated level of reporting lower court dispositions to state OBTS files. As displayed in this figure,

^{*}In those states with only one trial court, the estimated percentage of dispositions reported was included under the percentage of upper court dispositions reported but may refer to both felonies and misdemeanors.

									sis f stima		Reasor Level	for	Report	ing
	96	of	Arre	sts	Rep	orte	₽đ	38	on with rest Figures		Specific Jurisdictions Not Reporting all or Some Arrests	: Jurisdictions Required to		
States	30%	31-50%	51-70%	71-90%	8+06	DN but 2 90%	DN	Best Guess	Comparison with Other Arrest Fi	Other	Specific Juris Not Reporting Some Arrests	Specific Not yet R Report	Other	
1. California			х						X		Х		x	
Georgia						Х		X	i		Х	X		
Illinois				1	X			X			X		<u> </u>	,
lowa	Х									Х		X		
Michigan			X					Х		!	Х			
Nebraska			i	X				X		\vdash	X		<u> </u>	
New Jersey					X			Х			<u> </u>		Х	
Ohio	 		X	 		1	_	X		<u> </u>	X			
Oregon			 -		Х			 	х	-			Х	
Utah	\vdash		1		X	\vdash		X			Х			
Virginia				 	X	 ` -	\vdash	x	 	 	<u> </u>	,	Х	
Wisconsin	-		x	-		1		<u> </u>	X	 	х	·····		
Wyoming			X	 	\vdash	_	 	ļ	X	 		X		
· vvyorming	 		-	-		-	 			 			 	
2. Arizona	х								l !	x			χ ^a	
Colorado			<u> </u>	X				Х	<u> </u>			:	Х	
Connecticut				1	X	<u> </u>			X			-NA		
Delaware				<u> </u>	Х	<u> </u>		IL	<u>. </u>	X		NR		
Hawaii					X			[X			Х	
Massachusetts				- NA						ļ		- NA	a	
New Mexico	T =			- NA		ļ			- NA	I		- NA	a	
New York	T		·	T	X	!			Х	·	Х			
Oklahoma				T		1			1	X	Х			
		====		T					1	7 <u>-1-11-11-11</u>				
3. Arkansas				i	Х				i	· X		– NA		
DC				- NA					NA.			- NA	a	
Kansas		Х		;		1	1		Х		Х			
Maine	T			- NA		 -	F-		NA			- NA	a	
Maryland			, 	7.	\vdash	i	×		·	X			X	
Minnesota	1	X	:	T -	1				Ţ	Χp	<u> </u>	NR		,
Pennsylvania	1		<u> X</u>	†	1	:	 			X			X	
Rhode Island				- NA			+=-	-=	NA			- NA	a	
South Carolina	T		1	X	1		 	ļ. ——	Х		х		i	

^aArrest data is not yet being reported/OBTS still in the planning or design stage ^bOnly felonies are included on the OBTS data base

SOURCE: Questionaire administered by the CJSA in September, 1980 (See Appendix A-questions 4:

FIGURE IX.2A: Estimated Level of Reporting of Final Upper Court Dispositions to State OBTS Files

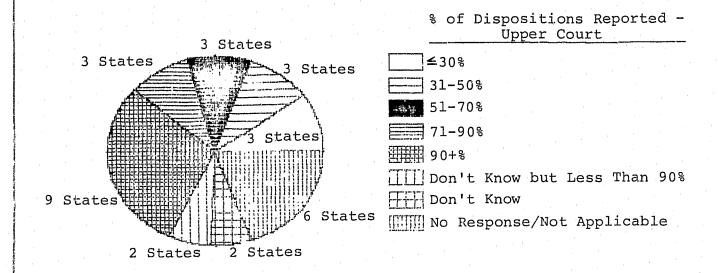



FIGURE IX.2B: Estimated Level of Reporting of Final Lower Court Dispositions to State OBTS Files^a



SOURCE: Questionnaire on OBTS administered by the CJSA in September, 1980 (see Appendix A - Question 44).

^aBased on responses from the 31 states who indicated they had, or were developing, an OBTS system.

eighteen states indicated FY 1979 lower court dispositions were being reported and included on their state OBTS.** Of the eighteen states, only 17% estimated that more than 90% of their lower court dispositions were reported, 11% estimated 71-90% were reported, 28% estimated 51-70% were reported, 17% estimated less than 50% of their lower court dispositions were reported, 17% did not know, but felt it was less than 90%, and 17% simply did not know.

The estimates of the level of FY 1979 lower court disposition reporting (e.g., 51-70% of FY 1979 final lower court dispositions) were primarily the best guesses of the respondents or were made based on an analysis of the number of arrest records for which sufficient time had elapsed and no court disposition was received.

Finally, the respondents indicated that the level of reporting was due primarily to the fact that specific jurisdictions were not reporting all or some required court dispositions or were not yet required to report.

Table IX.2 summarizes the above results for each state.

TABLE IX.2: ESTIMATED LEVEL OF DISPOSITIONS REPORTED TO STATE OBTS

		•	of i	Dis	pos	sitions Reported							Basis for Estimate					е ј	Reason for Reporting Level											
	4	30%		1-		1-		1- 0%	Ov 9	er 0%	Kn Bu		Don				Arrest	Should	# of eceived	endent			dic-		1	~	Arrests		* ****	
	Lower Ct	Upper Ct	Lower Ct	Upper Ct	Lower Ct	Upper Ct	Lower Ct	Upper Ct	Lower Ct	Upper Ct	Lower Ct	Upper Ct	Lower Ct	Upper Ct		Best Guess	Analysis of Arrest	Have Dispositi	Comparison of # of Dispositions Received	Source	Othor	Criter	Specific Jurisdic-	tions Not Reporting	Specific Jurisdic- tions Not Yet Requir	ed to Report	Reporting of A	rges Are	-	Other
States	Į,) 5	i	ā	ŭ	5	ĭ	5	ŭ	ā	ŭ	'n	1	ā	L	U	L	U	L	U	L	U	L	<u>u </u>	L	Ü	L	U	12.	U
1. California			ľ	1				x			x			,	x					x	x		x	x				ĺ	ĺ	
Georgia					Х	X													х				x	х	X_	х				
Illinois			' X	х									<u> </u>	L	.X	Х							X	X						\Box
lowa		X	i																		i	X I				x			1	
Michigan		L	<u> </u>	X			<u> </u>		L_	L			<u> </u>			Х								x li					<u> </u>	
Nebraska	1	_		_	<u> </u>	<u> </u>					X	X	<u> </u>			X			1		į į		Х	X I					L	L
New Jersey	1_	_	II				X	Х					<u> </u>		Х	х								- 1			X	X	!	L
Ohio			4	X						L_	<u> </u>		II		_			x	1				Ц	χ¦			<u></u>	<u>L.</u>	1	L
Oregon		_	L	<u></u>	X					х	<u> </u>		<u> </u>		L	Ц	х				Ľ	-:		_#	_		<u> </u>	L	X	x
Utah		L		_	Х	X					<u> </u>					Ш		Х		!	-		X	X I				<u> </u>	X	L
Virginia	_	<u>L</u>	_	_							<u> </u>		<u>x</u>	X	A	•	ana		in	n	wd	_!		_		_	<u> </u>	<u> </u>		<u>_</u>
Wisconsin	ļ	_	<u>. </u>	<u></u>	<u> </u>		<u> </u>	أسا		X	<u> </u>		<u> </u>	\Box		Ш		X						_				Ĺ	1_	x_
Wyoming	<u> </u>	<u> </u>	<u> </u>	_	X	Х					<u> </u>						X	X				_!		Į.	Х	X !	<u> </u>	L	1	_
2. Arizona	x	х																	-		х	х		-					x	x
Colorado	4_	<u> </u>	<u> </u>	<u> </u>	Ĺ		<u> </u>	1_1	<u> </u>	X	I		I			X			L			_#		- 1			<u> </u>	<u> </u>	1	_
Connecticut		1	-	I —		_	<u> </u>		X	X		nne)		 	1-			-	_	_	_		_#	!		<u> </u>		!!	
Delaware	 	<u> </u>	 	<u> </u>	-	<u> </u>	 		<u> </u>		X_	هـا	 		 _		<u>_x '</u>	х.	-			_	Хļ	X.			ļ		1	_
Hawaii		_	<u> </u>	<u> </u>	<u> </u> -	-	ļ		X	X	 		 		X	X					, i	-#		-[-					x	X
Massachusetts	·	!	-	ļ	<u> </u>	<u> </u>		-	<u> </u>		ļ	ļ	⊩		 	⊢∦						#	-+	_		_	-		·,	_
New Mexico	+		<u> </u>		-	-		-	ļ	-	 -	 -	 -	 		┦╌╢					-	#	-j-	 -						
New York		ļ	ļ	-			_X_	X		<u> </u>	 -		 	┢╌┤		x						-#	<u>ع</u> ا	X.II.			ļ, .		+	
Oklahoma	4	-	<u> </u>	_	_==	_		-	_	X	_		 				===		X			==	4	ХI					-4	417
3. Arkansas DC	 	_	<u> </u>	_	<u>.</u>		<u></u>				-		x	х	_		_					-		-	_					
Kansas	+ <u>x</u>	×	ļ	-	 			-				-	-			Н	\dashv				 -,-	-#	x!	;-+	-+	:			-	
Maine	+^-	t^	 -	-		-	-	\vdash			 	t	-		-		_			 		-쒸	-^┼	^∦		!			 -i	
Maryland	+	 	1	-	<u> </u>	-	-		-		 -	 -		x	-	╁┼╢							-+	-;-		-				_
Minnesota	 -		i	_		-		-		 , -	 	 	₩^-	^-		الحا							-1-	- ;;	-+				-	
Pennsylvania		├	-	-		-			x	X	1	 	1	 	-	X	_x	y i				-#	x	; <u> </u> -	-+					
Rhode Island	+	t	-	-	-	-	-	\vdash	_^	_	<u></u>	 		┢╌╢	Η	╁╌╢	-^ 	-			-	-#	-		-+	fi				
South Carolina	+-	1-	f	-	X	<u> </u>	-			- X	 	 	-	 	-	 	-		-				-†-	1	;+		[\vdash	1
	+	<u></u>	-	-	ج	l	<u> </u>	<u></u> -					H	<u></u> (<u></u>		!!	A		11	11		بانت	<u></u>	!	1	TAR.		4

L = Lower Court

SOURCE: Questionnaire on OBTS administered by the CJSA in September, 1980 (see Appendix A questions 44645).

^{**} In some states only felonies are required to be reported to OBTS (or CCH if the same) and felonies are primarily handled only at the upper court level. Additionally, some states have only one trial court. As noted in the previous footnote, in those states with only one trial court, the estimated percentage of dispositions reported was included under the percentage of upper court dispositions reported but may refer to both felonies and misdemeanors.

U = Upper Court

SECTION X: OBTS Data Quality Control and Audits

Section X of the survey was designed to identify the types of quality control measures the states are using with respect to their OBTS data files. Specifically, questions were asked about the type of edits the states perform on the data elements reported to the state in support of OBTS, the types of management/exception reports which are produced to assist in assuring more accurate, complete and timely reporting of OBTS, and about whether or not field staff are available to go out and assist the reporting agencies.

Table X.1 describes the state responses to this series of questions.

Data Quality Control

As indicated in Table X.1, fifty-eight percent of the states developing an OBTS capability currently perform edits (e.g., check format, coding structure) on their OBTS input records, 42% perform linkage edits (e.g., check that if court disposition information is reported there is matching arrest information) on the data elements reported to the state in support of the OBTS (or CCH where combined) data base, and 42% perform tracking record reasonableness edits (e.g., make sure arrest date not after disposition date).

Only 52% of the 31 states developing an OBTS capability currently produce any types of management/exception reports to assist in assuring more accurate, complete and timely reporting of OBTS. Specifically, 9 states produce reports on the volume of arrests and court dispositions received, 13 states currently produce reports on the number of arrest records where no court disposition has been received and so much time has elapsed from the date of arrest, and 4 states produce some other types of management/exception reports (e.g., audit report).

Field Staff

Nineteen of the states currently have field staff present who can go out and assist reporting agencies in more accurate, complete and timely reporting. In general, the field staff are

TABLE X.1: DESCRIPTION OF OBTS DATA QUALITY CONTROL PROCEDURES BY COMPONENT

	ТY	ON E	ATA	TS PERFO ELEMENTS TO OBTS	3			F MANAGEMENT/ REPORTS PRODUCED		1	TELD ARE PR TO AS ORTING	ESENT
States	None	Edits on Input Record	Linkage Edits	Tracking Record Reasonableness Edits	Other	None	Reports on Volume of Arrests & Court Dispositions Received	Reports on # of Arrest Records for Which no Court Disposition has Been Received & Sufficient Time has Elapsed	Other	Yes, Currently	Planned	Мо
1. California		С	С	С			С	С		х		
Georgia		С	С	С		-	P	C		Х		
Illinois		C	C	C		†	C	C	<u> </u>	li X	 -	
lowa		С					P	P		X		
Michigan					С			c	-	X		
Nebraska			С	-				P		X		
New Jersey		С	C	С				C		X		
Ohio		С	<u> </u>	C		1			С	X		
Oregon		C	С	c			С	c		_ X		ха
Utah		c	<u> </u>	С			C	c ,		X_		-A-
Virginia			С	— <u> </u>				C	C	_X_		
Wisconsin		С	_ــــ	С					<u> </u>			_X
Wyoming		<u> </u>						c		X		
vvyormig	===	<u> </u>	_C				P	C		_X_		
2. Arizona		P			P				С			х
Colorado	С	P	P	P		С	P	P			х	
Connecticut		, p	-				P	P		, X	,	
Delaware		P	P			P						_x
Hawaii		С	С	С			С	С		х		
Massachusetts												
New Mexico				P				P			х	
New York		С	С	С	С	Ĺ	С	С	C.	X		
Oklahoma		С	С	С	С		C	С		χ_		
	2			·		<u> </u>						-
3. Arkansas		С			L			NA	-			X
DC		Þ	p	P			P	p				
Kansas			С	Ç		_c_			-	_ x		
Maine										i l		
Maryland		P	P	P			P	P		! x		
Minnesota		С	Ċ	С						Х		
Pennsylvania Rhode Island		P	P	P		C	P	Р			Х	
Rhode Island		P		P			P					
South Carolina		С	P	P			С	С		х		

C = Currently

SOURCE: Questionnaire on OBTS administered by the CJSA in September, 1980 (see Appendix A - Questions 46-48).

located within the state identification or law enforcement bureau and may assist in UCR reporting as well. They typically will contact all criminal justice agencies as needed. Audits

Questions were also asked about whether or not annual audits had ever been conducted (or were planned) of state CCH and OBTS systems and if so, the types of audits performed. In response, 3 states indicated that an annual audit of their state OBTS had been conducted; in two of the 3 states it was the same as the CCH audit. In the three states where an OBTS audit has been conducted, a sample of records was traced back to the source documents to determine the accuracy and completeness of the records. Finally, the audits were performed internally by data center staff.

Only three of the respondents said that their state would be supportive of the establishment of an independent audit capability for state OBTS, six said their states might be supportive, four said their states would not be supportive of an independent audit capability, and the rest either did not know or did not respond.

P = Planned

NA = Not Applicable

^aWhile no field staff exist per se, a staff memoer may assist an agency upon request.

SECTION XI: OBTS Analysis

This section of the survey was designed to identify both the uses and users of state OBTS data. The results indicated the following (see Table XI.1).

OBTS Computerized Output Reports

Only 10 of the thirty-one states with an OBTS have identified or thought about the set of automated output reports that are (or would be) generated from their state OBTS data base for statistical and analytical purposes, 12 states are in the process of identifying output reports and 6 states indicated that they have not identified any output reports (the remaining 3 states did not respond).

In general, the types of statistical and analytical output reports that the states have identified include: offender flow charts, elapsed time between arrest and disposition tables, and summary aggregate statistics on offender processing by charge and disposition.

Table XI.1 also describes the types of software packages the states use (plan to use) for analysis and display of OBTS data, and the type of automated output reports that are (planned) generated from state OBTS files.

OBTS Data Users

Generally speaking, the state respondents felt that the criminal justice agencies/planners (25 respondents) within their state would be the biggest users of OBTS data followed by the legislature and executive branch agencies (e.g., budget) (17 respondents) and to a lesser extent private researchers/universities (6 respondents).

In general, the types of training the states employ (or plan to employ) to make users and potential users aware of the OBTS data base and the range of outputs that can be generated and issues that can be addressed include: distribution of publications/pamphlets which describe system and potential uses (9 states),

TABLE XI.1: DESCRIPTION OF SOFTWARE PACKAGES TO BE USED IN ANALYSIS AND DISPLAY OF OBTS/TYPES OF REPORTS TO BE GENERATED FROM OBTS DATA

	Data Base Management/	Automated Output Reports That are (Would be) Generated From State OBTS								
	Statistical Software Packages Used/Plan to Use in Analysis & Display of OBTS	Identified/								
States		Thought About	Types of Reports							
1. California	Parameter based system for re- ports by jurisdiction offense age, race, sex, prior status, etc.	Yes	Disposition trees, tables							
Georgia	Yes, if provided	Yes	Pleas by chrg/disp; Confinemen Matrix: Flow/Time analysis							
Illinois	Easytrieve	Yes								
lowa	Data Base Management/SPSS	No								
Michigan	Not yet developed	In Process								
Nebraska		In Process								
New Jersey	Mark IV, TPL	In Process								
Ohio	SCSS	Yes	Offender flow chart/analysis							
Oregon	Easytrieve	Yes	Summary by chrg & disp; Elapsed							
Utah	SPSS, SAS	Yes	Summary by charg a disp; Elapsed time arrest-disp identified about 10 types; Not yet general tendentified the control of types; Not yet generated							
Virginia	Mark IV, SPSS	Yes	Flow chart/Elapsed time							
Wisconsin	Burroughs DMS II	In Process								
Wyoming	Data Base Management/SPSS	In Process								
2. Arizona	ADABASE, SPSS	-								
Colorado	SPSS/MIDAS/BMD/STATPAC	In Process								
Connecticut	SAS	No.								
Delaware	ADABAS, TRS-80 Stat Packages	In Process								
Hawaii	ADABAS	Yes	Law Enf Caseload analysis/Pro- secutor Analysis/Arrest w/ disp offense/Offender flow							
Massachusetts		No	offense/Offender flow							
New Mexico	SAS, SPSS, DBMS	Yes								
New York	SPSS, DMS	In Process	Varied Utility (e.g., pending cases)							
Oklahoma	SAS, SYMAY, SYMVU, CALFORM	Yes	Statistical (e.g., pending cases) & Statistical (e.g., elapsed time, defendant analysis) reports							
3. Arkansas	Use own analysis programs	<u> </u>								
DC	Undecided	No	-							
Kansas	SPSS/SAS	No	, , , , , , , , , , , , , , , , , , ,							
Maine	SPSS/SAS Probably	In Process								
Maryland	TPL, SPSS, Other	In Process	Most serious chrq w/ disp & Mos Serious Disp w/ chrq by Filing							
Minnesota	SPSS		Document							
Pennsylvania	SPSS	No								
Rhode Island	To be determined	In Process								
South Carolina	Planned	In Process								

SOURCE: Questionaire on OBTS administered by the CJSA in September, 1980 (see Appendix A - Questions 52£53).

conducting user's group meetings with representatives from all criminal justice component agencies (9 states), and using field staff (1 state). The remaining states have not yet determined the types of training (10 states) or did not respond to the question (2 states).

OBTS Analytic Reports

Only 9 of the 31 states with, or planning for an OBTS, have prepared (or are in the process of preparing) any OBTS output reports. The types of reports prepared include: tracking descriptions of statewide felony processing/annual OBTS analysis (7 states), sentencing variation/guidelines study and/or recidivism analysis (2 states). Six states have prepared OBTS reports or analyses using only a sample of the population of OBTS records on the data base.

The types of ad hoc inquiries or analysis which the states perform (or plan to perform) using the OBTS data base include: special requests for the governor/legislature (3 states), questions related to offender flows (2 states), analysis of sentencing disparity/conviction rates (4 states), analysis of recidivism (2 states), other special studies/estimates of future needs/arson analysis (3 states).

This section of the report describes several different state approaches to OBTS development and implementation. As noted in Part II of the report, the states are using varied approaches to collecting OBTS data. An attempt was made to simplify the summary descriptions of the different approaches to collecting OBTS data by breaking the states up into three groups: states where OBTS is extracted from a CCH system and reporting to the CCH is mainly via form; states where OBTS is, in general, extracted from the CCH and reporting to the CCH is via form or direct terminal entry; and states where OBTS data is collected as a by-product of several agency management information systems. As noted previously, the classification of the states in this manner is not perfect; some states may be currently using one method, but are planning to switch to another; some were not sufficiently far along in implementation to be sure exactly how they planned to collect the data; some approaches could not really be so simply described (but were described so nonetheless).

In selecting the state examples for this section, an attempt was made to pick states which would be fairly representative of the three groupings and which had in essence an "operational" OBTS system. By "operational" OBTS system it was assumed that the offender processing data collected was representative of, and included most of, the final dispositions in the state, and that the system was at a point where the data could be analyzed. Additionally, it was desired that the states selected be states where a site visit had been made by the CJSA staff in order to assure getting a more complete picture of the approach they are taking.

Based on the above criteria, the following three states were selected for example: Oregon (Grouping 1), New York (Grouping 2), and Pennsylvania (Grouping 3).

In reading over the descriptions, differences will be noted in the methods used to collect offender processing data, with the differences in the methods and types of systems which are being

used to support offender processing statistics reflected in the data elements themselves. That is, it would appear that states where OBTS data is extracted from a CCH do not have available all the information that is available in states where OBTS is collected as a by-product of several agency management information systems. (A court information system, for example, may have data elements related to each court transaction, e.g., preliminary hearing, lower court processing, upper court processing, whereas a CCH may have available only data related to the arrest and final disposition of the case. In each case, however, the data elements available would support operational decisions within the respective agency, e.g., court, law enforcement agency.) What is important in any approach, however, is not so much the wealth of data elements available, but the accuracy and completeness of what is collected; in particular, the completeness of the dispositions reported, and the degree to which the information can assist in addressing issues or questions of importance in the state.

Additionally, it should be noticed that in any OBTS data collection effort several decisions need to be made related to the summary and analysis of the data. In most instances, an offender tracking will involve multiple charges at the arrest stage, court filing, and disposition stages, and the charge(s) at the various stages may not be the same. OBTS systems may include all the charges leveled at each stage (e.g., arrest, court filing, and disposition) and the corresponding dispositions and sentences of the charges; alternatively, some states may only collect the charges at arrest and their disposition, and, if a conviction occurs, the corresponding charge and sentence. Since summarizing the data in this form would be unwieldy at best, and of no real advantage (since despite the practice of multiple charging the system is still in essence dealing with an individual), a decision needs to be made concerning which charges to select at the various transaction stages so as to best depict what is happening to the individual. Most frequently this is done by selecting the most serious charge at arrest and

the charge at conviction, or disposition if no conviction resulted, which has potentially (according to the state statute) the most severe penalty or sentence associated with it, along with its disposition and sentence, where convicted. In this way, the charge at arrest can be compared to the charge at final disposition. In the states which do not collect the final disposition charge unless a conviction resulted, no comparison can be made between the arrest charge and final court charge, and it cannot be determined whether an acquittal was given on the same, or a lesser charge.*

Figure 0.1 depicts a simplified flow diagram of how an offender might be disposed from the system beginning with the police disposition stage and ending with conviction and sentence. Also included in the figure is a selection criteria for building a condensed offender record containing the offense(s) and final disposition(s)/ sentence(s) associated with the offender processing which would provide a picture of what is happening. In essence, the selection criteria is similar to that described above with the exception that the disposition offense selected is the (most serious) offense corresponding to the most serious sentence actually leveled if there is a conviction on two or more offenses, or the (most serious) charge corresponding to the most serious disposition actually found, if there is no conviction. (The disposition ranking order would follow the sentences in descending order from top to bottom and then court, prosecution, and law enforcement dispositions in descending order from right to left.) Additionally, the disposition/sentence associated with the most serious arrest offense is reported.

^{*}It could be argued that this is not a real drawback since if guilt cannot be established on the lesser charge, it can certainly not be established on the more serious charge, and that acquittal on the more serious charge, in effect, constitutes acquittal on all lesser included offenses.

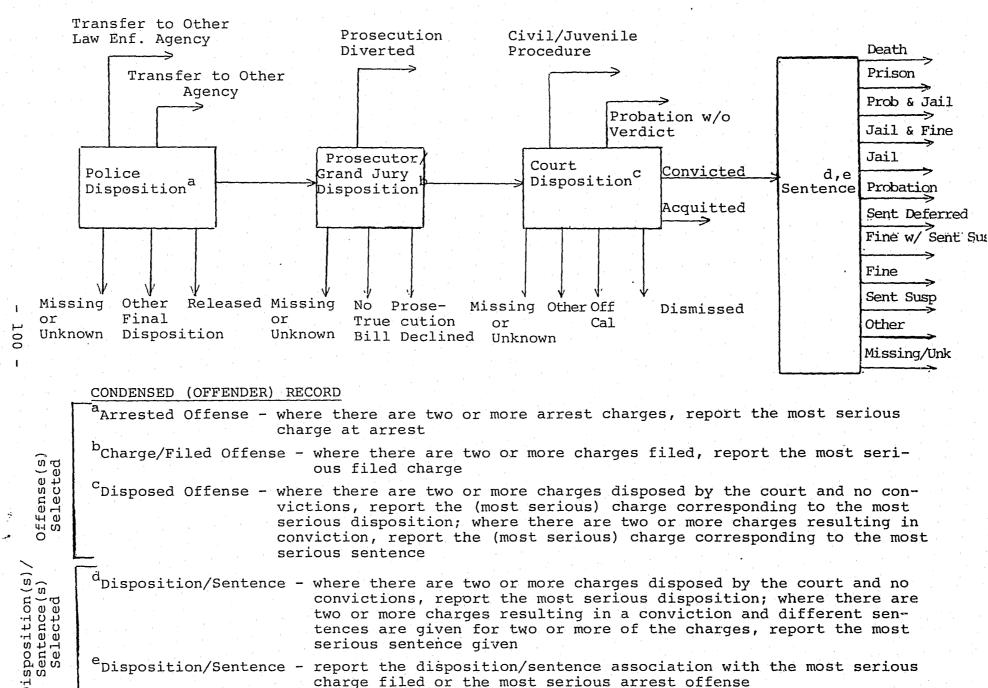


FIGURE 0.1: Sample OBTS Charge and Disposition Selection Criteria

It should be noted that the choice of which charge to use at the various stages, or how to summarize the data, is dependent on the questions being asked and/or the analysis being performed. The above selection criteria could typically be used when simply describing what happens to offenders after arrest, for problem identification, forecasting, etc. To answer specific questions (e.g., what happens to offenders arrested for a specific drug related offense, where the drug offense is not the most serious) it may be necessary to develop other selection criteria.

The above discussion mentions several different approaches to collecting OBTS and some of the issues which need to be addressed before analyzing the data. Ultimately what is decided is dependent on several factors including: state need, the ability to get access to the data for statistical pulposes, and the degree of difficulty (including the cost) in creating and maintaining the record structure and output program(s) which will support the needed statistics.

The following briefly summarizes three different state approaches to collecting OBTS data. In summarizing the approaches, attention is given to the manner of reporting or collecting the data, the reliability (e.g., in terms of completeness) of the data, the OBTS record structure, and charge and disposition information included, and to whether or not the state could (or has) participated in the National OBTS reporting effort.*

Overview

The Oregon Computerized Criminal History (CCH) system is administered by the Oregon State Police with the computerized file maintained by the Law Enforcement Data System (LEDS). It consists of an on-line computerized file of individuals' arrest, disposition and custody records. All arresting agencies in Oregon are required to file a CCH fingerprint card for any person arrested for a felony or misdemeanor involving a drug or sex offense. The CCH was initiated in 1975 by converting old "rap sheets" to a computerized format, with 1977 the first year of relatively complete data.

A series of computer programs are used to extract and transform CCH records for all arrests in a given time period into a form more conducive to analysis. The CCH file was not originally designed for the compilation of statistics, hence it is necessary to transform the records so that statistical analysis of the data can be performed. Once the data is restructured and refined, a separate OBTS file is maintained on-line by the Oregon Statistical Analysis Center (SAC)*.

From the first extraction and restructuring of the CCH records, a picture of how offenders arrested for Part I felony crimes in CY1977 were handled by the system was compiled, and the results summarized in a report entitled "What Happens After Arrest in Oregon." Oregon is now working on an update to this report using all records associated with individuals' arrests for Part I felonies occurring in CY1979 as their base of information. They hope to update and enhance the report on a periodic basis (e.g., annually) using comparable formats so that they will have a reliable historical picture of how offenders are processed. From this base of information, they hope to be able to, at a minimum, evaluate programs and practices, assess the impact changes in the law might have on the system, and predict future workloads and correctional populations.

^{*}Last year ten states participated in the national OBTS reporting effort, sending tapes of OBTS data to the Bureau of Justice Statistics (BJS) for analysis. The data elements which were required for submission are noted on the last page of the sample questionnaire included in Appendix A. The reporting standards and requirements for participation have since been modified. Under the new approach, emphasis is placed on assuring that the data submitted has been analyzed at the state level. In this way it is hoped that more reliable data will be submitted and that issues such as those noted in the narrative above will have been previously addressed.

Oregon currently has an OBTS file corresponding to Part I felony arrests made in CY1977 on-line.

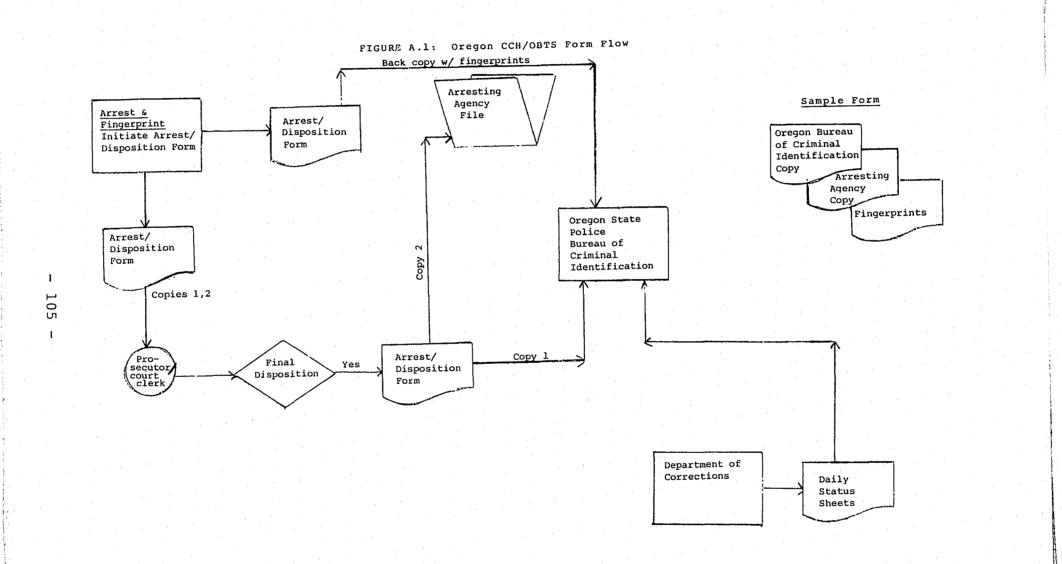
The following discussion briefly summarizes first, the manner of reporting to, and file structure of, the Oregon CCH system; and secondly, the overall process used to extract and transform the CCH data in order to provide a comprehensive picture of offender processing in Oregon.

Manner of Reporting

Figure A.1 describes the overall CCH form flow in Oregon. In general, the arresting agency will initiate the arrest/disposition reporting form. A copy of the form is included as Exhibit A.1. The arresting agency fingerprints the individual, fills in the identifying information at the top of the form, and lists the arrest charges. If there are more than three arrest charges, the contributing agency is instructed to include the excess charges on the back of the form. The back copy of the form (i.e., the fingerprint card) is then sent to the State Police Bureau of Identification for classification and insertion into the CCH file. At this time, it is determined whether or not the individual arrested has a prior criminal record. If so, the state identification number (SID) previously assigned to the individual is included on the form; if not, a new SID is assigned the individual. This number would then be used in any subsequent arrests.

The remaining two copies of the form will be forwarded to the appropriate agency until final disposition occurs. At that time, the charges and disposition/sentence of each charge will be noted, one copy forwarded to the State Police, and one copy back to the arresting agency.

Additionally, the Oregon Department of Corrections forwards daily status sheets listing the movements of offenders within state corrections. The status sheets list intake and departures of offenders under custody, e.g., incarcerated, on parole, or under supervision. This status information can be linked to the other previous transactions related to a particular offender's arrest by means of the SID, and by the date of arrest.



The above describes the general procedure whereby records are included on the Oregon CCH. The system does not, in general, include the capability to handle offender processings where entry into the system is not via law enforcement arrest. This could occur, for example, in those cases where a person is summoned into court via a bench warrant. If the person is convicted, they will be fingerprinted and the transaction will be entered on the CCH file; if they are not convicted, the transaction will not be included on the file since there is no mechanism available to fingerprint the individual and only fingerprinted offenses (i.e., felonies and sex and drug related misdemeanors) may be included on the file.

Data Reliability

Oregon estimates that over 90% of the offenses which are required by law to be fingerprinted and reported to the CCH are actually reported. Additionally, approximately 70-80% of the final court dispositions of the associated cases are actually reported; over 90% of the final dispositions associated with Part I felony offenses are reported.*

OBTS Record and Charge and Disposition Information Included

Figure A.2 describes the overall process used to extract records from the CCH file and transform them into OBTS records.

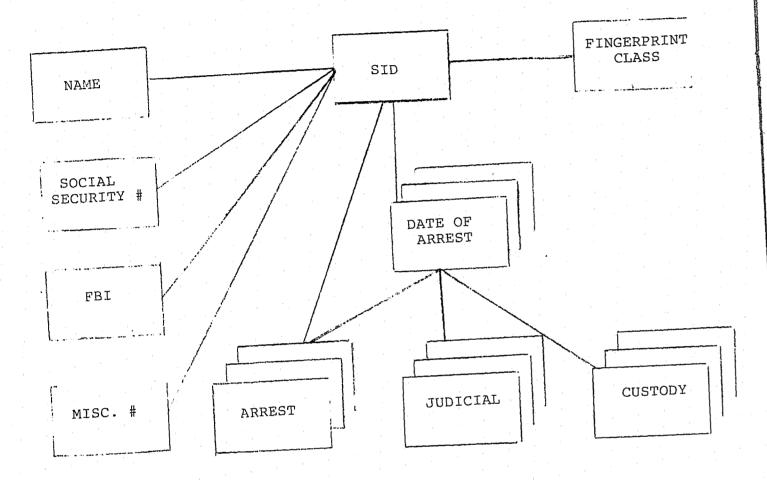
The figure uses as an example the extraction and transformation process used to construct OBTS records with an arrest date in CY1977.

FIGURE A.2: Example of Selection of OBTS Record and Charge and Disposition - Oregon Oregon CCH/OBTS System Records/ Charge Arrest Date CY1977 Select Record or later Conviction W/ Most Serious Resulted ORS Score Yes Data to SAC Identifica. tion, Arrest Judicial, Custodial Data Select Record w/ Multipl Most Serious ORS Judicial Score Out of Con-Records w/ victed Records/ same rank Charges PART I Yes FELONY ARREST Date CY1977 Select First Yes Occurence of the Multipl Record/Charge Judicial Sort Records By SID, Arrest Date, Records w/ same rank Then Record Type i.e. Arrest or ing Judicial. Don't use Custo-dial Records Yes Judicial Select First Record Occurence of the Selected Record/Charge Multiple Arrest Record w/ same SID DOA Yes Judicial Select Arrest Record Record Selected Select Arrest Re-cord w/ Arrest Charge That Has Highest ORS* Judicial Record Seriousness Ranking Selected Multiple Arrest Records OBTS Record harges w/ sam Arrest Charge ranking? Judicial Charge Judicial Disposition Select The First Occurence of The Arrest Record, e.g., Record Charge Selected

^{*}Oregon has passed legislation which requires the reporting of arrests and dispositions associated with all Part I felonies and sex and drug related misdemeanors; they do not have any requirements governing the timeliness with which disposition events must be reported into the CCH after their occurrence.

^{*}Oregon State Statute Offense Codes

Oregon's CCH data base consists of a series of separate files which are structured similarly to the following:



Pointers are available to link an individual's identifying information (e.g., name, social security #, FBI #, Misc. #, SID, finger-print class) with arrest-incident specific information (e.g., date of arrest, arrest charge, judicial charge, and disposition).

As noted in Figure A.2 LEDS will extract data pertaining to arrests with an arrest date later than or in a particular year (e.g., all records with an arrest date later than or equal to 1977) and forward a tape with the selected data to the SAC for analysis. Four different record types are used in the extraction to store the

information related to a particular arrest-incident. The four record types are: PDR (identifying data), arrest, judicial, and custodial. Upon receipt of the tape, the SAC will then use their own selection programs to further refine and restructure the data (e.g., they select and reformat those records associated with a Part I felony arrest made in CY1977).

Since a single arrest incident may involve several arrestees, several arrest charges, as well as several judicial charges, which may or may not conform to the arrest charges, a method needs to be determined to statistically summarize the information so as to reflect what is actually happening to the individual being processed. While multiple charges may be leveled against the individual, the system nonetheless is really dealing with the individual rather than with each charge. As such, in analyzing the data, Oregon used only one arrest charge and one judicial charge per individual per arrest. The OBTS file maintained by the SAC includes a single record per individual arrest incident; the charges for each record were selected in the following manner.

The arrest charge selected was the one with the highest seriousness score on a seriousness scale derived from the Oregon Parole Board matrix. The judicial charge selected was the most serious charge which resulted in a conviction or in the case of nonconviction, the most serious charge filed. The Oregon Parole Board matrix was again used in determining seriousness. In essence, this method chooses the charge which has potentially the most severe sentence associated with it.

Since Oregon does not require final dispositions to be reported to the CCH within a fixed time limit after their occurrence, the SAC will usually allow a year to elapse before extracting the CCH records for that year. In this way they feel confident they are receiving most of the final dispositions which should be reported. Additionally, the State Police generates a report listing all arrest records over 270 days old for which no disposition has been received in order to insure receipt of the disposition.

In summarizing the charge information in this manner, the judicial charge selected should be the charge which brings the individual the furthest into the system. As noted above, in the case of a conviction, Oregon will select the most serious of the charges resulting in a conviction, and its corresponding sentence. In most instances, the sentence selected will be the most severe sentence (e.g., incarceration vs. fine) actually received. That is, in Oregon, while multiple charges may be leveled against an individual, and conviction may occur on several charges, the charges are typically combined for sentencing purposes. Should separate sentences be given for different charges, the most severe sentence would typically be given for the most serious charge. Should this not be the case in a state, it may be necessary to derive a seriousness scale for sentences so as to choose the disposition/sentence (and corresponding charge) which is actually the most severe sentence received by the individual.

National OBTS Reporting Effort

To date, Oregon has not submitted a tape with OBTS data to the Bureau of Justice Statistics (BJS) in support of the national OBTS reporting effort. They can meet the BJS reporting standards with the exception of the following data elements: prosecutor charge data, sentence charge date, final pleadings, type of trial, and type of counsel. They do hope in the future to be able to send a tape to BJS in support of the national reporting effort.

EXHIBIT A.1 SAMPLE OBTS DATA COLLECTION FORM - OREGON

SET ON STATE BUREAU ARREST CHARGES ORS COURT CASE NO. DETERMINATION COURT DA TENCE: SHOW EACH COURT CHARGE SEPARATELY RIGHT FOUR FINGERS TAKEN SIMULTANEOUSLY		S#D	CONTRIBL	лов			NAME	USED: LAST	FIRST A	#DDLE			
ORI DREGON STATE BUREAU ADD ORS Enter Court Identification here Use Standard Abbreviation or ORI COURT CHARGES ORS COURT CASE NO. DETERMINATION COURT DA	3546438		- Continue	,,,,,,			4		, ringi t				
ARREST CHARGES ORS Enter Court Identification here Use Standard Abbreviation or ORI COURT CHARGES ORS COURT CASE NO. DETERMINATION COURT DA		FBI		· ·		· ·							
ARREST CHARGES ORS Enter Court Identification here Use Standard Abbreviation or ORI COURT CHARGES ORS COURT CASE NO. DETERMINATION COURT DA		一定特别分	DOA		SEX	RAC HGT	WGT	EYES		HAIR	DO	8	
ARREST CHARGES ORS Enter Court Identification here Use Standard Abbreviation or ORI COURT CHARGES ORS COURT CASE NO. DETERMINATION COURT DA	DREGON S	TATE BUREAU	IAN		OCA			soc .			РОВ		
Enter Court Identification here Use Standard Abbreviation or ORI COURT CHARGES ORS COURT CASE NO. DETERMINATION COURT DA			ADD		-	•		SMT		•			
Enter Court Identification here Use Standard Abbreviation or ORI COURT CHARGES ORS COURT CASE NO. DETERMINATION COURT DA	APRES	CHARGES		ORS			.						
COURT CHARGES ORS COURT CASE NO. DETERMINATION COURT DA	Attito	· OIMIGEO .		7									
	·					Use Stand	lard Abi	previation	or ORI				
									.,				
	- 	· · · · · · · · · · · · · · · · · · ·		1		1						•	
		 							7.5-				
	CO	UHI CHARGES	· · · · · · · · · · · · · · · · · · ·	ORS		COU	HI CAS	E NO.	DET	EHMINA	IION	COUR	[DA
		· · · · · · · · · · · · · · · · · · ·					·	1					
TENCE: SHOW EACH COURT CHARGE SEPARATELY RIGHT FOUR FINGERS TAKEN SIMULTANEOUSLY									-			:	
TENCE: SHOW EACH COURT CHARGE SEPARATELY RIGHT FOUR FINGERS TAKEN SIMULTANEOUSLY				 		<u></u>		· · · · · · · · · · · · · · · · · · ·	+				
TENCE: SHOW EACH COURT CHARGE SEPARATELY RIGHT FOUR FINGERS TAKEN SIMULTANEOUSLY	· · ·	· · · · · · · · · · · · · · · · · · ·					: 			· · · · · · · · · · · · · · · · · · ·			
TENCE: SHOW EACH COURT CHARGE SEPARATELY RIGHT FOUR FINGERS TAKEN SIMULTANEOUSLY													
TENCE: SHOW EACH COURT CHARGE SEPARATELY RIGHT FOUR FINGERS TAKEN SIMULTANEOUSLY									 	*			 -
TENCE: SHOW EACH COURT CHARGE SEPARATELY RIGHT FOUR FINGERS TAKEN SIMULTANEOUSLY	· · · · · · · · · · · · · · · · · · ·	· · · · · · · · · · · · · · · · · · ·		· · · · · ·	·			···		·			
TENCE: SHOW EACH COURT CHARGE SEPARATELY RIGHT FOUR FINGERS TAKEN SIMULTANEOUSLY					•								
	TENCE: SHOW EA	CH COURT CHARGE S	EPARATELY			RIGHT F	OUR F	INGERS	TAKE	N SIMU	LTANE	OUSLY	,
			•										
											4		
\mathbf{I}								•					

B. NEW YORK: OBTS is Extracted from the CCH and Reporting to the CCH is Via Form, or by Direct Terminal Entry (and Computer to Computer Link)

Overview

New York has a combined CCH/OBTS system which has essentially been operational since late 1979. Prior to that, they had an operational CCH system which they updated to include an expanded set of data elements. The update included redesign and implementation of several agency systems specifically to support the new OBTS data collection effort. The system is maintained by the New York State Division of Criminal Justice Services (DCJS).

Reporting to the CCH/OBTS is via form, direct terminal entry, and computer to computer link. The arresting agencies submit fingerprint cards to DCJS, courts report to the state office of Court Administration which has direct computer link with DCJS, probation and parole submit their data by direct terminal entry to DCJS, and corrections data are submitted both by form and by terminal entry to DCJS.

The Statistical Analysis Center (SAC) which is also located within the Division of Criminal Justice Services has just recently (March 1981) produced a report which analyzes the 1978 felony offender dispositions from the CCH/OBTS data base; the report is the first analysis of the state's OBTS data.*

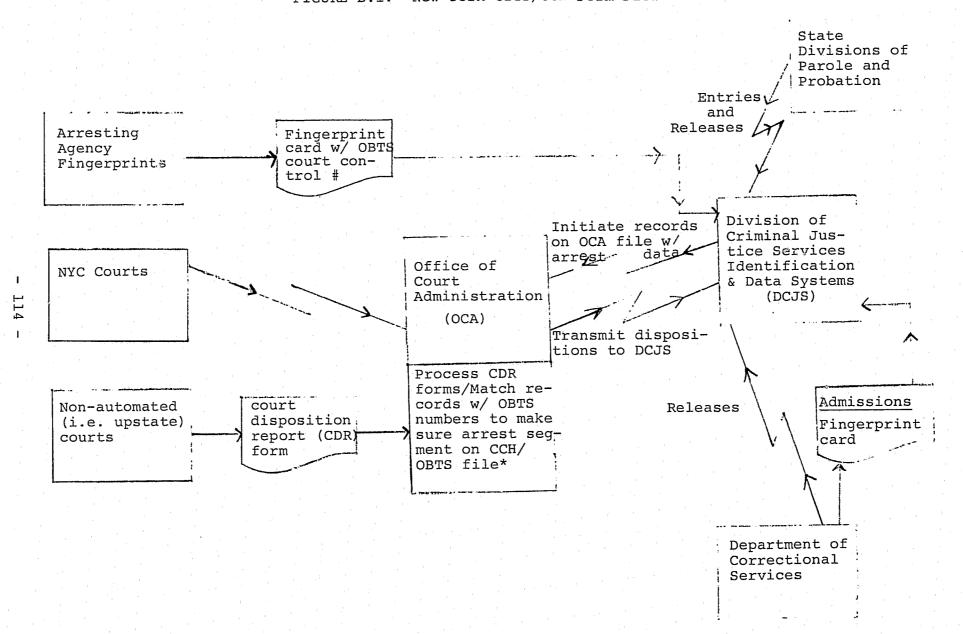
Manner of Reporting

Figure B.1 summarizes the manner of reporting data in support of the state CCH/OBTS system. Only arrests for fingerprintable offenses (i.e., all felonies, all misdemeanors and selected violations in the New York State Penal Law and selected misdemeanors from other laws, such as the Vehicle and Traffic Law or Tax Law) are included in the system.

A record is initiated upon receipt by DCJS of the arrest/fingerprint card (see Exhibit B.1) from the local arresting agency. Court segment data are submitted by the Office of Court Administration

Report is entitled New York State Criminal Justice Processing, Felony Offenses Disposed in 1978, An OBTS Report; March 1, 1981; Statistical Analysis Center, Division of Criminal Justice Services

FIGURE B.1: New York OBTS/CCH Form Flow



*For New York City cases, OCA transmits disposition data directly to DCJS and the arrest-disposition link is made by DCJS.

(OCA) on-line via computer to computer links. OCA receives its data from the courts in two different ways.

Courts of criminal jurisdiction in New York City have direct terminal access to the OCA computer. Disposition entries are made at the time of the final court action. This system of direct access to OCA will be expanded to the major upstate metropolitan jurisdictions in the near future.

For most upstate jurisdictions, disposition information is reported to OCA via a criminal disposition report (CDR) form. A copy of this form is included as Exhibit B.2. The form is a four-part document, the top copy of which is completed and mailed to OCA at each successive reporting stage until a final disposition occurs. The applicable reporting stages are arraignment, interim disposition (e.g., mistrial, transfer to another jurisdiction), disposition, sentence, or sealing. The data from these forms are entered into the OCA data base by OCA staff.

Dispositions thus transmitted to OCA are linked to their appropriate arrest events as follows: for non New York City arrests, DCJS transmits to OCA on a direct computer link all arrests entered onto the CCH/OBTS data base. These arrest records initiate the defendant case file to which the subsequent disposition information maintained by OCA is matched. When a match is effected, the information is transmitted directly to DCJS and is included on the CCH/OBTS data base. For New York City cases, OCA transmits disposition data directly to DCJS and the arrest-disposition link is made by DCJS.*

The state Divisions of Probation and Parole each report entries and releases directly via terminal entry to the DCJS. The Department of Correctional Services transmits fingerprint records to DCJS for all its commitments; they report releases via terminal connected directly to the DCJS computer.

The above discusses the general procedure whereby records are entered onto the CCH/OBTS data base and may not include differences in reporting to allow for special cases.

^{*}This matching is facilitated by use of the OBTS/Court Control number from the bottom portion of the fingerprint card (see Exhibit B.1). A "tear-off" section of the card with this number is submitted to the initial court of arraignment and is then available for all further court transactions.

Data Reliability

Based on the results of the analysis included in the recent report on felony offenders disposed in 1978 referenced above, the data would appear to be fairly reliable with no substantial bias evident. Disposition reporting is the most complete for New York City which represents approximately 82% of the total statewide dispositions. (In the survey administered by the CJSA in September, 1980, New York State estimated that they were receiving 71-90% of all their upper court dispositions.)

OBTS Record and Charge and Disposition Information Included

As stated above, New York has a combined CCH/OBTS system which contains the following data elements associated with each arrest event: name, address, date of birth, arrest charges, disposition charges, disposition (e.g., dismissed, acquitted, convicted), sentence (e.g., probation, fine, commitment, conditional release), dates of admission to and release from corrections, dates of release to and discharge from parole. Records are initiated for all arrests for fingerprinted offenses (e.g., felonies, misdemeanors in New York State Penal Law, other selected misdemeanors).

As mentioned previously, New York has produced a report describing the processing of felony offenders in their state. The data used in preparing the report was extracted from the combined CCH/OBTS system. Figure B.2 describes the general procedure used to extract and reconstruct the OBTS records.

FIGURE B.2: Example of Selection of OBTS Record and Charge and Disposition Information - New York

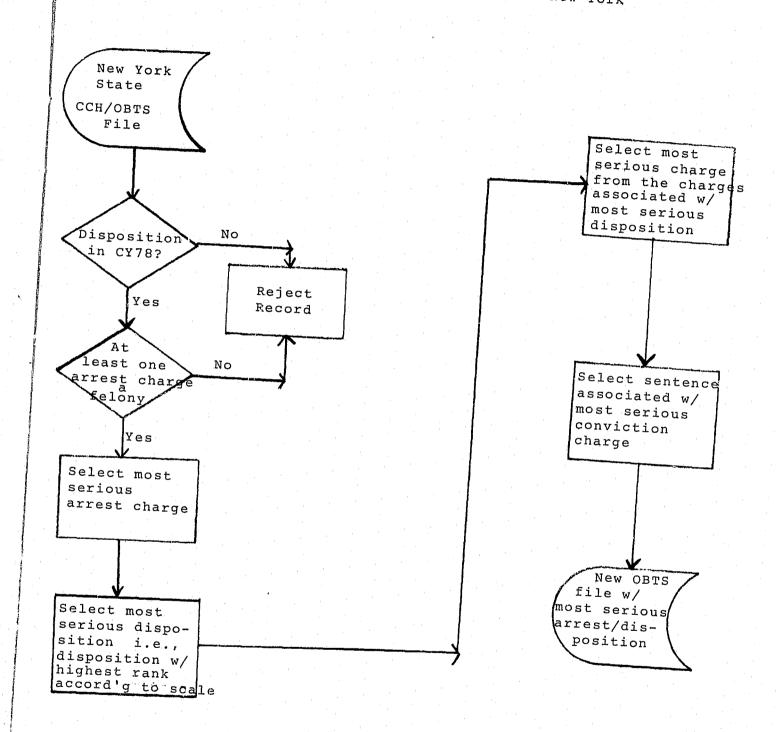


EXHIBIT B.1 SAMPLE ARREST/FINGERPRINT CARD - NEW YORK

1. NY	SID No.				2 No	me (Lo	ist, F	inst, Mid	dle)]3. F	овтя 3 1	702	80	N	4. Class	ificatio	n (Leave	Blonk)		
5. Sm	el No.	a, Sire	eet Nar	ne					7. 0	ity/\$to	te Ado	dres:J	Zip	-	_1>		8.		Ï				٠		
9. Alic	s or Mai	den No	me					1	0. Place	of Birth	(State	or Co	untry)	11.	7	12. Fo	acsimile C	ontrol N	•						
13. Det	of Birth	(M/D/Y	14. A	ge 1	15. Sex	16. Re	oce.	17. Skin	18. Ho	r 19.	Eye		leight [In.	21.W	eighr					26. Con					· · ·
22. Ar	rest Offic	er ID. I	No.	23	. Arresti	ng Ag	ency	Name	<u>i</u>			24.	<u>. </u>			25. P	ct. & Arres	No.	\dashv	20, Çon	ribylor				
27.5	ate of An	est	28. P	loca	of Arres	(City	L Sta	te)				29.					30. Time o	f Arrest	-						
31. Do	ate of Cri	me	32. P	lace o	of Crime	(City,	Cou	nry & Sic	110)			33.				+	34. Type o	f Arrest	\dashv	35. Cou	ri of Arr	oignmer	i (See In	structions)
36.	low :	Section	No	šub Div	CIs 8	AT AT	De	J -	No-e	of Off			Chs	NC1	C Coo		Viçii 37. Age	m's	30.5	Property	Invoice	No	40.		
		34611011		Div.	Cis	at Cd	1	1	·	01011	#113##			T	T	T	J7, Age	38. 5e s					~		
OIARGE											`								41. 5	Social Se	curity N	io.	42. FBI	Number	
,Š) -	+					+	-	ــــ					\vdash	+	+	╄			41 B	rinted N	om= of	Arresiee	<u>l</u>		
44, 4	rest Age	ncy Ca	se No.			٠.	<u></u>	ــــــــــــــــــــــــــــــــــــــ	45. No	. of Off	enden		щ	46. No	o. of \	Victin]		X	, III II II II I	Ollie Ot	~145194			
	ht Thum		-		2	Right	Inde	×				ht Mid	cile				4. Right	Ring	,,,			5. Righ	t Litile		
-							-										1					ļ.,			
ó. Lei	1 Thumb				7	. Left le	dex				8, Le	ft Midd	le				9. Left R	ling				10. Left	Little		
					İ												-								
					- 1																				
					- [-															
Left F	our Fing	ers Tak	en Simi	ultan	eously					Left 1	humb			Right	Thun	nb	┷	Right Fo	our Fir	ngers To	ken Sin	nuitaneo	usly		
					·									•						•			•		
														1											
										١.															
										1															
			==:											<u> </u>			<u> </u>		1 /80/	7,701	-			·	urt Use)
. 10	Arre	ting C	Hicer	:				CASE	5	1 1			n dott			ione	- Please ;				Count	_ase No	moetis	(POF CO	uri Use)
outs	ide NY	C) Subi	(NY) mit to	(C) Su	ubmit t al Cour	o AD/ i of A	t rrai	gamen	t								ns in Sect		iype						
	Defende															_ :	ontrol No.				Pct, & A	urest No.	-		
																<u>61</u>	702	<u> 181</u>]	N	5				
1	Date of	Birth (A	A/0/Y)		٦١	ount	y & Nam	e of Cou	rt.										.	Date of	-Vileti			
	Facsimi	le Cont	rol No.			\dashv															Date of	Arraignr	nent		
-	For AD	A Use	— Di	smis	sals Pr	ior To	Azr	eignme	ent .								- 			-	Date of	Dismisso	1	Initio	ils
2		<u>All</u> ch	arges	aga	inst this	defe	nda	nt on th	is arres	t dism	issed	by AD	A prio	r to ar	raig	nme	nt.					<u> </u>			-
	For Co								is arres	ı di-		by her	doe «	ono		-n:	,				Judge (First Initio	ol, Last N	ame)	
3	الب			-90			 [7	Retoins		Assigne				Pul	blic	15/	No	1		L					
J	Couns	-					Y		Y	-	Y	•	Y	Defe	nder	Y	Counsel	1		- [uate of	Dismisso	!	Initio	15

EXHIBIT B.1 (Cont'd) FINGERPRINT CARD INSTRUCTIONS - NEW YORK

DCJS - 2 (7	/79) T							DIVISIO	STATI	E OF N	IEW Y	ORK -								
36A law	Section No.	Sub	_	Laur			<u>. </u>	IDEN ASOI	ITIFICAT	OF CRIMINAL JUSTICE SERVICES IFICATION & DATA SYSTEMS BANY, NEW YORK 12203										
	Section No.	Sub	Cls	얞	Çď	Deg	N	ame of Offens		Cis				-						
			├-		_				-	10,3		KIC C	ode	37A. A.	18A. Se	12A. Facsimile Control Number				
CH ARGE		-	 	1		\perp				+-			4_		\perp	annot janubet				
(Š)		_	_							+-	-		4_	-		43A S:				
47. Date Finger	printed 48. Sig	1001		Ш						+-			+-			43A. Signature of Arrestee				
50. Description			• or	rersor	1 Tak	ing Fi	ngerprints		49. Ph	ysical A	Aarks (ind Od	dities							
							:					51	Add	tional Infe						
52. Arresting Of	ficer's Name	_						53. Comma	nd	<u> </u>		_		itonal inte	rmation					
INICYPLIAN												1								
INSTRUCTIO	NS -Leave st	roded	oreas	blonk	Enre	oli de	les or the													
1. NYSID NUM	BER - Formerly	NYSII	5 Nu	mber.	Énte	r if ke		Day-Yr. e.g. 07-	28-46		34.	TYPE	OF A	RREST .	Will inch.	de; warrant, na warrant, TOT = Turned Over To, = Fugitive for Other Authority, etc.				
								· · ·				AT =	Арре	orance T	ckel, FOA	de; warrant, no warrant, TOT = Turned Over To, = Fugitive for Other Authority, etc.				
10. PLACE OF RE	me is differen	t than	thos	ente	red	in Iter	n 2.	in which the g	iven		35.	COU	IT OF	ARRAIGI	MENT . E	Fugitive for Other Authority, etc. ther court name and geographical jurisdiction, e.g. Village Justice Court, enter the name				
U.S.A., enter	COUNTY.	ther s	tale o	y cou	ntry	only.	If U.S.A.	enter state If				tion, i	io City nelud	Court, If	a jown or	nter court name and geographical jurisdiction, e.g. Village Justice Court, enter the name and jurisdic- and County of the Judge, e.g. No. 14				
12. FACSIMILE C	ONTROL NO.	. Fa							ngı			T. J. B	erne.	Albany C	• · · · · · · · · · · · · · · · · · · ·	and County of the Judge, a a No. 11				
is used.		cuie	ron	tront	ond	bock	when focsi	mile transmits	ion		36.									
15. SEX - Enter "A	A" for Male "I											as def	o Cod	e Manual	At least a	with the most serious first, as set forth in the DCJS ne of the charges must be a lingerprintable offense. If more space is needed, enter in the				
16 RACE/ETHNIC person's appe	CITY . Enter th	e raio	ual a	0000		or .	Unknown.					LAW -	Enter	law abby	ion 160,10	ne of the charges must be a fingerprintable offense. If more space is needed, enter in Item 36A. or example:				
person's appe	arance;			PPEGI	ance	cod	which be	est describes	he											
C - Chinese H - Hispanic	(Puerto Ricans					w-	White					VIL.	Vehi	ie & Traff	ic Law	CPL - Criminal Procedure Law.				
		, Mex	icans	, etc.))	0 - 0	Other Jack	des Asian India	nı			UBDIN	/ISIOA	MBER - En	ter Section	Number of Law.				
J - Japanese N - Negro	•						Koreans. P	pinos, indonesa:	15,			1 Acc.	ć	· i · compe	- Enter su	bdivision, if any of any				
• -												allemp nter "/	led"	crime, en	ter the clo	bdivision, if any, if none, enter "00", , C, D, E, or U-Unclassified in the case of an ass as though the crime had been committed, and ld.				
7 SKIN - Enter in appearance in	e skin lone cod	de for	the o	oteac	oru u	hich	han daa a				Č	FFENS	E CAT	re Altemi	of Code (16	ld. r as follows:				
appearance in	relation to his	racia	i opp	earan	ice,	e.g. c	lark skinne	d while person	1's			F · Fe	lony	LOUX).	cutet lette	r as follows: - Violation				
l-light	-,							parsor	η, ·			M - M	isdem	60nor						
			M - A	۸edıvı	m			D - Dari			ĥ	FCLDKE	1 500	DE - Enter	"A" far					
BAL *Bald	ir color code w	hich t	esi d	escrib	es ti	e per	son's hair c	olor	•		N.	AME O	FOSE	PAIRS -	•	-FFIICODIG.				
BLK - Binch					RED	- Red	or Aubura					slando	ing of	previous	ier name	applicable. of oflense for which individual is charged, using applicable, e.g., CR POSS CONTROLLED SUBST.				
BLN Blonde	or Strawberry				JUY	 Sar 	ndy known													
BRO · Brown GRY · Gray or					₩HI	· Wh	Ife													
*Bald (BAL) is	to be used wh	اررواط	L		OTR	- Oth	er				- (ode w	hose	literal be	pproprio	e 4 digit NCIC Uniform Offense Classification				
*Bold (BAL) is noiriess.		411 301	olsci	uas lo	SI ITS	ast of	the hoir on	his head or is		37/3	20. YIL	TIM'S	ACE I		_					
EYES - Enter the BLK - Black	eye color co	des w	hich	best	desa	ribaa					lo i	ecord	charg	es involve	ng this old	age and sex of the oldest victim on the line used last victim. Leave the victim age and sex baxes a entered does not involve the allowed baxes.				
BLK - Black BLU - Blue					147	Haze	ine person	1's eye color.			wh	ere the	char	e where	the charg	e entered does not toyolve the				
BRO - Brown				٨	MAR	Mars	on .													
GRY - Grav				P	NK .	Pink				35		PERTY	INVC	DICE NO .	Enter 1					
GRN. Green						Unkr Othe				44										
ARRESTING OFFI	CER ID. # . Un	#Que	perm	onent	กบก	nber i	used by			44	Attia	ing ine	infor	nation ob	oni alj vici	ssigned by your agency to the file folder used ims and offenders involved in this case.				
PRECINCT AND A	ng officer							or agency to		~~	offe	iders i	of Vi	CTIMS .	Enter the	ims and offenders involved in this case. total number of persons victimized by the				
PRECINCT AND A	d by the arrest	L AGI	NCY	ID.	Nun	nber o	ssigned to	identify the		49.	PHY	ICAL /	WARK	SE ODO	-	Training by the				
TIME OF ARREST	Use military tir	g	ib	y. 0000 /		- 1					mori	t or la	toos,	امران د د	IIES - Enre	r any ampulations, deformilies, visible scors.				
/3:20 for 11:20 P A	, etc.	301	Lri US	ww,	or 3	A.M.,	1330 for 1.	30 P.M. and		51.	~~~	HOMA	I INC	^ B44						
501. Reverse (Re								'			neipi	ul. If c	sed f	or odding	nal space	any miscellaneous information which may be for another item, please indicate the item				
	. 1770)							▲ Tear of	on do					you are re	lerring.	morcare the item				
						INST	RUCTION													
Arresting	C1	_							-ir CO0	KT REP	ORT	OF CR	MIN	AL CASE	S					
Officer	Drinted	ie Se	clio	1. F	, Leb	are c	n "Initial	Court Repor	n of Ce	·	~					ecord completed (defendant finger-				
	anached	l io o	uq u	, regi	ordi n w	OSS O	f whether	r a charge si	ibseque	nily i	Cose	5" for	eaci	DCJS+	2 orrest r	ecord completed (defendents				
Assistant	If all cha	raes	DÓO				a accusati	ory instrume	nt.			ceu,	arop	oed, or a	honged.	ecord completed (defendant finger- The JC-501 should be immediately				
District	of dismi	ssal,	nitio	il. an	d m	ereno de lin	dant on th	is arrest are a	dismisse	nd by c	an AD	A neco								
Attorney						113	- 101 m 10 l	ine address t	elow.		-	20	- 10 0	aignm	ent, chec	The JC-501 should be immediately				
Court																				
	ment, co	mple	21 e t	he fo	rm,	atta	ch it to it	he OCA-sau	an ADA	, chec	k ir fo	com	plete	ness, If c	ili grrest d	charges are <u>not</u> dismissed at arraign- rward both to the address below.				
	If <u>all</u> cha	rges	ogai	nst th	115 0	efen	danı na ı	his acc	, or 340	ıA, Cr	imina	Disp	ositic	n Repo	n and fa	tharges are not dismissed at arraign- rward both to the address below. the box in Section 3, Complete all and Disposition Person				
	additiona	l inf	ormo	ition	in' i	hat :	ection. ir	nitial, and a	dismis	d bez	y o ju	dge <u>c</u>	1 orr	aignmer	I, check	rward both to the address below. the box in Section 3, Complete all not Disposition Report will not be				
	inecessory	(1)						und IT	edit 100	rorm	to th	e ada	ress	below.	(A Crimi	nal Disposition Pennsy				
	MAIL TO:	Crim	inal	Disp	OEIT	on R	eporting (Unit								report will not be				
							stration													
		270	roa	dway	- 76		-iteliou													

EXHIBIT B.2 SAMPLE COURT DISPOSITION REPORTING FORM - NEW YORK

LOCAL COURT CRIMINAL DISPOSITION REPORT OCA-540 10/79 DEFENDANT'S NAME (LAST, FIRST, M.I.) OCKET/CASE # C COURT CODE, NAME OF COURT (NAME OF T/J, V/J) ALIAS (AKA) D.O.B. or AGE BOND TRIAL TYPE D DISPOSITION JUDGE JE DIFFERENT ADA'S NAME ARRESTING AGENC 0. DESENSE ATTORNE P O MO/DAY PHONE # ADDRESS MO/DAY N S MO/DAY CODFFENDANTS PHONE # - MISTRIAL/HUNG JURY TRANS - CASE TRANSFERRED (SPECIFY COURT) - TEMPORARY ORDER OF OBSERVATION - CPL \$730 40(1) DISPOSITION CODE DISPOSITION DATE DISPOSITION CODE BW - BENCH WARRANT ISSUED ROW - RETURNED ON WARRANT 2 INTERIM DISPOSITION DISPOSITION DATE DISPOSITION CODE RANSFER TO COURT DISPOSITION DATE 3 ARRAIGNMENT CHARGE # 1 3 ARRAIGNMENT CHARGE # 2 ATTEMPT # OF COL ATTEMPT DESCRIPTION 4 FINAL DISPOSITION ON CHARGE # 1 4 FINAL DISPOSITION ON CHARGE # 2 ATTEMPT (PL ART. 110) LAW CODE LAW CODE SECTION . ATTEMPT DESCRIPTION DESCRIPTION DISPOSITION DATE ALL OTHER COUNTS OF ALL OTHER COUNTS OF ACD DEEMED DISMISSED DATE COVERED BY CASE CHARGE DISMISSED CHARGE DISMISSED 5 SENTENCE ON CHARGE # 2 5 SENTENCE ON CHARGE # 1 SENTENCE DATE SENTENCE DATE FINE AMOUNT ROBATION TIME FINE AMOUNT ROBATION TIME 1 YEAR 3 YEARS ☐ 1 YEAR ☐ 3 YEARS CUSTODY TIME ADJUDICATED Y.O. ERTIFIED ADDICT (CPL § 720.20) (CPL § 720.20) 6 COMPLETED BY 7 SEAL ORDER (UNDER CPL \$ 160.50 ONLY) 8 REMARKS RETURN PRINTS AND PHOTOS TO: WHITE COPY YELLOW VAME ADDRESS PINK CITY, STATE, ZIP GOLD (USE RUBBER STAMP BELOW) MAIL TO. CDR UNIT OFFICE OF COURT ADMINIST

C. PENNSYLVANIA - OBTS Collected as a By-Product of Agency Management Information Systems

Overview

The Pennsylvania State Police functions as the service bureau for processing OBTS data. The OBTS data itself is collected as a by-product of agency management information systems, with the following agencies currently submitting tapes to the State Police: the Administrative Office of Pennsylvania Courts, the Bureau of Corrections, and the Board of Probation and Parole. The Pennsylvania State Police is in the process of building an automated name identification index (AMNI); they do not currently have an automated CCH. This segment (i.e., AMNI) will contain identifying information related to each offender's arrest and will be added to the OBTS file once it is operational. The SAC is responsible for the OBTS system and the distribution of OBTS data.

Essentially, reporting to the OBTS system commenced January 1, 1901 and a target date of October, 1981 has been set to have AMNI fully operational. However, reporting by the contributing agencies/systems (e.g., courts, corrections) has been going on for a period of time.

Manner of Reporting

Figure C.l describes the overall process by which OBTS data is collected in Pennsylvania. At the time of arrest, the arresting agency will fill out a fingerprint card for each case classified as a felony, misdemeanor, or an escalating summary offense. Each case is required by law to appear before the district magistrate for arraignment within six hours after arrest. The district magistrate at the lower court preliminary arraignment initiates a docket transcript for the case. The docket transcript has a preprinted number called the offense tracking number (OTN) which is the basis for linking all the charges leveled against an offender as the result of a particular arrest. The lower court furnishes the arresting agency with the OTN for inclusion on the fingerprint

FIGURE C.1: Pennsylvania OBTS Form Flow (Current & Proposed) State Police, Arrest & Records & Completed Fingerprint Identification Fingerprint Division Local arresting Card w/ OTN# ORI,OCA Preliminary Arraignment Cards Initiate Docket Transcript w/ OTN# Final Completed Transcript Disposition Docket Transcript Docket Transcript Administrative Court Office of the Disposi-Courts Clerk of Cour Common Plea OBTS Completed Processing Center/Data Docket Transcript Base Planned, Not Yet Implemented Admission County Corrections Releases Bureau of Corrections: Compilation of county & state Bureau of Correction Admissions, Board of Proba-County Releases, tion & Parole: Probation Extraction of Etc. state data & compilation of county Parole/

- 122 -

card and the completed card is then submitted to the State Police Records and Identification Section. The State Police will return any fingerprint card without OTN to the submitting agency. Once the fingerprints are classified, a state identification number (SID) is assigned to the case. A new SID is assigned if it is the first occurrence of the prints in the file; otherwise, the SID previously assigned to the individual is used for the case. Finally, the SID is obtained by the court clerks and entered on the docket transcript.

The docket transcript is used to record all the court events associated with the offender's case, both at the lower and upper court level. The lower court disposition is entered on the docket transcript. If this is the final disposition, the transcript is sent to the Administrative Office of the Pennsylvania Courts (AOPC): if not, it is so noted and the transcript is sent to the Clerk of Courts for the Common Pleas Court (upper court). Once a final disposition is received, the docket is completed and sent to the AOPC for processing.

A copy of the docket transcript with OTN is included in Exhibits C.1A (lower court arraignment) and C.1B (upper court); the docket transcript is a 6-part form. As noted on the transcript, each charge, and the disposition of each charge, is included on the form as well as the sentence, if any, received. The AOPC processes all the completed docket transcripts for their own use and also submits a tape once a month to the State Police Computer Center for inclusion on the OBTS data base.

Pennsylvania does not currently have an arrest segment on their OBTS file; receipt of the court records from the AOPC initiates the court segment of the OBTS file. Once the name-identification index file (AMNI) at the State Police becomes automated, receipt of the fingerprint card will initiate the arrest segment of the OBTS file.

County prisons and jails report admission and release data to the Bureau of Correction on a manual basis. The Bureau processes this data for their own internal use and also submits it to the SAC for inclusion on the OBTS data base once a month. Additionally, the Bureau reports admissions to, and releases from, state institutions to the SAC once a month. Finally, the county probation offices report additions and closures to the Board of

Parole and Probation on a manual basis. The Board, in turn, reports this data as well as additions and closures of clients under its jurisdiction obtained from its automated management information system to the SAC for inclusion on the OBTS data base.

The mechanism for linking the supervision and custody data with the court processing data is the OTN. The OTN is furnished to the supervision or custody agency by the court clerk via standard commitment forms; the forms or data bases being used by the various supervision or custody agencies were modified to include the OTN.

Data Reliability

At the time of the survey (Fall, 1980), it was estimated that only 50-75% of arrests for felonies, misdemeanors and escalating summaries were being reported.* This would appear to have been mainly due to the fact that only about 60% of all such offender arrests had fingerprint cards, and legislation passed in January, 1980 required fingerprint submission for all felonies, misdemeanors, and escalating summaries. This situation is improving as many of the smaller police departments who were not previously doing so are beginning to fill out fingerprint cards.

On the other hand, it is estimated that the SAC is receiving final court dispositions for over 90% of the arrests which go to court, and that the information collected via the docket transcript is relatively complete.

OBTS Record and Charge and Disposition Information Included

Pennsylvania's OBTS is designed so that a record represents one charge leveled against the offender as the result of an arrest. The major data elements included on the file at this time are those elements extracted from the docket transcript which is depicted in Exhibits C.1A and C.1B. As indicated by the docket transcript, there

is a separate section for upper and lower court on the OBTS file. Additionally, admissions and releases from corrections and parole and probation are noted on the records. The records related to a particular arrest incident can be linked via the OTN. The records associated with all arrests related to an individual or, in other words, the criminal history of an individual, can be linked via the SID.

As stated previously there is currently no arrest segment on the Pennsylvania OBTS. A record is initiated with receipt of the court record (or a custody or supervision record). Since in Pennsylvania, the police can not dispose of a case, and since all cases must appear before the district magistrate for a preliminary hearing within six hours of arrest, the arrest charges and court filing charges are almost always the same. Hence, even at this point, the OBTS is in essence covering the processing of offenders from arrest to disposition.

National OBTS Reporting Effort

Pennsylvania was one of the ten states who sent in a tape of offender processing data to the Bureau of Justice Statistics last year in support of the National OBTS reporting effort. The process they used to select the records and the charge and disposition data is outlined in Figure C.2.

Only records which had a final disposition occurring in CY1977 at the upper court level (i.e., the Common Pleas Court) were selected. These records represented most of the felony case dispositions occurring in CY1977. The selecting of the most serious charge at arraignment and the most serious disposition were made in the same way as in Oregon. That is, a charge severity ranking scale was used to select the most serious charge at arraignment. The charge at conviction was selected by use of a charge severity ranking scale based on charges with potentially the most severe penalty. That is, out of the convicted charges, the charge with potentially the most severe penalty, according to this scale, was selected, along

^{*}Refers to reporting in support of the arrest segment which is not yet operational.

FIGURE C.2: Selection of OBTS Records & Charge & Disposition (From Court Data Base) For NOBTS Tape Submission* -Pennsylvania Court Data Base Munici-Common al Court (Lower) in Philadel phia Pleas Court (Upper) Yes Felony Arrest e.g. Potential Sentence 1+ Yr. Yes Final Disposition Reject Record Using Charge Severity Ranking
Based on Charge W/
Potentially Most
Severe Penalty
Select Court Chargat Disp & its Disp CY1977 onviction Yes Resulted Multiple Charges at Arraignment Using Charge Severity Ranking
Based on Charge w/
Potentially Most
Severe Penalty
Select Court Charge
at Disp & its Disp
Out of Copylicted
Charges Court Charge @ Yes Arraignment Using Charge Se-verity Ranking De veloped, Select Convicted Charge Court Disposition Most Serious Cour Charge at Arraignment NOBTS Multiple Court Charges w/ Same Ranking Yes Select the First Occurrence of the Charge

with its disposition and sentence.*

As noted in Oregon's summary, this method of selecting the most serious charge at conviction and its sentence, could, in some cases, miss the most severe sentence actually imposed and the associated charge. However, in most instances, the charge with potentially the most serious sentence according to the scale will be the charge which actually has the most severe sentence associated with it.

The contract of the contract o

^{*}Process used to extract FY1977 data in support of the 1980 National OBTS reporting effort.

The BJS reporting standards only required the submission of the most serious arrest and most serious conviction charge.

EXHIBIT C.1A

SAMPLE DOCKET TRANSCRIPT LOWER COURT ARRAIGNMENT - PENNSYLVANIA

THE NAME AND ADDRESS ART MANY 5-2CT)	T. DATE OF HANGER & DOCKET NO. OF INTIAL ISSUING	AUTHORITY
A NAME AND ACCRESS ILAST NAME FIRST)	WM 05 17	•
٥	S. AFFIANT WHO SIGNED COMPLAINT INAME AND ADCAR	
	S. AFPIANT WHO SIGNED COMPENINT (NAME AND AUCKE	1981
S N		
.0)		
N	<u> </u>	
TO DATE OF MATH 11.324 MCE 12 CPERATOR LICENSE NUMBER 14.31411	15. OAI 16. OCA 17	. BADGE HUMBER/OFFICSR ID
L DATE OF ARREST IN DATE COMPLET THE DEED OF TY ME SEMECHE DATE (\$145)	1. WARRANT 12 CATE SETURIST TO EL DATE FELDINARY SAFA	CONTENT 12 CATE WANTED TO COL
TE CATE OF ARREST IS 311 COUNTER 1400 Me CO TY IN RESUMENCE CATE (SHED)	30 T W CO W TO TO	74.7ME WH 00 77
A POCH AND THE IN ADDRESS OF FREIMMARY MEANING, SUMMARY TRIAL		
1254 ; 00 ; YY	•	TE DATE SET FOR TE C
	TO CONTINUE DATE 10 MILES AND	HEARING N
28. CESCRIPTION OF CHARGES	TE OFFENSE DATE 10 1500 AND 11, DISPOSITION 11, DISPOSITION	2 20 20
<u> </u>		
2! B		1
		_11
D		
2 B	i	# i l
II FI		
14 ADVISED DA WE PIGHT TO TES HO I TO PRILE CEFFINDER THE NO M LAMES	CARCH MOVED YES NO 9 YOUR WHEN SHOWING	17 CO W 11 PO
LADVISED OF WE PICHT TO TES MO IN PICTURE CESTSORY TELL NO HARMY TO FCC ARMY CONTROL T	CATICAL PROTECTS YES NO 9 TALLES MAPE IN ASSUMPTION OF THE PROTECTS OF THE PRO	Secretary and CO AA
L CODEFENDANTIS) NAME JS. OTN	34 CODEFENDANT(S) NAME	ias. OTN
12	c.	c.
b.		d. 42. 43. 44
FOR COMPLANANT. HAT TO FOR WITNESS FOR COMPLANANT. ENTER TO FOR WITNESS FOR CEFENDANT HAN 21, DEFENDANT WISHES TO BE METER TO FOR WITNESS FOR CEFENDANT	OTHED FOR TRIAL	l nessus
S ENTER TOT FOR WITNESS	duries for time	SWORN TESTIFED PENSON
FOR DEPENDANT		AD TIPE
•		
ATTORNEY'S NAME AND ADDR	RESS FOR:	41.10.NO.
IE COMMONWEALTH:		
JE COMPLUNANT		
12 0027 5011011		PRIVATE
47. DEFENDANT	<u> -</u>	
		OTHER
AL CATE OF CECISION AMOUNT SL COSTS SL JUDGEMENT OF SENTE		
NAME AND ADDRESS OF CORPORATE SURETY AND AGENT	CR INDIVIDUAL SURETY - PRELIMINARY ARRAIGNMENT	r .
BAIL AT PRELIMINARY ARIVAIGNMENT		SE DATE BUE POSTED
TE THE M. AMCUNT SE CATE SET		MM . 50 . 17
		i i
NAME AND ACCRECS OF CORPORATE SURETY AND AGE	ENT OR INDIVIDUAL SURETY - PRELIMINARY HEARING	
BAIL AT PRELIMINARY HEARING		NA DATE SAL POSTED
SE TIME SE AMOUNT SE DATE SET		
NM 00 W		, tal , tal , tal
IL IF COMMETTED DATE ISE PLACE OF COMMITMENT		
Land to the same of the same o		
Car	rtified this day of	, 19
		· · · · · · · · · · · · · · · · · · ·
18 COM THE STATE OF THE STATE O		SLAL
	e Above-Hamed Issuing authority certify that this tru Draect transcript of the occret.	INSCRIPT IS A TRUE
ANG CC	MASST TAANSGRIFT OF THE OCCRET.	

EXHIBIT C.1B SAMPLE DOCKET TRANSCRIPT COURT DISPOSITION - PENNSYLVANIA

	, NAU	E AND	ADC	IESS (UST	HAME I	INSTI IS DECKET NO. OF INITIAL ISSUING AUTHORITY							
Umr.10 4 21.	M4 100 , YT						REPORT OF JUDICIAL CRIMINAL PROCEEDINGS ATTN: CLERK OF COURTS: THIS PORTION OF THIS FORM (COMMERCING WITH BLOCK 3 15 COMM JURY WAVER 1. STHER ISHEDRY SELECTION	.e m						
:10	ATE O			7. ÇATE	::uit	444 T F-L	D MM CO TY LIST BAIL STATUS PRIOR TO SENTENCING LEGISLATED IN CATEFORNIANT AND COMMENT 1 22 DATE WAS SET	56.4						
-	; ¤	' ; '	"	OR A	ix:CX	ಯಣ	EXPLANATION OF BAIL CODES TOTAL OF THE ME TO	***						
:Ai	- 1 00		77	2 SATE	64JL 3	; 77	THE STATE OF THE POST AND THE P							
	<u> </u>	<u> </u>			27.	CESCR	PTION OF CHARGES ILL CIFE SE SECTION AND 30 DESCRITION NEW CHARGES UN TO TY SUB-SECTION 30 DESCRITION APPEAR.	:S)						
٦Ã	1					CESON	PTION OF CHARGES SUB-SECTION 30 DISPOSITION APPEAR							
1	В													
_	l ici						ALL ENTR	IES						
4	 						E TRUM	Ę						
<u>.</u>				Ε				E						
:				_	F									
_		_			·	1	TYPE OF DISPOSITION OTHER INFORMATION							
_			_		-	(101)	GIRLTY PLEA	51						
		-	_			-	GUILTY PLEA TO LESSER OFFENSE	-						
_						_	NOLO CONTENDERE LA S. PRE-SENTENCE-COUNTY							
							NOLLE PROSSED/WITHDRAWN P C. PSYCHIATRIC EVALUATION							
	-			-			QUASHED/DISMISSED/DEMURRER SUSTAINED D. PRE-SENTENCE AND PSYCHIATRIC	-						
_		\neg					OTHER (SPECIFY)							
	-	—i					DISHISSAL HINDER DA B. CRIM R. 1900							
_	-					_	JURY I 33. NO. TRIAL-DAYS	-						
							1 do no.	-						
						-	NOT CHIEFY							
<u> </u>	-	¦				_	CINETY AS ASSESSED.							
							GUILTY OF LESSER CHARGE 9 37. FUGITIVE 75							
-	-	~~												
_				_		(402)	ARD COUNTY ARD STATE DISCOSTIGATION LIEU OF TRIVE ARD STATE O A PUBLIC DEFENDER A PUBLIC DEFENDER							
_		_i	_			_	DISPOSITION IN LIEU OF TRIAL B. PRIVATELY RETAINED	-{						
							TYPE OF SENTENCE C. COURT APPOINTED	- 1						
_	1	<u> </u>	-		_	(501)	DIAGNOSTIC CLASSIFICATION CENTER D. SELF REPRESENTED	-						
		i			_		REGIONAL CORRECTIONAL FACILITY 39. DEFENSE COUNSEL NAME 140, 1.0, NO.							
_	•		T i			_	COUNTY JAIL							
_						_	STATE (2000) OSCIII AD 2000ATION	- [
_							STATE (PEPP) PROBATION W/O VERDICT 8 41. PRESIDING JUDGE (LAST NAME FIRST)							
_					1	-	COUNTY-REGULAR PROBATION							
_						(514)	COUNTY-PROBATION W/O VERDICT							
_			_			(521)	FINES-TOTAL AMOUNT ONLY S F C 42 COUNTY	Light						
_					1	(523)	COSTS-TOTAL AMOUNT ONLY S NAS	\neg						
_			_			(523)	FINES AND COSTS SUSPENDED	. 1						
_						(531)	DEATH PENALTY M 14. NAME OF PERSON REPORTING							
_						(532)	MENTAL HOSPITAL.							
	1				-	(533)	OTHER (SPECIFY)	.						
				_		41. S. U	48. MINIMUM 47. MARIMUM 44, WHEN SENTENCE CONCURRENT CHESS CHARGE CODE AFTER DISPOSITION	7						
.	5	C	D	E	F		TRE. MOS. DAYS YAS. MOS. DAYS 484 THE ISSUE CHISACITINE EXTENDIMETERS DIMETERS OF CASE. MAIL THIS FORM TO:							
<u>~</u>						70	AbanNISTRATIVE OFFICE OF PENNSYLVANIA COURTS	. 1						
1	В					1	ADMINISTRATIVE OFFICE OF PENNSYLVANIA COURTS STATISTICAL UNIT	Į						
1		С				3								
1	•	[D			7		PHILADELPHIA, PENNSYLVANIA 19102						
		٠.		Ε		N.								
٠					F	ų.	(210) 301 301 1 (210) 303 301	1						
							USE REVERSE SIDE FOR REMARKS							

APPENDIX A

SAMPLE QUESTIONNAIRE ON OFFENDER BASED TRANSACTION STATISTICS

APPENDIX A

CRIMINAL JUSTICE STATISTICS ASSOCIATION

	QUESTIONNAIRE ON OFFENDER BASED TRANSACTION STATISTICS
Name of	Principal Respondent:
Title:	
Agency	
Other D	Persons Assisting in Questionnaire's Completion:
Name:	
Agency	Phone Number:
Name:_	Title:
Agency	Phone Number:
Survey	Instrument Purpose
states The sur in the be expe	is questionnaire is designed to survey the development in the various of systems in support of Offender Based Transaction Statistics ()2TS). Treey results will be used to determine the status of OBTS development states and to assess the level of data analysis that can real stically ected given current and planned data availability.
to resp	is study is authorized by law (42USC§3701). While you are not required pond, your cooperation is needed to make the results of this survey comsive, accurate, and timely.
Dea	adline for response is September 30, 1980.
tives tions tions	e survey results are essential to the overall CJSA/OBTS project objecto: better define the OBTS concept and its utility; make recommendategarding improved OBTS data collection techniques; make recommendategarding the SAC role in OBTS development, operation, and analysis; velop a comprehensive plan for the analysis of OBTS data.
Survey	Instrument Terminology
arrest those	less stated otherwise, the definitions for words (e.g., charge, offense, summons, court disposition, trial) used in this survey instrument are found in the <u>Dictionary of Criminal Justice Data Terminology</u> , First n, 1976.
convic	used in this survey instrument, "offender" refers to either an adult ted of a criminal offense or charged with a specific offense but not ted or not yet tried.
your so	roughout this survey instrument questions are asked about whether or not tate has done in the past, is currently doing, is in the process of doing clanning in the future to perform some particular activity. When rengt to this type of question, the following definitions should be used:
Cu ye. In wo: Pl:	the Past - refers to some activity that was completed over a year ago. rrently - refers to an activity that was completed during the last ar including those activities that are on-going. Process - refers to an activity that is not completed but is being rked on at the present. anned - refers to an activity that is anticipated for the future but s not been formally initiated.
Survey	Instrument Outline
Li: section	sted below are the sections of the questionnaire. Only the first two are applicable if your state is not currently operating or developing OBTS or does not have active plans to develop a state OBTS. Where your

Listed below are the sections of the questionnaire. Only the first two sections are applicable if your state is not currently operating or developing a state OBTS or does not have active plans to develop a state OBTS. Where your state's OBTS is in the planning, design, development, implementation, or operational stage, sections III - XI are to be completed in addition to sections I and II.

SECTION	I:	Information System Overview	1
SECTION	II:	Offender Statistics - Development and Use	2
SECTION	III:	Stage of Development of Offender Based Transaction	
		Statistics (OBTS)	. 7
SECTION	IV:	Manner of Reporting OBTS	7
SECTION	V:	OBTS Tracking Mechanism and Tracking Accounting Unit	8
SECTION	VI:	OBTS Charge, Offense, and Disposition Information	9
SECTION	VII:	OBTS Police, Courts, and Corrections Data Elements	1.
SECTION	VIII:	Timeliness of OBTS Data Reporting and File Update	12
SECTION		Completeness of OBTS Data Reporting	13
SECTION	X:	OBTS Data Quality Control and Audits	14
SECTION		OBTS Analysis	15

OMB 43-S 80007 Expires Dec., 1980

SECTION I: Information System Overview OBTS and CCH Development 1. Is your state currently maintaining, in the process of developing, or presently planning to implement a statewide Offender Based Transaction Statistics (OBTS) system? ___Yes _____No If the answer is no, skip to page 2, question 5, and complete all questions through page 7, question 16, before returning this 2. a. Indicate the current stage of CCH and OBTS development in your state. (Check Appropriate Stage): System Detailsi Detailed Design Development (Scheduling, System Planning/ System Outputs, Inputs, Preliminary Investigation Files, Processing, Programming, Imple-Operaand Analysis Controls) mentation tional Testing) CCH OBTS b. In light of the presidential and congressional recommendation to eliminate LEAA's grant-in-aid program from the 1981 budget, what is the minimal type and level of assistance you would have to seek (wish to seek) from BUS in order to assure continued OBTS development? What support would you anticipate existing in your state for OBTS development should federal assistance be severely restricted at the conclusion of any on-going funding?_ 3. a. Is your state's OBTS system a combined OBTS/CCH system? _OBTS extracted from CCH file _Separate OBTS and CCH files created when data reported to state Other, explain: No, explain how OBTS is being developed: How dependent is your state's progress with respect to OBTS development on continued progress with respect to CCH development and implementation? (Circle Appropriate Response) VERY DEPENDENT SOMEWHAT DEPENDENT This question pertains to those states where OBTS is in the operational stage or anticipates being operational at the conclusion of on-going grant support: a. Is your state committed to providing the resources to operate the OBTS system (or CCH system if the same)?

___No ____Uncertain

	the reso	ources neede:	tted (or anticip d for generating minating this in eds once OBTS is	OBTS output re	ports and	providing	
			Uncertain				
OBSC	IS, SJIS, PE	ROMIS System	Status			• :	
5.	Where the fo state, what	ollowing sys	tems are or have rrent stage of (in the past be	en funded Check appro	in your priate stag	;e.)
	Planning/ Preliminary Study	tigation and	Detailed Design (Cutputs, Inputs, Files, Processing, Controls)	ment (Scheduling,	System Imple- mentational	System Opera- tional	
OESCIS				·			
SJIS							
PROMIS:				· · · · · · · · · · · · · · · · · · ·			
2				· ·	·		
3		, '	·				
5							
5.	above that a	are anticipa:	(*) in the left ted to contribut re the same).			listed	
Othe	r Informatio	on System Sta	atus				
	or could cor ment in your information	ntribute to (oriented stati sted provide th	stical deve	lop-	
1.							
2.							
3.							
4.							
5.							
t _{Pla}	nning, Desig	n, Developm	ent, Implementat	ion, Operationa	1		
	listed above	e that are an	(*) in the left nticipated to co H where the same	ntribute as a b			
SECT	ION II: Of	ender Statis	stics - Developm	ent and Use			
Aggr	egate Crimin	nal Justice I	Processing Stati	stics			
	statistics : state court	from several information to provide	ny reports or an agency informat system, state o an overall pict	ion systems (e. orrections info	g., UCR arr rmation sys	est,	
	In the Past Currently In Process	<u>YES</u>	<u>NO</u>				

of d	efforts, if any, are made to reconcile differences in the "unicount" (e.g., charge, arrest, case, offender) when looking at the regate statistics of one agency compared to another?
ide:	Tracking Statistics from Manual Files
a .	Does your state use (plan to use) various agency manual files to construct ex post facto "OBTS" records for some select group or sample of offenders?
	In the Past
	Currently In Process
	Planned
	If yes, describe the most recent work (e.g., number of records, period of time, sampling procedure, geographic area covered) are list any report(s) produced:
	What was the principal reason for the use of this method to construct an "OBTS" data base (e.g., to illustrate the OBTS concept, to justify expanded OBTS development, to answer some specific issue or question, to minimize cost):
ing	of Offender Oriented Data Bases
	Does your state make any effort to link together the information the same offender maintained on various agency or subsystem bases in order to create a unique offender tracking record?
	Does your state make any effort to link together the information the same offender maintained on various agency or subsystem bases in order to create a unique offender tracking record? YES NC In the Past
ing	Does your state make any effort to link together the information on the same offender maintained on various agency or subsystem bases in order to create a unique offender tracking record? YES NC In the Past Currently
	Does your state make any effort to link together the information the same offender maintained on various agency or subsystem bases in order to create a unique offender tracking record? YES NC In the Past
	Does your state make any effort to link together the information the same offender maintained on various agency or subsystem bases in order to create a unique offender tracking record? YES NC In the Past Currently In Process Planned If yes, briefly describe the most recent effort and list any
	Does your state make any effort to link together the information the same offender maintained on various agency or subsystem bases in order to create a unique offender tracking record? YES NC In the Past Currently In Process Planned Planned
	Does your state make any effort to link together the information the same offender maintained on various agency or subsystem bases in order to create a unique offender tracking record? YES NC In the Past Currently In Process Planned If yes, briefly describe the most recent effort and list any
	Does your state make any effort to link together the information the same offender maintained on various agency or subsystem bases in order to create a unique offender tracking record? YES NC In the Past Currently In Process Planned If yes, briefly describe the most recent effort and list any
	Does your state make any effort to link together the information on the same offender maintained on various agency or subsystem bases in order to create a unique offender tracking record? YES NC In the Past Currently In Process Planned If yes, briefly describe the most recent effort and list any report(s) produced: What difficulties are encountered in trying to identify and line
	Does your state make any effort to link together the information on the same offender maintained on various agency or subsystem bases in order to create a unique offender tracking record? YES NC In the Past Currently In Process Planned If yes, briefly describe the most recent effort and list any report(s) produced: What difficulties are encountered in trying to identify and lint together the various components of an offender's processing acre the system components (e.g., arrest, lower court, upper court)?
	Does your state make any effort to link together the information the same offender maintained on various agency or subsystem bases in order to create a unique offender tracking record? YES NC In the Past Currently In Process Planned If yes, briefly describe the most recent effort and list any

-2-

11

Statistical Analysis Questions and Issues

12. Listed below are a series of questions. Indicate by a check in the left hand column if it is a question you feel your state would have an interest in addressing. If so, indicate how important an OBTS file would be to addressing the question in whole or in part. Also, indicate other data bases in your state that would be needed to aid in addressing the question:

			in Que I-I S-S N-N	Addi stic mpoi omew ot	tant	ing Importan	the ortan	t	in Yo	our Stant tant essing	to	•
, <u> </u>							=	_				
(↓) Thereis	0	٠.										
<u>Check</u>	Question: How many criminals are there											
	in your state?		ľ		s		N					
·	How many unique persons are											
	arrested in your state in a vear?		I		S		N					
	year.		-		٠,		N					
	What percentage of total											
	arrests are caused by											
	what percentage of the arrestees?		I		s		N					
			-		J		••					
	How many people are active at											
	various stages in the criminal		I		s		N					
	justice system?		<u>.</u>		3		£¥			·		
	How many people are processed											
	through various components of		_									
	the system?	٠	I .		S		И				`	
	How many people released from											
	various points in the system return (e.g., are subsequently arrested again) and how far do they penetrate the system upon return (e.g., acquitted, convicted and sentenced to											
	imprisonment)?		I.		S		N					
	How does sentencing vary from jurisdiction to jurisdiction (controlling for defendant characteristics)?		I		S		N					
	How many offenders should state corrections plan for in future											
	years? State probation?											
	Local jails?		I		s		N					
	Way has the avassains of											
	How has the processing of offenders (women,											
	youthful, serious) changed											
	over time?		I		s		N				· · ·	
	Where should the criminal											
	justice system allocate new											
	resources (e.g., jails,		_									
	judgeships, prosecutors)?		ľ		S		N					
	What offenders are better											
	risks for certain types											
	of corrections programs											
	(e.g., community corrections, work release, probation)?		ı ·		S		N					

(*) Check	Question How many rearrests occur While persons are active criminal justice system	e in the ? At	Importance o in Addressin Question I-Important S-Somewhat I N-Not Import (Circle One)	g the aportant ant	in You Import	sing the	
	what stage are they act when rearrested?	ive	I s	N	-		
· · · · ·	What is the time between and trial? What is the of delay in processing court disposition?	impact	r s	N			· · · · · · · · · · · · · · · · · · ·
	What does it cost to pro a person through the cr justice system? For va offenses? For various positional alternatives	iminal rious dis-	I S	Ŋ			
	What comparisons can be between offender volume through the system and corresponding costs of processing?	s ·	I S	N			
	be helpful in addre				apacity	/ to perf	
Clas	the extent to which these types of anal would have on the d of analyses.	yses. Als levelopment	o indicate	the impact pacity to p State/SA plans to do work	erform Ro Pl Bu C E- S- N-		ers pes uld city chanced
Syst Proc	these types of anal would have on the dof analyses.	State/SAC has done work in this area	o indicate of the car State/SAC currently doing work	the impact pacity to p State/SA plans to do work	erform Ro Pl Bu C E- S- N-	these ty le OBTS wo ay in Capa ilding Enhanced Somewhat E Not Enhance	ers pes uld city chanced
Syst Proc by s brea Syst (e.g as a and	these types of anal would have on the dof analyses. ss of Analysis tem "Offender" tessing Description (e.g. system component, crime takdown, geographic areas) tem Rates of Processing g., conviction rates, act a percent of total intake Flow Dynamics (e.g., how axit at different decis	State/SAC has done work in this area	o indicate of the car State/SAC currently doing work	the impact pacity to p State/SA plans to do work	erform Ro Pl Bu C E- S- N-	these ty le OBTS wo ay in Capa ilding Enhanced Somewhat E Not Enhance ircle One)	BTS pes uld city manced ed
System System System System and many poir System & Co.	these types of anal would have on the dof analyses. ss of Analysis tem "Offender" tessing Description (e.g. system component, crime takdown, geographic areas) tem Rates of Processing g., conviction rates, act a percent of total intake Flow Dynamics (e.g., how axit at different decis	State/SAC has done work in this area , ype	o indicate of the car State/SAC currently doing work	the impact pacity to p State/SA plans to do work	erform Ro Pl Bu C E- S- N-	these ty le OBTS wo ay in Capa ilding Enhanced Somewhat E Not Enhanc ircle One)	PETS pes uld city chanced ed
System Sy	these types of anal would have on the dof analyses. SS of Analysis THE "Offender" THE SSING DESCRIPTION (e.g., system component, crime to takdown, geographic areas) THE RATES OF Processing THE, CONVICTION TATES, act a percent of total intake Flow Dynamics (e.g., how a exit at different decisions) THE RESOURCE, Workload, ast description as it rel	State/SAC has done work in this area , ype	o indicate of the car State/SAC currently doing work	the impact pacity to p State/SA plans to do work	Poerform Population Po	these ty le OBTS wo ay in Capa ilding Enhanced Somewhat E Not Enhance ircle One) S	PTS pes uld city manced ed

-5-

		has done work in	State/SAC currently doing work	State/SAC plans to do work	Role OBTS word play in Capac Building E-Enhanced S-Schwart E. N-Not Enhance (Circle One)	city nhanced
lass of	Analysis	this area	in this area	in this area	(CITCLE Offer	
to the Sycoint of return are centurn are centurn are centurn are centurn are centurn at the centurn ar	"Offender" Return ystem (as measured release, point of nd subsequent syst ion, elapsed time	lby : :em				
between offender attribut	release and return characteristics (es)	or	**************************************		E S	Ŋ
and Fore	n System Processi casts/Projections e Processing	ng			E S	N
Induce C	of Factors Which hange in System ng (external forc					
legislat policy a	rive, executive, j and funding)	udicial		· · · · · · · · · · · · · · · · · · ·	E S	N :
Analysis in Defer	s of Questions of ndant/Offender Pro	Equity cessing	· · · · · · · · · · · · · · · · · · ·		E S	N (
	Describe or li	st:				
15.		inating inf for managi		e placed on ic specific anal laying OBTS an		
	INCREASED		THE SAME	DECREASED		an hou
			AF PHA TOLIO	ncreased or r wing methods in support o	TOT TWOTE TO	the the
			- Medium	L - Low	-kama which	describe
	the techn In additi dissemina	ique, the d on to the a tion inform	ata requirem	technique pa ents, the out applicable do ual computer	cument and pr	cepare for
	Michigan be access	on to the a Terminal Sy ed remotely	via termina		rces which m	aintain
	expertise methodolo Conduct s	in the Sta gies. eminars/tra	ining progra	t of OBTS and	,	-
	analytica Other, ex	l methodolo	.àrea			

statistice an import concerns court dela	ant role would inc	in formul	lating po example	licy re	ecommend on overc	ation rowdi	s. (I	ssues ducing	or
·									
	· · · · · · · · · · · · · · · · · · ·			٠,		·			
·		<u> </u>							
		·							
OBTS o do not questi	r state i r does no proceed onnaire. ns III-XI	t have ac and simpl Otherwis	ctive pla ly return se, proce	ins to dithe fired to	develop irst two answer t	a sta sect	te OBT	S then f the	
SECTION III: St	age of De	velopment	of Offe	nder B	ased Tra	nsact	ion St	atistic	cs (CBTS
17. For each of corrections)	the data indicate	segments the cur	of your cent stag	state (je of de	OBTS (e. evelopme	g., p	olice,	court	5,
OBTS to 1	lans Implement Segment		System Design (Outputs, Files, Pro ing, Cont	ccess-		ng,	System Imple- mentatio	(Date	ational
Police Segment: Identification/ Fingerprint								******	· · · · · · · · · · · · · · · · · · ·
Arrest(Charge/ Police Disposi- tion)	· .								
Prosecutor Segment (if applicable)									· · · · · · · · · · · · · · · · · · ·
Lower Court Segment		· · · · · · · · · · · · · · · · · · ·						· ·	· · · · · · · · · · · · · · · · · · ·
Upper Court Segment					,		-	1 ·	
Corrections Segment: State Custody/Parole									· · · · · · · · · · · · · · · · · · ·
Local Custody	<u> </u>					i			
Probation								-	
ECTION IV: Mann	er of Rep	orting O	BTS						

16. List up to three issues or concerns in your state where offender

18. For each of the major OBTS data element segments (i.e., police, prosecutor, courts, corrections) indicate the manner by which the data is reported or planned to be reported on the table which appears on the next page. Circle the "C" if it is currently reported that way; the "I" if it is in the process of being designed, developed, or implemented to report that way; and circle the "P" if it is planned to be reported that way. More than one manner of reporting can be circled per row where appropriate.

OBTS Data Block Segment:	Direct OBTS V Form	ly to ia Pr	State rescribed	Ter	ectly minal ry		Whic	n Suppo	orts i	gency MI Applicat State OB	ions	
Police Segment: Identification	С	I	p	C	I	P		C	I	P		
Arrest (Charge/ Disposition)	, ç	I	p	C	I	P		c	I	p		
Prosecutor Segment	С	I	₽	С	· I	P		C	I	P		
Lower Court Segment	C	I	P	С	I	P		c ,	I.	P		
Upper Court Segment	C	·ı	P	С	I	P		c ,	I,	P		
Corrections Segment: State Custody/Parole		ı	P	C	I	P		c ·	Ĭ	P		
Local Custody	C	I	P	С	I	P		C ,	I	p -		
Probation	, c	I	p '	C	I	P		С	I	P		
19. Agencies Respo	nsibl	e fo	r Report	ing								
What agencies reporting?	in yo	ur s	tate are	res	pons	ible	(will	be re	espor	sible)	for	
Police Data:					·						· :	
Courts Data:					`,					·		
Corrections Data:					•			untino	y Uni	Ł		a •
Tracking Mechanism	<u>1</u>			:								
20. Briefly descrimechanism which prosecutor, longiven offender processing is arrest and folsentence which	ch ena ower c proc meant lowin	bles ourt essi the g th	the dat , upper ng to be set of rough co	a el cour lir rela urt	emen t, c ked ted disp	t seg orrec toget event ositi	ments tions her. s, typon	(i.e. asso Note: picall when	ociat By Ly st	lice, ed wit offen arting nvicte	h a der with d	
	•							 		'	:	
					:				,			
21. Are identified given processing on constitute the recidivism and	ng fo the s offe	r an ame nder	offende offender 's crimi	r to (i. nal	be e.,	linke the m	d to pultip.	rior e pro	(or	future ings w) ould	
Currently In Process Planned		Y	es	No No No								
22. Have difficult	ies o	r pr	oblems b	een	enco	unter	ed wi	h:		Voc		o Not
Linking togeth lower court, u given offender	pper	cour	t, corre	nt s ctic	egme	nts (assoc	e.g.,	polic with	e a	<u>Yes</u>	<u>No K</u>	<u>now</u>

Linking multiple trackings associated with the same offender together '1.e.', the linking of multiple trackings would constitute in some sense the offender's criminal history Tracking Accounting Unit 23. Example A: Person is arrested and charged with three separate Offenses of armed robbery and two lesser included charges of aggravated assault and carrying a deadly weapon corresponding to each offense of armed robbery (i.e., nine charges in all, three charges associated with each offense of armed robbery) For the example given above, which of the following descriptions best categorizes the way in which the charges formally alleged against the offender at arrest would be recorded on the reporting forms (or medium) used for OBTS. If more than one is appropriate check (//) all that are applicable. "Offender Accounting" One reporting form would be completed which would include all the charges against the offender as a result of the arrest. Example: The nine charges are all placed on the one reporting form. "Offense Accounting" A séparate reporting form would be created for the charges against the offender associated with each criminal offense for which the offender is accused as a result of the arrest. Example: the nine charges are placed on three separate reporting forms. Each reporting form contains a robbery charge and its corresponding aggravated assault and weapons charge. "Charge A separate reporting form would be created for each charge against the offender as the result of the arrest. Example: The nine charges are placed on nine separate reporting forms. Other, explain: Other, explain: Other, explain: Description of the arrest of the ar			<u>Yes</u>	<u>`io</u>	Do Not Know
23. Example A: Person is arrested and charged with three separate offenses of armed robbery and two lesser included charges of aggravated assault and carrying a deadly weapon corresponding to each offense of armed robbery (i.e., nine charges in all, three charges associated with each offense of armed robbery). For the example given above, which of the following descriptions best categorizes the way in which the charges formally alleged against the offender at arrest would be recorded on the reporting forms (or medium) used for OBTS. If more than one is appropriate check () all that are applicable. "Offender "Offender Accounting" One reporting form would be completed which would include all the charges against the offender as a result of the arrest. Example: The nine charges are all placed on the one reporting form. "Offense Accounting" A séparate reporting form would be created for the charges against the offender associated with each criminal offense for which the offender is accused as a result of the arrest. Example: the nine charges are placed on three separate reporting forms. Each reporting form contains a robbery charge and is corresponding aggravated assault and weapons charge. "Charge Accounting" A separate reporting form would be created for each charge against the offender as the result of the arrest. Example: The nine charges are placed on nine separate reporting forms. Other, explain: Other, explain: Other, explain: Other, explain: Other, offender processing, does your state's OBTS file include information on:	constitute in s	. the linking of multiple tradeings	•		
23. Example A: Person is arrested and charged with three separate offenses of armed robbery and two lesser included charges of aggravated assault and carrying a deadly weapon corresponding to each offense of armed robbery (i.e., nine charges in all, three charges associated with each offense of armed robbery). For the example given above, which of the following descriptions best categorizes the way in which the charges formally alleged against the offender at arrest would be recorded on the reporting forms (or medium) used for OBTS. If more than one is appropriate check () all that are applicable. "Offender "Offender Accounting" One reporting form would be completed which would include all the charges against the offender as a result of the arrest. Example: The nine charges are all placed on the one reporting form. "Offense Accounting" A séparate reporting form would be created for the charges against the offender associated with each criminal offense for which the offender is accused as a result of the arrest. Example: the nine charges are placed on three separate reporting forms. Each reporting form contains a robbery charge and is corresponding aggravated assault and weapons charge. "Charge Accounting" A separate reporting form would be created for each charge against the offender as the result of the arrest. Example: The nine charges are placed on nine separate reporting forms. Other, explain: Other, explain: Other, explain: Other, explain: Other, offender processing, does your state's OBTS file include information on:					
and carrying a deadly weapon corresponding to each offense of armed robbery (i.e., nine charges in all, three charges associated with each offense of armed robbery). For the example given above, which of the following descriptions best categorizes the way in which the charges formally alleged against the offender at arrest would be recorded on the reporting forms (or medium) used for OBTS. If more than one is appropriate check () all that are applicable. "Offender Accounting" One reporting form would be completed which would include all the charges against the offender as a result of the arrest. Example: The nine charges are all placed on the one reporting form. "Offense Accounting" A séparate reporting form would be created for the charges against the offender associated with each criminal offense for which the offender is accused as a result of the arrest. Example: the nine charges are placed on three separate reporting forms. Each reporting form contains a robbery charge and its corresponding aggravated assault and weapons charge. "Charge Accounting" A separate reporting form would be created for each charge against the offender as the result of the arrest. Example: The nine charges are placed on nine separate reporting forms. Other, explain: Other, explain: SECTION VI: OBTS Charge, Offense, and Disposition Information Charge and Disposition Tracking 24. For a given offender processing, does your state's OBTS file include information on:					
the offender at arrest would be recorded on the reporting forms (or medium) used for OBTS. If more than one is appropriate check (v) all that are applicable. "Offender Accounting" One reporting form would be completed which would include all the charges against the offender as a result of the arrest. Example: The nine charges are all placed on the one reporting form. "Offense Accounting" A séparate reporting form would be created for the charges against the offender associated with each criminal offense for which the offender is accused as a result of the arrest. Example: the nine charges are placed on three separate reporting forms. Each reporting form contains a robbery charge and its corresponding aggravated assault and weapons charge. "Charge Accounting" A separate reporting form would be created for each charge against the offender as the result of the arrest. Example: The nine charges are placed on nine separate reporting forms. Other, explain: SECTION VI: OBTS Charge, Offense, and Disposition Information Charge and Disposition Tracking 24. For a given offender processing, does your state's OBTS file include information on: Currently,	and carrying a robbery (i.e., each offense of	deadly weapon corresponding to each offense of a nine charges in all, three charges associated with armed robbery).	assaul irmed th	es t	
One reporting form would be completed which would include all the charges against the offender as a result of the arrest. Example: The nine charges are all placed on the one reporting form. "Offense Accounting" A séparate reporting form would be created for the charges against the offender associated with each criminal offense for which the offender is accused as a result of the arrest. Example: the nine charges are placed on three separate reporting forms. Each reporting form contains a robbery charge and its corresponding aggravated assault and weapons charge. "Charge Accounting" A separate reporting form would be created for each charge against the offender as the result of the arrest. Example: The nine charges are placed on nine separate reporting forms. Other, explain: SECTION VI: OBTS Charge, Offense, and Disposition Information Charge and Disposition Tracking 24. For a given offender processing, does your state's OBTS file include information on: Currently,	the offender at (or medium) use	arrest would be recorded on the reporting forms of for OBTS. If more than one is a recorded to the contract of	agains		
all the charges against the offender as a result of the arrest. Example: The nine charges are all placed on the one reporting form. "Offense Accounting" A séparate reporting form would be created for the charges against the offender associated with each criminal offense for which the offender is accused as a result of the arrest. Example: the nine charges are placed on three separate reporting forms. Each reporting form contains a robbery charge and its corresponding aggravated assault and weapons charge. "Charge Accounting" A separate reporting form would be created for each charge against the offender as the result of the arrest. Example: The nine charges are placed on nine separate reporting forms. Other, explain: SECTION VI: OBTS Charge, Offense, and Disposition Information Charge and Disposition Tracking 24. For a given offender processing, does your state's OBTS file include information on: Currently,					
A séparate reporting form would be created for the charges against the offender associated with each criminal offense for which the offender is accused as a result of the arrest. Example: the nine charges are placed on three separate reporting forms. Each reporting form contains a robbery charge and its corresponding aggravated assault and weapons charge. "Charge Accounting" A separate reporting form would be created for each charge against the offender as the result of the arrest. Example: The nine charges are placed on nine separate reporting forms. Other, explain: SECTION VI: OBTS Charge, Offense, and Disposition Information Charge and Disposition Tracking 24. For a given offender processing, does your state's OBTS file include information on: Currently,	-	arrest. Example: The nine charges are all place	0 = +h	uce e	
charges against the offender associated with each criminal offense for which the offender is accused as a result of the arrest. Example: the nine charges are placed on three separate reporting forms. Each reporting form contains a robbery charge and its corresponding aggravated assault and weapons charge. "Charge Accounting" A separate reporting form would be created for each charge against the offender as the result of the arrest. Example: The nine charges are placed on nine separate reporting forms. Other, explain: Other, explain: Charge and Disposition Tracking 24. For a given offender processing, does your state's OBTS file include information on: Currently,					
"Charge Accounting" A separate reporting form would be created for each charge against the offender as the result of the arrest. Example: The nine charges are placed on nine separate reporting forms. Other, explain: Other, explain: Charge and Disposition Tracking 24. For a given offender processing, does your state's OBTS file include information on: Currently,		charges against the offender associated with eac criminal offense for which the offender is accus a result of the arrest. Example: the nine charare placed on three separate reporting forms. Example the nine character of the contains a robbery charge and its	h ed as ges ach		
Accounting" A separate reporting form would be created for each charge against the offender as the result of the arrest. Example: The nine charges are placed on nine separate reporting forms. Other, explain: SECTION VI: OBTS Charge, Offense, and Disposition Information Charge and Disposition Tracking 24. For a given offender processing, does your state's OBTS file include information on: Currently,	· · · · · · · · · · · · · · · · · · ·		- 5 - 1		
SECTION VI: OBTS Charge, Offense, and Disposition Information Charge and Disposition Tracking 24. For a given offender processing, does your state's OBTS file include information on: Currently,	Accounting"	charge against the offender as the result of the arrest. Example: The nine charges are placed of			
SECTION VI: OBTS Charge, Offense, and Disposition Information Charge and Disposition Tracking 24. For a given offender processing, does your state's OBTS file include information on: Currently,	· · · · · · · · · · · · · · · · · · ·	Other, explain:			
<pre>Charge and Disposition Tracking 24. For a given offender processing, does your state's OBTS file include information on: Currently,</pre>					
<pre>Charge and Disposition Tracking 24. For a given offender processing, does your state's OBTS file include information on: Currently,</pre>					
<pre>Charge and Disposition Tracking 24. For a given offender processing, does your state's OBTS file include information on: Currently,</pre>					
24. For a given offender processing, does your state's OBTS file include information on: Currently,	SECTION VI: OBTS C	narge, Offense, and Disposition Information			
Currently,	Charge and Disposit:	ion Tracking			
Currently,	24. For a given offer information on:	ender processing, does your state's OBTS file inc	lude		
IN Process Planned	Currently,				
	in Process Plann	<u>lea</u>			
All charge at one or more points (e.g., arrest, final court disposition) in the offender's processing Only the most serious charge at one or more points in the offender's processing Other, explain:		processing Only the most serious charge at one or more points in the offender's processing			

-9.

	rently		
In	Proces	ss Planned	
			Only the most serious charge is recorded and repor
		 	All charges are reported, but for OBTS purposes only the most serious is selected
			Other, explain:
you	ır stat	e OBTS file	or a given offender processing are maintained on is the respective court disposition (includes cted) reported and maintained for each charge?
	Plan	** 2	rocess
'	NO,	explain:	
		· · · · · · · · · · · · · · · · · · ·	
or in low	most s proces	serious char ssing would	ages in an offender's processing are the charges, ge reported (or planned to be reported)? Stages include for example: arrest, lower court filing, ion, upper court filing, upper court disposition, ons entry.
Lis	t stag	jes:	
			data collection instrument include the NCIC code use(s) at arrest and final court disposition?
Arr	<u>rest</u>	Final Court Disposition	
	<u> </u>		Yes
	<u></u> ,		No, but a table lookup exists to provide a crosswalk between the state charge codes and the corresponding NCIC code.
Off	enses	Reported	
. Wha	t offe	enses* are i	ncluded (plan to be included) in your state's propriate responses.
irrent			
Proc	ess	Planned	
<u></u>			All felony level* via arrest All felony level* via arrest or indictment Only fingerprinted felony level
· ·			All misdemeanor level via arrest All misdemeanor level via arrest/citation/or summo
,			Only fingerprinted misdemeanor level
		. 	Other level than felony or misdemeanor, explain:
oossib carrie	oility es a le	of imprison esser penalt	mestion, a <u>felony level</u> offense carries the ment for a year or more and a <u>misdemeanor level</u> by. The <u>other level</u> is provided where a state at a level below misdemeanor.
treats			types of offenses (e.g., local ordinances, traffic,
reats). Are nat	ural r	resources) o	r levels of offense (e.g., summary offenses) speci- om your state's OBTS system and not described above?

Dispositions Reported
31. Which of the following dispositions are (plan to be) reported to the state OBTS:
Not Currently, Applicable In Process Planned
Police Disposition where charges are dread offender is released by the police. Prosecutor Disposition of decline to prosecute Grand Jury Disposition of ignored, no true bill, indictment quashed
32. a. Are there other dispositions not described above which are specifically excluded from your state's OBTS system or for which no reporting mechanism exists to collect?
Currently, In Process: Yes No Planned: Yes No
b. If yes, list dispositions:
SECTION VII: OBTS Data Elements
Report #4 OBTS data elements minimum reporting standards or the BJS national OBTS tape submission data element reporting standards in determining the data elements for inclusion on your state OBTS? (Check all applicable.) SEARCH Technical Report #4 Standards Yes No Somewhat BJS National OBTS Tape Submission Data Element Standards
Yes No Somewhat Not available when OBTS
initially developed 34. For each of the areas listed below, indicate by a check () the degree to which your state OBTS includes the SEARCH Technical Report #4 data elements (other than the data elements related to charge and disposition previously discussed). For your reference and as an aid in answering the question, a listing of the SEARCH Technical Report #4 data elements is included as Attachment A.
State OBTS Includes: SEARCH Data
More All Most Some Applicable on State OBTS *
Police/Prosecution
Upper Court Corrections
*Specify reference numbers, e.g., 2c using the Attachment A listing of OBTS data elements.
35. Does your state OBTS data base include separate data element segments for the lower criminal court and upper criminal court?
CurrentlyYesNoNot applicable/only one trial court
In Process Yes No Planned Yes No

36.	Does the correction data element segment of your state OBTS provide (plan to provide) for the ability to report and maintain information on more than one correction cycle associated with a single offender processing (e.g., where the offender is initially incarcerated (one cycle) and then released to parole (second cycle) prior to final release)?
	Currently: Yes No In Process: Yes No Planned: Yes No
SEC	TION VIII: Timeliness of OBTS Data Reporting and File Update
Repo	orting Requirements
37.	Does your state have specific requirements (e.g., statutory) governing the reporting of arrest and disposition information in support of the state OBTS (or CCH if supported by the same data collection effort)? YesNoIn Process or Planned
	If yes, specify form of requirements (e.g., legislation):
38.	Does your state have specific requirements (e.g., statutory) governing the timeliness with which various disposition events must be reported in support of the state OBTS (or CCH if supported by the same data collection effort)?YesNoIn Process or Planned
	If yes, specify form of requirement (e.g., legislation):
rec	quency and Timeliness of OBTS File Update
39.	At what stage(s) in offender processing are updates made to the state OBTS file?
	rently, Process Planned
	An offender's processing is not added to the state OBTS data base until the final court disposition has been reported (i.e., "closed records" only are maintained on the OBTS data base). An offender's processing is included on the OBTS at the point of arrest or other entry to the system and is updated from time to time as the offender proceeds to final disposition (i.e., "open and closed" records are maintained on the OBTS data base).
	Other, explain:
10.	How frequently is the OBTS data base (or the data base from which OBTS is derived) updated, e.g., daily, weekly, monthly, quarterly, annually)?
41.	If you were interested in analyzing as your OBTS data base all "offender trackings" for which final court disposition had been made during the previous calendar year, how long after the conclusion of the calendar year would you have to wait before you could be confident that court dispositions for that year had been reported and entered on the OBTS data base?(number of months)
	If over six months, explain reason for delay:

SECTION IX: Completeness of OBTS Data Reporting

Reporting	of Ar	res	ts

	2_02_02_0	
:	reported and included on the stimate be	arrests in your state in FY 1979 are your state OBTS (or CCH if the same)? ase the percentage on only those arrests
	in your state which are re purposes.	equired to be reported for OBTS or CCH
	less than 30%	
	31-50% 51-70%	
,	71-90% over 90%	
•	don't know, but less	than 90%
ъ.	On what basis was the abo	ve estimate made?
	Best guess Comparison of number state arrest figures Other, explain:	of known arrests received to other
	hat extent is the current that (check all appropri	level of reporting of arrests due to the ate):
		re not reporting all or some of their
		re not yet required to report due, for
	example, to phased implement of ther, explain:	mentation of the OBTS system.
	g of Court Dispositions	
l. a.	For what percentage of of are final court dispositi	fenders disposed of by the courts in FY 1973 ons reported and included on your state OBTS
ower Co	urt Upper Court	less than 30%
		31-50% 51-70%
		71-90%
		over 90% don't know, but less than 90%
		don't know
b.	On what basis was the abo	ve estimate made?
wer Co	urt Upper Court	
		Best guess Based on analysis of number of arrest
		records for which sufficient time has elapsed and no court disposition has
		been received Comparison of number of dispositions
		received to some other independent data source
 ,		Other, explain:
. To w	hat extent is the current to the fact that (check (level of reporting of court dispositions
		· , dan depropriate.
wer Co	urt Upper Court	Specific jurisdictions are not reporting
		all or some required court dispositions. Specific jurisdictions are not yet
		required to report due, for example, to
		phased in imprementation of the OBTS syste

ower Co	ourt	Upper Court	the arrest of by the co	charges have ourts.	so recent that yet to be dispo
	·		Other, expla	iin:	
ECTION	X: OBTS Da	ta Quality Con	trol and Audi	<u>ts</u>	
ata Oua	ality Contro	1			
16 What	types of e	- ·	rmed on the do	ata elements combined) da	reported to the
Current:	lψ,				
	ess Planned	None			
		Edits on inpurequired data	elements, lo - e.g., cour no matching a er rd Reasonable r correction lly links up cord; interna ithin a recor	gical event s t disposition rrest informat ness Edits - information in with remainds 1 consistency	n information ation; missing e.g., court logically er of the vacross the
		Other, explai		·	
Current	where combi	None			
		received (wit agency or jur comparisons)	clume of arres th breakdowns, isdiction; ye umber of arres	for example ar-to-date a	, by reporting nd prior year
		disposition h	las been recei date of arres Igency and jur	ved and so me t (with break	uch time has
		Julio27, 22,001			
48. a.	Are state reporting	level field sta agencies in mor	aff present where accurate, o	o can go out	and assist timely reportin
		Yes	No		
	rently, Process				
Pla	inned				
b.	zationaliu	? What is the ntact via site	size of the s	staff? What	located organi- types of agencie ment, courts,
	· · · · · · · · · · · · · · · · · · ·		<u> </u>		
					 ,
				<u> </u>	

uu.	LLS	
9.	a.	Has an annual audit been conducted of:
		CCH: Yes No In Process Planned OBTS: Yes No In Process Planned
	b.	If an OBTS audit has been conducted or is in process, is it the same as the CCH audit?No
	С.	Date last audit completed: (projected to be completed)
0.	Whe	re an audit of OBTS (or CCH where the same) has been conducted;
	a.,	Was a sample of records actually traced back to the source docume to determine the accuracy and completeness of the records?
	b.	Who performed the audit(s)?
	c.	Is a report on the results of the audit available? YesIn Process of DevelopmentNo
1.	Wou!	ld your state be supportive of the establishment of an independent it capability for state OBTS (e.g., similar to the IACP UCR audit) YesMaybeDo Not KnowNo
EC	TION	XI: OBTS Analysis
BT:	S Cor	mputerized Output Reports
2.	mana	cribe whether or not you are using (plan to use) any data base agement or statistical software packages to aid in the processing generation of statistical output reports from your OBTS data
3.	repo	e you identified (or thought about) the set of automated output orts that are (would be) generated from your state OBTS data base statistical and analytical purposes? YesIn ProcessNo
		yes, list the principal output reports or attach illustrative
BTS	S Dai	ta Users
4.	Who	are the users and potential users of OBTS data in your state?
5.	uses	t kind of training are you employing (plan to employ) to make rs and potential users aware of the OBTS data base and the range outputs that can be generated and issues that can be addressed?
	-	

OBTS Analytic Reports

56.	a.	List any OBTS reports (not simply computer printouts) your state has prepared (plans to prepare) distinguishing between one time analyses) and reports that are produced periodically:
	Ď.	Have any OBTS reports or analyses been prepared using only a sample of the population of OBTS records on the data base? YesNo
		If yes, briefly describe the sample and analysis performed:
57.		the type of ad hoc inquiries or analyses you perform (plan to form) using the OBTS data base and for whom they would be performed:

ATTACHMENT A

SEARCH Technical Report #4 OBTS Data Elements

- 1. Police/Prosecutor Data Elements
 *la. State ID #
 lb. FBI # *lc. Arresting agency (NCIC code - agency, county) *ld. Date-arrest *le. Birthdate *lf. Sex *lg. Race 2. Lower Criminal Court Data Elements

 2a. Court ID #

 2b. Date-Initial appearance

 2c. Release action (e.g., own

 recognizance hail) recognizance, bail) 2d. Date-Release action *2e. Date-Lower court disposition
 *2f. Type of trial
 *2g. Plea (final)
 *2h. Date of sentence (may be same as court disposition) *2i. Type of sentence (e.g., prison, probation, jail)

 2j. Imprisonment sentence (days/ month) 2k. Probation sentence (months) *21. Type of counsel (at trial) 3a. Court ID#
- 4. Corrections Data Elements
 - 4a. Corrections agency ID
 4b. Receiving agency type
 (e.g., state institution, local jail, probation)
 - 4c. Offender status (e.g., custody, part-time release, abscond/escape, other)
 - 4d. Date-received 4e. Date-agency move/ status change/exit
 - 4f. Exit (e.g., discharge/ pardon/commutation, court order, return to court-revocation, return to court-new offense, other)

3. Upper Criminal Court Data Elements

- 3b. Date-Filing
 3c. Type of filing (e.g., information,
- grand jury, other)
- grand jury, other)

 3d. Felony filing procedure
 (e.g., indictment/accusation, no
 bill, refer to lower court,
 dismissed, information

 3e. Date-arraignment

 3f. Initial Plea

 *3g. Final Plea

 3h. Date-trial commences

 *3i. Type of trial

- *3i. Type of trial
- *3j. Dat:e-trial ends/disposition
 3k. Release action (e.g., own recognizance, bail, committed to default, committed without bail, other)
- 31. Date-release action
- *3m. Date-sentencing
- *3m. Date-sentencing
 *3n. Sentence type (e.g., prison)
 30. Prison (years) (min. & max)
 3p. Jail (days/months)
 3q. Probation (months)
 3r. Type of counsel (at trial)

Note: The BJS tape submission standards require reporting of court information for only the court where final disposition occurs. A "Type of Court (Final Disposition)" data element is included to distinguish between lower,

aDoes not include data elements related to the type of charge and disposition.

^{*}BJS national OBTS tape submission data elements

APPENDIX B

RESPONSE OF PUERTO RICO
TO OBTS QUESTIONNAIRE

APPENDIX B

CRIMINAL JUSTICE STATISTICS ASSOCIATION

QUESTIONNAIRE ON OFFENDER BASED TRANSACTION STATISTICS

Name of Principal Respondent: And Lett	.ca samenez samenez
Title: Statistictian	
Agency: Criminal Justice Information	Systemne Number:
Other Persons Assisting in Questionnaire Name: Ing. Alfonso Golderos Vega	Title: Unector
Agency: Criminal Justice Information	
Name: System	Title:
Agency:	Phone Number:

Survey Instrument Purpose

This questionnaire is designed to survey the development in the various states of systems in support of Offender Based Transaction Statistics (OBTS). The survey results will be used to determine the status of OBTS development in the states and to assess the level of data analysis that can realistically be expected given current and planned data availability.

This study is authorized by law (42USC§3701). While you are not required to respond, your cooperation is needed to make the results of this survey comprehensive, accurate, and timely.

Deadline for response is September 30, 1980.

The survey results are essential to the overall CJSA/OBTS project objectives to: better define the OBTS concept and its utility; make recommendations regarding improved OBTS data collection techniques; make recommendations regarding the SAC role in OBTS development, operation, and analysis; and develop a comprehensive plan for the analysis of OBTS data.

Survey Instrument Terminology

Unless stated otherwise, the definitions for words (e.g., charge, offense, arrest, summons, court disposition, trial) used in this survey instrument are those found in the <u>Dictionary of Criminal Justice Data Terminology</u>, First Edition, 1976.

As used in this survey instrument, "offender" refers to either an adult convicted of a criminal offense or charged with a specific offense but not convicted or not yet tried.

Throughout this survey instrument questions are asked about whether or not your state has done in the past, is currently doing, is in the process of doing, or is planning in the future to perform some particular activity. When responding to this type of question, the following definitions should be used:

In the Past - refers to some activity that was completed over a year ago.

Currently - refers to an activity that was completed during the last year including those activities that are on-going.

In Process - refers to an activity that is not completed but is being worked on at the present.

<u>Planned</u> - refers to an activity that is anticipated for the future but has not been formally initiated.

Survey Instrument Outline

Listed below are the sections of the questionnaire. Only the first two sections are applicable if your state is not currently operating or developing a state OBTS or does not have active plans to develop a state OBTS. Where your state's OBTS is in the planning, design, development, implementation, or operational stage, sections III - XI are to be completed in addition to sections I and II.

	I and II.		Pag
	SECTION I:	Information System Overview	1
	SECTION II:	Offender Statistics - Development and Use	2
	SECTION III:	Stage of Development of Offender Based Transaction	
1		Statistics (OBTS)	7
	SECTION IV:	Manner of Reporting OBTS	7
	SECTION V:	OBTS Tracking Mechanism and Tracking Accounting Unit	. 3
	SECTION VI:	OBTS Charge, Offense, and Disposition Information	9
	SECTION VII:	OBTS Police, Courts, and Corrections Data Elements	. 11
	SECTION VIII:	Timeliness of OBTS Data Reporting and File Update	12
	SECTION IX:	Completeness of OBTS Data Reporting	13
	SECTION X:	OBTS Data Quality Control and Audits	14
	SECTION XI:	OBTS Analysis	15
		OMP 4	2-2 00

OMB 43-S 80007 Expires Dec., 1980

SECTION I: Information System Overview OBTS and CCH Development Is your state currently maintaining, in the process of developing, or presently planning to implement a statewide Offender Based Transaction Statistics (OBTS) system? Yes X No If the answer is no, skip to page 2, question 5, and complete all questions through page 7, question 16, before returning this questionnaire. a. Indicate the current stage of CCH and OBTS development in your state. (Check Appropriate Stage): Detailed Design Detailed Development Planning/ System (Outputs, Inputs, (Scheduling, System System Preliminary Investigation Files, Processing, Programming, Imple-Opera-Testing) Study and Analysis Controls) mentation tional CCH OBTS b. In light of the presidential and congressional recommendation to eliminate LEAA's grant-in-aid program from the 1981 budget, what is the minimal type and level of assistance you would have to seek (wish to seek) from BJS in order to assure continued OBTS development? c. What support would you anticipate existing in your state for CBTS development should federal assistance be severely restricted at the conclusion of any on-going funding?_ 3. a. Is your state's OBTS system a combined OBTS/CCH system?

No, explain how OBTS is being developed:

b. How dependent is your state's progress with respect to OBTS development on continued progress with respect to CCH development and implementation? (Circle Appropriate Response)

VERY DEPENDENT SOMEWHAT DEPENDENT NOT DEPENDENT

This question pertains to those states where OBTS is in the operational stage or anticipates being operational at the conclusion of on-going grant support:

a. Is your state committed to providing the resources to operate the OBTS system (or CCH system if the same)?

Yes _____No ___Uncertain

OBTS extracted from CCH file

to state Other, explain:

Separate OBTS and CCH files created when data reported

	aı	nalyzin	state commi urces neede g and disse ed state ne	minating	this is	Enum - 1	put repo	tted) to	providin	7
	io			cas once (3013 IS	operation	n consist onal?	ent with		
		Yes	No	Uncerta	ain					
01			OMIS System							
5	. Where state	the fo	llowing sys is their cu	tems are o	or have ge of d	ir the p	ast been	funded	in your	; haan 1
	Plann	uing/ s minary	Detailed System Inves- tigation and Analysis	Cutouts	esign	System De ment (Sche Programmin	velop- duling, Sy g, Ir	ystem mple-	System Opera-	-age./
OBSC	rs _			300013/		Testing)	<u>m</u> e	entational	tional	
SJIS	· · · · · · · · ·					:				
PROMI	s:							<u>X</u>		
·								<u> </u>		
2 3		· · · · · · · · · · · · · · · · · · ·		-						
4		:								
5									-	
6.	Indica	te by a	n asterisk e anticipat	(*) in the	a la##	h a			-	
	above develo	that ar	e anticipat or CCH wher	ed to con-	tribute	as a by-	in those product	systems to OBTS	listed	
Ot			System Sta							
	or coul	id donci n vour s	y other inf lopment (an ribute to O state. For	BTC OF OF	- 4 4 1 6 6 4	ry mentio	ned abov	e) which	cational are .co-	
Sys	stem Name		graphic Are tem Serving		of opment	Pri	ncipal P	urpose of	Svstem	
· ·										
•										
•			•							
^t Pl	anning,	Design,	Developmen	t, Implem	entatio	n, Operat	ional			
8.	Indicate listed	e by an above t	asterisk (hat are ant nt (or CCH	*) in the	left h	and manes		systems oduct to		
SEC	TION II:	Offen	der Statist	ics - Deve	elopmen	t and Use	· · · · · · · · · · · · · · · · · · ·			
Agg	regate C:	riminal	Justice Pr	ocessing S	Statist	ics				
9.	state co	ourt in	prepare any m several a formation so provide a	ystem, sta n overall	rmation	n systems	(e.g.,	UCR arres		
	In the F Currentl In Proce Planned	Ly	YES — X							

οĒ ·	t efforts, if any, are made to reconcile differences in the "unit count" (e.g., charge, arrest, case, offender) when looking at the regate statistics of one agency compared to another?
nde	r Tracking Statistics from Manual Files
a.	Does your state use (plan to use) various agency manual files to construct ex post facto "OBTS" records for some select group or sample of offenders?
	In the Past X NO Currently
	In ProcessPlanned
	If yes, describe the most recent work (e.g., number of records, period of time, sampling procedure, geographic area covered) and list any report(s) produced: Sample on 602 Offender repo
	to the Police in the Capital City to determine t feseability of establishing an OBTS
	THE CITY OF THE CONTRACTOR OF
b.	What was the principal reason for the use of this method to construct an "OBTS" data base (e.g., to illustrate the OBTS concept, to justify expanded OBTS development, to answer some specific issue or question, to minimize cost): To verify if the method that we used on the sample was applic
	to the Universe.
rinā	of Offender Oriented Data Bases
a.	on the same offender maintained on various agency or subsystem dat bases in order to create a unique offender tracking record?
	In the Past X —
i	In Process Planned
	If yes, briefly describe the most recent effort and list any report(s) produced: Ouarterly Reports to the Governor
	of Puerto Rico on Crime Conditions in Puerto Rico
b.	What difficulties are encountered in trying to identify and link together the various components of an offender's processing across the system components (e.g., arrest, lower court, upper court)? How was this done? The sample was taken manually but
	we hope that the process can be improved as soon
	as the data is automated

-3-

Statistical Analysis Questions and Issues

12. Listed below are a series of questions. Indicate by a check in the left hand column if it is a question you feel your state would have an interest in addressing. If so, indicate how important an OBTS file interest in addressing the question in whole or in part. Also, indicate would be to addressing the question in whole or in part addressing other data bases in your state that would be needed to aid in addressing the question:

		Importance of OBTS in Addressing the Question I-Important S-Somewhat Important N-Not Important (Circle One)			Other Data Bases in Your State Important to Addressing the Question		
•		<u> </u>					
. (
Check	Ovestion: How many criminals are there in your state?	(I)	S	Ŋ			
	How many unique persons are arrested in your state in a year?	(I)	s	N			
	What percentage of total arrests are caused by						
	what percentage of the arrestees?	(I)	S	N			
	How many people are active at various stages in the criminal justice system?	("1")	S	Ŋ			
	How many people are processed through various components of the system?	·(ː)	S	И			
	How many people released from various points in the system return (e.g., are subsequently arrested again) and how far do they penetrate the system upon return (e.g., acquitted, convicted and sentenced to imprisonment)?	(I)	S	N			
	How does sentencing vary from jurisdiction to jurisdiction (controlling for defendant characteristics)?	(1)	s S	N			
	How many offenders should state corrections plan for in future years? State probation? Local jails?	(1)	s	Ŋ			
	How has the processing of offenders (women, youthful, serious) changed over time?	(1)	s	N			
	Where should the criminal justice system allocate new resources (e.g., jails, judgeships, prosecutors)?	(1)	S	И			
	What offenders are better risks for certain types of corrections programs (e.g., community corrections, work release, probation)?	(I)		, N			

			in Qu I S N	n Addi uestic -Impo: -Some -Not	ance of ressing on rtant what Importare e One)	the cortant	in Im Ad	her Data Your St portant dressing estion	ate to		
heck	Question		_								
-	now many rearrests occur while persons are active criminal justice system?	in the									
	what stage are they active when rearrested?		(1)	S	N		-	· · ·		
	What is the time between and trial? What is the of delay in processing or	impact	,								
	court disposition?		(1	:)	S	N ,	, -				
	What does it cost to pro a person through the cri justice system? For var offenses? For various d	minal ious			-						
	positional alternatives?		(:	1)	S	N	· -	- i		-	
. •	What comparisons can be between offender volumes through the system and t	i									
	corresponding costs of processing? Listed below are sor		•	ı)	S	N			· · · · · · · · · · · · · · · · · · ·		
	be helpful in address the extent to which these types of analywould have on the deformance.	your st yses. A evelopme	lso nt	inc of t	develo icate he cap	the imp	act t	Role Play	tate C ese ty OBTS wo	BTS pes	
Cla	ass of Analysii	State/Sa has done work in this area		curre doing	ntly work is area	plans do wor	to	S-Som N-Not	ewhat E Enhand le One)	ed	ced
Pro	stem "Offender" ocessing Description (e.g. system component, crume t eakdown, geographic areas)	ype_				· · · ·		E	S	(N
as as as as	tem Rates of Processing .g., conviction rates, act a percent of total intake d Flow Dynemics (e.g, how ny exit at different decis	ive						E	s	· (N
Sv.	ints) stem Resource, Workload, Cost description as it rel offender processing	Lates			- -			E	S	. (,	N
in Ba	apsed Time Between Events Processing and Effect on acklogs (e.g., court cases waiting disposition)	<u>X</u>		r				E	S	(N
Va ar Po Pr	ength of Offender Stay in arious Sentencing Alternati nd Effect on the Size of the opulation to be Treated (e robation Population, porisonment Population)	he Active					:		S	(N

Class	of Analysis	State/SAC has done work in this area	State/SAC currently doing work in this area	State/SAC plans to do work in this area	play i Buildi E-Enha S-Some N-Not	ınced	city nhanced
to the point return	s of "Offender" Return me System (as measured to of release, point of m and subsequent syst mation, elapsed time	l by			KEITET	e one)	
betwe offen	en release and return der characteristics of butes)	or _X			E	s	(w)
and Fo	s in System Processing orecasts/Projections ture Processing	X a			-	3	(N)
Analys Induce Proces	sis of Factors Which e Change in System ssing (external force lative, executive, ju	s:			E	S	(N)
malys	y and funding) sis of Questions of Extendent/Offender Proce	mu by		<u>X</u>	E	S:	(11)
14	. Are there any sp simulation model you feel would be of display and under Describe or list	e helpful i	n better man	ues or frame ecasting tec aging OBTS d	E works (e nniques) ata for	s which purpos	N h ses
		: Toreca	SCIIIg				- 1 1 1 1 1 1 1 1 1 1 1 1 1 1 1 1 1 1 1
15.	a. What degree and disseming frameworks for Circle one:			laced on iden ecific analyt ing OBTS and			
	INCREASED				1		
		(ABOUT THE	 -	DECREASED			
	b. If you feel a would you ra awareness of	emphasis sho	uld be incre			same, ing th	
	awareness of	emphasis sho te each of t analytic te	uld be increche following chniques in	essed or remaind methods for support of O	1mprov: BTS?	ing th	how ie

-6-

- 16. List up to three issues or concerns in your state where offender statistics generated from the various agency data bases have played an important role in formulating policy recommendations. (Issues or concerns would include, for example, prison overcrowding, reducing court delay, assessment of legislative impact of mandatory sentencing.)
 - 1- Research Proyect on Weapons
 - 2- Reports to the Governor
 - 3- Research Proyect on Bails

NOTE: If your state is not currently operating or developing a state
OBTS or does not have active plans to develop a state OBTS then
do not proceed and simply return the first two sections of the
questionnaire. Otherwise, proceed to answer the questions in
Sections III-XI to the extent possible.

SECTION III: Stage of Development of Offender Based Transaction Statistics (OBTS)

17. For each of the data segments of your state OBTS (e.g., police, courts, corrections) indicate the current stage of development:

No Plans OBTS to Implement Data Segment This Segment	System Planning/ Study	System Design (Outputs, Inputs, Files, Process- ing, Controls)	System Development (Scheduling, Programming, Testing)		System Operational (Date Commenced)
Police Segment: Identification/ Fingerprint					
Arrest(Charge/ Police Disposi- tion)			· · · · · · · · · · · · · · · · · · ·		<u> </u>
Prosecutor Segment (if applicable)		'	<u> </u>		
Lower Court Segment				· · · · · · · · · · · · · · · · · · ·	
Upper Court Segment		e annie	· · · · · · · · · · · · · · · · · · ·		
Corrections Segment: State Custody/Parole				· · · · · · · · · · · · · · · · · · ·	
Local Custody Probation					

SECTION IV: Manner of Reporting OBTS

18. For each of the major OBTS data element segments (i.e., police, prosecutor, courts, corrections) indicate the manner by which the data is reported or planned to be reported on the table which appears on the next page. Circle the "C" if it is currently reported that way; the "I" if it is in the process of being designed, developed, or implemented to report that way; and circle the "P" if it is planned to be reported that way. More than one manner of reporting can be circled per row where appropriate.

APPENDIX C

Committee of the commit

LISTING OF STATE GROUPINGS

APPENDIX C

LISTING OF STATE GROUPINGS*

1. States where OBTS is primarily extracted from a CCH (Computerized Criminal History) file and reporting to the CCH is mainly via form:

California Ohio
Georgia Oregon
Illinois Utah
Iowa Virginia
Michigan Wisconsin
Nebraska Wyoming
New Jersey

 States where OBTS is primarily extracted from the CCH and reporting to the CCH is via form or by direct terminal entry:

Arizona Massachusetts
Colorado New Mexico
Connecticut New York
Delaware Oklahoma
Hawaii

3. States where OBTS is collected mainly as a by-product of management information systems (e.g., state judicial management information system, state corrections management information system):

Arkansas Minnesota
District of Columbia Pennsylvania
Kansas Rhode Island
Maine South Carolina

Maryland

4A. States with no active plans to develop an OBTS system, but who do have a Statistical Analysis Center (SAC):

Alabama Montana
Alaska Nevada
Idaho New Hampshire
Mississippi Washington

4B. States with no active plans to develop an OBTS system and who do not have a SAC:

Florida North Carolina
Indiana North Dakota
Louisiana South Dakota
Missouri West Virginia

The classification of each state was made based on the survey results and in some instances the choice may not have been entirely clear-cut. A state may have indicated they currently collect OBTS data one way, but plan to switch to another method, or they may use a combination of methods. Additionally, the classification of states into Groupings 4A and 4B (with and without a SAC) was made based on known current status of the SAC within the state. Louisiana and Missouri both had SACs at one time but at the time of the survey it was not clear they were still in operation.

END