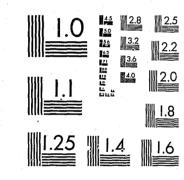
(44)

National Criminal Justice Reference Service



This microfiche was produced from documents received for inclusion in the NCJRS data base. Since NCJRS cannot exercise control over the physical condition of the documents submitted, the individual frame quality will vary. The resolution chart on this frame may be used to evaluate the document quality.




MICROCOPY RESOLUTION TEST CHART NATIONAL BUREAU OF STANDARDS-1963-A

Microfilming procedures used to create this fiche comply with the standards set forth in 41CFR 101-11.504.

Points of view or opinions stated in this document are those of the author(s) and do not represent the official position or policies of the U. S. Department of Justice.

National Institute of Justice United States Department of Justice Washington, D. C. 20531

5-27-82



### **U.S.** Department of Justice National Institute of Justice

This document has been reproduced exactly as received from the person or organization originating it. Points of view or opinions stated in this document are those of the authors and do not necessarily represent the official position or policies of the National Institute of Justice.

Permission to reproduce this eopyrighted material has been granted by

PI	ublic	Domai	<u>n</u>	
LEAA,	U.S.	Dept.	of	Justice

to the National Criminal Justice Reference Service (NCJRS).

Further reproduction outside of the NCJRS system requires permission of the copyright owner.

Neighborhood Team Policing in Xoulder, Colorado: A Case Study

by

Thomas W. White Robert A. Gillice

December 1977

Prepared under Grant Number 76-NI-99-0030 National Evaluation of the Full Service Neighborhood Team Policing Program, from the National Institute of Law Enforcement and Criminal Justice, Law Enforcement Assistance Administration, U.S. Department of Justice.

Points of view or opinions stated in this document are those of the author(s) and do not necessarily represent the official position or policies of the U.S. Department of Justice or of The Urban Institute.

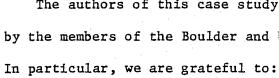
THE URBAN INSTITUTE 2100 M Street, N.W., Washington, D. C. 20037

Contract Report 5054-11

JUL 29 1981

NCJRS

ACOULTETIONE



• Chief David Voorhis who assumed command in Boulder in May 1976;

• Chief John Towle of the University of Colorado;

· Captain William Woodward of the University Police Department; and,

• Captain Clint Fullen who was the project administrator from the Boulder Department.

The Citizen Survey was conducted and analyzed by Alfred Tuchfarber and his staff at the Behavioral Sciences Laboratory, University of Cincinnati. They also provided analytical support for the patrol officer survey. In May 1977, Thomas White made a final visit to Boulder to review a draft

of their case study with representatives of the Boulder and the University of Colorado Police Departments. Their assistance in the review and verifica-

tion is greatly appreciated.

Preceding page blank

### ACKNOWLEDGEMENTS

The authors of this case study wish to acknowledge the contribution made by the members of the Boulder and University of Colorado Police Departments.

> • Chief John Barber who commanded the Boulder Department during the first year of team policing;

• Lieutenants Larry Williams and Gary Burreson who were the team commanders in Boulder;

> Thomas W. White The Urban Institute

Robert A. Gillice The Boulder Police Department

### iii

crime better.

team policing.

Eight separate reports document the evaluation. Six are case studies of each site that describe background and setting, planning and implementation of team policing activities, and program results. The seventh report describes how OTT designed and ran the team policing program, and the last report summarizes evaluation findings for all sites.

Preceding page blank

A

### PREFACE

In 1975, the Office of Technology Transfer (OTT), part of the National Institute of Law Enforcement and Criminal Justice in the United States Law Enforcement Assistance Administration (LEAA), awarded grants to six demonstration sites to demonstrate the concept of "full service neighborhood team policing." Generally speaking, this concept involves decentralizing police work to the community level, where groups of 20 to 40 officers become familiar with area residents and handle cases from start to finish. The assumption is that the law enforcement officials can then prevent and control

The sites LEAA chose for this demonstration were Boulder, Colorado; Elizabeth, New Jersey; Hartford, Connecticut; Multnomah County, Oregon; Santa Ana, California; and Winston-Salem, North Carolina.

In 1975, The Urban Institute received a grant to evaluate this project. Between the last quarter of 1976 and the third quarter of 1977, the Institute visited the sites several times and evaluated their implementation of

The eight Urban Institute reports are:

211

• White, Thomas W. and Gillice, Robert A. Neighborhood Team Policing in Boulder, Colorado: A Case Study, Contract Report 5054-11, December 1977.

• Regan, Katryna J. Neighborhood Team Policing in Elizabeth, New Jersey: A Case Study, Contract Report 5054-12, December 1977.

• Bell, James and Horst, Pamela. Neighborhood Team Policing in Multnomah County, Oregon: A Case Study, Contract Report 5054-13, December 1977.

• Regan, Katryna J. Neighborhood Team Policing in Hartford, Connecticut: A Case Study, Contract Report 5054-14, December 1977.

• Bell, James and Horst, Pamela. Neighborhood Team Policing in Santa Ana, California: A Case Study, Contract Report 5054-15, December 1977.

• White, Thomas W. Neighborhood Team Policing in Winston-Salem, North Carolina: A Case Study, Contract Report 5054-16, December 1977.

• White, Thomas W.; Horst, Pamela; Regan, Katryna J.; Bell, James; and Waller, John D. Evaluation of LEAA's Full Service Neighborhood Team Policing Demonstration: A Summary Report, Contract Report 5054-17, December 1977.

• Horst, Pamela. LEAA's Fielding of the Full Service Neighborhood Team Policing Demonstration, Contract Report 5054-09, December 1977.

### ACKNOWLEDGEMENTS PREFACE

II. THE BOULDER A. The Bou B. Three T C. The Oss D. Personn E. Grant Br F. Task For G. Plannin H. Organiza 1. Sum 2. Chr a. Ъ. с. d. e. f. g. h. I. Team Pol J. Data Ava

III. IMPLEMENTATI

 $\mathbf{T}$ 

vi

### Vii

### CONTENTS

		Page
NOWLE: FACE	DGEMENTS	iii
I. :	INTRODUCTION	V
		. 1
I. ]	THE BOULDER SETTING AND BACKGROUND	
A	. The Boulder Setting	. 5
E	B. Three Team Areas	5
Ċ	. The Ossorio Report	6
D	· Personnel	6
	Grant Budget	9
F	• Task Force Experience	9
	• Planning Period Eliminated	11
н	• Organizational Changes	12
	1. Summary	13
	2. Chronology of Organization of	13
	2. Chronology of Organization Changes	15
	and the ream rulicing period	15
		15
	<ul> <li>c. Changes in the Fall of 1975</li> <li>d. Final Changes in 1975</li> </ul>	19
	e. Organization During Final m	21
		23
	f. Chief Voorhis' First Changes g. Post-Grant Changes	26
	h. Disquester of the	27
I.	h. Discussion of the Impact of Organizational Changes Team Policing Elements	30
J.		31
	Jaca Availability	32
. IM	PLEMENTATION OF TEAM DOLLATING	
SO	PLEMENTATION OF TEAM POLICING ELEMENTS IN NORTH AND	
Α.	Summary of Elements	35
Β.	Arapahan Awarus Bar I	35
Ċ.		38
D.	Leams of ADOUL JU Utticers Fach Formed (11)	41
Ĕ.		43
F.	Control Delivery in Team Areas (Flomont 42)	44
G.	Solars for training Hours Met (Flowert #4)	48
H.	Delective Bureau Eventually December 11 to the	40 53
ï.		53
⊥•	The sector officers prop followin Investigation	54
	(Element #7)	56
		10

		Page			Star for the second	TABLES:	
	J. Linkages and Referrals to Social Service					1	Summary of Os
	Agencies (Elements #8 and #9)	57	•			-	Department Re
	K. Emphasis on Service Activities and Community						Boulder Polic
	Contacts (Elements #10 and #13)	59				- 3	Team Policing
	L. Street Stops and Foot Patrol (Elements #11 and #12)	62	•			J	and Campus Te
	M. Deployment According to Demand (Element #15)	64				4	Summary of Da
	N. Changes in Management Style (Elements #16, #17, #18,					5	Summary of Bo
	<i>#</i> 19)	68				5	Implementatio
	0. Compatibility of Incentives (Element #19)	72				6	Number of Tea
	P. Information Flow (Element #20)	74				7	Number of Cal
							in November 1
						8	Number of Cal
IV.	IMPLEMENTATION OF TEAM POLICING IN THE CAMPUS TEAM	77				· · ·	Department
	A. Background	77				Q	Waiting Time
	B. The Labor Dispute Limits Analysis	80				10	Reported Stud
	C. Implementation of Elements	82				10	in Boulder
	D. Impact on Crime and Arrests	84				11	Initial Train
					€ Zoone State Sta		Team Concepts
			1			12	On-Going Trai
. V.	BOULDER OUTCOME CHANGES	87				13	-
	A. Police/Community Relations (Outcome Change #1)	89					Department
	B. Job Satisfaction (Outcome Change #2)	95				14	Community Mee
	C. Arrests Increase (Outcome Change #5)	98				15	•
	D. Flow of Crime-Related Information (Outcome Change #4)	99					Participation
	E. Improvements in Police Service and Crime					16	Average Numbe
	Prevention (Outcome Changes #6 and #7)	101					Team, March 1
	F. Part I Crime Drops (Outcome Change #9)	106				17	
	G. Comments From Boulder on Lessons Learned	111				18	•
							Were Out of S
						19	Percent of Pa
				:			Answering Cal
APPENDI	CES						trative Tasks
						20	
Α.	Performance Rating Forms Used by Boulder Police Department						(Data from Ma
						21	Summary of Of
Β.	Suggested Change #1 (Team Policing) From Ossorio Report						of Colorado P
			-		and the second se	22	
				1			Number of fer

. 4

1

viii

sorio Report Suggestions and Police esponse 8 ce Department Personnel 9 Grant Funds in Boulder (North, South 11 ams) ata Sources--Boulder Police Department 33 ulder Police Department Experience with on of Team Policing Elements 36 am Personnel (July 1975) 41 Lls Handled by Boulder Regional Authority 1976 46 lls Per Day Handled by Boulder City Police 46 for Stacked Calls 47 lent Training Hours During Grant Period 49 ing--Organizational Development and 50 51 ning cohol Referrals Made by Boulder Police 59 tings by North and South Teams 61 sk Force Operation Identification Program 61 er of Officers and Events by Shift--South 1976 64 outh Team Officer Activity in March 1976 65 Lock Time When All Units in a Team ervice (11/4/75-11/10/75) 67 trol Officer's Working Hours Spent lls for Service or Performing Adminis-(Boulder North and South Teams) 67 ficer in a Team Area on Duty by Shift iy 1976) 68 fenses and Persons Charged--University Police Department, 1974-1976 84 sons Arrested or Summoned (All Offenses) 84 23 University of Colorado Police Department: Number 85 of Serious Crimes, 1974-1976 24 University of Colorado Police Department: Number of Persons Charged (Arrested or Summoned), 1974-1976 86

Page

ix

<u>TABI</u>	LES:		Page
	25	Summary of Boulder Police Department Experience With	
		Outcome Changes	88
	26	Citizen Ratings of Police Department's Activities in	
		Community Relations: Selected Indicators from 1974	
		Survey	90
1	27	Citizen Ratings of How Different Populaton Groups are	
		Treated by the Police	91
	28	Citizen Opinion on Suggested Changes in the Police Department	92
	29	Officer Job Satisfaction	96
	30	City of BoulderArrest for Part I Crimes	99
	31	Comparison of Citizen Attitude1974 Versus 1976	103
	32	Comparison of Police Response Time1974 Versus 1976	104
	33	Drop in Part I Crimes, 1973-1976	108
	·		
FIG	JRES		
	1	Distribution of Cities According to Per Capita	
		Expenditures on Law Enforcement, 1974-1975	10
	2	Growth in Number of Boulder Police Personnel as	
		Compared to Growth in Other Cities, 1974-1975	10
	3	Comparison of Boulder Organization Charts Before	
	-	and After Team Policing Was Implemented	14
	4	Organization Chart #1, Pre-Team Policing	16
	5	Organization Chart #2, July 1975 to September 1975	17
	6	Organization Chart #3, October 1975 to November 1975	20
	7	Organization Chart #4, December 1975	22
	8	Organization Chart #5, January 1976 to September 1976	24
	9	Organization Chart #6, February 1976	25
	10	Organization Chart #7, April 1977	28
	11	Boulder Street Map With Team Boundaries	40
	12	Organization Chart as of $3/5/76$ for the University	
		of Colorado Police Department	78
	13	Organization Chart of University of Colorado Police	
		Department as of April 1976	79
	14	Boulder, Colorado Compared to Other Cities: Percent	
		Change in Part I Crimes for 1975-1976 in 100 Cities,	
		Population 100,000 to 250,000	107
	15	1974-1975 Change in Part I Crimes: Boulder Compared	
		to Other Cities	109

х

Of the six sites participating in the LEAA-sponsored national demonstration of the Full Service Neighborhood Team Policing concept, Boulder has the smallest population, took the shortest planning period and proposed one of the most extensive lists of changes for a team policing program. Near the end of the demonstration in January 1977, Boulder announced that the team policing prescription was "either too strong or the wrong one"<sup>2</sup> for the department, but later continued with a modified form of team policing. In fact, the central team policing concepts had been largely abandoned some six months earlier. It is important to note, however, that the consensus of the department seems to be that the concepts themselves are sound. They just were not properly implemented in Boulder. Chief Barber, who operationalized team policing, resigned in May 1976. David Voorhis, a five-year member of the Boulder County Sheriff's Department, was appointed chief of police. The major part of Boulder's part to implement team policing originated with either the city-sponsored report by Peter G. Ossorio which was submitted in February 1975 or the so-called "Hill Task Force" which started in March 1973 and worked in Boulder's "Hill" neighborhood. 1. The grant officially ended March 31, 1977.

 Ine grant officially ended March 31, 1977.
 Moore, Sergeant Gordon C. "Neighborhood Team Policing, A Viewpoint-The Boulder Experience," January 1977.

т. Т

.

# I. INTRODUCTION

In the review of the material upon which LEAA designed the FSNTP program, The Urban Institute identified 20 elements which form the FSNTP model.<sup>3</sup> Plans were originally made to implement 19 of the 20 elements.

2

Chief Barber ordered the patrol division to start operating in a team policing mode in July 1975. The city was divided into a North Team area and a South Team area. The University of Colorado Police Department continued to have jurisdiction over the university campus which is in the center of Boulder.

The element that called for the detectives to be assigned to teams was the only one not implemented. All other elements were either implemented some time during the demonstration period or an attempt was made to implement. By January 1977, the major elements of team policing were still under study by Chief Barber's replacement, Chief David Voorhis, who assumed command in May 1976.

Chief Voorhis returned the patrol division to the previously used watch system and abolished the team policing neighborhood boundary line.

The main outcome objectives listed in Boulder's grant application were:

- to improve community relations
- to increase officer job satisfaction
- to increase Part I arrests
- to decrease Part I Crime 0
- to decrease citizen fear

Part I Crime decreased by 12 percent (1976 as compared to 1975) and arrests for Part I Crime increased. The changes cannot be attributed to team policing.

3. See Chapter III.

T

Boulder police found that the demand for community programs such as crime prevention talks and Operation Identification (ID) was high, but the department did not have enough manpower to meet the operational goals that specified the magnitude of the community relations work.

Police officer job satisfaction probably suffered a net decline. The basic concepts of team policing were accepted by the majority of officers; however, the mode of implementation was generally unpopular. Consequently, job satisfaction did not rise as predicted by team policing theory.

Boulder, a city of 63,000, is located on the eastern edge of the Rocky Mountains about a thirty-minute drive northwest of Denver. The median income is \$15,000 per year. This reflects the presence of the major employers in the area: a large IBM manufacturing facility north of the city; a Rockwell International atomic plant south of the city; and numerous government research facilities within the city including the National Center for Atmospheric Research, units of the National Bureau of Standards, and the University of Colorado. The population is 92.3 percent white with the non-white groups being 4.8 percent chicano, 0.9 percent black and 1.4 percent other. Education level in the adult population is high: 93 percent have completed high school, 36 percent have completed college and 16 percent have two graduate degrees.<sup>2</sup> In 1975, there were 79 UCR Part I crimes per 1,000 population<sup>3</sup> in Boulder which is higher than the national average of 64<sup>4</sup> for cities in the population range of 50,000 to 100,000. Part I Crime dropped 12 percent in 1976 as compared to a 30 percent increase in 1975 and an 11 percent decrease in 1974.

the city.

T

# II. THE BOULDER SETTING AND BACKGROUND

## A. THE BOULDER SETTING

1. Boulder Department of Human Resources. 2. Urban Institute telephone survey. 3. Assumes 4,992 Part I crimes in 1975 and a population of 63,000 for

4. Crime in the United States, 1975, Uniform Crime Reports. Issued by Clarence M. Kelley, Director, FBI, and released August 26, 1976, p. 160.

# B. THREE TEAM AREAS

6

In 1975 Boulder's population was 63,000 contained within a land area of 12.9 square miles. The city surrounds the University of Colorado, a onesquare-mile land area with a maximum campus-based population of 27,000. Because one of the criteria stated by LEAA for selecting demonstration sites was a municipal police department serving a population between 100,000 and 500,000, the City of Boulder Police Department (BPD) and the University of Colorado Police Department (CUPD) prepared a joint grant application that specified a team policing program serving a combined population slightly less than 100,000. Three police teams were formed: North, South and Campus. The "North" and "South" teams were staffed by BPD personnel and serviced the northern and southern halves of the city. The "Campus" team was staffed by CUPD personnel and serviced by the University. The experiences of the Campus team are discussed in Chapter IV.

# C. THE OSSORIO REPORT

In 1974, the composition of the Boulder City Council, formerly characterized as having a "conservative" majority, changed to a "liberal" majority. The police department was one city operation that received close scrutiny by the new officials. In October 1974, they commissioned Peter G. Ossorio of the Linguistic Research Institute in Longmont, Colorado, to "provide information which would be of some value to the city and to the police department and its operation."<sup>5</sup> Chief Donald Vendel, described by current 5. Ossorio, Peter G.; Bush, Earlene; and Lasater, Lane. "Values and Implementations for the Boulder Police Department," Final Report submitted February 17, 1975, p. 1.

-

T

years with the department. The Ossorio report was submitted to the city in February 1975. At that time, Vendel's replacement had not yet been selected. The report presented the findings from surveys of local citizens and police officers. A list of 51 suggested changes for the Boulder Police Department were offered. The first suggested change was that "at the direction of the chief, the entire departmental structure would be converted to conform to the team policing concept."<sup>b</sup> The Ossorio report suggestions are summarized in Table 1 along with a brief description of the police department response. Some members of the department felt that John Barber, former Chief of Police, University of California at Santa Cruz, was appointed to replace Vendel only after Barber agreed to implement team policing. The text of the Ossorio report's section on team policing is contained in an Appendix in Part IX. Chief Barber learned of the federal demonstration program for team policing shortly before the deadline for submitting a grant application. Until the first site visit to Boulder in March 1975 by LEAA Washington officials, the city did not know it was being considered as a demonstration site. Five members of the department worked quickly for two weeks and submitted a 151-page grant application on April 15, 1975.

6. Ossorio, et al., op. cit., p. 37. The full text of the suggestion to implement team policing is contained in Appendix B. 7. Barber was hired in March 1975, one month after the Ossorio report was released.

Boulder officers as extremely conservative, retired in November after 25

TABLE 1: SUMMARY OF OSSORIO REPORT SUGGESTIONS AND POLICE DEPARTM	SPARTMENT P	RESPONSE
---	-------------	----------

8

			دور المسردي محمد المتحد التاخيص التاخيص الأناخي الكانا عمالات في مرخص وياخيد بيري بيري من م
1	Summary of		Police Department Responses
	Ossorio Report Suggestions	Accepted	Comments
1	OBBOTIO Report Suggestions	Yes/No	Commence
1	Establish Team Policing	Yes	Implemented July 1, 1975
	Experiment in Part of City with Team Policing	No	Team policing citywide
3	Police to Transport Walking Injured to		
1.	Hospital	No	Insurance and training costs high
	Police to Enter Public Service Tasks in Log	Yes	Implemented July 1, 1975
	Create Citizens Policy Advisory Board Citizen Complaints Handled by Citizens Board	No	Decision left to City Council
	Citizen Complaints on Officers Handled by		
1	Citizens Board	Nō	н н н
8	Apply for LEAA Funds and Start Community		•
1.	Relations Program		Funds from team policing grant
	Increase Staff for Training		Increased from one to three officers
	Increase Property Personnel	Yes	One officer
	Increase Secretarial Staff		Funds from team policing grant
	Increase Number of Patrol Officers Increase Number of Detectives	No No	Not needed under team policing <sup>c</sup>
1	Additional Records Secretary	-	Funds from team policing grantd
•	Van for Crime Scene Investigation	Yes	Converted from jail vane
	Acquire Crime Scene Investigator		One officer assigned duty
	Training Officer to Handle Personnel		Officer assigned duties
	Hire Police Attorney		Promisede
	Get Tape Recorders for Officers		Purchased March 1975 for detectives.
115	Incentives for Education	Yes	Salary increases for college
14	Program for Recruiting at Colleges		degree Chief will handle recruiting
	Program for Recruiting at Colleges City Answers Own Phone Calls		New switchboard
	Construct Firing Range		Will share range with sheriff
	Establish Hiring Standards	No	
	Computerize Records	Yes	Consolidated with sheriff's
			office
	Establish Traffic Division		Got grant funds for program
	Elicinate Dog Control Unit		Transferred to Humane Society
	Require Polygraph Test for New Hires		Effective May 1, 1975
	Use "911" for Emergency Calls Stricter Enforcement of Bicycle Laws		Cost Too High
	Eliminate Hill Task Force (Officers)		Assigned to team policing Disbanded
	Allow Officers to Drop "Dead End"		Minor incidents require only
1	Complaints		simple report
28	Create Position of Desk Officer	No	Due to costs, civilian will con-
1			tinue this duty8
	Yearly peer review process		Under team policing <sup>e</sup>
	Hire Civilian Administrator	No	Deputy chief will fill role
31	Change Way of Recruiting Captains and	N-	Mar 4 - 6
1 32	Deputy Chiefs Develop Written Evaluation Form for Officers	No Yes	Chief will hire To be developed
	Create Warrant Detail	No	Team policing officer's duty
( ) · · · ·	Create Fugitive Detail	-	Already handled by detectives
	Separate Complaint and Arrest Forms	Yes	Simplified form under study
	Expand Training	Yes	Funded by team policing grant
37	Make Detective Position Higher, More	Yes	Under discussion <sup>e</sup>
1 1	Revarding		
38	Put a Lieutenant in Charge of Records		Has been assigned
139	Develop a Policy Manual for Department Create Research and Development Unit		Committee working Already part of training unit
	Reduce Use of Reserve Officers		Will operate only with regular
1			officers
42	Give Press Greater Access to Records		Press passes issued
43	Limit Investigative Work		
44	ο	Yes	Team policing will follow new
45	Automobile Accidents		procedure
46	Alter Management of Detective Bureau,		Detailed recommendation
1.7	Do Not Rotate Back to Patrol Alter Management of Patrol Division		followed
	Establish Procedures for Hiring and Firing		Team policing Wrote new policy manual
	Representative of DA's Office Assigned		Police will handle task
1	to Police		
1 -	Participate in Regional Training Academy	Yes	
	Create Court Notification Process	Yes	New legal officer <sup>e</sup>
			· · · · · · · · · · · · · · · · · · ·
51	·		Inc. Desamples the Class Values of
51 a.	Extracted from memorandum dated May 23, 1975,	from Pol	ice Department to city manager.
51 a. b.	Decreased to one sergeant after three conths.	from Pol	ice Department to city manager.
51 a. b. c.	Decreased to one sergeant after three months. Decision of chief.		
51 a. b. c.	Decreased to one sergeant after three months. Decision of chief. Planned, but not implemented. Grant funds cov		
51 a. b. c. d.	Decreased to one sergeant after three months. Decision of chief. Planned, but not implemented. Grant funds cov not record clerks.		
51 a. b. c. d.	Decreased to one sergeant after three months. Decision of chief. Planned, but not implemented. Grant funds cov		

The Boulder Police Department employed a total of 131 personnel (99 sworn plus 32 non-sworn) in 1976. In January 1976, the Boulder Police moved from a temporary facility to the Criminal Justice Center which contains city police, county sheriff, courtrooms and jail. About 83 percent of \$2,175,984, the police budget for FY 1975-1976, was allocated for personnel costs. Per capita expenditures in Boulder for law enforcement were \$34.50 per year based on the Fiscal Year 1975-1976 budget which is just about in the middle of the distribution of cities arranged by per capita expenditures shown in Figure 1. Exact yearly budget figures were not readily available; however, the slow growth in personnel between 1974 and 1976 as shown in Table 2 reflects the relative stability of the budget in recent years. Compared to other departments in 1974 and 1975, the growth of the department in Boulder was slightly above average as indicated in Figure 2.

The \$179,000 federal grant to Boulder and the University Police Department for their team policing programs covered an 18-month period. Assuming the Boulder department got two-thirds of the funds, the grant represented less

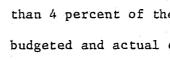
T

## D. PERSONNEL

TABLE 2: BOULDER POLICE DEPARTMENT PERSONNEL

Year	Total Boulder Police Department Personnel
1974	113
1975	120
1976	131

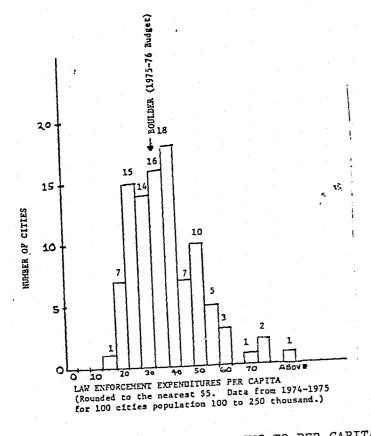
# E. GRANT BUDGET

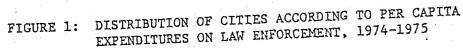


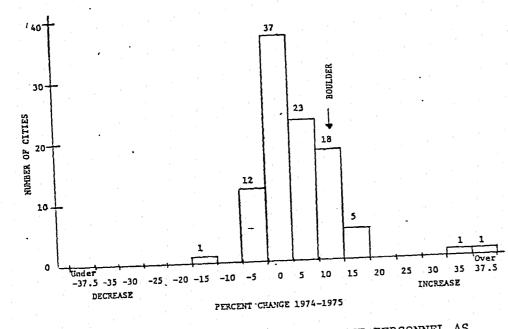
ITEM         BUDGETED         as of April 15, 1977           Personnel*         59,219         62,408.11           Operating**         75,012         76,746.47           Travel         15,242         12,450.39           Equipment+         6,140         3,922.87           Professional Services++         23,387         21,645.31	April 15, 1977 59,219 62,408.11 75,012 76,746.47 15,242 12,450.39 6,140 3,922.87		······	EXPENDED	•
Personnel*59,21962,408.11Operating**75,01276,746.47Travel15,24212,450.39Equipment+6,1403,922.87	59,219       62,408.11         75,012       76,746.47         15,242       12,450.39         6,140       3,922.87         23,387       21,645.31         179,000       177,173.15	ITEM	BUDGETED	as of	
Operating**75,01276,746.47Travel15,24212,450.39Equipment+6,1403,922.87	75,012       76,746.47         15,242       12,450.39         6,140       3,922.87         23,387       21,645.31         179,000       177,173.15		· · · · · · · · · · · · · · · · · · ·	April 15, 1977	
Operating**75,01276,746.47Travel15,24212,450.39Equipment+6,1403,922.87	75,012       76,746.47         15,242       12,450.39         6,140       3,922.87         23,387       21,645.31         179,000       177,173.15	Personnel*	59,219	62,408.11	
Travel15,24212,450.39Equipment+6,1403,922.87	15,242       12,450.39         6,140       3,922.87         23,387       21,645.31         179,000       177,173.15	Operating**		-	
Equipment+ 6,140 3,922.87	6,140     3,922.87       rvices++     23,387     21,645.31       179,000     177,173.15		-		
	179,000 177,173.15	Equipment+	· · ·		
			23,387	21,645.31	
TOTAL 179,000 177,173.15		TOTAL	179,000	177,173.15	
** Largely for overtime for officers attending training. Some for					
<pre>** Largely for overtime for officers attending training. Some for rental of storefront office.</pre>		+ Primarily for office equipm	ent.		
	refront office.				

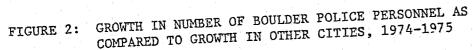
The team policing grant application authors referred extensively to a special task force that Chief Vendel formed in March 1973 to combat a serious crime problem in Boulder's so-called "Hill" area.<sup>8</sup> The Hill is a small area adjacent to one side of the university campus. It contains small stores and private housing occupied predominantly by university students. In the summertime, the Hill area filled with 10,000 to 15,000 transients, many of whom stayed on through the year. Radical individuals advocating the violent overthrow of the government also frequented the Hill. There was a heavy traffic in drugs on the streets in addition to bombing incidents.

8. As evidence of the success of the task force, a 35 percent reduction in street crime was reported for the first year of the task force's operation. Street crime was measured by reported cases of assault, robbery and burglary.









Source: City Government Finances in 1975, U.S. Department of Commerce, Bureau of the Census, No. 4.

T

10

than 4 percent of the department's expenses during the grant period. The budgeted and actual expenditures of grant funds is shown in Table 3.

### TABLE 3: TEAM POLICING GRANT FUNDS IN BOULDER (NORTH, SOUTH AND CAMPUS TEAMS)

### F. TASK FORCE EXPERIENCE

The task force differed from the grant period teams in many aspects such as personnel turnover, services provided, and dress. The task force had nine positions which were filled with specially selected officers; however, only after considerable turnover did a smoothly working team develop. Team policing teams had 25 to 30 positions and, since all patrol officers were assigned to one team or another, there were limited options for special selection of team members. During the demonstration period, there was no turnover on the teams except when vacancies were filled with new hires. Task force officers were not permitted to answer any routine calls so that they could concentrate on regular community meetings, burglary prevention, and foot patrol in one neighborhood. The two team policing units answered all the routine calls and were also expected to conduct community meetings, crime prevention programs and patrol on foot. The task force officers wore standard uniforms with the exception of a pocket patch identifying them as task force personnel. Team policing officers wore standard uniforms. The task force used saturation patrol against specified crimes while the regular officers would patrol the area. Saturation areas could be changed from day to day.

3

4

T

### G. PLANNING PERIOD ELIMINATED

The Ossorio report suggested that the city be divided into four areas for team policing and that one area--preferably the downtown business section--be used as an experimental neighborhood for team policing, while the remainder of the city would operate in the traditional mode. The grant application specified that the city would be divided into a northern half and a southern half with one team assigned to each after a six-month period for planning and training between July 1975 and December 1975. Contrary to the plans presented both in the Ossorio report and the grant application, Chief Barber announced that team policing would be implemented July 1, 1975; hence the planning period was completely eliminated. In preparation during June 1975, 42 designated team members each attended one of two team policing orientation sessions (June 9 or 12) lasting 1-1/2 to 2 hours. The objectives, pitfalls and benefits of team policing were discussed and a videotaped presentation by Chief Barber was run. In June, trainers from the Public Safety Research Institute, St. Petersburg, Florida, gave a 3-day orientation to ten team members. On June 25-27, organizational development sessions were held for midmanagement. The dispatchers were briefed on methods for stacking calls for service on a priority basis and the need for confining team assignments to team areas.

### 1. SUMMARY

Prior to July 1975, the Boulder police were organized along a traditional design. Under a patrol captain, there were three shifts, each with one lieutenant, one sergeant and the patrol officers. Under team policing numerous organizational changes were made. In general, a patrol captain commanded two teams and a traffic unit, each of which was headed by a lieutenant. The teams were divided into three shifts. A pre- and a typical postteam policing organization chart are contained in Figure 3, which reflects the following changes:

12

### H. ORGANIZATIONAL CHANGES

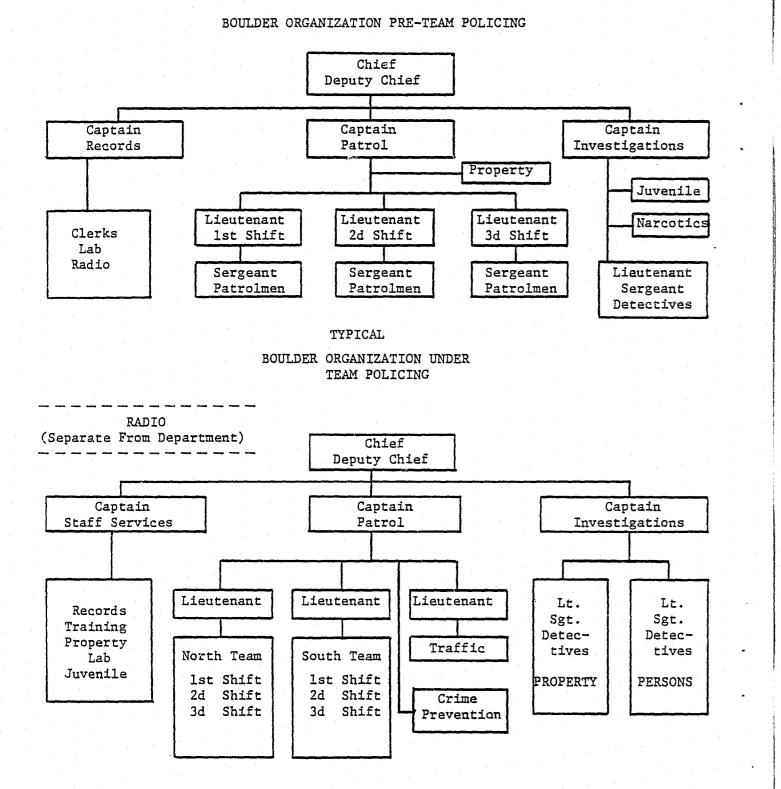

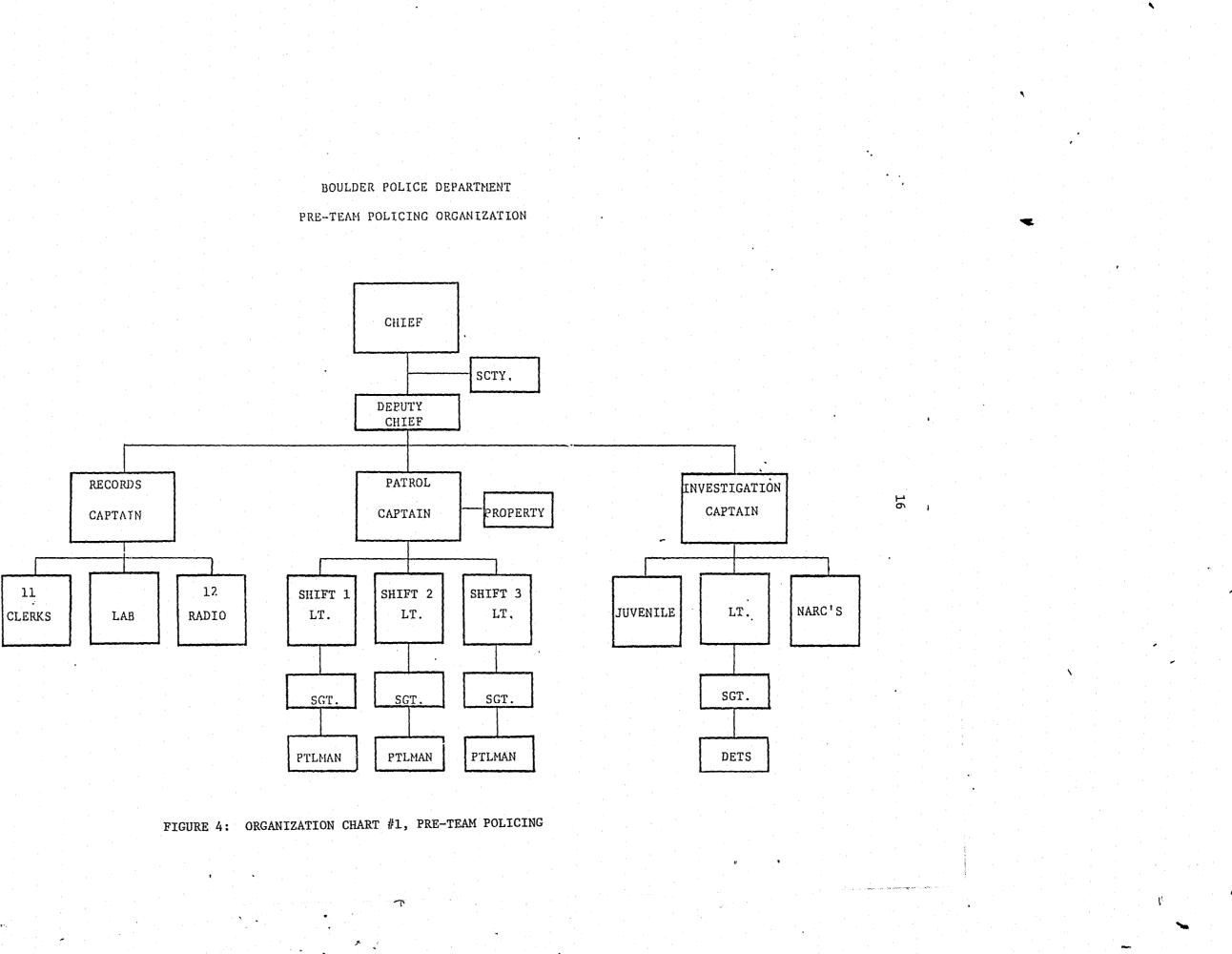


FIGURE 3: COMPARISON OF BOULDER ORGANIZATION CHARTS BEFORE AND AFTER TEAM POLICING WAS IMPLEMENTED





- The patrol officers were moved from a citywide, three-shift organization into two teams, each with three shifts. Each team covered its half of the city.
- A separate traffic unit and a crime prevention unit were added to the patrol division.
- The radio dispatch unit was taken out of the Boulder Police Department, and is now part of a combined city-county dispatch center.
- The juvenile unit moved from "investigations" to "staff services."

In addition, the detective bureau increased from 14 personnel (pre-team policing) to 21 (with team policing).

### 2. CHRONOLOGY OF ORGANIZATIONAL CHANGES

The organization charts illustrate the numerous changes in the management during the grant. The frequency of these organization changes hindered implementation of neighborhood team policing.

a. THE PRE-TEAM POLICING PERIOD

The pre-team policing organization chart is shown in Figure 4 as Organization Chart #1. Prior to team policing, the department organized in the traditional separation of patrol and investigative functions. The patrol division was divided along a traditional time sequence of three shifts, each shift managed by a lieutenant or shift commander.

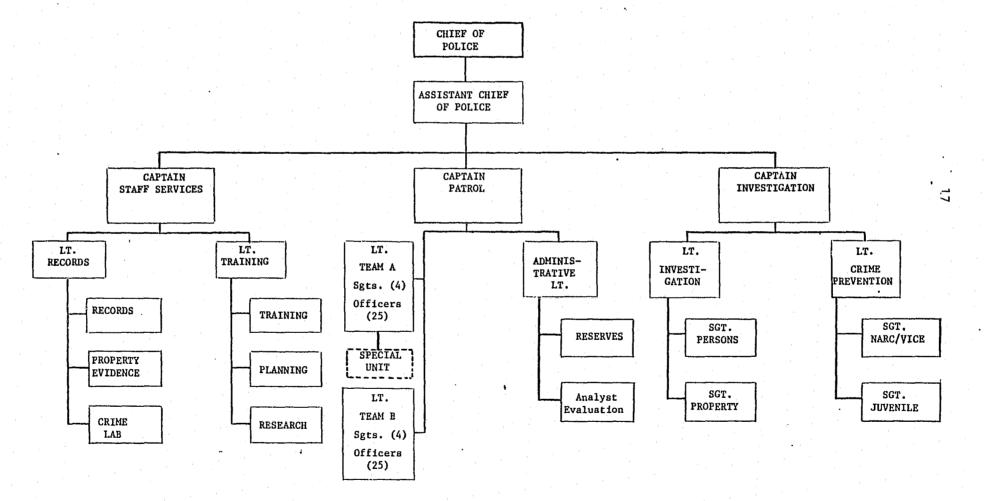
At this time, the department had divided the city into 13 geographical districts, but officers were not permanently assigned to districts.

b. THE FIRST ORGANIZATIONAL CHANGES

The first team policing organization, in effect July 1975 through September 1975, is shown in Figure 5. The city was divided into three

na ang pangkana ng mgang na ang mga mga mangjana na ng manana ng manana na mgang ng mga ng mga





-

FIGURE 5: ORGANIZATION CHART #2, JULY 1975 TO SEPTEMBER 1975

T

2:1

geographical areas: Team A, Team B and Team C. [Team C was the University of Colorado Police Department which is not shown in the organizational charts.]

Team leaders of Teams A and B answered directly to the Captain of Patrol, who was also the Project Director for team policing. Team leaders had 24hour responsibility for their geographical areas.

At this time, all investigative functions were under the authority of the Captain of Investigations. The Administrative Lieutenant's position was not filled. Had it been filled, it may have alleviated a number of coordinative problems between the two teams.

The special unit which was "ghosted" from Team A was in reality the Narcotics/Vice Unit delineated in investigations under the authority of the Crime Prevention Lieutenant. The unit was intended to offer special resources and manpower to the teams for either operational or training needs.

Note that this general organizational development was instituted in July 1975 at the time when, according to the grant guidelines, the department was to have maintained a traditional structure in order to accomplish the planning and training necessary to implement team policing on the target date of January 1, 1976.

Even though the investigative aspects remained separate from the teams, the allocation and deployment of manpower along team policing lines at this time required that the Project Director (captain of patrol) and the Team Leaders (lieutenants) not only deal with the operational problems of such an organizational construct, but also attempt to provide training and planning at the same time.

Planning, training and research located under the Lieutenant of Training had no personnel.

CHANGES IN THE FALL OF 1975 c. from October 1975 through November 1975. specialized unit.

One captain supervised the lieutenant of the North Team (formerly Team A) and the Special Traffic Enforcement Program (STEP). STEP was a unit born out of a grant which mandated a specialized unit whose function was to emphasize target driving offenders such as the drunk driver. This specialized unit came about at the time when much discussion, planning and training revolved around the generalist concept and the need for de-specialization. The institution of this specific program did much to add to the confusion of mid-level management and line officers in the department and brought about concerns as to departmental commitment to team policing. The Captain of Patrol-North was also Project Director for team policing. However, his functional authority extended to only half of the division.

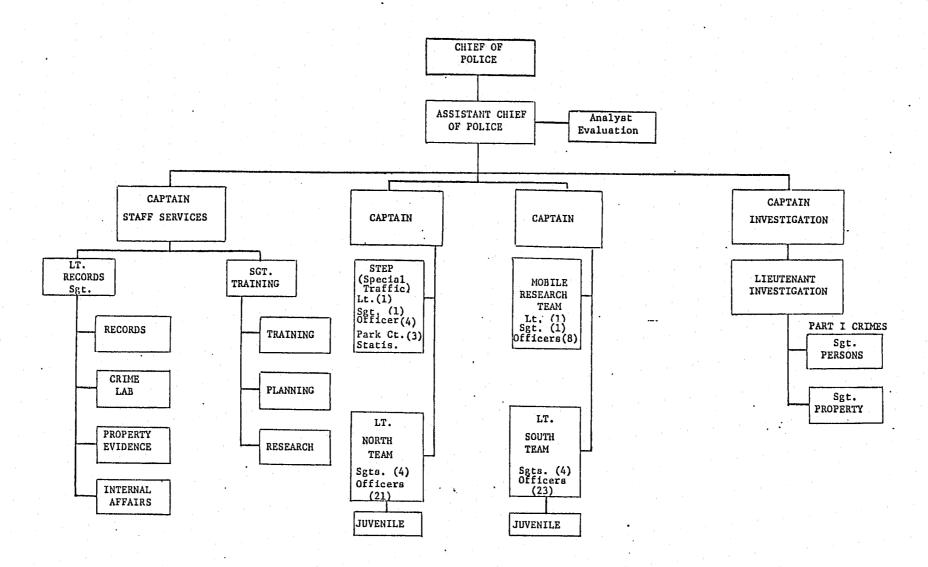
The captain in charge of the South Team (formerly Team B) also was in charge of the Mobile Resource Team (MRT). The MRT was to function as a group of officers and detectives who could provide specialized resources to the teams in the areas of narcotics and surveillance, as well as provide uniformed patrol personnel to the teams so that each team could, as a team, move into training and organizational development.

The necessity of the MRT was mandated by the fact that team policing implementation was effective July 1975 and that the department had not provided adequate team policing training.

18

Organization Chart #3 is shown in Figure 6 which depicts the department

The patrol or team function was placed under the control of two captains. Each captain was in control of not only his respective team, but also of a



 $\overline{}$ 

\*

20

FIGURE 6: ORGANIZATION CHART #3, October 1975 to November 1975

12

1:1

The MRT was nominally under the supervision and command of the Captain of Patrol-South. Yet the MRT continued to function in an investigative mode for the majority of the time. The MRT was yet, by MRT preference and training, a unit of the investigative division. The MRT had two supervisors; the Captain of Patrol-South for those functions falling under patrol, and the Captain of Investigation for those functions which fell under investigative/vice/narcotics areas.

ists functioned primarily on their own.

T

15

4

d. FINAL CHANGES IN 1975 The structure during December 1975 is shown by Organization Chart #4 in Figure 7. During this month the department moved back to one Captain of Patrol. This position also carried with it the title of Project Director. The Traffic Lieutenant was in charge of the STEP program and parking enforcement. Note that the Special Unit (formerly the Mobile Resource Team) was moved under the investigation captain.

A Juvenile Specialist was assigned to each team during this time. The Juvenile Specialists had geographical limitations similar to those of each team. The Juvenile Specialists were intended to act as resource and training officers for each of their respective teams. However, the training mode was not implemented due to operational requirements and caseloads. The Juvenile Specialists, like the MRT, experienced two lines of supervision: one through the team leaders and the other through the investigative division. Both of these lines of supervision were nominal, however, and the Juvenile Special-

At this point, all investigations (either initial or follow-up) were being handled by specialists located in the teams (Juvenile Specialists, etc.) or located in the investigative division.

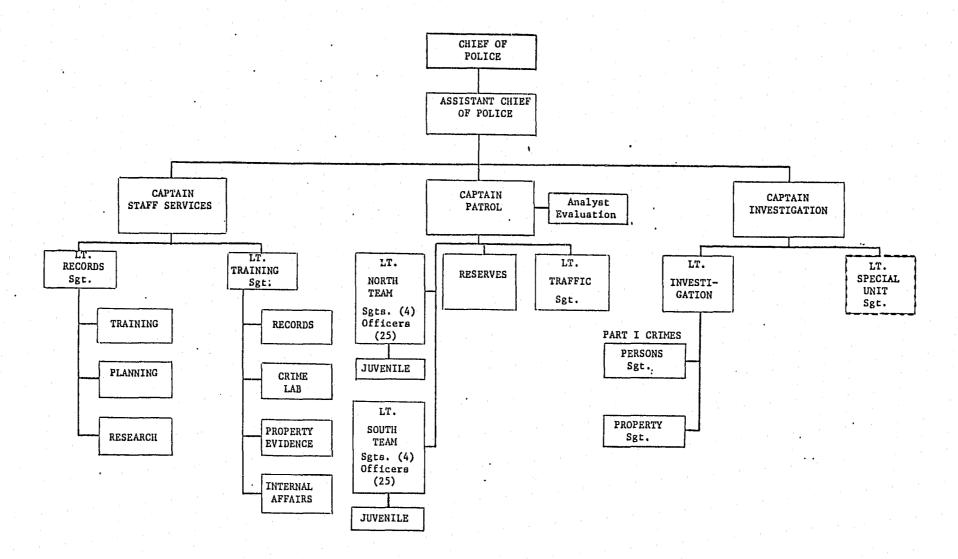


FIGURE 7: ORGANIZATION CHART #4, DECEMBER 1975

~ ·

14-

22

i

1.

within the scope of team duties. paper, assigned to the teams. ORGANIZATION DURING FIRST THREE e. QUARTERS OF 1976

Organization Chart #5 shown in Figure 8. During this phase of team policing, the Juvenile Specialists were moved to Staff Services Division under the command of the Juvenile Sergeaut (who at this time also functioned as the Training Sergeant).

A Crime Prevention and Analysis Unit (CPAU) was formed in February 1976

to serve as resource to both teams. The CPAU functioned as a resource and coordinative unit to the teams. As delineated in Organization Chart #6, Figure 9, personnel assigned to the CPAU consisted of:

• Crime Analyst

124

11

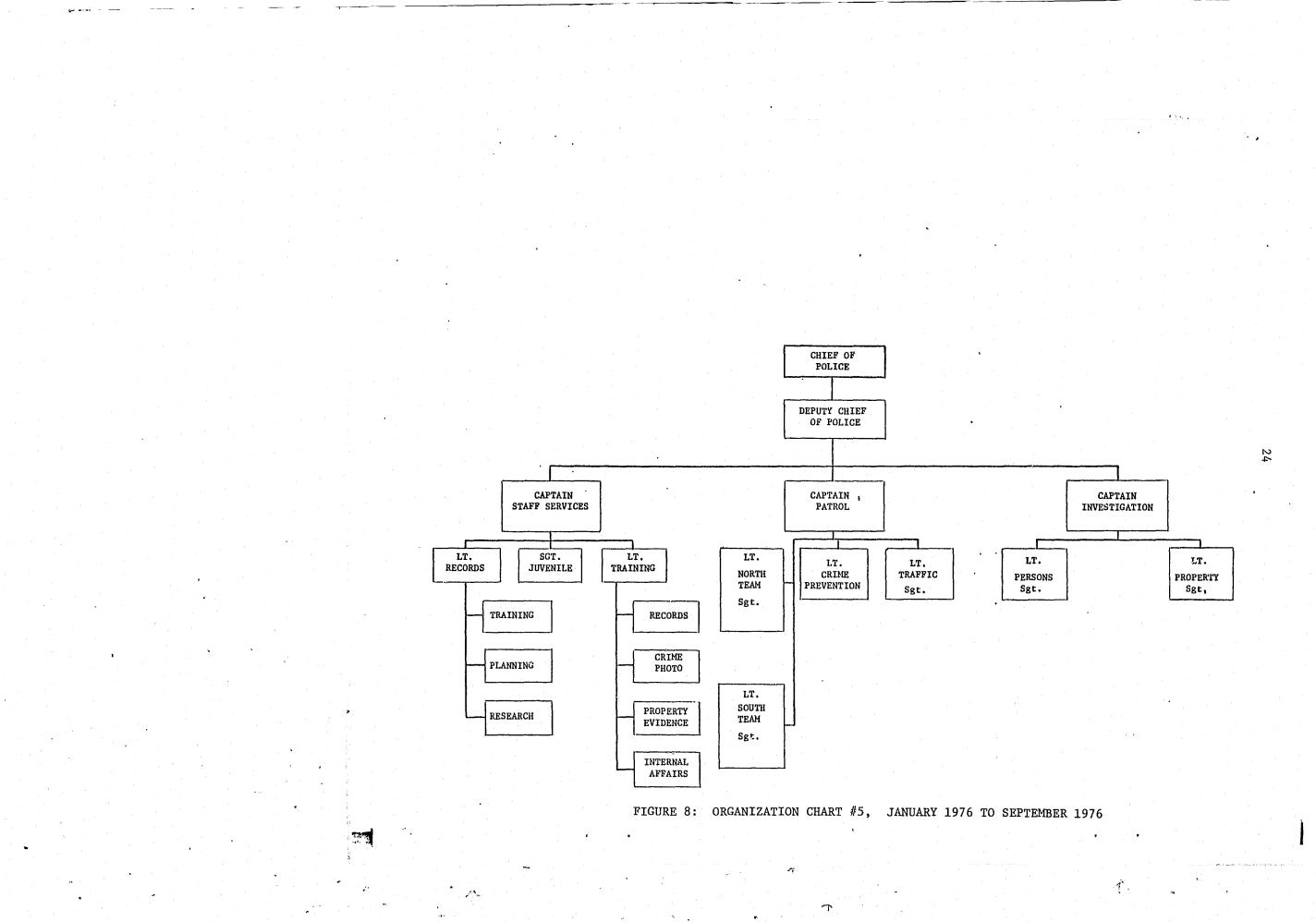
During the latter part of November 1975, personnel of the MRT were permanently assigned to the investigative division, thereby increasing the personnel size of the investigative division by some eight officers and one supervisor. This change occurred at a time when the department should have been preparing to deplete the personnel strength of the investigative division in anticipation of the teams incorporating some investigative functions

At this time, there was a sergeant in charge of training. The sergeant was also the nominal supervisor of the Juvenile Specialists who were, on

From January 1976 until September 1976, the department operated under

• Crime Prevention Coordinator (CPC)

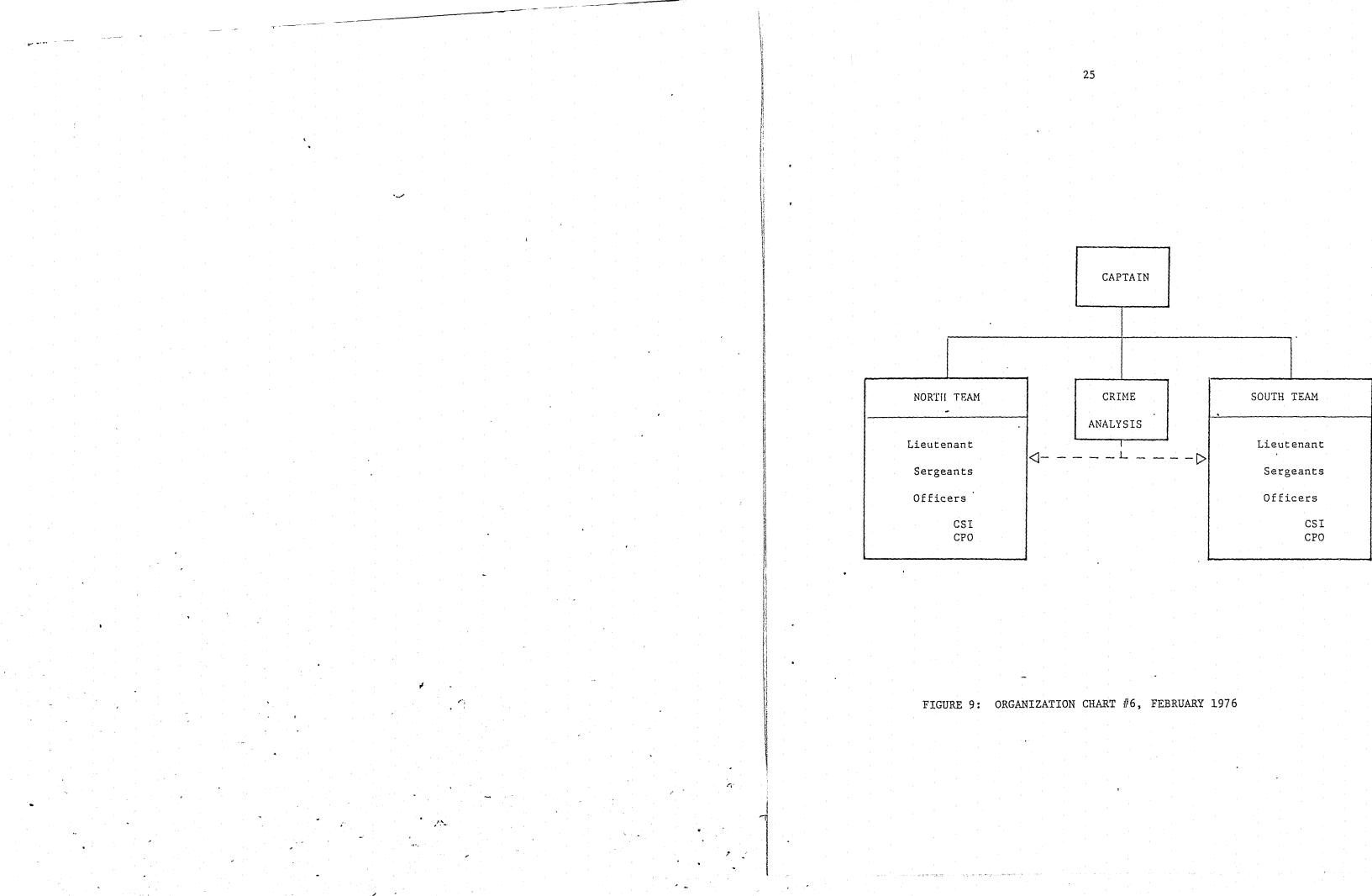
• Two Crime Scene Investigators (CSIs)



-

1

any said



.

The CPC functioned as a channel for all community and neighborhood crime prevention programs and presentations and coordinated community crime prevention efforts for the department and specifically for the teams.

The Crime Analyst provided crime analysis and statistical data to the teams to insure deployment and allocation of officers on a demand/need basis.

The CSIs functioned to provide expertise and training to team members in the area of crime scene, initial investigation and followup investigation of residential burglaries. In Feburary 1976, teams became responsible for investigation of all residential burglaries. Through September 1976, the CSIs continued to provide this expertise to their respective teams. However, the training aspect of the CSI function was never fully implemented despite training classes and changes in departmental procedures. The CSIs continued to provide the bulk of the investigation, rather than the team members. It was hoped that, over time, team members would pick up the investigative aspects of this crime category and eventually replace the CSIs.

A possible reason for the lack of team member response to CSI attempts to involve them in crime scene investigations may be the fact that officers often did not take such changes seriously especially in light of the numerous changes which had occurred previously for short durations of time.

f. CHIEF VOORHIS' FIRST CHANGES

In September 1976, the new Chief Executive determined that the team concept as envisioned by the Boulder Police Department was unwieldly, unstable, lacking in communications, and failing to provide the basic law enforcement functions for which it was instituted. Accordingly, the CSIs' functions were tive techniques.

g.

 $\overline{}$ 

POST-GRANT CHANGES Organization Chart #7, shown in Figure 10, depicts the department as of April 4, 1977 after the team policing grant. With the exception of a four-person Major Crime Squad, all detectives were placed within the Patrol Division under the operational command of the Shift Supervisors (sergeants and lieutenants). The detectives continue to function as the primary investigative resource to the patrol officers. It is anticipated that the placement of the investigators directly with the patrol officers will facilitate the flow of information and will illuminate to a large degree the traditional lack of communication between patrol officers and detectives.

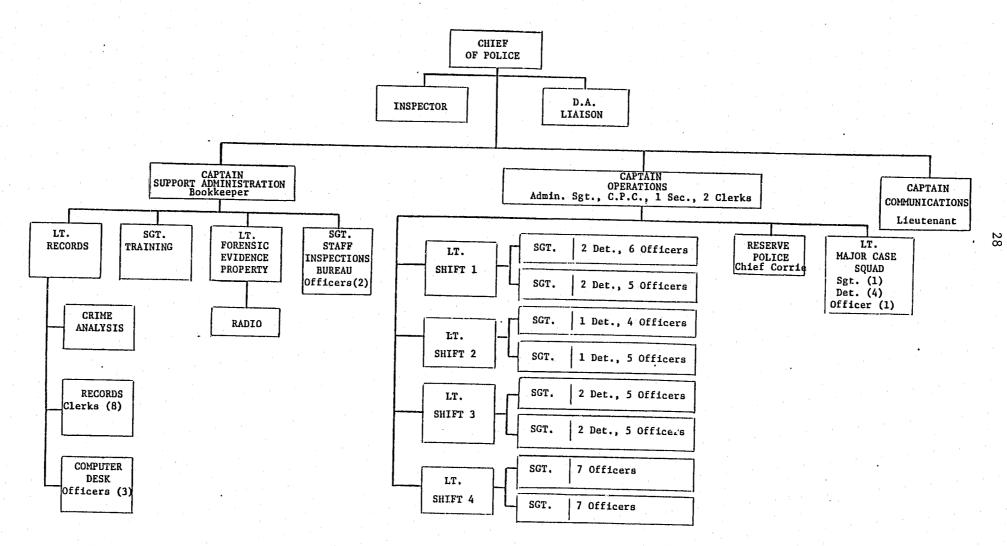
Each shift is divided into two "work groups" composed of patrol officers, detectives and a supervisor. The "work group" will maintain the same working schedule (days off, times of shift) to allow the "work group" to function as a working team. All officers and investigators will be on duty on Wednesdays. This will allow the department to conduct training, organization development

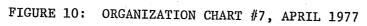
26

relegated to the investigative division--as the CSIs had functioned as team investigators despite their efforts to train officers in the use of investiga-

The communications difficulties encompassed in the team leader approach were mitigated by instituting a more traditional organization based on time with a commander of each shift responsible for that shift.

Specific geographical assignments continued to be utilized based on crime analysis of need/demand, although the line dividing the North and South Teams became less of a "brick wall" than previously and team members were allowed to cross the team boundary lines.





.

14-

tween investigators and officers of other shifts. Simulation Model.

As envisioned, this particular organizational deployment is closely aligned to neighborhood team policing concepts as implemented in Multnomah County, Oregon; Winston-Salem, North Carolina; and Hartford, Connecticut. Additionally, the investigators of each shift will handle all investigations of the department, save those assigned to the four-member Major Case Squad. The Major Case Squad related directly to the concepts delineated in the Rand Corporation Report: The Criminal Investigation Process, Volume 1: Summary and Policy Implications. Cases will be assigned to the Major Case Squad on the basis of their severity and/or complications. The Major Case Squad will investigate as a team rather than as individuals who are assigned a crime category. Members of the Major Case Squad will be cross-trained to insure that all members have the necessary training and expertise to carry

out investigations of any major crime.

A captain has been assigned to the District Attorney's Office to coordinate case preparation and investigation, and act as liaison between the Police Department and the District Attorney's Office. This comes as a result of a perceived need to increase the quality of investigations for prosecution and as a result of findings and recommendations contained in the Rand report.

training, patrol meetings, and formalized information processing meetings be-

The "work group" or team is defined by time rather than geography. This is not to say that geographical boundaries will not be instituted in the future. The Boulder Police Department is experimenting with the Patrol Car Allocation Model utilizing geographical boundaries determined by the Hypercube

With the exception of the latest changes (Organization Chart #7), the brief organizational history depicted above indicates the lack of organizational stability. Further it indicates the numerous different and often mutually exclusive sets of direction taken by the department.

### h. DISCUSSION OF THE IMPACT OF ORGANIZATIONAL CHANGES

Specifically, for the time span July 1975 to September 1976, the previous historical perspective emphasizes points brought out in team policing literature and expressed by department personnel:

- (1) Commitment of Chief Executive to team policing:
  - --From July 1975 to September 1976, with the exception of the CSI program, all changes within the department were mandated by Chief Barber. The Project Director and the team leaders often objected.
  - --All levels of the organization soon began to question the commitment of the Chief. Many of the changes had a debilitating effect on team leaders, sergeants and team members in that they visualized their efforts towards team policing implementation as being counterproductive to the changes mandated at the top.
  - --A crisis of confidence soon developed whereby all changes were viewed as paper changes only.

(2) Autonomy/Authority of Team Leaders.

- --Team leaders found that their authority was not commensurate with their responsibility. To a large extent, the team leaders had little control over the functions, deployment, and programs of their teams, due to on-going changes mandated by the previous Chief.
- --Compounding this problem was the fact that the previous project director was virtually "hamstrung" in determining the direction which the department should take.
- (3) Autonomy/Authority of the Previous Project Director and Placement of That Function Within the Hierarchical Structure of the Department.
  - -- The previous project director was placed in a position of having to countermand grant budgetary decisions made by the Chief Executive which did not meet grant guidelines.

## (4) Planning for Change.

--The department, by implementing immediately, and by its constant changes, could not effectively plan for change.

-- It became apparent, due to the number and nature of changes, that any planning was subject to changes in priorities.

(5) Training for Implementation.

-- The lack of a full-time Training Coordinator, as well as the double-duty required of Training personnel to function in other areas, obviated effective training.

--By implementing immediately, the ability of personnel to train team members was diminished due to operational requirements inherent in any large scale change of operational methods and deployment.

-- The frequency and type of organizational change made it difficult to determine what type of training was needed, especially if the requirements for training were to change at frequent intervals.

The Boulder Police Department is now beginning to implement several ele-The changes have been made in consultation with all personnel. Exten-

ments of their version of team policing, but it has required a new Chief, extensive changes of personnel and a planning period of approximately six months (from September 1976 to April 1977) to bring this change about. sive "off-site" meetings were held to determine the optimal method of work schedules, shift assignments, personnel allocation and deployment at all levels of the organization, and revised duties and responsibilities.

The Urban Institute identified 20 elements associated with the various versions of team policing. These elements were extracted from the literature on team policing cited by LEAA's Office of Technology Transfer. (See Part II

### I. TEAM POLICING ELEMENTS

for details.) Boulder planned to implement 19 out of the 20 elements; the only element not planned was the assignment of detectives to teams. At least nine of the elements had been suggested in the Ossorio report and the department had some operational experience with at least eight elements from the Hill Task Force. Despite this prior experience, the decision to implement team policing required extensive changes within the department.

The following sections discuss the elements of team policing, how they were incorporated into the implementation and operation of Boulder's team policing program, and what outcomes were observed. A short summary of data availability and use is presented to provide an overview of the primary data sources used in the analysis of Boulder's program.

### J. DATA AVAILABILITY

The objective of this evaluation was to address two major types of questions:

- What was implemented?
- What was the outcome?

A summary of the primary data sources -- excluding interviews with department personnel--is shown in Table 4. The data collection suffered from one serious constraint: Team policing was implemented in Boulder three months before the evaluation grant was received by The Urban Institute and before the first survey of officers and a survey of citizens could be administered. Data on the conditions prior to team policing were therefore limited.

4

T

32

Type of Data	Desired Use	How Used In Evaluation?
Telephone Survey of Citizens (by The Urban Institute)	Original design called for a compar- ison of pre- versus post-survey re- sults to measure changes in citizen attitudes, etc.	First wave (N=100) adminis- tered Jan. 1976 (six months after start of team polic- ing implementation). No second wave.
Patrol Officer Survey (By The Urban Institute)	Original design called for compar- ison of pre- versus post-survey results to measure changes in job satisfaction, etc.	First wave (N=42) adminis- tered Jan. 1976 (six months after start of team polic- ing implementation). No second wave.
Officers Logs	To ascertain changes in mix of tasks performed during an offi- cer's working hours	Reporting system changed in fall 1976. Old reports judged unreliable.
Department Budget	To measure changes in overall budget under team policing	Budgets for previous years (pre-1975-1976) not readily available. Use number of personnel as proxy for budget.
Organization and Personnel	To ascertain changes in depart- ment structure and strength	Used as planned.
Quarterly Progress Reports	<ul> <li>To document grant expendi- tures by type</li> </ul>	Quarterly reports proved to be an excellent data source.
	<ul> <li>To ascertain progress on reaching locally formulated goals</li> </ul>	
Grant Application	Source for plans for implement- ing team policing elements and statement of locally formulated goals	Grant application thoroughly covered plans and goals.
Ossorio Report	• Documented source for city push for police department change	Ossorio report proved valuable source for conditions prior to team policing.
	• Citizen survey	policing.
	• Police department personnel survey	
Notebook of Local Evaluator (Robert Gillice)	Serendipitous	Gillice kept a notebook in which he put numerous scraps of data he gathered. Much of the data were used in this report.
UCR Crime and Arrest Statistics	To ascertain changes over time	Only aggregate figures used

### TABLE 4: SUMMARY OF DATA SOURCES--BOULDER POLICE DEPARTMENT

Outcome questions were addressed primarily by using results from:

• survey of citizens (both by the Ossorio group in 1974 and The Urban Institute in 1976); and

• UCR crime and arrest statistics.

Implementation questions were addressed primarily by using data

extracted from:

- the patrol officer survey conducted in 1976 and the department survey conducted by the Ossorio group in 1974;
- department budgets; 0
- records of organizational structure and personnel assignments;
- officer logs;
- quarterly progress reports;
- the Ossorio report;
- the grant application; and
- the notebook of miscellaneous data and mini-studies compiled ä by the local evaluator (Robert Gillice).

In addition to the sources listed above, extensive interviews were conducted with personnel from the Boulder and the Campus Police Departments.

Twenty elements identified by The Urban Institute in a review of the

team policing literature are used to describe team policing aspects planned and implemented in Boulder. These 20 elements are listed in Table 5 along

with a brief answer to each of the following questions.

,

-

- Ossorio report.

34

### **III. IMPLEMENTATION OF TEAM POLICING ELEMENTS** IN NORTH AND SOUTH TEAMS

### A. SUMMARY OF ELEMENTS

• Was the element operational prior to the team policing grant application? This gives a measure of how many team policing concepts were already in operation prior to the demonstration period. In Boulder, the task force provided experience in a number of the twenty elements.

23

• Was there a plan to implement the element during the demonstration period? This question prompts a measure of what the federal officials considered adequate intent compliance with the "fullservice team policing" concepts. Boulder's plans called for implementation of 19 out of the 20 elements.

• What was the source of the plan? This provides an indication of whether the federal demonstration program was responsible for the plan or the local police officials had a plan to adopt the element prior to the discussions with LEAA about the team policing demonstration program. In addition to the Ossorio report's general recommendation to implement team policing, the report contains recommendations to implement 9 of the 20 elements. Plans for the remaining eleven elements were contained in the grant application which filled in many details not contained in the

• Was the element implemented during the demonstration period? Of the 19 elements planned for implementation. Boulder is known to have either implemented or attempted to implement 17 elements. Some elements required subjective judgment to decide whether or not the element had been implemented, especially those elements for which the team policing theory does not clearly define what constitutes implementation.

lement No. n Federal Model	Description of Elements In Federal or Local Team Policing Model	Was The Ele- ment Operational Prior To Team Policing Grant Application?	Was There A Plan to Imple- ment The Element During The Demonstra- tion Period?	Of The	Was The Element Implemented During The Demonstration Period?	What Are Plans For Post Grant Use Of Elcment?	Comments
1	Define Heighborhood Boundaries for Team Areas	YesOnly For Task Force	Уев	Ossorio Report	Yes	Discontinued	Entire city covered by two teams.
2	Establish Teams of 20 to 40 Personnel	No	Yes (2 teams of 30 each)	Grant Application	Yes	Discontinued	
3	Teams Deliver Services in Neighborhood Only	-NA-	Уев	Grant Application	Yes	Discontinued	Restriction believed to have increased re sponse time to call for service.
4	Training for Team Policing	No	Yes	Ossorio Report	Хев	Continued	Originally schedule amount judged insufficient.
5	Assign Detectives to Teams	-NA-	No	-NA-	No	Implemented	Detective unit was increased during grant, decentralize after #1.
6	Detectives Train Team Officers	No	Үев	Ossorio Report	Үев	Discontinued	Training for Patrol Officers to investi gate residential burglaries.
7	Team Officers Conduct A Degree of Investigation	No	Yes	Ossorio Report	No	None	Team officers re- fused to do followu investigations, fel detectives had more time.
8	Make Linkages With Social Services	Not De- termined	Үев	Grant Application	Yes	Confinued	New referral book prepared.
9	Make Systematic Referrals	Үев	Yes (increase referrals)	Grant Application	Yes	Continued	
10	Emphasize Service Activities	YesIn Task Force Area	Yes (increase emphasis)	Ossorio Report	Үев	Continued	Strong emphasis on Operation Identific tion and community meetings.

36

# TABLE 5: SUMMARY OF BOULDER POLICE DEPARTMENT EXPERIENCE WITH IMPLEMENTATION OF TEAM POLICING ELEMENTS

		Was The Ele- ment Operational	Was There A Plan to Imple-	What Was The Source	Was The Element	What Are Plans For	•
Element No. in Federal Model	Description of Elements In Federal or Local Team Policing Model	Prior To Team Policing Grant Application?	ment The Element During The Demonstra- tion Period?	Of The Plan?	Implemented During The Demonstration Period?	Post Grant Use Of Element?	Comments
11	Use Street Stops, Field Inter- rogations Sparingly	No	Yes (but vague)	Grant Application	Could not determine	Don't Know	"emphasize non- aggressive patrol" grant.
12	Emphasize Foot Patrol	YesIn Task Force Area	Yes	Task Force Experience	Yes	Continued on Demand	"walk and talk" imple mented in downtown area.
13	Encourage Community Contacts	YesIn Task Force Area	Yes	Оввоrio Report	Үев	Continued, De- creased Rate	
14	Establish Continuity of Assignment to Teams	YesIn Task Force Area	Yes	Ossorio Report	Үев	Modified	During time teams existed, no personnel changed teams.
15	Deploy Personnel Based On Crime and Service Demand	YesIn Task Force Area	Yes (increased effort)	Grant Application	Yes	Үев	Monthly reports pre- pared for team com- manders to use in de- ployment decisions.
16	Decentralize Authority/ Accountability to Team Leader	YesIn Task Force Area	Уев	Оввоrio Report	Yes	Discontinued	Frequent conflicts with Chief Barber.
17	Eliminate Quasi-Military Style of Command	No	Yes	Grant Application	Attempted	Discontinued	•
18	Use Participative Management to Set Objectives, Plan and Evalu- ate Team Performance	YesIn Task Force Area	Yes	Ossorio Report	Attempted	None S	Team meetings became unruly.
19	Set Incentives Compatible With Team Policing	No	Yes	Grant Application	Yea	Don't Know	
20	Increase Team Interaction and Information Sharing	YesIn Task Force Area	Yes	Task Force Experience	Attempted	Continued	

TABLE 5 CONTINUED: SUMMARY OF BOULDER POLICE DEPARTMENT EXPERIENCE WITH IMPLEMENTATION OF TEAM POLICING ELEMENTS

. .

2

,

. .

.

1.

• What are the post-grant plans for the element? This provides a direct measure of success in the opinion of the police officials. Although Boulder disbanded the North and South teams, some of the elements have been retained.

38

Even though the police department was having serious conflicts between the chief, the city and the patrol division during the team policing grant, there were bright spots in the city. Reported Part I Crime dropped by 12 percent and clearance by arrest rates increased 13 percent during the 12-month operational period of the grant (January-December 1976). An Urban Institute telephone survey of 100 citizens conducted early in 1976 showed that generally residents felt safe being out alone at night in their neighborhood and rated police services as good or very good.<sup>2</sup> In the next section, a discussion of team policing elements in Boulder provides more details.

Table 5 contains a summary of the Boulder experience with the 20 implementation elements. The following sections will specify in detail how each element listed in the table was interpreted by Boulder's planners and what happened when the elements were implemented.

### B. ARAPAHOE AVENUE BOUNDARY LINE (ELEMENT #1)

The first element in Table 5 specified that neighborhood boundaries be established. Arapahoe Avenue divides Boulder on an almost straight east-west

1. In response to the question, "How safe do you feel being out alone in your neighborhood at night -- very safe, reasonably safe, somewhat unsafe, or very unsafe?," the answers were 38 percent very safe, 38 percent reasonably safe, 14 percent somewhat unsafe, and 10 percent very unsafe.

2. In response to the question, "When you think about all the police in your neighborhood, would you say that, in general, police are doing a very good job, a good job, a not so good job, or a poor job?," the answers were 30 percent very good, 61 percent good, 2 percent not so good, 1 percent poor and 6 percent don't know.

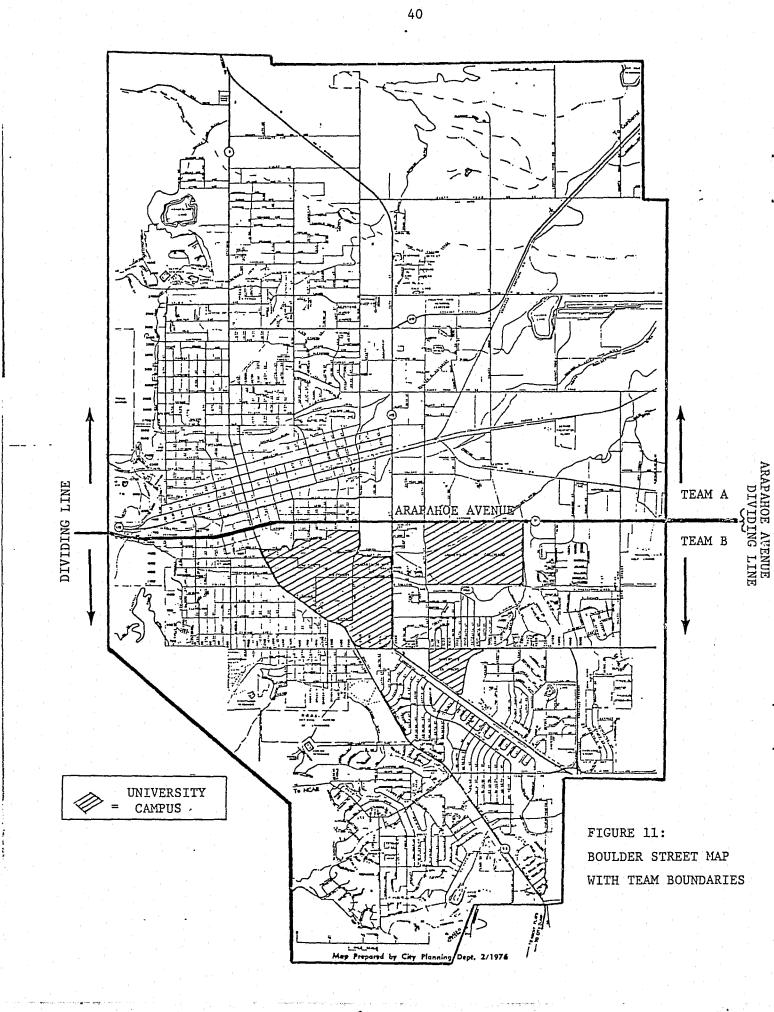
line. Team areas were formed to the north and south of this division, as shown in Figure 11. The Hill area where Chief Vendel's task force operated, as well as the "mesa" and "baseline" neighborhoods, comprised the South Team area. The North Team area also contained several recognized neighborhoods such as "Wonderland Hills" (an affluent section situated on some of the city's desirable high ground), the Pearl Street business area (Boulder's original shopping area) and the San Juan del Centro housing project (a low-rent neighborhood down in the flatland). The University of Colorado Campus is composed of three pieces carved out of the South Team area, as shown in Figure 11. The Ossorio report suggested dividing the city into four sectors with a lieutenant in charge of each sector. However, since there are approximately fifty patrol officers in the department, dividing the city into four team areas would have resulted in teams numbering less than the minimum size of twenty recommended in the literature.<sup>3</sup> Even with only two teams, the third shift was sometimes manned by as few as one or two patrol officers on a team. Hence, with the available number of patrol officers, scheduling problems<sup>4</sup> prohibited dividing the city into more than two team areas if each area were to be patrolled by at least one officer at all times. The smallest team areas compatible with scheduling constraints were considerably larger than the areas considered neighborhoods by both police officers and citizens of Boulder. For instance, the North Team contained at least four separate "neighborhoods" within less than half its total area. In March 1977, after the grant period, the city was divided into three zones. The boundaries run east-west along Mapleton Street and Baseline

3. Bloch and Spect, op. cit., p. 2. 4. Patrol officers typically worked four 10-hour days per week. 5. Woodland Hills, San Juan del Centro, Goss-Grove, and the central

business district.

'n

T



Road. Officers are assigned to one of the three zones. The University of Colorado police retain jurisdiction over their area. In the future, the plans call for the zones to be further subdivided by using data on demand for services.

The federal model prescribes that teams of 20 to 40 personnel be established. The original composition of Boulder's North and South Teams is shown in Table 6.

Team Command Clerk Sergeants Officers Total

T

Following the grant period, Boulder officials concluded that team boundaries or dividing lines must be based on natural boundaries. Boulder's team boundary dividing north and south teams actually divided one readily identifiable neighborhood. The teams did not schedule members for optimal utilization of existing manpower even though it equalized population, area and crime occurrence rates for each team.

For purposes of Operation Identification, the concept of neighborhoods can be limited to one street or a cul-de-sac rather than the police department's concept of "neighborhood." Neighborhood group meetings based on this limited definition have been very successful for the specific purpose of Operation ID and a very limited form of "Neighborhood Watch."

### C. TEAMS OF ABOUT 30 OFFICERS EACH FORMED (ELEMENT #2)

TABLE 6: NUMBER OF TEAM PERSONNEL (JULY 1975)

	North Team	South Team
ler (Lt.)	1	1
	1	1.
	4	4
	<u>25</u> 31	<u>23</u> 29

In addition to the personnel listed above, there was one crime prevention officer between February and June 1976 and a team policing evaluator-analyst who worked closely with the two crime analysts and two crime scene investigators. The grant application had specified that there would be two teams of 30 members each so that the plan was closely followed.

The South Team commander was a newly appointed lieutenant and the North Team commander had commanded the Hill Task Force. A notice was posted which requested that patrol officers submit their preferences for team assignment. According to one of the team commanders, the officers determined their preference on the basis of where they thought they would get the best working hours and days off and not on the basis of preference for an area of the city.<sup>6</sup> Almost all preferences were honored.

According to an early planning meeting between the patrol commanders and Chief Barber, members of the former Hill Task Force were supposed to be reassigned to the patrol division (i.e., teams). Within minutes following the meeting, a departmental bulletin was circulated that reported that the task force members had been reassigned to the detective division. This chain of events is said to have exasperated the patrol officers.

The implementation of team policing required additional sergeants. Five of the eight team sergeants were new; one reported that he put on his stripes after only one week of training. When Boulder returned the patrol division to the traditional shift structure, six rather than eight sergeants were required: two per each of the three shifts rather than four per each of the two teams.

6. Those who wanted to get away from "team policing" tended to choose the night shift. Members of this shift informally called themselves the "night fighters."

of demand factors.

12

-

1 . T

tion between groups.

The team policing theory specifies that assignments to teams should be for long periods so that officers can become familiar with their neighborhoods. Boulder was successful in following the theory. During the team policing period, no patrol officers switched teams. Vacancies were filled with new

<u>42</u>

After the grant period, the patrol and detective personnel were reorganized. On April 4, 1977, four shifts or details were established within the patrol function. Each detail is divided into two teams or "Work Groups." The work groups are composed of a sergeant supervisor, patrol officers, and investigators. All members of the work group maintain the same work schedule as to the times of day, days on duty, and days off duty.

By maintaining the same work schedule for the team or work group, there will hopefully be a greater capability for facilitating information sharing among officers and investigators; peer evaluation; effective deployment; and vertical and horizontal communications. It is anticipated that the work groups will eventually be capable of functioning as a decision-making group. The work groups have been assigned on the basis of time rather than geography. The work groups then will determine the geographical assignments on the basis

Patrol officers and investigators are now assigned to the same work area of the Criminal Justice Center Building. It is anticipated that the removal of any physical barriers will decrease the traditional officer/investigator schism. Such an arrangement is designed to facilitate the flow of informa-

### D. CONTINUITY OF TEAM ASSIGNMENT (ELEMENT #14)

hires rather than transfers within the department, especially inter-team transfers.

44

After the grant period, assignment to details and work groups have been made on a permanent basis, to include supervisors and investigators. The ideal of developing work groups as decision-making bodies can only come with interaction between a reasonably stabilized group membership. While the work group assignments are stable as to time, geographical distribution of personnel within a specified area is not constant.

### E. SERVICE DELIVERY IN TEAM AREAS (ELEMENT #3)

Team policing theory says that all services for a neighborhood should be provided by the neighborhood team and there should be very few incidents of team members leaving the area or non-team personnel coming in. According to Boulder's proposal, team members were to be dispatched out of the team areas only in emergencies; however, not all services could be provided by team members because the detectives and the traffic units were not incorporated into the teams.

The dispatching duties for both the Boulder city and county areas are handled by a consolidated dispatch unit administered by the Regional Communications Authority. (The campus police have their own dispatch unit.) Calls for service from the city area would be identified according to team area by the dispatchers.<sup>7</sup> About one-half of all complaint calls received by the

7. The dispatchers would say "the call is North" or "the call is South" according to which team area the call came from.

to other agencies. increase:

T

In the fall of 1975, the department was averaging about 88 complainantinitiated calls for service per day. Depending on the day of week, the average number of calls for which a patrol car was not immediately available varied between about 10 and 20 for each team (i.e., 20 to 40 for the entire city). Approximately 22 percent to 44 percent of the complaint calls occurred when all the cars in the team area of the call were busy. Had all cars from both teams been able to respond, the percentage of calls for

dispatchers were for the Boulder Police Department as can be observed in Table 7, which lists calls by agency. The rest of the calls were directed

The creation of two team areas caused polarization among the patrol officers. The Arapahoe Avenue boundary line was referred to as "the brick wall." For one team what happened on the other side of Arapahoe Avenue was considered the other team's problem except for emergencies such as bank alarms, personnel injury accidents, and officer-needs-help calls. For these, patrol officers crossed Arapahoe Avenue.

Under team policing Boulder officials believed that the response time to calls for service increased. Three principal reasons could cause the

> • By dividing the city into two teams, the pool of potential cars that might respond to a call was cut in half. Consequently, the percentage of calls that had to wait for a car increased.

• The number of officer-initiated events increased, thereby decreasing the availability of cars to answer calls.

• The number of patrol cars decreased due to maintenance requirements of an aging fleet of patrol cars.

	Type of Dispatch Call		11	
	Complaint	Department		
Agency	Initiated	Initiated	TOTAL	
Boulder Police Department	2,962	4,990	7,952	
Boulder County Sheriff's Office	1,158	2,897	4,055	
Lyon Police Department	110	189	299	
Lafayette Police Department	295	1,266	1,561	
Nederland Marshall	72	322	394	
Boulder City Fire Department	251	204	455	
Boulder County Fire Department	210	29	239	
Other City Agencies	486	287	773	
Other County Agencies	288	12		
TOTAL	5,832	10,196	16,028	

### TABLE 7: NUMBER OF CALLS HANDLED BY BOULDER REGIONAL AUTHORITY IN NOVEMBER 1976

Source: Boulder Regional Communications Authority Daily Status Card Summary

which no car was available would have been approximately 5 percent to 19 percent depending on the day of week.<sup>8</sup>

The number of complaint calls per month changed little between the fall of 1975 and the fall of 1976 as shown in Table 8. Accurate data on departmentinitiated calls are not available; however, one-day samples indicate that

> TABLE 8: NUMBER OF CALLS PER DAY HANDLED BY BOULDER CITY POLICE DEPARTMENT

	Average Numb	er of Calls	Per Day
	Complaint	Department	
Sample Period	Initiated	Initiated	Total
Oct. 6-12 and Nov. 25-30, 1975 Nov. 1-30, 1976	88 99	Unknown 166	Unknown 265

8. The reasoning being, if the probability is "p" that no cars are available in a team when a call is received, then the probability is "p that no car is available from either team. Hence,

$$(.22)^2 = .048 \approx 5\%$$
 and  $(.44)^2 = .194 \approx 19\%$ 

there was little change. One Boulder officer commented that under team policing, the delay time for answering calls sometimes got up to two hours during the day shift because the officers were busy talking to the citizens as specified by the team policing concept (or, as another officer said, "talking to a honey at a car stop"). During the fall of 1975, the average waiting time for a patrol car to become available for non-expedited stacked calls was between 4 and 46 minutes, depending on team and shift (see Table 9). After midnight the average waiting time was the lowest: four minutes in the North and ten minutes in the South.

TEA

Nor Sout

T

A vehicle availability study for the patrol division was conducted by the Boulder evaluator, Robert Gillice, in August 1976. His data show that during July 1976 there were somewhere between 14 and 16 days when the number of available vehicles was insufficient for the available manpower. The patrol division had 11 marked cars; however, due to mechanical or radio failures, the number of usable cars has dropped to as low as two on the worst occasion. When car availability dropped, two-man patrol units were often used rather than the usual single officer. There were 14 days when there were not enough available vehicles for the regular patrol officers, and with the addition of reserve officers, there were two more days with an insufficient number

### TABLE 9: WAITING TIME FOR STACKED CALLS

		Average Waiting Time For Stacked CallsMinutes			
LAM	Shift l (Day)	Shift 2 (Evening)			
th	36	25	4		
ıth	46	30	10		

of cars. Among the 93 shifts in July 1976 an average of 14 percent (or 1.54 vehicles) was not available per shift.

In the fall of 1976, the Arapahoe Avenue boundary line was abandoned. The large fraction of calls that had to wait for a patrol car to become available was cited as a primary reason, although the Arapahoe line was probably only one of many factors that caused the increase in response time.

## F. GOALS FOR TRAINING HOURS MET (ELEMENT #4)

Since the LEAA grants for team policing demonstration sites were all approximately the same amount (\$179,000) and Boulder has the smallest patrol force of the six demonstration sites, Boulder potentially had the most money to spend per patrol officer for training. Boulder announced in the final quarterly report that the training objectives of providing 2,500 student hours of initial training in organizational development and team policing concepts plus 5,000 student hours of on-going training were accomplished. In spite of having met the original training objectives, the amount of training was considered insufficient by many Boulder personnel.

The total reported student training hours during the grant period was almost 8,000 hours for the North and South Teams and over 3,000 hours for the Campus Team. As shown Table 10 below, the actual training hours exceeded the goals expressed in the grant.

A summary of timing, content and attendance for the initial training is shown in Table 11. Since the North and South Teams have approximately 30 personnel each, the amount of initial training which was conducted between June 1975 and December 1975 averaged about 45 hours per officer. Between

# Type of Initial Training for Development and Tea On-going Training

Source: Quarte

training are available.

, .....

1

Т

9. Boulder Proposal, p. A-42. 10. A notable exception was a 40-hour Family Crisis Intervention seminar completed by Dr. F. Barry Schreiber. His report, in the form of a Ph.D. Thesis, included pre- and post-attitudinal surveys, evaluation of effectiveness of coursework, statements as to implementation of course elements learned by officers, and development of implementation or practitioner's guidelines and resource data.

48

	Studen	t Hours* (	all 3 t	eams)			
	Goal As Stated In		Actual				
of Training	Grant	Boulder	Campus	Total			
for Organiza <u>tional</u> eam Concepts	2500	3233.5	631	3864.5			
	5000	4648.5	<u>3644</u>	8292.5			
TOTAL	7500	7882.0	4275	12157.0			
erly Progress Reports from Boulder							

TABLE 10: REPORTED STUDENT TRAINING HOURS DURING GRANT PERIOD IN BOULDER

January and December 1975, on-going training was given to team officers. On the average, there were about 80 hours of on-going training per team officer. A summary of the on-going training is shown in Table 12.

A systematic evaluation of whether the training imparted the desired skills to the team members is not available. The grant proposal mentioned that an evaluation instrument would be built into the training program, "... to measure the effectiveness of the training in terms of the goal realization."<sup>9</sup> Careful records were kept on the number of hours of training given but the evaluation instrument mentioned above was evidently rarely implemented. However, other indications of the coverage and impact of the

The Urban Institute survey of patrol officers given in January 1976 indicated that many patrol officers did not feel that they had received adequate training. At the time of the survey, all of the initial training, as shown in Table 11, had been completed. Each officer had received an average

		S	UDENT I	HOURS
DATE	TYPE OF INSTRUCTION	North Team	South Team	
June 9, 1975	23 South Team members received ori- entation training on team policing. (2 hours per student) Discussed pitfalls and benefits. Watched wideotaped presentation by the Boulder and Campus chiefs.	-	46	
June 12, 1975	19 North Team members received same subject as above, but in 1.5 hours per student.	28.5		-
June 16-18, 1975	Mitre Team Policing Orientation for 10 members (8 hours each) from each team.	80	80	80
June 25-27, 1975	One-week course for 9 sergeants. Supervisory training. Communication skills and participatory management.	100	100	163
June 25-27, 1975	Management-level origutation for 6 people. Sessions on group problem solving and team building.	94.5	94.5	-
July 1975	Interpersonal communication for 9 management people.	-	_	288
Sept. 11-12, 1975	Mitre Team Policing Seminar for 12 mid-management team members. Dis- cussed manpower requirements, organ- izational configuration and both successful and unsuccessful experi- ences of other departments.	24	24	60
1975 3d qer]	Basic crime scene investigation course 2 sergeants and 2 officers.	30	80	
1975 34 qt <del>r</del> ]	Operation Identification training conducted at roll call for 7 patrol officers.	?	?	
1975	Dispatchers briefed on how to stack calls.			
1975	Team meetings, generally once a month. Forum for training and participatory management.	. ?	2°	•
ct. 20-24, 1975	20 officers: communication in stress situations. Alternatives to power-based problem solving,	800		
aw. 3-7, and	Same as above for 20 officers.	4	300	
10-14, 1975	Same as above for 21 officers.	420	20	
av. 1975	Classes on interviews and interrogations for 20 petrol officers.			40
1	21 officers in classes on crisis intervention: intoxicated persons, family crises, hostages.		42	
ic. 1975	5 mid-level staff in a seminar on team building.	40	40	
	SUBTOTAL	1,667 1.7	26.5 6	

# TABLE 11: INITIAL TRAINING--ORGANIZATIONAL DEVELOPMENT AND TEAM CONCEPTS

. .

50

By December 31, 1975, Soulder had reached the goal of providing 2,500 student hours of organizational development and team concept training to line and staff members.

Source: Quarterly Progress Reports, Boulder

×.

. 4

1 : •

T

## TABLE 12: ON-GOING TRAINING

		STUDENT H	IOURS
DATE	TYPE OF ON-GOING TRAINING	NORTH AND SOUTH TEAMS	CAMPUS
February 1976	Roll call training in crime scene techniques:	93.5	:
	<ul> <li>securing the area</li> <li>use of camera</li> <li>sketching</li> </ul>		
	• fingerprinting	390.5	
March 1976	Roll call training in juvenile psychology, Colorado Childrens Code, alternative referrals to group homes, child abuse	19017	
	Campus Teamcontent not known		
April 1976	Sex crime investgation, criminal law	76.75	
May 1976	Crime code, crime scene investi- gation, crime prevention, evi- dence/search, crisis intervention	45.75	
June 1976	Crime code, family crisis, crime prevention	214.5	
April- June 1976	Communication, forensic sci- ence, rape prevention, community relations, organiza- tional development		802
July- September 1976	Search and Seizure Code, organ- izational development, manage- ment by objective, community		1,516
	resources, family crisis, crime prevention, management procedures		
July- September 1976	Family crisis, Colorado Crimi- nal Code, Fingerprinting	2,122	
October- December 1976	Organizational development, legal and civil rights, probable cause, search and seizure	<b>₹.828</b>	
October- December 1976	Organizational development, super- visory management training, family disturbances, legal and civil		1,106
	rights, probable cause, search and seizure, crime prevention, com- munity relations		
TOTAL		4,771	2,644

Source: Quarterly Progress Reports, Boulder

51

, · **,** 

· . \_

of 40 hours of training. Seventy-two percent of the patrol officers responded "no" to the question, "Have you been provided as much information as you would like concerning full service neighborhood team policing?"

At least 13 out of the 20 training topics listed in the grant proposal as being goals for training were known to have been addressed.

One of the team commanders commented that there were no objective tests to gauge whether or not the training taught something to the officers. Furthermore, in his opinion, "tests would stimulate strong objections from trainees "because the trainees preferred unpressured training sessions over the normal routine of work."

Plans to have detectives train officers to conduct residential burglary investigations were implemented but did not achieve the objective of having patrol officers eventually take over the investigation. This subject is discussed in more detail in Section G which follows.

The turning point in the relations between Chief Barber and his staff may have occurred when the patrol division commanders attended an organizational development training program.<sup>12</sup> After the training, the commanders formed a more solid bond and presented a united front in the face of administrative resistance to the team policing program. Barber had actively

12. Conducted by Dr. Wayne Boss of the University of Colorado Graduate School of Public Administration.

the patrol division as a man who provided them continuing support. In January 1977, Sergeant Moore of the North Team wrote a paper on the team policing experience. In that paper, he stated that very little of the training had been accomplished -- evidently meaning that even though the training goals were met, the expected impact was not felt. Sergeant Moore said, "Some sensitivity training has been attempted, but the officers were in such a state of turmoil by this time that the classes generally evolved into a team complaint session . . . Organizational development, sorely needed at all levels of the department, could not get past the command staff and the Chief."

The grant application specified that Boulder would not follow the federal prescription of assigning detectives to the teams. Decentralization occurred after the grant. Boulder was typical of many departments in that any move from the detective division to the patrol division would have been considered a demotion by a detective. Detectives have higher status. The decision about the detectives appears to be consistent with the recommendations in the Ossorio report. Under Chief Barber, the detectives were a politically powerful group within the department. This is illustrated by the background of those attending the regular department staff meetings.

ĥ

T

52

supported the application for the team policing grant, but was not viewed by

## G. DETECTIVE BUREAU EVENTUALLY DECENTRALIZED (ELEMENT #5)

o Chief Barber--homicide detective for the Los Angeles County Sheriff's department prior to being chief at the University of California at Santa Cruz o Deputy Chief Lowell Friesen--former commander of detectives

o Captain Ted Kozanecki (staff services) -- former detective o Captain Kelly Gaskill--investigations commander o Captain Clint Fullen-patrol division commander

<sup>11.</sup> The following training areas were listed as needed in the grant proposal and were addressed by the training delivered: organizational development, communications techniques, management by objective, patrol operations and analysis, crisis intervention, department orientation, general psychology, community agencies and resources, juvenile procedures, crime prevention, collection and preservation of evidence, techniques of investigation, and scientific aids to investigations. The following were listed in the proposal and it is not known if the topics were addressed by training: confrontation management, community dynamics, techniques of interview and interrogation, narcotics and dangerous drugs, physical training, report writing, and criminal case preparation.

However, decentralization of detectives occurred after the grant period. As of April 4, 1977 a Major Case Squad had been formed. The function of the Major Case Squad is to investigate major, serious, and organized crime. Four detectives have been assigned to the squad. All other investigators have been assigned to "work groups" or teams under the supervision of patrol sergeants and shift or detail lieutenants. This model follows the general guidelines found in the Rand report. 13

The investigators work with patrol officers and maintain the same work schedule under the supervision of a patrol supervisor. Investigators assigned to work groups function to assist the officer in the investigation of crimes not requiring specialized investigations: homicide, sexual assault, forgery. By inculcating the investigator within the work group, communications should be enhanced between the two functions. While there is the possibility that investigators can provide investigatory training to officers, this function has not been specifically planned for implementation.

## H. DETECTIVES TRAIN PATROL OFFICERS (ELEMENT #6)

The grant application specified that two experienced detectives would be assigned to a special unit that would "assist a team requesting their expertise in order to help solve a particular problem." Almost one year later, about April 1, 1976<sup>14</sup> (9 months into the demonstration), one detective and one former detective were assigned to work with the Boulder teams to train

13. Greenwood, Peter W. and Petersilia, Joan. The Criminal Investigation Process, Volume 1: Summary and Policy Implications, The Rand Corporation, (DATE).

14. There is some uncertainty about the date. One Crime Scene Investigator cited a date of March 1.

following tasks:

STEP 1

STEP 6 STEP 7 STEP 8 STEP 9 ID" program.

-

7

Prior to team policing, the patrol officers did not perform the followup activities described above for residential burglaries. In a discussion with one CSI on April 22, 1976, the CSI explained this job in much the same terms as listed above. Since on a typical day there were only one or two residential burglaries per team, there was limited opportunity for patrol officers to

54

and support team personnel in the investigation of residential burglaries.

The two were called Crime Scene Investigators (CSIs) and were to perform the

One or more team members respond to the scene of a residential burglary. The responding officers might consist of either a one- or two-man patrol car, a CSI and a shift supervising

The preliminary investigation is conducted.

If there is an on-scene resolution (i.e., suspect arrested or property recovered), the investigation stops; otherwise, it goes on to Step 4.

The preliminary investigation report is sent to the CSI, the crime analyst (who was also the local evaluator), the team commander, and the central detective unit.

Within 24 hours of the initial call, the victim is telephoned by the crime scene investigator to inquire about any additional information and to inform the citizen that the case is being investigated.

The responding officer and/or the CSI conduct a followup investigation of any leads generated during the preliminary investigation.

Within five days of the crime, the responding officer is required to personally contact the victim, recanvass the neighborhood for new witnesses and ask the victim if a neighborhood crime prevention meeting could be held.

If the victim accepts the request, he or she is asked to assemble the neighbors for the meeting.

At the meeting (typical attendance was eight to nine people) a crime prevention officer (one was assigned to each team) makes a one- to two-hour presentation which includes a lock display, a film about home security, and a description of the "Operation

investigate residential burglaries. If the residential burglary investigations were divided equally among the team officers, each officer would handle between one and two per month. Hence, the opportunity for patrol officers to learn investigative techniques was limited. Furthermore, not all patrol officers were interested in learning investigative techniques.

The South Team commander believes that the "one-on-one" training for residential burglary investigations was best. He offered his opinion that not all patrol officers are properly motivated or have the aptitude for conducting investigations. The flow of paper associated with investigations caused coordination and continuity problems. For example, the records of five-day recalls (see Step 7 above) were sometimes not maintained.

## I. PATROL OFFICERS DROP FOLLOWUP INVESTIGATIONS (ELEMENT #7)

The Boulder experiment of having patrol officers conduct followup investigations of residential burglaries was abandoned. Sergeant Moore (North Team) characterized the use of CSIs as an attempt by the team commanders to make up for not having detectives assigned to teams. Considering the fact Lat the number of opportunities per shift to investigate residential burglaries is low, it is not surprising that the CSIs ended up answering calls for service in addition to their crime scene work. The team officers eventually requested to stop performing the followup investigation. The CSIs were withdrawn and once again the investigative functions were centralized in the detective unit. The reason cited for the return to centralization was that the patrol division felt that the increased detective staff would be better

equipped to handle the investigations rather than the patrol officers who were already being asked to expand their duties to include such services as crime prevention, foot patrol, etc., to Boulder citizens.

The grant application outlined the plan that training would be provided to team members on the uses and benefits of various social service agencies. The goal was an increase of 10 percent in the number of social service agency referrals made by team officers during the 18-month grant period. The plan was executed and the limited available data indicate that the goal was surpassed.

In 1976, a new pocket-size book on social service agencies was written<sup>15</sup> and distributed to team members in conjunction with training on how to handle family crisis calls. Team members were already aware of the availability of the service agencies; however, the new booklet provides a more convenient listing. Each team member is authorized to arrange for emergency housing and food for those determined to be in need. Many agencies are not available at night or on weekends-periods when officers often require the assistance of such agencies.

T

## J. LINKAGES AND REFERRALS TO SOCIAL SERVICE AGENCIES (ELEMENTS #8 AND #9)

The local evaluator examined the feasibility of using data from both police department and referral agencies' records and found that data on referrals are not readily available except for mental and alcohol cases. Officers

15. The authors are Judy Middle, Barry Schreiber and Dan Thomann.

are supposed to record referrals on their daily logs, but frequently do not record such activities. Daily logs only noted alcohol and mental referrals and no other types. Furthermore, records at referral agencies usually do not specify whether or not a client was referred by the police. The number of mental and alcohol referrals reported on the officers'

logs are displayed in Table 13 below. Comparing the four quarters in 1975 to those in 1976, the number of "mental holds" increased in three out of the four quarters. A similar pattern is present for referrals to the Alcohol Recovery Center. During 1975, there were 102 recorded mental or alcohol referrals as compared to 306 in 1976. If this same pattern held true for other types of referrals, it is highly likely that the Boulder Police Department

reached or surpassed its goal. Additional indicators of objective measurement were gleaned through a Crisis Intervention Training Program conducted by F. Barry Schreiber. Generalized conclusions reached by Schreiber in his thesis<sup>16</sup> are as follows:

- The average number of reliable agencies utilized by officers increased from 6.6 agencies prior to the training to 9.1 after training.
- The proportion of reliable agencies to agencies known to be utilized by officers for referral increased slightly from 50 percent prior to training to 55 percent after training.
- The percent of referrals decreased after training from 22 percent to 9 percent. The use of mediation techniques by officers showed a slight increase, however. (It is theorized that officers felt more competent in abilities and required referrals less.)

-1

۶

T

 Schreiber attributes some of the lack of changes in referrals to the pre-training level of expertise of the officers.

16. Schreiber, F. Barry. Thesis entitled, Design, Implementation and Evaluation of a 24-Hour Crisis Intervention Training Program for Police.

TYPE O Me Alcohol Re

In addition to making referrals themselves, Boulder police made an effort to make citizens more aware of the social service agencies. The San Juan del Centro housing project is considered by Boulder officials to be a successful example of the police department's representative in a "storefront office" explaining to residents how to make contact with social service agencies. The Spanish-speaking secretary hired with grant funds provided a reliable resource in dealing with the large faction of Spanish-speaking residents in San Juan del Centro.

An intent of the demonstration program was to increase the amount of service activity provided by the neighborhood police. The Boulder grant proposal responded by noting that one method of improving community attitudes is to increase the amount of service provided by Boulder police. Recommendation number four of the Ossorio report suggested that officers note on their log sheets any public service activity so that data could be used as part of the officers' regular evaluation. One of the expected benefits was that officers would be more inclined to emphasize community service.

58

-	1975			1976			1	
		Quar				Quai	ter	
OF REFERRAL	ist	2nd	3rd	4th	lst	2nd	3rd	4th
ental	2	1	15	11	10	25	0	38
ecovery Center	27	35	36	26	18	48	55	61

## TABLE 13: MENTAL AND ALCOHOL REFERRALS MADE BY BOULDER POLICE DEPARTMENT

## K. EMPHASIS ON SERVICE ACTIVITIES AND COMMUNITY CONTACTS (ELEMENTS #10 AND #13)

The grant application set forth two goals related to service activ-

ities for the city and campus teams:

- hold 180 community presentations such that total attendance is at least 20 percent of the total population; and,
- e enroll 80 percent of the residents and 90 percent of the businesses in Operation Identification.

The community presentation goal was almost reached; the Operation Identification goal was unrealistic.

In the second quarterly report<sup>17</sup> (dated January 14, 1976), a request was made to reduce the grant period Operation Identification enrollment objective to 25 percent for residences and 35 percent for businesses enrolled. No reply to the request was recived by the Boulder Police Department which estimated that if every patrol officer did nothing but Operation ID for 1976, the original objective could not be achieved.

Calls from citizens for Operation ID service were originally planned to be handled as regular calls for service. <sup>19</sup> However, due to the large citizen response, team members could not keep up with the demand during their regular duty hours. Late in 1975, the task was then shifted to an overtime activity. However, the limited amount of overtime monies and volunteers to work overtime resulted in a smaller than planned Operation Identification program.

Approximately 900 Operation Identification enrollments (perhaps about 5 percent of all residences) were conducted by Boulder teams between June 1975 and December 1976, as shown in Table 14 below. The original plan was to conduct Operation ID and security checks on a one-to-one basis; however,

18. Quarterly Report, p. 10.

3 1

19. Dispatchers were instructed to stack requests for Operation ID service on a prioritized basis until a team member became available.

	Number of Community	Total	Number of Operation
Date	Meetings	Attendance	Identifications
June - September 1975	over 50	over 1,000	128
October - December 1975	9	238	235
January - March 1976	37	2,333	266
April - June 1976	55	1,123	110
July - September 1976	52	1,410	111
October - December 1976	28	899	_53
TOTAL	over 231	over 7,003	a) 903
(a) About 10 percent of the pop	ulation in t	the city.	

that approach was dropped because it was too expensive. One crime prevention officer could only complete seven to ten individual presentations per day. The model for Boulder's Operation Identification program and home security check was the experience of the Hill Task Force. The task force targeted an area containing 483 residences for an Operation Identification program and achieved the results shown in Table 15.

• participate • not interes • residents • didn't have TOTAL RES

If the city is assumed to have a population of 63,000 with between three and four people per household, then there are somewhere between 16,000 and 21,000 potential households that could participate in Operation Identification. Even assuming all 903 "Operation Identifications" shown in Table 14 were residential,

T

TABLE 14: COMMUNITY MEETINGS BY NORTH AND SOUTH TEAMS

## TABLE 15: SUMMARY OF TASK FORCE OPERATION IDENTIFICATION PROGRAM PARTICIPATION

	Number of Residences
ed in Operation Identification	339 (70 percent)
ested	33
in transition	13
ve Operation Identification	98
EIDENCES	483 (100 percent)

<sup>17.</sup> Sent by Captain Clinton Fullen, Team Policing Project Director in Boulder, to Division of Criminal Justice, State Services Building, Denver, Colorado.

which is unlikely, then approximately 5 percent at best of the target population was reached during the team policing demonstration program. Clearly the task force, by concentrating in a small area with a much higher ratio of officers per population, achieved a much larger participation rate in Operation Identification than did the whole patrol division covering all the city.

## L. STREET STOPS AND FOOT PATROL (ELEMENTS #11 AND #12)

The team policing theory states that foot patrol should be emphasized while street stops and field interrogations should be used sparingly. Boulder's proposal does not specify what emphasis would be placed on street stops and field interrogations, but does say that "park and talk" as well as "walk and talk" would be encouraged.

Two shifts of foot patrol operated in the downtown area where the central part was being converted from a street to a pedestrian mall early in 1977. Downtown merchants have from time to time requested that the police take action to get rid of hippies panhandling on the downtown streets. The North Team commander elaborated that "panhandling as practiced by these dudes is equivalent to strongarmed robbery." During the days of the Hill Task Force, which routinely used foot patrol, a primary objective was to keep the hippies out of Boulder.

The downtown foot patrol area contains a range of establishments from expensive little boutiques and restaurants to Shannons Bar which was considered to be a rough place by Boulder police--motorcycle riders, cowboys, students, and hippies all contribute to the atmosphere of the bar. Hence, there is a potential conflict between different classes of people in the area and the police are expected to intervene.

logs.

are as follows:

7

1

Officer log data are useful for examining field interrogation and public

relations contacts however. An analysis of a sample of officer log data from the South Team in March 1975 was conducted and is summarized below. The South Team contained 4 sergeants, 23 officers, and 1 clerk. A

picture of an average day at work for an officer has been compiled from the

"officer's monthly log" maintained by the department. 21

20. A computerized "Daily Field Activity Report." 21. Logs for 19 of the 23 officers were available for the month of March 1976, and consist of the number of events per officer by day and shift. Twentysix types of events are recorded. The data cover 245 officer shifts distributed among the 93 possible shifts during the month of March. Data are missing for only two shifts: the second shift of March 26 and 27; all other shifts have data recorded between one and five officers.

62

The Urban Institute citizen survey in January 1976 found that 52 percent of the citizens recalled having seen a police officer patrolling in their neighborhood in the previous week and, among citizens who saw patrolling officers, no one recalled observing an officer on foot patrol.

Although while in Boulder the authors observed a number of officers in the "park and talk" mode of operation, a quantitative estimate of this activity could not be obtained from the obvious source: the officers' daily

The problems with using officer logs as a data source on foot patrol

• Old logs were often destroyed which makes it impossible to compare the "pre" team policing period with the "during" period.

• The logs were abandoned late in 1976 and a new recording system is being implemented.<sup>20</sup> The logs were thought to be unreliable for management purposes.

• "Foot patrol" as such is not coded as a type of activity.

Shift	Time	Average Daily Number Officers Recorded	Average Number of Calls Recorded
Day	0700 to 1700	3.19	25.8
Evening	1600 to 0200	2.29	25.4
Night	2200 to 0800	2.41	11.1

## TABLE 16: AVERAGE NUMBER OF OFFICERS AND CALLS BY SHIFT--SOUTH TEAM, MARCH 1976

The day shift has the highest average number of officers as shown in Table 16. The day shift also contains the largest number of events. A total of 1,933 events were recorded in the March data and are summarized in Table 20, which shows the distribution of events by type and shift. The average number of events per officer shift is also shown in Table 17 on the right side. On the average, in the South Team during March 1976, an officer recorded 7.89 events per shift, of which 2.13 were "incident reports" events, 1.05 were "complaint report" events, 2.10 were some type of traffic events, and the remaining 2.61 events scattered among the remaining types.

## M. DEPLOYMENT ACCORDING TO DEMAND (ELEMENT #15)

The Boulder proposal follows the theory that patrol personnel should be deployed according to the time and location of crimes and calls for service. The local evaluator also functioned as a crime analyst and prepared maps showing the location and type of crime. The maps were given to the teams.


The South Team commander reported that he used the maps to assist in the assignment of officers to beats. Starting in January and February 1976, patrol officers in both teams were deployed on the basis of an analysis of crime by area, time and type of crime.



		Total	Number*		Aver	age Per O	fficer Sh	ift
	Shift	Shift	Shift	A11.	Shift	Shift	Shift	A11
1	Ø 1	₽2	13	Shifts	#1	#2	13	Shifts
Officers	8	6	5	19				
Officer Shifts Recorded	99	71	75	245		~-~		
Complaints	105	107	45	257	1.06	1.51	0.60	1.05
R Accidents	55	42	7	104	0.56	0.59	0.09	0.42
E' Incidents	186	196	141	523	1.88	2.76	1.88	2.13
P ARC Holds**	1	· 0	0	1	0.01	0	0	0.00
O Burglary Prevention	3	0	0	3	0.03	0	. 0	0.01
R Alarm Cards	7	6	13	26	0.07	0.08	0.17	0.11
T Impounds	18	16	4	38	0.18	0.23	0.05	0.16
S Hental Holds	1	2	0	3	0.01	0.03	0	0.01
T							·····	
R A - Tickets	42	16	7	65	0.42	0.23	0.09	0.26
A P - Tickets	. 79	51	31	161	0.79	0.72	0.41	0.66
F 5 - Tickets	10	12	. 1	23	0.10	0.17	0.01	0.09
F PA - Tickets	15	12	11	38	0.15	0.17	0.15	0.16
I Warnings	108	70	9.	187	1.09	0.99	0.12	0.76
C "10-46 <sup>1**</sup> *	22	16	2	40	0.22	0.23	0.03	0.16
A R HisdSelf Initiated	6	19	1	26	0.06	0.27	0.01	0.11
			0	20	0.00	0.27	0.01	0.11
R Shoplift E FelonSelf Initiated			1	1	0	0	0.01	0.00
		·	0	0	U 0	0	0.01	0.00
		-	. 0	0	0	. U 0	0	0
T FelonyOther S	C	) ()	U	U	U	U	U	U
				· · · · · · · · · · · · · · · · · · ·				· · · ·
llisc. P/R Residential S		7 3	1	11	0.07	0.04	0.01	0.04
E P/R Business	1	7 137	2	156	0.17	1.93	0.03	0.64
R P/R Pedestrian		1 0	0	1	0.01	0	0	0,00
V S/P or F/I		8 12	3	23	0.08	0.17	0.04	0.09
I Appioto	5	9 52	61	172	0,60	0.73	0.81	0.70
G 72 Hour Starts+	3		2	38	0.35	0.01	0.03	0.16
E follow-ups++	1		3	36	0.15	0.25	0.04	0.14
E forrow-ups ++-	1	<b>,</b> 10		50				
					1			
Total Events	80	0 788	345	1933	8.08	11.10	4.60	7.89

## TABLE 17: SUMMARY OF SOUTH TEAM OFFICER ACTIVITY IN MARCH 1976

\*South Team Shift #1 = 0700 to 1700, Shift #2 = 1600 to 0200, Shift #3 = 2200 to 0800.
\*\*Alcoholic Recovery Center
\*\*\*Traffic Assists
+Abandoned Cars
+Abandoned Cars
++On complaints--probably indicates followups on residential burglaries performed by patrol officers.



Some South Team officers requested that the local evaluator try to ascertain whether the number of burglaries at night changed as a result of patrol activities that evidently were conducted according to the crime analysis maps. The data were inconclusive and the local evaluator stated that there was "little change in the commercial burglary rate. Thus, any changes in the types of patrol tactics would seem to have little effect in preventing crime." However, since night burglaries averaged 21 per month in the south, only large changes in the burglary rate could be detected with only a few months of data.

Union rules constrain shift assignments. The rules demand that shift assignments are made on a permanent basis based on seniority. If police managers want to make a change, the rules require that the least senior officer on a shift be the first one assigned to a new shift. Thus changing shift assignments to match demand is not a simple task.

In Boulder, patrol manpower appeared to be allocated in proportion to demand by day of week and shift with one exception: The night shift was not as busy. Two measures are available on how well patrol resources are scheduled in response to workload. The percentage of clock time when all units in a team are out of service measures how often no units are immediately available to answer a call for service. Table 18 contains the percentages by day of week and shift for a one-week sample period in November 1975. During the third shift (night) and on Sunday, there was a much lower chance that a call would have to be queued until a patrol car became free to respond. The second measure of how well manpower is matched to workload is the percentage of a patrol officer's working hours that is spent answering calls or on performing administrative tasks. As with the first measure, the second also shows that the third shift (night) is not as busy as the first two shifts. Hence, relative to demand, there are more officers on duty during the third shift. (See Table 19.)

TABLE 19: PERCENT OF PATROL OFFICER'S WORKING HOURS SPENT ANSWERING CALLS FOR SERVICE OR PERFORMING ADMINISTRATIVE TASKS (BOULDER NORTH AND SOUTH TEAMS)

> Ap Ma Ju Ju

-

T

Depending on the shift, the average number of officers on duty per team varied from about three to four in May 1976 as computed from the data in Table 20. This table also shows that, for any shift, the number of officers

66

DAY	SOUTH TEAM	NORTH TEAM
MON	8%	24%
TUES	11%	22%
WED	24%	34%
THUR	15%	37%
FRI	23%	25%
SAT	25%	18%
SUN	11%	6%
SHIFT ·	<u></u>	
1 (Day)	28%	37%
2 (Evening	g) 20%	27%
3 (Night)	2%	7%
	·	

TABLE 18: PERCENT OF CLOCK TIME WHEN ALL UNITS IN A TEAM WERE OUT OF SERVICE (11/4/75-11/10/75)

Mor	nth	Shift 1	Shift 2	Shift 3
pril	1976	58%	55%	37%
lay	1976	61%	57%	45%
June	1976	64%	73%	44%
July	1976	74%	70%	46%

on duty changes from day to day, but usually only plus or minus one officer away from the average. On Shift 1, there are some days when a team has only two patrol officers on duty versus seven officers on another day. The reasons for the variations in officers on duty has not been fully explored; however, the data indicate that the teams were partially successful in matching patrol personnel to the workload. The smallest number of officers on duty occurs on the third shift (night) when the workload per officer is lowest.

		f Officers		
Number of Officers On Duty	Shift	Shift	Shift	
	1	2	3	
	0	1.7%	1.7%	
2	3.4%	10.3%		
3	24.1%		41.4%	
4	46.6%	46.6%	29.3%	
5	17.2%	8.6%	1.7%	
6	6.9%	0	0	
7	1.7%	0	0	
TOTAL	100%	100%	100%	
	(N=58)*	(N=58)	(N=58)	
Average Number Officers on Duty	4.05	3.50	3.03	
*Data were missing for 2 of the 31 of				

TABLE 20: NUMBER OF OFFICERS IN A TEAM AREA ON DUTY BY SHIFT (DATA FROM MAY 1976)

> N. CHANGES IN MANAGEMENT STYLE (ELEMENTS #16, #17, #18, #19)

According to team policing theory, certain management characteristics

should be adopted:

• authority should be decentralized to the team commander (Element #16)

• any quasi-military style of command is eliminated (Element #17) • commanders use participative management techniques (Element #18) • incentives are compatible with team policing

(Element #19)

The Boulder proposal stated that the team commander would have 24-hour responsibility for the team area. Team commanders at times were given 24-hour responsibility. The North Team commander worked a varied schedule to get a sample of each shift as well as a mix of inside and outside assignments. Both North and South Team commanders reported that team meetings became unruly and were not worth the cost (i.e., about \$500 per meeting for wages). The South Team stopped having formal meetings and the North Team turned to "shift meetings" consisting of 5 to 7 officers and sergeants. The smaller meetings were favored by the team commander because, in his words, "There is less bitching and more serious discussion about accomplishing team objectives." Even though the lieutenants did not enjoy the smaller team meetings, they felt the meetings gave patrol officers an opportunity to unload their complaints, a process that usually took about 45 minutes at the start of the meeting. The South Team commander found that three very simple rules improved the meetings: • raise your hand if you want to talk

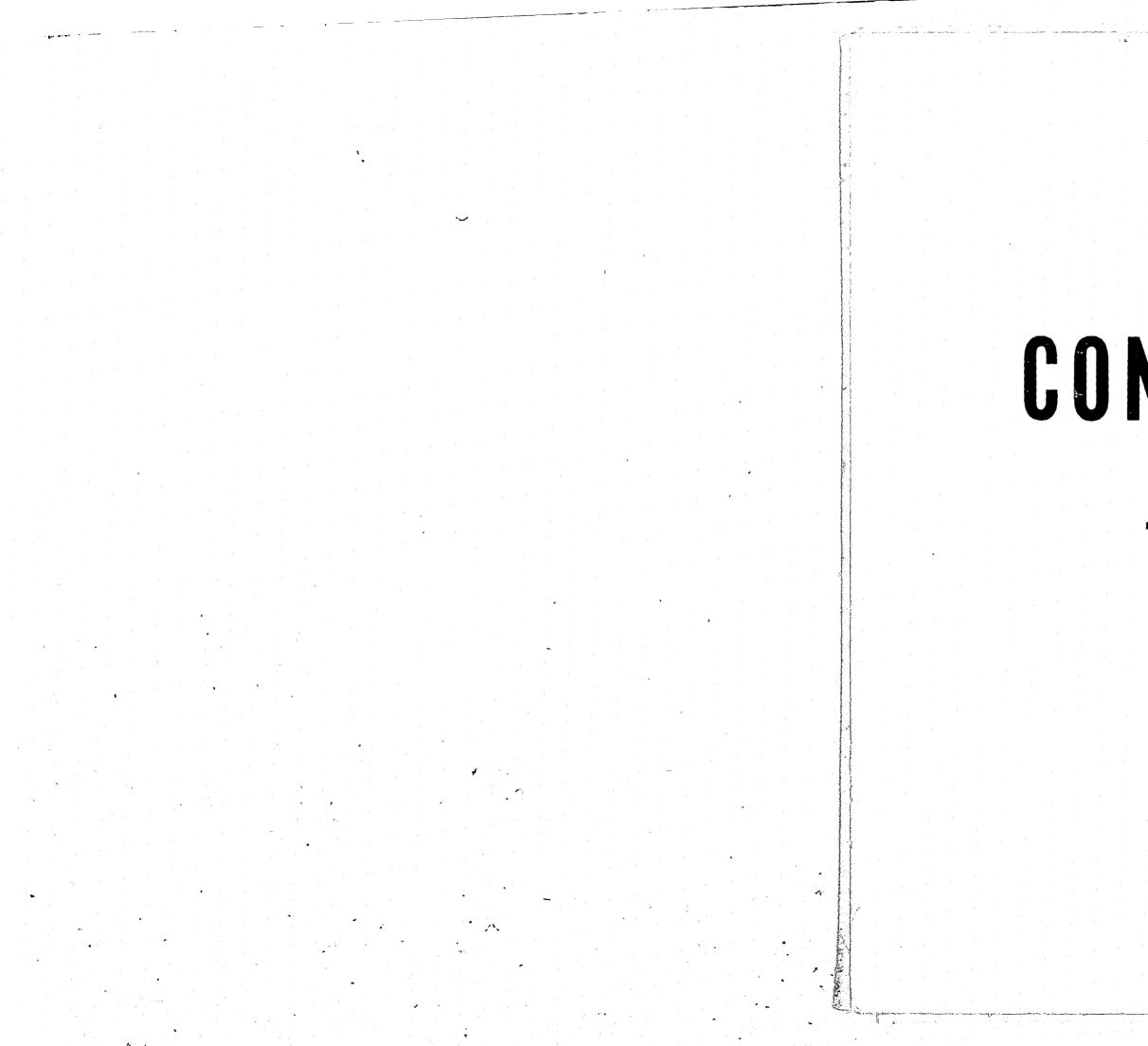
• only one person talks at a time • no shouting

The meetings did open up communications between the patrol officers and the lieutenants. Officers came to their commanders to discuss problems that they previously would have kept to themselves.

T

Although the proposal stated that one goal of the organizational training effort was "to reduce the problems caused with the transition from a

68





# 1 OF 2

para-military structure to a more participative approach," little data are available on how much "duasi-military" management style was eliminated. Team policing theory holds that decreases in quasi-military management should increase job satisfaction of officers. Patrol officers and their superiors, at least in private meetings, conversed on a first-name basis. However, the feeling of the patrol division in general was that Chief Barber issued too many orders without enough planning or consultation. The patrol division's respect for Chief Barber fell because they thought he made too many snap decisions and voiced too many promises that were often reversed or reformulated at a later date.

The objective of using techniques of participative management was stymied from the first official day of team policing in Boulder. In spite of a planned 6-month startup period, Chief Barber announced that, on July 1, 1975, the patrol division would start operating in the team policing The original planning period was to have been from July to December mode. 1975. Team members had ample reason to conclude that participative management was just rhetoric. The teams apparently never set their own objectives; hence could not evaluate their own performance against their own objectives. Had the team policing program in Boulder been put to a vote, it would have been defeated by the patrol officers. In the January 1976 survey of patrol officers, the response to the question, "Has neighborhood team policing improved things in your police department?" was 31 "no" versus only 10 "yes."<sup>22</sup>

22. The response to this question in Boulder is similar to the responses in all other team policing demonstration sites except for Santa Ana. Actual percent "no" responses are as follows: Boulder 76 percent; Santa Ana 11 percent; Multnomah 88 percent; Elizabeth 70 percent; Hartford 81 percent; and Winston-Salem 87 percent.

On the positive side, there is evidence that some "participative management" occurred between team officers and their immediate supervisors. Compared to the other five team policing demonstration departments, Boulder officers fall about in the middle of the range of how much influence officers say they have about decisions influencing their jobs. Two questions in the January 1976 patrol officers survey indicate some degree of participative management was used. However, without a pre/post team policing comparison, the results are only suggestive. Team policing started in Boulder before the first patrol officer survey could be conducted. The distribution of officers responding is shown below.

•

They al Often Somet Seldo They

In general, how much do you participate in decisions affecting the carrying out of your work?

Almost Freque Occasi A litt Almost

Even though the majority of officers feel they do participate in decisions affecting their work, a wide majority feel that they are poorly informed by management, as indicated by the responses shown below:

\$

Т

1.

70

Do your immediate supervisors ask your opinion when a problem comes up which involves your work?

always ask my opinion n ask	l officer
times ask	18 officers
om ask	13 officers
never ask my opinion	9 officers
Total	<u>    l</u> officer
IOLAL	42 officers23

t always		0
ently		3 officers
ionally		11 officers
tle		14 officers
never		13 officers
	1	<u>l</u> officer
To	otal	42 officers23

23. One officer did not respond to these questions.

Management keeps us in the dark about things we ought to know.

Strongly agree	16	officers	(37%)
Agree	17	officers	(40%)
Agree somewhat	6	officers	(14%)
Disagree somewhat	2	officers	( 5%)
Disagree	2	officers	( 5%)
Strongly disagree		_officers	
Total	43	officers	

Among the other five team policing demonstration departments, the percent of officers who responded "strongly agree" to the above question ranged between 1 percent (Santa Ana) and 31 percent (Hartford). Hence Boulder had the worst record of "management" keeping officers informed. A more detailed discussion of organizational changes is contained in Section H, "Organizational Changes."

## P. COMPATIBILITY OF INCENTIVES (ELEMENT #19)

Under the team policing theory, incentives are supposed to be compatible with other team policing concepts. The proposal stated that "The Boulder and CUPD shall revise their organizational reward systems in order to record ze and validate the police service functions which will meet the full service criteria for quality police performance."

In general, Boulder personnel can receive pay increases for the following reasons:

- exceptional performance as identified through a merit rating system;
- college courses passed with a grade of "C" or better;
- firearms proficiency; and,

o longevity.

The details are discussed in the following paragraphs. Incentives are not very closely linked to team policing.

Pay and incentive schedules are spelled out in the agreement between the Boulder Police Benefit Association and the City of Boulder dated October 31, 1975. The agreement contains the following highlights: • All new employees are subject to a six-month probation period. • The normal work week is 40 hours. Employees who are detectives are paid \$80 per month as compensation for all overtime worked other than court appearances. Patrol officers are paid for the amount of overtime they actually work. All officers hired after January 1, 1976 will receive increases in pay according to the new merit system.<sup>24</sup> An annual review will determine which merit increase will apply. There are five levels ranging from no increase for "unsatisfactory" performance up to 9 percent for "exceptional" performance. Sergeants are paid and receive increases in a manner similar to officers and detectives. When employees reach the maximum salary level for at least one year, they then become eligible for additional merit step increases of either 1 percent or 2 percent, based on individual performance as determined by the chief. Employees can receive salary adjustments from \$30 to \$50 per month according to how many college course credits they pass with a grade of "C" or better.

ciency with firearms as determined by monthly "shoots." A uniform allowance of \$20 per month is paid for employees required to wear "street" clothing. Patrol officers are furnished all required equipment with the exception of shoes, boots and undergarments.

Part IX.

T

A salary adjustment from \$20 to \$25 per month can be earned by profi-

24. Copies of the rating forms are contained in an Appendix in

## P. INFORMATION FLOW (ELEMENT #20)

74

According to theory, team policing is supposed to result in team interaction and information sharing. The Boulder proposal suggested that the Hill Task Force could be used as a model where team briefings were used to transmit ideas, information, philosophy and techniques.

In the opinion of the local evaluator in Boulder, there was no positive change in information sharing. Furthermore, a decrease may have occurred. One reason for thinking that information sharing decreased was the widely held belief that the Arapahoe Avenue line not only stopped officers from moving into the other team areas, but also stopped the transmission of information between teams. Within teams, the team meetings were probably too infrequent to have significantly changed the information flow among patrol officers. Information has always been exchanged at roll calls which have been conducted from the pre-team policing period to the present. The officers' own assessment of whether team policing increased the flow of information about criminal activity is mixed. Officers in the January 1976 survey expressed widely divergent opinions about the flow of information as shown by the response to the following statement:

Under the neighborhood team policing program, officers will be provided with more accurate and timely information about area problems and criminal activity.

Strongly agree		3	officers	(7%)
Agree		7	officers	(17%)
Agree somewhat		16	officers	(38%)
Disagree somewhat		7	officers	(17%)
Disagree		6	officers	(14%)
Strongly disagree		3	officers	(7%)
Total		42	officers	(100%)

The pattern of responses to this question in other cities exhibits wide differences across the other demonstration sites; Boulder officers are relatively pessimistic that team policing will result in better information about criminal activity.<sup>25</sup>

25. The percent of officers who responded "strongly agree" or "agree" are as follows: Boulder 29 percent; Elizabeth 59 percent; Hartford 44 percent; Multnomah 4 percent; Santa Ana 75 percent; and Winston-Salem 47 percent.

The University of Colorado Police Department (CUPD) is responsible for enforcing university regulations and Boulder municipal ordinances as well as state and federal laws on the campus which is located in the middle of the city of Boulder. CUPD had a budget of \$695,807 in FY 1975-1976. Over 90 people were employed by CUPD; however, many were on a work/study plan. The organization chart as of March 1976 is shown in Figure 12. The Campus Team in the Boulder team policing experiment was carved out of the field operations unit shown on the organization chart of March 1976. In the late spring of 1976, the department was reorganized along the lines shown in Figure 13. The attempt to implement team policing in CUPD was overshadowed by a labor dispute that erupted early in 1976 when an officer was fired. A grievance was filed in February 1976 by a majority of the patrol and dispatch personnel. A year later the campus police were "just recovering" according to one of the patrol sergeants. Chief Towle in January 1977 summarized his feeling about team policing in a two-day conference to describe Boulder's team policing experiences to representatives from other police departments in the Denver Region. Pointing toward a copy of the Prescriptive Package on team policing, he said, "Don't use the prescription unless you have [first] diagnosed the problem: I have seen a lot of people hurt badly, a lot of human 1. Bloch, Peter and Spect, David. "Neighborhood Team Policing," U.S. Government Printing Office, December 1973.

Preceding page blank

10

## IV. IMPLEMENTATION OF TEAM POLICING IN THE CAMPUS TEAM

## A. BACKGROUND

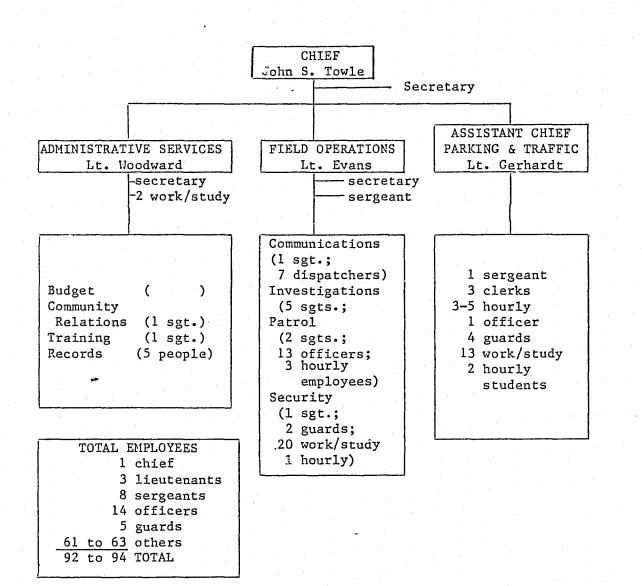


FIGURE 12: ORGANIZATION CHART AS OF 3/5/76 FOR THE UNIVERSITY OF COLORADO POLICE DEPARTMENT

. ....

. . .

.



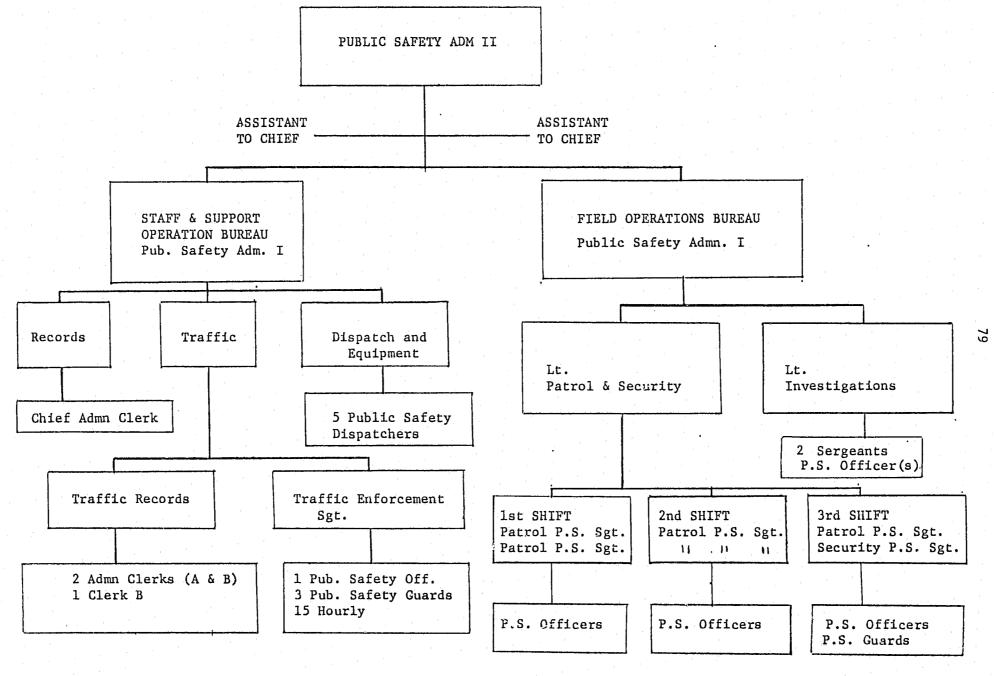


FIGURE 13: ORGANIZATION CHART OF UNIVERSITY OF COLORADO POLICE DEPARTMENT AS OF APRIL 1976

casualties . . . and now we are holding the wake." Trying to implement team policing in a troubled department proved to be ill-advised.

## B. THE LABOR DISPUTE LIMITS ANALYSIS

The analysis of the CUPD experience with team policing has been limited in this report for a number of reasons. The primary reason is that the labor dispute had more influence on the department than did any combination of "team policing" concepts. A formal grievance was filed February 26, 1976 charging the department with harassment and intimidation. The firing of a patrolman on February 8, 1976 was reported as a central issue in the grievance.

The patrolman was fired for the only reason allowed under the Colorado State personnel system (which applies to officers in the campus police department): inability to perform his job. Joe Evanoski of the Colorado Association of Public Employees aided in the filing of the grievance and was quoted as saying "they [Chief Towle and his staff] . . . had it in for him."2 Evanoski reported that some officers had demanded that Chief Towle be suspended.

The University supported the Chief who stayed on the job. A police department spokesman explained that he thought the department had hired some unqualified personnel. These personnel were said to be unnecessarily rough with suspects and to have blatantly ignored university policy and local law. This is supported by opinions expressed by some Boulder Police Department personnel who reported that some patrol officers from the campus department had applied to the city for police department jobs, but were rejected. 2. Silver and Gold Record, April 20, 1976, p. 7. Published by The University of Colorado Faculty and Staff Councils.

In retrospect, the results of the survey of CUPD officers conducted in January 1976 could have warned of the approaching labor rift. Twenty-three members of the campus team filled out the questionnaire. The most striking pattern is the clear splits in responses indicating that there were two opposing factions. For example, 65 percent of the officers responded that they were "well satisfied" with their job versus 26 percent who responded "very dissatisfied." No one was "neutral" and only 7 percent were "a little dissatisfied."

By a 9 to 1 margin, the officers supported the team policing concept, but responded 6 to 4 against the proposition that the team policing program had improved things in the department. When asked, "Are you actively looking for another job at present?," about 4 in 10 responded "yes." Officers' opinions about their supervisors tended to be either very positive or very negative. Neutral responses were rare.

Largely because of the fact that CUPD is a small department, it already conformed to seven of the twenty team policing elements listed in Table 5.

"Define Neighborhood Boundaries" (Element #1)-They already existed since the entire university area became the "neighborhood team area."

-

T

3. When The Urban Institute personnel returned to Boulder in April 1976 and reviewed the results of the January 1976 survey with (then) Lt. and (now) Capt. Bill Woodward, he chastised The Urban Institute for not reporting the survey results to him sooner. Between the time the survey was conducted and the time the summary results were returned to CUPD, the labor problems had surfaced. Woodward indicated that the survey could have provided a useful warning about brewing trouble.

C. IMPLEMENTATION OF ELEMENTS

"Establish Teams of 20 to 40" (Element #2)-The "team" already existed in the sense that the officers were already working in the "team area."

"Deliver Services in Neighborhood Only" (Element #3)-The department already confined itself to the campus which became the "team area."

"Training in Team Policing" (Element #4)-organizational development was already a part of the training program. The grant allowed training to be expanded as shown in Section F, "Goals for Training Hours Met." After the grant period, the department shifted emphasis and started training for specialization rather than have each officer be a generalist.

"Assign Detectives to Teams" (Element #5)-The detectives already worked in the "team area."

"Emphasize Foot Patrol" (Element #12)-Foot patrol was a previous practice.

"Establish Continuity of Assignment" (Element #14)-The officers had already worked primarily in their "team area."

Other team policing elements were being implemented when the labor dispute

## erupted; for example,

- "Detectives Train Officers" (Element #6) The detectives started training patrol officers to investigate both Part I and Part II Crime.
- "Officer Conducts a Degree of Investigation" (Element #7)-The detectives did assign some cases to patrol officers which allowed the detectives to concentrate on a few important cases. The detectives feared that they were being phased out. Patrol officers were not enthusiastic about doing followup investigation.
- "Make Linkages With Social Service Agencies" (Element #8)-Chief Towle issued a reference guide in February 1976. Previously CUPD had checked out all listed agencies in order to confirm the type of referrals each agency handled and what hours each one operated.
- "Make Systematic Referrals" (Element #9)—It may reasonably be assumed that referrals were made, although systematic data were not analyzed. The number of referrals for alcoholic treatment increased which resulted in a dramatic drop in arrests for misuse of alcohol. (See arrest data in Table 24.)
- "Emphasize Service Activities" (Element #10)-Chief Towle stated that service was to be emphasized and dispatch records indicate numerous service activities had been performed.
- "Use Street Stops and Field Interrogations Sparingly" (Element #11) — The CUPD always has been under informal peer pressure to be mellow while policing the campus and not act aggressively to members of the university community.

"Encourage Community Contacts" (Element #13)--Department policy and practice emphasized community contacts prior to the grant.

Т

The campus police were enthusiastically implementing a very complete set

of team policing concepts when the labor dispute shifted priorities from implementing team policing to saving the department. By the end of the grant period, the number of patrol officers had been reduced by about half due to officers being fired or quitting.

In spite of the turmoil within the police department, the level of serious crime remained at about the same level as in previous years. Table 21 contains a summary of offenses and persons charged. The reported number of serious crimes increased 4 percent in 1975 as compared to a 0.2 percent decrease in 1976. The number of persons arrested or summoned for serious crimes decreased about 9 percent per year between 1974 and 1976. This decrease contributed to a drop in the ratio of arests to offenses which went from 12.4 per 100 in 1974 to 10.2 per 100 in 1976.

"Deploy Officers Based On Crime and Service Demand" (Element #15)--The CUPD has a computer facility that printed maps and data so as to allocate manpower by hour of day, day of week and location.

"Decentralize Authority To The Team Leader" (Element #16)--CUPD had to centralize the command of detectives, dispatchers and patrol officers to form the "team."

"Use Participative Management to Set Objectives, Plan and Evaluate Team Performance" (Element #18) -- This was not implemented and there is no plan to implement it in the future.

"Set Incentives Compatible With Team Policing" (Element #19)---Plans were set to use Donald Cawley's "Evaluation Guide" modified for use in CUPD. Since the state of Colorado sets salary, there is no clear method for linking team policing performance with pay.

## D. IMPACT ON CRIME AND ARRESTS

Less serious offenses decreased dramatically from 1974 to 1976 as did the number of arrested or summoned persons, as shown in Table 22. Judging from the arrests, the majority of offenders on campus are now non-students.

TABLE 21: SUMMARY OF OFFENSES AND PERSONS CHARGED--UNIVERSITY OF COLORADO POLICE DEPARTMENT, 1974-1976

	S	Serious Of	fenses*	Le	ess Seriou	is Offenses			
		Number	Average Number		Number	Average Number			
		of	of Persons		of	of Persons			
	Number	Persons	Arrested or	Number	Persons	Arrested or			
	of	Arrested	Summoned	of	Arrested	Summoned			
Year	Reported	or	Per 100	Reported	or	Per 100			
	Offenses	Summoned	Offenses	Offenses	Summoned	Offenses			
1974	988	123	12.4	1175	511	43.5			
1975	1028	111	10.8	834	488	58.5			
1976	1026	105	10.2	469	167	35.6			
	*Rape, robbery, assault, burglary, larceny and auto theft (no homicides reported)								

TABLE 22: NUMBER OF PERSONS ARRESTED OR SUMMONED (ALL OFFENSES)

	STUD		NON-STU	/ - /-	TOT	
Year	Number	(%)	Number	(%)	Number	(%)
1974	351	(55%)	283	(45%)	634	(100%)
1975	277	(47%)	322	(53%)	599	(100%)
1976	118	(43%)	154	(57%)	272	(100%)

Table 23.

## TABLE 23: UNIVERSIT CRIMES, 1

		Reported Offenses									
Year	Criminal Homicide				1	1	Auto Theft				
1974	0	· 1			Julgidiy	Darceny	Auto Inert	Total			
4 · · · ·	0	4	0	49	97	814	26	988			
1975	. 0	2	2	40	172	793	19	1028			
1976	0	0	6	37	73	890	20	1026			

The large drop in burglary in 1976 was accompanied by a marked increase in The statistics on so-called "less serious crimes" exhibit dramatic

larceny. The total of burglary and larceny remained almost constant between 1975 and 1976 and increased only 6 percent between 1974 and 1975. decreases in the annual rates shown in Table 24. The declines might be explained by the following factors.

•

•

• One patrol officer commented that "the hard noses left the department."

5

T

The decreased emphasis on drug law enforcement is reflected in the arrest statistics shown in Table 24.

A detailed breakdown of serious crime betwen 1974 and 1976 is shown in


TY OF COLORADO	POLICE	DEPARTMENT:	NIMBER	OF	CEDIONS
1974-1976			NOLIDEK	01	DEKIOUS

Due to the serious decrease in patrol manpower starting at the end of April 1976, the amount of patrol decreased which may have decreased the opportunity for the police to observe crimes involving drugs and animals -- a substantial number of the "all other" crimes between 1973 and 1975 involved dogs and other animals. Foot patrol and coverage of dormitories increased.

Emphasis on marijuana offenses was reduced.

				UMBER OF F s Offenses		IIAROLD (	Less Se		•.	
				Crimes		Drugs				Tota
			Auto	Against		and	Drunk	A11		A11
Year	Burglary	Larceny	Theft	Persons*	Total	Liquor	Driving	Other	Total	0ffer
1974	17	97	- 1	8	123	86	24	401	511	634
1975	20	77	0	14	111	80	73	335	488	599
1976	1	73	16	15	105	15	13	139	167	272

## TABLE 24: UNIVERSITY OF COLORADO POLICE DEPARTMENT: NUMBER OF PERSONS CHARGED (ARRESTED OR SUMMONED), 1974-1976



attributed to team policing. briefly discussed below.

T

Since the workload (calls for service and officer-initiated calls) increased while the patrol force held relatively constant, productivity increased by necessity. Since crime has dropped in Boulder and a large number of community meetings have been held by patrol officials, it would appear that the effectiveness of law enforcement in Boulder has increased with the increase in referrals to social service agencies made by the police. The evidence supports a conclusion that the police have acted to improve community services.

## V. BOULDER OUTCOME CHANGES

In the review of the team policing theory, The Urban Institute identified eleven beneficial outcomes expected to result from implementing team policing. The eleven outcomes are listed in Table 25 along with a summary of the apparent results in Boulder. The Boulder grant application stated objectives for eight out of the eleven elements. Specific measures were cited in the grant application for six of the eight elements. The trends for two of the six measures were positive: clearance rates by arrest increased 13 percent and Part I Crime dropped 12 percent. The improvements in arrests and crimes cannot be

As indicated in Table 28, three out of the eleven desired outcomes in the federal model were not listed in the Boulder grant application and are only

The three outcomes involve improvements that are supposed to result as a consequence of team policing; namely, improvement in

> • productivity (Outcome #3) • effectiveness of law enforcement (Outcome #8) • community services (Outcome #11)

TABLE 25:

13.

# SUMMARY OF BOULDER POLICE DEPARTMENT EXPERIENCE WITH OUTCOME CHANGES

·1						
	Outcome Change in Federal Taam Policing Model	Was Element Stated As a Local Objectives	What Were The Types Of Measures For The Change Used In The Local Objective	Considering the Number, Timing and Magnitude Of The Implementation Changes, Is A Signifi- cant Outcome Change Plausible?	What Data Were Collected To Measure Change?	E Whe
1	Improve Police Community Relations	Yeв	Citizen Attitudes Before And During The Program	Perhaps	Officer and Citizen Surveys Only One Wave	5
2	Increase Officer Job Satisfaction	<b>Үе в</b>	Patrol Officer Survey Responses Before and During The Program	No	Officer Survey	Te and Ci Sa
3	Increase Productivity	No	-NA-	No	Demand for Ser- vice & Manpower	Ров
4	Increase Flow of Crime-Related Information to Police, Increased Reporting Rate of Crime	Yes	Increase in Clearance Rates	Perhaps	Number of Arrests	An Par Inc
5,	Increase Quality and Quantity of Investigations, Increase Number of Criminals Apprehended and Prosecuted	Yes	Arrests for Part I Crimes	Perhaps	Arrest Rates	
6	Improve Police Service	Yes	"Overall Level of Police Service"	Perhaps	Indirect Indicators	
7	Improve Crime Prevention and Control	Yes	"Greater Citizen Involvement in Crime Prevention" Reach 20% Population With Community Presentations	Yes	Number of Community Presentations, . Attendees	A) Popi
8	More Effective Law Enforcement	No	-NA-	-NA	-NA-	
9	Decrease Crime Rates	Yes	A 10% Reduction In Part I Crime	No	UCR Crime Rates	Part 1976 Afte +307 Pre
10	Decrease Citizen Fear	Yes	Not Specified	No	Citizen Survey	Citi Crim
11	Improve Community Services	No	-NA-	-NA -	None	•

•	
•	
Do The Data	
Indicate	
A Change? What Direction?	
No Change	
Team Policing	
and Possible De- crease in Job	
Satisfaction	
Possible Increase	
Arrests Per Part I Crimes	
Increased 26%	
ŋ	
-NA-	
Almost 20% of Population Reached	
-NA-	
<i>*</i>	
Part I Crimes In 1976 Dropped 12%	
After Changes Of +30% and -11% In	
Previous Years	
Citizen Fear Of	
Crime is Low In Boulder	
-NA-	
•	
ана стана и ст Стана и стана и Стана и стана и	A March and the second seco A March and A March and A A March and A March and A A March and A March and A A March and A March and A A March and A March and A March and A March and A Mar March and A March
and the second	

The proposal states that improvements in community attitudes towards police were expected and the expectation could be tested with data from The Urban Institute community survey which was originally planned to include two waves of interviews (100 interviews per wave) with Boulder citizens. The survey was limited to just the first wave administered in January 1976 after team policing had been implemented. In general, the survey indicated that Boulder citizens were quite satisfied with their police department although they had little contact with the police and were unaware that Boulder had a team policing program, and infrequently had an opinion as to how the department's operations should change.

allow comparisons.

T

In the October 1974 Ossorio survey, there were numerous questions that covered aspects of police/community relations and the general indication was

## A. POLICE/COMMUNITY RELATIONS (OUTCOME CHANGE #1)

Lacking results from two waves of the same survey to detect changes, the alternative is to use data from two different citizen surveys and two different police department personnel surveys to provide insights on changes in police/community relations. In October 1974, the Ossorio group completed a survey of 175 citizens (representing a 70 percent response rate to a mailed questionnaire). In January 1976, The Urban Institute telephone survey reached 100 households in Boulder. The questions used by the two surveys were not the same; however, certain questions are similar enough to permit comparisons. The January 1976 Urban Institute survey of officers was also compared to the Ossorio survey of officers conducted in 1974. Again, the questions were not identical, but certain questions are similar enough to

that citizens were either satisfied or had no opinion. For example, the citizens were asked to rate the police department in 15 areas of which 6 can be interpreted as indicators about community relations:

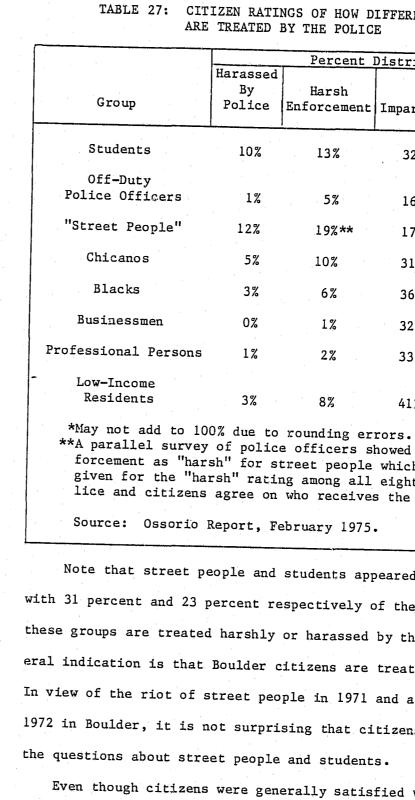
	]	Percen	nt Distr:	ibutio	on of	Respon	nses
	Very				Very	Don't	
Area	Poor	Poor	Average	Good	Good	Know	Total*
Responsiveness to Citizens	3%	10%	26%	34%	13%	14%	100%
Accessibility to Citizens	2%	9%	26%	33%	11%	20%	101%
Community Relations	5%	10%	35%	23%	2%	25%	100%
Public Image	7%	15%	35%	25%	3%	14%	99%
Community Service Other						-	
Than Law Enforcement	4%	13%	20%	13%	2%	48%	100%
Respect for Citizens' Rights	7%	11%	27%	24%	10%	20%	99%

TABLE 26: CITIZEN RATINGS OF POLICE DEPARTMENT'S ACTIVITIES IN COMMUNITY RELATIONS: SELECTED INDICATORS FROM 1974 SURVEY

Note that only 15 percent of the citizens rated the department below average on "community relations" and ratings for the other areas exhibited similar distributions.

Source: Ossorio survey, October 1974 (N=175).

The Ossorio group asked the citizens to "rate the department in regard to differential enforcement of laws dealing with different groups of the community" and the responses were as shown below.



.

<u>ر</u>

Even though citizens were generally satisfied with the police according to the Ossorio survey, they expressed a desire for more direct interaction

90

		-			
	Percent	Distributi	on of Respon	Ses	
arassed By Police	Harsh Enforcement		Lenient	Don't	Total*
10%	13%	32%	16%	28%	99%
1%	5%	16%	18%	60%	100%
12%	19%**	17%	27%	25%	100%
5%	10%	31%	14%	40%	100%
3%	6%	36%	14%	41%	100%
0%	1%	32%	33%	34%	100%
1%	2%	33%	28%	37%	101%
3%	8%	41%	4%	43%	99%

TABLE 27: CITIZEN RATINGS OF HOW DIFFERENT POPULATION GROUPS ARE TREATED BY THE POLICE

\*\*A parallel survey of police officers showed that 41 percent rated enforcement as "harsh" for street people which was the highest percent given for the "harsh" rating among all eight groups of citizens. Police and citizens agree on who receives the harshest treatment.

Note that street people and students appeared to have fared the worst with 31 percent and 23 percent respectively of the citizens responding that these groups are treated harshly or harassed by the police, but that the general indication is that Boulder citizens are treated well by the police. In view of the riot of street people in 1971 and a student antiwar riot in 1972 in Boulder, it is not surprising that citizens responded as shown on

between police and citizens and for a community relations program. The

relevant survey results are shown below.

TABLE 28: CITIZEN OPINION ON SUGGESTED CHANGES IN THE POLICE DEPARTMENT

· ·	Per	rcent I	Distributi	on of Cit:	izen Respo	onses	
	Strongly Agree		Undecided	Disagree	Strongly Disagree		Total*
Police Officers Should Have More Direct Interaction With Citizens	20%	47%	14%	7%	2%	10%	100%
The Department Should Initiate a Community Relations Program**	22%	56%	8%	2%	2%	10%	100%
The Community Rela- tions Program Should Include Community Relations Training For Officers	28%	46%	5%	3%	2%	17%	101%
The Department Needs More Financial Sup- port From The City	11%	22%	12%	7%	3%	44%	99%

\*May not add to 100% due to rounding errors.

\*\*The Ossorio survey of police officers in Boulder showed that 51 percent "strongly agree" and 37 percent "agree" with this statement. Hence, the police seem to be even more inclined to a community relations program than citizens who strongly support the idea. Source: Ossorio Survey.

The Urban Institute survey of 100 citizens was conducted by a random digit dialing procedure in January 1976. The large majority of citizens (91%) rated police services "good" or "very good" which compares with 61 percent of the citizens (excluding "don't know" responses) who rated the overall functioning of the police department "good" or "very good" in the Ossorio survey in 1974. The data suggest a possible improvement in the ratings given to the

1. Compared to the other sites in the team policing demonstration, this is the highest rating observed. Elizabeth was 86 percent; Hartford 77 percent; Multnomah 83 percent; Santa Ana 78 percent; and Winston-Salem 81 percent.

department by citizens even though the surveys were administered differently and did not have identical questions. The level of respect for police by citizens and vice versa was high according to the 1976 survey: 88 percent of the citizens responded that the police in their neighborhood had some or a great deal of respect for citizens. This can be crudely compared to the 61 percent of the citizens in the Ossorio survey who thought that the police respect for citizens' rights was average, good or very good. From this rough comparison it would be difficult to argue that respect has declined. Furthermore, respect for police as indicated by survey results in the other five demonstration sites showed no significant variation among sites. From this one can conclude that overall citizen respect for police is very insensitive to actions taken by the local police department. The direct contact between police and citizens in Boulder is infrequent, which indicates that the citizens have limited direct experience which might influence their opinion of the police department. For example, in January 1976, citizens responded that only--

- of the police.<sup>2</sup>

5

۶

2. Combining results from the citizen surveys in all six demonstration sites shows that of those citizens who talked informally with police, 43 percent said the experience caused their opinion of police to be more positive versus only 5 percent who said the experience caused a negative shift in opinion. The remaining 53 percent said it had no effect.

 17 percent had talked informally with a police officer in their neighborhood during the past month or so. Of those who talked, the majority said the experience had no effect on their opinion

27 percent lived in a household where someone had called the police for any reason in the previous 6 months.

• 32 percent had seen a police officer or detective investigating a crime in the past six months

By the end of the team policing grant, the estimate is that at most 20 percent of all Boulder citizens attended community meetings where police personnel were present.

The January 1976 citizen survey described team policing as a program "where police are assigned to small areas in the hope that they will get to know the people, understand their problems, provide better police service and control crime." Sixty-nine percent of the citizens said they thought this type of program would work in their neighborhood, but 73 percent said that to the best of their knowledge this type of police program was not operating in their neighborhood. Another 10 percent said they didn't know, while only 17 percent said "yes" the program was operating in their neighborhood.

The fact that the citizens had limited direct contact with the police and were not aware that the police were in the "team policing" mode supports the argument that there is little reason for the citizen survey to detect changes caused by team policing.

The conclusions about community relations are that the citizens in Boulder have generally been satisfied with the performance of the police department. Citizen opinion of the police was high prior to team policing and it is unrealistic -- considering the amount of contact citizens have with the police---to expect a sample survey of all citizens to reveal any marked improvement in how citizens rate the police department.

Both citizens and police are in favor of community relations programs. However, the citizens do not support increases in police budgets and the police say that they only have enough manpower to reach a small percent of all Boulder citizens each year through community relations programs that emphasize crime prevention, referrals to social service agencies, and informal communications such as occur during foot patrol or a "ridealong" (a citizen rides

along with an officer in a police car). Boulder has about one patrol officer per every 1,400 residents in the city. Hence, if each patrol officer spent, let us say, 10 percent of his working hours working on community relations, he could spend less than 10 minutes per resident per year.

Contrary to both the team policing theory and the expectations expressed in the grant proposal, there are strong indications that patrol officer job satisfaction has been moderately good all along but did not increase during the team policing grant period. However, many factors other than the introduction of team policing concepts contributed to an apparent lack of improvement in job satisfaction. These factors include:

- personnel.

-

1 1

According to the original evaluation plan, there were to be two waves of officer surveys so as to compare the pre-team policing period with the during period. Since Boulder team policing started before The Urban Institute patrol officer survey was administered, other less direct approaches for measuring changes in job satisfaction had to be used.

94

## B. JOB SATISFACTION (OUTCOME CHANGE #2)

• Chief Barber's management style which culminated in his resignation from the department.

 The expectations expressed by OTT officials about team policing which were viewed as unrealistically optimistic by Boulder patrol

• A decline in manpower and vehicles assigned to the patrol division as compared to an increase in the detective unit.

The most direct comparative measure of job satisfaction before and after the start of team policing is provided by the January 1976 patrol officer survey. (See Table 29.) Officers were asked to rate how they felt in January 1976 in comparison to a year earlier.

TABLE 29: OFFICER JOB SATISFACTION

Job Satisfaction	Current Year As Compared To Previous Year					
JOD SALISTACLION	Much Better Or Better Sa					
My Happiness In My Work		7% 40%				
Source: Urban Institute	Survey, 1976 (N=	100)				

The conclusion is that whatever changes occurred in job satisfaction, the contribution from team policing was either negative or smaller than the changes induced by other factors.

In support of the conclusion that team policing had either a negative impact or less of an impact on job satisfaction than other factors, the patrol officer survey in January 1976 showed that the officers are evenly split (agree versus disagree) on the statement that "The neighborhood team policing program represents no real change in the department's policy or procedures." Ninety-five percent of the officers surveyed agreed with the statement, "If neighborhood team policing succeeds, it will be largely the result of putting more men and aquipment on the street." Since the number of men and amount of equipment on the street did not increase and the officers were unsure whether team policing caused any real change in the department, the causal link between team policing and increased job satisfaction seems weak when compared to the other factors. For example, police officers expressed strong dissatisfaction with dispatchers but tended to think the situation was improving. Officers were almost unanimous in their belief that the amount of overtime pay significantly contributed to overall satisfaction.

T

Officers placed high importance on "crime fighter" type activity such as responding to a robbery in progress or making an arrest. They placed low importance on "social work" type activity emphasized in team policing such as attending neighborhood meetings, handling a family fight or a drunk passed out on the street.

Compared to the previous year, officers in January 1976 felt that their chances for "getting ahead on my job," "satisfaction with my progress" and "advancement on the basis of ability" had dropped significantly. When faced with the statement "there are so many changes going on here you never know what is going to happen next," 91 percent of the officers said they "strongly agreed" while the rest said that they "agreed." No officer disagreed. Clearly, the management style and changes were bothering the officers. The strongest evidence from the patrol survey that team policing had a negative impact on job satisfaction was that 72 percent of the officers surveyed responded "no" to the question, "Has the neighborhood team policing program improved things in your department?" The reasons cited by those officers who answered "yes" most often centered around the additional training provided by the grant and the increase in input by citizens and officers. The negative comments centered more around how the program was implemented rather than on team policing concepts. Officers frequently stated that team policing would require more manpower than was available in Boulder. One team officer noted that "the program is basically a good idea, but it is so poorly managed and administered that it has severely hurt morale and efficiency." In January 1976, one Boulder officer was distressed enough with the program to write to LEAA with copies to members of Congress. The writer stated

96

that if Boulder's original team policing objectives "are compared with current operations and attitudes, LEAA evaluators will be disappointed to find a wide gap between reality and the words written for the sake of \$179,000 of Federal money." The writer correctly predicted the major shortcomings in the Boulder program: lack of training prior to implementation and inept decisions "from the department's highest office." The writer was still optimistic and stated that "It is my hope that the program evaluation . . . will expose the mismanagement of a program that might otherwise be one of the most successful team policing attempts to date."

## C. ARRESTS INCREASE (OUTCOME CHANGE #5)

The grant proposal links two outcomes by suggesting that the goal of increasing the flow of crime-related information from citizens to team officers (Outcome Change #4) be tested by observing changes in the clearance rates for crimes (Outcome Change #5). The proposal specified that the goal was to increase the clearance rate by arrest from 19 percent to 24 percent. In the last quarterly report, Boulder claimed that the goal was accomplished since the number of arrests for Part I crimes in the last quarter of 1976 was 13 percent higher than the last quarter of 1975. The increase in arrests was achieved even though the number of crimes that could produce arrests decreased. The numbers of arrests are shown below on Table 30. Changes in arrests can be converted into changes in the arrest clearance rate by normalizing for the number of Part I crimes.

Although the increase in arrests is impressive, a clear argument attributing the increase in arrests to team policing cannot be made because certain links remain unexplained. The patrol officer survey in January 1976 showed that the officers were split (62 percent agreeing versus 38 percent disagreeing) on the statement that the team policing program will provide officers "with more accurate and timely information about area problems and criminal activity." Citizens in the January 1976 survey only indicated that they would

3. 1976 Arrests 1976 Crimes

7

98

TABLE 30: CITY OF BOULDER--ARREST FOR PART I CRIMES

	1975	1976
January	52	65
February	53	59
<u>March</u>	77	76
October	54	87
November	53	67
December	113	95

Since Part I Crime in the last quarter of 1976 were 11 percent less than the last quarter of 1975, the number of arrests per crime was 27 percent higher the last quarter of 1976 as compared to 1975.<sup>3</sup>

While the clearance by arrest rate for the Boulder Police Department showed a slight increase during the grant period, it would appear that Team Policing had little to do with that increase. Patrol officers did not act as investigators on any large or medium scale.

## D. FLOW OF CRIME-RELATED INFORMATION (OUTCOME CHANGE #4)

<u>1975 Arrests + 13%</u> = <u>1975 Arrests</u> 1975 Crimes + 27%

usually, but not always, help the police by reporting crimes and identifying

criminals. There is ample room for improvement according to the survey result

of the citizens:

111

• Do you think residents in your neighborhood would help police identify criminals?

i.	· ·	Boulder		Rang Other			
56	percent	responded	"usually"	38%	to	80%	
17	percent	responded	"occasionally"	7%	to	21%	
12	percent	responded	"seldom"	4%	to	22%	
15	percent	responded	"don't know"	8%	to	22%	
100	percent	total					

Do you think residents in your neighborhood would report crimes they observe to the police?

## Boulder Citizens

	Responses in
73 percent responded "usually"	five other cities
12 percent responded "occasionally"	are not significantly
7 percent responded "seldom"	different
<u>8 percent responded "don't know"</u>	from Boulder.4
100 percent total	<b>\</b>

Boulder did not perceive the linkage between team policing and the decrease in Part I Crime along with an increase in arrests for Part I Crime as strong enough to continue the experiment. An audit of the arrest cases could isolate what factors contributed to the increase in arrests. For example,

- How many arrests were made by patrol officers as compared to by the detectives? This could explain whether the increase in the number of detectives contributed to the increase in arrests.
- How many arrests were made "on-scene" versus those made as the result of an extended investigation? This could explain whether citizens gave patrol officers better leads during the preliminary investigation that produced an arrest.
- Has the quality of the arrests remained the same as measured by how the prosecutor and courts reacted? This could explain whether or not the increase in arrests was accomplished by making arrests based on flimsier evidence.

4. Chi square test not significant at .05 level of significance.

• Did the 1976 opening of the new criminal justice center with its luxury jail trigger any increase in the number of inmates? This could explain whether or not there was any increase in jail capacity.

The proposal stated that an improvement in the "overall level of police

service" was expected and proposed measures for quantifying the quality of police service included:

The goal of "greater citizen involvement in crime prevention" as stated

in the grant proposal received a substantial fraction of the patrol division resources. The specific goal was to hold 180 community presentations<sup>5</sup> with a total attendance of no less than 20 percent of the total population. As previously stated, actual performance fell slightly short of the goal.

Community presentations included the following types of events: 5. • A crime prevention "fair" with four local law enforcement agencies participating and an estimated 1,500 citizens attending • Chamber of Commerce Crime Prevention Task Force which cosponsors crime prevention fairs, workshops and publicity • Operation Identification

T

• Did the reports on the cases resulting in arrests in 1976 contain significantly more information from citizens than was presented in the previous year? This could explain whether or not changes in the information provided by citizens made a significant contribution to the increase in arrests.

> E. IMPROVEMENTS IN POLICE SERVICE AND CRIME PREVENTION (OUTCOME CHANGES #6 AND #7)

• reduction in use of force; • greater citizen respect for police; and, • greater citizen satisfaction with police service rendered.

• Sexual Assault Awareness Seminars

• Neighborhood Association programs to promote crime watch concepts • Crime prevention presentations to business, social and other miscellaneous groups

• School-level crime prevention programs

As mentioned previously, Boulder citizens were found to have high respect for the police and felt generally satisfied with police service according to the Ossorio survey in 1974 and the January 1976 Urban Institute survey as well.

On the topic of citizen respect for the police, data from the Ossorio survey of citizens are indirect, but show citizens respect the department.

For example:

9 1

- Only 5 percent of the citizens rated the "overall functioning" of the department as "poor" or "very poor" as compared to 51 percent who gave a rating of "good" or "very good."
- Citizens opposed by a 2 to 1 ratio a suggestion that "the city should consider bringing in high-ranking officers from the outside instead of only promoting from within."6

The Urban Institute survey, unlike the Ossorio survey, contained a question on citizen respect for police. The January 1976 response to the question, "How much respect to you think citizens in your neighborhood have for police officers?" was as follows:

> 48 percent responded "a great deal" 44 percent responded "some" 6 percent responded "not much" 2 percent responded "don't know"

The results to this question when asked to citizens from the other five sites are not significantly different from those in Boulder. The amount of citizen respect for police apparently is only weakly related to the local police.

Since The Urban Institute survey was conducted after the team policing program started in Boulder, the only pre-comparison of citizen attitude data comes from the Ossorio survey. One comparison of responses from the two surveys is shown in Table 31, which shows the pattern of responses when citizens

6. With hindsight, it is interesting to note that had the city followed police and citizen opinion on this subject, they would not have hired Chief Barber, a Californian, early in 1975 and Chief Barber might not have had to resign about a year later. The police also opposed bringing in outsiders and by a margin of 2.3 to 1 as compared to a 2 to 1 margin in the citizen survey.

Urban Institute citizens, January "When you think a the police service neighborhood, wou that, in general are doing a very a good job, a not job, or a poor jo 30% 61% 2% 2% 6% 100% (N=100)

were asked to rate "police services" in 1976 and "overall functioning" of the police department in 1974. Considering the fact that the questions were stated differently and the response scales were different, the response patterns do not exhibit any striking differences. Excluding the "don't know" responses, 97 percent of the citizens in 1976 rated police services better than "poor" versus 94 percent of the citizens in the 1974 survey. Part of the improvement in citizen ratings between the 1974 and the 1976 surveys may be explained by the critical tone of the Ossorio survey which asked citizens to respond to statements such as:

democratic one."

. 47

1

7. In the Ossorio survey, the choices were arranged starting with "very poor" and continuing on to "very good" and ended with "don't know."

Ossorio survey of c	itizone
	olice
-	
functioning."	
<b>D</b>	
Vory Cood <sup>7</sup>	9%
	9% 42%
	42% 28%
average	40%
Poor	3%
	2%
2	16%
	÷ • /a
Total (N=175	5) 100%
	Very Good Good Average Poor Very Poor Don't Know

TABLE 31: COMPARISON OF CITIZEN ATTITUDE--1974 VERSUS 1976

• "In order to minimize excessive secrecy and abuse of power, there should be a small committee of distinguished citizens who would act as a police review group." • "The present military structure should be replaced by a more

• "The department is too traditional in its mode of operation."

The Urban Institute could be characterized as having the opposite bias; namely, usually stating the questions in a tone favorable to the police. For example, comparing the two questions on Table 32, The Urban Institute list of possible responses started with the most favorable (namely, police services are "very good") while the Ossorio survey was just the opposite. The options started with the "very poor" rating. [In Table 32, the order of choices in answer to the question have been rearranged from that used in the Ossorio survey.]

A variety of questions on both the Ossorio survey and The Urban Institute survey touched on citizens' rating of police service rendered. One example concerned response time. In spite of the fact that the Boulder police believed that response times got longer, a comparison of the 1974 and the 1976 survey results showed no marked decrease in citizens' rating of how guickly the police arrived.

TABLE	32:	COMPARISON	OF	POLICE	RESPONSE	TIME
		1974 VERSUS	5 19	976		

Urban Institute survey	Ossorio Survey (November
(January 1976),	1974) rating on
"When police are contacted	"quick response to calls."
in your neighborhood, do	
they usually arrive"	very good 9%
	good 42%
42% very quickly	average 28%
24% somewhat quickly	poor 3%
5% not too quickly	very poor 2%
29% don't know	don't know 16%
100% (N=100) Total	Total (N=175) 100%

The citizen survey in January 1976 attempted to measure how citizens rated police services for which they had gained firsthand experience. Unfortunately, the value of the survey is low because the frequency with which citizens gain firsthand knowledge of how police services are delivered is low. For example, the 1976 survey showed that in the six months prior to the survey--

• 10 percent of the citizens had seen the police handling a drunk or disorderly person;

• 32 percent of the citizens claimed they had seen the police investigating a crime;

• 21 percent of the citizens said they had seen the police aiding a person who was sick or injured;

• 38 percent of the citizens had seen an incident where police were either arresting someone or questioning a suspect.

Excluding the tiny samp of ten incidents where citizens observed the po-

lice with a drunk or disorderly person, the percentage of incidents for which the citizen gave a "not so good" or "poor" response to the question, "How good a job do you think the police did in handling [the incident]?" was very low as

shown below:

• 7 percent for the "call police for any reason" incidents; • 3 percent for the "investigating a crime" incidents; • 5 percent for the "sick or injured" incidents; • 10 percent for the "arrest" or "questioning a suspect" incidents.

The vast majority of the incidents received a "very good" or "good" rating

by citizens.

T

• 27 percent of households contained a person who had called the police for any reason;

The only likely conclusions are either (1) the ratings were high both prior and during the team policing period or (2) the ratings were lower during the prior period and rose during the team policing period. The weight of the available evidence supports the first conclusion.

The police officers are ambivalent as to whether the team policing program is a better way to improve the quality of police services. Only 22 percent of the officers either "agree" or "agree strongly" with the proposition that the team policing program "is a better way for police to try to

improve the quality of police services than any other method" of organizing

the police department while a near equal percent "disagree" or "strongly dis-

agree." The overall pattern of response follows:

22 percent "agree" or "strongly agree"
35 percent "agree somewhat"
20 percent "disagree somewhat"
24 percent "disagree" or "strongly disagree"

The police also gave very mixed ratings to the services they were providing in January 1976. The survey posed the question: "When you think about all the police services in your neighborhood, would you say that in general police are doing a good job, a satisfactory job, or not so good a job?" The response pattern of officers surveyed was:

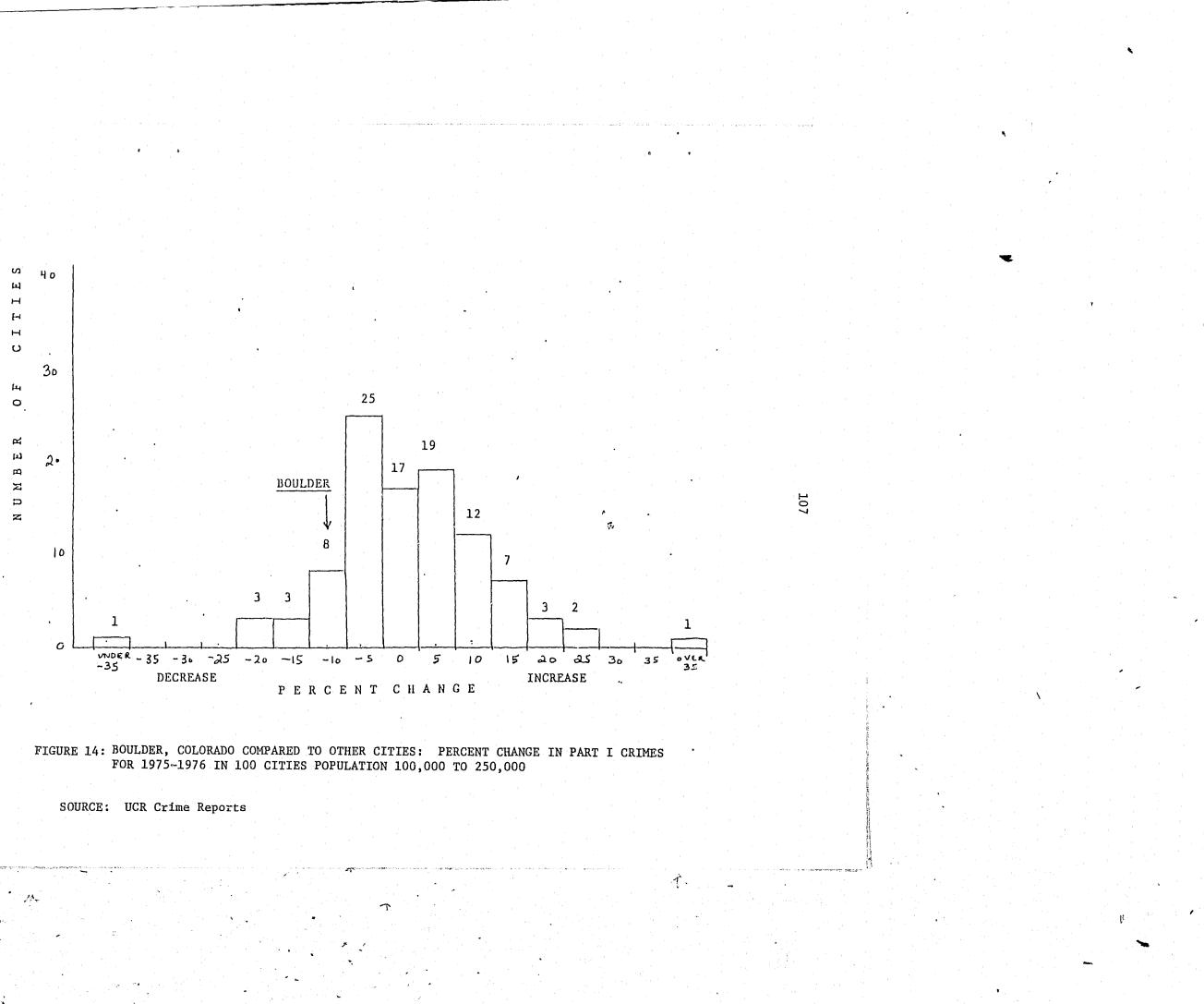
28 percent responded "a good job"
42 percent responded "a satisfactory job"
30 percent responded "not so good a job"

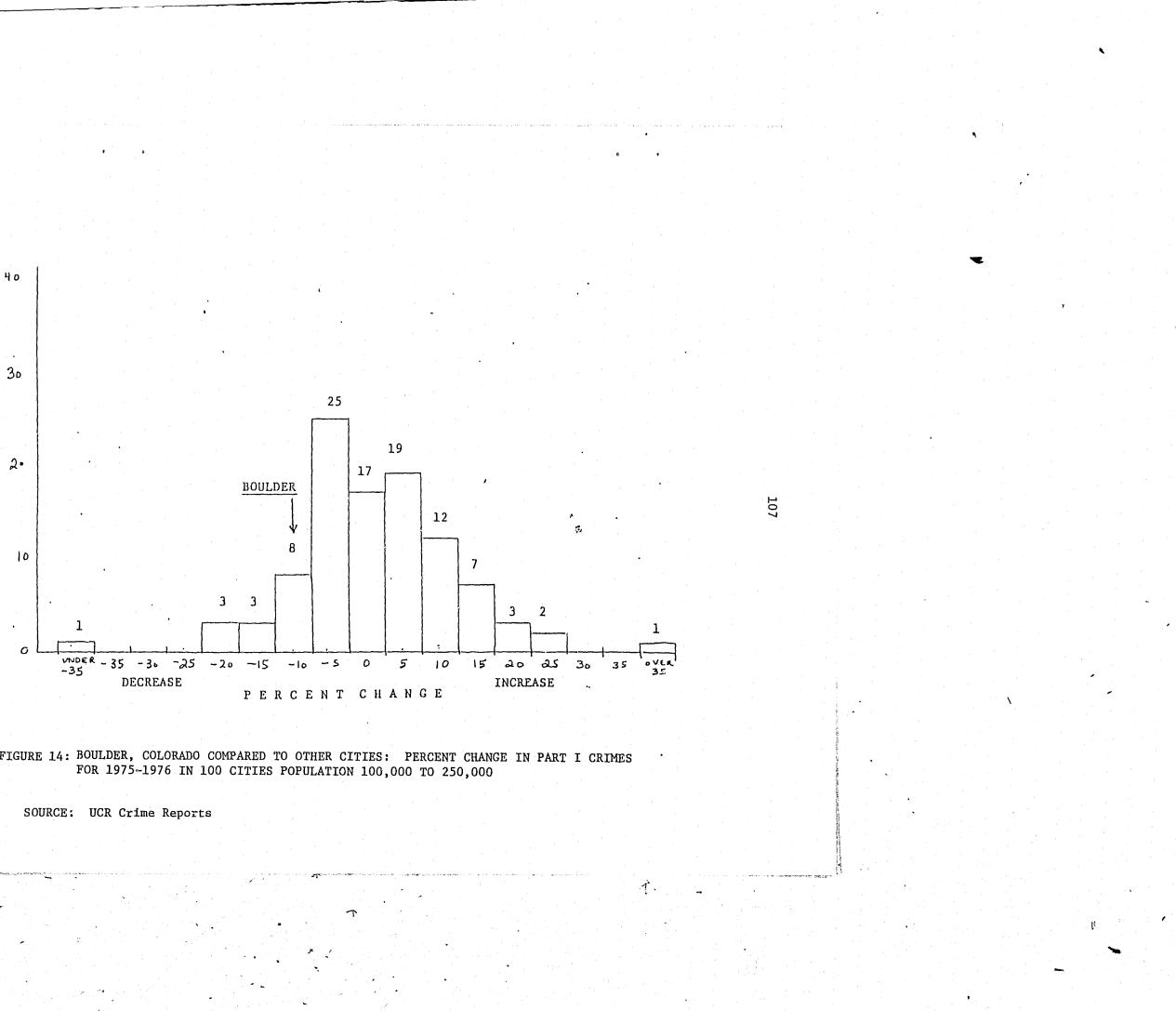
## F. PART I CRIME DROPS (OUTCOME CHANGE #9)

The goals of reducing Part I Crime by 10 percent and reducing citizen fear of crime [by an unspecified amount] were stated in the grant proposal. Part I Crime in 1976 was 12 percent lower than in 1975. Boulder's decrease in Part I Crime compares favorably with the decreases observed in 100 other cities with populations in the 100,000 to 250,000 population range.<sup>8</sup> About 7 percent of the cities had larger decreases than Boulder, while the remaining 93 percent had either an increase in Part I Crime or a decrease smaller than in Boulder as shown by the data in Figure 14. The drop in 1976 Part I Crime



<sup>8.</sup> Boulder's population is about 63,000 in the city and very near 100,000 including the campus population. Data for change in the 50,000 to 100,000 population group were available only for the years prior to 1976. However, using 1974-1975 data there was no statistically significant difference among cities above and below 100,000 population when comparing the distribution of percent changes in Part I Crimes.





was a sharp contrast to 1975 when the number of Part I crimes was 30 percent higher than in 1974. The 1973-1974 Boulder increase was larger than occurred in 90 percent of all cities in the 50,000 to 100,000 population range. Hence Boulder can claim both a large increase in crime prior to team policing and a large decrease during the team policing grant period.

Figure 15 contains a graphic representation of the change in Boulder's Part I Crime for 1974 to 1975 as compared to other cities under and over 100,000 population. The two distributions shown in Figure 15 do not have any statistically significant difference.<sup>9</sup>

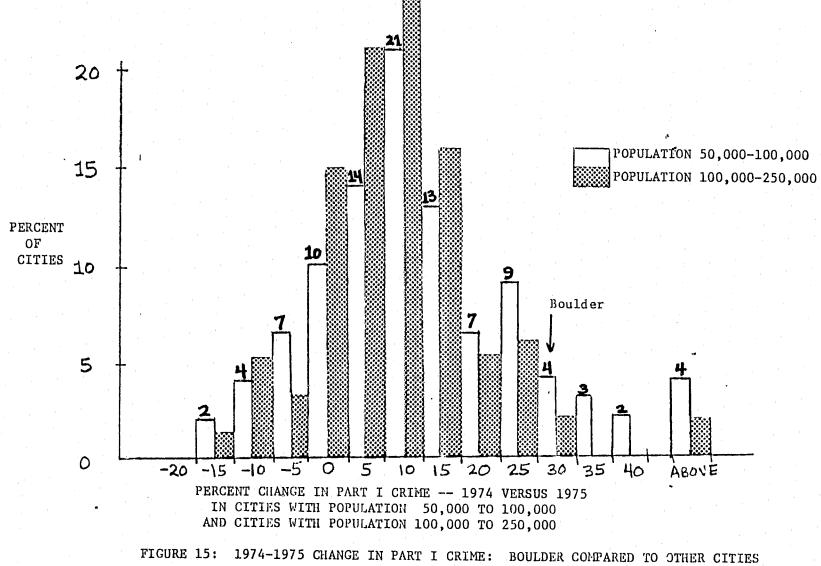
Some Boulder officials have expressed the explanation that crime dropped because so many criminals had been put in jail. But whatever the reasons for the drop in crime may have been, they were clearly not so strongly associated with team policing that Boulder officials continued the experiment. Perhaps, as shown in Table 33, a comparison of the drop in the 1976 Part I Crime with changes in previous years shows the recent drop is nothing out of the ordinary in Boulder.

# TABLE 33: DROP IN PART I CRIME, 1973-1976

		Change In
	Part	I Crimes
Year	Over Pr	evious Year
	Boulder	Nationwide
	· · · · · · · · · · · · · · · · · · ·	
1973	- 1%	+ 1%
1974	-11%	+16%
1975	+30%	+11%
1976	-12%	+ 2%*

9. According to a two sample Kolmogorov-Smirnov test, the hypothesis that the distributions are different must be rejected even at the 0.10 level of significance.





14.

The citizen survey in January 1976 shows that, in spite of the large increase in Part I Crime between 1974 and 1975, only 31 percent of the respondents believed that crime in their neighborhoods had increased in 1975. Fortynine percent believed there was no change, 6 percent said crime decreased and 14 percent didn't know.

Furthermore, the increase in Part I Crime apparently did not influence those three citizens in four who believed that the chances of being robbed or attacked in their Boulder neighborhoods were the same in 1975 and 1974. Citizen fear of crime in Boulder does not appear to be at all closely correlated with reported levels of crime.

Boulder citizens generally were not very afraid of crime. For example, three out of five citizens felt their belongings were safe if they went out for an evening and left their homes unlocked. Three out of four citizens felt safe being out alone at night in Boulder.<sup>11</sup> Because of the low level of fear, the lack of sensitivity to changes in reported crime, and the fact that the great majority of citizens were unaware that team policing was going on in Boulder, there is scant reason to believe that team policing had any significant effect on citizen fear of crime in Boulder.

10. In this respect, Boulder citizens feel significantly safer than the citizens surveyed in all the other team policing demonstration sites.

11. Boulder citizens feel significantly safer than citizens in all the other sites surveyed.

the chief.

If a pilot area of the jurisdiction is chosen for implementation, the team members may be selected for their desire to experiment with a new form of service delivery.

sonnel in the project.

Unwillingness by numerous officers to try neighborhood team policing or the neighborhood team policing roles hindered implementation.

- - disbanded.

-

## G. COMMENTS FROM BOULDER ON LESSONS LEARNED

This section summarizes the reactions to team policing by Boulder personnel translated into a "lessons learned" format by the local evaluator and

> Prior to making a decision on whether or not to move towards NTP, the line level of the organization should be queried in order to determine if they (the line) are interested in having their jobs enriched or enlarged. In other words, it would be advisable to ask officers if they wish to participate and if they desire to participate in neighborhood team policing.

> The planning and training time necessary prior to implementation of neighborhood team policing should be at least 18 months.

The concept of neighborhood team policing should be viewed as a progression or series of changes over an extended period of time. Even though the grant terminated March 31, 1977, changes in the Boulder Police Department service delivery system will continue. For example, on April 4, 1977 the Boulder Police Department was reorganized. This realignment entailed placing investigators in each patrol division shift under the supervision of patrol supervisors. The detective division was changed into a Major Case Squad. Each shift was subdivided into working groups. The personnel (officers, detectives, and supervisors) of each working group will maintain identical working schedules to insure the continuity of the work group.

The implications of jurisdiction-wide implementation of neighborhood team policing versus Pilot Project or partial jurisdiction implementation of neighborhood team policing are critical.

Boulder's experience with a department-wide plan of neighborhood team policing implementation brought about many problems, chief of which was the problem of attempting to utilize all department per-

Planning for team policing should involve the "task force" concept which would utilize all levels of the organization.

--Boulder's planning task force was composed primarily of mid-level administrators. Once the grant was written, the task force

--Inasmuch as a significant number of department personnel were not involved in the task force, but would have appreciated being asked, there was animosity towards the program and specifically the methods of planning and implementation prior to grant funding.

Commitment by the Police Association is extremely important if the project is to succeed. This was not accomplished in Boulder and, as a result, there was opposition from the Police Association.

Team leaders should be allocated sufficient authority to insure that they can accomplish the tasks set for them and by them.

.

--Team leaders in Boulder were oftentimes co-opted as to the lattitude they were given.

--The net effect was to diminish the effectiveness of the team leader in the eyes of subordinates who questioned who was actually the team leader, and how much authority the team leader had.

112

## APPENDIX A

1

۲

.

-

.'

## PERFORMANCE RATING FORMS USED BY BOULDER POLICE DEPARTMENT

	$   \mathbf{f}_{\mathbf{r}}    =    \mathbf{f}_{\mathbf{r}}    \mathbf{f}_{\mathbf{r}}$	
	BOULDER POLICE DEPARTHENT	
	PERFORMANCE EVALUATION AND RATING FORM	
	SECTICY A - OCCUPATIONAL REVIEW FACTORS	
	ENFCRCEMENT GRCUP	
•	Type of Review	
Kane	Xerit Seni-Annual Special	
Position		
Review Periods	Date employed/promoted	
	Date last Evaluation	
Tros		
Through	Date last Herit Raise	
	Data Die	
Factor Rating:		
Well Above Standard S	Above Standard 4 Standard 3 Below Standard 2	
Well Below Standard 1	Does Not Apply 0 Not Observed M	
Vell Below Standard <u>1</u> Job Knowledge	Does Not Apply 0 Not Observed M Hork Habits Other Related Factors	·
Job Knowledge Criminal Law	Hork Habits         Other Related Factors           1         Care of Equipment	
Job Knowledge Criminal Law Traffic Law	Work Habits         Other Related Factors           1         Care of Environt         1           1         Ability to Follow Instruct         1	
Job Knowledge Criminal Law Traffic Law Municipal Ordinances	Work Habits         Other Related Factors           Care of Environt         1           Ability to Follow Instruct         1           Cbservance Work Hrs.         1	
Job Knowledge Criminal Law Traffic Law Municipal Ordinances City Geography	Work Habits         Other Related Factors           1         Care of Equipment         1           1         Ability to Follow Instruct         1           1         Cbservance Work Hrs.         1           1         Functuality of Assign.         1	
Job Knowledge Criminal Law Traffic Law Municipal Ordinances City Geography Current Events	Work Habits         Other Related Factors           Care of Environment         Ability to Follow Instruct           Cbservance Work Hrs.         Instruction           Functuality of Assign.         Instruction           Team Work         Instruction	
Job Knowledge Griminal Law Traffic Law Municipal Ordinances City Geographu Gurrent Events Knowledge/Use of Tools/Equip	Work Habits     Other Related Factors       Care of Equipment	
Job Knowledge Criminal Law Traffic Law Municipal Ordinances City Geography Current Events Knowledge/Use of Tools/Equip Civil Law	Work Habits     Other Related Factors       1     Care of Environt       1     Ability to Fellow Instruct       1     Cbservance Work Hrs.       1     Cbservance Work Hrs.       1     Functuality of Assign.       1     Team Work       1     Cise of Resources       1     Fiftest Under Stress	
Job Knowledge Criminal Law Traffic Law Municipal Ordinances City Geography Current Events Knowledge/Use of Tools/Equip Civil Law Crime Prevention	Work Habits     Other Related Factors       Care of Environt     1       Ability to Follow Instrue.     1       Cbservance Work Hrs.     1       Functuality of Assign.     1       Team Work     1       Use of Resources     1       * Effect Under Stress     1       C3-co wither Div/Acency     1	
Job Knowledge Griminal Law Traffic Law Municipal Ordinances City Geographu Gurrent Events Knowledge/Use of Tools/Equip Civil Law Crime Prevention Street Sense	Work Habits     Other Related Factors       Care of Equipment	
Job Knowledge Criminal Law Traffic Law Municipal Ordinances City Geography Current Events Knowledge/Use of Tools/Equip Civil Law Crime Prevention Street Sense Knowledge/Use Referral Agency	Work Habits     Other Related Factors       Care of Equipment	
Job Knowledge Criminal Law Traffic Law Municipal Ordinances City Geography Current Events Knowledge/Use of Tools/Equip Civil Law Crime Prevention Street Sense Knowledge/Use Referral Agency Investigative Skills	Work Habits     Other Related Factors       Care of Equipment	
Job Knowledge Criminal Law Traffic Law Municipal Ordinances City Geography Current Events Knowledge/Use of Tools/Equip Civil Law Crime Prevention Street Sense Knowledge/Use Referral Agency	Work Habits     Other Related Factors       Care of Equipment	
Job Knowledge Criminal Law Traffic Law Municipal Ordinances City Geography Current Events Knowledge/Use of Tools/Equip Civil Law Crime Prevention Street Sense Knowledge/Use Referral Agency Investigative Skills	Work Habits     Other Related Factors       Care of Equipment	
Job Knowledge Criminal Law Traffic Law Municipal Ordinances City Geography Current Events Knowledge/Use of Tools/Equip Civil Law Crime Prevention Street Sense Knowledge/Use Referral Agency Investigative Skills	Work Habits     Other Related Factors       Care of Equipment	
Job Knowledge Criminal Law Traffic Law Municipal Ordinances City Geography Current Events Knowledge/Use of Tools/Equip Civil Law Crime Prevention Street Sense Knowledge/Use Referral Agency Investigative Skills	Work Habits     Other Related Factors       Care of Equipment	
Job Knowledge Criminal Law Traffic Law Municipal Ordinances City Geography Current Events Knowledge/Use of Tools/Equip Civil Law Crime Prevention Street Sense Knowledge/Use Referral Agency Investigative Skills Knowledge Operations Manual	Work Habits     Other Related Factors       Care of Equipment	
Job Knowledge Criminal Law Traffic Law Municipal Ordinances City Geography Current Events Knowledge/Use of Tools/Equip Civil Law Crime Prevention Street Sense Knowledge/Use Referral Agency Investigative Skills	Work Habits     Other Related Factors       Care of Equipment	
Job Knowledge Criminal Law Traffic Law Municipal Ordinances City Geography Current Events Knowledge/Use of Tools/Equip Civil Law Crime Prevention Street Sense Knowledge/Use Referral Agency Investigative Skills Knowledge Operations Manual Communications	Work Habits     Other Related Factors       Care of Equipment	
Job Knowledge Criminal Law Traffic Law Municipal Ordinances City Geography Gurrent Events Knowledge/Use of Tools/Eguip Civil Law Crime Prevention Street Sense Knowledge/Use Referral Agency Investigative Skills Knowledge Operations Manual Communications Radio Procedures Speaking in Public	Work Habits     Other Related Factors       Care of Environment     Ability to Foliov Instruct       Ability to Foliov Instruct     Construction Construct       Cheer Vance Work Hrs.     Image: Construction Construct       Team Work     Image: Construction C	
Job Knowledge Criminal Law Traffic Law Municipal Ordinances City Geography Current Events Knowledge/Use of Tools/Equip Civil Law Crime Prevention Street Sense Knowledge/Use Referral Agency Investigative Skills Knowledge Operations Manual ' Communications Radio Procedures Speaking in Public Report Writing	Work Habits     Other Related Factors       Care of Environnent	
Job Knowledge Criminal Law Traffic Law Municipal Ordinances City Geography Current Events Knowledge/Use of Tools/Equip Civil Law Crime Prevention Street Sense Knowledge/Use Referral Agency Investigative Skills Knowledge Operations Manual ' Communications Radio Procedures Speaking in Public Report Writing	Work Habits     Other Related Factors       Care of Environnent	
Job Knowledge Criminal Law Traffic Law Municipal Ordinances City Geographu Current Events Knowledge/Use of Tools/Equip Civil Law Crime Prevention Street Sense Knowledge/Use Referral Agency Investigative Skills Knowledge/Operations Manual ' Communications Radio Procedures Speaking in Public Report Writing Interviewing	Work Habits     Other Related Factors       Care of Environnent	
Job Knowledge Criminal Law Traffic Law Municipal Ordinances City Geographu Current Events Knowledge/Use of Tools/Equip Civil Law Crime Prevention Street Sense Knowledge/Use Referral Agency Investigative Skills Knowledge Operations Manual ' Communications Radio Procedures Speaking in Public Report Writing Interviewing	Work Habits     Other Related Factors       Care of Environnent	

FIGURE 1: PERFORMANCE EVALUATION AND RATING FORM--ENFORCEMENT GROUP

BUILDER POLICIE LERARTHETT ETERTER AL DOUBLIE POLICIE DANA STETTER AL DOUBLIE DANA MELTIC TEME STETTER AL DOUBLIE DANA MELTIC TEME STETTER AL DOUBLIE DANA MELTIC TEME STETTER AL DOUBLIE DANA MELTIC TEME Policie Testicie Projecter Melting Melli Abore Standard 1 Meres Planeter 1 Petter Maling Melli Abore Standard 1 Does Not Apply 2 Does Not Apply 2			•		<u>.</u>		1000	
PERTORMACE EVILOATION AND ALTING FORM         SECTION         SECTION         Position         Providence					<u> -</u>			
PERTORMACE TALLATION AND ALTING FORM         SECTION         SECTION         SUPERVISORY/MANAGERIAL         Name         Type of Review         Position         Name         Type of Review         Position         Nerit         Seriew Period:         Promotion         Nerit         Seriew Period:         Date employed/promoted         Through         Date last Provid/promoted         Date last Nerit Raice         Date Date         Date Date         Neil Above Standard 1         Dates Not Apply 2         Sob Encoded         Schoolingte         Mork Rebits         Observed Z         Schoolingta         Operational Economy         Action Akting         Subervisor         Promotively Operational Economy         Action Akting         Subervisor         Subervisor         Schoolington         Operational Economy         Action Akting         Subervisor Presented School Envir.         Commutational Economy         Inductina School Environment					T		11	
PERTORENCE EVILOATION AND ARTING FORM         SECTION         SECTION         Mase							H.	
PERTORMACE INILIATION AND ARTING TOOM         SUPERVISORIE REVIST PROTOS         Past         Past         Postifion         Protocol         Postifion         Neries         Postifion         Postifion         Pastor Reling:         Date last Draination         Date last Craination         Date last Craination         Date last Review Particle         Date last Craination         Date Standard 1         Does Not Apply 2         Sob Donoledge         Mork Habits         Other Related Pactors         Training         Destardiation         Date Standard 1         Commutation Standard 1         Sobervision         Standard 2         Mail Balow Standard 1         Does Not Apply 2         Sobervision         Comonication of Law Community Froultweenet	· · · · · · · · · · · · · · · · · · ·					1	1	
PERTORMACE INILIATION AND ARTING FORM         SETTION         SETTION         SETTION         SETTION         SUPERVISORY/MANAGERIL         Name				. •	1	<b>i</b> .		
PRINDMUKC FULUATION AND ARTING FORM         SETTION A OCCUPATIONAL REVIEW PACTORS         SUPERVISORY/NAMAGENEL         Name		BOULDER BOLTOF DERIFTING	•	1	1		11	
SETTION A - OCCUPATIONAL REVIEW PACTORS         SUPERVISION/IMMAGENIL         Name         Pailion         Pailion         Review Period:         Promotion         Name         Promotion         Review Period:         Date employed/promoted         Through         Date last Evaluation         Date last Mexit Raiter         Date Date         Date Standard 1         Standard 2         Well Selow Standard 3         Mail Selow Standard 4         Standard 1         Does Not Apply 0         Act Observed 1							ante	
Name       Type of Neriev         Pastion       Review Period:         Prom       Date employed/promoted         Through       Date employed/promoted         Through       Date serployed/promoted         Through       Date last Next In Review         Pattor Rating:       Date last Next In Review         Vell Above Standard 1       Nove Standard 1         Standard 1       Does Not Apply 2         Job Krowledge       Organization         Schooledge       Operational Economy         Belaist       Other Related Pattors         Job Krowledge       Operational Economy         Belaist       Other Related Pattors         Technological Lowoledge       Operational Economy         Belaist       Other Related Pattors         Technological Incoledge       Operational Economy         Belaisting       Deservisor Control         Kowinding       Deservisor Control         Kowindige/Application of Law Community Involvement       Commuter Healthy Propose Realthy Proving Pattors         Training       Promotes Healthy Proving       Nover Stream         Commistations       Promotes Healthy Proving       Nover Stream         Commistations       Premotes Healthy Proving       Nover Stream		STOTION & COURSELING AND RALING FO		1 .			د [ا	•
Name       Type of Meriev         Position       Nerit Semi-Annual Special         Review Period:       Data seployed/promoted         Prome       Data seployed/promoted         Through       Data seployed/promoted         Through       Data seployed/promoted         Data       Data seployed/promoted         Through       Data seployed/promoted         Data       Data seployed/promoted         Value       Data seployed/promoted         Mail Above Standard 1       Above Standard 2         Weil Selow Standard 1       Does Not Apply 2         Job Knowledge       Operational Connow         Kalioting       Subervisory Control         Kalioting       Subervisory Control         Kalioting       Subervisory Co		SUBFRUISONY/WANACTETIT				102	1	
Position       Nexit Semi-Annual Special         Review Period:       Date employed/promoted         Prome       Date employed/promoted         Through       Date last Evaluation         Date last Merit Raics       Date last Merit Raics         Date Date       Date last Merit Raics         Date Date       Date Standard 1         Nell Above Standard 1       Does Not Apply 0         Job Knowledge       Mork Habits         Job Knowledge       Organization         Scheduling       Fifter Under Streas         Georgination       Destrict Computed         Date Standard Supporting       Supervision Control         Scheduling       Destrict Assion         Goorgination       Destrict Streas         Concolledge       Operatization         Supervision       Supervision Control         Date Standard J       Supervision Control         Supervision       Supervision Control		SUPERVISORI/HARAGERIAL				8		
Position       Nerit       Seci-Annual       Special         Prome       Date employed/promoted						ti -		
Position       Nexit Semi-Annual Special         Review Period:       Date employed/promoted         Prome       Date employed/promoted         Through       Date last Evaluation         Date last Merit Raics       Date last Merit Raics         Date Date       Date last Merit Raics         Date Date       Date Standard 1         Nell Above Standard 1       Does Not Apply 0         Job Knowledge       Mork Habits         Job Knowledge       Organization         Scheduling       Fifter Under Streas         Georgination       Destrict Computed         Date Standard Supporting       Supervision Control         Scheduling       Destrict Assion         Goorgination       Destrict Streas         Concolledge       Operatization         Supervision       Supervision Control         Date Standard J       Supervision Control         Supervision       Supervision Control								
Position       Nerit       Secial Annual       Special         Newiser Period:       Date employed/promoted	Name	•	Tune of Berley					
Review Period:     Merit     Special       Prome     Date seployed/promoted       Through     Date last Valuation       Date last Valuation     Date last Valuation       Date last Marit Raice     Date last Marit Raice       Date last Marit Raice     Date last Marit Raice       Date last Marit Raice     Date last Marit Raice       Pretor Rating:     Nove Standard 1     Standard 2       Well Above Standard 1     Does Not Apply 0     Not Observed N       Scheduling     Organization     Dates       Tector Subgrigue     Organization     Stress       Coordinating     Effect Under Stress     Descriptional Econowy       Media Subpristances     Operational Econowy     Descriptional Econowy       Decision Making     Subervisory Involvement     Communication of Law       Communications     Work Environment     Description       Public Speaking     Promotes Reality Nork Envir.     Description       Matteen Presenteations     Training     Descriptions		· · · · · · · · · · · · · · · · · · ·	Type of Meriev		· ·		a de la dela de la dela dela dela dela d	
Price       Date seployed/promoted         Through       Date last Valuation         Date last Valuation       Date last Valuation         Date last Marit Raice       Date Date         Date Date       Date last Marit Raice         Date Date       Date Date         Valia Nove Standard 1       Nove Standard 2         Well Above Standard 1       Does Not Apply 0         Job Knowledge       Organization         Scheduling       Punctuality of Assign.         Co-ordinating       Stress         Medit Subordinates       Operational Economy         Medit Subordinates       Operational Economy         Medit Subordinates       Operational Economy         Medit Subordinates       Operational Economy         Mork Apply 0       Freesent         Comminication of Law       Communication of Law         Communications       Mork Environment         Public Speeking       Promotes Reality Nork Envir.         Matter Presentations       Training         Conference Techniques       Promotes Reality Nork Envir.         Matter Presentations       Training         Conference Techniques       Promotes Reality Nork Envir.         Metter Presentations       Training       <	Position		Cont-lanual Special	. 1		4	-	
Through       Date last Evaluation         Date last Marit Raize         Date Due         Factor Rating:         Nell Above Standard 5         Above Standard 1         Does Not Apply 0         For Due         Job Rnowledge         Mork Hebits         Other Related Factors         Scheduling         Deer Standard 1         Job Rnowledge         Mork Hebits         Other Related Factors         Scheduling         Deer Standard 1         Scheduling         Scheduling         Discret Standard 1         Scheduling         Operational Sconowy         Becision Making         Scheduling         Communication of Law         Communications         Mork Environment         Conference Techniques         Promotes Realing         Promotes Scheduling         Communications         Mork Environment         Conference Techniques         Promotes Schedul Protoces Scheduling         Matter Presentations         Traffic Safety         Matter Presentations         Traffic Safety	Review Period:		operate operate			1		
Through       Date last Evaluation         Date last Marit Raise         Date Due         Job Rowledge       Above Standard 1         Schedulard       Does Not Apply 0         Job Rowledge       Mork Mebits         Other Related Factors         Schedularg       Effect Under Stress         Generating       Effect Under Stress         Browledge       Operational Control         Knowledge       Operational Control         Below Standard 1       Stressen         Schedularg       Effect Under Stress         Below Standard 2       Stressen         Co-ordinating       Effect Under Stress         Below Standard 2       Stressen         Co-ordinating       Operational Control         Evaluating Subordinates       Operational Control         Conternet Stends       Imparciality         Conformatication of Law       Control         Conformatications       Promotes Relation Work Environment         Philis Speaking       Promotes Stationy         Prostees Techniques       Promotes Stationy         Mattern Presentations       Traffic Safety         Mattern Presentations       Traffic Safety	•	Data employe	d/promoted ·		]			
Dete last Merit Raice         Dete Due         Tector Rating:         Well Above Standard 1       Does Not Apply 2         Well Below Standard 1       Does Not Apply 2         Job Knowledge       Mork Habits         Job Knowledge       Organization         Scheduling       Punctuality of Assign.         Co-ordinating       Effect Under Stress         Evaluating Subordinates       Operational Economy         Menisting Subordinates       Operational Economy         Current Events       Immeriality         Techning       Subervisiont Control         Knowledge/Application of Lue       Community Involvement         Current Events       Immeriality         Tealning       Immeriality         Constraining       Immeriality         Tealning       Immeriality         Mork Environment       Immeriality         Vork Environment       Immeriality         Public Speaking       Promotes Safety Practices         Meritering       Promotes Safety Practices         Minterviewing       Filic Safety         Interviewing       Filic Safety	Prom			-	·			
Date last Merit Raice         Date Due         Tector Rating:         Well Above Standard 1       Above Standard 1         Standard 1       Does Not Apply 0         Not Observed N         Job Knowledge       Nork Habits         Scheduling       Punctuality of Assign.         Go-ordinating       Effect Under Stress         Scheduling       Operational Economy         Mexilysting Subordinates       Operational Economy         Monviedge/Application of Law       Community Involvement         Current Stends       Imperiality         Techning       Imperiality         Current Stends       Mork Environment         Work Environment       Does         Vork Environs       Traffic Safety         Interviewing       Friedlickes         Promotes Realthy Work Environ       Nork Environment         Work Environs       Nork Environ         Mork Presentes       Nork Environ         Mork Presentes       Nork Environ         Communications       Work Environ         Mork Standard Promotes Safety Practices       Nork         Mitterviewing       Fristermes		Date last D	valuation .		1		I	
Date Due         Factor Rating:         Mell Above Standard 5       Above Standard 4         Mell Below Standard 1       Does Not Apply 0         For Observed 8         Job Knowledge       Work Hebits         Other Related Factors         Technological Knowledge       Organization         Scheduling       Punctuality of Assign.         Scheduling       Operational Economy         Evaluating Subordinates       Operational Economy         Mell Schooledge/Application of Law       Community Involvement         Current Scents       Immerciality         Training       Immerciality         Communications       Mork Environment         Problic Speeking       Promotes Realthy Work Envir.         Sublic Speeking       Promotes Realthy Work Envir.         Multiten Presentations       Traific Salety         Mitters Training       Immerciality         Mork Environment       Immerciality         Mork Environment       Immerciality         Mork Environment       Immerciality         Mitters Training       Immerciality         Immercial Speeking       Promotes Realthy Work Envir.         Multiten Presentations       Traific Salety         Mitters Presentations <t< td=""><td>Through</td><td></td><td></td><td>-</td><td></td><td></td><td>•</td><td></td></t<>	Through			-			•	
Date Due         Factor Rating:         Mell Above Standard 5       Above Standard 4         Standard 1       Does Not Apply 0         Botor Cheerved 8         Job Knowledge       Work Hebits         Operational Economy         Scheduling       Punctuality of Assign         Scheduling       Operational Economy         Scheduling       Operational Economy         Scheduling       Operational Economy         Scheduling       Scheduling         Scheduling       Operational Economy         Scheduling       Supervisory Control         Knowledge/Application of Law       Community Involvement         Current Scenas       Immerciality         Training       Immerciality         Communications       Mork Environment         Public Speeking       Promotes Kealthy Work Envir.         Public Speeking       Promotes Kealthy Work Envir.         Multiter Training       Immerciality         Interviewing       Fractors Safety         Multity       Promotes Kealthy Work Envir.         Multity       Promotes Safety         Multity       Promotes Safety         Multity       Promotes Safety         Minterviewing       Fisterems		Dete last H	rit Raice		1 · · · ·	1300		•
Tactor Rating:         Well Above Standard <u>1</u> Above Standard <u>1</u> Standard <u>1</u> Below Standard <u>1</u> Well Below Standard <u>1</u> Does Not Apply <u>0</u> For Observed <u>N</u> Job Knowledge       Organization		and the second			1		Ι.	
Tactor Rating:         Well Above Standard 1       Above Standard 1       Standard 1       Below Standard 1         Well Below Standard 1       Does Not Apply 0       For Observed M         Job Knowledge       Organization		Data Dua			ļ	To CO		
Nell Above Standard 1       Above Standard 1       Standard 1       Below Standard 2         Well Below Standard 1       Does Not Apply 0       Not Observed M         Job Knowledge       Mork Habits       Other Related Factors         Job Knowledge       Organization							1	
Well Above Standard 1       Above Standard 1       Standard 1       Below Standard 2         Well Below Standard 1       Does Not Apply 0       Not Observed N         Job Knowledge       Mork Habits       Other Related Factors         Job Knowledge       Organization						Second Second		
Well Below Standard 1     Does Not Apply 0     Hot Observed H       Job Knowledge     Work Hebits     Other Related Factors       Tachnological Knowledge     Organization	FACTOF RALING?	•			1	1		
Well Below Standard 1     Does Not Apply 0     Hot Observed H       Job Knowledge     Work Hebits     Other Related Factors       Tachnological Knowledge     Organization					1	ł	E.	
Job Knowledge     Work Hebits     Other Related Factors       Technological Knowledge     Organization			'. <b></b>		f		£1	
Job Knowledge     Nork Hebits     Other Related Factors       Technological Knowledge     Organization	Nell Above Standard 5	Above Standard <u>4</u>	Standard ] Balow Standard	12	}			•
Job Knowledge     Work Habits     Other Related Factors       Tachnological Knowledge     Organization	-		-	12		-		•
Technoloyical Knowledge       Organization         Scheduling       Punctuality of Assign.         Co-ordinating       Effect Under Stress         Evaluating Subordinates       Operational Economy         Decision Making       Supervisory Control         Knowledge/Application of Law       Community Involvement         Current Events       Impartiality         Training       Impartiality         Communications       Work Environment         Public Speaking       Promotes Healthy Work Envir.         Conference Techniques       Promotes Safety Practices         Written Presentations       Traffic Safety         Vinter Presentations       Traffic Safety	-		Not Observed H	1 2			-	•
Technological Knowledge       Organization         Scheduling       Punctuality of Assign.         Co-ordinating       Effect Under Stress         Evaluating Subordinates       Operational Economy         Decision Making       Supervisory Control         Knowledge/Application of Law       Communicy Involvement         Current Events       Impartiality         Training       Impartiality         Communications       Work Environment         Public Speaking       Promotes Healthy Work Envir.         Conference Techniques       Promotes Safety Practices         Written Presentations       Traffic Safety         Vinter Presentations       Firearms	-		Not Observed H	1 <u>2</u>			-	
Scheduling     Punctuality of Assign.       Co-ordinating     Effect Under Stress       Evaluating Subordinates     Operational Economy       Decision Making     Supervisoru Control       Moviedge/Application of Law     Community Involvement       Current Events     Impartiality       Training     Impartiality       Communications     Work Environment       Public Speaking     Promotes Healthy Work Envir.       Conference Techniques     Promotes Safety Practices       Written Presentations     Traffic Safety       Written Presentations     Traffic Safety	Hell Below Standard 1	Does Not Apply <u>0</u>	Not Observed M				and a second	
Scheduling     Punctuality of Assign.       Co-ordinating     Effect Under Stress       Evaluating Subordinates     Operational Economy       Decision Making     Supervisoru Control       Moviedge/Application of Law     Community Involvement       Current Events     Impartiality       Training     Impartiality       Communications     Work Environment       Public Speaking     Promotes Healthy Work Envir.       Conference Techniques     Promotes Safety Practices       Written Presentations     Traffic Safety       Written Presentations     Traffic Safety	Hell Below Standard 1	Does Not Apply <u>0</u>	Not Observed M	<u> </u>			and an an and a second seco	
Co-ordinating     Effect Under Stress       Evaluating Subordinates     Operational Economy       Decision Making     Supervisory Control       Mnovledge/Application of Law     Community Involvement       Current Events     Impartiality       Training     Impartiality       Communications     Work Environment       Public Speaking     Promotes Healthy Work Envir.       Conference Techniques     Promotes Safety Practices       Written Presentations     Traffic Safety       Written Presentations     Traffic Safety	Hell Below Standard 1 Job Knowledge	Does Not Apply <u>0</u> Nork Hebits	Not Observed M	<u> </u>				
Evaluating Subordinates     Operational Economy       Decision Making     Supervisory Control       Knowledge/Application of Law     Community Involvement       Current Events     Impartiality       Training     Impartiality       Communications     Work Environment       Public Speaking     Promotes Healthy Work Envir.       Conference Techniques     Promotes Safety Practices       Written Presentations     Traffic Safety       Vietner Presentations     Traffic Safety	Well Below Standard 1 Job Knowledge Technological Knowledge	Does Not Apply <u>0</u> Nork Hebits Organization	Not Observed M			novement and a sub-sub-sub-sub-sub-sub-sub-sub-sub-sub-	and a second	
Decision Making     Supervisory Control       Knowledge/Application of Law     Community Involvement       Current Events     Immertiality       Training     Immertiality       Communications     Work Environment       Public Speaking     Promotes Healthy Work Envir.       Conference Techniques     Promotes Safety Practices       Written Presentations     Traffic Safety       Vietner Presentations     Traffic Safety	Well Below Standard 1 Job Knowledge Technological Knowledge Scheduling	Does Not Apply 0 Nork Hebits Organization Punctuality of Assign.	Fot Observed H Other Related Factors	<u> </u>			and a second	
Knowledge/Application of Law     Community Involvement       Current Events     Impartiality       Training     Impartiality       Communications     Work Environment       Public Speaking     Promotes Healthy Work Envir.       Conference Techniques     Promotes Safety Practices       Written Presentations     Traffic Safety       Interviewing     Firearms	Hell Below Standard 1 Job Knowledge Technological Knowledge Scheduling Co-ordinating	Does Not Apply <u>0</u> Nork Hebits Organization Punctuality of Assign. Effect Under Stress	Fot Observed H Other Related Factors	<u> </u>	25		ni Altopat Spinit (1971), and a spinit of the local spinit of the spinit	
Current Events     Impartiality       Training     Impartiality       Training     Impartiality       Communications     Work Environment       Public Speaking     Promotes Healthy Work Envir.       Conference Techniques     Promotes Safety Practices       Written Presentations     Traffic Safety       Interviewing     Firearms	Hell Below Standard 1 Job Knowledge Technological Knowledge Scheduling Co-ordinating Evaluating Subordinates	Does Not Apply <u>0</u> Nork Habits Organization Punctuality of Assign. Effect Under Stress Operational Economy	Fot Observed H Other Related Factors					
Training       Communications       Work Environment       Public Speeking       Promotes Healthy Work Envir.       Conference Techniques       Promotes Safety Practices       Written Presentations       Traffic Safety       Interviewing       Firearms	Well Below Standard 1 Job Knowledge Technological Knowledge Scheduling Co-ordinating Evaluating Subordinates Decision Haking	Does Not Apply 0 Nork Hebits Organization Punctuality of Assign. Effect Under Stress Operational Economy Supervisory Control	Fot Observed H Other Related Factors					
Communications     Work Environment       Public Speaking     Promotes Healthy Work Envir.       Conference Techniques     Promotes Safety Practices       Written Presentations     Traffic Safety       Interviewing     Firearms	Well Below Standard 1 Job Knowledge Technological Knowledge Scheduling Co-ordinating Evaluating Subordinates Decision Making Knowledge/Application of Law	Does Not Apply 0 Nork Hebits Organization Punctuality of Assign. Effect Under Stress Operational Economy Supervisory Control Community Involvement	Fot Observed H Other Related Factors					
Public Speaking         Promotes Healthy Work Envir.           Conference Techniques         Promotes Safety Practices           Written Presentations         Traffic Safety           Interviewing         Firearms	Well Below Standard 1 Job Knowledge Technological Knowledge Scheduling Co-ordinating Evaluating Subordinates Decision Making Knowledge/Application of Law Current Events	Does Not Apply 0 Nork Hebits Organization Punctuality of Assign. Effect Under Stress Operational Economy Supervisory Control Community Involvement	Fot Observed H Other Related Factors		28		an factor of the	
Public Speaking         Promotes Healthy Work Envir.           Conference Techniques         Promotes Safety Practices           Written Presentations         Traffic Safety           Interviewing         FireArms	Well Below Standard 1 Job Knowledge Technological Knowledge Scheduling Co-ordinating Evaluating Subordinates Decision Making Knowledge/Application of Law Current Events	Does Not Apply 0 Nork Hebits Organization Punctuality of Assign. Effect Under Stress Operational Economy Supervisory Control Community Involvement	Fot Observed H Other Related Factors					
Public Speaking         Promotes Healthy Work Envir.           Conference Techniques         Promotes Safety Practices           Written Presentations         Traffic Safety           Interviewing         FireArms	Well Below Standard 1 Job Knowledge Technological Knowledge Scheduling Co-ordinating Evaluating Subordinates Decision Making Knowledge/Application of Law Current Events	Does Not Apply 0 Nork Hebits Organization Punctuality of Assign. Effect Under Stress Operational Economy Supervisory Control Community Involvement	Fot Observed H Other Related Factors				an and a first	
Public Speaking         Promotes Healthy Work Envir.           Conference Techniques         Promotes Safety Practices           Written Presentations         Traffic Safety           Interviewing         Firearms	Well Below Standard 1 Job Knowledge Technological Knowledge Scheduling Co-ordinating Evaluating Subordinates Decision Making Knowledge/Application of Law Current Events	Does Not Apply 0 Nork Hebits Organization Punctuality of Assign. Effect Under Stress Operational Economy Supervisory Control Community Involvement	Fot Observed H Other Related Factors				a have a set of the set	
Conference Techniques         Promotes Safety Practices           Written Presentations         Traffic Safety           Interviewing         Firearms	Well Below Standard 1 Job Knowledge Technological Knowledge Scheduling Co-ordinating Evaluating Subordinates Declaion Making Knowledge/Application of Law Current Events Training	Does Not Apply 0 Nork Hebits Organization Punctuality of Assign. Effect Under Stress Operational Economy Supervisory Control Community Involvement Impartiality	Fot Observed H Other Related Factors		-		a have a first of the first of th	
Written Presentations         Traffic Safety           Interviewing         Firearms	Well Below Standard 1 Job Knowledge Technological Knowledge Scheduling Co-ordinating Evaluating Subordinates Decision Making Knowledge/Application of Law Current Events Training Communications	Does Not Apply 0 Nork Habits Organization Punctuality of Assign. Effect Under Stress Operational Economy Subervisory Control Community Involvement Impartiality Mork Environment	Not Observed M Other Related Factors					
Interviewing Firearms	Well Below Standard 1 Job Knowledge Technological Knowledge Scheduling Co-ordinating Evaluating Subordinates Decision Making Knowledge/Application of Law Current Events Training Communications Public Speaking	Boes Not Apply 0           Work Hebits           Organization           Punctuality of Assign.           Effect Under Stress           Operational Economy           Supervisory Control           Community Involvement           Impartiality           Work Environment           Promotes Healthy Work Envir	Not Observed M Other Related Factors		5		an and a sub-sub-sub-sub-sub-sub-sub-sub-sub-sub-	
	Well Below Standard 1 Job Knowledge Technological Knowledge Scheduling Co-ordinating Evaluating Subordinates Decisjon Making Knowledge/Application of Law Current Events Training Communications Public Speaking Conference Techniques	Boes Not Apply 0           Work Hebits           Organization           Punctuality of Assign.           Effect Under Stress           Operational Economy           Supervisory Control           Community Involvement           Impartiality           Work Environment           Promotes Healthy Work Environment           Promotes Safety Practices	Not Observed M Other Related Factors				a face of a face of the face o	
	Well Below Standard 1 Job Knowledge Technological Knowledge Scheduling Co-ordinating Evaluating Subordinates Declaion Making Knowledge/Application of Law Current Events Training Communications Public Speaking Conference Techniques Written Presentations	Boes Not Apply 0           Work Habits           Organization           Punctuality of Assign.           Effect Under Stress           Operational Economy           Supervisory Control           Community Involvement           Impartiality           Work Environment           Promotes Healthy Work Envir           Promotes Safety Practices           Traffic Safety	Not Observed M Other Related Factors					
	Well Below Standard 1 Job Knowledge Technological Knowledge Scheduling Co-ordinating Evaluating Subordinates Decision Making Knowledge/Application of Law Current Events Training Communications Public Speeking Conference Techniques Written Presentations Interviewing	Boes Not Apply 0           Work Habits           Organization           Punctuality of Assign.           Effect Under Stress           Operational Economy           Supervisory Control           Community Involvement           Impartiality           Work Environment           Promotes Healthy Work Envir           Promotes Safety Practices           Traffic Safety	Not Observed M Other Related Factors				a na se a	
	Well Below Standard 1 Job Knowledge Technological Knowledge Scheduling Co-ordinating Evaluating Subordinates Decision Making Knowledge/Application of Law Current Events Training Communications Public Speeking Conference Techniques Written Presentations Interviewing	Boes Not Apply 0           Work Habits           Organization           Punctuality of Assign.           Effect Under Stress           Operational Economy           Supervisory Control           Community Involvement           Impartiality           Work Environment           Promotes Healthy Work Envir           Promotes Safety Practices           Traffic Safety	Not Observed M Other Related Factors				a management of the second	
	Well Below Standard 1 Job Knowledge Technological Knowledge Scheduling Co-ordinating Evaluating Subordinates Decision Making Knowledge/Application of Law Current Events Training Communications Public Speeking Conference Techniques Written Presentations Interviewing	Boes Not Apply 0           Work Habits           Organization           Punctuality of Assign.           Effect Under Stress           Operational Economy           Supervisory Control           Community Involvement           Impartiality           Work Environment           Promotes Healthy Work Envir           Promotes Safety Practices           Traffic Safety	Not Observed M Other Related Factors					
	Well Below Standard 1 Job Knowledge Technological Knowledge Scheduling Co-ordinating Evaluating Subordinates Decision Making Knowledge/Application of Law Current Events Training Communications Public Speeking Conference Techniques Written Presentations Interviewing	Boes Not Apply 0           Work Habits           Organization           Punctuality of Assign.           Effect Under Stress           Operational Economy           Supervisory Control           Community Involvement           Impartiality           Work Environment           Promotes Healthy Work Envir           Promotes Safety Practices           Traffic Safety	Not Observed M Other Related Factors				an ann an Aonaichte ann an Aonaichte ann an Aonaichte ann an Aonaichte ann ann an Aonaichte ann ann ann ann ann	
$\mathcal{I}$	Well Below Standard 1 Job Knowledge Technological Knowledge Scheduling Co-ordinating Evaluating Subordinates Decision Making Knowledge/Application of Law Current Events Training Communications Public Speeking Conference Techniques Written Presentations Interviewing	Boes Not Apply 0           Work Habits           Organization           Punctuality of Assign.           Effect Under Stress           Operational Economy           Supervisory Control           Community Involvement           Impartiality           Work Environment           Promotes Healthy Work Envir           Promotes Safety Practices           Traffic Safety	Not Observed M Other Related Factors		<b>3</b>		an and a fair and a fai	
	Well Below Standard 1 Job Knowledge Technological Knowledge Scheduling Co-ordinating Evaluating Subordinates Decision Making Knowledge/Application of Law Current Events Training Communications Public Speeking Conference Techniques Written Presentations Interviewing	Boes Not Apply 0           Work Habits           Organization           Punctuality of Assign.           Effect Under Stress           Operational Economy           Supervisory Control           Community Involvement           Impartiality           Work Environment           Promotes Healthy Work Envir           Promotes Safety Practices           Traffic Safety	Not Observed M Other Related Factors		97			
$\sim$	Well Below Standard 1 Job Knowledge Technological Knowledge Scheduling Co-ordinating Evaluating Subordinates Decision Making Knowledge/Application of Law Current Events Training Communications Public Speeking Conference Techniques Written Presentations Interviewing	Boes Not Apply 0           Work Habits           Organization           Punctuality of Assign.           Effect Under Stress           Operational Economy           Supervisory Control           Community Involvement           Impartiality           Work Environment           Promotes Healthy Work Envir           Promotes Safety Practices           Traffic Safety	Not Observed M Other Related Factors					
$\sim$	Well Below Standard 1 Job Knowledge Technological Knowledge Scheduling Co-ordinating Evaluating Subordinates Decision Making Knowledge/Application of Law Current Events Training Communications Public Speeking Conference Techniques Written Presentations Interviewing	Boes Not Apply 0           Work Habits           Organization           Punctuality of Assign.           Effect Under Stress           Operational Economy           Supervisory Control           Community Involvement           Impartiality           Work Environment           Promotes Healthy Work Envir           Promotes Safety Practices           Traffic Safety	Not Observed M Other Related Factors					
	Well Below Standard 1 Job Knowledge Technological Knowledge Scheduling Co-ordinating Evaluating Subordinates Decision Making Knowledge/Application of Law Current Events Training Communications Public Speeking Conference Techniques Written Presentations Interviewing	Boes Not Apply 0           Work Habits           Organization           Punctuality of Assign.           Effect Under Stress           Operational Economy           Supervisory Control           Community Involvement           Impartiality           Work Environment           Promotes Healthy Work Envir           Promotes Safety Practices           Traffic Safety	Not Observed M Other Related Factors					Ţ
	Well Below Standard 1 Job Knowledge Technological Knowledge Scheduling Co-ordinating Evaluating Subordinates Decision Making Knowledge/Application of Law Current Events Training Communications Public Speeking Conference Techniques Written Presentations Interviewing	Boes Not Apply 0           Work Habits           Organization           Punctuality of Assign.           Effect Under Stress           Operational Economy           Supervisory Control           Community Involvement           Impartiality           Work Environment           Promotes Healthy Work Envir           Promotes Safety Practices           Traffic Safety	Not Observed M Other Related Factors					~
	Well Below Standard 1 Job Knowledge Technological Knowledge Scheduling Co-ordinating Evaluating Subordinates Decision Making Knowledge/Application of Law Current Events Training Communications Public Speaking Conference Techniques Written Presentations Interviewing	Boes Not Apply 0           Work Habits           Organization           Punctuality of Assign.           Effect Under Stress           Operational Economy           Supervisory Control           Community Involvement           Impartiality           Work Environment           Promotes Healthy Work Envir           Promotes Safety Practices           Traffic Safety	Not Observed M Other Related Factors					Ş

• 7

FIGURE 2: PERFORMANCE EVALUATION AND RATING FORM--SUPERVISORY/MANAGERIAL

•	•				• • •	
BUULDER POLICE	· · · · · · · · · · · · · · · · · · ·				(Suppleme) Narra	itive)
Fmployee:	. Employee #	Position	Division/	Assignment	Date of	Report
· · · · · · · · · · · · · · · · · · ·				. <u></u>		:
·	•	·····	· · · · · · · · · · · · · · · · · · ·			
SECTION B: Sup	plementary Nar	rative				
	·			1		
•-		1				
				-		
•	•			•	• • • • • • •	· · · · · · · · · · · · · · · · · · ·
	•				ŕ	
						· · · · · · ·
	· · · · · · · · · · · · · · · · · · ·					-
				······		
						· · · · · · · · · · · · · · · · · · ·
					······	
· · · · · · · · · · · · · · · · · · ·					······	· · · · ·
		·				~
······································	•					
	· · · · · · · · · · · · · · · · · · ·	•				
•	•			·		
			•		•	·
و 						
· · · · · · · · · · · · · · · · · · ·				· · · · ·		
			·			
•	•					
ater :	Reviewer:	Employee:		Page		
	1 - 1 - 1 - 1 - 1 - 1 - 1 - 1 - 1 - 1 -		•	of		•
		-	· · · · · · · · · · · · · · · · · · ·		•	

FIGURE 3: EMPLOYEE PERFORMANCE EVALUATION REPORT--SUPPLEMENTARY NARRATIVE ••

A-3

ş

Part I	Employee f This section relates to the employee's over rater. The rater shall utilize the factor employee's overall performance rating. To be used for employees eligible for a si- persent merit increase.	rall rating as he is perceived by t list in Section A to determine the	leport
Part I	rater. The rater shall utilize the factor employee's overall performance rating. To be used for employees eligible for a sim	list in Section A to determine the	
		- (5) comen (7) eight (8) of His	· · ·
		a (e), seven (//, ergne (e), or an	• (9)
	Overall Performance Rating		•
	[] 4.00-5.00 Exceptional, recommend & me.	tit increase of nine percent (9%).	
	[] J.50-3.99 Superior, recommend a merit	increase of eight percent (8%).	
	3.00-3.49 Standard, recommend a merit	increase of seven percent (7%).	
	2.75-7.99 Subscandard, recommend a pe	rit increase of six percent (6%).	
	Below 2.75 Unsatisfactory, do not rec	ommend a merit increase.	
Pert II.	to be used for employees eligible for a or	ne (1) or two (2) percent merit inc	stase.
I	Overall Performance Rating		
	[] 3.50-5.00 Superior, recommend a merit	increase of two percent (2%).	
	] 3.00-3.49 Standard, recommend a merit	increase of one percent (1%).	
	[] Below 3.00 Substandard, do not recomm	end a merit increase.	•
	to be used for employees eligible for a for increase.	ur (4), five (5), or six (6) percen	
	Overall Performance Rating		
	4.00-5.00 Exceptional, recommend a met	rit increase of six percent (6%).	•
	[] 3.50-3.99 Superior, recommend a marit	increase of five percent (5%).	
•	[] 3.00-3.49 Standard, recommend a merit	increase of four percent (4%).	•
·	[] Selow 3.00 Substandard, do not recomm	and a merit increase.	
Based on the	foregoing evaluation, the above overall r.	ating reflects my best judgment.	1 1
Rater Erpiques I	Titla Date certify that this seport has been discuss	Reviewer Title	Date
	oes not necessarily indicate agreement.		
	Signetura	Date	
Reviewed by	Division Captain	 Page	
		02	
	Signature	<b>Λ</b> =₹#	

EVALUATION REPORT--RATING SHEET EMPLOYEE PERFORMANCE

The organizational structure of the police department would be changed

from one characterized by a hierarchical, para-military structure to one in

which teams are used to perform the police functions. The team concept is

typically characterized by the following:

## Implementation

At the direction of the chief, the entire departmental structure would

be converted to conform to the team policing concept.

## Expected Results, Pro:

- investigative unit.

T

the line areas.

Dssorio, Peter G.; Bush, Earlene; and Lasater, Lane. "Values and Implementations for the Boulder Police Department," Final Report submitted February 17, 1975, p. 37-40.

## PPENDIX B

SUGGESTED CHANGE #1 (TEAM POLICING) FROM OSSORIO REPORT\*

1. teams of generalists who are decentralized to work in a specified, permanent geographic area, 2. a co-ordination and information section which provides administrative and staff functions, and 3. a division which performs specialized functions such as investigations, juvenile, and traffic functions.

1. Team policing may bring about a better use of patrol time. 2. Team policing would keep the detectives out in the field. 3. In that in team policing officers are assigned to permanent districts, the department may be better able to keep abreast of the needs and wants of the community.

4. The permanent assignment of officers to districts may increase communication with members of the public.

5. People in the districts would be more apt to report a crime if they have a personal relationship with the officer.

6. In that in typical team policing general officers conduct investigations of minor crimes, team policing may take a load off the

7. Team policing may cut down on the crime rate because people in the neighborhood would be willing to report crimes to the police. 8, Typically in team policing decision-making responsibilities are left to members of the department which may cause the members to take more pride in their work.

9. Team policing may decrease the need for additional manpower in

- 10. Productivity may increase because the officers would take more pride in their work.
- 11. The Department may have more adequate investigations, crime fighting, and crime prevention because officers would have more time to devote to those aspects of police work.
- 12. The ideas and suggestions of the officers would be given more credence.
- 13. The conviction rate may increase as a result of better investigations.
- 14. Team policing would promote better relations with the public.
- 15. Team policing may have a positive effect on the Department's image.
- 16. Team policing would bring about better law enforcement because the team would be able to clearly define law enforcement goals in their particular area.
- 17. It would be less expensive to investigate a crime scene because a special investigator would not necessarily have to be called out.

## Expected Results, Con:

- 1. Being assigned to one district permanently gives an opportunity for the development of corruption among officers.
- 2. Team policing would require more equipment because each person on the team would have to have his own equipment.
- 3. It might be easy for a police officer to become complacent if he knows a district too well.
- 4. There is the possibility that some favoritism would be shown to persons in the district to which the officer is assigned.
- 5. It would require a re-orientation of many officers who tend to think in the traditional terms.
- 6. It would require a great deal of training in order to broaden the horizons of the officers.
- 7. Team policing would be difficult to "sell" to the sergeants and captains.
- 8. Team policing may create conflict within the Department between the general officers and the investigators.
- 9. The Department may have to add three sergeants which would approximately involve \$100.00 per month.
- 10. Team policing would involve a great deal of public education.
- 11. In team policing, there is a possibility that the Department would lose control over the officers.
- 12. Under team policing, there would be no uniformity throughout the Department.
- 13. It would require extensive training of the officers which might include training at specialized schools.
- 14. Team leaders may not accept responsibility as does a supervisor. 15. Morale would drop because the team leader would rate himself high
- on the evaluations so he will look good. 16. Supervisors would lose their identity.
- 17. Team policing may lead to "empire building" and the teams may not exchange information among themselves.
- 18. Some present officers might quit.

## Commentary:

I see the city divided into four sectors. The lieutenant would be responsible for all police services in that sector. They would administer whatever programs are needed including community relations. There should be one detective per district. The remainder of the bureau would be resources to the rest of the Department. They could respond to major crime scenes. They could work with the patrol officers, and then the patrol officers could then apply their new-found knowledge to minor investigations.

The officers might resist title changes. Lakewood went to a form of team policing and did a title change. They found difficulties in communicating with other departments. It is more convenient to retain the traditional titles in communicating with other agencies as well as with the public. Titles do serve a useful function.

down on the mileage per car. becoming a full-fledged profession. decision-making abilities.

4

.

7

I would like to see a small substation in each sector. This would cut

The change to team policing needs to be based on research and education to gain support. It should be backed by the administration and the supervisors. Team policing increases the possibility of the police officer's job

People holding middle-management positions will probably have the biggest adjustment to make in order to understand why their positions are unnecessary. The traditional training method used in police academies is inadequate to prepare employees for the decision-making responsibilities they will encounter. Police personnel must have a broad education that emphasizes their

The Department should make the public fully aware of what it is doing and how team policing will work. There should be community meetings and the members of the community should be encouraged to participate.

B-3

The district concept should be changed to divide the City according to geographic problems. Each district ought to be homogeneous. The same team would work a given district. There should be interaction between the teams and their geographic areas. There should be a unity of supervisors, and their job should not be an 8:00 A.M. to 5:00 P.M. assignment.

Lakewood tried the team policing and just last month went back to their earlier form of organization. Their experiment didn't work because a department needs areas of expertise. One person can't know everything he needs to know about handling a crime scene. Lakewood's biggest problem was training. They couldn't keep up with the training. Too much money was spent to make everyone competent in every area. Since they started team policing, Lakewood has tripled their staff and tripled their budget. They went from a staff of eighty to a staff of two hundred forty. Their arrests, recoveries and clearances have all gone down.

In Lakewood, the officers got good training, then they quit and went to other departments to get rank for themselves. They used Lakewood as a training ground.

The shift to team policing could be made immediately by assigning permanent districts to the officers during times when problems are anticipated.

They would have to be a complete change and not just an experiment. This is the type of change which is called for by many officers now.

In team policing, there is the possibility of a weak lead person.

## Cost and Feasibility Comments:

reorganization of the Department.

£.

-

-

1. public education; 2. training of officers; 3. additional equipment; promotion of three persons to the position of sergeant (\$100.00 per month additional); 5. time spent by officers in intraorganizational communications and training programs and meetings; and, 6. additional support personnel.

4.

B-4

Feasibility is dependent on the decision of the chief to implement a

No feasibility problem, in principle.

Some unknown but appreciable cost for the following:

## B-5