
National Criminal Justice Reference Service

ncjrs

This microfiche was produced from documents received for inclusion in the NCJRS data base. Since NCJRS cannot exercise control over the physical condition of the documents submitted, the individual frame quality will vary. The resolution chart on this frame may be used to evaluate the document quality.



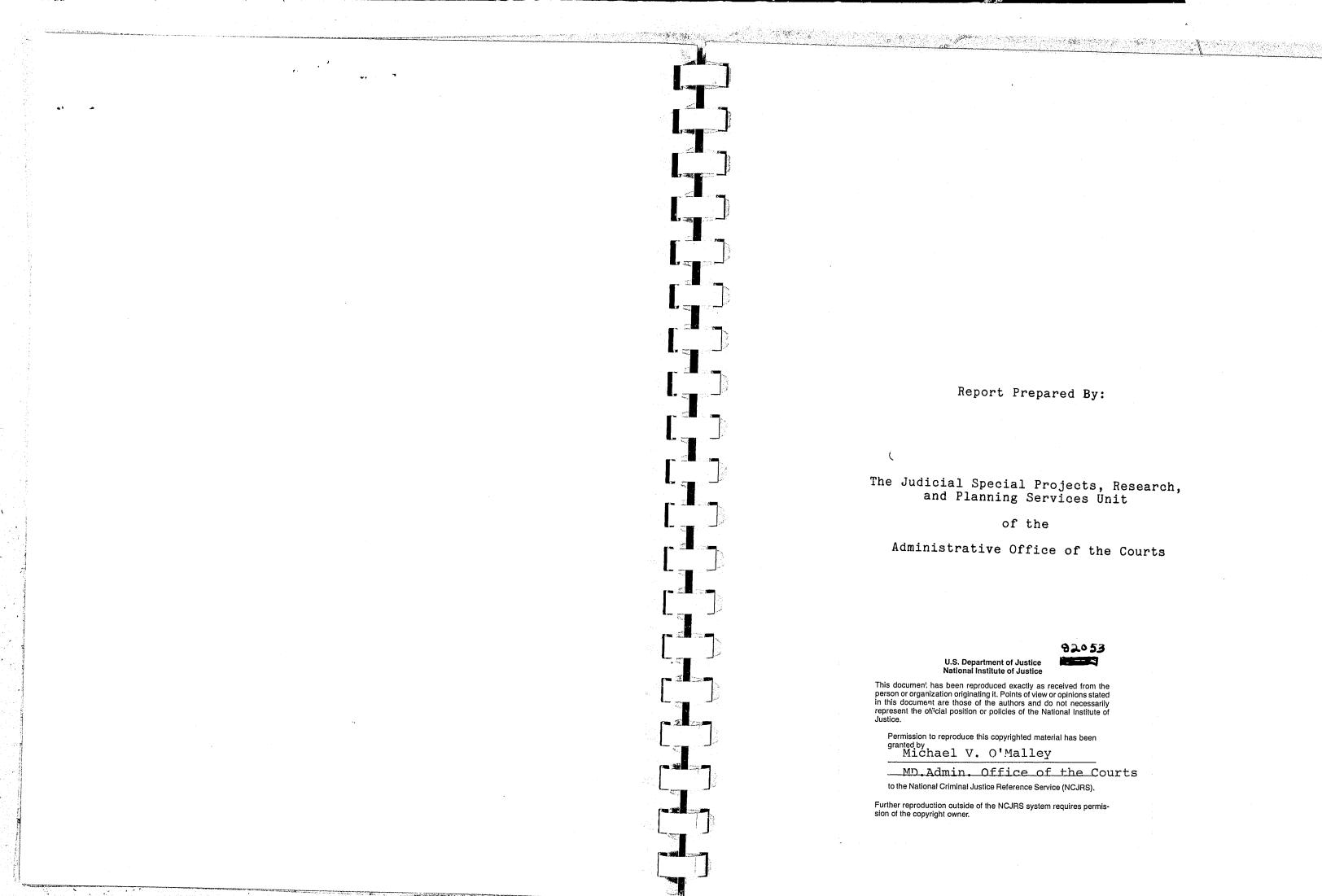
MICROCOPY RESOLUTION TEST CHART NATIONAL BURFALL OF STANDARDS-1963-A

Microfilming procedures used to create this fiche comply with the standards set forth in 41CFR 101-11.504.

Points of view or opinions stated in this document are those of the author(s) and do not represent the official position or policies of the U.S. Department of Justice.

National Institute of Justice United States Department of Justice Washington, D.C. 20531

Statistical Abstract ANNUAL REPORT of the MARYLAND JUDICIARY 1980-1981 DGE 1981



Report Prepared By:

The Judicial Special Projects, Research, and Planning Services Unit

徽

of the

Administrative Office of the Courts



U.S. Department of Justice National Institute of Justice


This documen', has been reproduced exactly as received from the person or organization originating it. Points of view or opinions stated in this document are those of the authors and do not necessarily represent the ohicial position or policies of the National Institute of Justice.

Permission to reproduce this copyrighted material has been

<u>MD.Admin. Office of the Courts</u>

to the National Criminal Justice Reference Service (NCJRS).

Further reproduction outside of the NCJRS system requires permis-sion of the copyright owner.



NCJRS

1 .

TABLE OF CONTENTS

NOV 4 1981

ACQUISTIONS

	1
'S	9
L APPEALS	19
	29
	83
	97
' LAW EXAMINERS	99
TTEE ON RULES OF PRACTICE E	100
CIAL NOMINATING COMMISSION	102
DICIAL NOMINATING COMMISSIONS	102

TABLES

CA-1	Appeals Docketed by Term - Court of Appeals
CA-2	Origin of Appeals by Appellate Judicial Circuit - Court of Appeals
CA-3	Applications for Certiorari
CA-4	Average Time Intervals for Disposition of Appeals (In Days and Months)
CA-5	Status of Court of Appeals Cases During Fiscal 1981
CA-6	Miscellaneous Docket (Applications for Certiorari)
CA-7	Disposition of Court of Appeals Cases - Fiscal 1981
CSA-1	Appeals Docketed by Term - Court of Special Appeals
CSA-2	Origin of Appeals by Appellate Judicial Circuit - Court of Special Appeals
CSA-3	Status of Court of Special Appeals Cases During Fiscal 1981
CSA-4	Average Time Intervals for Disposition of Appeals (In Days and Months)
CSA-5	Disposition of Court of Special Appeals Cases During Fiscal 1981
CSA-6	Disposition of Applications for Leave to Appeal During Fiscal 1981
CSA-7	Relationship Between Court of Special Appeals Cases and Circuit Court Trials
CC-1	Law, Equity, Criminal, and Juvenile - Filed, Terminated and Pending
CC-2	Percentages of Original Cases Filed and Reopened Cases Heard

CC-3	Categor Filed a
CC-4	Categor of Orig Cases H
CC-5	Termina the Cir
CC-6	Five-Ye Filings
CC-7	Five-Yea Filings
CC-8	Five-Yea - Filing
CC-9	Five-Yea Cases -
CC-10	Five-Yea Causes -
CC-11	Cases Tr
CC-12	Cases Tr
CC-13	Percenta Originat
CC-14	Law Case
CC-15	Five-Yea Tried
CC-16	Criminal Disposit
CC-17	Five-Yea Cases Tr
CC-18	Five-Yea Tried
CC-19	Law, Equ Hearings

ii

ries of Filings - Original Cases and Reopened Cases Heard

ries of Terminations - Terminations ginal Cases Filed and of Reopened Heard

ations as a Percentage of Filings in reuit Courts

ear Comparative Table - All Cases s and Terminations

ear Comparative Table - Law Cases s and Terminations

ear Comparative Table - Equity Cases

ear Comparative Table - Criminal - Filings and Terminations

ear Comparative Table - Juvenile - Filings and Terminations

ried by County and Circuit

ried by Major Jurisdiction

age of Circuit Court Case Filings ting from the District Court

es - Ratio of Trials to Dispositions

ar Comparative Table - Law Cases

L Cases - Ratio of Trials to cions

ar Comparative Table - Criminal

ar Comparative Table - Equity Cases

uity, Criminal, and Juvenile

CC-20	Average Days from Filing to Disposition	CC-35	Application
CC-21	Law Average Days from Filing to Disposition by Age of Cases and Cumulative Percentages of Dispositions Within Specific	DC-1	Sentences Motor Vehic
	Time Periods		Filed or Pr Maryland
CC-22	Equity Average Days from Filing to Disposition by Age of Cases and Cumulative Percentages of Dispositions Within Specific	DC-2	Motor Vehic District Cc
CC-23	Time Periods Criminal Average Days from Filing to	DC-3	Criminal Ca Court of Ma
	Disposition by Age of Cases and Cumulative Percentages of Dispositions Within Specific Time Periods	DC-4	Civil Cases Maryland
CC-24	Juvenile Average Days from Filing to Disposition by Age of Cases and Cumulative Percentages of Dispositions Within Specific	DC-5	Five-Year C Vehicle, Cr the Distric
	Time Periods	DC-6	Five-Year C Cases Proce
CC-25	Population and Caseload Per Circuit Court Judge	DC-7	Four-Year C Cases by th
CC-26	Five-Year Comparative Table - Cases Filed and Terminated Per Judge		Processed i
CC-27	Cases Filed in the Circuit Court Per Thousand Population	DC-8	Five-Year C Filed in th
CC-28	Ratio of Jury Trials to Population	DC-9	Population Judge
CC-29	Five-Year Comparative Graph - Civil Cases Filed	DC-10	Cases Filed Court Per T
CC-30	Appeals from District Court and Administrative Agencies		
CC-31	Five-Year Comparative Chart - Appeals from District Court and Administrative Agencies		
CC-32	Five-Year Comparative Table - Appeals from Administrative Agencies		
CC-33	Five-Year Comparative Table - Appeals from the District Court		
CC-34	Five-Year Comparative Table - Post Conviction Cases Filed		

iv

....

ns for Review of Criminal

cle, Criminal, and Civil Cases rocessed in the District Court of

cle Cases Processed by the ourt of Maryland

ases Processed by the District ryland

Filed in the District Court of

Comparative Table - Motor riminal, and Civil Cases Filed in t Court

Comparative Table - Motor Vehicle essed by the District Court

Comparative Table - Criminal ne Number of Defendants Charged -In the District Court

Comparative Table - Civil Cases ne District Court

and Caseload Per District Court

e e

. С

or Processed in the District Thousand Population

v

ADOPTION. GUARDIANSHIP -- This includes all adoptions and guardianships including regular adoptions, guardianship with right to adoption and guardianship with right to consent to long-term case short of adoption. Guardianships of incompetents are reported in "Other - General Equity."

ADULT -- A person who is 18 years old or older charged with an offense relating to juveniles to be heard in Juvenile Court.

APPEAL -- The resorting to a higher court to reverse or correct a decision of a tribunal below. This includes appeals to the circuit court, the Court of Appeals and Court of Special Appeals.

Appeals to the circuit courts include:

- in the District Court.

County Commissioner Department of Taxation and Assessments Employment Security Funeral Director Liquor License Commissioners Physical Therapy State Comptroller (Sales Tax, etc.) State Motor Vehicle Authority Supervisors of Elections Tax Court Workmen's Compensation Commission Zoning Appeals Any other administrative body from which an appeal is authorized.

APPLICATION FOR LEAVE TO APPEAL -- Procedural method by which a petitioner seeks leave of the Court of Special Appeals to grant an appeal. When granted, the matter addressed is transferred to the direct appeal docket of the Court for customary briefing and argument. Maryland Rules of Procedure permit the filing of such applications in matters dealing with post conviction, inmate grievances and

Definitions As Used In This Volume

1. Record - The judge's review of a written or electronic recording of the proceedings in the District Court.

2. De Novo - The retrial of an entire case initially tried

3. Administrative Agency - Appeals from decisions rendered by Administrative Agencies. For example:

denial of or grant of excessive bail in habeas corpus proceedings.

CASE -- A matter having a unique docket number; includes original and reopened (post-judgment) matters. (Note: In Fiscal 1981, reopened matters only include those cases which had a hearing.)

CASELOAD -- The total number of cases filed or pending with a court during a specific period of time. Cases may include all categories of matters (law, equity, juvenile and criminal).

C.I.N.A. -- Child in Need of Assistance -- Refers to a child who needs the assistance of the court because:

- 1. The child is mentally handicapped or
- 2. Is not receiving ordinary and proper care and attention and
- 3. The parents, guardian or custodian are unable or unwilling to give proper care and attention.

C.I.N.S. -- Child in Need of Supervision -- Refers to a child who requires guidance, treatment or rehabilitation because of habitual truancy, ungovernableness or behavior that would endanger himself or others. Also included in this category is the commission of an offense applicable only to children.

CONDEMNATION -- The process by which property of a private owner is taken for public use without the owner's consent but upon the award and payment of just compensation.

CONTESTED CONFESSED JUDGMENT -- Contesting by a debtor of a judgment entered for a creditor immediately upon filing of a written statement by the creditor to the court.

CONTRACTS -- A case involving a dispute over an oral or written agreement between two or more parties.

> Breaches of verbal or written contracts Landlord/tenant appeals from District Court Some attachments and removals Some claims for summary judgments

DELINQUENCY -- Commission of an act by a juvenile which would be a crime if committed by an adult.

DISPOSITION -- Entry of final judgment in a case.

DISTRICT COURT CRIMINAL CASE -- Single defendant charged per single incident. It may include multiple charges arising from the same incident.

as "filed."

DIVORCE, NULLITY -- A proceeding to dissolve a marriage. Original filings under this category include divorce a vinculo matrimonii, divorce a mensa et thoro, and annulment. A reopened case under this category includes hearings held after final decree or other termination in the original case. A reopened case may involve review of matters other than the divorce itself as long as the original case was a divorce. (Examples of the latter may be a contempt proceeding for nonpayment of support, noncompliance with custody agreement, modification of support, custody, etc.)

DOCKET -- Formal record of court proceedings.

EQUITY HEARING -- See "Trials."

FILING -- Formal commencement of a judicial proceeding by submitting the necessary papers pertaining to it. Original filing under one docket number and subsequent reopenings (post-judgment) under the same number are counted as separate filings. (Note: In Fiscal 1981, reopened filings include only those reopened cases which had a hearing.)

FISCAL YEAR -- The period of time from July 1 of one year through June 30 of the next. For example: July 1, 1980, to June 30, 1981.

HEARINGS

Criminal or Law -- Any activity occurring in the courtroom or in the judges' chambers on the record and/or in the presence of a clerk is considered a hearing (except motions to continue or trials). Electronic recording equipment. for definition purposes, is the equivalent to the presence of a court reporter.

DISTRICT COURT -- CONTESTED -- Only applies to civil, a case that has gone to trial and both parties (plaintiff and

DISTRICT COURT FILING -- The initiation of a civil action or case in the District Court. District Court criminal and motor vehicle cases are reported as "processed" rather than

Examples of Hearings in Criminal

n se service en service presentence en service presentence en service se se service s La service se se se se se se service se service se service se service se service se service services services se

> Arraignment Demurrer Motion to Quash Motion to Dismiss Motion for Change of Venue Discovery Motions Motion to Suppress Motion to Sever

Examples of <u>Hearings</u> in Law

Motion to Compel an Answer to an Interrogatory Motion Ne Recipiatur Motion for Judgment by Default Demurrer Motion for Summary Judgment Motion to Vacate, Open, or Modify Confession of Judgment

Equity -- A presentation either before a judge or before a master empowered to make recommendations, on the record or in the presence of a clerk or court reporter, for purposes other than continuance or final determination of the facts of the case. Electronic recording equipment, for definition purposes, is the equivalent to the presence of a court reporter.

Examples of Hearings in Equity

Preliminary motions presented in court, except motions for continuance Determination of alimony pendente lite, temporary custody, etc., in a divorce case Contempt or modification hearings

<u>Juvenile</u> -- A presentation before a judge, master, or examiner on the record in the presence of a clerk or court reporter. Electronic recording equipment, for definition purposes, is the equivalent to the presence of a court reporter.

Examples of Hearings in Juvenile

Preliminary motions presented in court Arraignment or preliminary inquiry Detention (if after filing of petition) Merits or adjudication Disposition Restitution Waiver Review Violatio

<u>INDICTMENT</u> -- The product of a grand jury proceeding against an individual.

<u>INFORMATION</u> -- Written accusation of a crime prepared by the State's Attorney's Office.

JURY TRIAL PRAYER - MOTOR VEHICLE -- A request for trial by jury in the circuit court for a charge normally heard in the District Court. A jury trial prayed for a motor vehicle case carries a sentence of more than six months.

JURY TRIAL PRAYER - OTHER (CRIMINAL) -- A request for a trial by jury in the circuit court for charges normally heard in the District Court, except traffic charges or nonsupport.

JUVENILE DISPOSITIONS

Jurisdiction Waived -- The court transfers jurisdiction over the case to adult criminal court (applies only to delinquency cases).

<u>Charge Sustained Dismissed</u> -- The court determines the allegations in the delinquency petition are true, but further determines that the child does not need treatment or rehabilitation; and, therefore, the charges of delinquency cannot be supported (applies only to delinquency cases).

<u>Charge Sustained Probation</u> -- The court determines the allegations in the petition are true and places the child under the supervision of a probation officer or in a community-based program. (Applies to conditional and unconditional probation, group home or foster care placement, delinquency, CINS and CINA cases.)

<u>Charge Sustained Institutional Commitment</u> -- The court determines the allegations in the petition to be true, and orders the child to be committed to a secure residential facility. (Applies to both correctional and mental health facilities and delinquency, CINS, and CINA cases.)

Charge Not Sustained -- The court does not determine the allegations in the petition to be true (applies to delinquency, CINS, and CINA cases).

Violation of probation

Other Conclusion or Disposition -- Includes juvenile causes disposed of by informal action and other dispositions such as change of venue, transfer to equity court of case related to custody proceeding, stet, and nolle prosequi.

MISCELLANEOUS DOCKET -- Established for and maintained primarily as a method of recording and identifying those preliminary proceedings or collateral matters before the Court of Appeals other than direct appeals.

MOTOR TORTS -- Personal injury and property damage cases resulting from automobile accidents. (This does not include consent cases.)

MOTOR VEHICLE APPEALS -- An appeal of a District Court verdict in a traffic charge.

NOLLE PROSEQUI -- A formal entry upon the record by the plaintiff in a civil suit, or the State's attorney in a criminal case, to no longer prosecute the case.

NONSUPPORT -- A criminal case involving the charge of nonsupport.

ORIGINAL FILING -- See "Filing."

OTHER APPEALS (CRIMINAL) -- An appeal of a District Court verdict except one arising from a traffic charge or nonsupport.

OTHER DOMESTIC RELATIONS -- Matters related to the family other than divorce, guardianship, adoption or paternity. Examples of this category include support, custody, and U.R.E.S.A. cases.

OTHER GENERAL EQUITY -- This category includes, among other things, injunctions, change of name, foreclosure and guardianship of incompetent persons.

OTHER LAW -- This category includes:

Conversion Detinue Ejectment Issues from Orphans' Court Attachments on Original Process Mandamus Replevin Trespass

resulting from:

Assault and battery - an unlawful force to inflict bodily injury upon another. Certain attachments. Consent tort. False imprisonment - the plaintiff is confined within boundaries fixed by the defendant for some period of time. Libel and slander - a defamation of character. Malicious prosecution - without just cause an injury was done to somebody through the means of a legal court proceeding. Negligence - any conduct falling below the standards established by law for the protection of others from unreasonable risk of harm. Miscellaneous.

PATERNITY -- A suit to determine fatherhood responsibility of a child born out of wedlock. A reopened case under this category may involve matters other than the finding of paternity suit. Examples of the latter include reopening the paternity action after having been stetted, contempt proceeding for nonpayment of child support and modification proceedings to change amount or terms of the decree.

PENDING CASE -- Case in which no final disposition has occurred.

POST CONVICTION -- Proceeding instituted to set aside a conviction or to correct a sentence that was unlawfully imposed.

REOPENED FILING -- The first hearing held on a case after a final judgment on the original matter has been entered.

STET -- Proceedings are stayed; one of the ways a case may be terminated.

TERMINATION -- Same as "Disposition."

TRIALS

CRIMINAL

sworn.

OTHER TORTS -- Personal injury and property damage cases

Court Trial -- A contested hearing on the facts of the case to decide the guilt or innocence of the defendant where one or more witnesses has been

Jury Trial -- A contested hearing on the facts of the case to decide the guilt or innocence of the defendant, where the jury has been sworn.

EQUITY

<u>Court Trial</u> -- A hearing on the merits of the case either before a judge or before a master empowered to make recommendations, to present evidence for the final disposition, where testimony is given by one or more persons.

Jury Trial -- A contested hearing on the facts of the case to decide in favor of either party where a jury has been sworn.

LAW

<u>Court Trial</u> -- A contested hearing (excluding preliminary motion) on the facts of the case to decide in favor of either party where testimony is given by one or more persons.

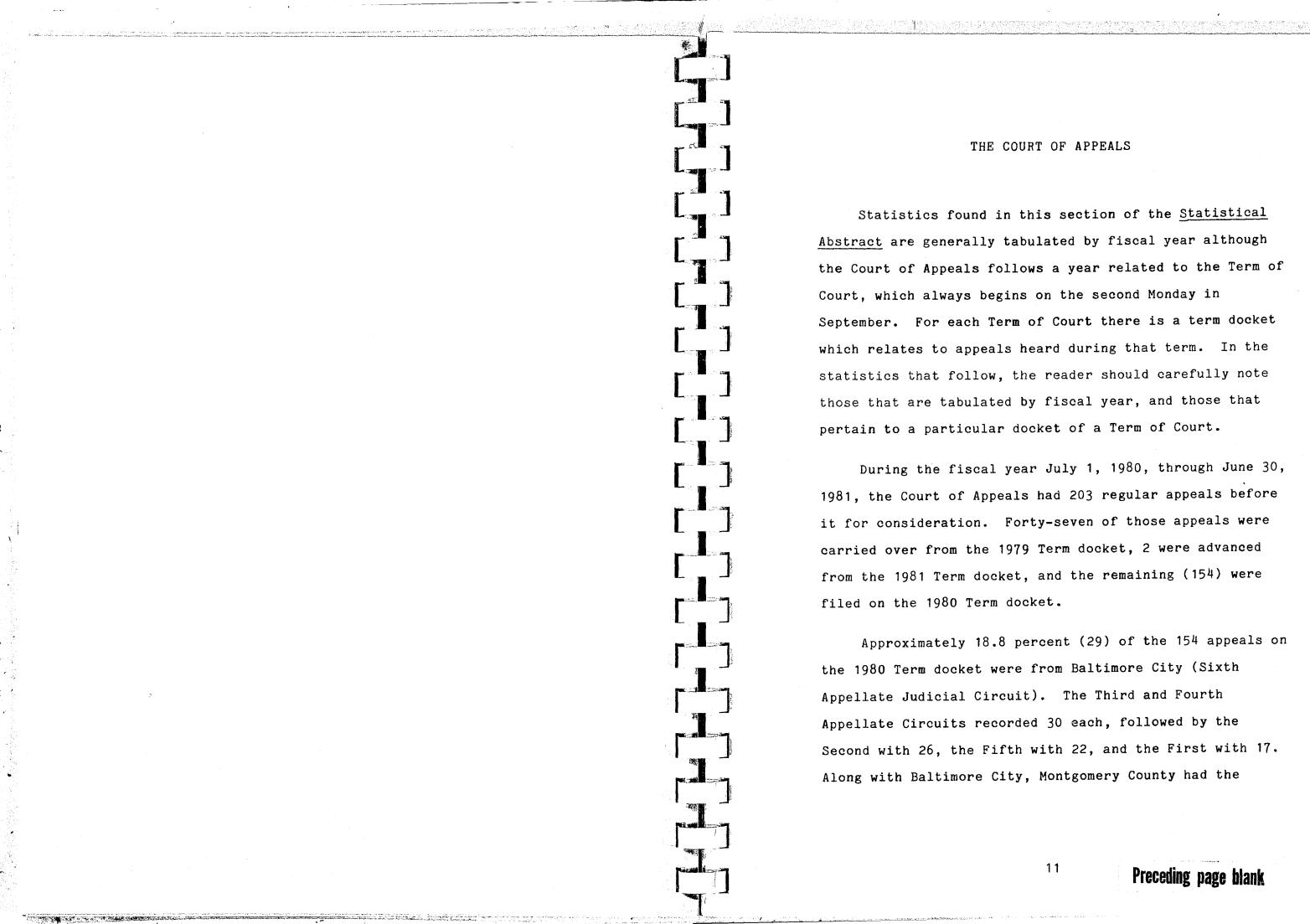
Jury Trial -- A contested hearing on the facts of the case to decide in favor of either party where the jury has been sworn.

UNREPORTED CATEGORY -- A filing counted for case type (law, equity, criminal, or juvenile) but not for category within the case type.

8



THE COURT OF APPEALS



THE COURT OF APPEALS

Statistics found in this section of the Statistical Abstract are generally tabulated by fiscal year although the Court of Appeals follows a year related to the Term of Court, which always begins on the second Monday in September. For each Term of Court there is a term docket which relates to appeals heard during that term. In the statistics that follow, the reader should carefully note those that are tabulated by fiscal year, and those that pertain to a particular docket of a Term of Court.

During the fiscal year July 1, 1980, through June 30, 1981, the Court of Appeals had 203 regular appeals before it for consideration. Forty-seven of those appeals were carried over from the 1979 Term docket, 2 were advanced from the 1981 Term docket, and the remaining (154) were

Approximately 18.8 percent (29) of the 154 appeals on the 1980 Term docket were from Baltimore City (Sixth Appellate Judicial Circuit). The Third and Fourth Appellate Circuits recorded 30 each, followed by the Second with 26, the Fifth with 22, and the First with 17. Along with Baltimore City, Montgomery County had the

Preceding page blank

highest number of appeals to the Court of Appeals with 29. Prince George's County was next with 24, Baltimore County, 21, and Anne Arundel County noted only 16. The combined total of the four metropolitan counties plus Baltimore City was 119 or 77.3 percent of the total 1980 docket.

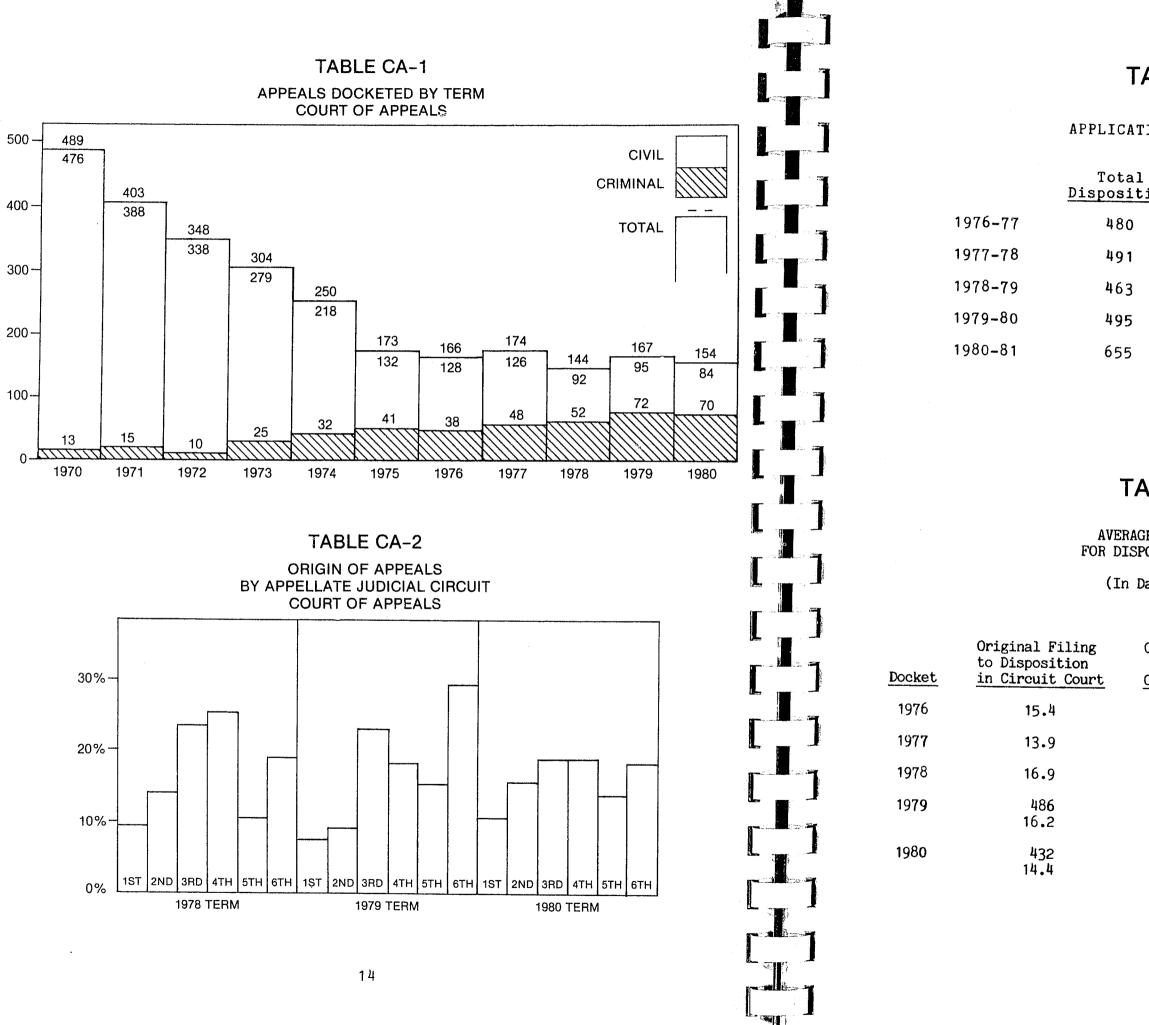
1. COMPLET TO SUBJECT TO SUBJECT TO AND A DESCRIPTION OF A DESCRIPTIONO

By the close of the 1981 Fiscal Year, the Court of Appeals had disposed of all but 51 of the regular appeals pending before it. Those appeals had been heard but had not been disposed of by opinion due to the constraints of time. During Fiscal 1981, the Court considered and decided 145 appeals and filed 132 majority opinions, 111 of which were reported. Twenty-three opinions were per curiam. Members of the Court also filed 13 dissenting opinions, 1 concurring opinion, and 4 opinions dissenting in part and concurring in part. Appeals on the 1980 docket averaged 3.8 months from docketing to argument and an additional 3.7 months until decision.

Of the 154 appeals on the 1980 docket, 49 were cases that by-passed the Court of Special Appeals without being heard there. Only 3.3 percent or 5 appeals on the 1980 docket were dismissed prior to argument or submission to the Court of Appeals.

During Fiscal 1981, 628 petitions for issuance of Writs of Certiorari were filed in the Court of Appeals while 655 were terminated. Criminal petitions considered constituted 52.7 percent (345) while the remaining 47.3 percent (310) were of a civil nature. The Court granted 19.7 percent (129) of the total petitions; 79 of which were civil and 50 of which were criminal.

Also during Fiscal 1981, the Court of Appeals admitted 833 persons to the practice of law, including 78 attorneys from other jurisdictions. It also conducted 29 disciplinary proceedings involving members of the Maryland Bar.



energy of the state of the

TABLE CA-3

APPLICATIONS FOR CERTIORARI

l tions	Number Granted	Percentage
	114	23.7
	92	18.7
	101	21.8
	121	24.4
	129	19.7

. The UTE REPORT OF THE PART AND A DEPARTURE REPORT.

TABLE CA-4

AVERAGE TIME INTERVALS FOR DISPOSITION OF APPEALS

(In Days and Months)

Disposition in Circuit Court to Docketing in Court of Appeals	Docketing to Argument	Argument to Decision
7.2	2.6	1.6
7.1	2.7	1.7
8.6	3.5	2.8
281 9.4	112 3.7	83 2.8
331 11.0	115 3.8	110 3 . 7

- ≤ Y.

TABLE CA-5

STATUS OF COURT OF APPEALS CASES DURING FISCAL 1981

	<u>Civil</u>	Criminal	Total
Appeals During FY 81	110	93	203
<u>Status</u> Disposed of Dismissed Prior to Argument Transferred to Court of Special Appeals Considered and Decided	77 3 1 73	75 2 1 72	152 5 2 145
Pending	33	18	51
Origin 1979 Docket 1980 Docket 1981 Docket	24 84 · 2	23 70 0	47 154 2

TABLE CA-6

MISCELLANEOUS DOCKET

(Applications for Certiorari)

	Granted	Stayed	Dismissed	Denied	Withdrawn	Total
Applications	129	1	2	521	2	655
CIVIL	79	1	1	228	1	310
CRIMINAL	50		1	293	1	345

	JULY 1,	1980 - JUNE 3 FISCAL 1981	0, 1981		
***	Law	Equity	Juvenile	Criminal	Tota
Affirmed	24	9	0	36	69
Reversed	19	9	2	25	55
Dismissed - Opinion Filed	0	1	0	0	1
Dismissed Without Opinion	2	2	0	2	6
Remanded Without Affirmance or Reversal	0	1	0	8	9
Affirmed in Part, Reversed in Part	0	2	0	1	3
Modified and Affirmed	1	1	0	0	2
Dismissed Prior to Argument or Submission	2	1	0	2	5
Transferred to Court of Special Appeals	1	0	о	1	2
Total Cases Disposed During Fiscal Year 1981	49	26	2	75	152
Total Cases Pending at Close of Fiscal Year 1981	25	8	0	18	51
Total Cases Disposed and Pending During Fiscal Year 1981	74	34	2	93	203

1 - A A CALLER

TABLE CA-7

a lene gan a law.

TABLE CA-5

STATUS OF COURT OF APPEALS CASES DURING FISCAL 1981

	Civil	Criminal	Total
Appeals During FY 81	110	93	203
<u>Status</u> Disposed of Dismissed Prior to Argument Transferred to Court of	77 3	75 2	152 5
Special Appeals Considered and Decided	1 73	1 72	2 145
Pending .	33	18	51
Origin 1979 Docket 1980 Docket 1981 Docket	24 84 2	23 70 0	47 154 2

TABLE CA-6

MISCELLANEOUS DOCKET


(Applications for Certiorari)

	Granted	Stayed	Dismissed	Denied	Withdrawn	Total
Applications	129	1	2	521	2	655
CIVIL	79	1	1	228	1	310
CRIMINAL	50		1	293	1	345

JULY 1, 1980 - JUNE 30, 1981 FISCAL 1981						
	Law	Equity	Juvenile	Criminal	Tota	
Affirmed	24	9	0	36	69	
Reversed	19	9	2	25	55	
Dismissed - Opinion Filed	0	1	0	0	1	
Dismissed Without Opinion	2	2	0	2	6	
Remanded Without Affirmance or Reversal	0	1	0	8	9	
Affirmed in Part, Reversed in Part	0	2	0	1	3	
Modified and Affirmed	1	1	0	0	2	
Dismissed Prior to Argument or Submission	2	1	0	2	5	
Transferred to Court of Special Appeals	1	0	0	1	2	
Total Cases Disposed During Fiscal Year 1981	49	26	2	75	152	
Total Cases Pending at Close of Fiscal Year 1981	25	8	0	18	51	
Total Cases Disposed and Pending During Fiscal Year 1981	74	34	2	93	203	

TABLE CA-7

医根 网络小学生 计算



THE COURT OF SPECIAL APPEALS

Preceding page blank

In studying the statistics in this section of the

Statistical Abstract, the reader should bear in mind that the remarks as to Term of Court and fiscal year found in the previous section, are applicable here as well. During the fiscal year, July 1, 1980, through June 30, 1981, the Court of Special Appeals had 2,082 regular appeals before it for consideration. Three hundred fifty-seven of those were from the 1979 Term docket and had been heard during the previous fiscal year, but had not been disposed of by opinion due to the short space of time between hearing and close of the fiscal year. Three cases were advanced from the 1981 Term docket while 1,722 were filed on the 1980 Term docket. The latter figure reflected an increase of 3.05 percent from the 1,671 appeals recorded on the 1979 docket.

Although the Court had 2,082 regular appeals before it for consideration in Fiscal 1981, there actually were 1,645 appeals filed during the fiscal year from the 1980 and 1981 Term dockets. These 1,645 appeals do not include 818 civil notices of appeal which were filed in the Clerk's Office pursuant to Maryland Rules 1022-1024. These appeals were either scheduled for prehearing

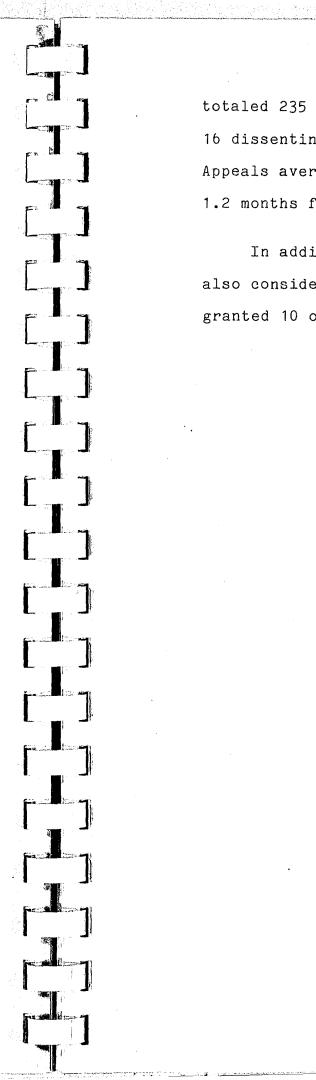
THE COURT OF SPECIAL APPEALS

Preceding page blank

conference or proceeded through the regular appellate process as stipulated in Maryland Rule 1024 a.1. Cases finally disposed of by prehearing conference are never placed on the regular docket or listed as filings. Cases not finally disposed of by this process will be placed on subsequent dockets and will then be included among filings.

Of the 1,722 appeals on the 1980 docket, 443 (25.7 percent) originated in the Sixth Appellate Judicial Circuit (Baltimore City), followed by the Third Appellate Circuit with 379, and the Fourth with 326. The Fifth, Second and First Appellate Circuits tallied 230, 189, and 155, respectively. Montgomery County noted 267 appeals, followed closely by Prince George's with 262. Baltimore and Anne Arundel Counties recorded nearly identical totals of 154 and 153. The total 836 appeals from these four counties, when added to the 443 from Baltimore City, accounted for nearly three-fourths (74.27 percent) of the 1980 docket.

By the close of the 1981 fiscal year, the Court of Special Appeals had disposed of 1,923 appeals, leaving only 159 pending. The latter number had been argued, but had not been concluded by opinion. The Court actually considered and decided 1,356 appeals and filed 1,346 majority opinions in disposing of them. Reported opinions



totaled 235 and those unreported, 1,111. There were also 16 dissenting opinions and 7 concurring opinions filed. Appeals averaged 5.5 months from docketing to argument and 1.2 months from argument to disposition.

In addition to its massive regular docket, the Court also considered 136 applications for leave to appeal. It granted 10 of those applications.

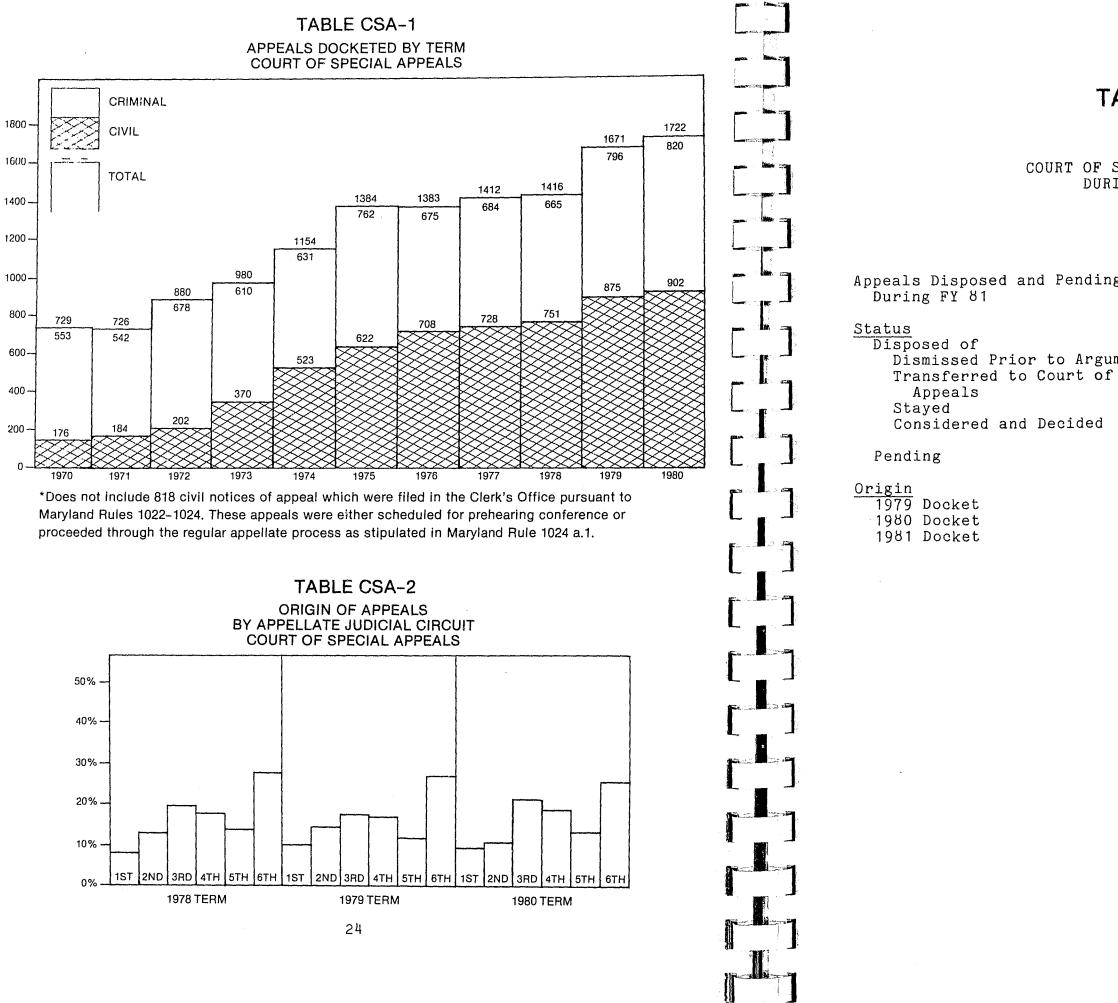


TABLE CSA-3

STATUS OF COURT OF SPECIAL APPEALS CASES DURING FISCAL 1981

	Civil	Criminal	Total
g	1,083	999	2,082
iment	1,008	915	1,923
	346	145	491
	51	20	71
	5	0	5
	606	750	1,356
	75	84	159
	180	177	357
	902	820	1,722
	1	2	3

TABLE CSA-4

AVERAGE TIME INTERVALS FOR DISPOSITION OF APPEALS

(In Days and Months)

Docket	Original Filing to Disposition in Court Below	Disposition in Circuit Court to Docketing in Court of Special Appeals	Docketing to Argument	Argument to Decision
1976	11.3	2.6	4.6	1.1
197 7	11.5	2.7	4.9	0.7
1978	16.3	3.4	5.0	1.2
1979	465 15.5	110 3.7	171 5.7	27 0.9
1980	431 14.4	119 4.0	166 5.5	35 1.2

	Jurisdiction	Court of Special Appeals 1980 Docket	Circuit Court Fiscal 1981 Trials	Ratio of Appeals To Trials
	FIRST CIRCUIT	84	668	.12
• •	Dorchester Somerset Wicomico Worcester	20 7 41 16	94 131 293 150	.21 .05 .13 .10
- - -	SECOND CIRCUIT	· 71	803	.08
1	Caroline Cecil Kent Queen Anne's Talbot	10 26 11 12 12	42 488 66 152 55	.23 .05 .16 .07 .21
•	THIRD CIRCUIT	189	3,188	.05
	Baltimore Harford	154 35	2,469 719	.06 .04
	FOURTH CIRCUIT	95	622	.15
	Allegany Garrett Washington	23 6 66	273 84 265	.08 .07 .24
	FIFTH CIRCUIT	230	2,774	.08
	Anne Arundel Carroll Howard	153 32 45	1,458 701 615	.10 .04 .07
	SIXTH CIRCUIT	284	3,394	.08
	Frederick Montgomery	17 267	265 3,129	.06 .08
	SEVENTH CIRCUIT	326	2,202	- 14
	Calvert Charles Prince George's St. Mary's	19 23 262 22	140 133 1,802 127	• 13 • 17 • 14 • 17
	EIGHTH CIRCUIT	443	6,137	.07
	Baltimore City	443	6,137	.07
	STATE	1,722	19,788	.08
	•	28		
	•			

TABLE CSA-7

RELATIONSHIP BETWEEN COURT OF SPECIAL APPEALS CASES AND CIRCUIT COURT TRIALS

Charles and we say a

nghini e na sa sa

FISCAL 1981

TABLE CSA-5

10

DISPOSITION OF COURT OF SPECIAL APPEALS CASES DURING FISCAL 1981

	Law	Equity	Juvenile	Criminal	Total
Affirmed	199	167	29	580	975
Reversed	77	35	11	128	251
Dismissed - Opinion Filed	18	17	1	1	37
Dismissed - Without Opinion	0	1	0	0	1
Remanded Without Áffirmance or Reversal	5	2	1	3	11
Affirmed in Part, Reversed in Part	19	19	1	37	76
Modified and Affirmed	1	3	0	1	5
Stayed	3	2	0	0	5
Dismissed Prior to Argument or Submission	188	136	22	145	491
Transferred to Court of Appeals	28	21	2	20	71
Total Cases Disposed During Fiscal Year 1981	538	403	67	915	1,923
Total Cases Pending at Close of Fiscal Year 1981	34	37	4	84	159
Total Cases Disposed and Pending During Fiscal Year 1981	572	440	71	999	2,082

TABLE CSA-6

DISPOSITION OF APPLICATIONS FOR LEAVE TO APPEAL

DURING FISCAL 1981

	Granted	Dismissed	Denied	Remanded	Total
Post Conviction	10	4	103	14	131
Inmate Grievance			4	1	5
TOTALS	10	4	107	15	136

27

THE CIRCUIT COURTS



The second second second second second

Law, equity, juvenile and criminal case filings amounted to 146,768 in Fiscal 1981. This figure also includes 2,410 juvenile causes heard at the District Court level in Montgomery County. With respect to total circuit court caseload, 36.6 percent of the filings were in equity, 31.4 percent in criminal, 17.3 percent in juvenile, and 14.7 percent in the law category.

The Fiscal 1981 filings of 146,768 decreased by 3.4 percent over the 151,946 filings recorded last year. Decreases were registered in all categories except criminal: Law filings, off 14.6 percent; equity filings, minus 11.9 percent; juvenile, down 4.8 percent; and criminal, up 18.1 percent. One of the reasons why filings decreased in Fiscal 1981 was not because the volume of work necessarily diminished in the circuit courts. A new statistical system was initiated which counted reopened cases from the hearing stage rather than the petition stage. In previous years, reopened cases were counted at the time the petition was filed. Thus, decreases were noted in three categories primarily due to a new system of counting reopened case filings.

THE CIRCUIT COURTS

31

Preceding page blank

In Fiscal 1981, 17,268 law cases filed in the five major jurisdictions of Baltimore County, Anne Arundel County, Montgomery County, Prince George's County, and Baltimore City accounted for 79.9 percent of the total 21,608 State caseload. This represents an 11.4 percent decline from the 19,496 filings recorded for these jurisdictions in Fiscal 1980. The other 19 counties recorded 4,340 law cases; only 20.0 percent of the total law filings and representing a 25.5 percent decrease over the 5,823 cases counted last year. Declines were noted in law filings in Anne Arundel County (32.8 percent), Baltimore City (15.9 percent), Baltimore County (8.7 percent), and Prince George's County (4.2 percent). Montgomery County showed a 5.0 percent increase in law filings despite the new method of counting.

Equity case filings in the four major jurisdictions and Baltimore City accounted for 38,126 cases or 71.0 percent of the State filings recorded at 53,728. The figures in the major jurisdictions dropped 13.9 percent over the 44,297 cases filed in Fiscal 1980. The other 19 counties consumed only 29.0 percent of the total caseload in Fiscal 1981, which amounted to 15,602 cases. This represents a decline of 6.5 percent over the 16,679 cases recorded last year. Declining rates of change were calculated for Anne Arundel County (30.9 percent),

Baltimore City (15.6 percent), Baltimore County (11.4 percent), and Prince George's County (9.8 percent). Again, Montgomery County showed an increase, but a small one of 1.8 percent.

The Circuit Court for Montgomery County reported that, in excercising jurisdiction formerly held by an orphans' court, it conducted 52 hearings and signed 1,588 orders during Fiscal 1981. The Circuit Court for Harford County exercises the same jurisdiction and recorded 9 hearings and signed 713 orders.

Fiscal 1981. The 3 major jurisdictions percent decrease as recorded last year. large majority of t percent) compared t other 19 counties (recorded 8,897 crim recorded last year, Sizeable increases State; Montgomery (County (33.0 percer

32

Criminal case filings statewide totaled 46,061 in Fiscal 1981. The 37,164 criminal filings for the four major jurisdictions and Baltimore City represent a 15.2 percent decrease as compared to the 32,258 filings

recorded last year. These areas continue to consume the large majority of the State's criminal caseload (80.7 percent) compared to the amount of cases filed in the other 19 counties (19.3 percent). The other 19 counties recorded 8,897 criminal cases compared to 6,749 cases

recorded last year, resulting in a 31.8 percent increment. Sizeable increases were noted in metropolitan areas of the State; Montgomery County (37.0 percent), Anne Arundel County (33.0 percent), Prince George's County (30.5

percent), Baltimore County (16.5 percent), and Baltimore City (9.9 percent).

Applications for review of criminal sentences amounted to 183, of which 9 were withdrawn by the applicants. There were 270 applications in 1979-80 and 251 applications in 1978-79. This year the original sentence was decreased in 18 instances and unchanged in 140. No sentences were increased. Since the inception of the procedure to review criminal sentences in 1966, 4,136 applications have been filed.

There were 25,371 juvenile causes recorded statewide in Fiscal 1981. This includes the 2,410 causes filed in the District Court for Montgomery County. The four major jurisdictions and Baltimore City were responsible for 20,679 filings or 81.5 percent of the total juvenile caseload; a 5.6 percent decrease over last year's figure of 21,907. The other 19 counties recorded 4,692 juvenile filings or 18.5 percent of the total State caseload; a slight decline of 0.9 percent over last year's figure of 4,737. Increases were noted in the following areas: Anne Arundel County (20.6 percent), Prince George's County (15.1 percent), and Baltimore County (2.7 percent). A decline was registered in Baltimore City (17.5 percent) and in Montgomery County (4.6 percent).

TERMINATIONS

Terminations reported totaled 124,787 in Fiscal 1981 for the four major categories of law, equity, criminal, and juvenile. This figure includes 1,529 juvenile terminations heard at the District Court level in Montgomery County. There were 152,720 case terminations reported in Fiscal 1980. In Fiscal 1981, termination statistics were lower than actual terminations by an unknown amount because of unmatched case numbers and other problems with the implementation of the new statistical system. Thus, terminated figures and this analysis should be read with a certain amount of caution.

This year the 13,787 law cases terminated in the five major jurisdictions of Baltimore County, Anne Arundel County, Montgomery County, Prince George's County and Baltimore City accounted for 78.5 percent of the State's 17,574 law terminations. This represents a 16.2 percent decline over the 16,447 cases terminated for these jurisdictions in Fiscal 1980. The other 19 counties terminated 3,787 law cases; only 21.5 percent of the total law terminations. This shows a 30.0 negative rate of change over the 5,413 cases terminated last year. Statewide, the 17,574 law terminations diminished 19.6 percent over last year's figure of 21,860. In the metropolitan areas, the following decline in law

34

terminations were noted: Anne Arundel County (52.2 percent), Baltimore City (19.4 percent), Montgomery County (11.0 percent), and Prince George's County (3.0 percent). One jurisdiction, Baltimore County, showed an increase in law terminations over the previous fiscal year of 4.7 percent.

Case terminations in the equity category totaled 44,688 statewide, a decline of 25.9 percent over the 60,313 cases terminated last year. The four major jurisdictions and Baltimore City were responsible for 74.7 percent of the terminations or 30,399 cases. This showed a decline of 31.1 percent over the 44,131 terminated last year.

The other 19 counties disposed of 14,289 cases or the remaining 25.3 percent of the equity cases terminated in the State. These terminations amounted to an 11.7 percent decline from the 16,182 equity cases terminated the previous year. Declines in the metropolitan areas of the State were as follows: Baltimore City (42.1 percent), Baltimore County (36.8 percent), Anne Arundel County (28.8 percent), Prince George's County (17.7 percent), and Montgomery County (1.6 percent).

The number of criminal terminations in the State amounted to 40,624 in Fiscal 1981; a 2.9 percent drop over the 41,836 dispositions recorded last year. Baltimore

City and the four major jurisdictions disposed of 33,537 cases; 82.6 percent of the total but a decrease of 3.1 percent over the 34,607 terminated in Fiscal 1980. Nineteen other counties disposed of 7,087 criminal cases this year compared to 7,229 cases last year, resulting in a slight decline of 2.0 percent. The total share of the State's criminal terminations by the 19 other counties was 17.4 percent. Accelerations were registered in Montgomery County (17.9 percent), Prince George's County (7.0 percent), and Anne Arundel County (4.3 percent). Decreases were found in Baltimore County (16.5 percent) and Baltimore City (3.6 percent).

A total of 21,901 juvenile causes were terminated statewide in Fiscal 1981 which represents a fall of 23.7 percent when compared to the 28,711 terminations reported last year. This year's figure includes the 1,529 juvenile causes terminated at the District Court level in


Montgomery County. Baltimore City and the four major jurisdictions account for 81.5 percent of the total State dispositions and this illustrates a demonstrative decline in the number terminated last year (17,846 as compared to 23,707) or a decline of 24.7 percent. The other 19 counties terminated 4,055 juvenile causes this year as compared to 5,004 last year; a difference of 18.0 percent. These counties were responsible for a small 18.5 percent of the State's juvenile terminations. Higher rates of

change were seen in Anne Arundel County (11.2 percent) and Baltimore County (0.5 percent) while declines were noted in Montgomery County (43.5 percent), Baltimore City (34.2 percent), and Prince George's County (11.2 percent).

TRIALS

In Fiscal 1981 there were 17,574 dispositions of law cases statewide, of which 2,647 were dispositions by trial and accounted for 15.1 percent of the total. The majority of the trials were nonjury (1,721) compared to the number of jury trials (926). The law jury trial to disposition ratio was lowest in Somerset County at 0.0 percent and highest in Queen Anne's County at 20.8 percent. The median was 5.3 percent which occurred in Dorchester County. The median is the figure that occurs in the middle if all of the cases are ranked from the lowest to the highest number. Four metropolitan counties and Baltimore City were responsible for 696 or 75.2 percent of all law jury trials. The other 19 counties held 230 law jury trials, making up only 24.8 percent of the total.

Nonjury law trials were held in 1,721 cases in Maryland. Anne Arundel County, Baltimore County, Montgomery County, Prince George's County, and Baltimore City heard 1,424 or 82.7 percent of the total nonjury law trials, while the other 19 counties heard 297 or 17.3



percent of the cases. The law nonjury trial to disposition ratio was highest in Montgomery County at 32.4 percent and lowest in Worcester County at 2.0 percent. The median law nonjury trial ratio was 9.8 percent and occurred in Allegany County.

化合金 医结肠管 化基苯甲基 化氯化化物 化氯化化物 化化合物 化化合物 化化合物 化化合物 化合物 化合物 化合物 化化合物 化分析 化分析 化分析

The circuit courts reported 40,624 criminal terminations for the fiscal year. A total of 11,065 or 27.2 percent were disposed of by trial. Most trials (9,387 or 84.8 percent) were nonjury trials compared to the number of jury trials (1,678 or 15.2 percent). The majority of jury trials (1,138) were held in the four largest counties and Baltimore City, contributing 67.8 percent to the total 1,678 jury trials held in the State. The other 19 counties contributed to 32.2 percent of the total and recorded 540 jury trials. The criminal jury trial to disposition ratio was lowest in Worcester County at 0.4 percent and highest in Cecil County at 17.7 percent. The median criminal jury trial to disposition ratio was 4.1 percent.

The four largest jurisdictions and Baltimore City made up an even larger share, 7,139 or 76.0 percent of the total 9,387 nonjury criminal trials, than the previously mentioned jury trials. Nineteen other counties held 2,248 or just 24.0 percent of the nonjury criminal trials. The criminal nonjury trial to disposition ratio was lowest in

38

Charles County at 2.5 percent and highest in Somerset County at 83.1 percent. The median criminal nonjury trial to disposition ratio was 23.1 percent.

During the year, 19,395 requests for criminal jury trials were prayed at the District Court level to the circuit court. This represents a 15.5 percent increase over the 16,787 requests made in Fiscal 1980 and a 61.6 percent surge over the 11,999 requests in Fiscal 1978.

For more detailed information, see Tables CC-11, CC-12, CC-14, and CC-16 in the Statistical Abstract.

40

	PENDING		FILED			TERMINATED	PENDIN	
	BEGINNING OF YEAR	CASES AND APPEALS	CASES	APPEALS	CASES AND APPEALS	CASES	APPEALS	END OF YEAR
TOTAL - FIRST CIRCUIT	2,753	6,005	5,604	401	5,026	4,856	170	3,732
LAW	699	758	650	108	616	602	14	841
EQUITY	1,541	2,655	2,655	xx	2,562	2,562	xx	1,634
CRIMINAL	467	2,063	1,770	293	1,395	1,239	156	1,135
JUVENILE	46	529	529	xx	453	453	xx	122
DORCHESTER COUNTY	656	1,156	1,099	57	995	973	22	817
LAW	147	108	74	34	93	81	12	162
EQUITY	429	729	729	xx	684	684	хх	474
CRIMINAL.	71	225	202	23	140	130	10	156
JUVENILE	9	94	94	xx	78	78	xx	25
SOMERSET COUNTY	218	550	537	13	493	485	8	275
LAW	34	34	30	4	28	26	2	40
EQUITY	147	281	281	xx	285	285	xx	143
CRIMINAL,	36	176	167	9	124	118	6	88
JUVENILE	1	59	59	xx	56	56	xx	Ц
WICOMICO COUNTY	941	2,307	2,174	133	2,095	2,022	73	1,153
LAW	240	235	190	45	202	202	0	273
EQUITY	547	1,150	1,150	xx	1,126	1,126	хх	571
CRIMINAL	136	712	624	88	582	509	73	266
JUVENILE	18	210	210	xx	185	185	xx	43
WORCESTER COUNTY	938	1,992	1,794	198	1,443	1,376	67	1,487
LAW	278	381	356	25	293	293	0	366
EQUITY	418	495	495	xx	467	467	xx	446
CRIMINAL	224	950	777	173	549	482	67	625
JUVENILE	18	166	166	xx	134	134	xx	50

NOTE: (1) The beginning inventory figures have been adjusted to reflect additions and deletions of cases resulting from routin maintenance, file conversion, etc., at the beginning of the fiscal year.
(2) Criminal totals have been adjusted to reflect cases statistically closed although still remaining on the open file.
(3) Terminations in the law category for appeals are available for June 1981 only. routine

TABLE CC-1

LAW, EQUITY, CRIMINAL, AND JUVENILE FILED, TERMINATED AND PENDING IN THE FIRST JUDICIAL CIRCUIT OF MARYLAND

LAW, EQUITY, CRIMINAL, AND JUVENILE FILED, TERMINATED AND PENDING IN THE SECOND JUDICIAL CIRCUIT OF MARYLAND

. JULY 1, 1980 - JUNE 30, 1981 FISCAL 1981

	PENDING		FILED			TERMINATED		PENDING
	BEGINNING OF YEAR	CASES AND APPEALS	CASES	APPEALS	CASES AND APPEALS	CASES	APPEALS	END OF YEAR
TOTAL - SECOND CIRCUIT	2,257	4,436	4,268	168	3,738	3,639	99	2,955
LAW EQUITY CRIMINAL JUVENILE	495 1,171 486 105	500 2,423 1,064 449	447 2,423 949 449	53 xx 115 xx	365 2,204 758 411	336 2,204 688 411	29 xx 70 xx	630 1,390 792 143
CAROLINE COUNTY	281	750	735	15	661	649	12	370
LAW EQUITY CRIMINAL JUVENILE	53 200 20 8	90 507 102 51	82 507 95 51	8 xx 7 xx	66 478 68 49	58 478 64 49	8 xx 4 xx	77 229 54 10
CECIL COUNTY	1,149	1,975	1,895	80	1,811	1,769	42	1,313
LAW EQUITY CRIMINAL JUVENILE	239 555 302 53	188 1,047 548 192	171 1,047 485 192	17 xx 63 xx	131 1,055 418 207	128 1,055 379 207	3 xx 39 xx	296 547 432 38
KENT COUNTY	219	414	384	30	385	365	20	248
LAW RQUITY CRIMINAL JUVENILE	56 134 24 5	63 220 92 39	48 220 77 39	15 xx 15 xx	71 222 59 33	54 222 56 33	17 xx 3 xx	48 132 57 11
QUEEN ANNE'S COUNTY	317	735	714	21	598	584	14	454
LAW EQUITY CRIMINAL JUVENILE	71 150 79 17	76 383 189 87	71 383 173 87	5 xx 16 xx	77 338 119 64	77 338 105 64	0 xx 14 xx	70 195 149 40
TALBOT COUNTY	291	562	540	22	283	272	11	570
LAW EQUITY CRIMINAL JUVENILE	76 132 61 22	83 266 133 80	75 266 119 80	8 xx 14 xx	20 111 94 58	19 111 84 58	1 xx 10 xx	139 287 100 44

NOTE: (1) The beginning inventory figures have been adjusted to reflect additions and deletions of cases resulting from routine maintenance, file conversion, etc., at the beginning of the fiscal year.
(2) Criminal totals have been adjusted to reflect cases statistically closed although still remaining on the open file.
(3) Terminations in the law category for appeals are available for June 1981 only.

	PENDING		FILED			TERMINATED		PENDING
· · · · · · · · · · · · · · · · · · ·	BEGINNING OF YEAR	CASES AND APPEALS	CASES	APPEALS	CASES AND APPEALS	CASES	APPEALS	END OF YEAR
TOTAL - THIRD CIRCUIT	15,046	19,642	18,339	1,303	• 17,489	16,813	676	17,199
LAW	5,097	3,629	3,164	465	3,587	3,576	11	5,139
FQUITY	6,283	7,357	7,357	xx	6,689	6,689	xx	6,951
CRIMINAL	2,376	5,807	4,969	838	4,656	3,991	665	3,527
JUVENILE	1,290	2,849	2,849	xx	2,557	2,557	xx	1,582
BALTIMORE COUNTY	12,354	15,857	14,783	1,074	14,177	13,595	582	14,034
LAW	4,444	3,081	2,711	370	3,.125	3,114	11	4,400
EQUITY	4,803	5,626	5,626	xx	5,062	5,062	xx	5,367
CRIMINAL	2,019	4,862	4,158	704	3,850	3,279	571	3,031
JUVENILE	1,088	2,288	2,288	xx	2,140	2,140	xx	1,236
HARFORD COUNTY	2,692	3,785	3,556	229	3,312	3,218	94	3,165
LAW	653	548	453	95	462	462	0	739
EQUITY	1,480	1,731	1,731	xx	1,627	1,627	xx	1,584
CRIMINAL	357	945	811	134	806	712	94	496
JUVENILE	202	561	561	xx	417	417	xx	346

42

TABLE CC-1

LAW, EQUITY, CRIMINAL, AND JUVENILE FILED, TERMINATED AND PENDING IN THE THIRD JUDICIAL CIRCUIT OF MARYLAND

JULY 1, 1980 - JUNE 30, 1981 FISCAL 1981

NOTE: (1) The beginning inventory figures have been adjusted to reflect additions and deletions of cases resulting from routine maintenance, file conversion, etc., at the beginning of the fiscal year.
 (2) Criminal totals have been adjusted to reflect cases statistically closed although still remaining on the open file.
 (3) Terminations in the law category for appeals are available for June 1981 only.

LAW, EQUITY, CRIMINAL, AND JUVENILE FILED, TERMINATED AND PENDING IN THE FOURTH JUDICIAL CIRCUIT OF MARYLAND

JULY 1, 1980 - JUNE 30, 1981 FISCAL 1981

	PENDING		FILED			TERMINATE)	PENDING
	BEGINNING OF YEAR	CASES AND APPEALS	CASES	APPEALS	CASES AND APPEALS	CASES	APPEALS	END OF YEAR
TOTAL - FOURTH CIRCUIT	4,743	4,980	4,753	227	4,359	li orc		
LAW	1,501	713	628	85		4,216	143	5,364
EQUITY	2,640	2,252	2,252	xx	569	554	15	1,645
CRIMINAL	498	1,164	1,022	142	1,951	1,951	xx	2,941
JUVENILE	104	851	851		1,069	941	128	593
	+			XX	770	770	xx	185
ALLEGANY COUNTY	2,416	1,650	1,574	76	1,293	1,216	77	2,773
LAW	980	316	305	11	165	150	15	1,131
Equity	1,271	640	640	xx	523	523	xx	1,388
CRIMINAL	113	331	266	65	271	209	62	
JUVENILE	52	363	363	xx	334	334	xx	173 81
GARRETT COUNTY	372	706	689					
LAW	108	88		17	656	647	9	422
EQUITY	219		82	6	98	98	0	98
CRIMINAL	40	350	350	xx	337	337	xx	232
JUVENILE		137	126	11	104	95	9	73
	5	131	131	xx	117	117	xx	19
WASHINGTON COUNTY	1,955	2,624	2,490	134	2,410	2,353	57	2 160
LAW	413	309	241	68	306	306	0	2,169
EQUITY	1,150	1,262	1,262	xx	1,091	1,091		416
CRIMINAL	345	696	630	66	694	-	xx	1,321
JUVENILE	47	357	357	xx	319	637 319	57	347
•	,			1		515	xx	85

A second second

NOTE: (1) The beginning inventory figures have been adjusted to reflect additions and deletions of cases resulting from routine maintenance, file conversion, etc., at the beginning of the fiscal year.
 (2) Criminal totals have been adjusted to reflect cases statistically closed although still remaining on the open file.
 (3) Terminations in the law category for appeals are available for June 1981 only.

	PENDING		FILED			TERMINATED		PENDING
	BEGINNING OF YEAR	CASES AND APPEALS	CASES	APPEALS	CASES AND APPEALS	CASES	APPEALS	END OF YEAR
TOTAL - FIFTH CIRCUIT	14,383	16,690	15,878	812	14,409	14,003	406	16,664
LAW	3,361	2,625	2,277	348	2,076	2,068	8	3,910
EQUITY	8,761	6,741	6,741	xx	6,044	6,044	xx	9,458
CRIMINAL	1,603	4,439	3,975	464	3,651	3,253	398	2,391
JUVENILE	658	2,885	2,885	xx	2,638	2,638	xx	905
ANNE ARUNDEL COUNTY	10,264	10,730	10,259	471	9,193	8,987	206	11,801
LAW	2,210	1,717	1,467	250	1,227	1,221	6	2,700
EQUITY	6,635	4,597	4,597	xx	4,028	4,028	xx	7,204
CRIMINAL	851	2,547	2,326	221	2,186	1,986	200	1,212
JUVENILE	568	1,869	1,869	xx	1,752	1,752	xx	685
CARROLL COUNTY .	1,857	2,451	2,322	129	2,363	2,281	82	1,945
LAW	377	280	250	30	253	251	2	401
EQUITY	999	929	929	xx	1,002	1,002	xx	920
CRIMINAL	444	753	654	99	660	580	80	531
JUVENILE	37	489	489	xx	448	448	xx	78
HOWARD COUNTY	2,262	3,509	3,297	212	2,853	2,735	118	2,918
LAW	774	628	560	68	596	596	0	806
EQUITY	1,127	1,215	1,215	xx	1,014	1,014	xx	1,328
CRIMINAL	308	1,139	995	144	805	687	118	642
JUVENILE	53	527	527	xx	438	438	xx	14:

NOTE: (1) The beginning inventory figures have been adjusted to reflect additions and deletions of cases resulting from routine maintenance, file conversion, etc., at the beginning of the fiscal year.
(2) Criminal totals have been adjusted to reflect cases statistically closed although still remaining on the open file.
(3) Terminations in the law category for appeals are available for June 1981 only.

. .

TABLE CC-1

LAW, EQUITY, CRIMINAL, AND JUVENILE FILED, TERMINATED AND PENDING IN THE FIFTH JUDICIAL CIRCUIT OF MARYLAND

JULY 1, 1980 - JUNE 30, 1981 FISCAL 1981

LAW, EQUITY, CRIMINAL, AND JUVENILE FILED, TERMINATED AND PENDING IN THE SIXTH JUDICIAL CIRCUIT OF MARYLAND

JULY 1, 1980 - JUNE 30, 1981 FISCAL 1981

· · · · · · · · · · · · · · · · · · ·	PENDING		FILED			TERMINATED		PENDING
	BEGINNING OF YEAR	CASES AND APPEALS	CASES	APPEALS	CASES AND APPEALS	CASES	APPEALS	END OF YEAR
TOTAL - SIXTH CIRCUIT	17,895	15,533	14,935	598	11,031	10,797	234	22,397
LAW	5,796	3,571	3,260	311	2,331	2,317	14	7,036
EQUITY	9,522	6,605	6,605	xx	5,029	5,029	xx	11,098
CRIMINAL	1,794	2,723	2,436	287	1,947	1,727	220	2,570
JUVENILE	783	2,634	2,634	xx	1,724	1,724	xx	1,693
FREDERICK COUNTY	1,559 ·	2,311	2,240	71	2,130	2,097	33	1,740
LAW	301	300	270	30	319	315	· 4	282
EQUITY	1,005	1,284	1,284	xx	1,273	1,273	xx	1,016
CRIMINAL	220	503	462	41	343	314	29	380
JUVENILE	33	224	224	xx	195	195	xx	62
MONTGOMERY COUNTY	16,336	13,222	12,695	527	8,901	8,700	201	20,657
LAW	5,495	3,271	2,990	281	2,012	2,002	10	6,754
EQUITY	8,517	5,321	5,321	xx	3,756	3,756	xx	10,082
CRIMINAL	1,574	2,220	1,974	246	1,604	1,413	191	2,190
MAENTER#	750	2,410	2,410	xx	1,529	1,529	xx	1,631

*Juvenile causes processed at District Court level.

NOTE: (1) The beginning inventory figures have been adjusted to reflect additions and deletions of cases resulting from routine maintenance, file conversion, etc., at the beginning of the fiscal year.
(2) Criminal totals have been adjusted to reflect cases statistically closed although still remaining on the open file.
(3) Terminations in the law category for appeals are available for June 1981 only.

	PENDING		FILED			TERMINATED		PENDI
	BEGINNING OF YEAR	CASES AND APPEALS	CASES	APPEALS	CASES AND APPEALS	CASES	APPEALS	END OF YEAR
TOTAL - SEVENTH CIRCUIT	19,142	26,469	25,626	843	22,316	21,984	332	23,2
LAW	4,470	3,941	3,430	511	3,370	3,344	26	5,0
Equity	11,551	12,276	12,276	xx	9,834	9,834	xx	13,9
CRIMINAL	2,178	4,821	4,489	332	4,251	3,945	306	2,7
JUVENILE	943	5,431	5,431	xx	4,861	4,861	xx	1,5
CALVERT COUNTY	629	1,640	1,611	29	1,542	1,511	31	7
LAW	112	139	115	24	153	127	26	
EQUITY	388	829	829	xx	818	318	xx	3
CREMINAL.	45	305	301	5	248	243	5	1
JUVENILE	84	366	366	xx	323	323	xx	1
CHARLES COUNTY	1,149	2,724	2,646	78	2,519	2,472	47	1,3
LAW	237	246	212	34	274	274	0	2
EQUETY	480	1,317	1,317	xx	1,047	1,047	xx	7
CRIMINAL	337	684	640	44	771	724	47	2
JUVENILE	95	477	477	xx	427	427	xx	1
PRINCE GEORGE'S COUNTY	16,588	20,415	19,739	676	16,879	16,647	232	20,1
LAW	3,973	3,328	2,904	424	2,763	2,763	0	4,5
EQUITY	10,182	9,163	9,163	xx	7,178	7,178	xx	12,1
CRIMINAL	1,738	3,555	3,303	252	3,000	2,768	232	2,2
JUVENILE	695	4,369	4,369	xx	3,938	3,938	xx	1,1
ST. MARY'S COUNTY	776	1,690	1,630	60	1,376	1,354	22	1,0
LAW	148	228	199	29	180	180	0	1
EQUITY	501	967	967	xx	791	791	xx	6
CRIMINAL	58	276	245	31	232	210	22	1
JUVENILE	69	219	219	xx	173	173	xx	1

NOTE: (1) The beginning inventory figures have been adjusted to reflect additions and deletions of cases resulting from routine maintenance, file conversion, etc., at the beginning of the fiscal year.
(2) Criminal totals have been adjusted to reflect cases statistically closed although still remaining on the open file.
(3) Terminations in the law category for appeals are available for June 1981 only.

46

TABLE CC-1

LAW, EQUITY, CRIMINAL, AND JUVENILE FILED, TERMINATED AND PENDING IN THE SEVENTH JUDICIAL CIRCUIT OF MARYLAND

JULY 1, 1980 - JUNE 30, 1981 FISCAL 1981

47

LAW, EQUITY, CRIMINAL, AND JUVENILE FILED, TERMINATED AND PENDING IN THE EIGHTH JUDICIAL CIRCUIT OF MARYLAND

JULY 1, 1980 - JUNE 30, 1981 FISCAL 1981

	PENDING		FILED			TERMINATED		PENDING
	BEGINNING OF YEAR	CASES AND APPEALS	CASES	APPEALS	CASES AND APPEALS	CASES	APPEALS	END OF YEAR
TOTAL - EIGHTH CIRCUIT BALTIMORE CITY	20.010							
···	39,916	53,013	50,134	2,879	46,419	44,614	1,805	46,510
TOTAL - LAW COURTS	9,286	5,871	4,752	1,119	4,660	4,626	34	10,497
TOTAL - EQUITY COURTS	19,279	13,419	13,419	xx	10,375	10,375	xx	22,323
TOTAL - CRIMINAL COURTS*	8,378	23,980	22,220	1,760	22,897	21,126	1,771	9,461
TOTAL - JUVENILE COURT	2,973	9,743	9,743	xx	•		19111	
1		21110	2112	**	8,487	8,487	xx	4,229

*One case represents one charge (count) rather than one incident. An audit conducted in 1980 found that by using charge statistics Baltimore City reported 2.19 times the number of filings and 2.01 times the number of terminations as would have been reported under a system comparable to other counties.

NOTE: (1) The beginning inventory figures have been adjusted to reflect additions and deletions of cases resulting from routine maintenance, file conversion, etc., at the beginning of the fiscal year.
(2) Criminal totals have been adjusted to reflect cases statistically closed although still remaining on the open file.
(3) Terminations in the law category for appeals are available for June 1981 only.

TABLE CC-1

LAW, EQUITY, CRIMINAL, AND JUVENILE FILED, TERMINATED AND PENDING IN THE STATE OF MARYLAND

JULY 1, 1980 - JUNE 30, 1981 FISCAL 1981

	PENDING		FILED	······		TERMINATED		PENDING
	BEGINNING OF YEAR	CASES AND APPEALS	CASES	APPEALS	CASES AND APPEALS	CASES	APPEALS	END OF YEAR
TOTAL -								·····
STATE OF MARYLAND	116,135	146,768	139,567	7,201	124,787	120,922	3,865	100 110
LAW	30,705	21,608	18,608	3,000	• ·	• •		138,116
EQUITY	(10,000	5,000	17,574	17,423	151	34,739
THOTIT	60,748	53,728	53,728	xx	44,688	44,688	xx	69,788
CRIMINAL	17,780	46,061	41,860	1 201	line de li			09,100
JUVENILE*			-1,000	4,201	40,624	36,910	3,714	23,217
904℃UTC₽≈	6,902	25,371	25,371	xx	21,901	21,901	xx	10,372

*Includes juvenile causes processed by the District Court for Montgomery County.

NOTE: (1) The beginning inventory figures have been adjusted to reflect additions and deletions of cases resulting from routine maintenance, file conversion, etc., at the beginning of the fiscal year.
(2) Criminal totals have been adjusted to reflect cases statistically closed although still remaining on the open file.
(3) Terminations in the law category for appeals are available for June 1981 only.

	758 12.6 108 9.3 34 6.2 235 10.2 381 19.1 500 11.3 90 12.0 188 9.5 63 15.2 76 10.3 83 14.8 3,629 18.5 3,081 19.4 548 14.5 713 14.3 316 19.1 88 12.5 309 11.8 2,625 15.7 1,717 16.0 280 11.4 628 17.9 3,571 23.0 300 13.0		EQU.	ITY	CRIM	INAL	JUVE	NILE	τοτ	AL
	Number	Percent	Number	Percent	Number	Percent	Number	Percent	Number	Percen
FIRST CIRCUIT	758	12.6	2,655	44.2	2,063	34.4	529	8.8	6,005	100.0
Dorchester			729	63.1	225	19.5	94	8.1	1,156	100.0
Somerset			281	51.1	176	32.0	59	10.7	550	100.0
Wicomico			1,150	49.8	712	30.9	210	9.1	2,307	100.0
Worcester	381	19.1	495	24.8	950	47.7	166	8.4	1,992	100.0
SECOND CIRCUIT	500	11.3	2,423	54.6	1,064	24.0	449	10.1	4,436	100.0
Caroline			507	67.6	102	13.6	51	6.8	750	100.0
Cecil		9.5	1,047	53.0	548	27.7	192	9.8	1,975	100.0
Kent			220	53.2	92	22.2	39	9.4	414	100.0
Queen Anne's			383	52.1	189	25.7	87	11.9	735	100.0
Talbot	83	14.8	266	47.3	133	23.7	80	14.2	562	100.0
THIRD CIRCUIT	3,629	18.5	7,357	37.4	5,807	29.6	2,849	14.5	19,642	100.0
Baltimore	3,081	19.4	5,626	35.5	4,862	30.7	2,288	14.4	15,857	100.0
Harford			1,731	45.7	945	25.0	561	14.8	3,785	100.0
FOURTH CIRCUIT	713	14.3	2,252	45.2	1,164	23.4	851	17.1	4,980	100.0
Allegany	316	19.1	640	38.8	331	20.1	363	22.0	1,650	100.0
Garrett	88	12.5	350	49.6	137	19.4	131	18.5	706	100.0
Washington	309		1,262	48.1	696	26.5	357	13.6	2,624	100.0
FIFTH CIRCUIT	2,625	15.7	6,741	40.4	4,439	26.6	2,885	17.3	16,690	100.0
Anne Arundel	1,717	16.0	4,597	42.9	2,547	23.7	1,869	17.4	10,730	100.0
Carroll			929	37.9	753	30.7	489	20.0	2,451	100.0
Howard			1,215	34.6	1,139	32.5	527	15.0	3,509	100.0
SIXTH CIRCUIT	3,571	23.0	6,605	42,5	2,723	17.5	2,634	17.0	15,533	100.0
Frederick	300	13.0	1,284	55.5	503	21.8	224	9.7	2,311	100.0
Montgomery*	3,271	24.7	5,321	40.2	2,220	16.8	2,410	18.3	13,222	100.0
SEVENTH CIRCUIT	3,941	14.9	12,276	46.4	4,821	18.2	5,431	20.5	26,469	100.0
		-	•		•	-	10+10	20.5	20,409	
Calvert	139	8.5	829	50.5	306	18.7	366	22.3	1,640	100.0
Charles	246	9.0	1,317	48.4	684	25.1	477	17.5	2,724	100.0
Prince George's	3,328	16.3	9,163	44.9	3,555	17.4	4,369	21.4	20,415	100.0
St. Mary's	228	13.5	967	57.2	276	16.3	219	13.0	1,690	100.0
EIGHTH CIRCUIT	5,871	11.1	13,419	25.3	23,980	45.2	9,743	18.4	53,013	100.0
Baltimore City**	5,871	11.1	13,419	25.3	23,980	45.2	9,743	18.4	53,013	100.0
STATE	21,608	14.7	53,728	36.6	46,061	31.4	25,371	17.3	146,768	100.0

*Juvenilo causes heard at District Court level.

**One case represents one charge (count) rather than one incident. An audit conducted in 1980 found that by using charge statistics Baltimore City reported 2.19 times the number of filings and 2.01 times the number of terminations as would have been reported under a system comparable to other counties.

TABLE CC-2

PERCENTAGES OF ORIGINAL CASES FILED AND REOPENED CASES HEARD

JULY 1, 1980 THROUGH JUNE 30, 1981

FISCAL 1981

CATEGORIES OF FILINGS ORIGINAL CASES FILED AND REOPENED CASES HEARD JULY 1, 1980 - JUNE 30, 1981 FISCAL 1981

	Dorchester	Somerset	Wiconico	Worcester	Caroline	Cecil	Kent	Queen Anne's	Talbot	Baltimore	Harford	Allegany	Garrett	Washington	Anne Arundel	Carroll	Howard	Frederick	Montgomery	Calvert	Charles	Prince George's	St. Mary's	Baltimore City	TOTAL
LAW - TOTALS	108	34	235	381	90	188	63	76	83	3081	548	316	88	309	1717	280	628	300	3271	139	246	3328	228	5871	21,608
TORT: Motor Tort Other Tort CONTRACT CONDEMNATION CONTESTED CONFESSED JUDGMENT OTHER LAW	13 6 22 1 1 27	7 2 13 0 1 6	45 29 93 1 5 12	19 11 63 1 244	9 5 17 2 29	32 15 44 6 2 44	13 6 14 0 1 13	11 6 40 2 0 2	13 32 6 2 3 12	889 350 1048 62 25 215	144 34 146 4 94	33 25 114 6 72	10 10 52 0 3	79 20 87 7 0 39	436 98 610 17 1 225	46 27 121 2 35	103 24 245 13 4 79	78 27 128 12 2 6	720 371 1388 64 4 275	27 1 20 14 28	17	1058 450 1131 13 4 112	57 13 76 11 18 14	2037 627 983 71 6 765	5929 2206 6576 316 89 2369
APPEALS: District Court - On Record District Court - De Novo Administrative Agencies UNREPORTED CATEGORY	0 0 34 4	0 4 1	6 6 33 5	4 1 20 18	0 0 8 14	3 1 13 28	0 1 14 1	0 0 5 10	0 0 8 7	56 35 279 122	15 12 68 31	5 5 1 55	1 1 4 7	6 56 9	21 105 124 80	3 1 26 17	10 9 49 92	2 3 25 17	58 58 165 168	2 1 21 13	2 3 29 15	77 160 187 136	3 4 22 10	72 43 1004 263	346 455 2199 1123
EQUITY - TOTALS DIVORCE/NULLITY OTHER DOMESTIC RELATIONS ADOPTION/GUARDIANSHIP PATERNITY OTHER GENERAL UNREPORTED CATEGORY	123 72 28	281 56 67 102 45 9	1150 389 175 42 131 162 251	495 95 62 10 66 228 34	507 95 45 9 101 60 197	1047 194 163 31 146 167 346	220 74 39 6 23 53 25	383 83 51 11 62 77 99	89 58 13 46	5626 2855 606 278 195 1193 499	1731 592 400 90 94 315 240		350 132 83 34 17 48 36		1737	371 205 56 20 202	1215 664 157 45 59 210 80	267 64 91 261	2418 313 139	141 55 21 136 178	351 198 39 163 251	1938 1525 294	236 205 35 106 114	13,419 3989 1067 446 5418 2003 496	53,728 18,028 6454 1994 8405 10,132 8715
JUVENILE - TOTALS DELINQUENCY ADULT CHILD IN NEED OF SUPERVISION CHILD IN NEED OF ASSISTANCE UNREPORTED CATEGORY	94 66 0 24 24	59 46 5 2 4	210 145 0 18 47	166 142 1 4 4 15	51 32 0 1 8 10	192 164 0 1 27 0	39 25 0 1 4 9	87 70 1 3 2 11	80 66 0 2 10 2	2288 1858 0 43 276 111	561 465 1 6 45 44		131 66 5 10 34 16		1869 1088 15 214 551	344 11 3 30	527 416 4 20 79		2410 1444 7 13 246 700	266 1 27	313 0 1 41	4369 2898 2 3 96 1370	219 186 0 23 8	9743 8053 9 87 593 1001	25,371 18,696 170 280 1851 4374
CRIMINAL - TOTALS# INDICTMENT INFORMATION APPEALS FROM DISTRICT COURT: Motor Vehicle Other JURY TRIAL PRAYED - MOTOR JURY TRIAL PRAYED - OTHER NONSUPPORT POST CONVICTION UNREPORTED CATEGORY	225 91 4 19 30 67 1 0 13	176 108 4 5 12 37 0 0 10	712 295 47 41 111 134 0 84	92 81 214 359	66 3 4 14 4 1 0	548 323 31 46 73 0 43	92 42 12 12 11 1 1 11	189 87 7 9 22 19 0 2 43	133 67 3 11 19 20 1 20 12	407 297 250 1062 595 0	945 318 26 132 241 4 0 146	38 64 2			2547 1467 91 130 158 345 22 10 324	287 67 32 116 189 0 0	1139 588 113 31 109 179 0 119	503 281 26 15 69 79 1 0 32	2220 1231 151 95 357 279 0 107	220 3 2 4 6 0	684 407 23 21 78 97 0 53	2117 81 171 178 774 0 49	276 163 22 21 24 0 1 36	23,980 8104 1760 13,030 864 222 0	46,061 19,094 4201 19,395 1494 291 1586

*See footnotes on Table CC-1 Eighth Circuit.

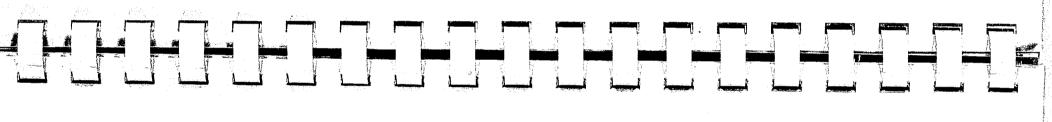


TABLE CC-4

CATEGORIES OF TERMINATIONS TERMINATIONS OF ORIGINAL CASES FILED AND OF REOPENED CASES HEARD JULY 1, 1980 - JUNE 30, 1981 FISCAL 1981

FISCAL	198

	Dorchester	Somerset	Wicomico	Worcester	Caroline	Cecil	Kent	Queen Anne's	Talbot	Baltimore	Harford	Allegany	Garrett	Washington	Anne Arundel	Carroll	Howard	Frederick	Montgomery	Calvert	Charles	Prince George's	St. Mary's	Baltimore City	TOTAL
 LAW - TOTALS TORT:	93	28	202	293	66	131	71	77	20	3125	462	165	98	306	1227	253	596	319	2012	153	274	2763	180	4660	17,574
Motor Tort Other Tort CONTRACT CONDEMNATION CONTESTED CONFESSED JUDGMENT OTHER LAW APPEALS:	21 5 15 1 1 25	330 101 18	43 13 86 2 37	14 9 48 0 1 212	13 14 3 11	37 9 23 1 1 53	14 27 0 1 8	11 8 38 1 0 14	3 7 1 0 7	979 351 1095 50 10 525	136 32 111 0 160	42 19 44 2 43	12 16 44 0 19	70 21 100 6 0 88	353 79 510 18 0 225	47 24 110 5 0 53	122 52 244 14 0 143	81 42 141 7 2 33	573 281 889 37 0 178	25 4 20 8 1 65	71 21 127 3 0 33	905 395 1096 24 1 277	48 57 57 16 30	1763 550 847 93 2 1113	5386 1953 5697 285 43 3360
District Court - On Record District Court - De Novo Administrative Agencies UNREPORTED CATEGORY	2 0 10 13	0 0 2 0	0 0 18	0 0 9	1 2 5 10	2 0 1 4	1 0 16 0	0 0 5	0 1 0 1	2 6 3 104	0 0 23	2 3 10 0	0 0 0 7	0 0 21	0 1 5 36	0 1 1 12	0 0 21	0 1 3 9	0 10 44	1 3 22 4	0 0 19	0 0 65	0 0 16	0 0 34 258	11 18 122 699
EQUITY - TOTALS DIVORCE/NULLITY OTHER DOMESTIC RELATIONS ADOPTION/GUARDIANSHIP PATERNITY OTHER GENERAL UNREPORTED CATEGORY	684 172 50 31 365 62 4	285 76 60 4 93 49 3	1126 536 120 49 216 165 40	117 45 11 90	148 34 32 140		222 110 28 4 28 51 1		59 13 3 14	5062 3018 461 266 177 1124 16	1627 705 245 81 97 479 20		337 166 55 30 12 73 1	677 73 58 70	4028 1933 268 201 436 1090 100	1002 529 110 53 9 268 33	1014 664 55 44 30 215 6		2258 76 144 63		418 150 31	3160	791 336 124 38 159 124 10	10,375 3812 390 382 4285 1439 67	44,688 20,715 3565 1893 8288 9250 977
 JUVENILE - TOTALS DELINQUENCY ADULT CHILD IN NEED OF SUPERVISION CHILD IN NEED OF ASSISTANCE UNREPORTED CATEGORY	78 52 0 2 22 2	56 43 9 2 2 0	185 157 0 1 25 2	134 125 0 4 5 0	49 34 0 2 13 0	207 171 0 1 35 0	33 25 0 1 7 0	64 56 0 1 6 1	58 48 0 2 8 0	2140 1860 0 56 217 7		334 163 119 22 27 3	117 66 4 12 34 1		1752 1282 0 18 319 133	448 378 17 4 44 5	438 399 0 9 18 12			323 260 1 15 46 1		3938 3778 6 21 122 11		8487 7754 2 79 615 37	21,901 19,096 163 299 2083 260
CRIMINAL - TOTALS [#] INDICTMENT INFORMATION APPEALS FROM DISTRICT COURT: Motor Vehicle Other JURY TRIAL PRAYED - MOTOR JURY TRIAL PRAYED - OTHER NONSUPPORT POST CONVICTION UNREPORTED CATEGORY CLOSURES**	140 65 3 7 20 20 0 0 0 25	124 73 3 12 16 0 0 17	582 259 37 36 99 73 0 1 0 77	104 37 30 94	68 37 1 3 8 1 1 0 0 17	418 255 18 21 52 28 0 0 44	59 27 1 2 13 2 0 0 2 12	119 49 5 9 10 10 0 8 28		3850 1602 362 209 411 551 267 0 0 448	806 307 66 28 186 151 7 2 0 59		104 70 6 3 3 0 0 0 19		2186 1427 89 111 215 163 50 5 8 118	660 222 46 34 153 82 0 2 0 121	805 363 91 27 83 119 0 2 0 120	343 169 15 14 64 41 0 1 39	1604 761 123 68 305 128 3 0 1 215			3000 1226 82 150 493 434 0 41 3 571		22,897 6807 1771 13,226 872 221 0 0	40,624 15,024 3714 18,013 1203 286 25 2359

and the second

50

*See footnotes on Table CC-1 Eighth Circuit. **These cases are actually closed but remain on the open case files because of CJIS considerations.

f

¥

TABLE CC-5 TERMINATIONS AS A PERCENTAGE OF FILINGS IN THE CIRCUIT COURTS 100.5%* 100% 95.07% 94.08% 94.02% 89.24% 90%-88.41% 80%-70%· 60% 50%· 0% 1974-75 1975-76 1976-77 1977-78 1978-79 1979-80 1980-81

*On July 1, 1980, a new statistical record collection system was implemented. Thus, many unreported terminations were reported in Fiscal 1980 so that the new system could be as reflective as possible of the existing balance as of July 1, 1980.

**In Fiscal 1981, termination statistics were lower than actual terminations by an unknown amount because of unmatched case numbers and other problems with the new statistical system.

		COMBINED (COMBINED ORIG FILED AND TER REOPENED CA	MINATED AND					
	1976-	-77	1977-	-78	1978-	-79	1979-	-80	1980-	81
	F	Т	F	T	F	т	F	т	F	Т
FIRST CIRCUIT	5,532	4,905	5,589	5,877	5,691	5,482	6,128	5,964	6,005	5,026
Dorchester Somerset Wiconico Worcester	1,491 651 1,924 1,466	1,344 594 1,608 1,359	1,362 554 2,036 1,637	1,384 568 2,307 1,618	1,306 562 2,251 1,572	1,224 485 2,252 1,521	1,370 618 2,522 1,618	1,284 684 2,438 1,558	1,156 550 2,307 1,992	995 493 2,095 1,443
SECOND CIRCUIT	3,861	3,950	4,220	4,042	4,249	3,883	4,669	4,584	4,436	3,738
Caroline Cecil Kent Queen Anne's Talbot	488 1,772 534 566 501	537 1,710 531 589 583	572 2,030 464 531 623	555 1,998 429 510 550	549 1,892 399 753 656	486 1,824 383 670 520	618 2,121 457 747 726	641 1,976 443 757 767	750 1,975 414 735 562	661 1,811 385 598 283
THIRD CIRCUIT	17,454	17,024	18,020	16,182	19,248	18,172	19,582	21,304	19,642	17,489
Baltimore Harford	14,259 3,195	14,061 2,963	14,723 3,297	13,208 2,974	15,648 3,600	14,772 3,400	16,126 3,456	17,751 3,553	15,857 3,785	14,177 3,312
FOURTH CIRCUIT	4,564	3,756	5,120	4,526	5,519	4,817	6,052	5,390	4,980	4,359
Allegany Garrett Washington	1,796 600 2,168	1,432 549 1,775	1,873 645 2,602	1,422 614 2,490	2,073 640 2,806	1,730 590 2,497	2,112 725 3,215	1,680 710 3,000	1,650 706 2,624	1,293 656 2,410
FIFTH CIRCUIT	15,852	14,326	17,553	15,133	17,956	16,205	18,399	18,550	16,690	14,409
Anne Arundel Carroll Howard	11,580 1,777 2,495	10,734 1,687 1,905	12,705 2,044 2,804	11,443 1,628 2,062	13,123 2,221 2,612	12,136 1,610 2,459	12,671 2,612 3,116	11,834 2,868 3,848	10,730 2,451 3,509	9,193 2,363 2,853
SIXTH CIRCUIT	14,023	13,519	13,669	12,229	13,571	12,754	15,180	12,706	15,533	11,031
Frederick Montgomery#	1,820 12,203	1,775 11,744	2,353 11,316	2,286 9,943	2,472 11,099	2,294 10,460	2,688 12,492	2,558 10,148	2,311 13,222	2,130 8,901
SEVENTH CIRCUIT	20,838	19,962	22,496	20,380	23,468	21,384	25,419	23,866	26,469	22,316
Calvert Charles Prince George's St. Mary's	944 1,554 17,028 1,312	846 1,451 16,368 1,297	994 1,876 18,278 1,348	947 1,810 16,378 1,245	1,013 2,212 19,054 1,189	1,080 1,926 17,038 1,340	1,352 2,497 20,152 1,418	1,232 2,449 18,803 1,382	1,640 2,724 20,415 1,690	1,542 2,519 16,879 1,376
EIGHTH CIRCUIT	53,812	50,970	48,363	41,448	55,364	46,763	56,517	60,356	53,013	46,419
Baltimore City**	53,812	50,970	48,363	41,448	55,364	46,763	56,517	60,356	53,013	46,419
STATE	135,936	128,412	135,030	119,817	145,066	129,460	151,946	152,720	146,768	124,787

*Includes juvenile causes heard at District Court level.
**One case represents one charge (count) rather than one incident. An audit conducted in 1980 found that by using charge
statistics Baltimore City reported 2.19 times the number of filings and 2.01 times the number of terminations as would
have been reported under a system comparable to other counties.

NOTE: (1) Included in the termination figures are criminal cases which are actually closed but remain on the open case file because of CJIS considerations.
 (2) Terminations in the law category for appeals are available for June 1981 only.

52

State of the second second

TABLE CC-6

FIVE-YEAR COMPARATIVE TABLE

ALL CASES

FILINGS AND TERMINATIONS

FIVE-YEAR COMPARATIVE TABLE

LAW CASES

FILINGS AND TERMINATIONS

		COMBINED	ORIGINAL	AND REOPE	NED CASES	FILED AN	D TERMINA	TED		GINAL CASES RMINATED AND CASES HEARD
	197	6-77	197	7-78	197	8-79	197	9-80	1980	-81
	F	T	F	T	F	T	F	Т	F	Т
FIRST CIRCUIT	885	717	934	952	960	867	962	993	758	616
Dorchester Somerset Wicomico Worcester	143 112 248 382	133 97 171 316	181 81 205 467	162 62 235 466	191 94 224 451	169 72 189 437	201 87 248 426	185 129 247 432	108 34 235 381	93 28 202 293
SECOND CIRCUIT	589	571	735	652	618	573	668	608	500	365
Caroline Cecil Kent Queen Anne's Talbot	61 309 66 86 67	52 317 54 72 76	56 421 73 76 109	54 383 60 86 69	51 306 54 112 95	43 297 68 106 59	75 280 77 116 120	67 241 58 96 146	90 188 63 76 83	66 131 71 77 20
THIRD CIRCUIT	2,998	2,827	3,074	2,479	3,399	3,023	3,996	3,474	3,629	3,587
Baltimore Harford	2,562 436	2,419 408	2,621 453	2,066 413	2,889 510	2,513 510	3,376 620	2,985 489	3,081 548	3,125 462
FOURTH CIRCUIT	846	586	1,015	842	1,020	790	1,110	792	713	569
Allegany Garrett Washington	412 99 335	243 89 254	445 141 429	253 129 460	437 142 441	289 123 378	442 154 514	225 149 418	316 88 309	165 98 306
FIFTH CIRCUIT	2,520	2,374	3,686	3,084	3,530	2,913	3,865	4,069	2,625	2,076
Anne Arundel Carroll Howard	1,657 384 515	1,661 311 402	2,548 408 730	2,259 321 504	2,434 441 655	2,072 325 516	2,554 506 805	2,569 596 904	1,717 280 628	1,227 253 596
SIXTH CIRCUIT	2,872	2,570	2,905	2,615	2,997	2,470	3,485	2,573	3,571	2,331
Frederick Montgomery	216 2,656	283 2,287	268 2,637	305 2,310	305 2,692	249 2,221	370 3,115	312 2,261	300 3,271	319 2,012
SEVENTH CIRCUIT	3,126	3,611	3,260	2,940	3,548	3,273	4,256	3,566	3,941	3,370
Calvert Charles Prince George's St. Mary's	150 207 2,578 191	152 207 3,005 247	123 189 2,780 168	129 212 2,425 174	159 279 2,923 187	157 224 2,679 213	222 333 3,474 227	219 283 2,847 217	139 246 3,328 228	153 274 2,763 180
EIGHTH CIRCUIT	5,536	6,485	5,480	5,813	5,382	5,794	6,977	5,785	5,871	4,660
Baltimore City	5,536	6,485	5,480	5,813	5,382	5,794	6,977	5,785	5,871	4,660
STATE	19,372	19,741	21,089	19,350	21,454	19,703	25,319	21,860	21,608	17,574

	1976-	-77	
	F	T	
FIRST CIRCUIT	2,659	2,357	
Dorchester Somerset Wicomico Worcester	906 308 851 594	808 250 732 567	
SECOND CIRCUIT	1,851	1,855	
Caroline Cecil Kent Queen Anne's Talbot	278 850 223 258 242	312 786 213 250 294	
THIRD CIRCUIT	7,641	7,176	
Baltimore Harford	6,182 1,459	5,830 1,346	
FOURTH CLRCUIT	1,924	1,405	
Allegany Garrett Washington	719 232 973	541 197 667	
FIFTH CIRCUIT	6,928	5,806	
Anne Arundel Carroll Howard	5,300 750 878	4,577 631 598	
SIXTH CIRCUIT	6,283	5,461	
Frederick Montgomery	1,164 5,119	1,026 4,435	
SEVENTH CIRCUIT	8,222	7,199	
Calvert Charles Prince George's St. Mary's	322 606 6,567 727	336 506 5,687 670	
EIGHTH CIRCUIT	11,146	8,689	
Baltimore City	11,146	8,689	
State	46,654	39,948	

1076 77

NOTE: Terminations in the law category for appeals are available for June 1981 only.

54

The second second and the second s

с. ÷

TABLE CC-8

FIVE-YEAR COMPARATIVE TABLE

EQUITY CASES

FILINGS AND TERMINATIONS

 C(OMBINED O	RIGINAL AN	ID REOPENI	ED CASES I	FILED AND	TERMINATI	 2D	COMBINED ORIG FILED AND TER REOPENED CA	MINATED AND
976	-77	1977-	-78	1978-	-79	1979-	-80	1980-	81
	T	F	Т	F	T	F	T	F	Ť
9	2,357	3,142	3,069	3,338	3,249	3,522	3,411	2,655	2,562
16 18 11 14	808 250 732 567	787 334 1,319 702	796 335 1,270 668	826 312 1,442 758	772 286 1,486 705	839 326 1,634 723	763 345 1,560 743	729 281 1,150 495	684 285 1,126 467
51	1,855	2,035	1,945	2,239	2,030	2,487	2,516	2,423	2,204
78 50 23 58 42	312 786 213 250 294	336 935 211 260 293	306 952 187 235 265	341 970 223 393 312	303 929 186 344 268	378 1,143 224 428 314	378 1,141 225 453 319	507 1,047 220 383 266	478 1,055 222 338 111
41	7,176	8,085	7,287	8,294	8,247	8,103	9,646	7,357	6,689
32 59	5,830 1,346	6,406 1,679	5,718 1,569	6,505 1,789	6,580 1,667	6,349 1,754	8,006 1,640	5,626 1,731	5,062 1,627
24	1,405	2,313	1,911	2,402	2,131	2,743	2,332	2,252	1,951
19 32 73	541 197 667	815 272 1,226	581 240 1,090	900 299 1,203	737 266 1,128	969 350 1,424	767 347 1,218	640 350 1,262	523 337 1,091
28	5,806	7,991	6,231	9,143	7,774	8,935	8,357	6,741	6,044
00 50 78	4,577 631 598	6,105 837 1,049	4,958 585 688	7,098 942 1,103	6,215 694 865	6,652 1,041 1,242	5,661 1,047 1,649	4,597 929 1,215	4,028 1,002 1,014
83	5,461	6,544	5,365	6,636	6,372	6,901	5,397	6,605	5,029
64 19	1,026 4,435	1,540 5,004	1,443 3,922	1,547 5,089	1,480 4,892	1,672 5,229	1,578 3,819	1,284 5,321	1,273 3,756
22	7,199	9,742	8,449	11,613	10,204	12,377	10,726	12,276	9,834
22 06 67 27	336 506 5,687 670	431 675 7,880 756	395 586 6,750 718	482 769 9,725 637	476 764 8,261 703	613 847 10,159 758	473 788 8,717 748	829 1,317 9,163 967	818 1,047 7,178 791
46	8,689	13,779	9,080	15,945	9,982	15,908	17,928	13,419	10,375
46	8,689	13,779	9,080	15,945	9,982	15,908	17,928	13,419	10,375
54	39,948	53,631	43,337	59,610	49,989	60,976	60,313	53,728	44,688

FIVE-YEAR COMPARATIVE TABLE

CRIMINAL CASES

FILINGS AND TERMINATIONS

		COMBINED	ORIGINAL	, AND REOP	ENED CASE	S FILED A	ND TERMIN	ATED	FILED AND T	IGINAL CASES TERMINATED AND CASES HEARD
	19	76-77	19	77-78	19	78-79	19	79-80	19	80-81
		TT	F	Т	F	Т	F	T	F	Т
FIRST CIRCUIT	1,318	1,136	977	1,309	890	887	1,124	1,002	2,063	1,395
Dorchester Somerset Wicomico Worcester	192 175 597 354	155 180 464 337	206 86 351 334		139 94 405 252		149 482	139	225 176 712 950	140 124 582 549
SECOND CIRCUIT	821	858	897	866	773	680	920	851	1,064	758
Caroline Cecil Kent Queen Anne's Talbot	83 379 134 143 82	88 373 139 159 99	101 435 120 124 117	117 407 119 123 100	70 363 69 137 134	56 356 72 115 81	100 462 84 119 155	118 346 82 123 182	102 548 92 189 133	68 418 59 119 94
THIRD CIRCUIT	4,686	4,941	4,681	4,476	4,939	4,581	4,791	5,368	5,807	4,656
Baltimore Harford	4,006 680	4,344 597	4,103 578	3,884 592	4,258 681	4,013 568	4,173 618	4,609 759	4,862 945	3,850 806
FOURTH CIRCUIT	795	822	812	774	1,053	848	1,145	1,231	1,164	1,069
Allegany Garrett Washington	240 75 480	259 73 490	204 89 519	177 94 503	288 81 684	256 81 511	277 93 775	286 84 861	331 137 696	271 104 694
FIFTH CIRCUIT	3,910	3,801	3,311	3,078	3,123	3,090	3,171	3,660	4,439	3,651
Anne Arundel Carroll Howard	2,841 328 741	2,893 360 548	2,274 435 602	2,215 404 459	2,078 450 595	2,189 213 688	1,915 594 662	2,091 697 872	2,547 753 1,139	2,186 660 805
SIXTH CIRCUIT	1,800	2,015	1,935	1,740	1,714	1,443	2,083	1,833	2,723	1,947
Frederick Montgomery	286 1,514	332 1,683	369 1,566	324 1,416	395 1,319	328 1,115	462 1,621	473 1,360	503 2,220	343 1,604
SEVENTH ÇIRCUIT	3,400	3,095	3,604	2,921	3,650	3,626	3,948	4,148	4,821	4,251
Calvert Charles Prince George's St. Mary's	260 385 2,641 114	205 367 2,411 112	234 480 2,734 156	183 501 2,106 131	179 770 2,533 168	246 545 2,647 188	170 876 2,724 178	217 951 2,804 176	306 684 3,555 276	248 771 3,000 232
EIGHTH CIRCUIT	26,441	24,139	19,512	17,348	22,374	21,121	21,825	23,743	23,980	22,897
Baltimore City*	26,441	24,139	19,512	17,348	22,374	21,121	21,825	23,743	23,980	22,897
STATE	43,171	40,807	35,729	32,512	38,516	36,276	39,007	41,836	46,061	40,624

*One case represents one charge (count) rather than one incident. An audit conducted in 1980 found that by using charge statistics Baltimore City reported 2.19 times the number of filings and 2.01 times the number of terminations as would have been reported under a system comparable to other counties.

NOTE: Included in the termination figures are cases which are actually closed but remain on the open case file because of CJIS considerations.

Ì

.

	COMBINED ORIGINAL AND REOPENED CASES FILED AND TERMINATED					COMBINED ORIGINAL CASES FILED AND TERMINATED AND REOPENED CASES HEARD				
	197677		1977-78		1978-79		1979-80		<u> 1980–81 </u>	
	F	Т	F	Т	F	Т	F	T	F	T
FIRST CIRCUIT	670	695	536	574	503	479	520	558	529	453
Dorchester Somerset Wicomico Worcester	250 56 228 136	248 67 241 339	188 53 161 134	201 54 184 135	150 62 180 111	135 46 187 111	173 56 158 133	195 71 159 133	94 59 210 166	78 56 185 134
SECOND CIRCUIT	600	666	553	579	619	600	594	609	449	411
Caroline Cecil Kent Queen Anne's Talbot	65 234 111 79 110	85 234 125 108 114	79 239 60 71 104	78 256 63 66 116	87 253 53 111 115	84 242 57 105 112	65 236 72 84 137	78 248 78 85 120	51 192 39 87 80	49 207 33 64 58
THIRD CIRCUIT	2,129	2,080	2,180	1,940	2,616	2,321	2,692	2,816	2,849	2,557
Baltimore Harford	1,509 620	1,468 612	1,593 587	1,540 400	1,996 620	1,066 655	2,228 464	2,151 665	2,288 561	2,140 417
FOURTH CIRCUIT	999	943	980	999	1,044	1,048	1,054	1,035	851	770
Allegany Garrett Washington	425 194 380	389 190 364	409 143 428	411 151 437	448 118 478	448 120 480	424 128 502	402 130 503	363 131 357	334 117 319
FIFTH CIRCUIT	2,494	2,345	2,565	2,740	2,160	2,428	2,428	2,464	2,885	2,638
Anne Arundel Carroll Howard	1,782 351 361	1,603 385 357	1,778 364 423	2,011 318 411	1,513 388 259	1,660 378 390	1,550 471 407	1,513 528 423	1,869 489 527	1,752 448 438
SIXTH CIRCUIT	3,068	3,473	2,285	2,509	2,224	2,469	2,711	2,903	2,634	1,724
Frederick Montgomery	154 2,914	134 3,339	176 2,109	214 2,295	225 1,999	237 2,232	184 2,527	195 2,708	224 2,410	195 1,529
SEVENTH CIRCUIT	6,090	6,057	5,890	6,070	4,657	4,281	4,838	5,426	5,431	4,861
Calvert Charles Prince George's St. Mary's	212 356 5,242 280	153 371 5,265 268	206 532 4,884 268	240 511 5,097 222	193 394 3,873 197	201 393 3,451 236	347 441 3,795 255	323 427 4,435 241	366 477 4,369 219	323 427 3,938 173
EIGHTH CIRCUIT	10,689	11,657	9,592	9,207	11,663	9,866	11,807	12,900	9,743	8,487
Baltimore City	10,689	11,657	9,592	9,207	11,663	9,866	11,807	12,900	9,743	8,487
STATE	26,739	27,916	24,581	24,618	25,486	23,492	26,644	28,711	25,371	21,901

A CONTRACTOR OF A CONTRACTOR OF

A CONTRACTOR SAME

TABLE CC-10

FIVE-YEAR COMPARATIVE TABLE

JUVENILE CAUSES

FILINGS AND TERMINATIONS

CASES TRIED BY COUNTY AND CIRCUIT

JULY 1, 1980 - JUNE 30, 1981 FISCAL 1981

		LAW			CRIMINAL	
	TOTALS	JURY	NONJURY	EQUITY	JURY	NONJURY
FIRST CIRCUIT	668	17	22	129	80	420
Dorchester Somerset Wicomico Worcester	94 131 293 150	5 0 6 6	4 1 11 6	32 8 82 7	16 19 43 2	37 103 151 129
SECOND CIRCUIT	803	37	39	168	116	443
Caroline Cecil Kent Queen Anne's Talbot	42 488 66 152 55	4 9 5 16 3	4 11 13 9 2	6 131 8 21 2	8 74 10 12 12	20 263 30 94 36
THIRD CIRCUIT	3,188	179	233	891	123	1,762
Baltimore Harford	2,469 719	144 35	195 38	396 495	65 58	1,669 93
FOURTH CIRCUIT	622	34	57	125	126	280
Allegany Garrett Washington	273 84 265	12 1 21	15 18 24	12 41 72	35 8 83	199 16 65
FIFTH CIRCUIT	2,774	158	248	641	170	1,557
Anne Arundel Carroll Howard	1,458 701 615	121 5 32	165 38 45	415 179 47	119 20 31	638 459 460
SIXTH CIRCUIT	3,394	142	671	2,252	110	. 219
Frederick Montgomery	265 3,129	23 119	18 653	139 2,113	33 77	52 167
SEVENTH CIRCUIT	2,202	195	178	1,222	278	329
Calvert Charles Prince George's St. Mary's	140 133 1,802 127	11 29 148 7	9 24 138 7	93 9 1,026 94	15 52 202 9	12 19 288 10
EIGHTH CIRCUIT	6,137	164	273	648	675	4,37%
Baltimore City	6,137	164	273	648	675	4,377
STATE	19,788	926	1,721	6,076	1,678	9,387

NOTE: Some of the differences in criminal nonjury trials and equity trials for courts of similar size may be due to one or more of the following reporting variations:

a. Some courts report stet cases as nonjury trials.b. Some courts report nolle prosequi cases as nonjury trials.

c. Some courts report pleas as nonjury trials.

d. Some courts include hearings before a master.

Current information is not available to identify variations by court.

	State	Baltimore City	All Counties	Four Largest Counties	Other 19 Counties
LAW					
Jury	926	164	762	532	230
Nonjur y	1,721	273	1,448	1,151	297
EQUITY*	6,076	648	5,428	3,950	1,478
CRIMINAL					
Jury	1,678	675	1,003	463	540
Nonjury*	9,387	4,377	5,010	2,762	2,248

reporting variations:

1 1. 16 42

a.	Some	courts	report
b.	Some	courts	report
c.	Some	courts	report
d.	Some	courts	include

Current information is not available to identify variations by court.

58

. .

TABLE CC-12

CASES TRIED BY MAJOR JURISDICTION

JULY 1, 1980 - JUNE 30, 1981 FISCAL 1981

*Some of the differences in criminal nonjury trials and equity trials for courts of similar size may be due to one or more of the following

stet cases as nonjury trials. nolle prosequi cases as nonjury trials. pleas as nonjury trials. le hearings before a master.

PERCENTAGE OF CIRCUIT COURT CASE FILINGS ORIGINATING FROM THE DISTRICT COURT

JULY 1, 1980 - JUNE 30, 1981 FISCAL 1981

		Terreter	
	Prayers for Jury Trials and Appeals	Circuit Court Filings	% of Circuit Court Filings That Are Jury Trials and Appeals
FIRST CIRCUIT	1,274	6,005	21.2
Dorchester Somerset Wicomico Worcester	120 58 345 751	1,156 550 2,307 1,992	10.4 10.5 14.9 37.7
SECOND CIRCUIT	360	4,436	8.1
Caroline Cecil Kent Queen Anne's Talbot	25 186 39 57 53	750 1,975 414 735 562	3.3 9.4 9.4 7.8 9.4
THIRD CIRCUIT	2,611	19,642	13.3
Baltimore Harford	2,107 504	15,857 3,785	13.3 13.3
FOURTH CIRCUIT	580	4,980	11.6
Allegany Garrett Washington	177 30 373	1,650 706 2,624	10.7 4.2 14.2
FIFTH CIRCUIT	1,709	16,690	10.2
Anne Arundel Carroll Howard	850 408 451	10,730 2,451 3,509	7.9 16.6 12.9
SIXTH CIRCUIT	1,192	13,123	9.1
Frederick Montgomery *	194 998	2,311 10,812	8.4 9.2
SEVENTH CIRCUIT	1,766	26,469	6.7
Calvert Charles Prince George's St. Mary's	18 224 1,441 83	1,640 2,724 20,415 1,690	1.1 8.2 7.1 4.9
EIGHTH CIRCUIT	14,905	53,013	28.1
Baltimore City	14,905	53,013	28.1
STATE*	24,397	144,358	16.9

*Excludes juvenile statistics for Montgomery County.

.

60

. . .

A DECEMBER OF A

FIRST CIRCUIT
Dorchester Somerset Wicomico Worcester
SECOND CIRCUIT
Caroline Cecil Kent Queen Anne's Talbot
THIRD CIRCUIT
Baltimore Harford
FOURTH CIRCUIT
Allegany Garrett Washington

FIFTH CIRCUIT

Anne Arundel Carroll Howard

SIXTH CIRCUIT

Frederick Nontgomery

SEVENTH CIRCUIT

Calvert Charles Prince George's St. Mary's

EIGHTH CIRCUIT

Sec. Same

Baltimore City

STATE

1.

TABLE CC-14

LAW CASES

RATIO OF TRIALS TO DISPOSITIONS

JULY 1, 1980 - JUNE 30, 1981 FISCAL 1981

DISPOSITIONS	TRIALS	PERCENTAGES	JURY	K	NON- JURY	96
616	39	6.3	17	2.7%	22	3.6%
93 28 202 293	9 1 17 12	9.6 3.5 8.4 4.0	5 0 6	5.3% 0.0% 3.0% 2.0%	4 1 11 6	4.3% 3.5% 5.4% 2.0%
365	76	20.8	37	10.1%	39	10.7%
66 131 71 77 20	8 20 18 25 5	12.2 15.2 25.3 32.5 25.0	4 9 5 16 3	6.1% 6.8% 7.0% 20.8% 15.0%	4 11 13 9 2	6.1% 8.4% 18.3% 11.7% 10.0%
3,587	412	11.5	179	5.0%	233	6.5%
3,125 462	339 73	10.8 15.8	144 35	4.6% 7.6%	195 38	6.2% 8.2%
569	91	16.0	34	6.0%	57	10.0%
165 98 306	27 19 45	16.4 19.4 14.7	12 1 21	7.3% 1.0% 6.9%	15 18 24	9.1% 18.4% 7.8%
2,076	406	19.5	158	7.6%	248	11.9%
1,227 253 596	286 43 77	23.3 17.0 12.9	121 5 32	9.9% 2.0% 5.4%	165 38 45	13.4% 15.0% 7.5%
2,331	813	34.9	142	6.1%	671	28.8%
319 2,012	41 772	12.8 38.3	23 119	7.2% 5.9%	18 653	5.6% 32.4%
3,370	373	11.1	195	5.8%	178	5.3%
153 274 2,763 180	20 53 286 14	13.1 19.3 10.4 7.8	11 29 148 7	7.2% 10.6% 5.4% 3.9%	9 24 138 7	5.9% 8.7% 5.0% 3.9%
4,660	437	9.4	164	3.5%	273	5.9%
4,660	437	9.4	164	3.5%	273	5.9%
17,574	2,647	15.1	926	5.3%	1,721	9.8%

61

FIVE-YEAR COMPARATIVE TABLE

LAW CASES TRIED

	1976-77	1977-78	1978–79	1979-80	1980-81	
FIRST CIRCUIT					39	FIRST CIRCUIT
Dorchester Somerset Wicomico Worcester	23 5 24 21	22 4 42 27	23 5 22 27	17 26 31 17	9 1 17 12	Dorchester Somerset Wicomico Worcester
SECOND CIRCUIT					76	SECOND CIRCUIT
Caroline Cecil Kent Queen Anne's	1 42 13 25 15	4 50 17 24 12	9 23 14 9 2	1 30 14 14 14	8 20 18 25 5	Caroline Cecil Kent Queen Anne's Talbot THIRD CIRCUIT
Talbot THIRD CIRCUIT	[15	12	. 2		412	Baltimore Harford
Baltimore	450	280	212	289	339	FOURTH CIRCUIT
Harford FOURTH CIRCUIT	101	110	77	64	73 91	Allegany Garrett Washington
	F	16	21	17	27	FIFTH CIRCUIT
Allegany Garrett Washington	5 16 33	15 4 7	17	16 40	19 45	Anne Arundel Carroll Howard
FIFTH CIRCUIT					406	SIXTH CIRCUIT
Anne Arundel Carroll	207 77	253 36	235 36	302 73	286 43	Frederick Montgomery SEVENTH CIRCUIT
Howard	78	48	118	126	77	Calvert
SIXTH CIRCUIT		1.1.		0.5	813	Charles Prince George St. Mary's
Frederick Montgomery	30 312	44 288	44 269	35 181	41 772	EIGHTH CIRCUIT
SEVENTH CIRCUIT					373	Baltimore Cit
Calvert Charles Prince George's St. Mary's	40 54 453 68	11 43 303 37	18 42 260 26	41 53 262 44	20 53 286 14	STATE
-	00	51	20	44		*Some of the di may be due to
EIGHTH CIRCUIT Baltimore City	446	660	922	712	437 437	a. Some court b. Some court c. Some court d. Some court
STATE	2,539	2,393	2,479	2,416	2,647	Current infor
		62	•			

1

ge's

10

ity

ourts report stet cases as nonjury trials. ourts report nolle prosequi cases as nonjury trials. ourts report pleas as nonjury trials. ourts include hearings before a master.

The state A REAL PROPERTY AND A REAL PROPERTY AND

TABLE CC-16

CRIMINAL CASES

RATIO OF TRIALS TO DISPOSITIONS

JULY 1, 1980 - JUNE 30, 1981 FISCAL 1981

T	DISPOSITIONS	TRIALS	PERCENTAGES	JURY	\$	NON- JURY*	% *
+	1,395	500	35.8	80	5.7%	420	30.1%
	140 124 582 549	53 122 194 131	37.8 98.4 33.3 23.9	16 19 43 2	11.4% 15.3% 7.4% .4%	37 103 151 129	26.4% 83.1% 25.9% 23.5%
	758	559	73.7	116	15.3%	443	58.4%
	68 418 59 119 94	28 337 40 106 48	41.2 80.6 67.8 89.1 51.1	8 74 10 12 12	11.8% 17.7% 16.9% 10.1% 12.8%	20 263 30 94 36	29.4% 62.9% 50.9% 79.0% 38.3%
	4,656	1,885	40.4	123	2.6%	1,762	37.8%
	3,850 806	1,734 151	45.0 18.7	65 58	1.7% 7.2%	1,669 93	43.3% 11.5%
	1,069	406	38.0	126	11.8%	280	26.2%
	271 104 694	234 24 148	86.3 23.1 21.3	35 8 83	12.9% 7.7% 11.9%	199 16 65	73.4% 15.4% 9.4%
	3,651	1,727	47.3	170	4.7%	1,557	42.6%
	2,186 660 805	757 479 491	34.6 72.6 61.0	119 20 31	5.4% 3.0% 3.9%	638 459 460	29.2% 69.6% 57.1%
	1.947	329	16.9	110	5.6%	219	11.3%
	343 1,604	85 244	24.8 15.2	33 77	9.6% 4.8%	52 167	15.2% 10.4%
	4,251	607	14.2	278	6.5%	329	7.7%
	248 771 3,000 232	27 71 490 19	10.9 9.2 16.3 8.2	15 52 202 9	6.1% 6.7% 6.7% 3.9%	12 19 288 10	4.8% 2.5% 9.6% 4.3%
	22,897	5,052	22.0	675	2.9%	4,377	
	22,897	5,052	22.0	675	2.9%	4,377	19.1%
	40,624	11,065	27.2	1,678	4.19	9,387	23.1%

e differences in criminal nonjury trials and equity trials for courts of similar size to one or more of the following reporting variations:

ormation is not available to identify variations by court.

FIVE-YEAR COMPARATIVE TABLE

CRIMINAL CASES TRIED*

		· · · · · · · · · · · · · · · · · · ·			
	1976-77	1977-78	1978-79	1979-80	1980-81
FIRST CIRCUIT					500
Dorchester Somerset Wicomico Worcester	219 53 214 188	201 39 337 246	138 65 231 77	134 95 303 106	53 122 194 131
SECOND CIRCUIT					559
Caroline Cecil Kent Queen Anne's Talbot	62 176 50 60 73	90 274 20 52 64	41 159 14 35 14	46 167 13 39 16	28 337 40 106 48
THIRD CIRCUIT					1,885
Baltimore Harford	1,857 327	1,457 244	2,862 198	4,355 252	1,734 151
FOURTH CIRCUIT					406
Allegany Garrett Washington	206 44 124	162 58 156	227 41 146	231 12 154	234 24 148
FIFTH CIRCUIT					1,727
Anne Arundel Carroll Howard	744 243 51	606 329 126	616 175 495	676 424 501	757 479 491
SIXTH CIRCUIT					329
Frederick Montgomery	37 330	52 354	40 305	32 242	85 244
SEVENTH CIRCUIT					607
Calvert Charles Prince George's St. Mary's	68 38 357 43	42 58 364 40	30 39 367 17	28 41 388 16	27 71 490 19
EIGHTH CIRCUIT					5,052
Baltimore City	4,417	3,418	5,550	5,734	5,052
STATE.	9,981	8,789	11,882	14,005	11,065

*Some of the differences in criminal nonjury trials and equity trials for courts of similar size may be due to one or more of the following reporting variations:

a. Some courts report stet cases as nonjury trials.
b. Some courts report nolle prosequi cases as nonjury trials.
c. Some courts report pleas as nonjury trials.
d. Some courts include hearings before a master.

Current information is not available to identify variations by court.

64

CALLER STREET, STRE

FIRST CIRCUIT

Dorchester Somerset Wicomico Worcester

SECOND CIRCUIT

Caroline Cecil Kent Queen Anne's Talbot

THIRD CIRCUIT

Baltimore Harford

FOURTH CIRCUIT

Allegany Garrett Washington

FIFTH CIRCUIT

Anne Arundel Carroll Howard

SIXTH CIRCUIT

Frederick Montgomery

SEVENTH CIRCUIT

Calvert Charles Prince George's St. Mary's

EIGHTH CIRCUIT

Baltimore City

STATE

X X X X X X

1.16

*Some courts include hearings before a master but current data is not available as to which courts. **Some courts have included hoth nonjury trials and hearings. (See "Hearings" under definitions.) ***Includes hearings before a master.

TABLE CC-18

FIVE-YEAR COMPARATIVE TABLE

EQUITY CASES TRIED*

1976-77	1977-78	1978-79	1979–80	1980-81**
			-	129
497 50 53 127	369 91 419 191	240 62 619 133	298 75 661 74	32 8 82 7
				168
47 154 6 38 21	43 64 2 30 27	36 357 3 97 12	49 633 23 176 6	6 131 8 21 2
				891
3,223 100	3,018 65	2,858 90	2,871 *** 359	396 495
				125
92 38 11	51 55 23	38 64 7	276 154 170	12 41 72
				641
143 383 364	613 327 358	862 357 490	1,294*** 507*** 701***	415 179 47
				2,252
42 1,914	39 1,869	189 2,005	257 1,936***	139 2,113
				1,222
24 36 3,459 152	34 117 3,906 99	59 175 3,804 140	79 230 3,833*** 233	93 9 1,026 94
				648
3,434	2,920	2,431	1,767***	648
14,408	14,730	15,128	16,662	6,076

65

the second the second second

LAW, EQUITY, CRIMINAL, AND JUVENILE HEARINGS

JULY 1, 1980 - JUNE 30, 1981 FISCAL 1981

	r				·····
	TOTALS	LAW HEARINGS	EQUITY HEARINGS*	CRIMINAL HEARINGS	JUVENILE HEARINGS
FIRST CIRCUIT	2,508	129	789	1,107	483
Dorchester Somerset Wicomico Worcester	544 155 1,219 590	18 2 70 39	346 37 356 50	90 45 572 400	90 71 221 101
SECOND CIRCUIT	2,463	78	911	859	615
Caroline Cecil Kent Queen Anne's Talbot	423 1,374 156 347 163	8 29 11 26 4	247 449 44 146 25	97 526 46 106 84	71 370 55 69 50
THIRD CIRCUIT	10,384	1,222	1,535	3,301	4,326
Baltimore Harford	7,925 2,459	963 259	1,145 390	2,125 1,176	3,692 634
FOURTH CIRCUIT	2,444	92	384	1,110	858
Allegany Garrett Washington	589 457 1,398	20 20 52	52 132 200	183 135 792	334 170 354
FIFTH CIRCUIT	12,712	543	2,185	5,034	4,950
Anne Arundel Carroll Howard	8,529 1,333 2,850	334 52 157	1,123 272 790	3,519 419 1,096	3,553 590 807
SIXTH CIRCUIT	11,515	1,376	1,933	4,067	4,139
Frederick Montgomery	800 10,715	72 1,304	64 1,869	433 3,634	231 3,908
SEVENTH CIRCUIT	29,335	1,383	8,344	8,414	11,194
Calvert Charles Prince George's St. Mary's	1,819 2,620 23,442 1,454	36 56 1,256 35	415 697 6,629 603	619 1,223 6,070 502	749 644 9,487 314
EIGHTH CIRCUIT	17,666**	579	667	**	16,420
Baltimore City	17,666**	579	667	**	16,420
STATE	89,027**	5,402	16,748	23,892**	42,985

	·····		COMBINED	ORIGINAL	AND REOPE	NED CASES				ORIGINAL (ASES ONLY*	
	LA	W	EQU	ITY	CRIM	INAL	JUVE	NILE	LAW	EQUITY	CRIMINAL	JUVENILE
	1978-79	1979-80	1978-79	1979-80	1978-79	1979-80	1978-79	1979-80	198081	198081	1980-81	1980-81
FIRST CIRCUIT Dorchester Somerset Wicomico Worcester	231 63 293 182	216 191 313 202	104 108 130 175	95 201 103 180	106 81 109 135	98 91 88 131	22 52 41 69	52 59 59 80	313 265 298 194	116 130 116 189	132 78 86 150	36 33 30 66
SECOND CIRCUIT Caroline Cecil Kent Queen Anne's Talbot	211 212 253 152 171	282 218 213 206 289	167 152 138 112 154	150 126 177 121 192	107 154 144 151 98	111 151 121 133 134	46 47 45 38 43	50 42 69 46 36	- 279 469 267 247 140	135 189 301 184 118	125 178 130 155 116	47 60 110 42 36
'THIRD CIRCUIT Baltimore Harford	491 341	481 307	232 207	432 210	126 220	156 204	102 82	80 93	507 402	265 376	118 178	153 59
FOURTH CIRCUIT Allegany Garrett Washington	288 178 240	425 276 247	233 261 217	187 202 197	108 155 162	144 184 157	25 46 25	21 67 28	675 427 384	306 251 233	113 174 156	36 38 34
FIFTH CIRCUIT Anne Arundel Carroll Howard	213 167 234	278 260 460	193 172 237	207 211 328	158 155 224	143 175 169	108 57 155	115 64 91	413 481 503	297 433 315	149 213 121	107 54 65
SIXTH CIRCUIT Frederick Montgomery	205 395	244 359	1 ¹ 49 551	180 250	111 164	119 155	74 94	67 306	332 408	206 275	150 161	71 157
SEVENTH CIRCUIT Calvert Charles Prince George's St. Mary's	229 198 364 297	175 208 365 236	179 204 204 304	136 195 191 230	146 116 187 110	174 123 171 108	84 81 72 67	104 75 64 67	310 313 406 256	190 205 258 218	111 126 193 122	102 64 66 71
EIGHTH CIRCUIT BaltImore City CC CP	490 426 478	395 404 926	CC1 262 CC2 164	464 345	167	156	57	78	SC 498 CC 340 CP 664	CC1 231 CC2 196	N/A	64
STATE	371	375	236	285	159	155	71	97	435	248	N/A	82

*Does not include reopened cases or cases with incorrect termination dates.

N454.4

*Some courts have included both nonjury trials and hearings. (See "Hearings" under definitions.)

**Baltimore City does not report the number of criminal hearings; therefore, the State total does not include Baltimore City criminal hearings.

TABLE CC-20

AVERAGE DAYS FROM FILING TO DISPOSITION

NOTE: A small number of lengthy cases can greatly increase an average, particularly in a small jurisdiction. See Tables CC-21, 22, 23, and 24 for a more detailed breakdown of filing to disposition ages.

and a characterit

LAW -- AVERAGE DAYS FROM FILING TO DISPOSITION BY AGE OF CASES AND CUMULATIVE PERCENTAGES OF DISPOSITIONS WITHIN SPECIFIC TIME PERIODS

FISCAL 1981

	NUMBER	AVERAC	E IN DAYS DISPOSITION		PERCENI DISPO	AGE OF TO SED_OF LI	DTAL CASES	S '
	OF CASES	All Cases	Excluding Cases Over 1081	61 Days	181 Days	361 Days	721 Days	1081 Days
FIRST CIRCUIT								
Dorchester Somerset Wicomico Worcester	93 28 185 288	313 265 298 194	290 265 275 179	37.6 25.0 21.6 56.9	47.3 57.1 44.3 67.0	63.4 67.9 67.6 78.5	84.9 89.3 90.8 92.4	97.8 100.0 97.8 98.6
SECOND CIRCUIT							-	
Caroline Cecil Kent Queen Anne's Talbot	66 130 70 74 20	279 469 267 247 140	249 401 267 247 140	27.3 6.9 10.0 18.9 40.0	54.5 25.4 41.4 50.0 65.0	71.2 51.5 72.9 75.7 90.0	87.9 79.2 98.6 97.3 100.0	97.0 92.3 100.0 100.0 100.0
THIRD CIRCUIT					-211	<i></i>	10010	100.0
Baltimore Harford	3,106 460	507 402	418 333	9.6 13.7	24.6 34.1	44.3 58.9	74.5 85.0	91.3 93.7
FOURTH CIRCUIT					2	5005	0,0	1.00
Allegany Garrett Washington	165 97 301	675 427 384	473 361 369	2.4 12.4 8.6	12.1 34.0 26.2	27.9 50.5 50.2	66.1 83.5 92.0	83.6 93.8 98.7
FIFTH CIRCUIT						5012	JC.0	90•(
Anne Arundel Carroll Howard	1,220 250 586	413 481 503	336 241 378	9.5 14.8 14.8	31.0 33.6 30.2	58.5 54.8 48.1	83.0 76.8 74.1	92.6 87.2 88.1
SIXTH CIRCUIT							1.0	00.1
Frederick Montgomery	317 2,008	332 408	321 358	11.4 8.6	29.3 29.2	65.6 51.4	90.5 86.0	98.7 95.0
SEVENTH CIRCUIT								
Calvert Charles Prince George's St. Mary's	149 273 2,740 179	310 313 406 256	291 297 369 248	19.5 13.2 8.5 19.0	36.9 37.7 28.6 41.3	69.1 68.1 49.7 78.2	90.6 92.7 84.1	98.0 98.5 96.2
SIGHTH CIRCUIT			-		C•••	10.2	96.1	99.4
Baltimore City S(CC Cl	1,310	498 340 664	419 288 430	8.5 24.5 10.6	26.2 49.1 20.9	44.7 65.9 35.8	71.7 83.4 58.5	91.7 95.2 75.8
STATE	17,430	435	366	12.0	30.8	51.8	80.1	93.3

NOTE: Does not include reopened cases or cases with incorrect termination dates. In some counties the number of terminated cases may differ slightly and will be lower than figures appearing on other

			GE IN DAYS O DISPOSITION	P	ERCENTAG DISPOSE	E OF TOT D OF LES		
	NUMBER OF CASES	All Cases	Excluding Cases Over 721	61 Days	181 Days	361 Days	721 Days	1081 Days
FIRST CIRCUIT								
Dorchester Somerset Wicomico Worcester	438 282 815 446	116 130 116 189	99 85 104 144	55.3 64.2 49.6 38.6	81.5 81.2 83.7 70.4	90.2 89.0 91.0 82.5	97.9 95.7 98.7 94.4	99.8 97.2 99.9 99.3
SECOND CIRCUIT								
Caroline Cecil Kent Queen Anne's Talbot	302 744 212 258 110	135 189 301 184 118	102 122 208 132 106	51.7 44.5 25.5 41.5 52.7	79.5 71.6 50.9 74.0 80.9	89.4 82.0 66.5 81.8 91.8	96.0 91.8 88.2 93.0 98.2	100.0 99.2 96.7 99.6 100.0
THIRD CIRCUIT								
Baltimore Harford	4,947 1,578	265 376	175 175	26.6 26.7	60.0 54.2	73.9 65.3	88.5 79.9	98.3 91.0
FOURTH CIRCUIT								
Allegany Garrett Washington	511 311 1,032	306 251 233	145 213 176	30.9 32.8 29.3	67.1 59.2 62.8	81.6 69.1 78.0	92.0 94.2 92.6	94.1 99.7 98.6
FIFTH CIRCUIT								
Anne Arundel Carroll Howard	3,725 990 967	297 433 315	163 165 211	26.8 23.6 14.9	58.7 51.7 52.6	74.6 65.4 71.4	86.1 75.2 87.8	93.4 85.5 95.6
SIXTH CIRCUIT	}							
Frederick Montgomery	1,255 3,712	206 275	147 208	35.9 14.1	70.3 52.7	80.5 75.6	93.1 92.1	98.0 97.4
SEVENTH CIRCUIT								
Calvert Charles Prince George's St. Mary's	564 892 6,829 687	190 205 258 218	147 147 188 179	37.8 34.8 24.2 26.1	66.8 69.6 58.2 61.0	82.6 81.7 76.6 82.2	94.3 92.8 91.2 95.3	99.1 98.9 98.1 98.7
EIGHTH CIRCUIT								
Baltimore City CC1 CC2	3,601 6,683	231 196	176 140	19.5 31.1	60.0 66.5	81.4 88.4	92.9 94.3	98.5 97 .8
STATE	41,891	248	166	27.4	61.6	78.7	90.9	97.1

pages in this report.

68

TABLE CC-22

FQUITY -- AVERAGE DAYS FROM FILING TO DISPOSITION BY AGE OF CASES AND CUMULATIVE PERCENTAGES OF DISPOSITIONS WITHIN SPECIFIC TIME PERIODS

FISCAL 1981

NOTE: Does not include reopened cases or cases with incorrect termination dates. In some counties the number of terminated cases may differ slightly and will be lower than figures appearing on other

a de la companya de la comp

69

CRIMINAL -- AVERAGE DAYS FROM FILING TO DISPOSITION BY AGE OF CASES AND CUMULATIVE PERCENTAGES OF DISPOSITIONS WITHIN SPECIFIC TIME PERIODS

FISCAL 1981

			GE IN DAYS O DISPOSITION	P	ERCENTAG DISPOSE	E OF TOT D OF LES	AL CASES S THAN:	
	NUMBER OF CASES	All Cases	Excluding Cases Over 360	61 Days	91 Days	121 Days	181 Days	361 Days
FIRST CIRCUIT								
Dorchester Somerset Wicomico Worcester	105 103 442 374	132 78 86 150	129 75 77 147	5.7 26.2 45.2 13.4	28.6 82.5 72.2 30.5	41.9 91.3 85.3 40.6	85.7 96.1 92.8 64.4	99.0 99.0 99.1 98.9
SECOND CIRCUIT								
Caroline Cecil Kent Queen Anne's Talbot	48 351 46 89 81	125 178 130 155 116	112 168 130 127 116	18.8 5.7 8.7 7.9 18.5	47.9 12.3 26.1 23.6 45.7	62.5 22.5 43.5 47.2 65.4	79.2 56.4 78.3 79.8 87.7	95.8 97.4 100.0 93.3 100.0
THIRD CIRCUIT								
Baltimore Harford	3,279 626	118 178	101 135	26.1 14.2	50.4 31.6	71.3 42.7	85.9 68.7	96.7 91.2
FOURTH CIRCUIT								
Allegany Garrett Washington	234 82 603	113 174 156	98 174 118	37.6 3.7 21.1	49.6 7.3 45.4	65.4 17.1 57.4	84.2 56.1 74.0	96.2 100.0 93.0
FIFTH CIRCUIT								
Anne Arundel Carroll Howard	1,803 501 628	149 213 121	124 138 108	10.6 7.0 22.8	28.7 16.8 47.1	53.3 42.7 64.3	79.7 72.5 81.2	95.1 90.0 97.3
SIXTH CIRCUIT								
Frederick Montgomery	288 1,328	150 161	110 123	26.7 19.9	36.8 33.7	54.5 49.5	83.3 75.2	94.4 93.0
SEVENTH CIRCUIT								
Calvert Charles Prince George's St. Mary's	151 663 2,289 167	111 126 193 122	109 107 129 115	21.9 20.5 17.4 22.2	45.0 39.4 30.9 40.7	70.2 57.8 46.3 56.3	87.4 89.9 70.0 85.6	99.3 96.5 89.8 98.2
EIGHTH CIRCUIT								
Baltimore City	N/A	N/A	N/A	N/A	N/A	N/A	N/A	N/A
STATE	N/A	N/A	N/A	N/A	N/A	N/A	N/A	N/A

6.)

		AVERAGE IN DAYS FILING TO DISPOSITION		PERCENTAGE OF TOTAL CASES DISPOSED OF LESS THAN:					
	NUMBER OF CASES	All Cases	Excluding Cases Over 271	31 Days	61 Days	121 Days	181 Days	271 Days	361 Days
FIRST CIRCUIT									
Dorchester Somerset Wicomico Worcester	78 54 161 129	36 33 30 66	36 19 30 53	37.2 83.3 62.1 22.5	93.6 92.6 96.3 76.0	100.0 94.4 98.8 92.2	100.0 94.4 98.8 96.1	100.0 96.3 100.0 96.9	100.0 98.1 100.0 96.9
SECOND CIRCUIT				}					
Caroline Cecil Kent Queen Anne's Talbot	41 206 30 60 58	47 60 110 42 36	47 43 91 38 36	41.5 43.7 26.7 41.7 43.1	82.9 77.7 53.3 81.7 89.7	92.7 90.3 60.0 98.3 100.0	97.6 96.1 63.3 98.3 100.0	100.0 96.1 93.3 98.3 100.0	100.0 97.1 100.0 100.0 100.0
THIRD CIRCUIT		2							
Baltimore Harford	2,066 407	153 59	60 57	18.4 23.6	54.6 71.7	77.4 93.1	82.6 96.6	86.3 99.5	88.6 99.5
FOURTH CIRCUIT									
Allegany Garrett Washington	334 104 283	36 38 34	20 36 34	77.8 71.2 65.7	88.9 87.5 88.3	94.3 91.3 96.5	96.1 96.2 97.9	97.0 99.0 100.0	97.6 100.0 100.0
FIFTH CIRCUIT				ĺ					
Anne Arundel Carroll Howard	1,463 362 387	107 54 65	84 52 64	12.5 29.6 13.2	34.5 72.1 52.5	73.8 93.6 93.3	89.3 97.8 97.7	94.5 99.2 99.7	96.9 100.0 100.0
SIXTH CIRCUIT									
Frederick Montgomery	139 1,149	71 157	65 84	28.8 12.9	51.8 34.5	86.3 64.2	94.2 75.4	97.8 86.2	99.3 93.6
SEVENTH CIRCUIT									
Calvert Charles Prince George's St. Mary's	296 372 2,909 170	102 64 66 71	69 64 64 71	18.9 17.2 22.2 10.6	49.7 55.1 56.2 41.8	77.7 93.5 89.0 90.6	83.4 97.3 96.5 97.6	90.9 100.0 99.4 100.0	94.6 100.0 99.8 100.0
EIGHTH CIRCUIT									
Baltimore City	7,743	64	53	29.0	66.0	91.3	95.6	97.2	98.4
STATE	19,001	82	60	25.9	59.7	86.6	92.6	95.7	97.3

pages in this report.

1.00

NOTE: Does not include reopened cases or cases with incorrect termination dates. In some counties the number of terminated cases may differ slightly and will be lower than figures appearing on other pages in this report.

70

TABLE CC-24

JUVENILE -- AVERAGE DAYS FROM FILING TO DISPOSITION BY AGE OF CASES AND CUMULATIVE PERCENTAGES OF DISPOSITIONS WITHIN SPECIFIC TIME PERIODS

FISCAL 1981

NOTE: Does not include reopened cases or cases with incorrect termination dates. In some counties the number of terminated cases may differ slightly and will be lower than figures appearing on other

71

and be being in the second states of the second of the second

POPULATION AND CASELOAD PER CIRCUIT COURT JUDGE

AS OF JUNE 30, 1981

FISCAL 1981

	NUMBER OF	POPULATION PER JUDGE**	CASES FILE	ED PER JUDGE CRIMINAL	CASES TERMIN	ATED PER JUDGE CRIMINAL
	0000000		01010	UNLINID	01111	
FIRST CIRCUIT	{					
Dorchester Somerset Wicomico Worcester	1 1 2 2	30,800 19,200 32,900 15,850	931 374 798 521	225 176 356 475	855 369 757 447	140 124 291 275
SECOND CIRCUIT						
Caroline Cecil Kent Queen Anne's Talbot	1 2 1 1 1	23,600 30,650 16,800 26,500 25,800	648 714 322 546 429	102 274 92 189 133	593 697 326 479 189	68 209 59 119 94
THIRD CIRCUIT			(
Baltimore Harford	10 3	66,000 49,900	1,100 947	486 315	1,033 835	385 269
FOURTH CIRCUIT						
Allegany Garrett Washington	2 1 2	40,050 27,100 57,150	660 569 964	166 137 348	511 552 858	136 104 347
FIFTH CIRCUIT						
Anne Arundel Carroll Howard	9 2 3	42,233 49,950 41,966	909 849 790	283 377 380	779 852 683	243 330 268
SIXTH CIRCUIT						. •
Frederick Montgomery***	2 11	59,150 53,309	904 781	252 202	894 524	172 146
SEVENTH CIRCUIT						
Calvert Charles Prince George's St. Mary's	1 2 13 1	36,500 38,050 51,169 61,500	1,334 1,020 1,297 1,414	306 342 273 276	1,294 874 1,068 1,144	248 386 231 232
EIGHTH CIRCUIT						
Baltimore City	23	33,591	1,262	1,043	1,023	996
STATE	97	43,868	1,013	475	852	419

CASES FILED AND TERMINATED PER JUDGE

	FI	LED	TERMI	INATED
Į.	<u>Civil</u> *	Criminal	<u>Civil</u> *	<u>Criminal</u>
1976-77	1,091	508	1,031	480
1977-78	1,080	397	945	361
1978-79	1,162	428	1,011	403
1979-80	1,540	402	1,546	431
1980-81	1,013	475	852	419

*Juvenile causes in Montgomery County are not included since they are heard at the District Court level. Juvenile causes in all other counties are included in the civil category.

*Number of Judges as of June 30, 1981.
**Population Estimate for July 1, 1981 issued by the Maryland Center for Health Statistics.
***Juvenile causes not included since they are heard at the District Court level. Juvenile causes in all
other counties are included in the civil category.

72

TABLE CC-26

FIVE-YEAR COMPARATIVE TABLE

and the second second

CASES FILED IN THE CIRCUIT COURT PER THOUSAND POPULATION

JULY 1, 1980 - JUNE 30, 1981 FISCAL 1981

	POPULATION*	CIVIL	CRIMINAL	TOTAL
FIRST CIRCUIT				
Dorchester Somerset Wicomico Worcester	30,800 19,200 65,800 31,700	30 19 24 33	7 9 11 30	37 28 35 63
SECOND CIRCUIT	r (
Caroline Cecil Kent Queen Anne's Talbot	23,600 61,300 16,800 26,500 25,800	27 23 19 21 17	4 9 5 7 5	31 32 24 28 22
THIRD CIRCUIT				
Baltimore Harford	660,000 149,700	17 19	7 6	24 25
FOURTH CIRCUIT				
Allegany Garrett Washington	80,100 27,100 114,300	16 21 17	4 5 6	20 26 23
FIFTH CIRCUIT				
Anne Arundel Carroll Howard	380,100 99,900 125,900	22 17 19	7 8 9	29 25 28
SIXTH CIRCUIT		}		
Frederick Montgomery* *	118,300 586,400	15 15	4 4	19 19
SEVENTH CIRCUIT				
Calvert Charles Prince George's St. Mary's	36,500 76,100 665,200 61,500	37 27 25 23	8 9 5 4	45 36 30 27
EIGHTH CIRCUIT				
Baltimore City	772,600	38	31	69
STATE	4,255,200	23	11	34

*Population estimate for July 1, 1981, issued by the Maryland Center for Health Statistics.

A CONTRACTOR OF A CONTRACTOR OF

**Juvenile causes heard at the District Court level are not included.

Dorchester Somerset

Wicomico Worcester

FIRST CIRCUIT

SECOND CIRCUIT

Caroline , Cecil Kent Queen Anne's Talbot

THIRD CIRCUIT

Baltimore Harford

FOURTH CIRCUIT

Allegany Garrett Washington

FIFTH CIRCUIT

Anne Arundel Carroll Howard

SIXTH CIRCUIT

Frederick Montgomery

SEVENTH CIRCUIT

Calvert Charles Prince George's St. Mary's

EIGHTH CIRCUIT

Baltimore City

STATE

and the second second

74

TABLE CC-28

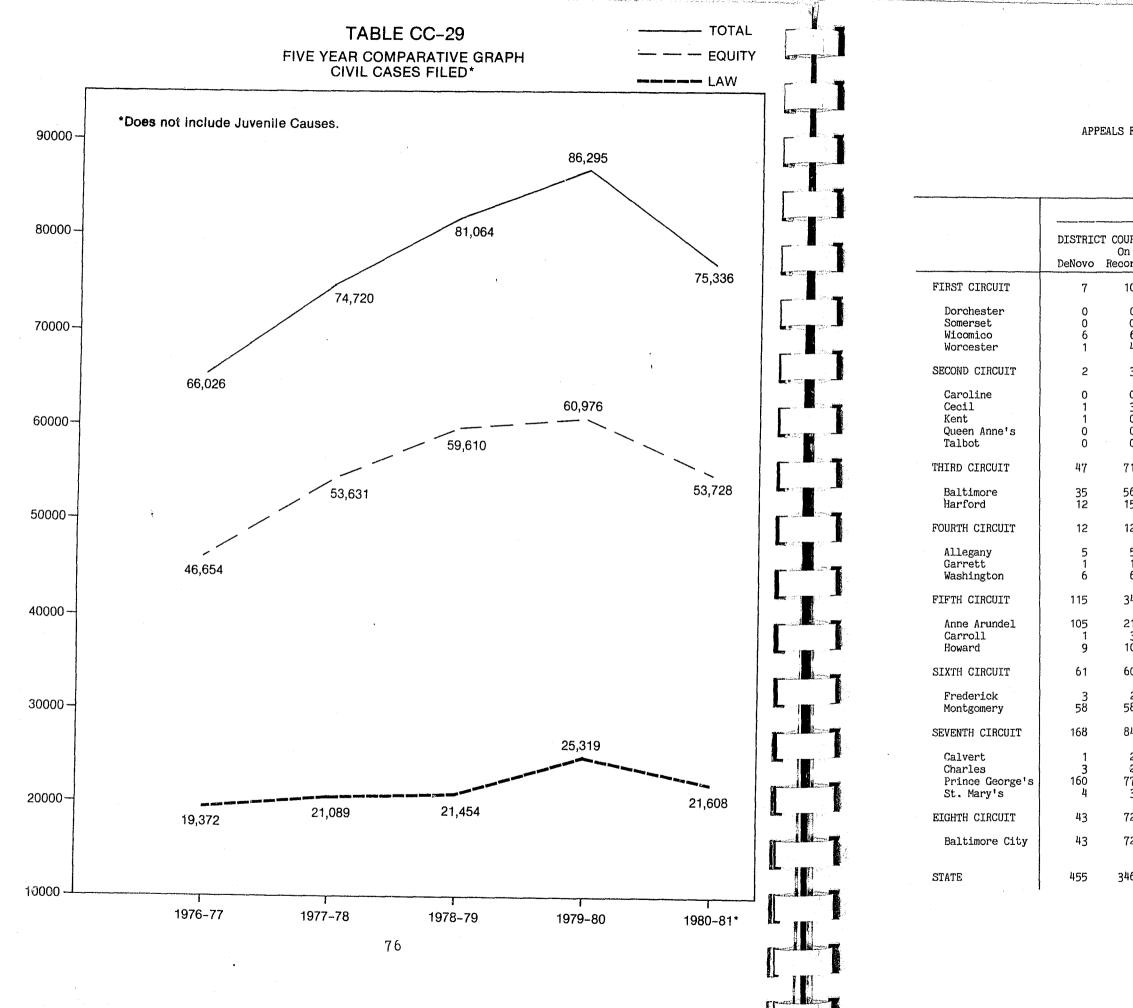
RATIO OF JURY TRIALS TO POPULATION

JULY 1, 1980 - JUNE 30, 1981 FISCAL 1981

	Number of Jury Trials	Population	Per 1,000 Population
	21	30,800	.68
	19	19,200	.98
	49	65,800	.74
	8	31,700	.25
	12	23,600	.50
	83	61,300	1.35
	15	16,800	.89
	28	26,500	1.05
	15	25,800	.58
	209	660,000	.31
	93	149,700	.62
	47	80,100	•58
	9	27,100	•33
	104	114,300	•90
	240	380,100	.63
	25	99,900	.25
	63	125,900	.50
	56	118,300	.47
	196	586,400	.33
5	26	36,500	.71
	81	76,100	1.06
	350	665,200	.52
	16	61,500	.26
	839	772,600	1.08
	2,604	4,255,200	.61

75

and detailed the water of all a start of the



199 1

A CARLES AND A CARLES

TABLE CC-30

APPEALS FROM DISTRICT COURT AND ADMINISTRATIVE AGENCIES

JULY 1, 1980 - JUNE 30, 1981

FISCAL 1981

-						
LAW			CRIM	IINAL		<u>TOTAL</u>
OURT On Cord	ADMINISTRATIVE AGENCIES	TOTAL	MOTOR VEHICLE	OTHER	TOTAL	
10	91	108	147	146	293	401
0 0 6 4	34 4 33 20	34 4 45 25	4 4 47 92	19 5 41 81	23 9 88 173	57 13 133 198
3	48	53	48	67	115	168
0 3 0 0	8 13 14 5 8	8 17 15 5 8	3 32 3 7 3	4 31 12 9 11	7 63 15 16 14	15 80 30 21 22
71	347	465	485	323	808	1,273
56 15	279 68	370 95	407 78	297 26	704 104	1,074 199
12	61	85	68	74	142	227
5 1 6	1 4 56	11 6 68	32 8 28	33 3 38	65 11 66	76 17 134
34	199	348	271	193	464	812
21 3 10	124 26 49	250 30 68	91 67 113	130 32 31	221 99 144	471 129 212
60	190	311	177	110	287	598
2 58	25 165	30 281	26 151	15 95	41 246	71 527
84	259	511	116	216	332	843
2 2 77 3	21 29 187 22	24 34 424 29	3 23 81 9	2 21 171 22	5 44 252 31	29 78 676 60
72	1,004	1,119	-1,7	60-	1,760	2,879
72	1,004	1,119	-1,7	' 60–	1,760	2,879
346	2,199	3,000	-4,2	201-	4,201	7,201

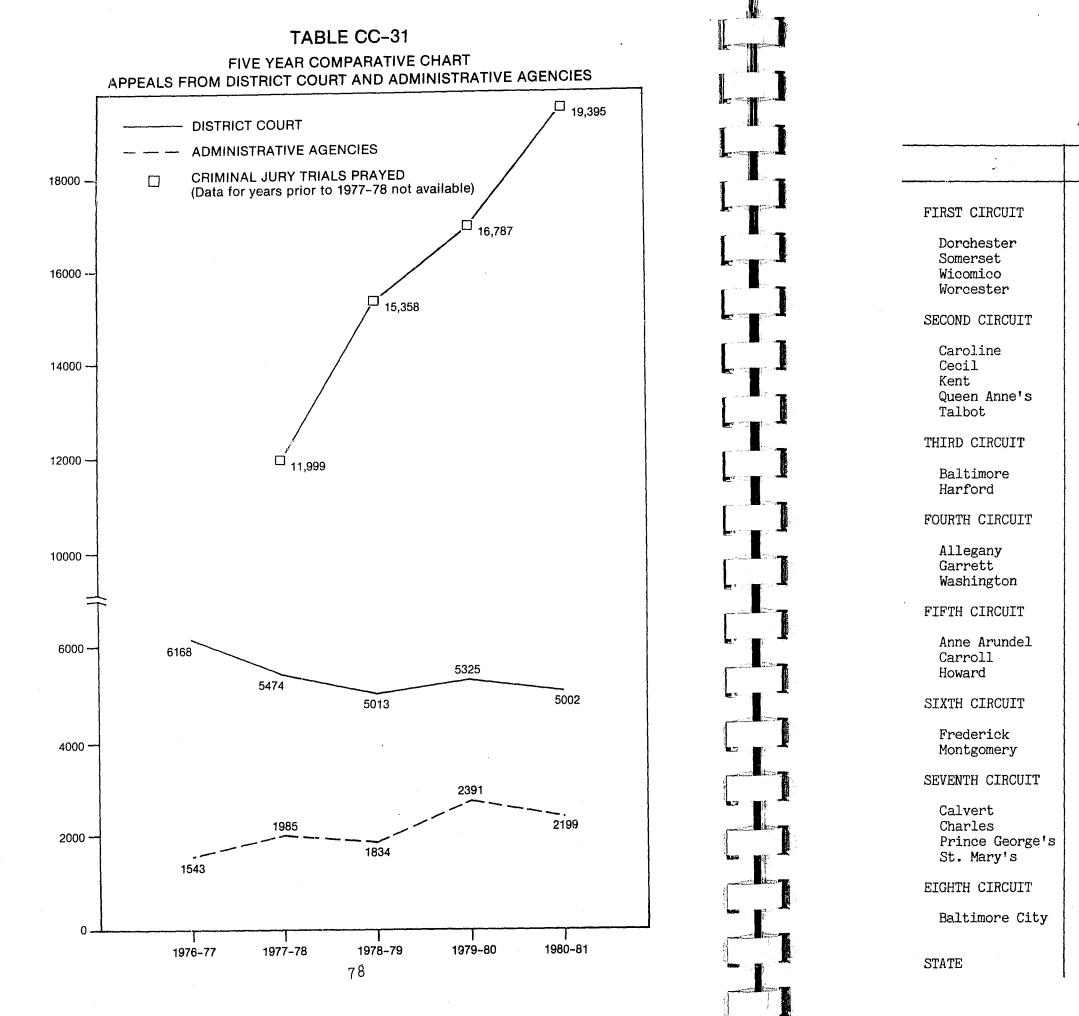


TABLE CC-32

FIVE-YEAR COMPARATIVE TABLE

APPEALS FROM ADMINISTRATIVE AGENCIES

1976-77	1977 - 78	1978-79	1979–80	1980 - 81
				91
48 4 11 13	83 5 17 9	84 0 24 14	81 3 28 18	34 4 33 20
				48
3 9 6 9 8	3 20 6 8 12	3 24 6 9 6	4 29 8 12 2	8 13 14 5 8
				347
205 47	291 45	208 48	259 53	279 68
				61
38 8 37	45 5 57	28 6 60	36 1 69	1 4 56
				199
103 21 40	178 51 58	156 32 44	178 31 44	124 26 49
				190
14 125	18 137	20 140	30 188	25 165
				259
13 10 167 11	22 9 135 5	21 13 149 10	20 18 156 12	21 29 187 22
				1,004
593	766	729	1,111	1,004
1,543	1,985	1,834	2,391	2,199

FIVE-YEAR COMPARATIVE TABLE

APPEALS FROM THE DISTRICT COURT

	1976-77	1977-78	1978-79	1979–80	1980-81
FIRST CIRCUIT					310
Dorchester Somerset Wicomico Worcester	23 22 63 71	40 7 84 50	29 14 62 52	30 8 83 80	23 9 100 178
SECOND CIRCUIT					120
Caroline Cecil Kent Queen Anne's Talbot	19 51 19 20 26	16 81 12 16 13	12 58 9 12 41	14 68 6 14 39	7 67 16 16 14
THIRD CIRCUIT					926
Baltimore Harford	780 153	666 121	805 166	840 133	795 131
FOURTH CIRCUIT					166
Allegany Garrett Washington	91 14 97	90 5 84	91 17 95	132 16 91	75 13 78
FIFTH CIRCUIT					613
Anne Arundel Carroll Howard	453 124 215	380 157 192	289 103 152	304 125 156	347 103 163
SIXTH CIRCUIT					408
Frederick Montgomery	69 328	60 344	109 235	66 277	46 362
SEVENTH CIRCUIT					584
Calvert Charles Prince George's St. Mary's	27 46 291 28	17 70 374 32	21 77 334 34	24 69 405 29	8 49 489 38
EIGHTH CIRCUIT					1,875
Baltimore City	3,138	2,563	2,196	2,316	1,875
STATE	6,168	5,474	5,013	5,325	5,002

	1976-77	1977-78	1978–79	1979-80	1980-81
FIRST CIRCUIT					0
Dorchester Somerset Wicomico Worcester	11 1 13 8	8 1 10 9	2 0 11 0	1 0 3 0	0 0 0. 0
SECOND CIRCUIT					2
Caroline Cecil Kent Queen Anne's Talbot	6 14 0 6 0	4 13 0 14 17	0 8 0 6 1	2 8 0 1 2	0 0 2 0
THIRD CIRCUIT					0
Baltimore Harford	118 18	84 8	42 8	42 3	0 0
FOURTH CIRCUIT					2
Allegany Garrett Washington	0 5 2	033	1 0 6	0 1 10	0 0 2.
FIFTH CIRCUIT					10
Anne Arundel Carroll Howard	14 2 0	25 1 0	9 2 3	4 0 4	10 0 0
SIXTH CIRCUIT					0
Frederick Montgomery	4 10	2 15	10 4	7	000
SEVENTH CIRCUIT					55
Calvert Charles Prince George's St. Mary's	0 11 80 0	0 10 74 0	15 5 52 0	6 5 62 0	0 5 49 1
EIGHTH CIRCUIT					222
Baltimore City	118	292	224	226	222
STATE	441	593	409	388	291

And a stand of the stand of the

TABLE CC-34

FIVE-YEAR COMPARATIVE TABLE

POST CONVICTION CASES FILED

81

and the second states and the second s

· 39 19:

x

APPLICATIONS FOR REVIEW OF CRIMINAL SENTENCES


JULY 1, 1980 - JUNE 30, 1981 FISCAL 1981

				Terminated	
			Consid	lered and Disp	oosed Of
	Filed During Year	Withdrawn by Applicant	Original Sentence Unchanged	Original Sentence Increased	Original Sentence Decreased
FIRST CIRCUIT Dorchester Somerset Wicomico Worcester	4 0 5 1	0 0 0 0	4 0 3 0	0 0 0 0	0 0 0 0
SECOND CIRCUIT Caroline Cecil Kent Queen Anne's Talbot	0 14 1 0 0	0 0 0 0	0 14 2 0 0	0 0 0 0	0 0 0 0
THIRD CIRCUIT Baltimore Harford	10 8	0 0	9 4	0 0	2 0
FOURTH CIRCUIT Allegany Garrett Washington	4 4 21	2 0 0	3 2 15	0 0 0	0 0 1
FIFTH CIRCUIT Anne Arundel Carroll Howard	17 4 0	3 0 0	4 2 0	0 0 0	3 6 0
SIXTH CIRCUIT Frederick Montgomery	9 15	0 2	3 12	0 0	2 2
SEVENTH CIRCUIT Calvert Charles Prince George's St. Mary's	2 11 2 2	0 1 0 0	2 9 2 3	0 0 0 0	0 0 1 1
EIGHTH CIRCUIT Baltimore City	49	1	47	0	0
STATE	183	9	140	0	18

The second second

THE DISTRICT COURT

,



CONTINUED 10F2

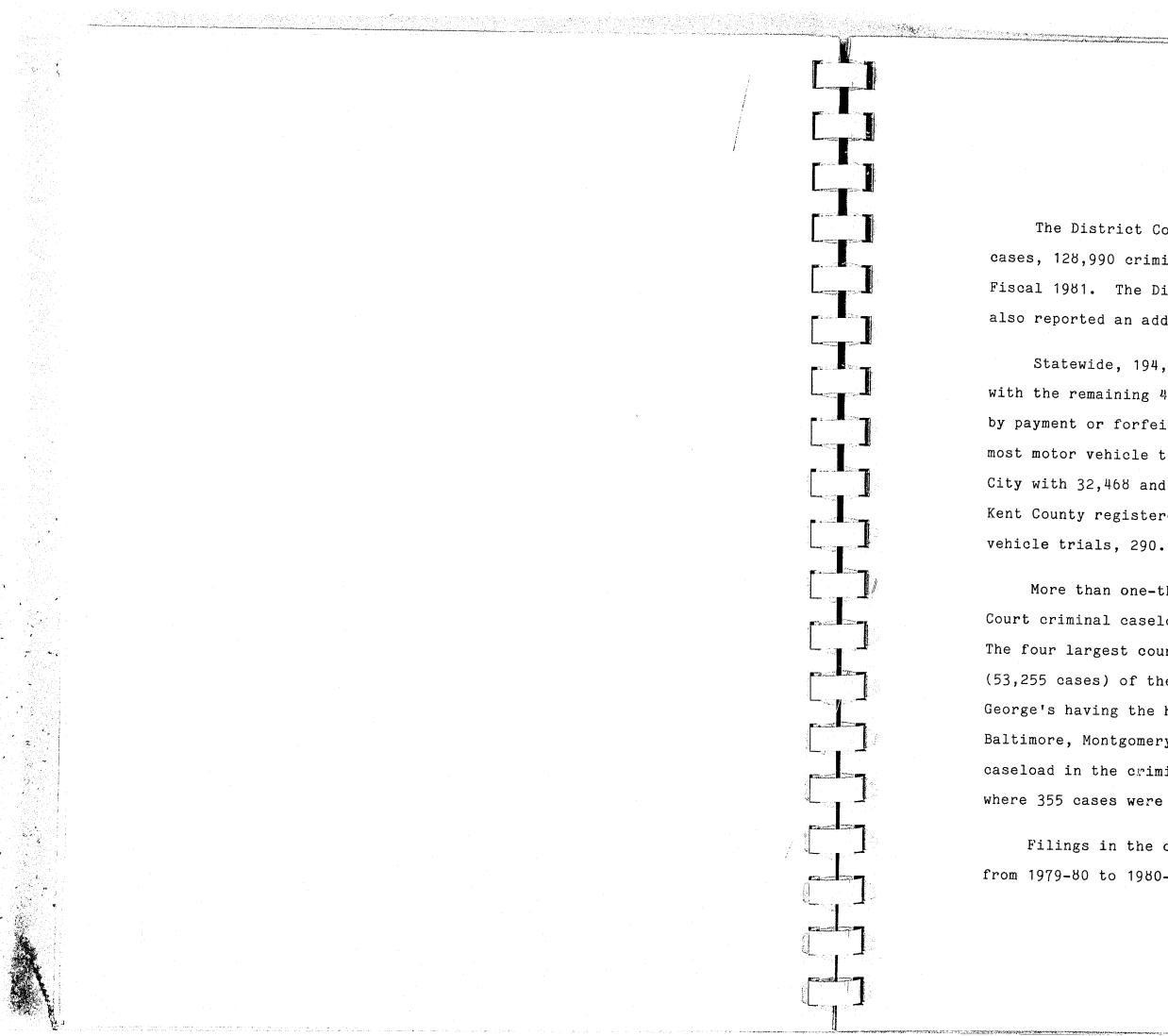
	APPLICATI	ABLE (F CRIMINAL SE						
JULY 1, 1980 - JUNE 30, 1981 FISCAL 1981									
				Terminated					
			Consid	lered and Disp	oosed Of				
	Filed During Year	Withdrawn by Applicant	Original Sentence Unchanged	Original Sentence Increased	Original Sentence Decreased				
FIRST CIRCUIT Dorchester Somerset Wicomico Worcester	4 0 5 1	0 0 0 0	4 0 3 0	0 0 0 0	0 0 0 0				
SECOND CIRCUIT Caroline Cecil Kent Queen Anne's Talbot	0 14 1 0 0	0 0 0 0 0	0 14 2 0 0	0 0 0 0	0 0 0 0				
HIRD CIRCUIT Baltimore Harford	10 8	0 0	9 4	0 0	2 . 0				
FOURTH CIRCUIT Allegany Garrett Washington	4 4 21	2 0 0	3 2 15	0 0 0	0 0 1				
FIFTH CIRCUIT Anne Arundel Carroll Howard	17 4 0	3 0 0	4 2 0	0 0 0	3 6 0				
SIXTH CIRCUIT Frederick Montgomery	9 15	0 2	3 12	0 0	2 2				
SEVENTH CIRCUIT Calvert Charles Prince George's St. Mary's	2 11 2 2	0 - 1 0 0	2 9 2 3	0 0 0 0	0 0 1 1				
EIGHTH CIRCUIT Baltimore City	49	1	47	0	0				
STATE	183	9	140	0	18				

.

12

82

THE DISTRICT COURT



THE DISTRICT COURT

The District Court processed 644,512 motor vehicle cases, 128,990 criminal cases and 482,223 civil cases in Fiscal 1981. The District Court for Montgomery County also reported an additional 2,410 juvenile filings.

Statewide, 194,115 motor vehicle cases went to trial, with the remaining 450,397 being disposed of without trial by payment or forfeiture. Baltimore County recorded the most motor vehicle trials, 60,321, followed by Baltimore City with 32,468 and Prince George's County with 23,542. Kent County registered the smallest number of motor vehicle trials, 290.

More than one-third (35.82 percent) of the District Court criminal caseload was processed in Baltimore City. The four largest counties accounted for 41.28 percent (53,255 cases) of the criminal workload, with Prince George's having the highest activity, followed by Baltimore, Montgomery, and Anne Arundel. The smallest caseload in the criminal area was noted in Kent County where 355 cases were terminated.

Filings in the civil area increased by 5.12 percent from 1979-80 to 1980-81. Baltimore City, as usual,

85

Preceding page blank

tallied the most civil filings, 174,973, followed by Prince George's and Baltimore Counties with 120,930 and 70,243, respectively. Garrett County recorded the smallest number of civil actions, 749.

Statistical charts reflecting the workload of the District Court follow.

DISTRICT 1 Baltimore City DISTRICT 2 Dorchester Somerset Wicomico Worcester DISTRICT 3 Caroline Cecil Kent Queen Anne's Talbot DISTRICT 4 Calvert Charles St. Mary's DISTRICT 5 Prince George

> DISTRICT 6 Montgomery

DISTRICT 7 Anne Arundel DISTRICT 8

Baltimore

DISTRICT 9 Harford

DISTRICT 10 Carroll Howard

DISTRICT 11 Frederick Washington

DISTRICT 12 Allegany Garrett

STATE

*Criminal figures are not available for the months of July and August, 1980, for all jurisdictions and for Baltimore City for September, 1980, as well. Above statistics have been adjusted by District Court personnel to reflect comparable annual totals.

TABLE DC-1

MOTOR VEHICLE, CRIMINAL, AND CIVIL CASES FILED OR PROCESSED IN THE DISTRICT COURT OF MARYLAND

> JULY 1, 1980 - JUNE 30, 1981 FISCAL 1981

	MOTOR VEHICLE	CRIMINAL*	CIVIL	TOTAL
7	56,946	46,215	174,973	278,134
	4,652 4,615 15,852 14,311	954 785 1,819 1,801	2,189 847 4,017 1,705	7,795 6,247 21,688 17,817
	3,121 23,160 2,577 5,633 6,234	663 1,845 355 425 653	896 1,541 854 943 1,023	4,680 26,546 3,786 7,001 7,910
	5,105 8,693 5,551	809 2,029 1,404	1,160 2,298 1,760	7,074 13,020 8,715
s	109,602	17,870	120,930	248,402
	98,274	11,717	40,853	150,844
	40,069	8,914	26,529	75,512
	128,269	14,754	70,243	213,266
	23,334	2,601	7,773	33,708
	7,500 28,397	1,530 3,238	2,844 6,842	11,874 38,477
	22,885 17,648	2,354 2,918	4,309 5,435	29,548 26,001
	8,463 3,621	2,731 606	1,510 749	12,704 4,976
	644,512	128,990	482,223	1,255,725

그렇는 그는 것 같은 것 같은 것 같은 것을 가지? 말했다.

-

1.14

MOTOR VEHICLE CASES PROCESSED BY THE DISTRICT COURT OF MARYLAND

> JULY 1, 1980 - JUNE 30, 1981 FISCAL 1981

	CASES TRIED*	CASES PAID**	TOTAL CASES
DISTRICT 1 Baltimore City	32,468	24,478	56,946
DISTRICT 2 Dorchester Somerset Wicomico Worcester	1,040 475 2,057 1,927	3,612 4,140 13,795 12,384	4,652 4,615 15,852 14,311
DISTRICT 3 Caroline Cecil Kent Queen Anne's Talbot	585 2,911 290 810 1,468	2,536 20,249 2,287 4,823 4,766	3,121 23,160 2,577 5,633 6,234
DISTRICT 4 Calvert Charles St. Mary's	1,534 1,664 1,032	3,571 7,029 4,519	5,105 8,693 5,551
DISTRICT 5 Prince George's	23,542	86,060	109,602
DISTRICT 6 Montgomery	16,729	81,545	98,274
DISTRICT 7 Anne Arundel	17,457	22,612	40,069
DISTRICT 8 Baltimore	60,321	67,948	128,269
DISTRICT 9 Harford	7,661	15,673	23,334
DISTRICT 10 Carroll Howard	2,523 8,457	4,977 19,940	7,500 28,397
DISTRICT 11 Frederick Washington	3,890 2,375	18,995 15,273	22,885 17,648
DISTRICT 12 Allegany Garrett	2,250 649	6,213 2,972	8,463 3,621
STATE	194,115	450,397	644,512

*Includes guilty, not guilty, and probation before judgment.

**Includes collateral forfeited and citations paid without court appearance.

88

TABLE DC-3

CRIMINAL CASES PROCESSED BY THE DISTRICT COURT OF MARYLAND*

JULY 1, 1980 - JUNE 30, 1981 FISCAL 1981

DIGUDION 4	
DISTRICT 1 Baltimore City	46,215
DISTRICT 2 Dorchester Somerset Wicomico Worcester	954 785 1,819 1,801
DISTRICT 3 Caroline Cecil Kent Queen Anne's Talbot	663 1,845 355 425 653
DISTRICT 4 Calvert Charles St. Mary's	809 2,029 1,404
DISTRICT 5 Prince George's	17,870
DISTRICT 6 Montgomery	11,717
DISTRICT 7 Anne Arundel	8,914
DISTRICT 8 Baltimore	14,754
DISTRICT 9 Harford	2,601
DISTRICT 10 Carroll Howard	1,530 3,238
DISTRICT 11 Frederick Washington	2,354 2,918
DISTRICT 12 Allegany Garrett	2,731 606
STATE	128,990

*Figures are not available for months of July and August, 1980, for all jurisdictions and for Baltimore City for September, 1980, as well. Above statistics have been adjusted by District Court personnel to reflect comparable annual totals.



State Co

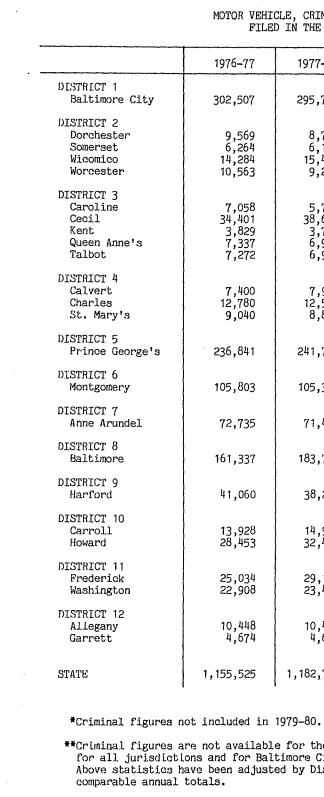
CIVIL CASES	FILED	IN	THE	DISTRICT	COURT	OF	MARYLAND
-------------	-------	----	-----	----------	-------	----	----------

JULY 1, 1980 - JUNE 30, 1981 FISCAL 1981

]	LANDLORD	AND TENANT		AND TORT	OTHER	CASES	TOT	ALS
	CA	Contested	<u>CAS</u> Filed	Contested	Filed	Hearings Held	Filed	Contested
	Filed	Contested	11100					
DISTRICT 1 Baltimore City	137 , 584	14,068	33,149	2,873	4,240	1,398	174,973	18,339
DISTRICT 2 Dorchester Somerset Wicomico Worcester	559 89 1,340 190	7 47 13 30	1,432 658 2,368 1,308	114 130 194 184	198 100 309 207	123 49 183 103	2,189 847 4,017 1,705	244 226 390 367
DISTRICT 3 Caroline Cecil Kent Queen Anne's Talbot	88 285 47 68 112	21 79 20 10 16	731 1,130 750 822 813	47 119 31 53 100	77 126 57 53 98	17 41 13 11 13	896 1,541 854 943 1,023	85 239 64 74 129
DISTRICT 4 Calvert Charles St. Mary's	84 541 429	54 51 43	951 1,494 1,141	105 124 145	125 263 190	32 145 57	1,160 2,298 1,760	191 320 245
DISTRICT 5 Prince George's	94,198	7,598	24,083	1,811	2,649	1,134	120,930	10,543
DISTRICT 6 Montgomery#	24,307	1,120	14,895	1,717	1,651	97	40,853	2,934
DISTRICT 7 Anne Arundel	15,361	574	9,964	1,798	1,204	543	26,529	2,915
DISTRICT 8 Baltimore	52,221	2,334	15,768	2,624	2,254	1,359	70,243	6,317
DISTRICT 9 Harford	3,850	308	3,579	318	344	74	7,773	700
DISTRICT 10 Carroll Howard	682 3,610	80 202	1,822 2,856	125 415	340 376	75 109	2,844 6,842	280 726
DISTRICT 11 Frederick Washington	1,313 1,261	97 164	2,654 3,862	203 243	342 312	25 75	4,309 5,435	325 482
DISTRICT 12 Allegany Garrett	1 19 51	46 16	1,343 657	258 62	48 41	31 17	1,510 749	335 95
STATE	338,389	27,048	128,230	13,793	15,604	5,724	482,223	46,565

*Juvenile causes not included.

90



*******Total includes 87,770 motor vehicle cases paid in Districts 6 or 8 that were not tabulated by separate jurisdiction.

TABLE DC-5

FIVE-YEAR COMPARATIVE TABLE

MOTOR VEHICLE, CRIMINAL, AND CIVIL CASES FILED IN THE DISTRICT COURT*

1976-77	1977-78	1978–79	1979-80	1980-81**
302,507	295,798	270,162	230,333	278,134
9,569 6,264 14,284 10,563	8,786 6,191 15,492 9,290	6,620 4,767 16,117 9,701	6,679 4,112 15,701 11,220	7,795 6,247 21,688 17,817
7,058 34,401 3,829 7,337 7,272	5,777 38,654 3,770 6,988 6,991	4,668 33,365 3,652 6,285 6,562	4,015 30,958 2,337 5,886 6,234	4,680 26,546 3,786 7,001 7,910
7,400 12,780 9,040	7,955 12,534 8,848	7,441 12,357 9,847	7,542 12,382 8,938	7,074 13,020 8,715
236,841	241,791	227,970	224,327	248,402
105,803	105,368	114,277	54,919	150,844
72,735	71,406	73,023	65,648	75,512
161,337	183,754	184,507	114,830	213,266
41,060	38,232	34,628	31,692	33,708
13,928 28,453	14,931 32,475	14,813 33,309	11,476 32,471	11,874 38,477
25,034 22,908	29,142 23,432	26,993 22,816	28,261 24,533	29,548 26,001
10,448 4,674	10,453 4,649	11,796 5,275	12,529 5,421	12,704 4,976
1,155,525	1,182,707	1,140,951	1,040,214***	1,255,725

**Criminal figures are not available for the months of July and August, 1980, for all jurisdictions and for Baltimore City for September, 1980, as well. Above statistics have been adjusted by District Court personnel to reflect



المنافقان بالطريبيني بالمحاد والمناقين

FIVE-YEAR COMPARATIVE TABLE

MOTOR VEHICLE CASES PROCESSED BY THE DISTRICT COURT

	1976-77	1977-78	1978-79	1979–80	1980-81
DISTRICT 1 Baltimore City	93,880	90,861	69,892	61,060	56,946
DISTRICT 2 Dorchester Somerset Wicomico Worcester	7,168 4,678 9,962 7,472	6,560 4,944 11,068 6,457	4,469 3,491 11,551 6,986	4,860 3,265 12,006 9,537	4,652 4,615 15,852 14,311
DISTRICT 3 Caroline Cecil Kent Queen Anne's Talbot	6,106 31,636 2,778 6,579 6,168	4,806 35,898 2,945 6,142 5,805	3,739 30,559 2,753 5,279 5,315	3,120 29,469 1,765 4,956 5,320	3,121 23,160 2,577 5,633 6,234
DISTRICT 4 Calvert Charles St. Mary's	6,025 10,294 6,795	6,555 9,960 6,719	5,917 9,610 7,639	6,266 10,515 7,275	5,105 8,693 5,551
DISTRICT 5 Prince George's	136,958	132,588	112,424	109,434	109,602
DISTRICT 6 Montgomery	69,675	65,661	72,674	17,524	98,274
DISTRICT 7 Anne Arundel	46,562	45,100	44,143	39,685	40,069
DISTRICT 8 Baltimore	102,687	119,552	116,341	48,423	128,269
DISTRICT 9 Harford	32,966	29,968	26,319	24,153	23,334
DISTRICT 10 Carroll Howard	11,127 22,451	11,862 25,448	11,137 25,696	8,679 26,217	7,500 28,397
DISTRICT 11 Frederick Washington	20,775 18,263	24,751 18,073	22,094 17,035	24,722 19,598	22,885 17,648
DISTRICT 12 Allegany Garrett	7,768 3,743	7,900 3,622	9,142 4,203	11,123 4,746	8,463 3,621
STATE	672,516	683,245	628,408	581,488*	644,512

*Total includes 87,770 cases paid in Districts 6 or 8 that were not tabulated by separate jurisdiction.

DISTRICT 1 Baltimore City

DISTRICT 2 Dorchester Somerset Wicomico Worcester

DISTRICT 3 Caroline Cecil Kent Queen Anne's Talbot

DISTRICT 4 Calvert Charles St. Mary's

DISTRICT 5 Prince George

DISTRICT 6 Montgomery

DISTRICT 7 Anne Arundel

DISTRICT 8 Baltimore

DISTRICT 9 Harford

DISTRICT 10 Carroll Howard

> DISTRICT 11 Frederick Washington

DISTRICT 12 Allegany Garrett

STATE

A State States

92

TABLE DC-7

FOUR-YEAR COMPARATIVE TABLE

CRIMINAL CASES BY THE NUMBER OF DEFENDANTS CHARGED

PROCESSED IN THE DISTRICT COURT*

				· · · · · · · · · · · · · · · · · · ·
	1976-77	1977-78	1978-79	1980-81**
	47,362	41,502	35,647	46,215
	1,160 783 1,965 1,549	965 578 1,359 1,349	740 549 1,327 1,066	954 785 1,819 1,801
	425 1,584 399 287 564	374 1,500 304 286 582	210 1,388 324 256 613	663 1,845 355 425 653
	685 1,258 1,113	493 1,164 963	476 1,139 921	809 2,029 1,404
S	13,939	10,868	8,282	17,870
	7,858	8,380	5,298	11,717
	8,065	7,907	7,037	8,914
	10,797	11,271	12,424	14,754
	2,575	2,283	2,273	2,601
	1,111 1,999	1,167 2,234	1,061 1,909	1,530 3,238
	2,161 1,939	1,950 1,852	1,786 2,141	2,354 2,918
	1,704 391	1,426 445	1,509 463	2,731 606
	111,673	101,202	88,839	128,990

*Figures for 1979-80 not available.

**Criminal figures are not available for the months of July and August, 1980, for all jurisdictions and for Baltimore City for September, 1980, as well. Above statistics have been adjusted by District Court personnel to reflect comparable annual totals.

TABLE DC-8

FIVE-YEAR COMPARATIVE TABLE

CIVIL CASES FILED IN THE DISTRICT COURT

					·····
	1976-77	1977-78	1978-79	1979–80	198081
DISTRICT 1 Baltimore City	161,265	163,435	164,623	169,273	174,973
DISTRICT 2 Dorchester Somerset Wicomico Worcester	1,241 803 2,357 1,542	1,261 669 3,065 1,484	1,411 727 3,239 1,649	1,819 847 3,695 1,683	2,189 847 4,017 1,705
DISTRICT 3 Caroline Cecil Kent Queen Anne's Talbot	527 1,181 652 471 540	597 1,256 521 560 604	719 1,418 575 750 634	895 1,489 572 930 914	896 1,541 854 943 1,023
DISTRICT 4 Calvert Charles St. Mary's	690 1,228 1,132	907 1,410 1,166	1,048 1,608 1,287	1,276 1,867 1,663	1,160 2,298 1,760
DISTRICT 5 Prince George's	85,944	98,335	107,264	114,893	120,930
DISTRICT 6 Montgomery	28,270	31,327	36,305	37,395	40,853
DISTRICT 7 Anne Arundel	18,108	18,399	21,843	25,963	26,529
DISTRICT 8 Baltimore	47,853	52,931	55,742	66,407	70,243
DISTRICT 9 Harford	5,519	5,981	6,036	7,539	7,773
DISTRICT 10 Carroll Howard	1,690 4,003	1,902 4,793	2,615 5,704	2,797 6,254	2,844 6,842
DISTRICT 11 Frederick Washington	2,098 2,706	2,441 3,507	3,113 3,640	3,539 4,935	4,309 5,435
DISTRICT 12 All/ggany Garrett	976 540	1 ,127 582	1,145 609	1,406 675	1,510 749
STATE	371,336	398,260	423,704	458,726	482,223

	NUMBER	POPULATION		CASES FILED PI	ER JUDGE	
	OF JUDGES	PER JUDGE * *	Civil	Motor Vehicle	Criminal	Tota
DISTRICT 1						
Baltimore City	22	35,118	7,953	2,588	2,101	12,62
DISTRICT 2					och	7 7
Dorchester	1	30,800	2,189	4,652 4,615	954 785	7,79 6,2
Somerset Wicomico	1 1	19,200 65,800	847 4,017	15,852	1,819	21,68
Worcester	1	31,700	1,705	14,311	1,801	17,8
DISTRICT 3						
Caroline	1	23,600	896	3,121	663	4,68
Cecil	2	30,650	771	11,580	923	13,2 3,7
Kent	1	16,800	854	2,577	355 425	3,70 7,01
Queen Anne's Talbot	1	26,500 25,800	943 1,023	5,633 6,234	653	7,9
DISTRICT 4						
Calvert	1	36,500	1,160	5,105	809	7,0
Charles	1	76,100	2,298	8,693	2,029	13,0
St. Mary's	1	61,500	1,760	5,551	1,404	8,7
DISTRICT 5	_		10 107	40.170	1 085	27,6
Prince George's	9	73,911	13,437	12,178	1,985	21,0
DISTRICT 6	7***	00 001	F 876	18 020	1,674	21,5
Montgomery	(***	83,771	5,836	14,039	1,014	21,50
DISTRICT 7				6 (70	1 106	10 E
Anne Arundel	6	63,350	4,422	6,678	1,486	12,5
DISTRICT 8	10	55.000		10 680	1,230	17,7
Baltimore	12	55,000	5,854	10,689	1,400	• (
DISTRICT 9			2 501	7,778	867	11,2
Harford	3	49,900	2,591	1,110	501	
DISTRICT 10 Carroll	2	49,950	1,422	3,750	765	5,9
Howard	3	41,966	2,294	9,466	1,079	12,8
DISTRICT 11						
Frederick	2	59,150	2,155	11,443	1,177	14,7
Washington	2	57,150	2,718	8,824	1,459	13,0
DISTRICT 12		10.000		1. 000	1 266	6,3
Allegany	2	40,050	755	4,232	1,366 606	o,: 4,9
Garrett	1	27,100	749	3,621	000	212
STATE	84	50,657	5,741	7,673	1,536	14,9

*Chief Judge of District Court not included in statistics. Number of Judges as of June 30, 1981.
**Population Estimate for July 1, 1981, issued by the Maryland Center for Health Statistics.
***Two Juvenile Court judges and Juvenile Causes omitted as included in Juvenile statistics.

94

TABLE DC-9

POPULATION AND CASELOAD PER DISTRICT COURT JUDGE* AS OF JUNE 30, 1981

TABLE DC-10

CASES FILED OR PROCESSED IN THE DISTRICT COURT PER THOUSAND POPULATION

JULY 1, 1980 - JUNE 30, 1981 FISCAL 1981

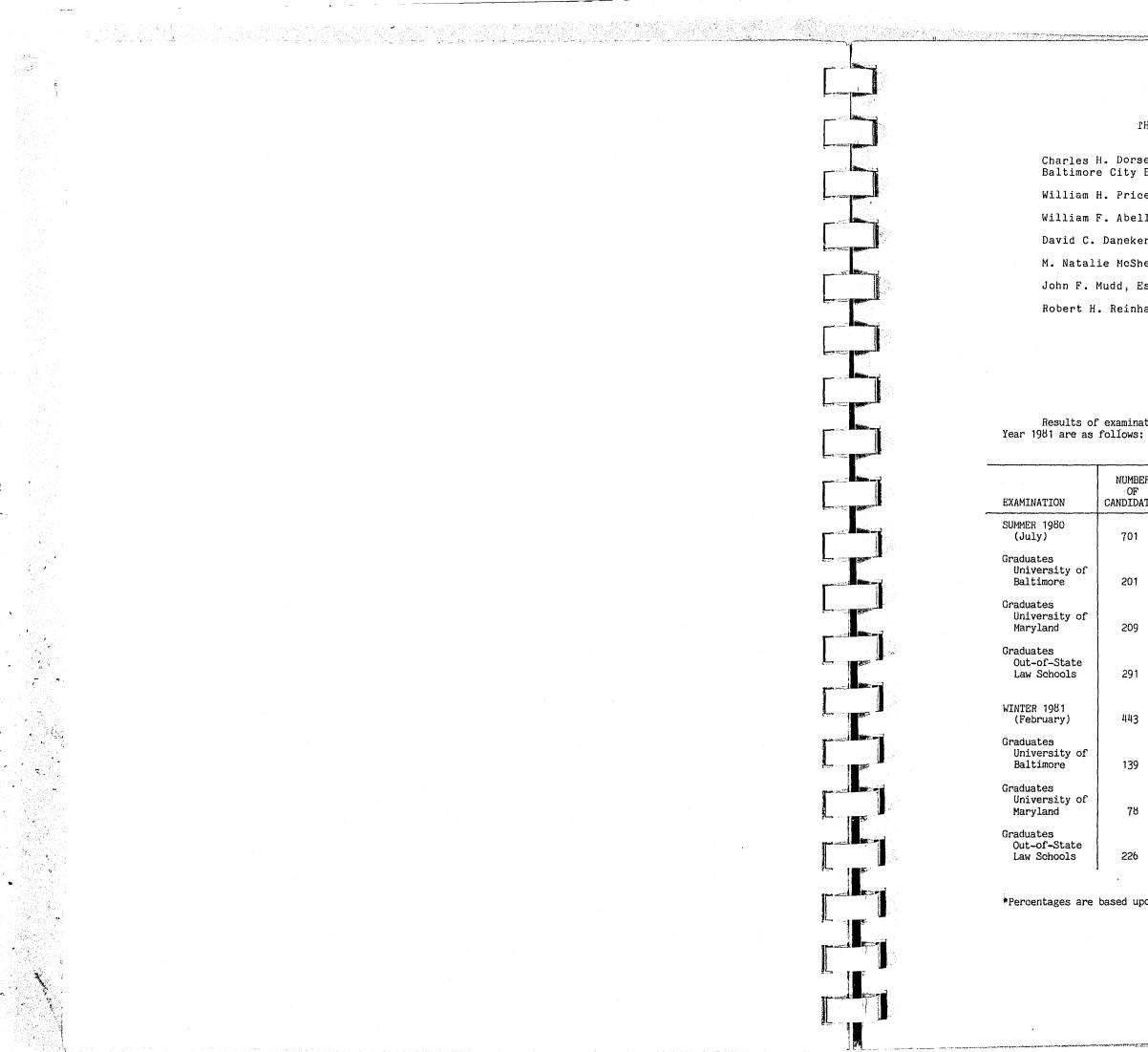
	·····	I			r
	POPULATION*	CIVIL	MOTOR VEHICLE	CRIMINAL	TOTAL
DISTRICT 1 Baltimore City	772,600	226	74	60	360
DISTRICT 2 Dorchester Somerset Wicomico Worcester	30,800 19,200 65,800 31,700	71 44 61 54	151 240 241 451	31 41 28 57	253 325 330 562
DISTRICT 3 Caroline Cecil Kent Queen Anne's Talbot	23,600 61,300 16,800 26,500 25,800	38 25 51 36 39	132 378 153 213 242	28 30 21 16 25	198 433 225 265 306
DISTRICT 4 Calvert Charles St. Mary's	36,500 76,100 61,500	32 30 29	139 114 90	22 27 23	193 171 142
DISTRICT 5 Prince George's	665,200	182	165	27	374
DISTRICT 6 Montgomery	586,400	70	168	20	258
DISTRICT 7 Anne Arundel	380,100	70	105	23	198
DISTRICT 8 Baltimore	660,000	106	194	22	322
DISTRICT 9 Harford	149,700	52	156	17	225
DISTRICT 10 Carroll Howard	99,900 125,900	28 54	75 226	15 26	118 306
DISTRICT 11 Frederick Washington	118,300 114,300	36 48	193 154	20 26	249 228
DISTRICT 12 Allegany Garrett	80,100 27,100	19 28	106 134	34 22	159 184
STATE	4,255,200	113	151	30	294

*Population estimate for July 1, 1981, issued by the Maryland Center for Health Statistics.

Ð.

96

APPENDIX



THE STATE BOARD OF LAW EXAMINERS

Charles H. Dorsey, Jr., Esquire, Chairman (Member of the Baltimore City Bar) William H. Price, II, Esquire, Talbot County Bar William F. Abell, Jr., Esquire, Montgomery County Bar David C. Daneker, Esquire, Baltimore City Bar M. Natalie McSherry, Esquire, Baltimore City Bar John F. Mudd, Esquire, Charles County Bar Robert H. Reinhart, Esquire, Allegany County Bar

Results of examinations given by the State Board of Law Examiners during Fiscal 381 are as follows:

MBER DF LDATES		TOTAL CCESSFUL IDIDATES	NUMBER OF CANDIDATES TAKING FIRST TIME	CANDIDA	HER OF TES PASSING ST TIME*
)1	455	(64.90%)	541	386	(71.34%)
01	115	(57.21%)	133	90	(67.66%)
09	155	(74.16%)	175	138	(78.85%)
91	185	(63.57%)	233	158	(67.81%)
43	324	(73.13%)	241	196	(81.32%)
39	97	(69.78%)	62	52	(83.87%)
78	56	(71.79%)	27	23	(85.18%)
26	171	(75.66%)	152	121	(79.60%)

*Percentages are based upon the number of first-time candidates.

99

Preceding page blank

THE STANDING COMMITTEE ON RULES OF PRACTICE AND PROCEDURE Hon. David Ross, Chairman; Supreme Bench of Baltimore City Hon. Robert M. Bell, Supreme Bench of Baltimore City Hon. J. Louis Boublitz, District Court for Washington County Lowell R. Bowen, Esq., Baltimore City Bar Robert R. Bowie, Esq., Talbot County Bar Albert D. Brault, Esq., Montgomery County Bar Hon. Jerome F. Connell, State Senator, Anne Arundel County Leo William Dunn, Jr., Esq., Prince George's County Bar William A. Franch, Esq., Anne Arundel County Bar Judson P. Garrett, Jr., Esq., Baltimore City Bar John O. Herrmann, Esq., Baltimore City Bar Hon. Frederick W. Invernizzi, District Court for Baltimore City (retired) Alexander G. Jones, Esq., Somerset County Bar Dean Michael J. Kelly, University of Maryland School of Law James J. Lombardi, Esq., Prince George's County Bar Hon. John F. McAuliffe, Circuit Court for Montgomery County Paul V. Niemeyer, Esq., Baltimore City Bar George A. Nilson, Esq., Deputy Attorney General of Maryland Anne C. Ogletree, Esq., Caroline County Bar Hon. Joseph E. Owens, Chairman, Judiciary Committee, House of Delegates of Maryland Hon. Kenneth C. Proctor, Circuit Court for Baltimore County (retired); Emeritus Robert J. Ryan, Esq., Baltimore County Bar

Melvin J. Sykes, Esq., Baltimore City Bar Arnold M. Weiner, Esq., Baltimore City Bar

Prof. Larry S. Gibson, Reporter Linda M. Richards, Esq., Assistant Reporter

Mr. A. James Smith, Clerk, Circuit Court for Wicomico County

APPELLATE JUDICIAL NOMINATING COMMISSION

James J. Cromwell, Esq., Chairman

T. Hughlett Henry, Jr., Esq.	Doi
E. Scott Moore, Esq.	Наз
Vincent L. Gingerich, Esq.	Glo
A. Lee Haislip, Jr., Esq.	Dea
James B. Dudley, Esq.	Geo
Robert J. Thieblot, Esq.	Flo

prothy Startt rry Ratrie loria Cole an John M. Sine orge W. Settle, M.D. ossie M. Dedmond

TRIAL COURT JUDICIAL NOMINATING COMMISSIONS

First Judicial Circuit

John R. Purnell, Chairman

Lionel Bennett, Esq.	Harland Cottman
Harold B. Gordy, Jr., Esq.	Calvin S. Dean
Charles E. Hearne, Jr., Eso.	Walter Jones
Richard M. Matthews, Esq.	Norman Polk
Vaughn E. Richardson, Esq.	Herman J. Stevens
Henry P. Walters, Esq.	Audrey Stewart

Second Judicial Circuit

Doris P. Scott, Esq., Chairperson

David C. Bryan, Esq.
Ernest S. Cookerly, Esq.
L. Clark Ewing, Esq.
Edwin B. Fockler, III, Esq.
Roland C. Kent, Esq.
Frank C. Sherrard, Esq.

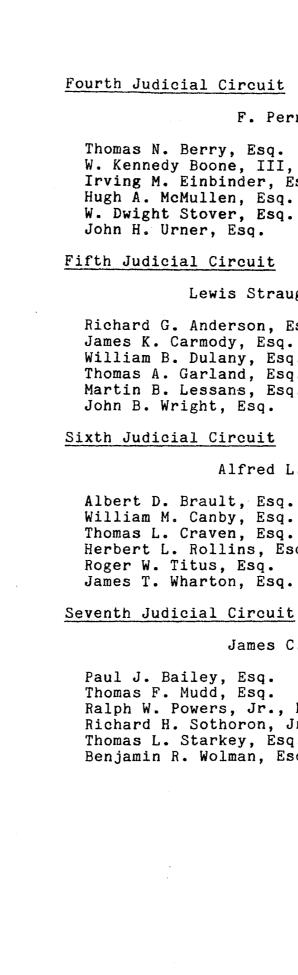
J. Howard Anthony Robert E. Bryson Hugh M. Gordy Grace McCool James O. Pippin, Jr.

Third Judicial Circuit

James H. Cook, Esq., Chairman

Thomas G. Bodie, Esq.
Alfred L. Brennan, Esq.
Francis N. Iglehart, Jr., Esq.
J. Earle Plumhoff, Esq.
Richard A. Reid. Esg.
Donald G. Smith, Esq.

Louis Akers Eddie C. Brown Selena Gaskins Robert Plummer Benedict A. Pokrywka Sarah Whiting



F. Perry Smith, Jr., Chairman

y, Esq.	Anne L. Gormer
ne, III, Esq.	William L. Huff
inder, Esq.	Dorothy Leuba
en, Esq.	Joseph H. McElwee
er, Esq.	David H. Miller, M.D.
Esq.	Lillian Tumbusch

Lewis Straughn Nippard, Esq., Chairman

erson, Esq.	Shirley Hager Hobbs
dy, Esq.	Walter E. Morgan
any, Esq.	George Pettigrew
and, Esq.	Marion Satterthwaite
ans, Esq.	Ruth Uhrig
, Esq.	Thomas Yeager

Alfred L. Scanlan, Esq., Chairman

lt, Esq.	Joseph P. Burke
by, Esq.	Virginia Lewis, Ph.D.
en, Esq.	Susan P. Messitte
lins, Esq.	Miriam S. Raff
Esq.	Donald B. Rice
on, Esq.	Charles F. Wilding

James C. Chapin, Esq., Chairman

, Esq.	Thomas Amenta
, Esq.	Warren E. Barley
s, Jr., Esq.	Shirley E. Colleary
noron, Jr., Esq.	Annette Funn
key, Esq.	Rev. Andrew Johnson
lman, Esq.	,


Eighth Judicial Circuit


.

Shale D. Stiller, Esq., Chairman

Andrew Jay Graham, Esq. L. Paige Marvel, Esq. Theodore S. Miller, Esq. Kathleen O'Ferrall Friedman, Esq. Leroy W. Preston, Esq. George L. Russell, Jr., Esq.

Pearl Cole Brackett, Ph.D. Antonia Keane Travis W. Vauls Walter Vickers, Jr. William H. C. Wilson M. Gordon Wolman, Ph.D.





END