

ATF P 5400.10 (5/82)

U.S. Department of Justice National Institute of Justice

This document has been reproduced exactly as received from the person or organization originating it. Points of view or opinions stated in this document are those of the authors and do not necessarily represent the official position or policies of the National Institute of

Permission to reproduce this copyrighted material has been granted by

---Public Domain

to the National Criminal Justice Reference Service (NCJRS).

Further reproduction outside of the NCJRS system requires permission of the copyright owner.

THE COVER: An explosion that occurred at an illegal fireworks manufacturer in Newport, Kentucky, on April 2, 1981. The explosion killed 2 men, injured 26 and resulted in over \$4,000,000 in damages to surrounding buildings and property.

part of a complex scheme carried-out by terrorists.

Although America and her territories have not escaped the criminal acts caused by the misuse of explosives, and continues to be a high law enforcement priority, there were some significant decreases in certain categories as reflected in this 1981 Explosives Incidents Report.

For example, the total number of bombing incidents investigated by or reported to ATF decreased from 1521 in 1980 to 1385 in 1981 - a 8.9% decrease. The number of deaths remained constant at 41: however, injuries associated with these bombing incidents decreased 25.8%, from 217 in 1980 to 161 in 1981. It should be noted that the amount of property damage attributed to the bombings increased a dramatic 393% from \$13.4 million to \$66.1 million between 1980 and 1981 respectively. This increase was directly related to a terrorist attack in Puerto Rico that destroyed approximately \$50 million in aircraft and other equipment at a military installation.

stolen.

The data included in this report is a compilation of information reported to ATF by our field offices and other public safety agencies, and therefore is not purported to represent the totality of explosive incidents that may have occurred in 1981.

ATF continues to direct its explosives enforcement efforts toward the active investigation of criminal bombings and the reported theft of explosives; investigative assistance and training to State and local agencies in support of enforcement efforts to curtail violent criminal activity; and the protection of public safety from potential injury, death or property damage resulting from the criminal misuse of explosives, as well as the usafe or insecure storage of explosives materials.

ATF's continued participation in the investigation of certain types of arson crimes is predicated on the fact that explosive materials were used to effectuate the resulting fire and destruction of property associated with these incidents. Our response to such incidents is in fulfillment of a Congressional mandate to "protect interstate and foreign commerce against interference and interruption, by reducing the hazard to persons and property arising from the misuse and unsafe or insecure storage of explosives materials."

Consequently, ATF's efforts to combat the crime of arson at the Federal level is an integral aspect of our responsibility to investigate explosives-related crimes. A special section of this publication reports statistical information relating to arson incidents investigated by ATF in 1981.

publication.

NCJRS

.584

Foreword

Today's news events are saturated with detailed accounts reflecting the worldwide use of explosives materials as a means of perpetrating such crimes as murder, intimidation extortion or governmental disruption. Incidents range from esingle bomb constructed by an individual acting alone, to a series of bombings utilizing sophisticated devices as

Other highlights of this report disclose a drop of 30% in the number of explosives thefts coupled with a 70.2% decrease in the quantity of explosives that were reported as

We would like to take this opportunity to offer our thanks to all those responsible for the collection, compilation and graphic illustration of the information contained in this

Atiple E. Higgin Acting Director

		Juge
Glo	ssary of Terms	v
	t I. EXPLOSIVES INCIDENTS ANALYSIS	
	Highlights	3
A,	Table 1.—Types of Explosives Incidents by Number and Percentages for	
В.	1980–1981	4
~	Table 1A.—Graph of Explosives Incidents by Percentages for	
C.	1980–1981	5
D	Table 2.—Total Criminal Bombing Incidents Defined as Either	
D.	Explosives or Incendiary for 1980–1981	7
E.	Table 3.—1980 Bombing Incidents by Target	8
E. F.	Table 3A — Graph of 1980 Bombing Incidents by Target	9
г. G.	Table 4.—1981 Bombing Incidents by Target	10
G. H.	Table 4A.—Graph of 1981 Bombing Incidents by Target	11
п. I.	Table 5 — Explosives Incidents by State for 1980–1981	12
ı. J.	Table 6 - Bombing Incidents Ranked by State for 1980-1981	13
J. K.	Figure 1.—Map of 1981 Bombing Incidents by State	. 14
L.	Table 7 Incondiary Incidents Ranked by State for 1980-1981	, TO
M.		. 16
N.	Table 8 - Bombings by Specific Targets for 1980–1981	
14.	(A stual Detonations or Ignitions)	. 17
0.	Table 9.—Bombing Incidents by Motive, Including Property Damage	
0.	for 1080-1981	. 17
P.	Table 10 — Incendiary Bombing Incidents by Motive, Including	
1.	Property Damage for 1980–1981	. 18
Q.	Table 11 — Types of Containers Used as Destructive Devices	
q.	For 1090, 1091	. 18
R.	Table 11A — Graph of Containers Used as Destructive Devices by	
10.	Demonstrates for $1980-1981$. 19
S.	Table 12	
υ.	Devices for 1980–1981	. 20
T.	Table 12A — Graph of Explosive Filler Contained Within	
	Destructive Devices by Percentages for 1980–1981	. 2
U	Table 13 — Number of Rombing Incidents by Month for 1980–1981	
•	(A sheal Deternations)	. 22
V		. 23
D	art II. STOLEN EXPLOSIVES AND RECOVERIES (PROJECT SEAR)	
P	art II. STOLEN EM LOSI (2012).2 IL COM	9
Α	Background	. 2
В	Highlights	
С	Table 15.—Quantity of Explosives Stolen by General and Specific	2
	Types for 1980–1981	. 4
D	Table 16.—Explosives Thefts by Method of Entry—Number of	. 2
	Incidents and Percentages for 1980–1981	• -
Ε	. Table 17.—Stolen Explosives by State Showing Number of Incidents,	
	Explosives Stolen in Pounds, and Blasting Caps by Quantity	2
	for 1980-1981	
F	Table 18.—Stolen Explosives Ranked by Top Ten States	2

8

 \cap

Table of Contents



1

iii

Table of Contents—Continued

~		page
G.	Table 19.—Number and Percentage of Stolen Explosives Incidents by Month for 1980, 1981	
H.		28
I.		29
	The state of the state of state by the state of the state	
J.	Manufacturers, Dealers, Permittees, and Users for 1980–1981 Table 20A.—Graph of Stolen Explosives Incidents by Percentages	30
	from Manufacurers, Dealers, Permittees, and Users	
	10r 1980–1981	
K.		
_		~~
L.		32
М.		32
N.		33
T.4.	The second LADIUSIVES IN HIGH DV LOD TIME OF A	
О.		34
Ρ.	for 1980–1981 Figure 4.—Map of 1981 Recovered Explosives Incidents by State	34
	The second second displosives incidents by State	35
Par	tIII. ARSON	
A.	Statutory Authority	37
B.	Statutory Authority Table 26.—Arson Incidents Investigated by Arms a	39
С.	Table 26.—Arson Incidents Investigated by ATF for 1980–1981 Table 26A.—Graph of Arson Incidents Investigated by ATF	
	$\mathcal{O}_{\mathcal{O}}$ is a get all representation to a 1000 in the second secon	
D.		
-		
E.		42
F.		43
г.		
G.		4 4
	Investigated by ATF for 1981	44
Part	IV. EXPLOSIVES-RELATED INCIDENTS	
A.	Significant 1981 Investigation	45
•	Significant 1981 Investigations	47

ACCELERANT-A chemical substance used to initiate or promote a fire. Flammable liquids are the most common types of accelerants.

ACCIDENTAL EXPLOSION—Unitentional detonation/ignition of explosive or suspected explosive materials not associated with criminal activity. Generally relates to some type of industrial or commercial activity.

ARSON-The deliberate damage/destruction of property involved in or affecting interstate commerce through the use of an incendiary device, destructive device, or "explosive" that falls within the purview of ATF's statutory jurisdiction. Generally relates to a "profit motivated" crime directed toward commercial/industrial activities. Includes only those incidents investigated by ATF.

ATTEMPTED BOMBING (Failure to Detonate)-An unsuccessful attempt to commit a bombing with high or low order explosives or blasting agents, due to the malfunction, recovery or disarmament of an explosive device.

ATTEMPTED INCENDIARY BOMBING (Failure to Ignite)—An unsuccessful attempt to commit an incendiary bombing due to the malfunction, recovery or disarmament of the device.

BLASTING AGENTS-Any material or mixture, consisting of fuel and oxidizer, intended for blasting, not otherwise defined as an explosive (e.g., ammonium nitrate and fuel oil); provided that the finished product, as mixed, cannot be detonated by a numbered 8 test blasting cap when unconfined. For the purpose of this report, blasting agents are placed in a separate category, rather than being defined as a high or low explosive.

BOMBING (Detonation)-A criminally perpetrated bombing incident utilizing high or low order explosives or blasting agents, including the premature detonation of a device during the illegal preparation, transportation or placement of the explosives.

CONTAINER—Type of article/material/substance in which explosive/incendiary/chemical elements are placed for the purpose of constituting a device (e.g., pipe, box, bottle, dynamite wrapper, etc.).

DEALER—Means any person engaged in the business of distributing explosives materials at wholesale or retail.

DELIVERY METHOD—The manner in which an explosives/incendiary device was transmitted or placed at

Glossary of Terms

the target of an explosives incident (e.g., conveyed by perpetrator, mailed, etc.).

5 T

EXPLOSIVES INCIDENT-Any explosive-related situation investigated by or reported to ATF.

EXTORTION-The wrongful taking of a person's money or property by the use of threat or violence. The elimination of competition to better one's position or for one's monetary gain. Forced into some action by inducing fear.

FILLER-Type of explosive/incendiary/chemical material or substance placed inside an identified container for the nurpose of constituting a device (e.g., dynamite. match heads, gasoline, etc.).

HOAX DEVICE-An inactive or "dummy' device designed as a bomb (or any item portrayed as an explosive to deceive, threaten or intimidate a victim.

HOMICIDE-The killing or the attempted killing of one human being by another.

INCENDIARY BOMBING (Ignited)—A criminally perpetrated bombing incident utilizing an incendiary/chemical device that induces a burning effect (e.g., Molotov cocktail). [Note: Arson motivated crimes may involve the use of "incendiary bombs," but such arson incidents are not included under this category.]

INSURANCE FRAUD—The destroying or damaging of one's property for the purpose of collecting the insurance money.

LABOR RELATED-Acts perpetrating by management, organized labor, or others attempting to descredit, intimidate or embarrass either group relating to labor issues such as strikes, job actions, lock outs, etc.

MANUFACTURER-Means any person engaged in the business of manufacturing explosive materials for purpose of sale and distribution or for his own use.

MOTIVE-The reason or emotion causing the perpetrator of an explosives/incendiary bombing, hoax, or threat incident to commit a violation of the Federal explosives laws (e.g., insurance fraud, homicide, revenge, etc.).

NONLICENSED USERS OF EXPLOSIVES-Individuals who acquire and use explosives for lawful purposes in the State in which they reside.

PERMITTEE-Means any person issued a Federal permit authorizing him to acquire for his own use explosive materials from a licensee and to transport ex-

Glossary of Terms—Continued

plosive materials so acquired in interstate or foreign covered by ATF or other law enforcement agencies. commerce.

PROPERTY DAMAGE—Damages resulting from explosives/incendiary incidents listed herein are based upon estimates that are generally reported during the preliminary stages of the investigation and do not reflect the totality of property loss that might have occurred. Furthermore, in some instances, no reports of property damage are submitted.

PROTEST—An expression or declaration of objection, disapproval, or dissent. Political and terrorist type incidents also fall into this category.

RECOVERED EXPLOSIVES—All seized, abandoned and purchased (undercover) explosive materials re-


REVENGE—Retaliation, reprisal, malicious, spiteful and intimidation are all words that describe the motive revenge.

STOLEN EXPLOSIVES-Explosive materials, including detonating cord/safety fuse and blasting caps, reported to be stolen.

SUICIDE—Self inflicted death.

THREATS—The intimidation of persons or property through the implied use of explosive materials, directed toward U.S. Treasury buildings or facilities.

VANDALISM-The mischievous or malicious destruction or damage of property.



Laterna	
1.970	
	.2

In 1981, the number of fatalities resulting from explosive incidents decreased to 75, representing a 17.5% decrease over the 91 fatalities reported in 1980. Injuries took a sharp decrease from 483 in 1980 to 262 in 1981, a decrease of 45.7%.

The total number of criminal bombings reported in 1981 decreased to 1,385, a decrease of 8.9%. Deaths remained the same for both years, 41, and injuries dropped from 217 to 161, a 25.8% decrease. Property damage in-

Preceding page blank

Highlights

creased significantly in 1981 due to a bombing attack at a United States military facility.

19 19

14

л. "х

, X

14 - ST


No.

N. XX

.

The top three targets for 1981 are residential, commercial property and vehicles. California led the nation in bombing incidents for 1981. Vandalism and revenge are the main motives behind bombing incidents. Pipe bombs and bottles are the favored containers used in explosive and incendiary bombings. Flammable liquid, dynamite and black powder were the top three fillers used in destructive devices. Commercial property accounted for the most incidents, deaths, injuries and property damage in accidental explosions.

TABLE 1.—Types of Explosives In		1980	1981		
Type of Incident	Number	Percentage	Number	Percentage	
Bombings	922	32.1	805	34.4	
Attempted Bombings	163	5.7	152	6.5	
Incendiary Bombings	368	12.8	329	14.1	
Attempted Incendiary Bombings	68	2.3	99	4.2	
Stolen Explosives	349	12.1	243	10.4	
Recovered Explosives	908	31.6	637	27.3	
Threats (Treasury Facilities)	22	.8	24	1.0	
Hoax Devices	11	.4	12	.5	
Accident-Noncriminal	64	2.2	37	1.6	
Total	2,875	100.0	2,338	100.0	
Total Killed	l	Total Injured	Estimated Pro	perty Damage	
1980 91		483	\$ 31,1		
1981		262	\$105,5	95,478	



On October 16, 1981, in Wolcott, New York, an explosive device detonated under a New York State Police vehicle, severly injuring a state trooper.

Hoax .5%-Threats 1.0% Accidental 1.6% Attempted Incendiary Bombings 4.2% Attempted -Bombings 6.5% Stolen Explosives-10.4% Recovered Explosives-27.3% Hoax .4%-Threats .8%-Accidental 2.2%-Attempted Incendiary Bombings 2.3% Attempted -Bombings 5.7%

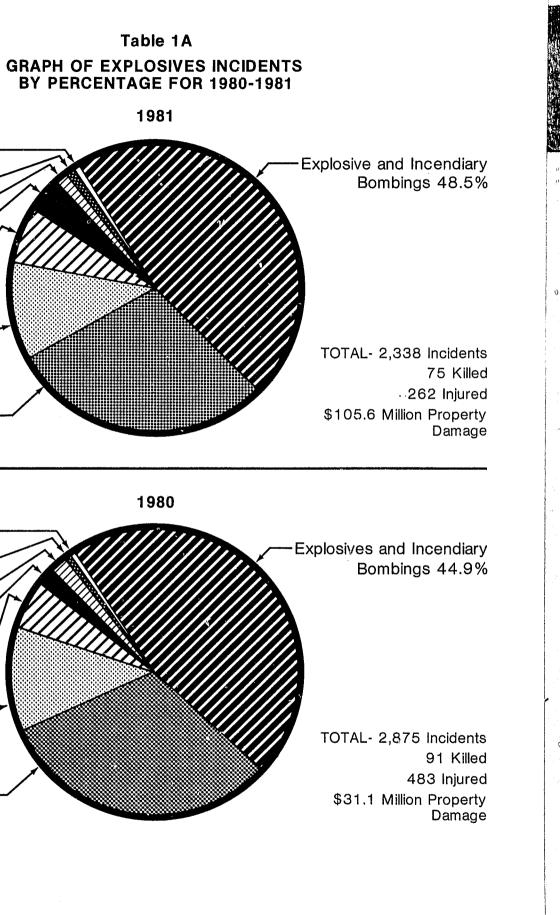
Stolen -Explosives 12.1%

Recovered Explosives-31.6%


the state in the second state

Ť

t.



5



The Bureau of Alcohol, Tobacco and Firearms has expanded its assistance to State and local authorities through the training and implementation of four National Response Teams, located in the Midwest, Northeast, Southeast and Western regions of the United States. These teams, consisting of highly qualified investigators, laboratory/technical support personnel, and State and local cause and origin experts, have the capability of providing a 24-hour response to any location in the country to assist in the investigation of arson or other explosivesrelated incidents of extreme, major proportions. This specialized response concept is the only one of its kind offered by a Federal enforcement agency. These teams are continually activated to respond to significant explosives-related incidents throughout the United States.

A police vehicle bombing in Wenatchee, Washington, on August 13, 1981. There were no deaths or injuries and 8 defendants were prosecuted.

. *

	1	.980	1981				
	Number	Percentage	Number	Percentage			
	922	85.0	805	84.1			
• • •	163	15.0	152	15.9			
• • •	1,085	100.0	957	100.0			
	1	980	1981				
	Number	Percentage	Number	Percentage			
	368	84.0	329	76.9			
• • •	68	16.0	99	23.1			
	463	100.0	428	100.0			
	1,521		1,385	·····			

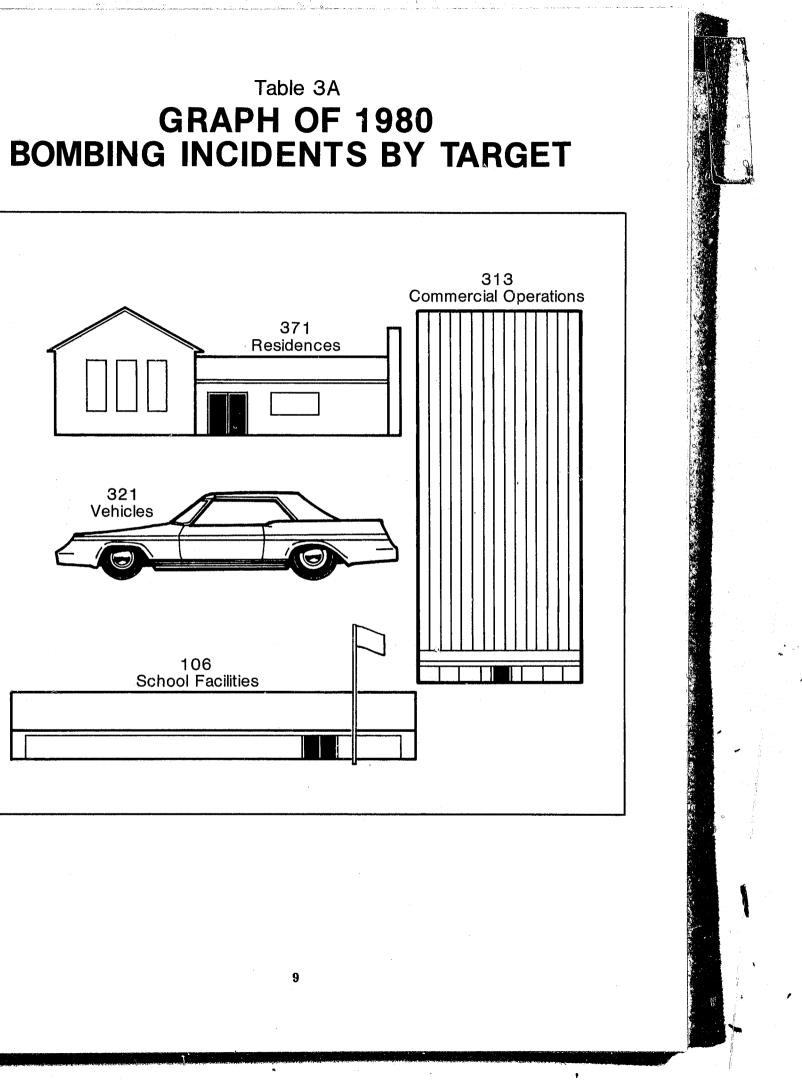
110

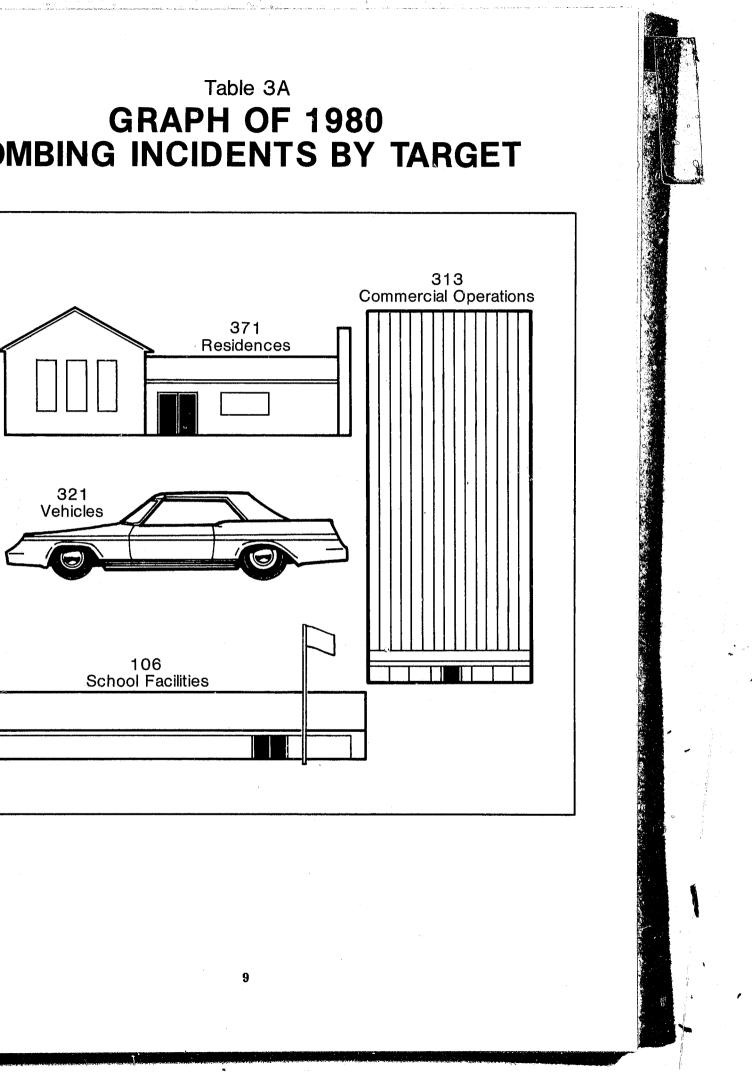
ller and firing/ ^{*Incendiary} devices contained flammable liquid or chemicals and ignitor.



Rank	TABLE 3.—1980 Bombing Incidents by T Target	Total	Percentage of Total
		371	24.4
1.	Residential	321	21.1
2.	Vehicles	313	20.6
3.	Commercial		6.9
4.	Education	106	
5.	Mail Boxes	101	6.6
6.	Open Areas	73	4.8
0. 7.	Utilities	40	2.6
	Police Facilities/Vehicles	29	1.9
8.		19	1.2
9.	Government (Federal)	16	11
10.	Government (State-local)		.9
11.	Banks	14	
12.	Military	8	.5
13.	Airports/Aircraft	3	.2
LU.	Other ¹	107	7.0
	Total	1,521	99.8 ²

*Percentages do not total 100 percent due to rounding. ¹This category includes those incidents which could not be placed in one of the categories provided above.






8

• *

. . .

Rank	Target	Total	Percentage of Total
		303	26.7
1.	Residential	244	21.5
2.	Commercial	184	16.2
3.	Vehicles	80	7.1
4.	Open Areas	65	5.7
5.	Educational	55	4.9
6.	Mail Boxes		2.5
7.	Utilities	28	2.0
8.	Government (State-local)	24	
9.	Police Facilities/Vehicles	18	1.6
10.	Banks	15	1.3
11.	Airports/Aircraft	15	1.3
12.	Government (Federal)	11	.9
13.	Military	3	.3
10.	Other ¹	89	7.8
	Total	1,134	99.9²

This category includes those incidents which could not be placed in one of the categories provided above.

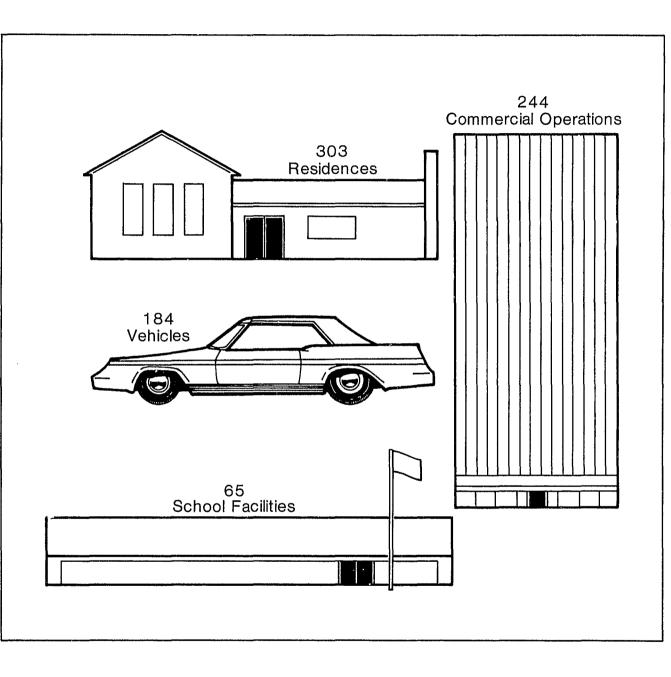


On March 1, 1981, at approximately 5:45 P.M. the manager of a topless bar in Anchorage, Alaska observed & suspicious brown paper bag outside of the premises. At 6:00 P.M. Anchorage Police Officer/Bomb Disposal Officer Bill Felker arrived and initiated disposal procedures. Inside he observed three bottles wrapped in styrofoam, a clock, batteries, and wire. As Officer Felker was lowering the device into the disposal bucket it detonated. He sustained burns to his hands, arms, chest, and face, plus numerous lacerations.

These photos vividly depict the hazards and dangers faced daily by law enforcement personnel involved in render safe procedures.

Table 4A GRAPH OF 1981 BOMBING INCIDENTS BY TARGET

SUT



10

. .

and the second states and the

8.9

TABLE 5.—.							Total In	aidanta
State	Bomb		Incent		<u>Other³</u> 1980 1981		<u>1980</u>	1981
	1980	1981	1980	1981				53
Alabama	13	11	7	5	48	37	68	53 7
Alaska	4	0	0	2	3	5	7 66	31
Arizona	27	16	20	4	19	11		29
Arkansas	5	7	3	1	26	21	34 335	322
California	162	124	105	149	68	49		81
Colorado	28	27	25	40	22	14	75 22	28
Connecticut	7	13	5	2	10	13	22	20 2
Delaware	2	2	0	0	1	0	3 12	6
District of Columbia	7	2	1	2	4	2	60	62
Florida	25	27	17	8	18	27	57	52 52
Georgia	17	15	5	6	35	31		52 4
Hawaii	8	1	1	0	4	3	13 20	4 11
Idaho	15	8	0	0	5	3		
Illinois	97	102	19	16	70	26	186	144 23
Indiana	16	12	15	2	19	9	50	
Iowa	11	8	1	1	7	8	19	17
Kansas	10	10	2	2	16	15	28	27
Kentucky	27	32	12	8	114	82	153	122
Louisiana	4	4	2	0	23	26	29	30
Maine	0	2	1	0	2	1	3	3
Maryland	28	24	14	33	13	9	55	66
Massachusetts	15	13	4	2	14	11	33	26
Michigan	29	28	4	7	11	12	44	47
Minnesota	23	23	1	5	10	4	34	32
Mississippi	4	5	1	2	23	20	28	27
Missouri	41	34	15	8	42	27	98	69
Montana	2	7	0	0	11	16	13	23
Nebraska	4	4	1	0	11	3	16	7
Nevada	19	6	0	2	18	13	37	21
New Hampshire	0	1	0	0	1	0	1	1
New Jersey	29	15	6	6	32	22	67	43
New Mexico	9	18	11	3	15	13	35	34
New York	57	52	11	12	28	24	96	88
North Carolina	22	8	3	2	60	45	85	55
North Dakota	2	5	0	0	6	0	8	5
Ohio	50	45	43	33	51	28	144	106
Oklahoma	10	11	2	6	17	25	29	42
Oregon	14	15	1	5	16	4	31	24
Pennsylvania	34	14	4	2	55	26	93	42
Rhode Island	4	1	1	0	1	3	6	4
South Carolina	14	10	5	2	21	16	40	28
South Dakota	1	3	0	0	2	2	3	5
Tennessee	31	32	20	26	50	30	101	88
Texas	43	19	30	4	83	68	156	91
Utah	11	15	0	0	36	19	47	34
Vermont	0	1	1	0	4	1	5	2
Virginia	19	20	6	8	62	34	87	62
Washington	27	44	2	4	43	34	72	82
West Virginia	31	7	7	3	74	30	102	40
Wisconsin	12	15	Ò	2	7	14	19	31
Wyoming	-6	6	ž	ō	22	14	30	20
wyonning	v	0	-	•				-

TABLE 5.—Expl

State		<u>Bomb</u>	<u>pings¹</u>	<u>Incendiaries²</u>		<u>Other³</u>		<u>Total Ir</u>	<u> Total Incidents</u>	
		1980	1981	1980	1981	1980	1981	1980	1981	
		1	0	0	0	0	. 0	1	0	
Puerto Ri	co	18	33	0	3	1	3	19	39	
Virgin Isl	ands	0	0	0	0	0	0	0	0	
T	'otal	1,085	957	436	428	1,354	953	2,875	2,338	
Bombings.	ng incidents include: Bombings iary incidents include: Actual and TABLE 6.— <i>Bo</i> r	Attempted		and Stolen I	ncidents in Explosives.	clude: Accid	·	r, Threat, R	ecovered	
	1980			unked by	Suite joi		81			
Rank	State	Numbe Incide		Rank		St	ate		nber of idents	
1.	California	162	2	1.	Ca	alifornia .			124	
2.	Illinois	97	7	2.	II	linois			102	
3.	New York	57	7	3.	N	ew York			52	
4.	Ohio	50)	4.	0	hio			45	
5.	Texas		3	5.	W	ashingtor	1,		44	
6.	Missouri			6.	Μ	issouri .			34	
7.	Pennsylvania	34	L	7.	P	lerto Rico			33	
8.	Tennessee	31		8.	K	entucky .			32	
9.	New Jersey)			ennessee			32	
	Michigan)	9.	Μ	ichigan .			28	
10.	Colorado		3	10.	C	olorado .			27	
	Maryland		3		F	orida			27	
¹ Bombir Bombings,			empted			<u></u>				

See footnotes at end of table.

1

. . *

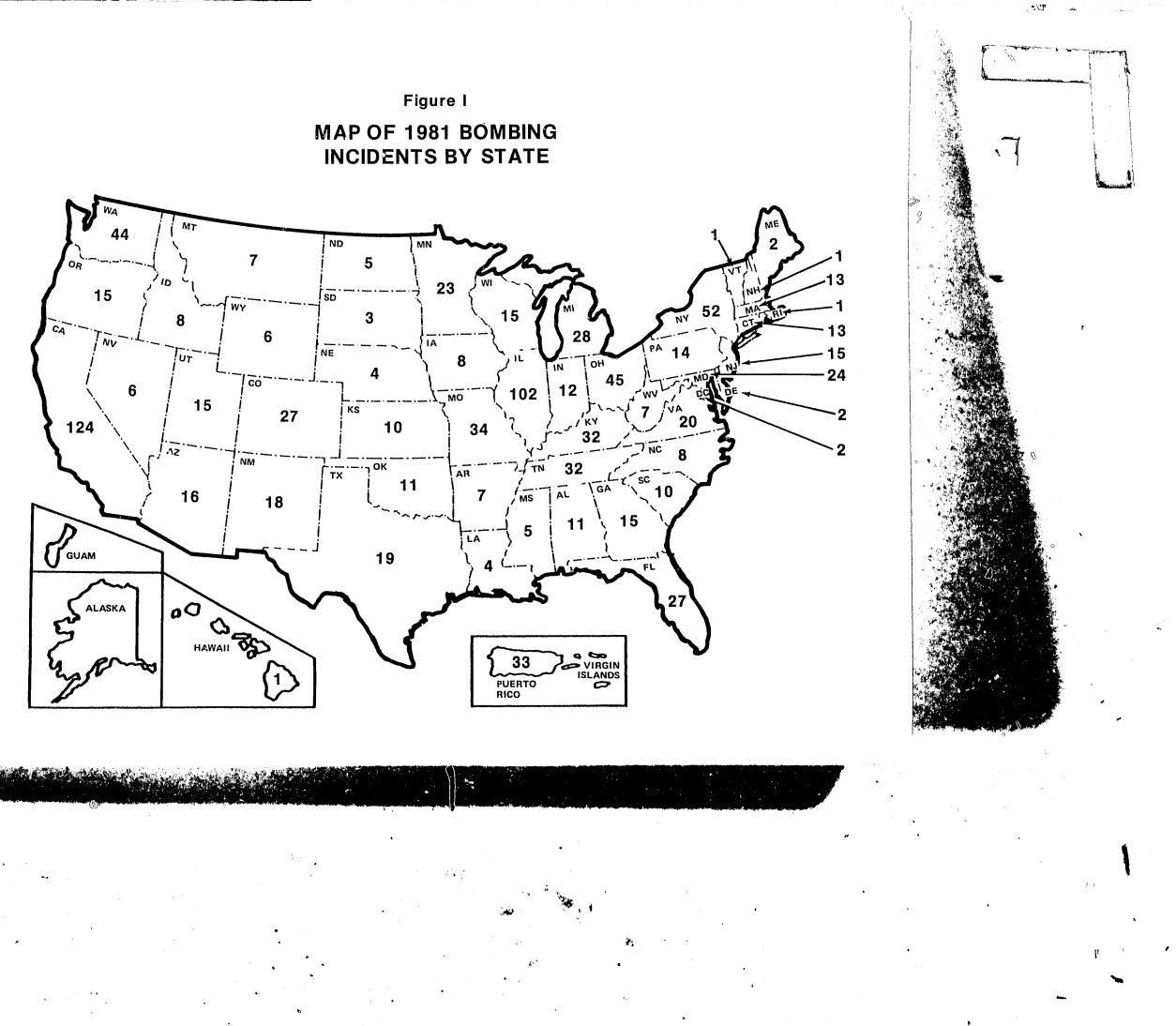
12

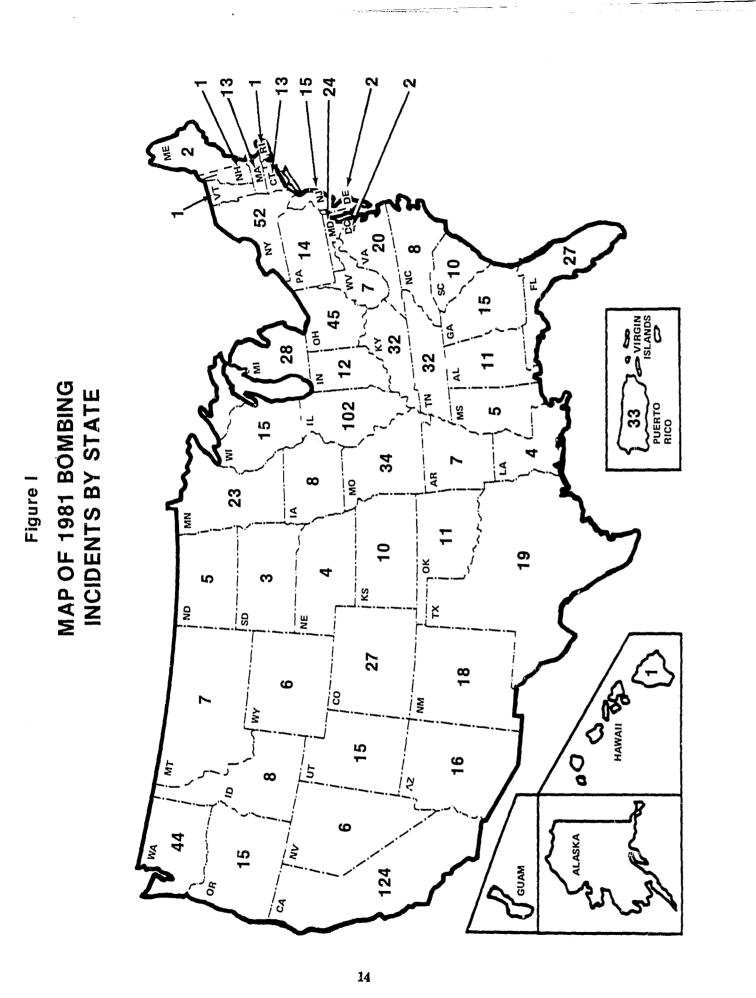
. .

• .*

Bombings ¹		Incendiaries ²		Ot	her ³	Total Incidents		
 1980	1981	1980	1981	1980	1981	1980	1981	
1	0	0	0	0	. 0	1	0	
18	33	0	3	1	3	19	39	
0	0	0	0	0	0	0	0	
1,085	957	436	428	1,354	953	2,875	2,338	







. i

* 1

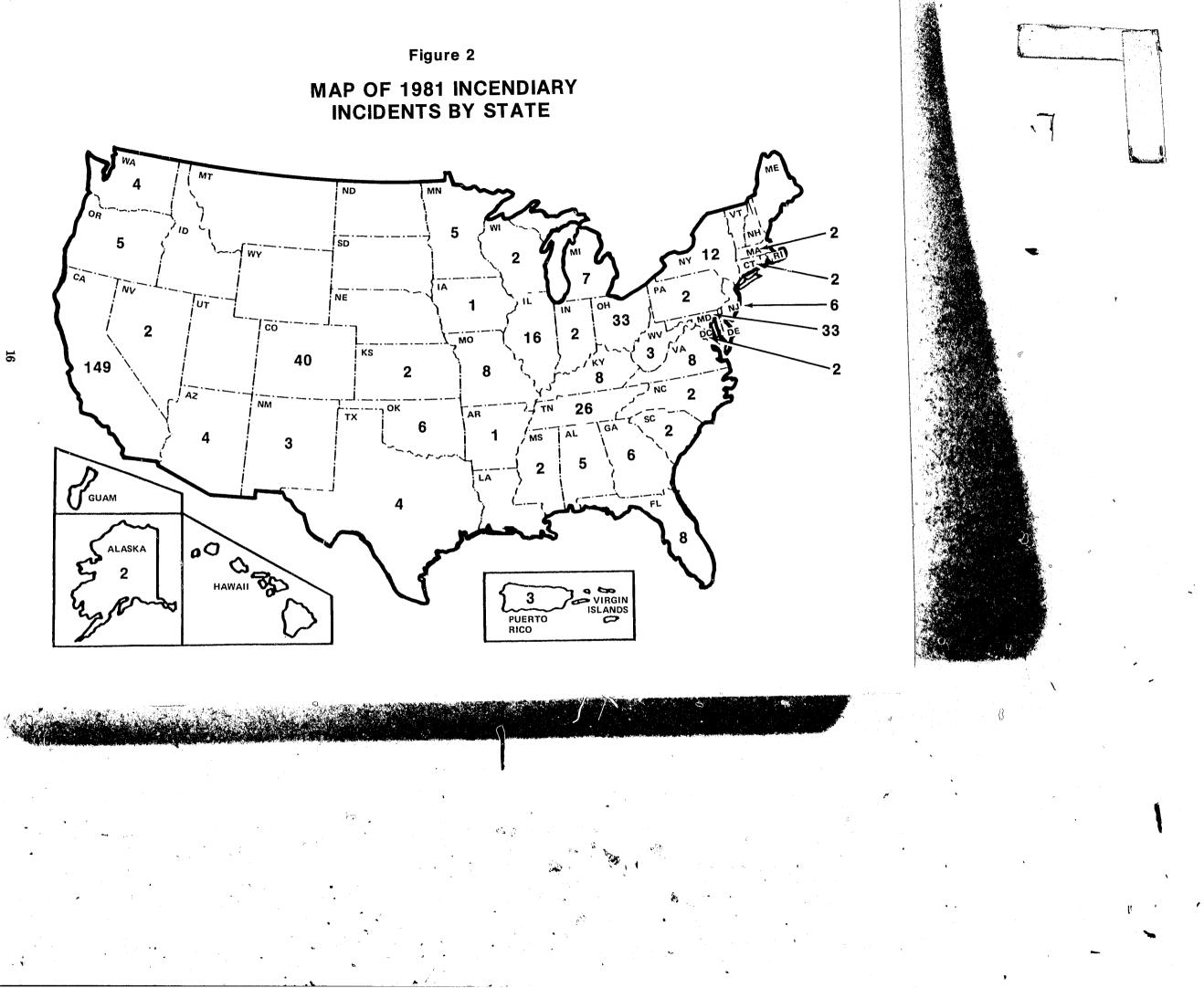
3

	1980		1981					
Rank	State	Number of Incidents	Rank	State	Number of Incidents			
1.	California	. 105	1.	California	149			
2.	Ohio	. 43	2.	Colorado	40			
3.	Texas,		3.	Ohio	33			
4.	Colorado			Maryland	33			
5.	Arizona		4.	Tennessee	26			
	Tennessee		5.	Illinois	16			
6.	Illinois		6.	New York	12			
7.	Florida		7.	Florida	8			
8.	Indiana			Kentucky	8			
	Missouri			Virginia	8			
9.	Maryland		8.	Michigan	7			
10.	Kentucky		9,	Georgia	6			
				New Jersey	6			
)		Oklahoma	6			
		1	10.	Alabama	5			
		[Minnesota	õ			
		ł		Oregon	5			

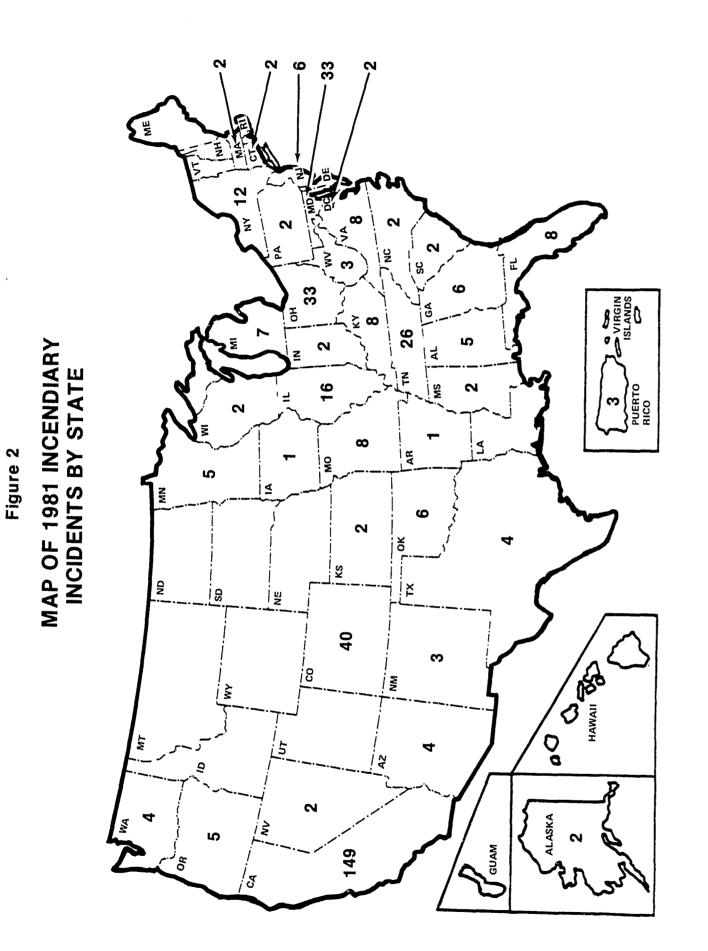
¹Bombing incidents include: Actual and Attempted Incendiary Bombings.

15

,







	[Actual Deto	nations or]	[gnitions]				
	То	tal		-			· Prop	erty
Type Target	Incic	Incidents		No. Killed		njured	Damage ¹	
	1980	1981	1980	1981	1980	1981	1980	1981
Residential	308	303	15	13	52	25	\$ 759.2	\$ 819.8
Commercial	269	244	3	8	37	60	5,174.8	10,273.8
Vehicles	268	184	13	10	35	22	1,426.2	445.3
Police Facilities/Vehicles	10	18		_		2	829.9	65.0
Educational	92	65			35	5	2,450.5	35.8
Government (State/local)	24	24		1	_	4	60.3	. 107.0
Government (Federal)	13	11			1	1	16.2	6.7
Military Installations	6	3	_				5.0	5.4
Utilities	36	28	_	—		_	1,384.3	4.101.2
Banks	12	15		_	2		212.0	294.0
Airports/Aircraft	3	15 ·	_	1	2		122.7	49,500.0
Open Areas	62	80	5	8	24	31	54.2	7.4
Mail Boxes	91	55			1		2.8	1.8
Other	96	89	5		28	11	936.0	472.8
Total	1,290	1,134	41	41	217	161	13,434.1	66,136.0

¹Estimated dollar losses are listed in thousands and are not reported in all incidents.

Mating	Incidents		Property	y Damage ¹	Percentage ²	
Motive	1980	1981	1980	1981	1980	1981
Vandalism	174	124	\$ 590.0	\$ 64.3	41.0	36.9
Revenge	147	95	472.2	400.9	34.7	28.3
Protest	38	40	670.7	53,686.5	8.9	11.9
Extortion	23	32	3,098.9	379.4	5.4	9.5
Labor Related	18	21	1,156.2	228.7	4.3	6.2
Homicide	11	12	108.6	334.7	2.6	3.6
Insurance Fraud	6	8	312.0	1,139.5	1.4	2.4
Suicide	7	4	1.4	1.0	1.7	1.2
Unknown ³	498	469	3,522.4	7,423.1	t	
Total	922	805	9,932.4	63,658.1	100.0	100.0

¹Estimated dollar losses are listed in thousands. Amount of property damage was not reported in all incidents. ³These percentages do not reflect 498 incidents in 1980 and

16

TABLE 8.—Bombings by Specific Targets for 1980-1981

TABLE 9.—Bombing Incidents by Motive, Including Property Damage for 1980-1981

469 incidents in 1981 for which the motive was undetermined. This category reflects those incidents where the motive was undetermined.

1

No VE

TABLE 10.—Incendiary Bombing Incidents by Motive, Including Property Damage for 1980-1981

Mating	Number of Incidents		Property	Damage ¹	Percentage ²	
Motive	1980	1981	1980	1981	1980	1981
Revenge	117	81	\$ 99.6	\$ 146.3	63.2	58.7
Vandalism	34	29	2,420.1	6.1	18.4	21.0
Labor Related	10	15	45.6	63.5	5.4	10.9
Protest	10	8	21.9	11.2	5.4	5.8
Insurance Fraud	8	2	171.0	45.0	4.3	1.4
Extortion	4	2	2.7		2.2	1.4
Homicide	2	· · ·	30.0		1.1	
Suicide	_	1				.7
Unknown ^a	183	191	711.6	2,205.7	-	
Total	368	329	3,502.5	2,477.8	100.0	100.0

¹Estimated dollar losses are listed in thousands. Amount of property damage was not reported in all incidents. ³These percentages do not reflect 183 incidents in 1980 and

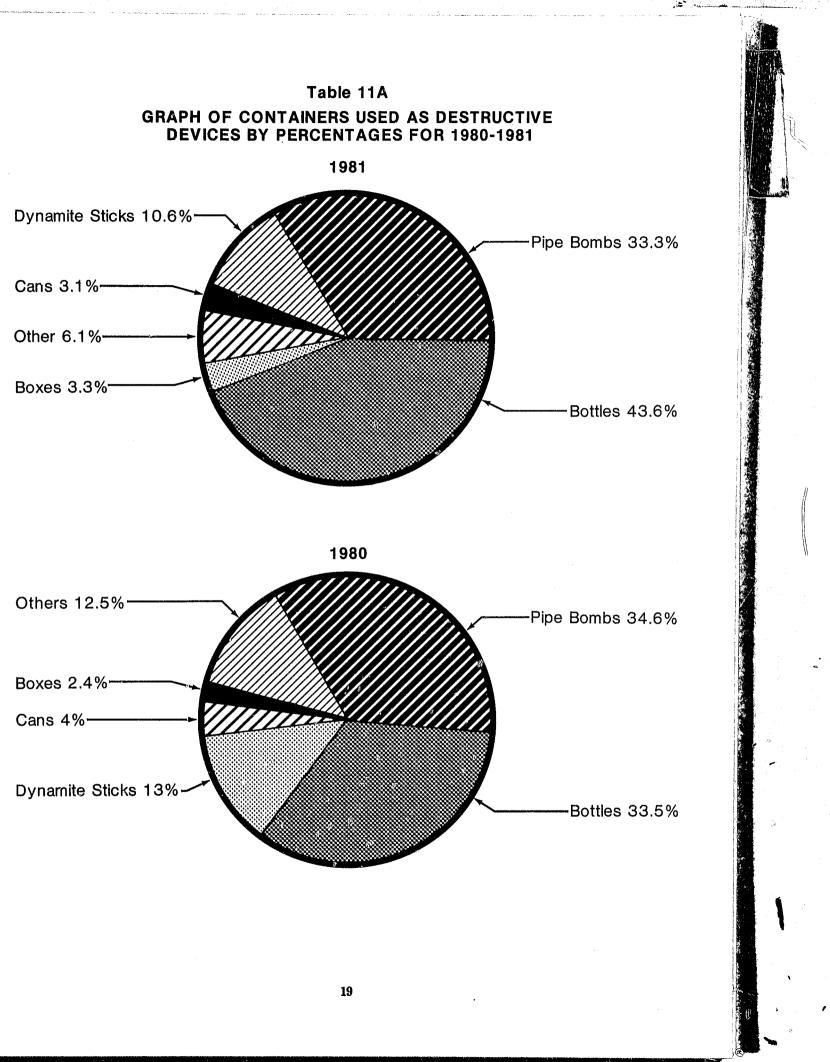
TABLE 11.—Types of Containers Used as Destructive Devices for 1980-1981

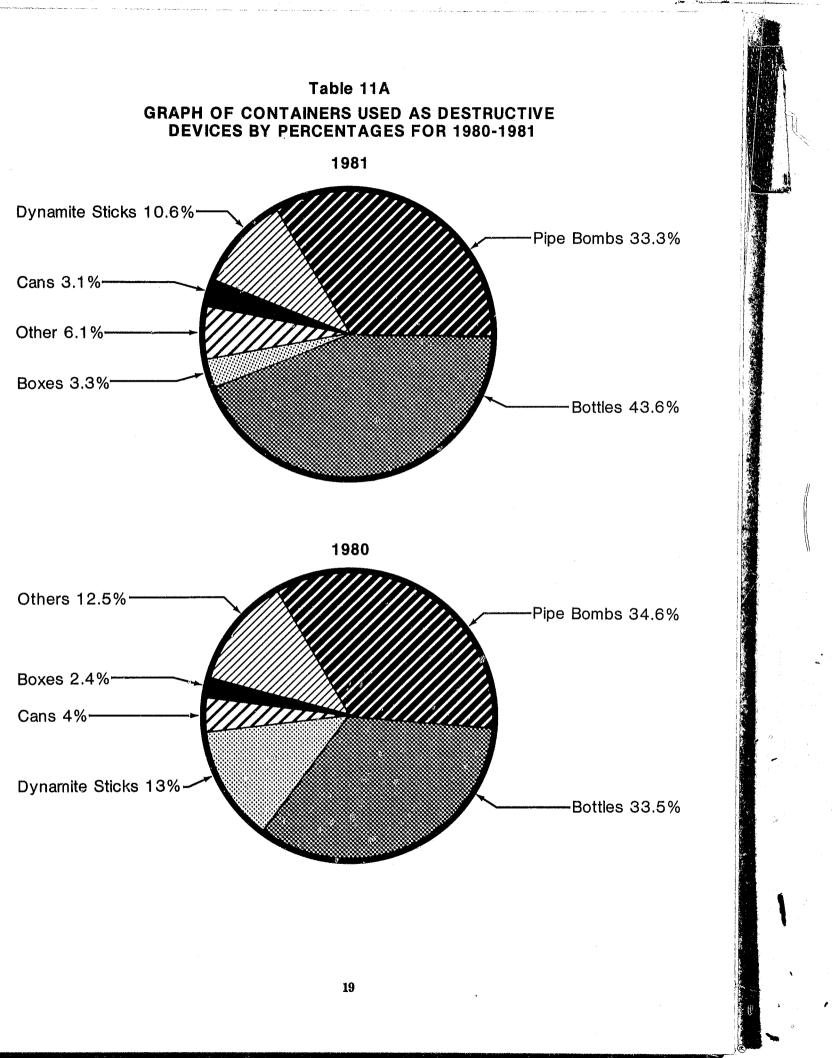
Type of Container	Nur	nber	Percentage ¹		
Type of Container	1980	1981	1980	1981	
Pipe	427	352	34.6	33.3	
Bottle	414	460	33.5	43.6	
Dynamite Sticks	161	112	13.0	10.6	
Can	50	33	4.0	3.1	
Cardboard/Metal Boxes	29	35	2.4	3.3	
Other	154	64	12.5	6.1	
Unknown	286	329			
Total Containers	1,521	1,385	100.0	100.0	

'These percentages do not include 286 incidents in 1980 and 329 incidents in 1981 for which the type of container was undetermined.

1

. . '





- 1

ALCONTRACT OF A CONTRACT

TABLE 12.—Types of Explosive Filler Contained Within Destructive Devices for 1980-19	e Devices for 1980–1981
--	-------------------------

	Nur	nber	Percentage	
Type of Filler	1980	1981	1980	1981
Flammable Liquid	423	331	36.8	35.9
Dynamite	197	168	17.1	18.2
Black Powder	163	129	14.1	14.0
Smokeless Powder	152	125	13.2	13.6
Photoflash Powder and/or Fireworks	71	64	6.2	6.9
Military Explosives	57	40	4.9	4.3
Match Heads	28	19	2.4	2.1
Chemical	13	5	1.1	.5
TNT	1	3	.1	.3
C4		6	-	.6
Blasting Agent	6	5	.5	.5
Other	42	26	3.6	2.8
Unknown	368	464		
Total Filler	1,521	1,385	100.0	99.7

¹These percentages do not include 368 incidents in 1980 and 464 incidents in 1981 for which the type of filler was

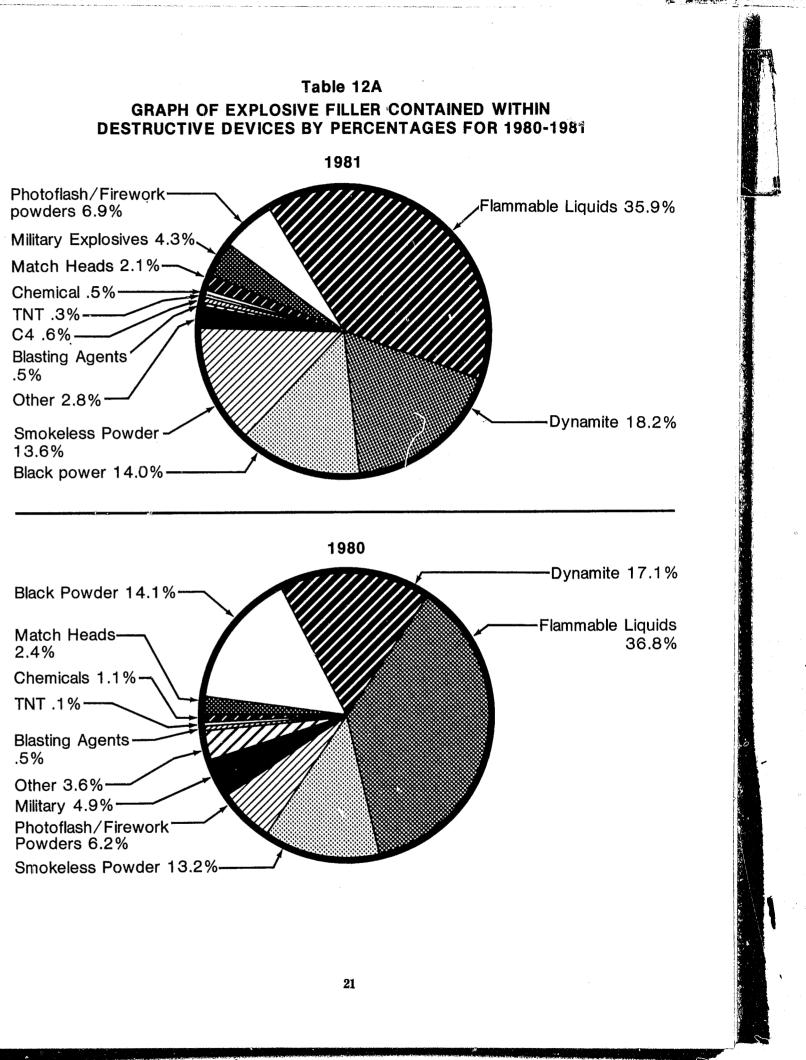
¥

. . .

*

undetermined.

²Percentages do not total 100 percent due to rounding.



- <u>6</u>)

. i

• *


	[A	ctual Detonation	ls]				
Month	Bombings		Incen	Incendiary		<u> </u>	
	1980	1981	1980	1981	.1980	1981	
January	105	84	32	27	137	111	
February	75	67	30	26	105	93	
March	64	63	32	23	96	86	
April	75	74	20	36	105	110	
May	89	76	36	29	125	105	
June	99	72	30	24	129	96	
July	105	82	43	26	148	108	
August	60	75	28	32	88	107	
September	70	57	31	32	101	89	
October	63	64	26	27	89	91	
November	59	38	29	29	88	67	
December	58	53	21	18	79	71	
Totals	922	805	368	329	1,290	1,134	


TABLE 14.—Accidental Explosions by Specific Targets for 1980-1981


	Tot Incid		No. K	Gillod	No. In	inrod		perty nage ¹
Type Target	1980	1981	1980	1981	1980	1981	<u>1980</u>	1981
Commercial	30	20	34	27	160	65	\$13,935.2	\$38,025.0
Vehicles	6	3	3	4	2	10	· -	505.3
Residential	8	9	4	_	5	17	20.0	379.0
Educational	1	1	1	2	33	2	3,000.0	_
Utilities	1			—	7		· —	
Open Area	8	2	2		7	4		_
Government (State/local) .		1			-	3		50.0
Military Installations	1		3	_	1			_
Other	9	1	3	1	51		800.0	500.0
Total	64	37	50	34	266	101	17,755.2	39,459.5


¹Estimated dollar losses are listed in thousands. Amount of prop-erty damaged was not reported in all incidents.


1 1












. .



WARNING:

THEFTS OF EXPLOSIVE MATERIALS MUST BE REPORTED TO THE U.S. **GOVERNMENT.*** ANYONE POSSESSING STOLEN EXPLOSIVES IS SUBJECT TO **IMPRISONMENT AND/OR FINE** UNDER FEDERAL LAW

*Report all thefts to the Bureau of Alcohol, Tobacco and Firearms toll free 800-424-9555. From Alaska, Guam, Hawaii, Puerto Rico, and the Virgin Islands call collect 202-566-7143.

The legislative history of Title XI of the Organized concern for public safety. Crime Control Act of 1970 indicated a primary concern The information reported to ATF relative to stolen or for the theft or loss of explosive materials because of the recovered explosives is subsequently computerized in potential criminal misuse of such stolen explosive mathe Treasury Enforcement Communications System terials and the inherent dangers to public safety. Conse-(TECS), and thereby readily retrievable to support the quently, in 1976, ATF initiated "Project SEAR" various objectives of the project. To facilitate the (Stolen Explosives and Recoveries) in an effort to comreporting of a theft, loss, or recovery of explosive bat the problem of explosives thefts and losses: to aid in materials, and to expedite the investigation of such inthe recovery of such materials; to determine trends and cidents, ATF has established a toll free telephone establish patterns of thefts; and to assist State, local, number (800-424-9555) that may be utilized by liforeign, or other Federal agencies in the investigation of censees, permittees, carriers, or any person having explosives-related incidents. In addition, appropriate inknowledge of a loss or theft of explosives. formation regarding stolen explosives is provided to the licensed explosives industry in furtherance of a mutual

thefts as compared to 26.8% for permittees, 11.9% for manufacturers, and 7.8% for dealers. During 1981, ATF and/or other law enforcement agencies recovered 39,007 pounds of explosives through seizures, abandonments, and/or undercover purchases. In 1981, ATF identified 90 incidents of recovered stolen explosives involving 11,142 pounds of explosives, 5,835

During 1981, there were 243 stolen explosives incidents reported to ATF. This represents a 30% decrease over the 349 incidents reported for 1980. The combined thefts in 1981 totaled 48,917 pounds of explosives, 80,356 feet of detonating cord/safety fuse and 33.990 blasting caps.

Locks cut or pried were the primary entry method into storage facilities. Kentucky reported the most thefts blasting caps and 13,970 feet of detonating cord/safety with 25. Nonlicensed users accounted for 53.5% of the fuse.

Background

Highlights

TABLE 15.—Quantity of Explosives Stolen by General and S	Specific Types for 1980	-1981		
	Amount Stolen			
Type—General	1980	1981		
High Explosives	112,157 lbs.	23,292 lbs.		
Low Explosives	1,179 lbs.	1,589 lbs.		
Blasting Agents	51,168 lbs.	24,036 lbs.		
The Specific	Amount	Stolen		
Type-Specific	1980	1981		
Blasting Agents	51,168 lbs.	24,036 lbs.		
Dynamite	107,453 lbs.	21,317 lbs.		
Black Powder	772 lbs.	325 lbs.		
Military Explosives	93 lbs.	20 lbs.		
Primer	2,681 lbs.	1,461 lbs.		
Boosters	1,851 lbs.	494 lbs.		
TNT	79 lbs.	0		
Smokeless Powder	307 lbs.	973 lbs.		
Other ¹	100 lbs.	291 lbs.		
Grenades	90 each	40 each		
Blasting Caps	87,664 each	33,990 each		
Det. Cord/Safety Fuse/Ignitor Cord	148,117 feet	80,356 feet		
Total Explosives Stolen	1980	1981		
Pounds of Explosives	164,504 lbs.	48,917 lbs.		
Det. Cord/Safety Fuse/Ignitor Cord	148,117 ft.	80,356 ft.		
Blasting Caps	87,664 each	33,990 each		

'Other specific types of explosives were identified and combined in this category due to the small quantities involved.

TABLE 16.—Explosives Thefts by Method of Entry—Number of Incidents and Percentages for 1980-1981

	Nun	nber	Percentage ¹	
Entry Method		1981	1980	1981
Locks Cut	57	46	24.0	26.6
Locks Pried	39	16	16.5	9.2
Door Pried	16	10	6.8	5.8
Key	19	15	8.0	8.7
Wall Entry	12	4	5.1	2.3
Roof Entry	4	3	1.7	1.7
Vent Entry	5	5	2.1	2.9
Window Entry	4	1	1.7	.6
Floor Entry	1	1	.4	.6
Door Blown	2	1	.8	.6
Other	78	71	32.9	41.0
Unknown ²	112	70		
Total	349	243	100.0	100.0

¹These percentages do not include 112 incidents in 1980 and the 70 incidents for 1981 where the method of entry was undetermined.

- Q

.

,

A

	unds, and E Number of		s by Quantity Explosiv	for 1980-1981 res (lbs.)	Blasti	ng Caps
State	1980	1981	1980	1981	1980	1981
			· · · · · · · · · · · · · · · · · · ·		505	849
Alabama	9 3	11 2	338 374	1,760 603	0 0	049
Alaska	-	2	953	350	332	20
Arizona Arkansas		2	41	104	1,746	372
California	10	14	5,082	1,067	1,708	901
Colorado		7	283	581	1,425	700
Connecticut		3	0	5	4,449	20
Delaware	-	Õ	Ō	0	0	0
District of Columbia		Ō	0	0	0	0
Florida		3	51	1,435	0	0
Georgia	8	5	242	283	781	0
Hawaii	1	0	550	0	0	0
Idaho		2	150	50	0	250
Illinois		5	700	556	47	50
Indiana		2	438	118	530	2,067
Iowa		2	71	1,450	50	100
Kansas		6	2,102	400	30	894 6 854
Kentucky		25	41,405	20,796	12,069 186	6,854 597
Louisiana		11	400	1,246 0	190	097
Maine		0 1	2 90	496	456	0
Maryland	-	2	160	100	-100 0	ő
Massachusetts		1	0	0	ŏ	ð
Minnesota		2	281	51	43	725
Mississippi		5	2,360	624	394	67
Missouri		5	10,569	385	2,655	312
Montana	-	12	4,405	206	790	451
Nebraska		0	, 0	0	0	0
Nevada	-	3	1,507	67	444	979
New Hampshire		0	0	0	0	0
New Jersey		4	138	454	166	0
New Mexico	. 6	2	1,659	4,170	3,031	50
New York	. 4	1	325	14	419	0
North Carolina	2	7	549	1,365	1,158	1,427
North Dakota	. 1	. 0	150	0	0	1 001
Ohio		5	21,913	645	2,674	1,361
Oklahoma		3	145	775 150	715 2,220	1,148 0
Oregon		13	4,272 1,906	1,411	1,049	2,110
Pennsylvania		13	1,900	300	1,040	524
Rhode Island		2	0	74	833	3
South Dakota		Ő	Ö	0	0	ŏ
Tennessee	•	8	3,207	1,356	1,025	712
Texas	~ "	17	1,307	2,187	1,560	501
Utah		9	1,018	512	3,207	1,059
Vermont	•	Ō	440	0	74	0
Virginia		10	2,555	851	20,150	5,911
Washington		8	5,839	301	1,294	538
West Virginia		10	44,043	1,205	19,419	2,178
Wisconsin		4	1,900	374	0	100
Wyoming	. 9	4	576	340	29	160
Guam	. 0	0	0	0	0	0
Puerto Rico	. 1	0	8	0	1	0
Virgin Islands	. 0	0	0	0	0	0
Total	. 349	243	164,504	48,917	87,664	33,990
10001		~ ~~		,		

26

TABLE 17.—Stolen Explosives by State Showing Number of Incidents, Explosives Stolen in Pounds, and Blasting Caps by Quantity for 1980–1981

,

TABLE 18.—Stolen Explosives	Ranked by To	n Ten States	for 1980-1981

T

,>:

¥ 1

1

.

...

	1980			1981		
Rank	State	Number of Incidents	Rank	State	Number of Incidents	
1.	Kentucky	29	1.	Kentucky	25	
2.	Texas	27	2.	Texas	17	
3.	West Virginia	23	3.	California	14	
4.	Pennsylvania	19	4.	Pennsylvania	13	
5.	California		5.	Montana	12	
6.	Washington	17	6.	Louisiana	12	
7.	Viginia	. 15	0. 7	Alabama	11	
8.	Tennessee	13	8.	Virginia	10	
9.	Missouri	12	9.	Wost Virginia	10	
10.	Utah	. 12	10.	West Virginia Utah	10	

TABLE 19.—Number and Percentage of Total Stolen Explosives Incidents by Month for 1980-1981

Month	1	.980	1981		
	Number	Percentage	Number	Percentage	
January	26	7.4	24	9.9	
Pebruary	25	7.2	16	6.6	
	32	9.2	22	9.0	
April	35	10.0	15	6.2	
Лау	35	10.0	18	7.4	
une	44	12.6	25	10.3	
uly	29	8.3	21	8.6	
ugust	29	8.3	27	11.1	
eptember	29	8.3	23	9.5	
ctober	25	7.2	20	8.2	
ovember	23	6.6	18	7.4	
ecember	17	4.9	14	5.8	
Total	349	100.0	243	100.0	

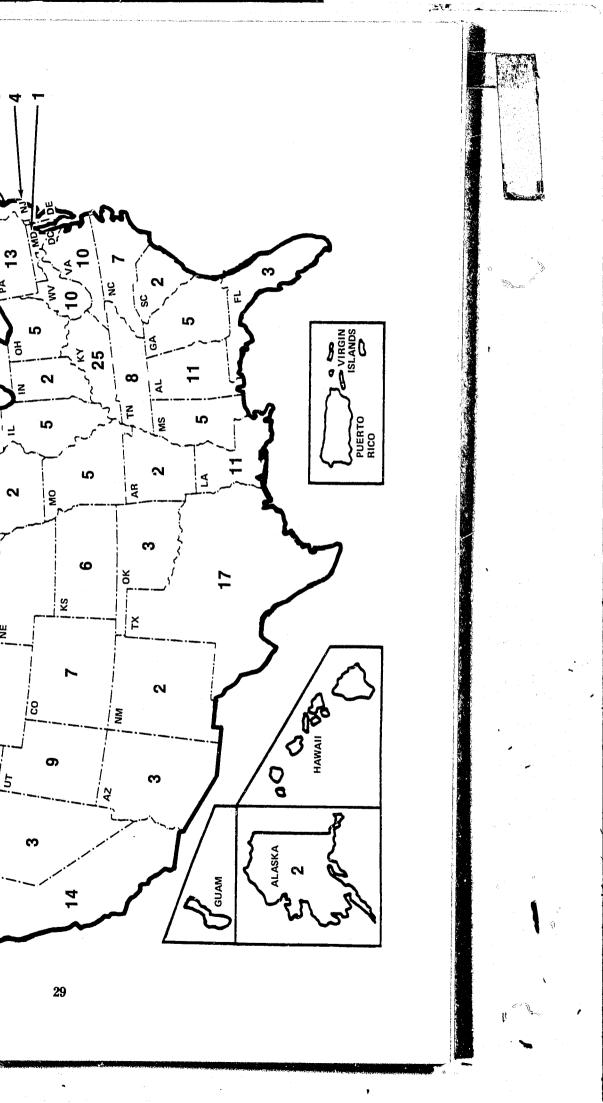
<u>т</u> ю 4 2 MAP OF 1981 EXPLOSIVE THEFT INCIDENTS BY STATE 2 < 2 ig 1 4 12 ;5 2 9 ω ž

Figure 3

28

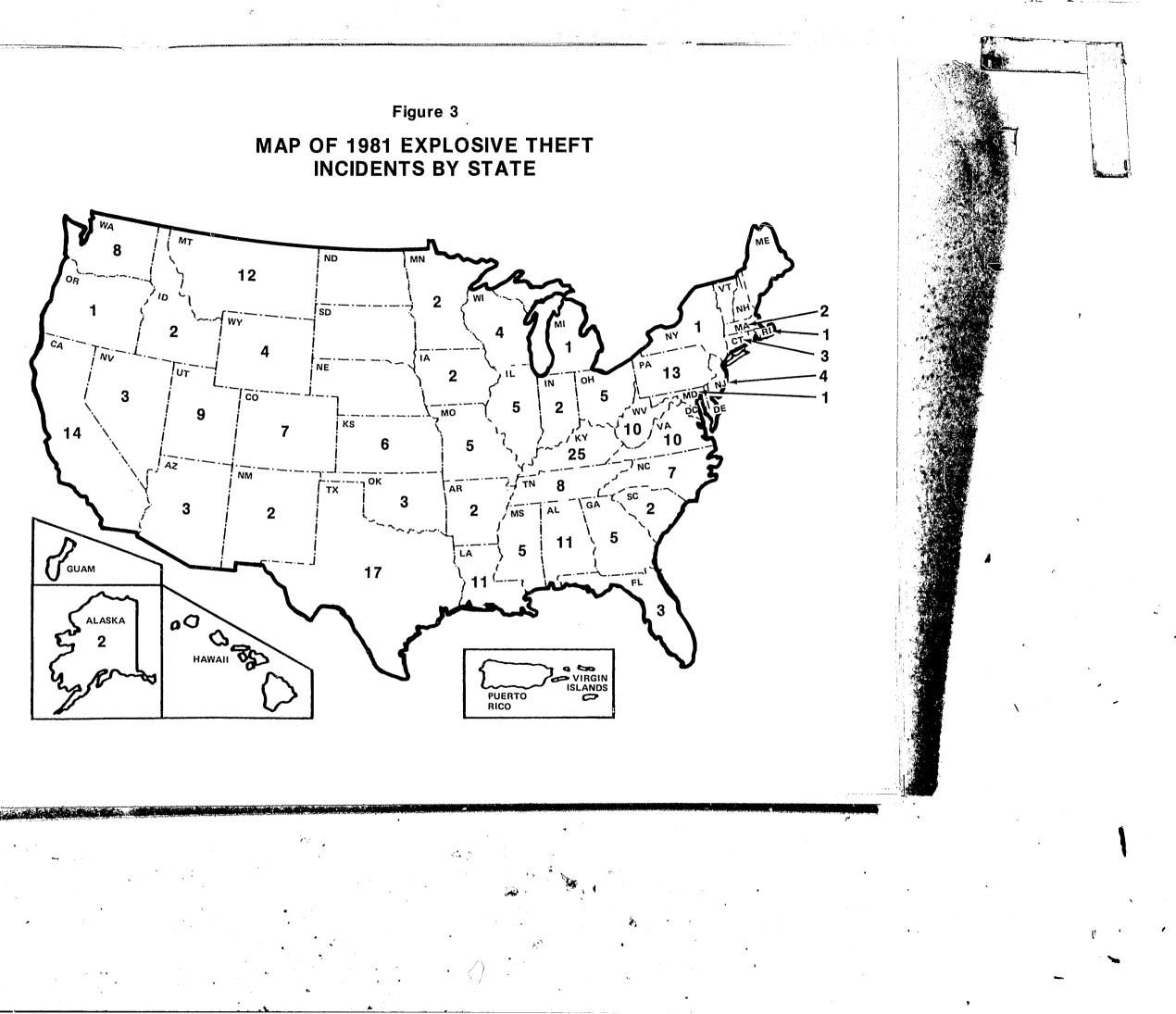
. •

• •





INCIDENTS BY STATE



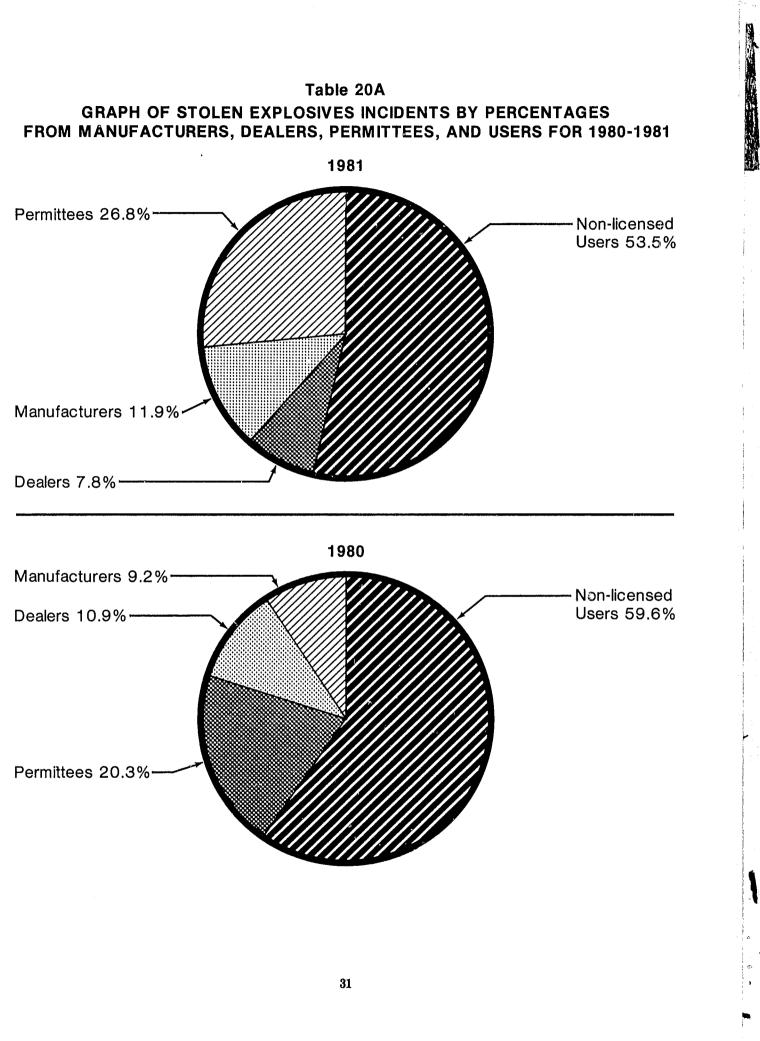
29

2.1

TABLE 20.—N From Manufa	fumber and Percentag octurers, Dealers, Perm	e of Stolen Expl nittees, and User	osives Incidents s for 1980–1981		
Type of License	Number of Thefts	Percentage	Number of Thefts	Percentage	
	1980		1981		
Manufacturers	. 32	9.2	29	11.9	
Dealers	. 38	10.9	19	7.8	
Permittees	. 71	20.3	65	26.8	
Users (Nonlicensed)	208	59.6	130	53.5	
Total	. 349	100.0	243	100.0	



These series of photographs are surveillance photos of 3 men in the process of stealing 1500 pounds of dynamite from a bunker in Inwood, West Virginia.



- 1822

•

1

Type—General	Amount 1	Amount Recovered		
	1980	1981		
High Explosives	90,634 lbs.	25,473 lbs		
Low Explosives	991 lbs.	712 lbs		
Blasting Agents	27,744 lbs.	12,822 lbs.		
Type—Specific	Amount I	Recovered		
	1980	1981		
Blasting Agents	27,744 lbs.	12,822 lbs.		
Dynamite	87,653 lbs.	24,546 lbs.		
Sinokeless Powder	45 lbs.	114 lbs.		
Multary Explosives	182 lbs.	407 lbs.		
Boosters	2,425 lbs.	377 lbs.		
Black Powder	433 lbs.	19 lbs.		
	106 lbs.	95 lbs.		
	513 lbs.	79 lbs.		
Potassium Chlorate	0	500 lbs.		
	268 each	47 lbs		
RDX	0	1 lb.		
Grenades	136 each	96 eac		
Blasting Caps	37,690 each	11,386 eacl		
Det. Cord/Safety Fuse/Ignitor Cord	120,561 feet	48,375 feet		
Total Explosives Recovered	1980	1981		
Pounds of Explosives	119,369 lbs.	39,007 lbs.		
Det. Cord/Salety Fuse/Ignitor Cord	120,561 feet	48,375 feet		
Blasting Caps	37,690 each	11,386 eacl		

¹Other specific types of explosives were combined in this category due to the small quantities involved.

TABLE 22.—Recovery of Stolen Explosives for 198 Volume		
	1980	1981
Safety Euro/Deteration Quel	123 2,961 lbs. 0,416 each 7,264 feet	90 11,142 lbs. 5,835 each 13,970 feet

'Explosives that have been reported to ATF as stolen.

. "

Ohehe	Number of Incidents		Explosiv	<u>res (lbs.)</u>	Blasting Caps		
State	1980	1981	1980	1981	1980	1981	
Alabama	36	26	607	931	224	1,188	
Alaska		3	0	4	0	34	
Arizona		8	905	497	3,892	418	
Arkansas		17	755	527	393	128	
California		30	3,615	1,232	1,245	127	
Colorado			1,793	81	1,977	141	
Connecticut		9	1,793	72	283	92	
		9 0	0	12	200		
Delaware District of Columbia	0	0	0	0	0	(
		-	•	•	•		
Florida		24	63 705	2,967	169	25	
		25	705	3,127	210	38	
Hawaii		2	0	0	0]	
(daho		0	91	0	1,437	(
[llinois		18	1,024	2,280	122	163	
[ndiana		5	518	11	273	(
lowa		6	6	1,596	77	40	
Kansas		8	70	162	52	21	
Kentucky		53	18,464	2,786	1,879	2,042	
Louisiana		14	726	930	170	519	
Maine	1	1	0	2	0	•	
Maryland	8	8	49	502	20	4	
Massachusetts	11	4	14	8	5	4	
Michigan	9	10	112	295	14	44	
Minnesota	5	2	142	0	131	(
		14	417	318	154	19	
Missouri 🔭	27	20	632	325	1,658	24	
Montana		4	500	26	0	10	
Nebraska		2	124	O	5	(
Nevada		9	1,905	415	791	(
New Hampshire		ō	0	0	Ō	(
New Jersey		16	78	2	652	3	
New Mexico		10	529	1,113	1,204	104	
New York		8	285	67	438	10	
North Carolina		38	886	2,640	412	55	
North Dakota	-10 5	0	355	2,040	412	00	
		22	21,941	249	1,819	14	
Ohio		22	1,228	89	78	21	
Oklahoma	10	3		09 Q		21	
		•	2,315		6,241		
Pennsylvania	32	12	44,092	914	836	664	
Rhode Island		1	0	300	0	524	
South Carolina		13	258	124	644	7	
South Dakota		2	10	4	15	1	
Tennessee		22	1,382	959	3,293	32	
Fexas		49	2,834	11,514	1,608	56'	
Utah		7	983	208	2,703	19	
Vermont		1	27	1	0		
Virginia		1 9	895	282	483	119	
Washington		25	3,513	277	881	83	
West Virginia		19	3,969	471	1,117	90	
Wisconsin		10	423	254	0		
Wyoming		9	127	436	61	8	
Guam		0	0	0	0		
Puerto Rico		Ō	Ō	Ō	Ō		
Virgin Islands		ŏ	Ŏ	Õ	Ŏ	(
Total				39,007	37,690	11,38	
	10/10/	637	119,369	20 007	V7 200	11 90/	

'This category includes explosives seized, abandoned, and purchased (undercover).

TABLE 23.—Recovered Explosives by State Showing Number of Incidents, Explosives Recovered in Pounds, and Blasting Caps by Quantity for 1980-1981¹

5

1

Rank	State	Number of incidents	Rank	State	Number of incidents
	1980			1981	
1.	Kentucky	. 82	1.	Kentucky	53
2.	Illinois	~ ~ /	2.	Texas	49
3.	Texas	. 50	3.	North Carolina	38
	West Virginia	. 50	4.	California	30
4.	North Carolina	. 48	5.	Alabama	26
5.	California		6.	Washington	25
	Virginia			Georgia	25
6.	Ohio	. 41	7.	Florida	24
7.	Alabama	. 36	8.	Ohio	22
8.	Pennsylvania			Oklahoma	22
	Tennessee	. 32		Tennessee	22
9.	Missouri		9.	Missouri	20
10.	New Jersey		10.	New Jersey	19
	-	ľ		West Virginia	19

 TABLE 25.—Number of Recovered Explosives Incidents by Month for 1980-1981

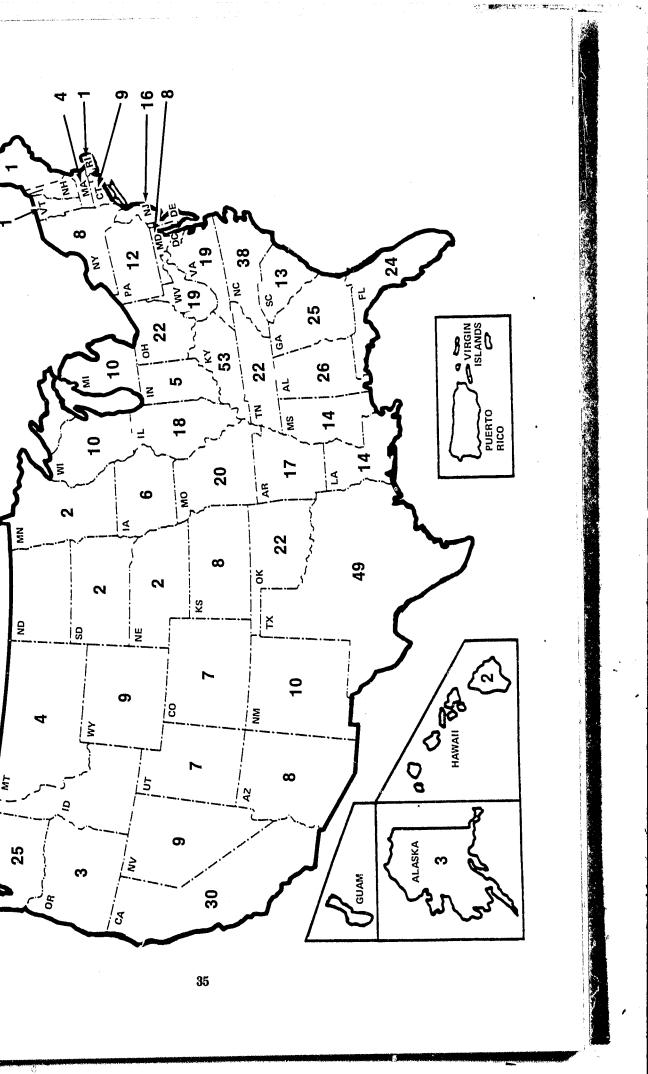
Month]	.980	1981		
Wonth	Number Percentage		Number	Percentage	
January	95	10.5	58	9.1	
February	57	6.3	51	8.0	
March	82	9.0	¢ 52	8.2	
April	67	7.4	66	10.4	
May	93	10.2	55	8.6	
June	93	10.2	72	11.3	
fuly	86	9.5	34	5.3	
August	68	7.5	75	11.8	
September	70	7.7	52	8.2	
October	73	8.0	54	8.5	
November	65	7.2	38	5.9	
December	59	6.5	30	4.7	
Total	908	100.0	637	100.0	

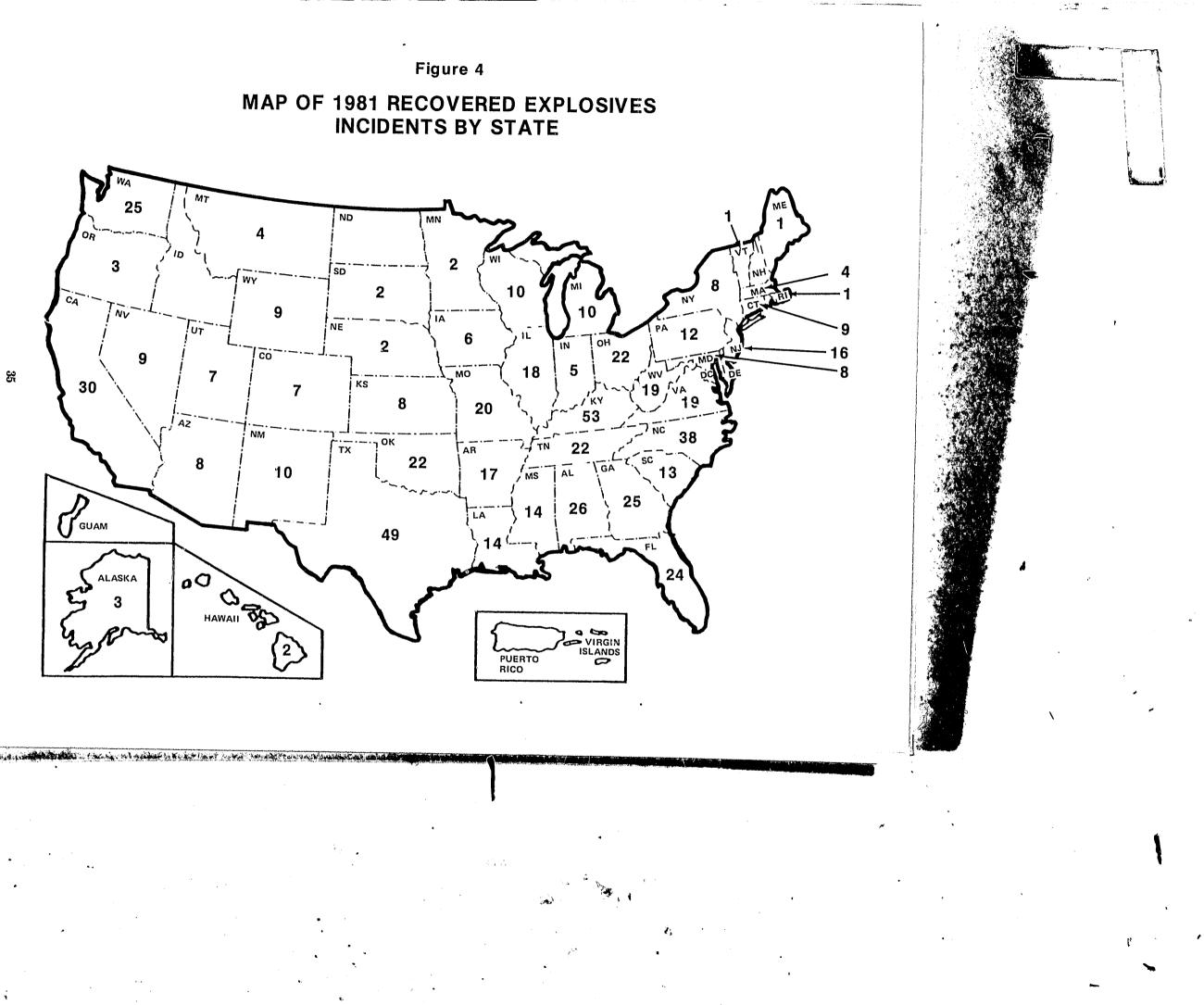
MAP OF 1981 RECOVERED EXPLOSIVES INCIDENTS BY STATE


MA

Figure 4

• •







ATF's investigative jurisdiction in arson crimes emanates from the statutory enforcement responsibilities defined in chapter 40 of Title 18, U.S.C. (i.e., Title XI of the Organized Crime Control Act of 1970); and chapter 53 of Title 26, U.S.C. (i.e., Title II of the Gun Control Act of 1968).

Arson incidents perpetrated by the use of destructive devices, incendiary devices, explosives or accelerants with explosive potential may often include violations of "Title II" or "Title XI," or a combination of both. For example:

- 1. Under Title II of the Gun Control Act of 1968 (Title 26 U.S.C., section 5845(f)), a "destructive device" is defined as any explosive or incendiary bomb or similar device, or any combination of parts from which a destructive device may be readily assembled. Such "destructive devices" must be registered with ATF (in the same fashion as a machinegun, sawed-off shotgun, etc.) and in the absence of that required registration, the possessor(s) of the "device" is in violation of the law. The "molotov cocktail" is a good example of an incendiary destructive device covered under this section of the statute.
- 2. Under Title XI of the Organized Crime Control Act of 1970 (Title 18 U.S.C., chapter 40, section 844(j)), the definition of an "EXPLOSIVE" covers generic explosive materials (i.e., dynamite), certain incendiary devices, AND any chemical compound (such as gasoline), combined with oxidizing units (air), that causes (or may cause) an EXPLOSION if ignited by fire or some other means of detonation. The additional element required by this statute is that the TARGET of the arson (explosives) related incident must be connected with INTERSTATE or foreign commerce. Hence, if such, "EXPLOSIVES" are used to perpetrate an arson, and the interstate or foreign commerce element exists, then ATF's jurisdiction under this statute (especially, section 844(i)) can be applied,

Preceding page blank

Statutory Authority

It is only within the definition of these statutes that ATF has the jurisdictional authority to investigate arson crimes. Consequently, we have structured our arson enforcement program toward "arson-for-profit" schemes and/or other significant arson-related crimes directed toward commercial or industrial activities, when the perpetrators of such crimes are suspected to be: (a) members or associates of organized crime; (b) white-collar criminals; (c) members of organized "arson rings"; and/or (d) violent criminals whose illegal activities impact upon the community at large.

ATF provides assistance and support to State/local authorities through:

- (1) Joint investigative efforts, especially when the nature or magnitude of the arson incident(s) extends beyond the jurisdiction or resource capability of such authorities.
- (2) The administration of training programs directed toward "arson-for-profit" investigative techniques and laboratory techniques for the examination of arson debris.
- (3) The use of ATF laboratory facilities to process and examine evidence collected at the scene of an arson crime.


ATF realizes that we do not, and jurisdictionally cannot, address the totality of arson incidents occurring throughout the United States. However, within the framework of our statutory and resource capabilities, we believe that we are successfully addressing an element of arson-related criminal activity that warrants Federal emphasis.

NOTE: This section of the report reflects statistical data relative to arson incidents that were investigated by the Bureau of Alcohol, Tobacco and Firearms (ATF) during calendar years 1980 and 1981.

TABLE 26.—Arson Incidents Investigated by ATF for 1980-1981

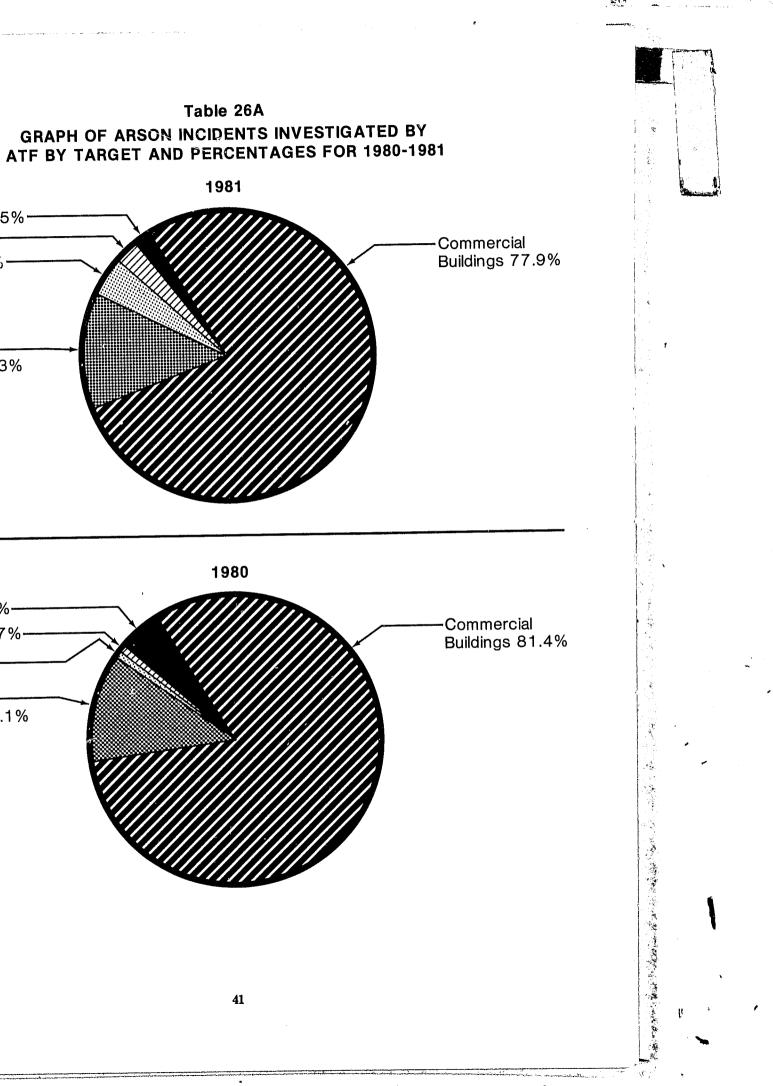
Target	Invest	dents tigated	Ki	lled	Inji	ured	Dan	perty nage ¹ llions)	(entage of dents
Commercial D. 111	1980	1981	1980	1981	1980	1981	1980	1981	1980	1981
Commercial Buildings Commercial Dwellings		258	14	17	61	87	\$146.8	\$171.5	81.4	77.9
Vehicles		44 15	9	9	11	34	4.1	3.1	12.1	13.3
Educational		10	0	2	0	0	.2	.5	4.9	4.5
Other	5	9	ŏ	0	0	0	.1 1.5	3.9	.7	1.5
Total	603	331	04					10.2	.9	2.8
	000	331	24	28	72	121	152.7	189.2	100.0	100.0

¹Property damages listed above are based upon estimates that are generally reported during the preliminary stages of the in-vestigation and do not reflect all property loss that might have oc-



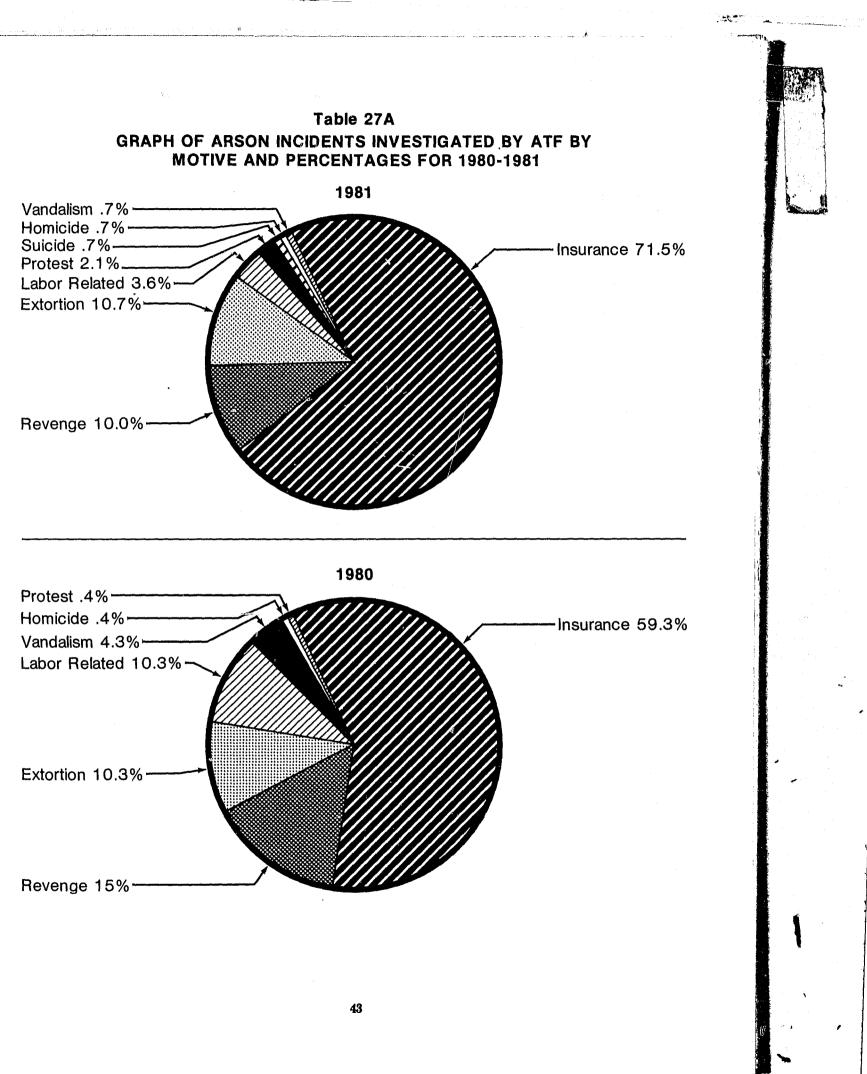
A business in Fall River, Massachusetts, that was destroyed by fire on November 5, 1981, resulting in \$5,000,000 in damages.

Educational 1.5%-Others 2.8%-Vehicles 4.5%-Commercial ------Dwellings 13.3% Vehicles 4.9%-Educational .7%-Others .9%-Commercial-Dwellings 12.1%



Incidents		Percentage ¹	
1980	1981		
138	100		198
35			71.(
24			10.0
24	5		10.7
10	1	-	3.6
1	3		.7
1	ĩ		2.1
0	1	.4	.7
_370	191		.7
603	331		
	1980 138 35 24 24 10 1 1 0 370	$\begin{array}{c cccc} 1980 & 1981 \\ \hline 138 & 100 \\ 35 & 14 \\ 24 & 15 \\ 24 & 5 \\ 10 & 1 \\ 1 & 3 \\ 1 & 1 \\ 0 & 1 \\ 370 & 191 \\ \hline \end{array}$	$\begin{array}{c c c c c c c c c c c c c c c c c c c $

ch the motive was undetermined.



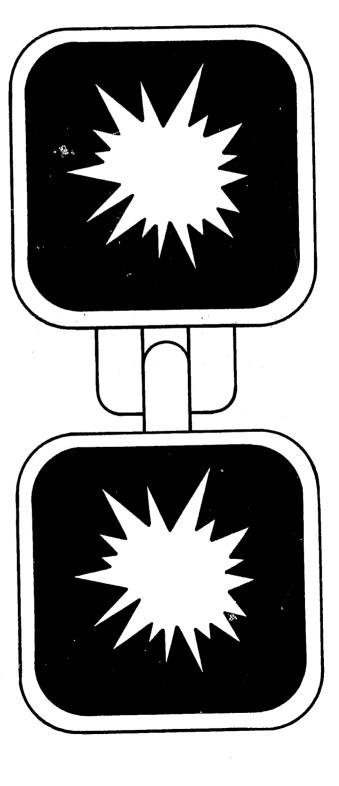
Accelerants	Number of Incidents	Percentage	
Gasoline	226	74.3	
Diesel Fuel	11	3.1	
Paint Thinner	10	2.8	
riciosene	8	2.2	
Natural Gas	7	2.0	
Lacquer Imnner	6	1.7	
	5	1.4	
	5	1.4	
	4	1.4	
Etnyi Alcohol	3		
	3	.8	
Charcoal Lighter	s s	.8	
	2	.8	
Furpentine	2	.8	
	ບ 9	.8	
Smokeless Powder	ა ი	.8	
	2	.6	
Photoflash Powder	2	.6	
Cleaning Fluid	2	.6	
Others	2	.6	
Jnknown	10	2.8	
	245		
Total	603	100.0	

which the accelerant was undetermined.

TABLE 29.—Types of Accelerants Identified in Arson Incidents Investigated by ATF for 1981	
and a second for the instance of the subacted by A TH for 1981	


Accelerants	Number of Lill in the	
	Number of Incidents	Percentage
	142	79.8
Natural Gas Diesel Fuel	6	3.3
Diesel Fuel	5	2.8
Turpentine	4	2.2
Lighter Fluid	3	1.7
Paint Thinner	3	1.7
Lacquer Thinner	2	1.1
Coleman Fuel	2	1.1
Fuel Oil	2	1.1
Acetone	2	1.1
Acetone Ethyl Alcohol Voodlife	2	1.1
Woodlife	1	.6
Propane Gas	1	.6
Naptha	1	.6
Lylene	1	.6
Jnknown	1	.6
771 1	153	
Total	331	100.0

which the accelerant was undetermined.



. ..





Alabama

On October 16, 1981, one subject was sentenced under and mail fraud. Each received sentences not to exceed the Multiple Offender Act to 20 years in the Alabama 10 years in return for their testimony against the third State Penitentiary for the attempted arson/bombing of defendant. the Galilee Baptist Church in Birmingham, Alabama, on October 22, 1980. The suspect had previously been This was the second case in less than one year in Los convicted of Gun Control violations. This case is cur-Angeles in which the Arson Task Force successfuly inrently being appealed. vestigated an arson which took the lives of Los Angeles firefighters.

The motive for the bombing was suspected to be politically sparked by two rival citizen groups. The defendant had been active in the past with the black Panther Party and recently with political activist groups in Alabama. His conviction is the result of a joint ATF and Birmingham Police Department investigation.

Alaska

On March 1, 1981, an Anchorage, Alaska police/bomb technician was critically injured when an incendiary bomb that he was attempting to remove to a safe location detonated prematurely. The bornb, consisting of 3 - 16 ounce glass bottles (contents unknown) with styrofoam wrapping attached to a clock and batteries, was recovered from a topless dancing bar in Anchorage. The device exploded as the officer was about to lower it into a bomb disposal bucket. The bomb technician has since recovered and has returned to work.

Arkansas

On July 31, 1981, an explosive device was found under a On separate occasions in June and July of 1981. two police vehicle in the underground parking area of the defendants in Little Rock, Arkansas, sold a total of 5 Longmont Department of Public Safety, Longmont, pipe bombs to undercover agents of ATF and the Colorado. The Denver Police Bomb Squad disarmed the Arkansas State Police. One of the defendants had an exdevice which consisted of explosives, a clock, a blasting tensive knowledge of explosives and reportedly cap and a 9 volt battery. The device was concealed in a manufactured the devices in his residence prior to the ilbag and placed under the police vehicle. legal transactions. On October 10, 1981, both subjects were arrested and are currently pending trial in Little On August 1, 1981, a second such device was located under another police vehicle in the garage, which was Rock.

California

On January 26, 1982, a third of three defendants was sentenced to a total of 16 years in Federal prison for Connecticut conspiracy and mail fraud. These charges are the result of the combined efforts of ATF's National Response On September 21, 1981, two subjects were sentenced to Team, and the ATF/Los Angeles Fire Department Ar-4 years in Federal prison by a United States District son Task Force in the investigation of the January 28, Court Judge, following their conviction for firebombing 1981, arson of Cugee's Restaurant, North Hollywood, a residence in Sterling, Connecticut, The residence was California. The arson/fire claimed the life of one occupied at the time, but there were no injuries. The infirefighter and injured 8 others. cident was motivated by revenge against the occu-

Preceding page blank

Explosives Related Incidents Significant 1981 Investigations

Previously, On June 16, 1981, the two owners entered guilty pleas to charges of arson, homicide, conspiracy

* * * * *

On August 17, 1981, a U.S. District Court Judge sentenced 7 defendants following the successful prosecution of an arson and extortion ring that operated in the greater Los Angeles area. The 7 men convicted were charged with extorting their competitors in the rebuilt automotive parts industry, and burning numerous competitors' businesses over a 7 year period (1973 through 1980). All of the criminal activities were initiated and controlled by one of the defendants who was also the controlling owner of a large automotive parts business in Burbank, California. The owner ordered his coconspirators to burn 8 of his competitors' businesses, two of which were burned twice, totalling 10 arsons. The sentences ranged from 6 months to 81/2 years. This was a joint investigation conducted by the ATF/Los Angeles Fire Department Arson Task Force.

Colorado

also disarmed by Denver police authorities. ATF assistance was requested by local authorities and this joint investigation continues.

pants, who previously were witnesses against the two defendants in a State criminal matter. This was a joint investigation involving ATF and the Connecticut State Police Department.

District of Columbia

On October 29, 1981, an Iranian National was arrested at his residence in Edison, New Jersey, by ATF agents, for his role in a pipe bombing that occurred in Washington, D.C., on September 29, 1981. The bombing was directed against an anti-Khomeini newspaper and resulted in an estimated \$3,000 in damages. A second Iranian suspect had previously been arrested in New York City on October 13, 1981. A third Iranian suspect is currently being sought and is believed to be a fugitive hiding out in Iran.

Florida

On June 27, 1981, an Illinois organized crime figure was fatally injured when an explosion destroyed his vehicle in the parking lot of the Tamarac Country Club in Oakland Park, Florida. A second subject in the vehicle received critical injuries, and died on June 29, 1981. ATF assisted the Broward County Sheriff's Office in a crime scene search. The Illinois crime figure had been the target of previous bombings. This joint investigation continues between ATF and the local authorities.

Georgia

On June 12, 1981, a fire caused approximately \$2.5 million in damages to the Columbus High School in Columbus, Georgia. There were no deaths or injuries.

Upon arrival at the scene of the fire, members of the Columbus Fire Department observed a subject inside the school who was finally apprehended outside of the building following a 1 hour search. The subject was identified as a member of a very prominent and wealthy family in the Columbus area.

On June 15, 1981, following a request for assistance by the Columbus Fire Department, ATF's National Response Team (NRT), Southeast Region, was activated to the scene. A second suspect was developed. but no additional arrests have occurred.

Idaho

On July 13, 1981, at approximately 12:00 a.m., an explosion occurred in a vehicle parked in the driveway of the residence of a Bonner County prosecuting attorney, located in Bonners Ferry, Idaho. The vehicle was totally destroyed. The explosive device is suspected to have contained dynamite.

ATF assistance in the investigation of the incident was requested by the Bonners Ferry, Idaho Police Department.

On August 4, 1981, an explosive device detonated at the residence of an Olney, Illinois woman, who suffered minor injuries and damage to her residence in excess of \$10,000.

ATF assistance was requested by the Richland County Sheriff's Office and the Olney Police Department. The investigation identified three local subjects as suspects in the bombing. As a result of this investigation, grand jury indictments resulted in the arrest of the three defendants in late August of 1981. All three are currently pending trial.

Indiana

On Friday, September 25, 1981, an explosion and fire occurred at a clubhouse owned by the Evansville "All Whites" Rugby/Football Club, Inc., Evansville, Indiana. There were no deaths or injuries but the property damage to the clubhouse and nearby residences was estimated at \$250,000.

The National Response Team (NRT) of ATF was called to the scene to assist the Evansville Police Department in the investigation.

Two suspects were developed, including one of the owners and the suspected "torch." The "torch" entered a plea of guilty and is pending sentencing. The owner is scheduled for trial in 1982.

Iowa

On August 19, 1981, an Iowa man was sentenced to 5 years in Federal prison in the U.S. District Court at Ft. Dodge, Iowa, following his conviction on eight counts in an arson-for-profit conspiracy.

The conspiracy, which involved 6 additional suspects being prosecuted in State and local courts, was developed as a result of a joint investigation between ATF, Sioux City Police, Iowa State Police, Postal Inspectors, South Dakota State Police and the FBI. This case invelved an extensive arson-for-profit ring operating in several states.

Kansas

On April 17, 1981, following a week-long trial, an Olathe, Kansas man was found guilty on 6 counts of 1st degree murder and 5 other related felony counts in the State of Kansas, and sentenced to life in prison.

This was the result of a 7 month investigation by ATF and the Olathe, Kansas Police Department, into the September 20, 1980, bombing that killed 6 people in Olathe, Kansas. The investigation disclosed that the suspect had sent a package containing explosives to the residence of his ex-wife after numerous domestic problems. When opened, a bomb detonated killing the ex-

wife and 5 other persons. ATF assisted in the crime scene search as well as interviews, and supplied testimony during the State court proceedings.

Kentucky

On April 2, 1981, a large explosion destroyed a garage type building located in Newport, Kentucky, killing two persons, injuring 21, and resulting in over \$1,000,000 in damages to the structure and other buildings in a four block area.

The National Response Team (NRT), Midwest Region, was activated. A joint investigation was initiated by ATF, the Newport Police and Fire Department, and the Kentucky State Police and Fire Marshal's Office.

On July 9, 1981, a Federal grand jury in Covington, ATF developed evidence which implicated the suspect Kentucky, indicted six persons in connection with the as hiring two individuals to open a gas main in his cafe. fatal explosion. All six persons were convicted in Oc-Further investigation revealed that the gas was ignited tober of 1981. In November of 1981, the principal susremotely with a light bulb and a timing device. pect and two others received substantial sentences ranging from 5-20 years imprisonment.

* * * * *

On November 3-9, 1981, 4 defendants in an explosives theft case received substantial prison sentences in United States District Court, Pikeville, Kentucky.

The convictions were the result of an ATF investigation of two large explosives thefts that occurred on March 27 and April 27, 1980, in Floyd County, Kentucky. The combined thefts totalled 13,150 pounds of high explosives and 6.300 blasting caps.

Louisiana

On February 8, 1981, at approximately 8:00 a.m., a New Orleans, Louisiana man was killed when he attempted to start his vehicle at his residence. ATF assistance was requested by local authorities and a post scene investigation revealed that a bomb had exploded under the driver's side of the vehicle, hurling the victim into the street in front of his home.

The deceased had been recently convicted of Federal narcotics violations, and the U.S. Attorney's Office in New Orleans requested a joint investigation by Federal and State authorities. This investigation continues.

Maryland

In September of 1981, a joint investigation between ATF and the Baltimore County Police Department culminated with the 15 year Federal prison sentence of a Maryland man for his role in a Ku Klux Klan conspiracy to bomb the NAACP Headquarters in Catonsville, Maryland.

Nine other defendants were involved and prosecuted on various Federal and State charges of firearms violations

and cross burning. The primary suspect provided an undercover agent with a incendiary device on May 20, 1981, which was to be used in the bombing of the NAACP building.

Massachusetts

On October 20, 1981, a Massachusetts man was sentenced to 20 years in prison for Federal explosives violations and two 5-year prison terms for mail fraud.

The charges are the result of A'TF's investigation of an arson on September 27, 1975, in Lowell, Massachusetts, that caused millions of dollars in damages with twentythree (23) persons injured. The President declared the site a "disaster area." since an entire block was devastated.

Michigan

On February 20, 1981, three Molotov cocktails were thrown into a building located in front of the main plant of a corporation involved in a labor union strike in Grand Rapids, Michigan, On July 22, 1981, ATF special agants arrested 3 local union members on charges relating to the unlawful manufacture and possession of destructive devices.

In the resulting court action, one defendant was found not guilty, while the remaining two entered pleas of guilty on December 11, 1981, and January 11, 1982. Both men were subsequently sentenced to Federal prison.

Missouri

On August 11, 1981, a bomb exploded in a parked vehicle in St. Louis. Missouri, seriously injuring one subject, a reputed organized crime figure in the St. Louis area. A task force was organized consisting of ATF, St. Louis Police Department, FBI, and the Illinois State Police. Media coverage has been extensive during this continuing investigation.

* * * * *

On January 5, 1981, an explosive device was detonated at the Phelps County Drive-in Bank in Rolla, Missouri, On that same date, at approximately the same time, a second device was detonated at the Show-Me Power Corporation sub-station, also located in Rolla. This device was placed under a 67,000 volt power transformer serving the rural area of Rolla.

A joint investigation of the bombing incidents revealed that the simultaneous explosions were part of a plot to



interrupt power circuits to the City of Rolla, thereby defeating all commercial burglar alarms and distracting local police while the perpetrators burglarized a local jewelry store.

This extensive investigation resulted in the arrest and conviction of four defendants, with the last conviction occurring on October 16, 1981, and resulting in the defendant being sentenced to 10 years Federal imprisonment.

Montana

On July 30, 1981, a pipe bomb attached to a butane tank on railroad property, exploded in Great Falls, Montana, and a second unexploded pipe bomb was located during a crime scene search. The second device was also taped to a second butane tank. The following day a second explosion occurred at the International Seaman Corporation, causing minor damages. This explosive device was connected to the building's natural gas line. ATF is assisting the Great Falls Police Department in this investigation.

Nevada

On January 11, 1982, a Nevada man was sentenced to Federal prison for his role in the bombing of the office of a part-time U.S. Magistrate in Elko, Nevada, on June 3, 1980. The defendant had been a fugitive for over 1-year prior to his arrest in September of 1981. The subject's wife had previously been convicted and sentenced for her role in the bombing.

New Mexico

On September 21, 1981, two bombs exploded at the Turquoise Bar in Waterflow, New Mexico, causing \$5,000 damage to the building. A third bomb was deactivated by the Albuquerque Police Department Bomb Squad.

ATF, in conjunction with local and State agencies, conducted a crime scene search and are proceeding with the investigation.

New Jersey

On February 18, 1981, about 9:25 a.m., a fire, followed by three separate explosions, completely destroyed Jerry Richards Men's Store in Highstown, New Jersey. Property loss was estimated at \$215,000, and there were no deaths or injuries.

Over the ensuring 5 months, a joint investigation between ATF and local authorities resulted in the arrest of the two co-owners of the business on July 20, 1981, revealing an arson-for-profit scheme. Both suspects are currently pending trial.

New York

On October 16, 1981, at Wolcott, New York, an explosive device detonated in a New York State Police vehicle severely injuring a New York State Trooper.

A joint investigation by ATF and New York State Police is focusing on a former ATF defendant who was previously involved in a similar bombing of a police vehicle in New York.

North Carolina

On July 20, 1981, an explosion occurred at the Italian Village Restaurant in Boone, North Carolina, resulting in excess of \$500,000 in damages. On July 21, 1981, Boone Police arrested the restaurant owner and requested ATF assistance in the investigation. Two additional suspects were developed in the ensuring joint investigation and Federal prosecution is being sought.

Ohio

On August 20, 1981, an explosion occurred at a large meat packing plant in Seaman, Ohio. Damage to the facility was estimated at \$500,000.

ATF, in conjunction with the Adams County Sheriff's Office, is conducting an investigation of the incident. Prosecution will be pursued in State Court on this investigation.

Oklahoma

On February 12, 1981, at 1:00 a.m., ATF special agents in Tulsa, Oklahoma, arrested one subject as he entered the garage section of a building that he had contracted to "torch." The suspect had previously burned other buildings on a contract basis. On April 8, 1981, following the defendant's guilty plea in Federal court, he was committed for a 11/2 year term in a mental institution. Additional suspects were developed, but they were given immunity for their testimony against the arsonist.

Oregon

On July 9, 1981, a pipe bomb exploded in a residence in Oregon City, Oregon, followed up by an extortion attempt for \$450,000. A joint investigation between ATF, three county Sheriff's departments and the local District Attorney, resulted in Federal indictments and arrests of a local school board member and the suspected bomber. On February 4, 1982, the primary suspect, the school board member, was sentenced to 10 years imprisonment and the actual bomber received a 2 year commitment on Febraury 8, 1982.

Pennsylvania

On September 28, 1981, the Chief of the Braddock Volunteer Fire Department, Braddock, Pennsylvania,

Martin Kayar

was sentenced in U.S. District Court, Pittsburgh, Pennsylvania, to 5 years imprisonment and an additional 5 vears probation for violations of the Explosives Control Act of 1970 and conspiracy. These charges were related to an arson in Braddock, Pennsylvania, that occurred on September 22, 1980, in which property damages were estimated at \$50,000.

The Bureau of Alcohol, Tobacco and Firearms, in conjunction with local and State agencies, solved this incident after an extensive investigation.

Rhode Island

On July 14, 1981, a theft of 300 pounds of dynamite and 524 blasting caps occurred in Warwick, Rhode Island, from a construction company site. A joint investigation between ATF and the Warwick Police Department developed two suspects, both local burglars. On July 25, 1981, the two suspects were arrested on violation of State explosives charges and burglary. Both have since been convicted and sentenced.

Tennessee

In January of 1982, a 9 month investigation was On September 8, 1981, the suspect was convicted in culminated with the final sentencing of 3 of 6 defend-State court and sentenced to State prison on October 28, 1981, terminating this joint investigation. ants in a conspiracy to destroy a Jewish Temple in Nashville, Tennessee. The ATF investigation uncovered and thwarted a plot by Ku Klux Klan and Washington American Nazi Party members to destroy the temple. On October 13, 1981, the Federal Grand Jury, Spokane, Two defendants pleaded guilty in September of 1981 Washington, returned secret indictments charging ten and testified against the remaining 4 defendants. A individuals with multiple conspiracy and Federal exlengthy 3-week trial resulted in the conviction of the replosives law violations. maining suspects with one receiving a 20 year Federal prison sentence, and 2 defendants with sentences in ex-These indictments are the result of an extensive ATF investigation of three bombing incidents in the Wencess of 5 years.

Texas

At approximately 5:21 p.m., on September 11, 1981, the Dallas Fire Department responded to a fire which eventually became a 5-alarm fire at a clothing manufacturing plant called "Altman's of Dallas," 3005 Elm Street, Dallas, Texas. The building is a two story commercial building containing approximately 20,000 square feet.

Three firemen were injured fighting the blaze, one seriously. Damage is estimated at 1.5 million dollars.

The Western Region National Response Team (NRT) was activated and responded to assist local authorities on September 14, 1981. The pursuing joint investigation resulted in the indictment in State court of the business owner, who is currently pending trial.

Utah

On June 16, 1981, an explosion occurred at the Salt Lake City County Jail, in an attempt to free two bank robbery suspects who were housed in the jail facility on State charges. The explosion caused damage only, and did not result in any jail break. A pursuing ATF investigation uncovered a conspiracy by numerous suspects to free the two State prisoners, resulting in the indictment and prosecution of 6 defendants, one of which was the suspected bomber. The case terminated with the last conviction and sentencing in December of 1981.

Virginia

On June 12, 1981, at approximately 12:17 p.m., an explosive device detonated in a vehicle in Sandston, Virginia, seriously injuring the vehicle's driver. At the time of the explosion, the vehicle was parked in a private parking garage.

ATF assistance was requested by the Richmond Police Department and a subsequent crime scene search and follow-up investigation developed a suspect, the victim's business partner. On this same date, June 12, ATF assisted the Richmond Police Department in the arrest of the suspect at approximately 8:00 p.m., on State charges of attempted murder.

atchee, Washington area that occurred between August 13, 1981, and September 13, 1981. The targets of the three incidents were law enforcement facilities and personnel. Those indicted are known to be heavily involved in local drug activities and politically active in the Free Peoples Party, an anti-establishment, anti-gun and drug law group.

Ensuring prosecution resulted in the conviction and sentencing of eight of the defendants in Federal and State court.

West Virginia

On September 22, 1981, four suspects were arrested in Nitro, West Virginia, as they attempted to sell 62 pounds of dynamite that they had stolen from a stone quarry on September 22, 1981.

On October 2, 1981, and November 2, 1981, two of the suspects pleaded guilty to lesser violations in Federal court, and agreed to testify against the remaining two prime suspects. On January 20, 1982, the remaining two subjects were convicted of Explosives Control Act violations, and both received Federal prison sentences.

Wisconsin

On March 26, 1981, a former member of an outlaw motorcycle gang was sentenced to 20 years in Federal prison, for the fire bombing of a residence in Racine, Wisconsin, on September 29, 1980. The fire bombing injured 3 children, 1 seriously, and was revenge oriented as a result of a confrontation between the suspect and the children's father. This was a joint investigation between ATF and the Racine Fire Department.

Wyoming

On September 18, 1981, a Wyoming man was convicted in Federal Court in Cheyenne, Wyoming, for his role in a conspiracy in the attempted arson of a bar in Wheaton, Wyoming. The defendant was the owner of the Forty-Niner Bar in Wheaton, and he solicited to have the bar burned for insurance purposes, as well as a second bar in the same city. On November 12, 1981, the defendant was sentenced and fined.


*U.S. GOVERNMENT PRINTING OFFICE : 1982 0-522-035/7455

We have the second and the second

Section 2.

A STATISTICS

and the second second second second



END

 \bigcirc

.