CR-SINT 12-11-82

CONNECTICUT STATE POLICE



SEX CRIMES UNIT

81128

>

TABLE OF CONTENTS

AUG 60 1982

Acquisitions

represent the official position or policies of the National Institute of Permission to reproduce this copyrighted material has been Connecticut State Police - Departmentto the National Criminal Justice Reference Service (NCJRS),

U.S. Department of Justice National Institute of Justice

This document has been reproduced exactly as received from the person or organization originating it. Points of view or opinions stated in this document are those of the authors and do not necessarily

85115

Further reproduction outside of the NCJRS system requires permission of the copyright owner.

> SEX CRIMES ANALYSIS UNIT ANNUAL REPORT - 1981

DEPARTMENT OF PUBLIC SAFETY DIVISION OF STATE POLICE COL. LESTER J. FORST COMMANDING OFFICER

Introduction..... CRIME SECTION Sexual Assaults (10 year comparison)....... Type of Crime..... Type of Assault..... Nature of Assault..... Assaults by Time of Day..... Assaults by Day of Week..... Assaults by Month..... Approach Used..... Relationship of Assailant to Victim...... 10 VICTIM SECTION Victims' Race..... 17 ACCUSED SECTION Accused Race.....

INTRODUCTION

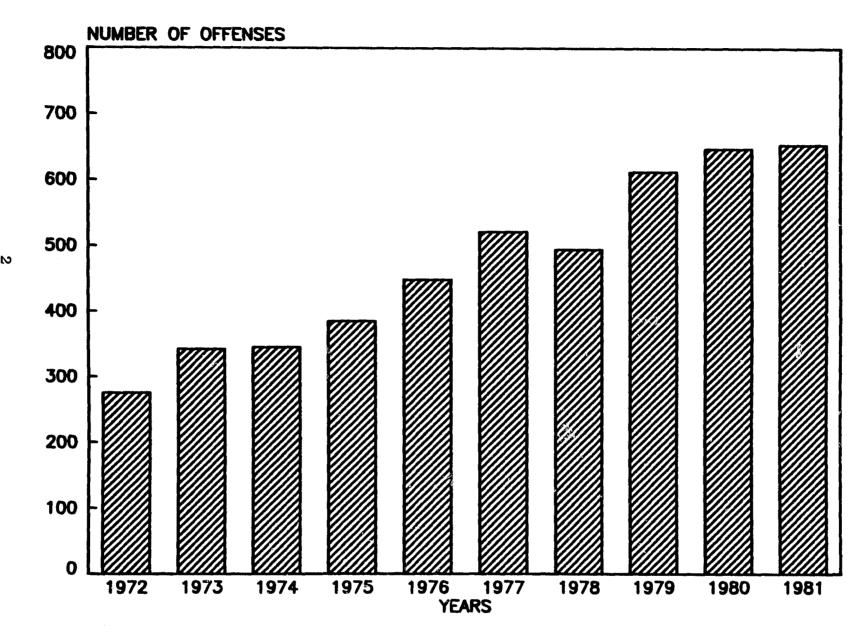
This report contains a statistical summary of those cases reported to the State Police Sex Crimes Unit during the 1981 calendar year.

During the reporting period, 396 cases involving 424 offenders were reported to the Sex Crimes Unit. The information contained in each case, whether solved or unsolved, was searched against the existing sex crimes file in an effort to provide investigative information to law enforcement agencies. Such information was provided by the unit in 76 cases during the year.

There were 653 assaults reported during 1981 compared to 647 reported during 1980. This represents an increase of 1% in the number of reported assaults.

In the 396 cases reported to this unit, the youngest victim involved was 3 years of age with the oldest victim being age 85. The youngest offender was age 13 with the oldest offender being 64 years of age.

SEXUAL ASSAULT-10 YEAR COMPARISON 1972-1981



CRIME

	98	25%
Rape	4	1
Rape and burglary	_	1
Rape and Robbery	5	4
Rape and Sodomy	17	1
Rape, Burglary and Sodomy	4	
Attempted Rape	26	6
Attempted Rape and Burglary	1	1
Attempted Rape and Robbery	2	1
Attempted Rape and Sodomy	5	1
	7	2
Anal Sodomy	1	1
Attempted Anal Sodomy	6	1
Multiple Sodomy (Anal & Oral)	8	2
Oral Sodomy (Cunnilingus	_	4
Oral Sodomy (Fellatio)	18	1
Attempted Oral Sodomy	5	
Multiple Sodomy (Cunnilingus	3	1
& Fellatio)	1	1
Sodomy and Robbery	64	16
Sexual Abuse (Contact)		3
Sexual Abuse and Attempted Rape	13	-
Unknown or Other	108	27
Total	396	100%

TYPE OF ASSAULT

Sexual Assault 1st	232	54%
Sexual Assault 2nd	41	10
Sexual Assault 3rd	33	8
Sexual Assault 4th	32	7
Risk of Injury	12	3
Public Indecency	38	9
Harrassment	. 2	ı
Attempted Rape	23	5
Kidnapping	9	2
Marital Rape	2	_1
marroar mapo	Total 424	100%

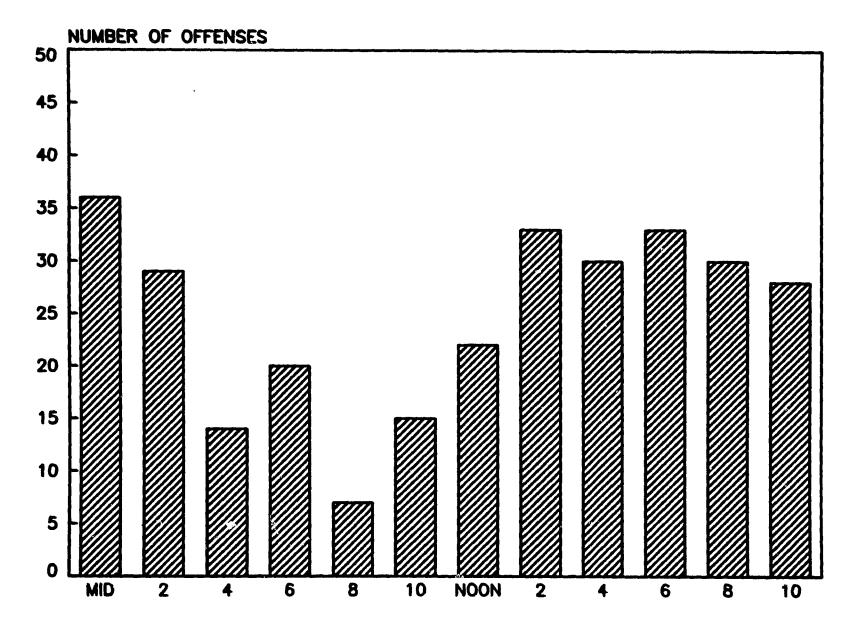
2

4

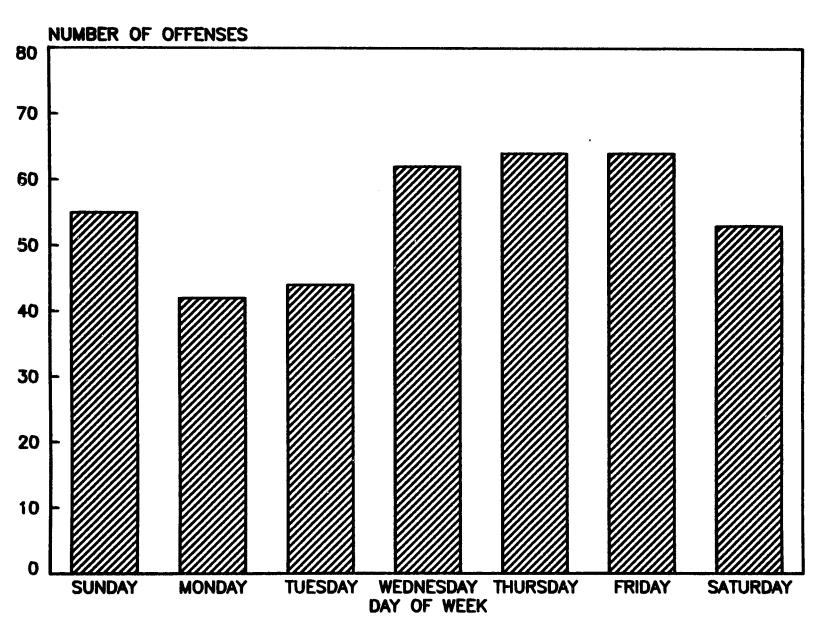
NATURE OF ASSAULT

Assault to breasts	58	20%
Assault to buttocks	23	8
Assault sex intent	15	5
	1	1
Cuts clothing of victim	3	1
Covers victim's head, blanket, etc.	-	_
Forces victim into concealment	13	5
Grabs with hand over mouth	14	5
Rips/tears clothing of victim	14	5
Removes victim's clothing	46	16
Sadist/beats victim	4	1
Torture any form	1	1
Victim beaten with fists	11	4
	3	1
Victim blindfolded	1	1
Victim gagged	4	1
Victim beaten with weapon	7	2
Victim tied, bound, taped	9	3
Victim kidnapped	_	1
Victim stabbed	1	
Victim thrown to ground/floor	13	4
Victim grabbed around neck- choked	8	3
Other	32	12
V UM VA		1009

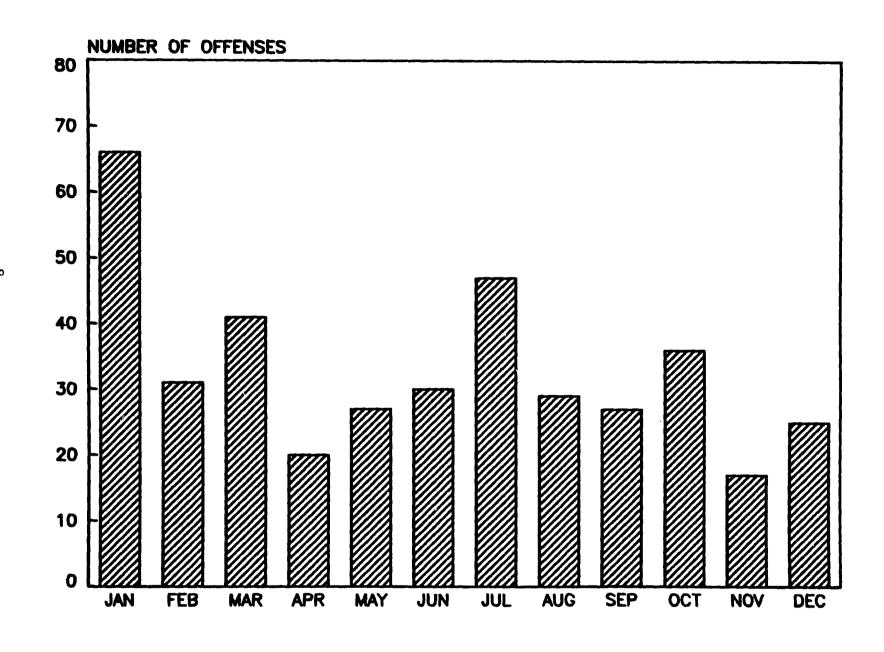
SEXUAL ASSAULT BY TIME OF DAY 1981



SEXUAL ASSAULT BY DAY OF WEEK 1981



SEXUAL ASSAULT BY MONTH-1981



APPROACH

Asks victim to help find dog, books, etc.	1	9%
Admitted to victim's home as salesman, etc.	2	-
Answers ads	1	_
Asks for information, directions, etc.	18	5
Claims to be police officer, etc.	11	3
Claims to be sent by parents	1	_
Enters victim's home after knocking	13	4
Follows-sneaks up from behind	32	9
From concealment-bushes, alley, parked cars, etc.	23	7
Loiters in area	17	5
Meets victim at party, bar, etc.	25	7
Offers job	3	1
Offers gift or money	3	1
Offers assistance	31	9
Pretext of utility, tradesman, etc.	1	_
Pretext of medical treatment	1	_
Requests assistance	3	1
Sits near (bus, theatre, home, etc.	5	2
Victim lured to assailant's home, business	9	3
Robbery	2	1
Babysitter	7	2
Knocks on window	2	-
Writes notes (messages)	2	-
Friendly approach, then exposes or grabs	38	11
Others	103	29
		100%
		200,0

RELATIONSHIP OF ASSAILANT TO VICTIM

ACQUAINTANCE _ 52%		
Date	5	1%
Pick up	18	4
Friend/Social acquaintance	50	12
Babysitter	12	3
Relative (immediate family) (father, brother, etc.)	44	10
Relative (uncle, counsin)	3	1
Boyfriend/Girlfriend	12	3
Business relationship	6	1
Same school	9	2
Neighbor	22	5
Nickname known	5	1
Full name known	9	2
Name and address known	24	6
Co-worker	2	1
STRANGERS - 48%		
Hitchhiker	7	1
Has Seen in the Neighborhood	10	2
Total Stranger	165	39
Unknown	25	<u>6</u> 100%

MEANS EMPLOYED BY ASSAILANT

Hand Gun	17	6%
Alleged Gun	8	3
Knife	24	8
Oral Threat	71	25
Physical Force	129	46
Blunt Instrument	4	2
Cutting Instrument	4	2
Other	2 5	8
		100%

HOW VEHICLE INVOLVED

After victim puts car in garage or parking area	6	3%
Forces victim into assailant's car	22	12
Forces victim into own car	17	9
Forces victim to lie (sit) on floor or seat of car	13	7
Follows victim's car	10	6
Hitch-hiker (assailant or victim)	26	14
Jumps into victim's car	8	4
Exposes from car	24	13
Parks car and follows on foot	7	4
Lures victim to/or into his car	16	9
Carries victim in car	1	1
Assaults victim in car	13	7
Stops victim's car on highway-pretext of car trouble	1	1
Other	19	<u>10</u> 100%

CASES (SOLVED - UNSOLVED)

 Solved
 270
 68%

 Unsolved
 126
 32

 Total
 396
 100%

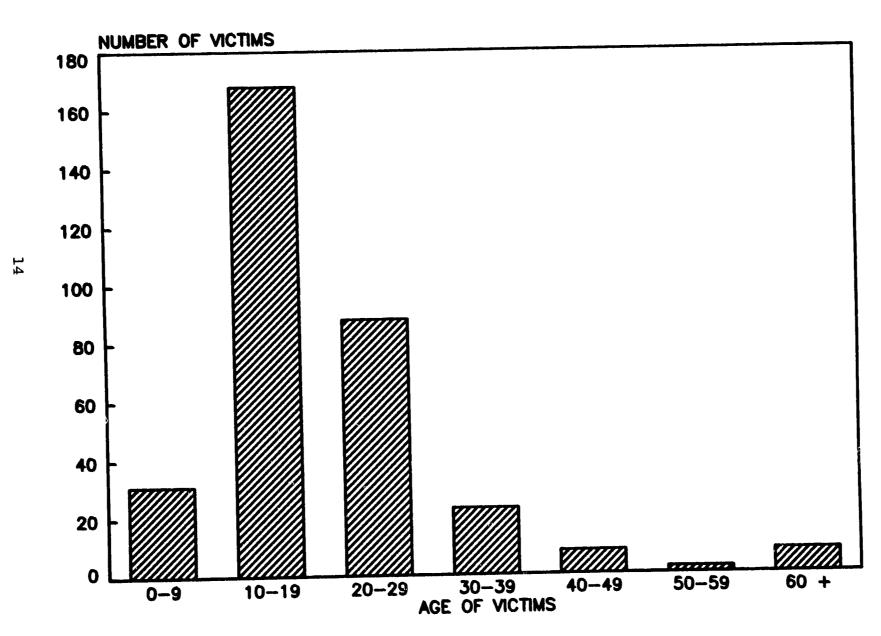
BURGLARY INVOLVED

 Yes
 26
 7%

 No
 370
 93

 Total
 396
 100%

SEXUAL ASSAULT BY AGE OF VICTIM 1981



VICTIM'S OCCUPATION

Clerical, Office	15	4%
Entertainer	3	1
	6	2
Factory worker	77	3
Food service worker (cook, waitress, etc.)	11	_
Health services	16	4
Housewife	10	3
Laborer (unskilled)	4	1
Laborer (skilled)	2	1
Manager, Administrator	4	1
Police, Fire	2	-
Professional and Technical	2	_
	2	
Prostitute (known or admitted)	8	2
Salesperson	2	_
Service worker (custodian, etc.)	_	4.6
Student	180	46
Truck driver	1	-
Unemployed	36	9
Other	26	6
Unknown	<u>66</u>	17
Total	396	100%

VICTIM RESIDES WITH

		_
Parents	202	51%
	31	8
Spouse	12	3
Family, other than above		10
Alone	42	
Roommate - male	17	4
Roommate - female	10	3
Children and other family	8	2
	14	4
Children only	- -	
Unknown	<u>60</u>	15
	396	100%

MEDICAL ASSISTANCE

- A Madical Assistance	43	11%
Refused Medical Assistance	128	32
Treated and Released	24	6
Private Doctor	12	3
Injured/outpatient		2
Serious Injury/hospitalized	6	2
Homicide	7	44
Unknown or None	176	·
		100%

VICTIM'S ACTION

	119	32%
No Resistance	48	13
Physical Resistance-successful Physical Resistance-unsuccessful	85	22
Physical Resistance-unsuccessful Verbal Resistance-successful	22	6
Verbal Resistance-unsuccessful	77	20
	22	6
Other	3	1
Multiple		100%

RESISTANCE OVERCOME

	64	38%
By threat	59	35
By slight force	45	<u>27</u>
By great force		100%

VICTIM'S SEX

Male		44	11%
Female		352	_89
	Total	396	100%

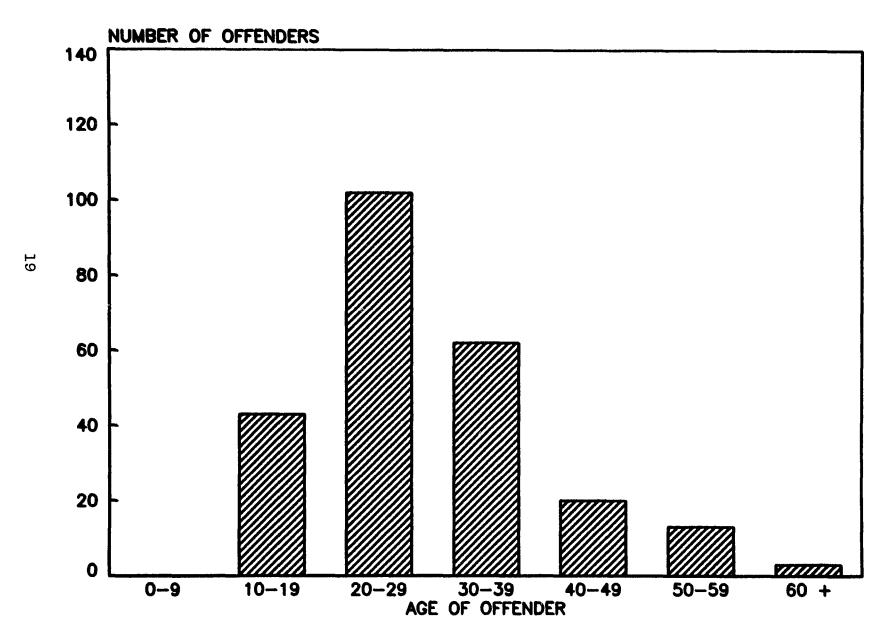
VICTIM'S RACE White 334 84% Black 29 7 Hispanic 3 1 Oriental 1 Other 6 2 Unknown 23 6 Total 396 100%

1	VICTIM'S	MARITAL STATUS	5
Married		35	9%
Single		292	74
Separated		2	-
Divorced		18	5
Widow(er)		6	1
Unknown		43	<u>11</u>
	Total	396	100%

WHEN CRIME REPORTED

Within 24 Hours		279	71%
24-48 Hours		13	3
49 Hours to Week		5	1
One Week to One Month		19	5
Later More Than One Month Later		59	15
Unknown		21	<u>5</u> 100%
	Total	396	100/6

SEXUAL ASSAULT BY AGE OF OFFENDER 1981



ACCUSED RACE

White		360	84	1%
Black		41	10)
Hispanic		17	4	Į
Oriental		3	1	-
Other		3	_1	<u>.</u>
	Total	424	100)%

ACCUSED SEX

Male	424	100%
Female	0	0

ACCUSED OCCUPATION

Entertainer-Writer- Artist	1	-%
Factory Worker	45	11
Food Service Worker	3	1
Laborer	83	20
Manager-Administrator	1	_
Mechanic-Repairman	10	2
Police-Fire	13	3
Professional-Technician	4	1
Sales Person	2	-
Student	17	4
Truck Driver	3	1
Unemployed	22	5
Unknown	220	_52
Total	424	100%

ACCUSED MARITAL STATUS

Married		94	22%
Single		122	29
Separated		6	1
Divorced		14	3
Unknown		188	<u>45</u>
	Total	424	100%

END