

U.S. Department of Justice National Institute of Justice

95815

8.8

This document has been reproduced exactly as received from the person or organization originating it. Points of view or opinions stated in this document are those of the authors and do not necessarily represent the official position or policies of the National Institute of Justice.

Permission to reproduce this copyrighted material has been granted by

Publ:	ic Doma	ain		
U.S.	Dept.	of	Justice	

to the National Criminal Justice Reference Service (NCJRS).

Further reproduction outside of the NCJRS system requires permission of the copyright owner.

X

120

. <u>I</u>.

Bruce G. Dew, Director **Division of Public Safety Programs**



ß

IN STATE

190

DO YOU KNOW

ABOUT JUVENILE JUSTICE IN SOUTH CAROLINA

RICHARD W. RILEY

Governor

OCTOBER 1982

Ritchie Tidwell Deputy Director for Criminal Justice

present for the grade and a supply the advantations

 \bigcirc

This study was supported in part by grants from the Law Enforcement Assistance Administration of the U.S. Department of Justice. Points of view or opinions stated are those of the principal researcher and do not necessarily represent the official position of the U.S. Department of Justice.

2

ACKNOWLEDGEMENT

Principal Researcher of this Report is:

Office of Criminal Justice **Division of Public Safety Programs**

Sincere appreciation is extended to staff members in the criminal justice agencies referred to in this report and the Division of Public Safety Programs staff for their valuable suggestions, information and assistance in contributing to this publication.

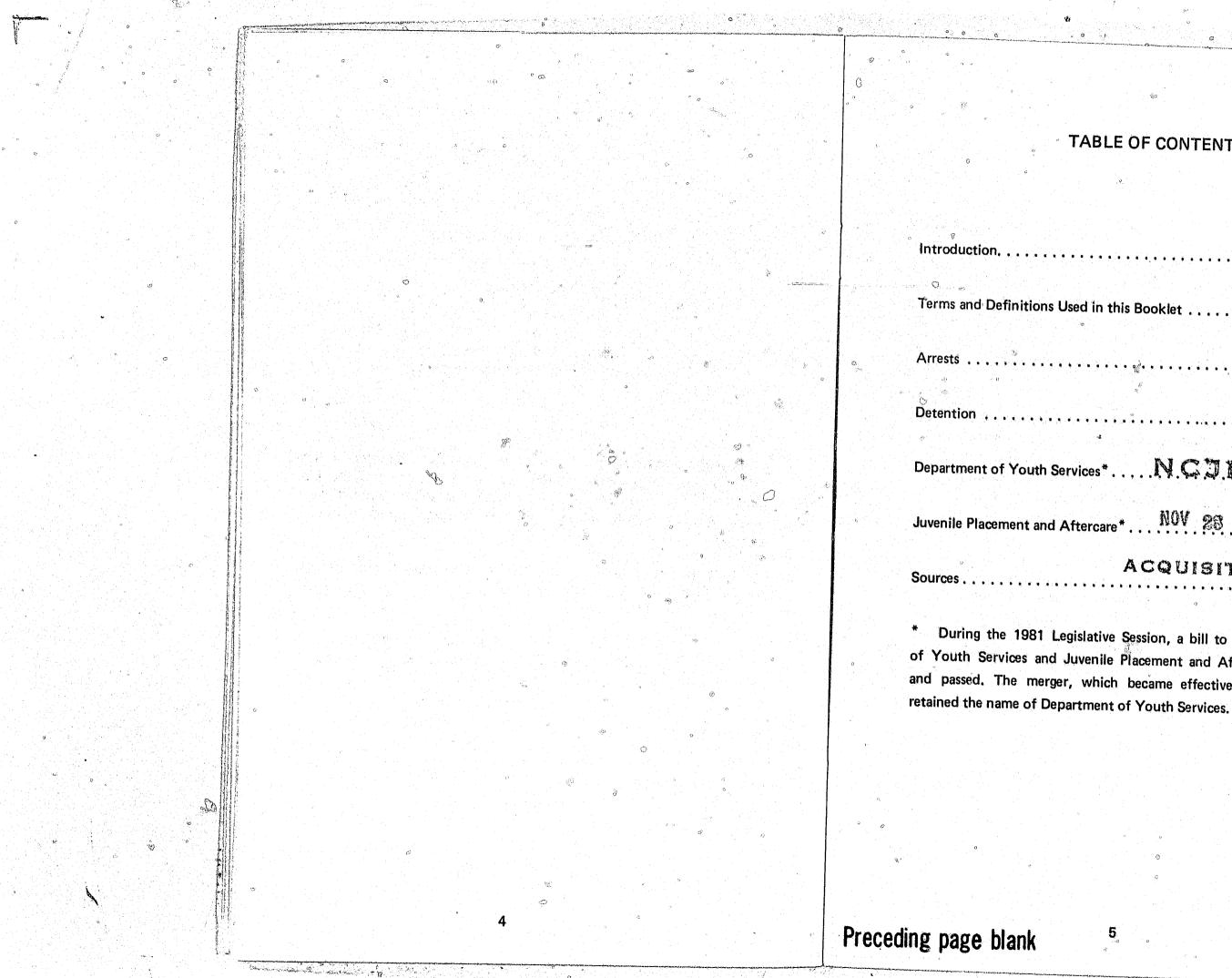
Information regarding this study or copies of this report can be obtained by writing or calling:

> Office of Criminal Justice Division of Public Safety Programs 1205 Pendleton Street Columbia, South Carolina 29201

3

Ernest C. Euler

(803)758-8940



.. a

TABLE OF CONTENTS

© o

PAGE	
•••••••••••••••••••••••••••••••••••••••	
this Booklet	d in this E
•••••••••••••••••••••••••••••••••••••••	••••
• • • • • • • • • • • • • • • • • • • •	••••
N.CJ.R.S	ces*
re*	ercare*.
ACQUISITIONS	

(1) O't'

P.N

During the 1981 Legislative Session, a bill to merge the Departments of Youth Services and Juvenile Placement and Aftercare was introduced and passed. The merger, which became effective on October 1, 1981,

INTRODUCTION

This booklet is designed to provide certain data from the various components of the Juvenile Justice system in South Carolina. Its purpose is to provide factual data to questions that are frequently asked. Additionally, it is intended to highlight the fact that many misconceptions exist concerning juvenile involvement with the Criminal Justice System.

Another function of the booklet is to encourage the reader to pursue a particular area of interest in more depth. The selected findings in this booklet are presented in a simple, non-technical manner. For more detailed information and/or analysis on one or more components please contact the Division of Public Safety Programs, Office of Criminal Justice.

Population information when used is the latest available from the U.S. Bureau of the Census and the South Carolina Division of Research and Statistical Services.

Information is based on calendar year 1981 unless specifically noted otherwise.

6

TERMS USED IN THIS BOOKLET

persons or property.

Part II Offenses are also criminal in nature but are deemed less serious.

Part III Activities, Generally, do not involve criminal offenses, but consist of responses to call for public service,

Index Crimes, which includes all Part I offenses except Manslaughter by negligence, is used as a basic measure of crime. The index crimes were selected for use as an index on the basis of their serious nature, their frequency of occurrence and the reliability of reporting from citizens to law enforcement agencies.

7

Offenses are:

1.	Murder: The willful tary or non-negligent n
2.	Forcible Rape: The use or threat of force (
3.	Robbery: Unlawfully or the threat of for victim.
4.	Aggravated Assault: purpose of inflicting se
5.	Breaking or Entering commit a felony or the
6,	Larceny: The unlawf out the use of force or

Part I Offenses are considered the most serious. They are crimes against

killing of a human being. (includes volunnanslaughter)

carnal knowledge of a female through the does not include statutory rape).

obtaining the property of another by force rce. Robbery occurs in the presence of a

An unlawful attack upon a person for the evere bodily injury.

: The unlawful entry of a structure to eft.

ful taking of the property of another withfraud.

PART I OFFENSES

7. Motor Vehicle Theft: The unlawful taking of a motor vehicle. Motor Vehicle Theft includes alleged joy-rides.

. .

8. Arson: The willful and malicious burning or attempts to burn, with or without intent to defraud, any structure, vehicle, private: property or public property of any kind.

Index Crimes are commonly divided into two categories for the purpose of comparison. The categories are violent and property crime.

VIOLENT CRIMES

Crimes of violence include murder, rape, robbery and aggravated assault. Violent crimes involve the element of personal confrontation between the victim and the offender and, because of their nature, are generally considered to be more serious than nonviolent crimes.

PROPERTY (NONVIOLENT) CRIMES

Property crimes include the offenses of breaking or entering, larceny, motor vehicle theft and arson. While these offenses generally do not involve personal danger to the victim, the value of property lost is many times greater than in violent crimes.

Juvenile, as used in this report is defined as an individual under seventeen years of age.

Adult, an individual seventeen years and older.

Murder Manslaughter **Forcible Rape** Robbery **Aggravated Assault** Breaking or Entering Larceny Motor Vehicle Theft Arson, Burning

PART II OFFENSES

Simple Assaults Forgery and Counterfeiting Fraud Embezzlement Stolen Property: Buying, Receiving, Possession Vandalism Weapons: Carrying, Possession, Etc. Prostitution, Etc., Sex Offenses Drug Law Violations Gambling **Offenses Against Family** Driving Under the Influence Liquor Law Violations Drunkenness **Disorderly Conduct** Vagrancy All Other (Except Traffic) Curfew and Loitering Runaways

JUVENILE PLACEMENT AND AFTERCARE SECTION

Acts Against Persons	When the or harm to
Acts Involving Property	Where the private or
Acts Against Public Order	Where the routine or
	0

ne primary result is personal injury to another person.

ne primary result is damage or loss of public property.

ne primary result is disruption of the r security of the community or family.

Status Offense

'Status offense' means any offense which would not be a misdemeanor or felony if committed by an adult, such as, but not limited to, incorrigibility (beyond the control of parents), truancy, running away, playing or loitering in a billiard room, playing a pinball machine or gaining admission to a theater by false identification.

Reception and Evaluation Center of the Department of Youth Services

Offers a comprehensive diagnostic service for courts and other service agencies throughout the State. Services include comprehensive medical and psychiatric examinations, as well as psychological, educational and vocational assessments.

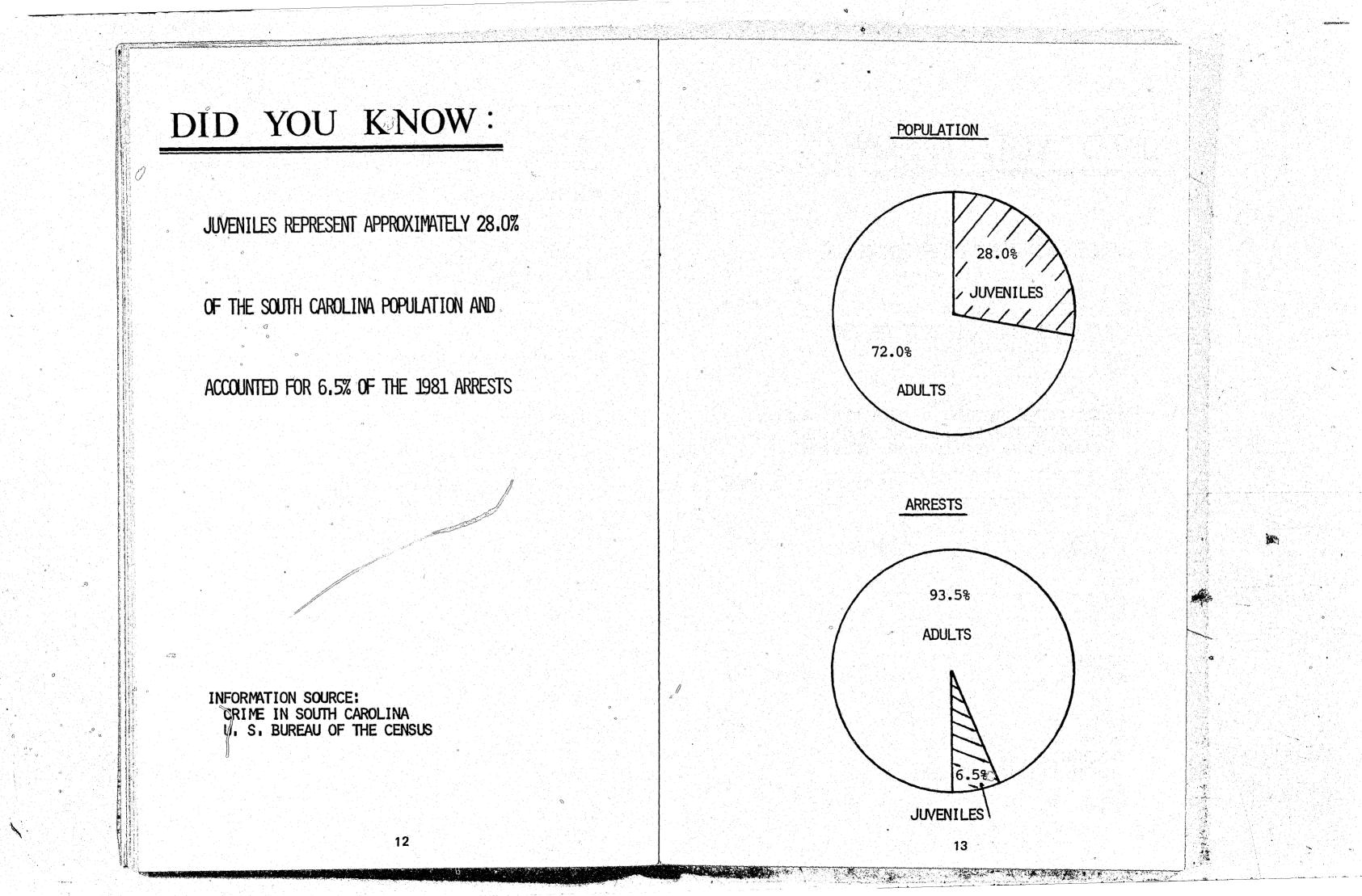
Juvenile Detention

Temporary care of juveniles in physically restrictive facilities. This does not constitute "arrest" but "custody". In South Carolina, with the exception of Charleston, jails serve as detention facilities.

Family Court

Family Courts of South Carolina generally have exclusive jurisdiction over minors under the age of seventeen. South Carolina Code Section 14-21-510 provides that the family court "shall have exclusive original jurisdiction and shall be the sole court for initiating action" concerning a child who "is alleged to have violated or attempted to violate any State or local law or municipal ordinance....."





ARRESTS FOR INDEX* CRIMES DURING 1981

INVOLVED JUVENILES 17,5% OF THE TIME

*INDEX CRIMES INCLUDE: MURDER, RAPE, ROBBERY, AGGRAVATED ASSAULT, BREAKING OR ENTERING, LARCENY, MOTOR VEHICLE THEFT, AND ARSON

14

INFORMATION SOURCE: CRIME IN SOUTH CAROLINA

15

and the set of the

.

(3

MURDER

RAPE

ROBBERY

AGGRAVATED ASSAULT

¥.

BREAKING OR ENTERING

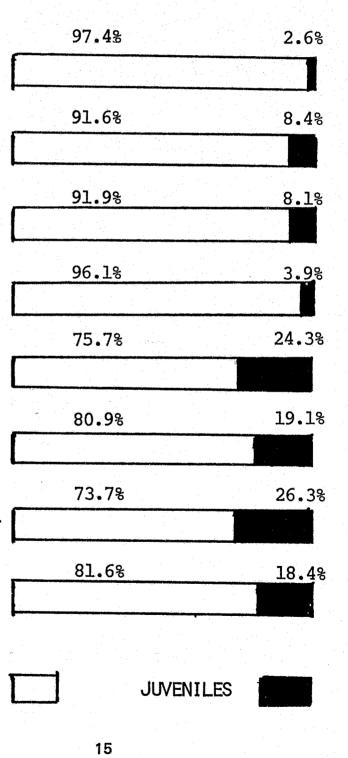
LARCENY

MOTOR VEHICLE THEFT

ARSON

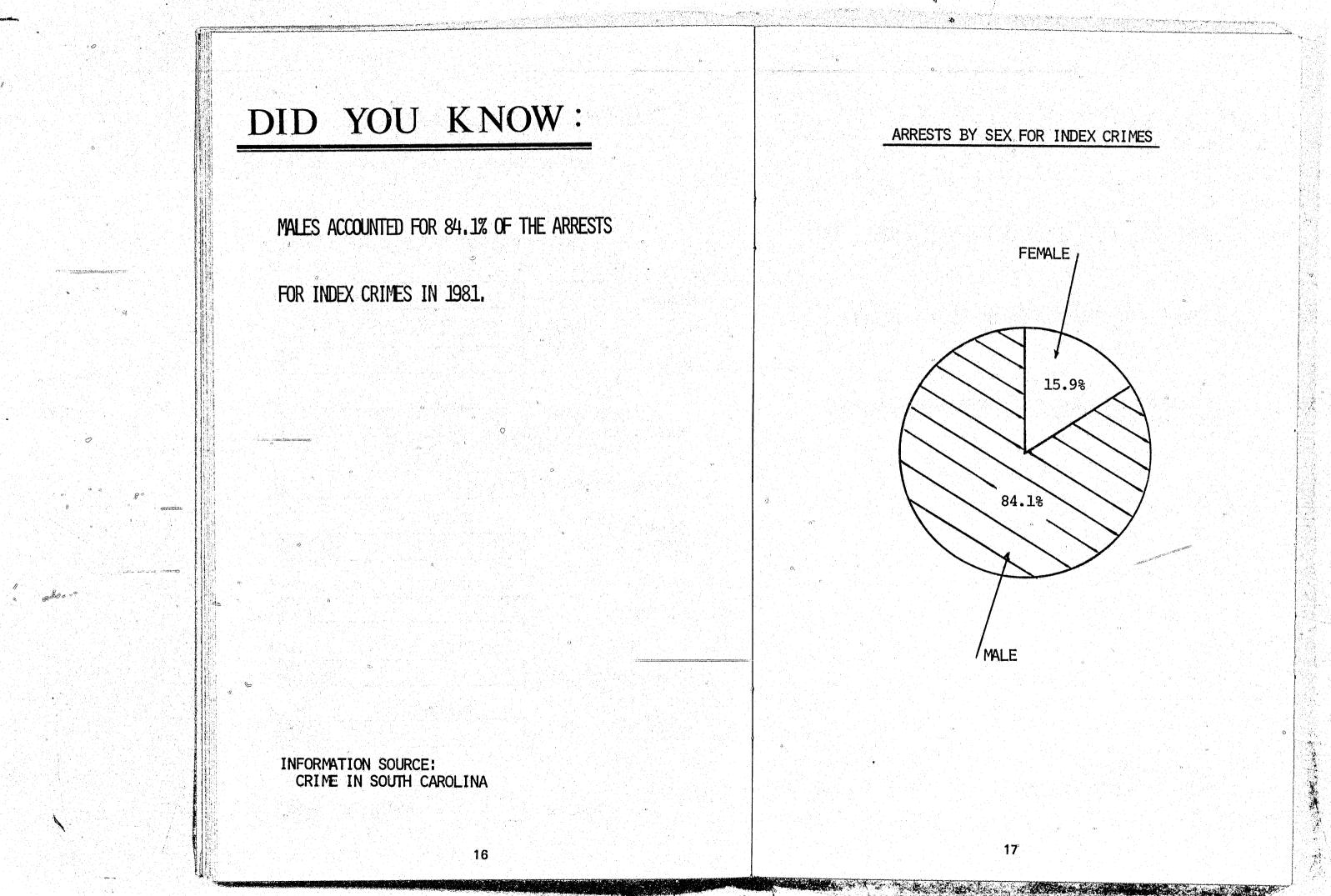
ADULTS

PERCENTAGE OF ARRESTS FOR INDEX CRIMES IN 1981 FOR ADULTS AND JUVENILES



A REAL PROPERTY AND A REAL

.



DURING 1981, ABOUT 1 OUT OF EVERY 20 ARRESTS

(5.0%) FOR VIOLENT* CRIMES INVOLVED A JUVENILE

*VIOLENT CRIMES INCLUDE: MURDER, RAPE, ROBBERY, AND AGGRAVATED ASSAULT

" 1 - (P) " [] · · · ·

And the second second

 \mathbf{v}

INFORMATION SOURCE: CRIME IN SOUTH CAROLINA

TOTAL ARREST FOR VIOLENT CRIME

6,198

JUVENILE ARRESTS FOR VIOLENT CRIMES 307

Sec. 3

APPROXIMATELY 1 OUT OF EVERY 5 ARRESTS

(21.0%) FOR PROPERTY* CRIMES INVOLVED

A JUVENILE IN 1981

*PROPERTY CRIMES INCLUDE: BREAKING OR ENTERING, LARCENY, MOTOR VEHICLE THEFT, AND ARSON

INFORMATION SOURCE: CRIME IN SOUTH CAROLINA

JUVENILE ARRESTS FOR PROPERTY CRIMES 4,759

TOTAL ARRESTS FOR PROPERTY CRIMES

22,699

JUVENILES 15 - 16 YEARS OF AGE ACCOUNTED FOR

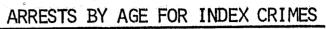
OVER 1 OUT OF EVERY 2 JUVENILE ARRESTS FOR

0

AN INDEX CRIME DURING 1981

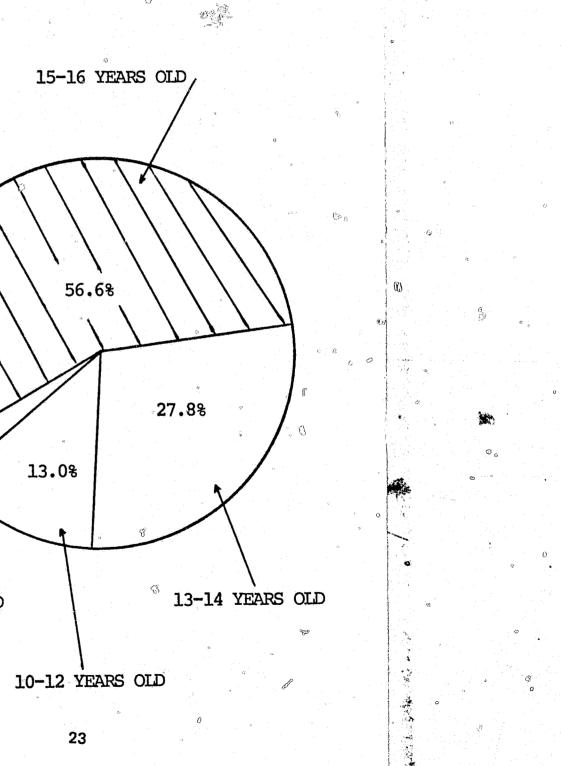
INFORMATION SOURCE: CRIME IN SOUTH CAROLINA UNDER 10 YEARS OLD 2.6%

3



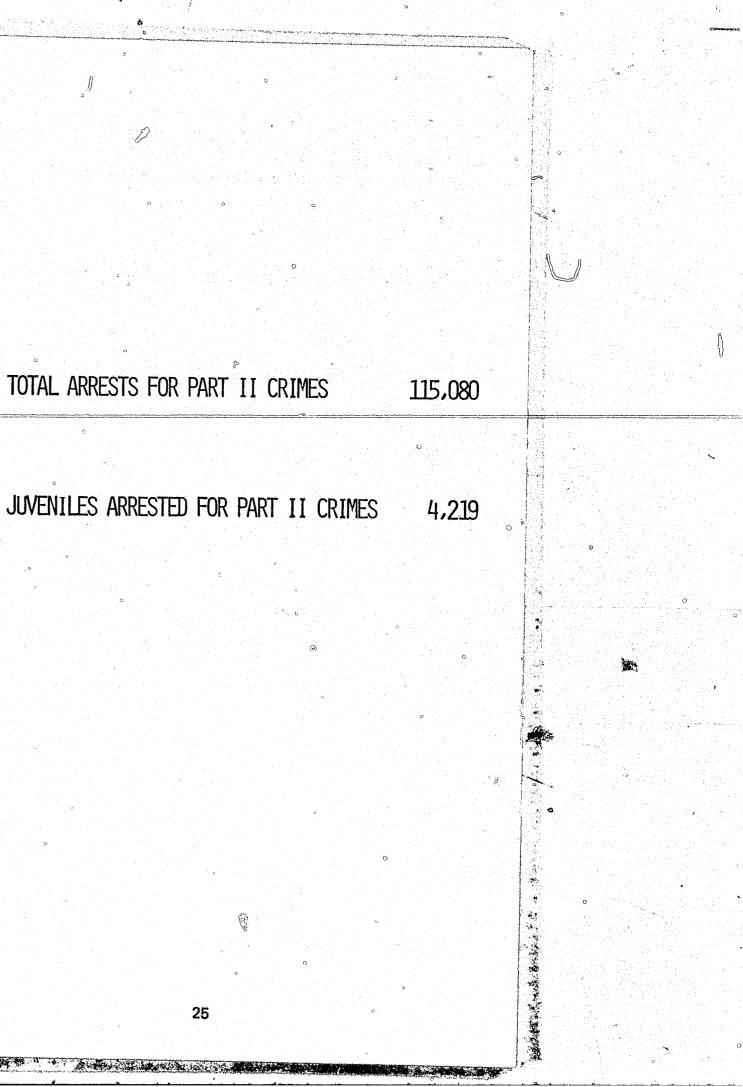
-4

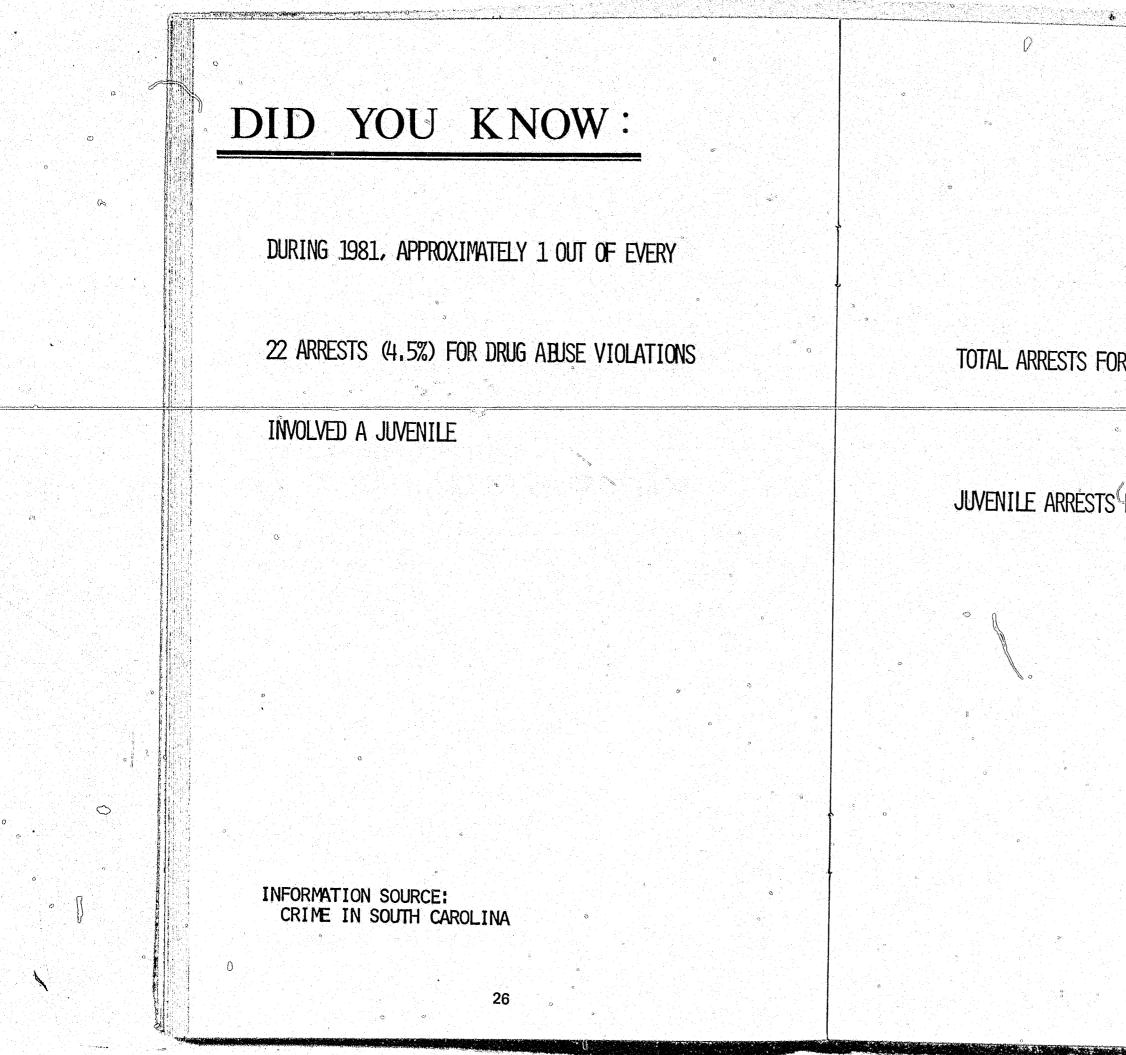
i Pogli i Noti



	DID YOU KNOW:	
	JUVENILES ACCOUNTED FOR 3.7% OF ALL ARRESTS	
 A model of the second seco	FOR PART II* OFFENSES DURING 1981	
	*SEE DEFINITION PAGE	
6		
7		
	INFORMATION SOURCE: CRIME IN SOUTH CAROLINA	
	24	


ń





TOTAL ARRESTS FOR DRUG ABUSE VIOLATIONS 10,135

JUVENILE ARRESTS FOR DRUG ABUSE VIOLATIONS 456



								às tr													310								·			
	1		Š.,	ी					1.81	T	. 7	1		1	÷.	Т			: ÷	T		1		- 1	1				T	T	1.4	2 C
		÷ .	•	1	1.1		- N			1		1	1.13	1	1.	1	÷. 1			14	ſ.,				1		٦.		A	7	<. T	1.1
		10		1		18						L	÷ 4.		÷	1		10	1.1		1.00	۰.		N		5.15		N	/ 1	1:1		. · ·
			∕				∕				ι.	1	J)	2.50	1.1	÷.			1.1	L	•	ŝ. N			7				•
	2	1.55				1.1				- 5				38			80		,		- C - C	÷			ъ. Г.			- 1	1	331	- 52	
÷.,			÷ .				<u>.</u>			1.1				1.5	1	1		14.		- A. 1			· · · ·									

IN 1981, 24.8% OF THE JUVENILES DETAINED

and grand


74 ×

0

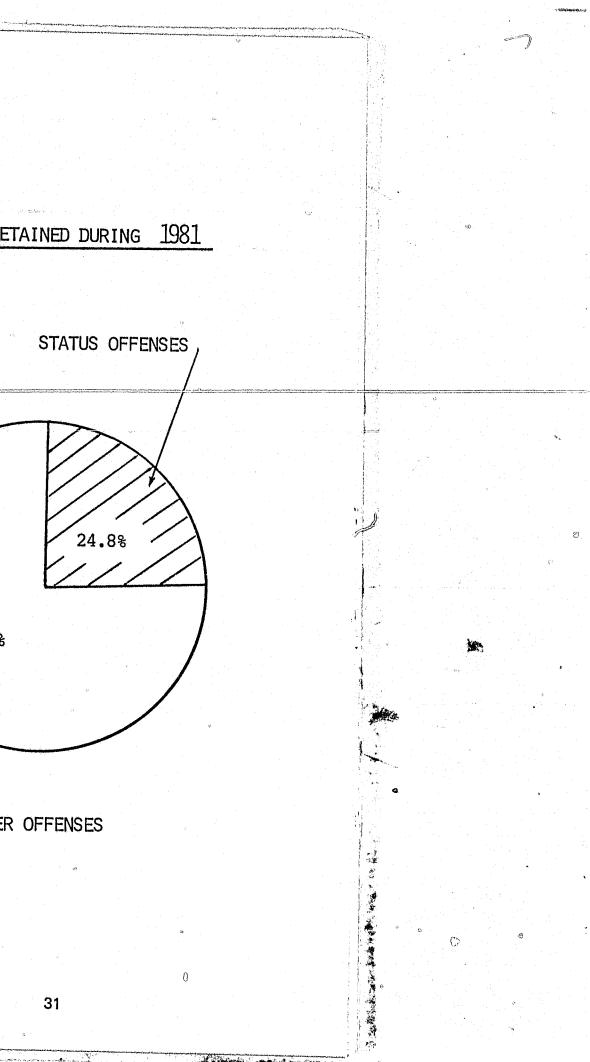
WERE FOR STATUS OFFENSES*

*LEGISLATION HAS BEEN ENACTED THAT PROHIBITS THE PLACING OF STATUS OFFENDERS IN JAILS EFFECTIVE JANUARY 1, 1982

INFORMATION SOURCE: S. C. DEPARTMENT OF CORRECTIONS



	DID YOU KNOW:	13
G	IN 1981, 24.8% OF THE JUVENILES DETAINED	JUVENILES DE
	WERE FOR STATUS OFFENSES*	
0	*LEGISLATION HAS BEEN ENACTED THAT PROHIBITS THE PLACING OF STATUS OFFENDERS IN JAILS EFFECTIVE JANUARY 1, 1982	
		∞ 75.28
C	INFORMATION SOURCE: S. C. DEPARTMENT OF CORRECTIONS	ALL OTHER
	30	



-5

THE NUMBER	of juveniles d	etained in 19	81	⊳ ¶
DECREASED I	3Y 32.7% FROM 1	980*		
		0	0	
	0			6
SERVICES	N SCREENING BY BEGAN IN JANUA CONCURRENCE OF	RY 1981. FELO	NY CASES	Ŵ

INFORMATION SOURCE: D 24 HOUR DETENTION SCREENING EVALUATION

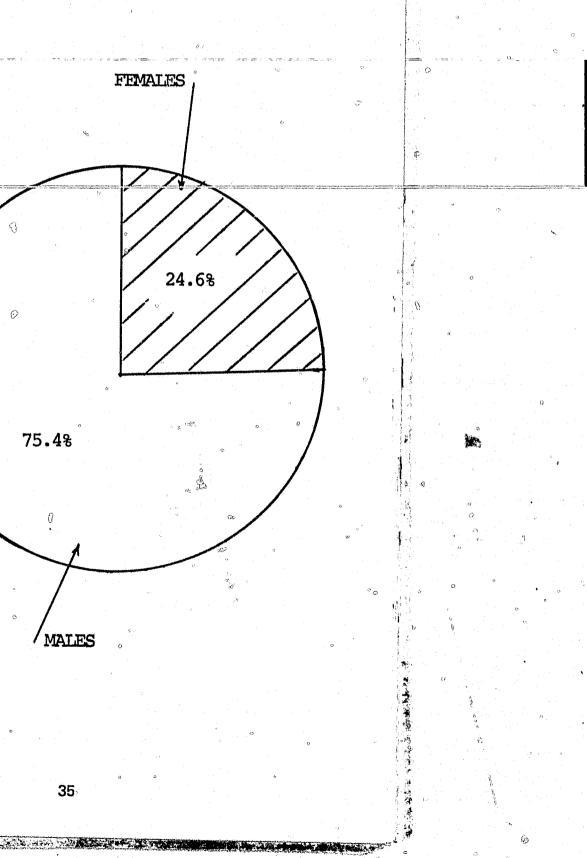
DETENTION CHANGES FROM 1980 TO 1981

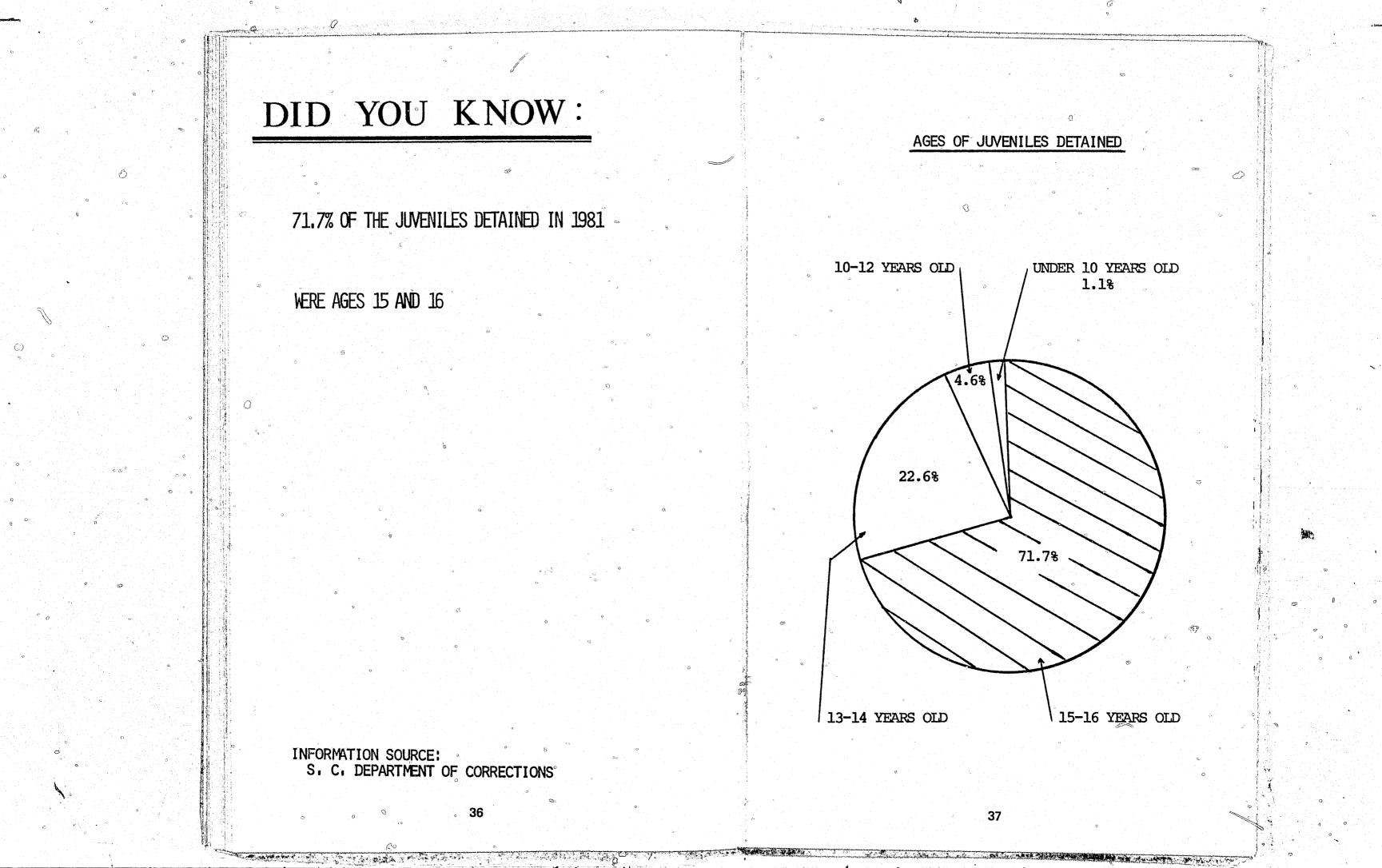
<C?

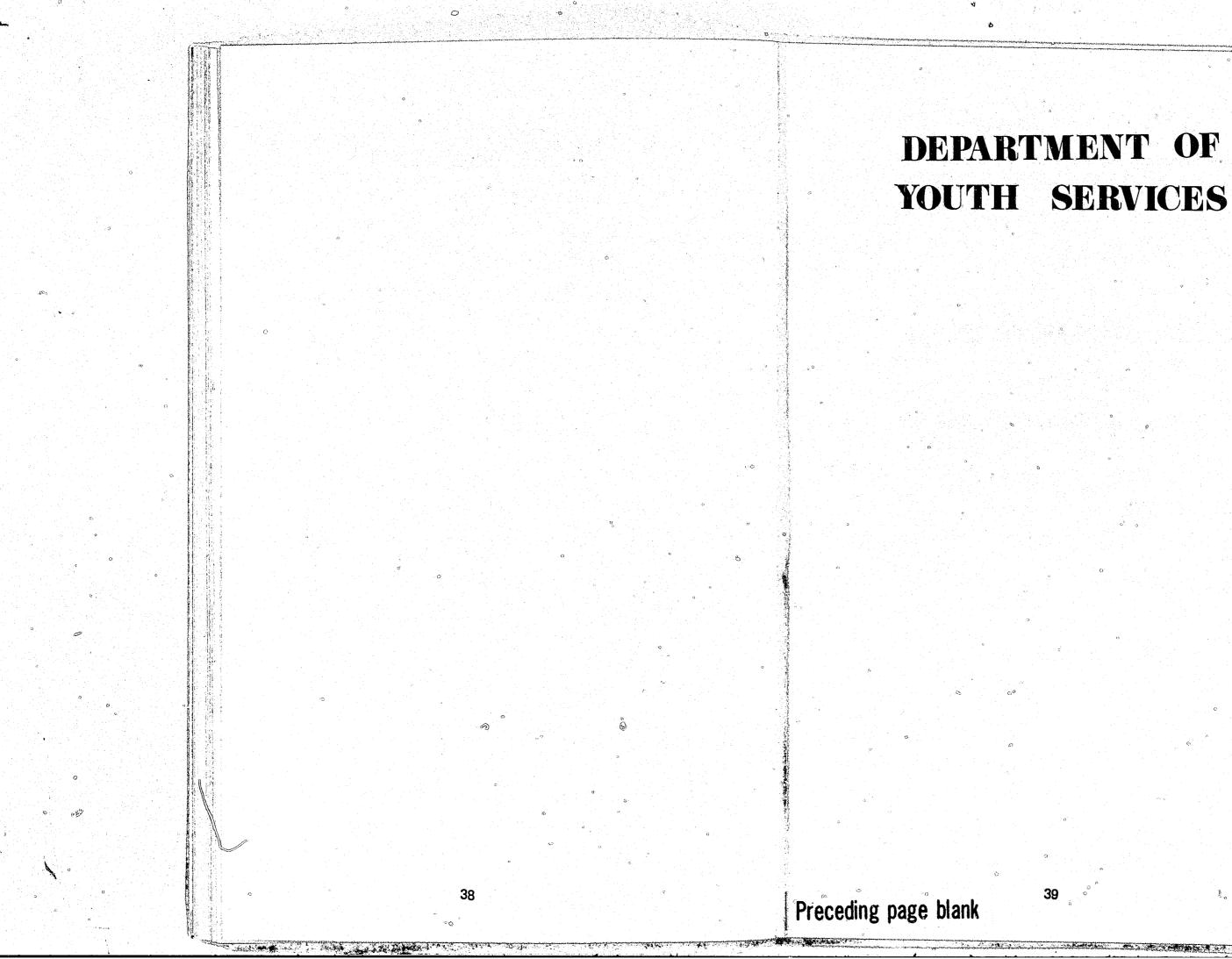
	% CHANGE
VIOLENT	-28.9
SERIOUS PROPERTY	-32.2
MINOR PROPERTY	∘ -30.8
TRAFFIC	-37.8
STATUS	-43.0
NO CHARGE	- 9.8

AVERAGE REDUCTION -32.7

er de la Charles DID YOU KNOW: JUVENILES DETAINED DURING 1981 FEMALES ACCOUNTED FOR 24.6% OF THE FEMALES JUVENILES DETAINED DURING 1981 24.6% 75.4% MALES INFORMATION SOURCE: S. C. DEPARTMENT OF CORRECTIONS 34 35







DID	Y	Ο	U	K	N	JC	V	
	·			 			 Sec. 1 and the second	

DURING FY 1981,

ő ő

ABOUT 1 OUT OF EVERY 5 JUVENILES ADMITTED

TO THE RECEPTION AND EVALUATION CENTER WAS

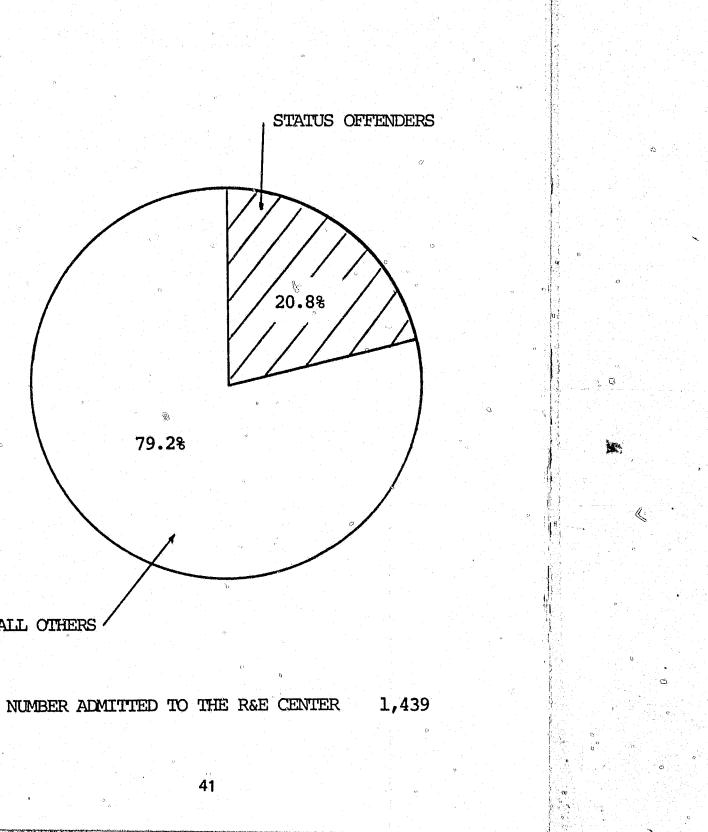
A STATUS OFFENDER

ALL OTHERS

INFORMATION SOURCE: S. C. DEPARTMENT OF YOUTH SERVICES

40

JUVENILES ADMITTED TO THE R&E CENTER



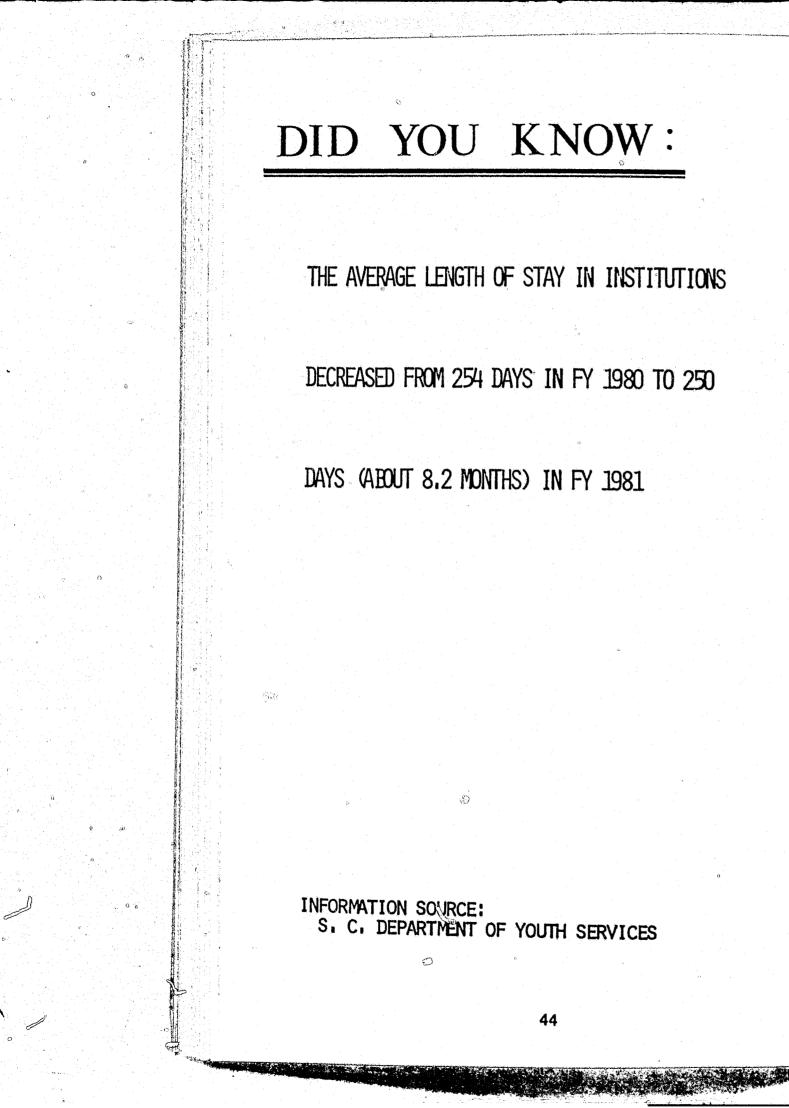
DID YOU KNOW:	
THE AVERAGE DAILY JUVENILE POPULATION AT	
THE 3 STATE INSTITUTION SCHOOLS INCREASED	
BY 6.2% FROM FY 1980 TO FY 1981	
INFORMATION SOURCE: S, C, DEPARTMENT OF YOUTH SERVICES	0
42	

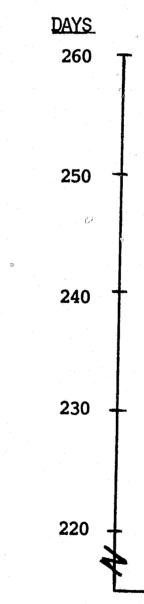
Same and a second second second second

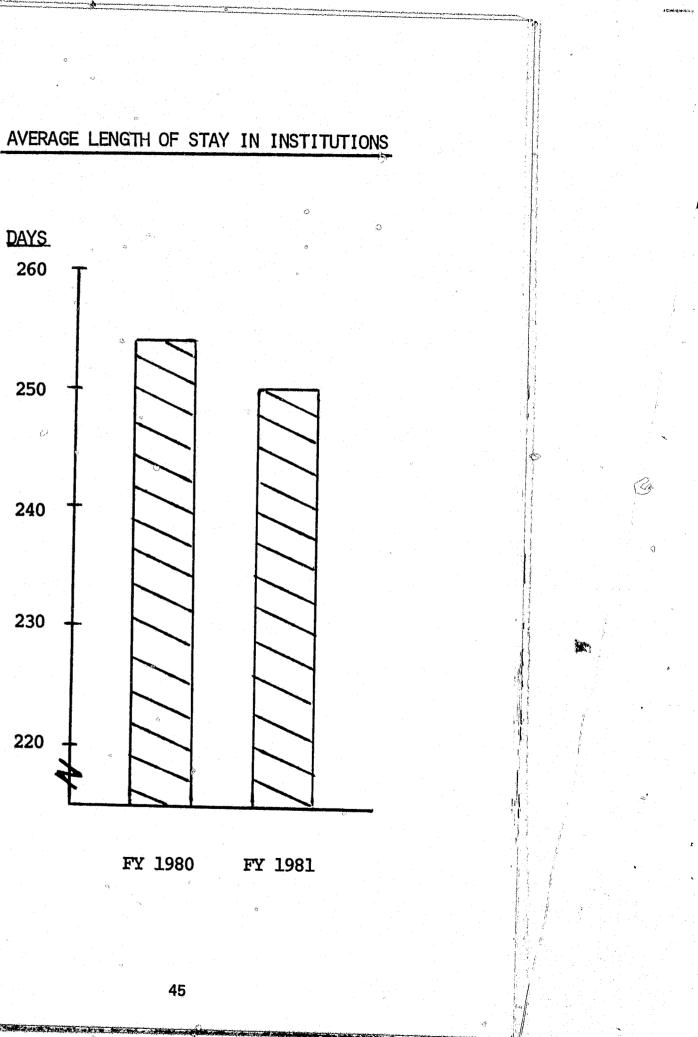
00

AVERAGE DAILY JUVENILE POPULATION FY 1981 568

AVERAGE DAILY JUVENILE POPULATION FY 1980 535







DURING FY 1981,

 \bigcirc

31,3% OF THE JUVENILES ADMITTED TO THE

3 STATE INSTITUTIONS WERE READMISSIONS

NUMBER OF READMISSIONS

INFORMATION SOURCE: S. C. DEPARTMENT OF YOUTH SERVICES

NUMBER OF INSTITUTION ADMISSIONS IN FY 1981 805

252

FAMILY COURT REFERRALS ACCOUNTED FOR 27% OF

ALL CASES REFERRED AND ACCEPTED BY THE YOUTH

BUREAU IN FY 1981

a start and a start of the star



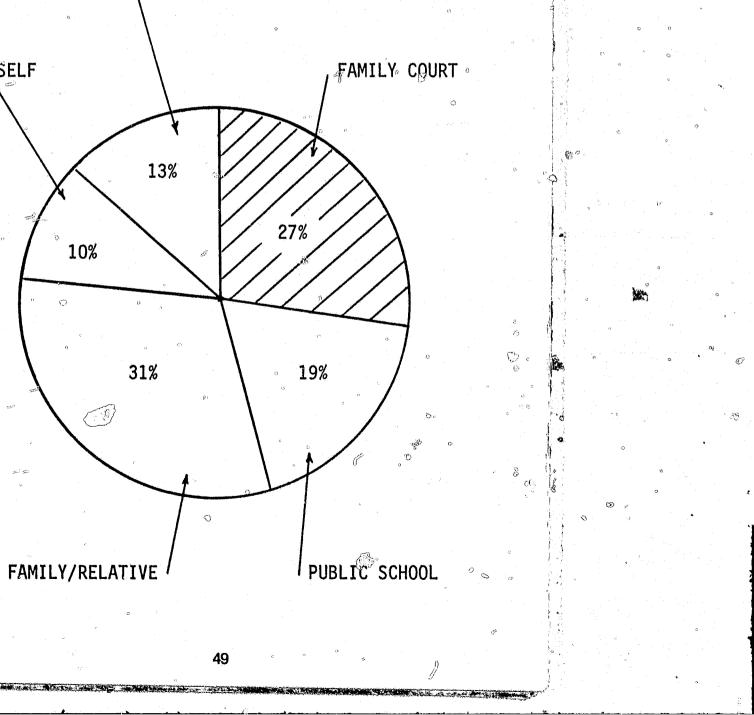



SOURCE OF REFERRAL FY 1981

ALL OTHER

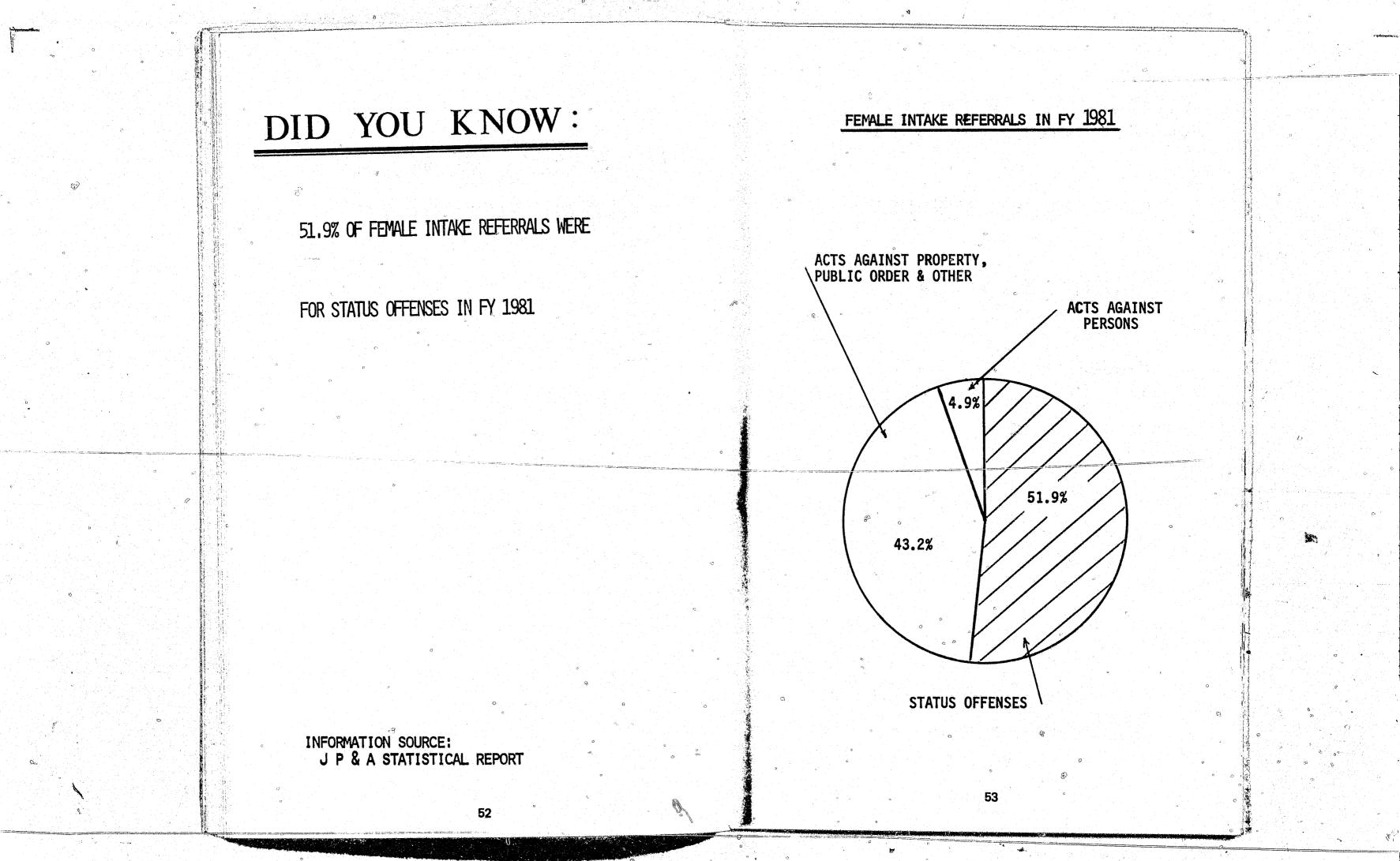
\SELF

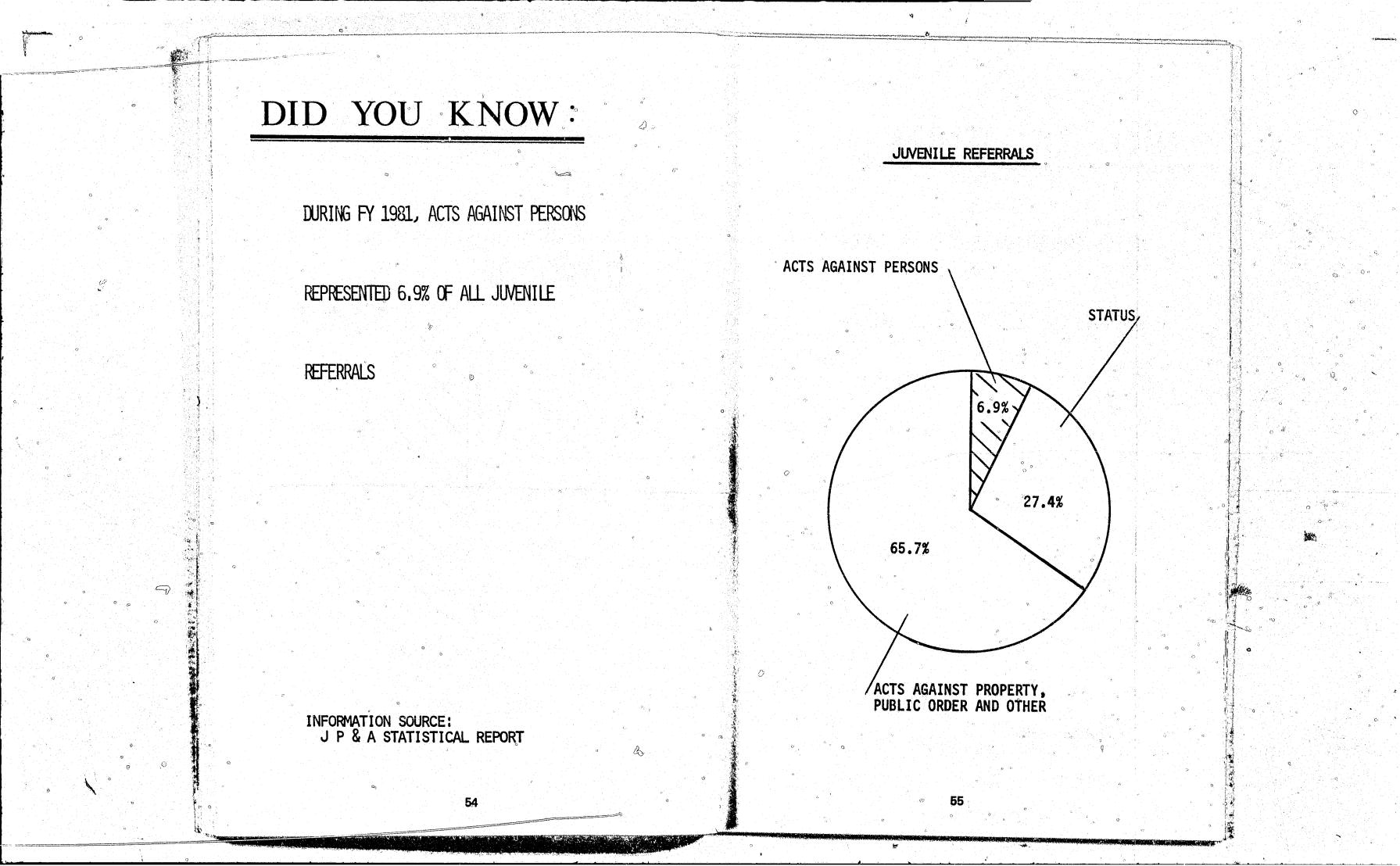
10%

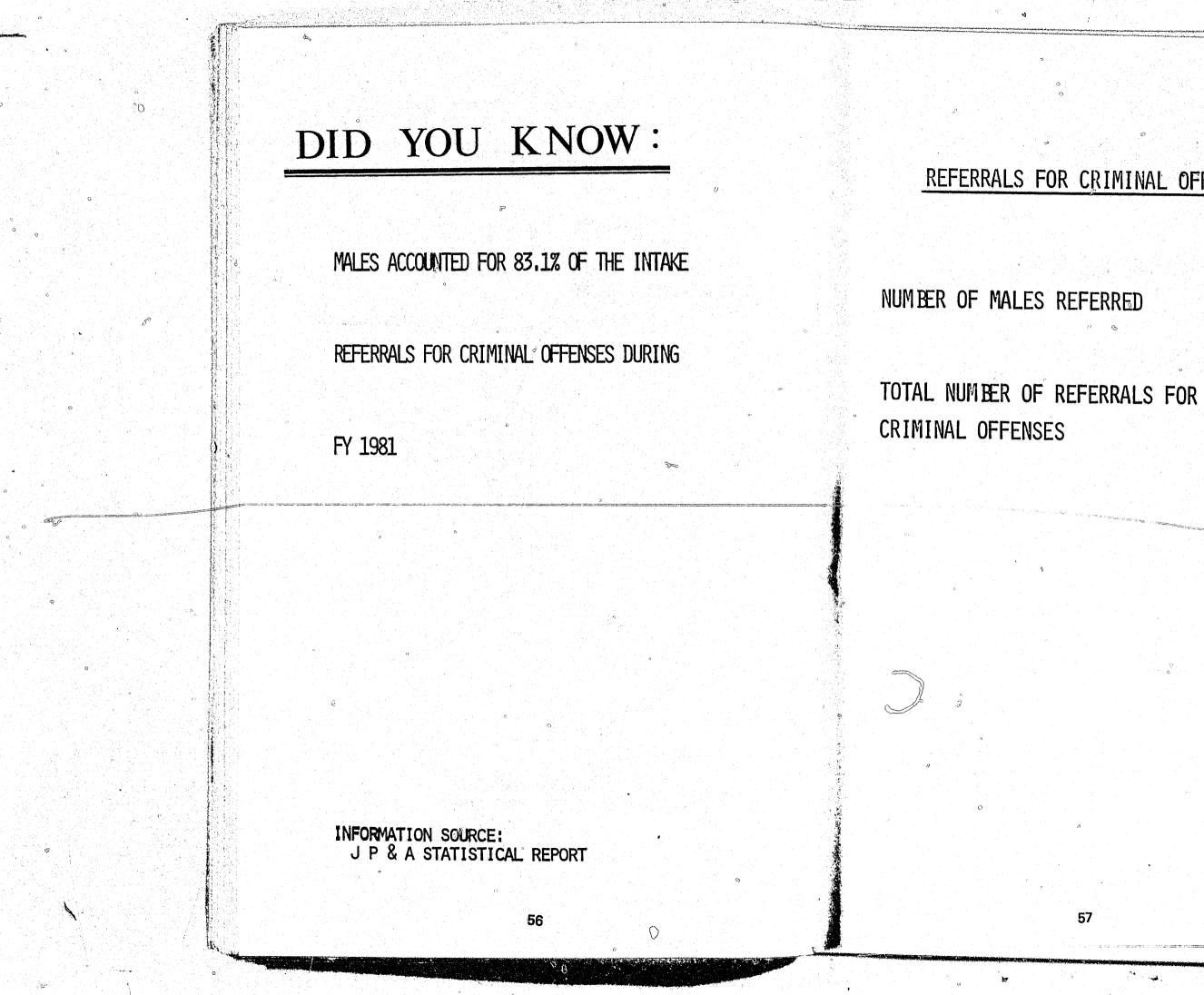




AND AFTERCARE







REFERRALS FOR CRIMINAL OFFENSES

5,941

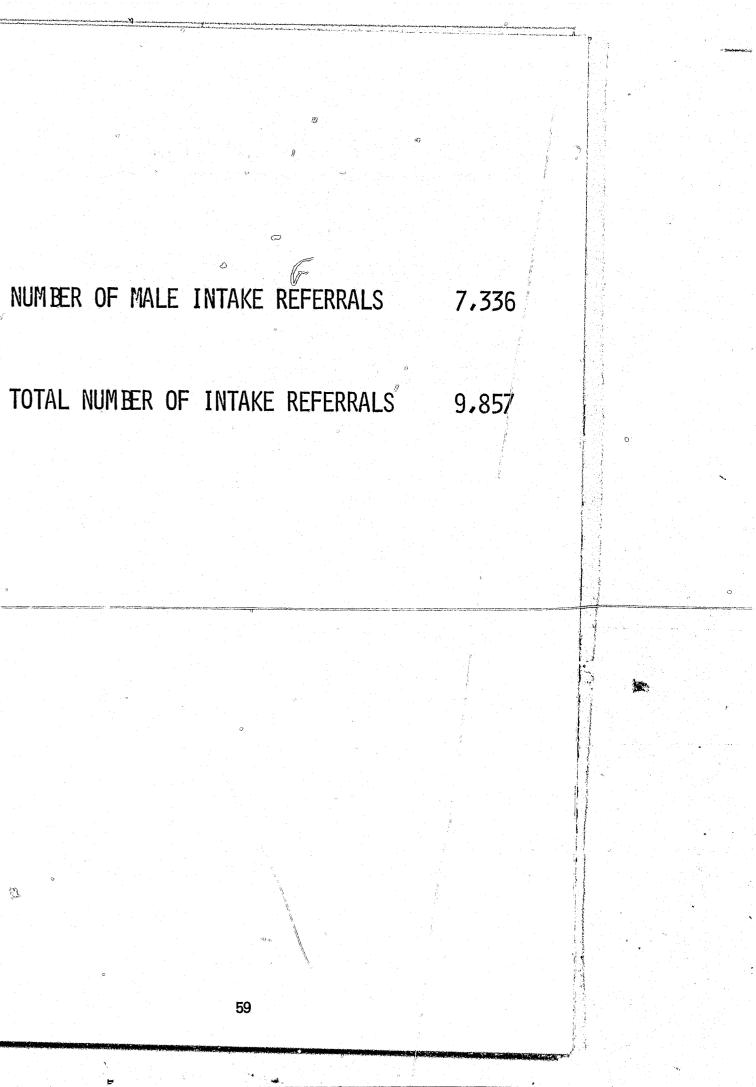
7,153

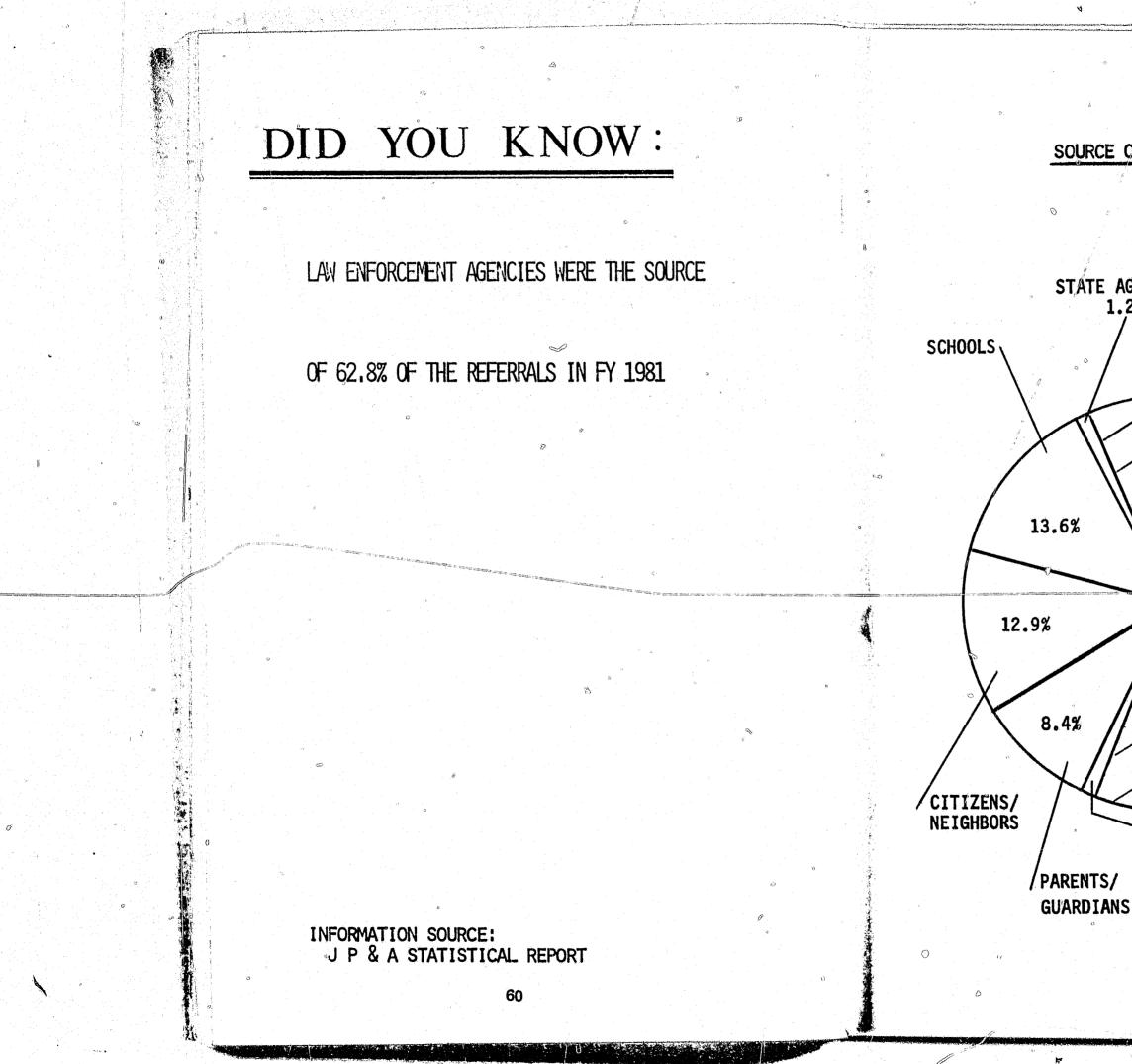
3 OUT OF EVERY 4 JUVENILE INTAKE

REFERRALS IN FY 1981 WERE MALES

Ð

INFORMATION SOURCE: J P & A STATISTICAL REPORT





SOURCE OF REFERRALS STATE AGENCIES 1.2% LAW ENFORCEMENT 62.8% OTHER 1,1% 61

SOURCES

Crime In South Carolina, 1981, South Carolina Law Enforcement Division

<u>1980 Census of Population and Housing, issued</u> March 1981, U.S. Department of Commerce, Bureau of the Census

South Carolina Department of Corrections, Juvenile Detention Data


24 Hour Detention Screening Evaluation, Rob McManus and Priscilla Moore, July 30, 1982.

Report to the People, South Carolina Department of Youth Services, 1980–1981

Statistical Report, South Carolina Department of Juvenile Placement and Aftercare, 1980, 1981

S

E.



්ට

