
National Criminal Justice Reference Service

ncjrs

This microfiche was produced from documents received for inclusion in the NCJRS data base. Since NCJRS cannot exercise control over the physical condition of the documents submitted, the individual frame quality will vary. The resolution chart on this frame may be used to evaluate the document quality.



MICROCOPY RESOLUTION TEST CHART NATIONAL BUREAU OF STANDARDS-1963-A

Microfilming procedures used to create this fiche comply with the standards set forth in 41CFR 101-11.504.

Points of view or opinions stated in this document are those of the author(s) and do not represent the official position or policies of the U. S. Department of Justice.

National Institute of Justice United States Department of Justice Washington, D.C. 20531

he

If you have issues viewing or accessing this file contact us at NCJRS.gov.

10/10/83)

......

CR. Sent 2-22-13



1. 14

RYLAND JUDICIARY

1981-1982

86306 U.S. Department of Justice National Institute of Justice

This document has been reproduced exactly as received from the person or organization originating it. Points of view or opinions stated in this document are those of the authors and do not necessarily represent the official position or policies of the National Institute of Justice.

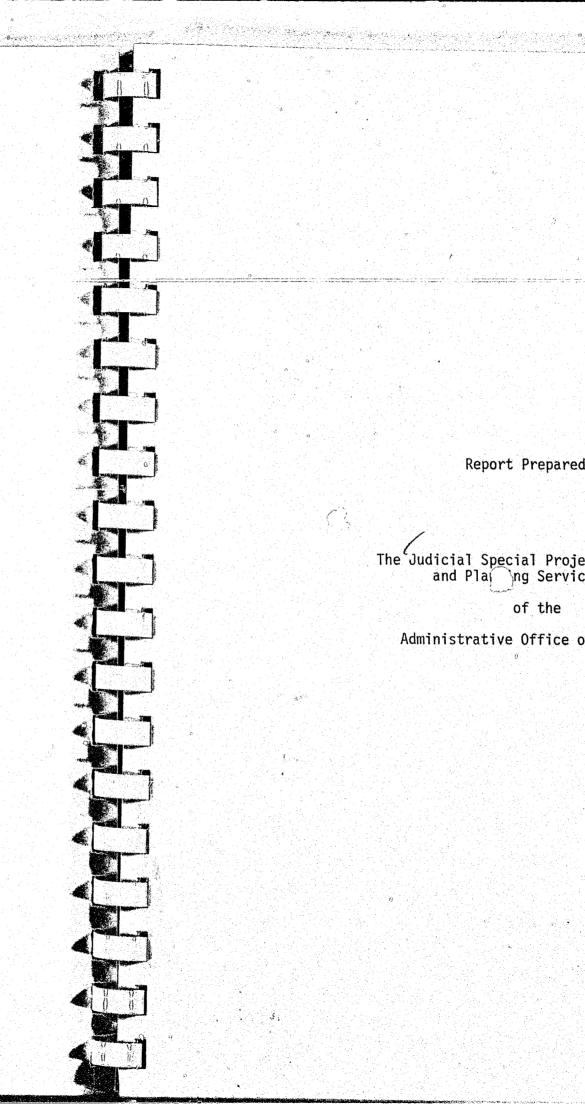
717 . 28 .

Permission to reproduce this copyrighted material has been granted by <u>Administrative Office of the</u>

Courts/Annapolis, MD

to the National Criminal Justice Reference Service (NCJRS).

Further reproduction outside of the NCJRS system requires permis-sion of the copyright owner.



NCJRS

NOV 1 1982

ACQUISITIONS

0

 \bigcirc

ß

Report Prepared By:

The Judicial Special Projects, Research, and Plan ng Services Unit

of the

Administrative Office of the Courts

DEFINITIONS THE COURT OF APPEALS THE COURT OF SPECIAL A THE CIRCUIT COURTS THE DISTRICT COURT

APPENDIX

STATE BOARD OF LAN STANDING COMMITTEN APPELLATE JUDICIAN TRIAL COURT JUDIC

TABLE OF CONTENTS

	1
	7
APPEALS	19
	29
	81
	95
AW EXAMINERS	97
EE ON RULES OF PRACTICE AND PROCEDURE	98
AL NOMINATING COMMISSION	99
CIAL NOMINATING COMMISSIONS	99

CA-1	Disposition
CA-2	Appeals Dock
CA-3	Origin of Ap and Counties
CA-4	Origin of Ap and Counties
CA-5	Five-Year Co
CA-6	Petition Doc
CA-7	Five-Year Co Disposition
CA-8	Disposition

CSA-1	Appeals Dock
CSA-2	Origin of Ap and Counties
CSA-3	Origin of Ap and Counties
CSA-4	Five-Year Con Disposition
CSA-5	Disposition
CSA-6	Disposition (
CSA-7	Relationship Circuit Cour

TABLES

COURT OF APPEALS

of Total Caseload - Court of Appeals

cketed by Term - Court of Appeals - Graph

Appeals by Appellate Judicial Circuits es - Court of Appeals

Appeals by Appellate Judicial Circuits es - Court of Appeals - Pie Chart

Comparative Table - Petitions for Certiorari

ocket (Petitions for Certiorari)

comparative Table - Average Time Intervals for of Appeals

of Court of Appeals Cases - Regular Docket

COURT OF SPECIAL APPEALS

ceted by Term - Court of Special Appeals - Graph

ppeals by Appellate Judicial Circuits 5 - Court of Special Appeals

ppeals by Appellate Judicial Circuits 5 - Court of Special Appeals - Pie Chart

omparative Table - Average Time Intervals for of Appeals

of Court of Special Appeals Cases

of Applications for Leave to Appeal

Between Court of Special Appeals Cases and t Trials

CIRCUIT COURT

<u>General</u>

		CC-20	Five-Year Co
CC-1.1 through	Law, Equity, Criminal, and Juvenile - Filed, Terminated and Pending	CC-21	Fiye-Year Co
CC-1.9	r chu my	CC-22	Applications
CC-2	Percentages of Original Cases Filed and Reopened Cases Heard		
CC-3	Categories of Filings - Original Cases Filed and Reopened Cases Heard		
CC-4	Categories of Terminations - Terminations of Original Cases Filed and of Reopened Cases Heard	CC-23	Five-Year Cor Terminations
CC-5	Terminations as a Percentage of Filings in the Circuit Courts - Graph	CC-24 CC-25	Law Cases - F Five-Year Con
CC-6	Five-Year Comparative Table - All Cases - Filings and Terminations	CC-26	Law Averag Cases and Cum
CC-7	Cases Tried by County and Circuit		Specific Time
CC-8	Cases Tried by Major Jurisdiction		
CC-9	Percentage of Circuit Court Case Filings Originating from the District Court	CC-27	Five-Year Com
CC-10	Law, Equity, Criminal, and Juvenile Hearings		Terminations
CC-11	Average Days from Filing to Disposition	CC-28	Five-Year Com
CC-12	Population and Caseload Per Circuit Court Judge	CC-29	Equity Ave Cases and Cum
CC-13	Five-Year Comparative Table - Cases Filed and Terminated Per Judge		Specific Time
CC-14	Cases Filed in the Circuit Court Per Thousand Population		
CC-15	Ratio of Jury Trials to Population	CC-30	Five-Year Com
CC-16	Five-Year Comparative Graph - Civil Cases Filed		Terminations
CC-17	Appeals from District Court and Administrative Agencies	 CC-31	Criminal Case
CC-18	Five-Year Comparative Graph - Appeals from District Court and Administrative Agencies	CC-32	Five-Year Com
	ii		

Five-Year Comparative Table - Appeals from Administrative

Five-Year Comparative Table - Appeals from the District Court Five-Year Comparative Table - Post Conviction Cases Filed Applications for Review of Criminal Sentences

Law

CC-19

Agencies

Year Comparative Table - Law Cases - Filings and

ases - Ratio of Trials to Dispositions

Year Comparative Table - Law Cases Tried

 Average Days from Filing to Disposition by Age of and Cumulative Percentages of Dispositions Within fic Time Periods

Equity

Year Comparative Table - Equity Cases - Filings and

Year Comparative Table - Equity Cases Tried

y -- Average Days from Filing to Disposition by Age of and Cumulative Percentages of Dispositions Within fic Time Periods

Criminal

Year Comparative Table - Criminal Cases - Filings and

4

nal Cases - Ratio of Trials to Dispositions

Year Comparative Table - Criminal Cases Tried

Criminal -- Average Days from Filing to Disposition by Age of CC-33 Cases and Cumulative Percentages of Dispositions Within Specific Time Periods

Juvenile

- CC-34 Five-Year Comparative Table - Juvenile Causes - Filings and Terminations
- CC-35 Juvenile -- Average Days from Filing to Disposition by Age of Cases and Cumulative Percentages of Dispositions Within Specific Time Periods

DISTRICT COURT

General

- DC-1 Motor Vehicle, Criminal, and Civil Cases Filed or Processed in the District Court of Maryland
- Five-Year Comparative Table Motor Vehicle, Criminal, and Civil Cases Filed in the District Court DC-2
- DC-3 Population and Caseload Per District Court Judge
- DC-4 Cases Filed or Processed in the District Court Per Thousand Population

Motor Vehicle

- DC-5 Motor Vehicle Cases Processed by the District Court of Maryland
- DC-6 Five-Year Comparative Table - Motor Vehicle Cases Processed by the District Court

Criminal

DC-7 Criminal Cases Processed by the District Court of Maryland

iv

Five-Year Comparative Table - Criminal Cases by the Number of Defendants Charged - Processed in the District Court

DC-9

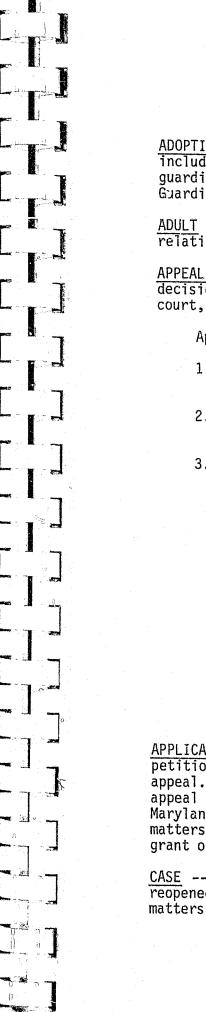
DC-10

District Court

Civil

V

Civil Cases Filed in the District Court of Maryland Five-Year Comparative Table - Civil Cases Filed in the



ADOPTION, GUARDIANSHIP -- This includes all adoptions and guardianships including regular adoptions, guardianship with right to adoption and guardianship with right to consent to long-term case short of adoption. Guardianships of incompetents are reported in "Other - General Equity."

ADULT -- A person who is 18 years old or older charged with an offense relating to juveniles to be heard in Juvenile Court.

APPEAL -- The resorting to a higher court to reverse or correct a decision of a tribunal below. This includes appeals to the circuit court, the Court of Appeals, and the Court of Special Appeals.

Appeals to the circuit courts include:

- 1.
- 2. District Court.

County Commissioner Department of Taxation and Assessments Employment Security Funeral Director Liquor License Commissioners Physical Therapy State Comptroller (Sales Tax, etc.) State Motor Vehicle Authority Supervisors of Elections Tax Court Workmen's Compensation Commission Zoning Appeals

Any other administrative body from which an appeal is authorized.

APPLICATION FOR LEAVE TO APPEAL -- Procedural method by which a petitioner seeks leave of the Court of Special Appeals to grant an appeal. When granted, the matter addressed is transferred to the direct appeal docket of the Court for customary briefing and argument. Maryland Rules of Procedure permit the filing of such applications in matters dealing with post conviction, inmate grievances and denial of or grant of excessive bail in habeas corpus proceedings.

CASE -- A matter having a unique docket number; includes original and reopened (post judgment) matters. (Note: In Fiscal 1982, reopened matters only include those cases which had a hearing.)

Definitions As Used In This Volume

Record - The judge's review of a written or electronic recording of the proceedings in the District Court.

De Novo - The retrial of an entire case initially tried in the

3. Administrative Agency - Appeals from decisions rendered by administrative agencies. For example:

CASELOAD -- The total number of cases filed or pending with a court during a specific period of time. Cases may include all categories of matters (law, equity, juvenile, and criminal).

C.I.N.A. -- Child in Need of Assistance -- Refers to a child who needs the assistance of the court because:

- 1. The child is mentally handicapped or
- 2. Is not receiving ordinary and proper care and attention and
- 3. The parents, guardian or custodian are unable or unwilling to give proper care and attention.

C.I.N.S. -- Child in Need of Supervision -- Refers to a child who requires guidance, treatment or rehabilitation because of habitual truancy, ungovernableness or behavior that would endanger himself or others. Also included in this category is the commission of an offense applicable only to children.

CONDEMNATION -- The process by which property of a private owner is taken for public use without the owner's consent but upon the award and payment of just compensation.

CONTESTED CONFESSED JUDGMENT -- Contesting by a debtor of a judgment entered for a creditor immediately upon filing of a written statement by the creditor to the court.

CONTRACTS -- A case involving a dispute over an oral or written agreement between two or more parties.

> Breaches of verbal or written contracts Landlord/tenant appeals from District Court Some attachments and removals Some claims for summary judgments

DELINQUENCY -- Commission of an act by a juvenile which would be a crime if committed by an adult.

DISPOSITION -- Entry of final judgment in a case.

DISTRICT COURT - CONTESTED -- Only applies to civil, a case that has gone to trial and both parties (plaintiff and defendant) appear.

DISTRICT COURT CRIMINAL CASE -- Single defendant charged per single incident. It may include multiple charges arising from the same incident.

DISTRICT COURT FILING -- The initiation of a civil action or case in the District Court. District Court criminal and motor vehicle cases are reported as "processed" rather than as "filed.'

. 2

DIVORCE, NULLITY -- A proceeding to dissolve a marriage. Original filings under this category include divorce a vinculo matrimonii, divorce a mensa et thoro, and annulment. A reopened case under this category includes hearings held after final decree or other termination in the original case. A reopened case may involve review of matters other than the divorce itself as long as the original case was a divorce. (Examples of the latter may be a contempt proceeding for nonpayment of support, noncompliance with custody agreement, modification of support, custody, etc.)

DOCKET -- Formal record of court proceedings.

EQUITY HEARING -- See "Trials."

FILING -- Formal commencement of a judicial proceeding by submitting the necessary papers pertaining to it. Original filing under one docket number and subsequent reopenings (post judgment) under the same number are counted as separate filings. (Note: In Fiscal 1982, reopened filings include only those reopened cases which had a hearing.)

FISCAL YEAR -- The period of time from July 1 of one year through June 30 of the next. For example: July 1, 1981, to June 30, 1982.

HEARINGS

Criminal or Law -- Any activity occurring in the courtroom or in the judges' chambers on the record and/or in the presence of a clerk is considered a hearing (except motions to continue or trials). Electronic recording equipment, for definition purposes, is the equivalent to the presence of a court reporter.

Examples of Hearings in Criminal

Arraignment Demurrer Motion to quash Motion to dismiss Motion for change of venue Discovery motions Motion to suppress Motion to sever

Motion to compel an answer to an interrogatory Motion ne recipiatur Motion for judgment by default Demurrer Motion for summary judgment Motion to vacate, open, or modify confession of judgment

Examples of Hearings in Law

Equity -- A presentation either before a judge or before a master empowered to make recommendations, on the record or in the presence of a clerk or court reporter, for purposes other than continuance or final determination of the facts of the case. Electronic recording equipment, for definition purposes, is the equivalent to the presence of a court reporter.

Examples of Hearings in Equity

Preliminary motions presented in court, except motions for continuance Determination of alimony pendente lite, temporary custody, etc., in a divorce case Contempt or modification hearings

Juvenile -- A presentation before a judge, master, or examiner on the record in the presence of a clerk or court reporter. Electronic recording equipment, for definition purposes, is the equivalent to the presence of a court reporter.

Examples of Hearings in Juvenile

Preliminary motions presented in court Arraignment or preliminary inquiry Detention (if after filing of petition) Merits or adjudication Disposition Restitution Waiver Review Violation of probation

INDICTMENT -- The product of a grand jury proceeding against an individual.

INFORMATION -- Written accusation of a crime prepared by the State's Attorney's Office.

JURY TRIAL PRAYER - MOTOR VEHICLE -- A request for trial by jury in the circuit court for a charge normally heard in the District Court. A jury trial prayed for a motor vehicle case carries a sentence of more than six months.

JURY TRIAL PRAYER - OTHER (CRIMINAL) -- A request for a trial by jury in the circuit court for charges normally heard in the District Court, except traffic charges or nonsupport.

MISCELLANEOUS DOCKET -- Established for and maintained primarily as a method of recording and identifying those preliminary proceedings or collateral matters before the Court of Appeals other than direct appeals.

traffic charge.

prosecute the case.

NONSUPPORT -- A criminal case involving the charge of nonsupport.

ORIGINAL FILING -- See "Filing."

OTHER APPEALS (CRIMINAL) -- An appeal of a District Court verdict except one arising from a traffic charge or nonsupport.

OTHER DOMESTIC RELATIONS -- Matters related to the family other than divorce, guardianship, adoption or paternity. Examples of this category include support, custody, and U.R.E.S.A. cases.

incompetent persons.

OTHER LAW -- This category includes:

Conversion Detinue Ejectment Issues from Orphans' Court

upon another. Certain attachments. Consent tort. harm. Miscellaneous.

PATERNITY -- A suit to determine fatherhood responsibility of a child born out of wedlock. A reopened case under this category may involve matters other than the finding of paternity suit. Examples of the latter include reopening the paternity action after having been stetted,

MOTOR TORTS -- Personal injury and property damage cases resulting from automobile accidents. (This does not include consent cases.)

MOTOR VEHICLE APPEALS -- An appeal of a District Court verdict in a

NOLLE PROSEQUI -- A formal entry upon the record by the plaintiff in a civil suit, or the State's Attorney in a criminal case, to no longer

OTHER GENERAL EQUITY -- This category includes, among other things, injunctions, change of name, foreclosure, and guardianship of

> Attachments on original process Mandamus Replevin Trespass

OTHER TORTS -- Personal injury and property damage cases resulting from:

Assault and battery - an unlawful force to inflict bodily injury

False imprisonment - the plaintiff is confined within boundaries fixed by the defendant for some period of time. Libel and slander - a defamation of character. Malicious prosecution - without just cause an injury was done to somebody through the means of a legal court proceeding. Negligence - any conduct falling below the standards established by law for the protection of others from unreasonable risk of

contempt proceeding for nonpayment of child support and modification proceedings to change amount or terms of the decree.

PENDING CASE -- Case in which no final disposition has occurred.

<u>POST CONVICTION</u> -- Proceeding instituted to set aside a conviction or to correct a sentence that was unlawfully imposed.

<u>REOPENED FILING</u> -- The first hearing held on a case after a final judgment on the original matter has been entered.

<u>STET</u> -- Proceedings are stayed; one of the ways a case may be terminated.

TERMINATION -- Same as "Disposition."

TRIALS

CRIMINAL

<u>Court Trial</u> -- A contested hearing on the facts of the case to decide the guilt or innocence of the defendant where one or more witnesses has been sworn.

<u>Jury Trial</u> -- A contested hearing on the facts of the case to decide the guilt or innocence of the defendant, where the jury has been sworn.

EQUITY

<u>Court Trial</u> -- A hearing on the merits of the case either before a judge or before a master empowered to make recommendations, to present evidence for the final disposition, where testimony is given by one or more persons.

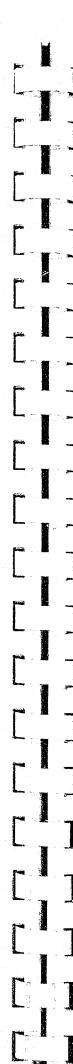
<u>Jury Trial</u> -- A contested hearing on the facts of the case to decide in favor of either party where a jury has been sworn.

LAW

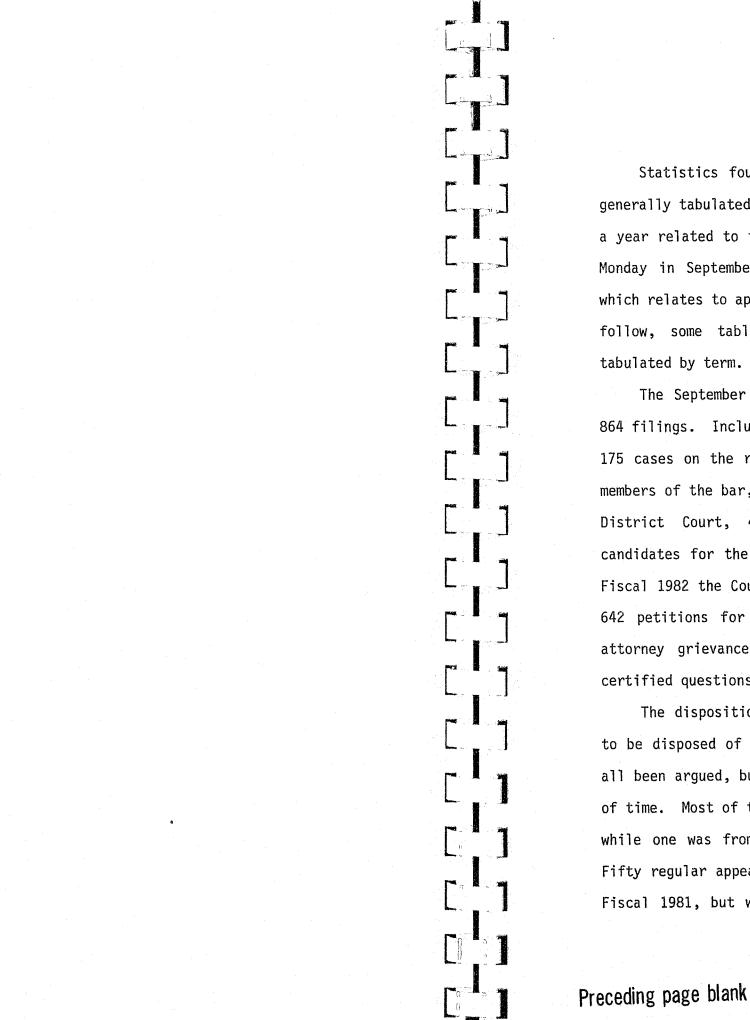
<u>Court Trial</u> -- A contested hearing (excluding preliminary motion) on the facts of the case to decide in favor of either party where testimony is given by one or more persons.

Jury Trial -- A contested hearing on the facts of the case to decide in favor of either party where the jury has been sworn.

<u>UNREPORTED CATEGORY</u> -- A filing counted for case type (law, equity, criminal, or juvenile) but not for category within the case type.



THE COURT OF APPEALS



Statistics found in this section of the <u>Statistical Abstract</u> are generally tabulated by fiscal year although the Court of Appeals follows a year related to the term of court, which always begins on the second Monday in September. For each term of court there is a term docket which relates to appeals heard during that term. In the statistics that follow, some tables are tabulated by fiscal year and others are tabulated by term.

The September 1981 term dockets of the Court of Appeals recorded 864 filings. Included in that figure were 646 petitions for certiorari, 175 cases on the regular docket, 27 disciplinary proceedings involving members of the bar, 3 certified questions of law from the United States District Court, 4 character committee proceedings in regard to candidates for the bar, and 9 miscellaneous appeals. By the close of Fiscal 1982 the Court of Appeals had disposed of 863 matters, including 642 petitions for certiorari, 170 cases from its regular docket, 25 attorney grievance proceedings, 4 character committee proceedings, 3 certified questions of law, and 19 miscellaneous appeals.

The disposition of 170 regular appeals left only an additional 59 to be disposed of as of June 30, 1982. That latter number had nearly all been argued, but opinions had not been filed due to the constraints of time. Most of the 170 dispositions were from the 1981 docket (116), while one was from the 1979 docket and 3 were from the 1982 docket. Fifty regular appeals were from the 1980 docket, having been argued in Fiscal 1981, but were disposed of in Fiscal 1982. The Court filed a

THE COURT OF APPEALS

total of 140 majority opinions in Fiscal 1982, 12 of which were per curiam. It also filed 28 dissenting opinions, **4** concurring opinions, and 7 dissenting in part and concurring in part. Appeals on the 1981 regular docket were argued, in an average, 3.4 months after filing and were decided in an additional 3.1 months.

Approximately 29.7 percent (52) of the 175 appeals on the 1981 regular docket originated in Baltimore City (Sixth Appellate Judicial Circuit). The Third Appellate Circuit recorded 39, followed by the Fourth with 37, the Fifth with 20, the Second with 18, and the First with 9. Following Baltimore City, Montgomery County had the next highest number of appeals with 31. Prince George's County was next with 29, Anne Arundel County with 17, and Baltimore County had only 14. The combined total of the four metropolitan counties plus Baltimore City was 143 or 81.7 percent of the total 1981 docket.

During Fiscal 1982, 642 petitions for certiorari were disposed of by the Court of Appeals. Criminal petitions constituted 51.9 percent (333) while the remaining 48.1 percent (309) were of a civil nature. The Court granted 18.8 percent (121) of the total petitions, 82 of which were civil and 39 of which were criminal.

During Fiscal 1982, the Court of Appeals admitted 919 persons to the practice of law, including 103 attorneys from other jurisdictions. It also conducted 25 disciplinary proceedings involving members of the Maryland Bar. Regular Dock Petitions for Attorney Grid Character Con Certified Qua Miscellaneou

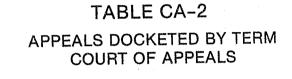
Total Dispos

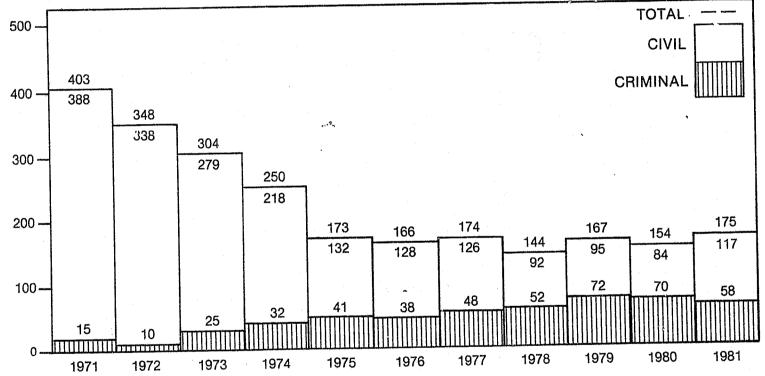
TABLE CA-1


DISPOSITION OF TOTAL CASELOAD COURT OF APPEALS


JULY 1, 1981 - JUNE 30, 1982 FISCAL 1982

et 1	70
or Certiorari 6	42
evance Proceedings	25
mmittee Proceedings	4
estions of Law	3
s Appeals	19
itions 8	63









FIRST APPELLAT

Cecil County Kent County Queen Anne's Talbot Count Caroline Cou Dorchester Co Wicomico Cou Worcester Cou Somerset Cou

SECOND APPELLA

Baltimore Gó Harford Coun

THIRD APPELLAT

Garrett Count Allegany Cour Washington Co Frederick Cou Montgomery Co

FOURTH APPELLA

Prince George Charles Count Calvert Count St. Mary's Co

FIFTH APPELLAT

Carroll Count Howard County Anne Arundel

SIXTH APPELLAT

Baltimore Ci

TOTAL

TABLE CA-3

ORIGIN OF APPEALS BY APPELLATE JUDICIAL CIRCUITS AND COUNTIES COURT OF APPEALS

1981 TERM

TE CIRCUIT		9
у	3 0	
s County ty	0 1	
unty County	2 1	
unty ounty	1 1	
unty	0	
ATE CIRCUIT		18
ðunty nty	14 4	
TE CIRCUIT		39
nty unty County ounty County	0 3 5 0 31	
ATE CIRCUIT		37
ge's County nty nty County	29 3 3 2	
TE CIRCUIT		20
nty ty I County	1 2 17	
TE CIRCUIT		52
ity	52	
		175

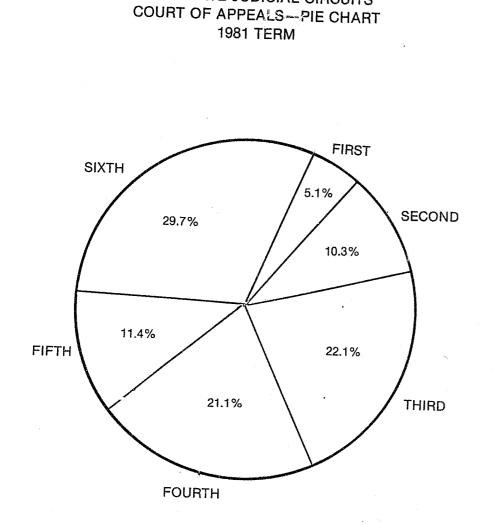


TABLE CA-4 ORIGIN OF APPEALS

ΒY APPELLATE JUDICIAL CIRCUITS

FIRST APPELLATE CIRCUIT-9 or 5.1% SECOND APPELLATE CIRCUIT-18 or 10.3% THIRD APPELLATE CIRCUIT-39 or 22.4% FOURTH APPELLATE CIRCUIT-37 or 21.1% FIFTH APPELLATE CIRCUIT-20 or 11.4% SIXTH APPELLATE CIRCUIT-52 or 29.7% TOTAL—STATE —175 or 100%

14

TABLE CA-5 FIVE-YEAR COMPARATIVE TABLE PETITIONS FOR CERTIORARI FISCAL 1978 - FISCAL 1982 Fiscal Tot Year Dispos 1977-78 4 1978-79 1979-80 4 1980-81 65 1981-82 64

	Granted	Dismissed	Denied	Withdrawn	Total
PETITIONS	121	3	517	1	642
Civil	82	1	225	1	309
Criminal	39	2	292		333

otal Dsitions	Number Granted	Percentage
91	92	18.7
163	101	21.8
95	121	24.4
555	129	19.7
42	121	18.8

toine set-

TABLE CA-6

PETITION DOCKET

(Petitions for Certiorari)

JULY 1, 1981 - JUNE 30, 1982 FISCAL 1982

TABLE CA-7

FIVE-YEAR COMPARATIVE TABLE AVERAGE TIME INTERVALS FOR DISPOSITION OF APPEALS

(In Days and Months)

Docket	Original Filing to Disposition in Circuit Court	Disposition in ' Circuit Court to Docketing in Court of Appeals	Docketing to Argument	Argument to Decision
1977	417	213	81	51
	13.9	7.1	2.7	1.7
1978	507	270	105	83
	16.9	8.6	3.5	2.8
1979	486	281	112	83
	16.2	9.4	3.7	2.8
1980	432	331	115	110
	14.4	11.0	3.8	3.7
1981	385	175	103	94
	12.8	5.8	3.4	3.1

Affirmed Reversed Dismissed - Opinion Filed Dismissed Without Opinion Remanded Without Affirmance or Reversal Affirmed in Part, Reversed in Part Modified and Affirmed Dismissed Prior to Argument or Submission Transferred to Court of Special Appeals Advanced Total Cases Disposed During Fiscal 1982 Total Cases Pending at Close of Fiscal 1982 Origin 1979 Docket 1980 Docket 1981 Docket 1982 Docket

-


TABLE CA-8

DISPOSITION OF COURT OF APPEALS CASES

Regular Docket

JULY 1, 1981 - JUNE 30, 1982 FISCAL 1982

	Law	Equity	Juvenile	Criminal	Total
	25	11	4	16	56
	21	7	1	17	46
	2	1	0	3	6
	1	0	1	1	3
e	11	12	0	7	30
	4	2	0	5	11
	1	1	0	0	2
t	6	2	0	3	11
	1	0	0	1	2
	0	2			3
	72	38	7	53	170
	16	15	2	26	59
	0 25 63 0	0 8 45 0	0 0 9 0	1 17 58 3	1 50 175 3



THE COURT OF SPECIAL APPEALS

In studying the statistics in this section of the <u>Statistical</u> <u>Abstract</u>, the remarks as to term of court and fiscal year found in the previous section, are applicable here as well. During the fiscal year, July 1, 1981 through June 30, 1982, the Court of Special Appeals had 1,916 regular appeals before it for consideration. One hundred fifty-nine of those were from the 1980 term docket and had been heard during the previous fiscal year, but had not been disposed of by opinion due to the short amount of time between hearing and close of the fiscal year. Seventy-one cases were advanced from the 1982 term docket while 1,686 were filed on the 1981 term docket.

Although the Court had 1,916 regular appeals before it for consideration in Fiscal 1982, there actually were 1,839 appeals filed during the fiscal year from the 1981 and 1982 term dockets. These 1,839 appeals do not include 1,082 prehearing information reports which were received in the Clerk's Office pursuant to Maryland Rules 1022-1024. These appeals were either scheduled for prehearing conference or proceeded through the regular appellate process as stipulated in Maryland Rule 1024 a.1. Cases finally disposed of by prehearing conference are never placed on the regular docket or listed as filings. Cases not finally disposed of by this process will be placed on subsequent dockets and will then be included among filings.

Of the 1,742 appeals on the 1981 docket, 523 (30.0 percent) originated in the Sixth Appellate Judicial Circuit (Baltimore City), followed by the Third Appellate Circuit with 328, and the Fourth with


Preceding page blank

THE COURT OF SPECIAL APPEALS

308. The Second, Fifth, and First Appellate Circuits tallied 210, 207, and 166, respectively. Prince George's County noted 241 appeals, followed closely by Montgomery County with 223. Baltimore and Anne Arundel Counties recorded nearly the same with 167 and 159. The total 790 appeals from these four counties, when added to the 523 from Baltimore City, accounted for over three-fourths (75.4 percent) of the 1981 docket.

By the close of the 1982 fiscal year, the Court of Special Appeals had disposed of 1,618 appeals, leaving 298 pending. The latter number had been argued, but had not been concluded by opinion. The Court filed 1,161 majority opinions of which 176 were reported and 985 were unreported. Appeals averaged 5.4 months from docketing to argument and 0.9 months from argument to disposition.

In addition to its massive regular docket, the Court also considered 134 applications for leave to appeal. It granted 6 of those applications.



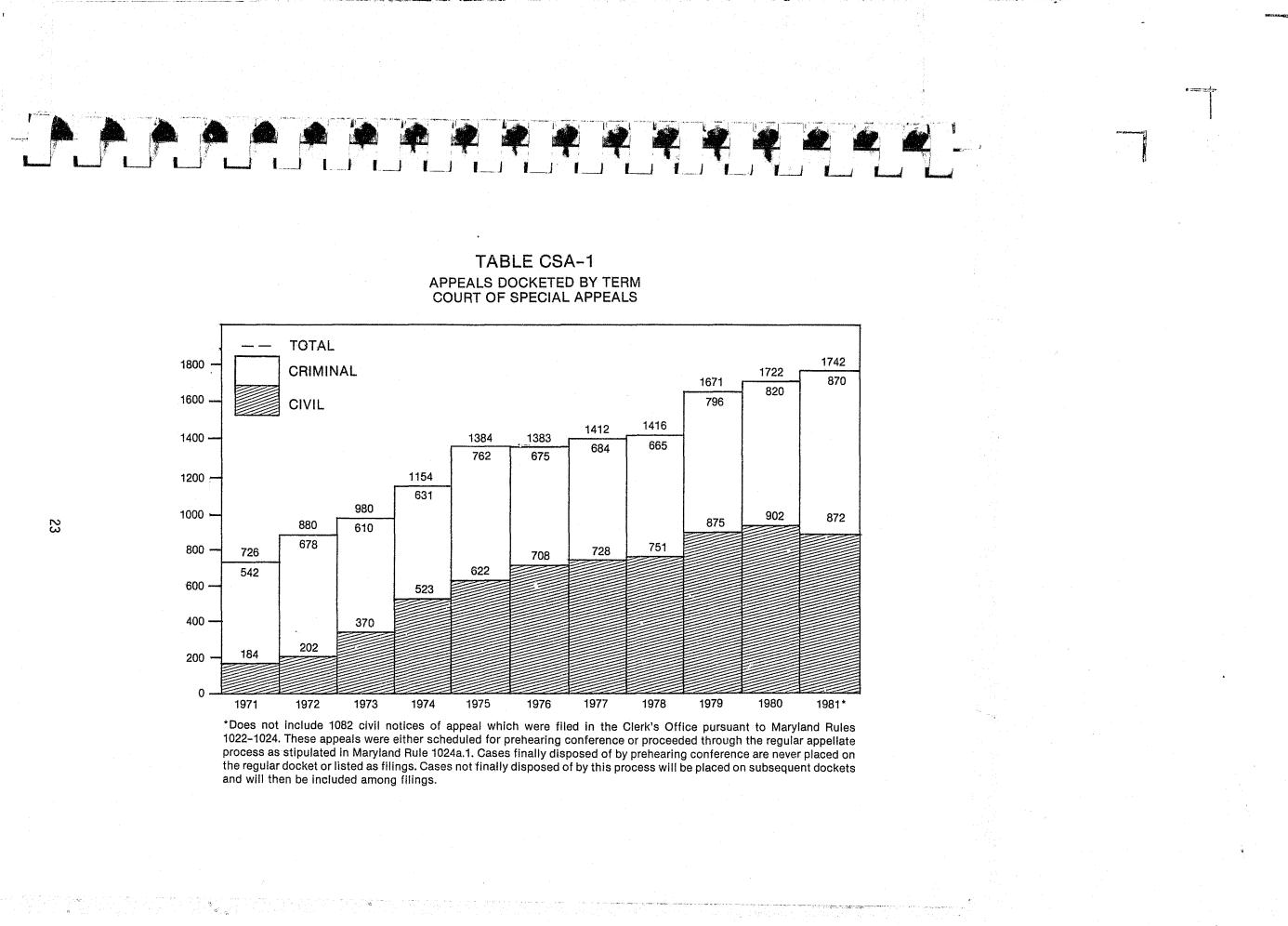


TABLE CSA-2

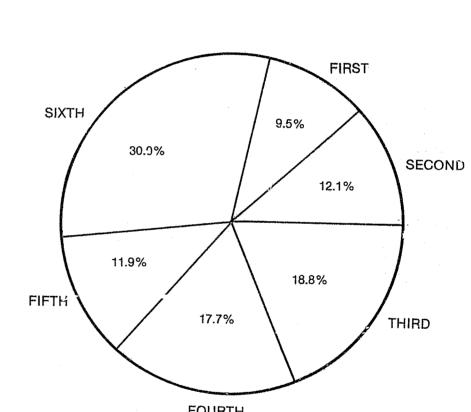
13

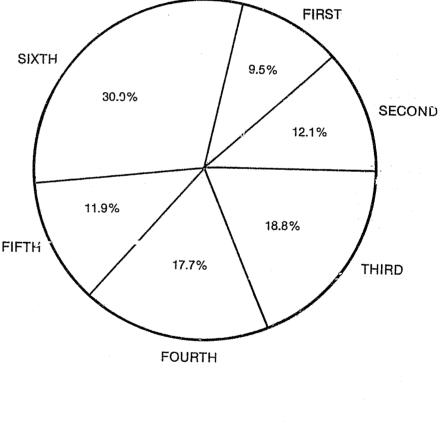
ORIGIN OF APPEALS BY APPELLATE JUDICIAL CIRCUITS AND COUNTIES COURT OF SPECIAL APPEALS

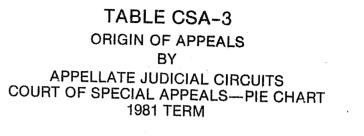
.

1981 TERM

FIRST APPELLATE CIRCUIT		166
Cecil County Kent County Queen Anne's County Talbot County Caroline County Dorchester County Wicomico County Worcester County Somerset County	39 14 14 15 9 21 38 14 2	
SECOND APPELLATE CIRCUIT		210
Baltimore County Harford County	167 43	
THIRD APPELLATE CIRCUIT		328
Garrett County Allegany County Washington County Frederick County Montgomery County	8 19 63 15 223	
FOURTH APPELLATE CIRCUIT		308
Prince George's County Charles County Calvert County St. Mary's County	241 24 22 21	
FIFTH APPELLATE CIRCUIT		207
Carroll County Howard County Anne Arundel County	23 25 159	
SIXTH APPELLATE CIRCUIT		523
Baltimore City	523	
TOTAL		1,742







FIRST APPELLATE CIRCUIT-166 or 9.5% SECOND APPELLATE CIRCUIT-210 or 12.1% THIRD APPELLATE CIRCUIT-328 or 18.8% FOURTH APPELLATE CIRCUIT-308 or 17.7% FIFTH APPELLATE CIRCUIT-207 or 11.9% SIXTH APPELLATE CIRCUIT-523 or 30.0% TOTAL-STATE-1742 or 100%

TABLE CSA-4

FIVE-YEAR COMPARATIVE TABLE AVERAGE TIME INTERVALS FOR DISPOSITION OF APPEALS

(In Days and Months)

Docket	Original Filing to Disposition in Court Below	Disposition in Circuit Court to Docketing in Court of Special Appeals	Docketing to Argument	Argument to Decision
1977	345	81	147	21
	11.5	2.7	4.9	0.7
1978	489	102	150	36
	16.3	3.4	5.0	1.2
1979	465	110	171	27
	15.5	3.7	5.7	0.9
1980	431	119	166	35
	14.4	4.0	5.5	1.2
1981	392	125	162	26
	13.1	4.2	5.4	0.9

Affirmed Reversed

IL

IL

Dismissed - Opinion Fil Dismissed - Without Opi

Remanded Without Affirm or Reversal

Affirmed in Part, Rever in Part

Modified and Affirmed

Stayed

Dismissed Prior to Argun or Submission

Transferred to Court of Appeals

Total Cases Disposed During Fiscal 1982

Total Cases Pending at Close of Fiscal 1982

Origin* 1980 Docket 1981 Docket 1982 Docket

*These figures represent cases disposed during Fiscal 1982. There are 298 cases still pending on the 1981 Docket.

Post Conviction Inmate Grievance TOTALS

TABLE CSA-5

DISPOSITION OF COURT OF SPECIAL APPEALS CASES

JULY 1, 1981 - JUNE 30, 1982 FISCAL 1982

······	Law	Equity	Juvenile	Criminal	Total
	176	123	36	523	858
	58	25	14	60	157
iled	16	10	1	4	31
oinion	4	5	0	0	. 9
mance	5	9	1	13	28
ersed	9	14	3	23	49
	6	6	1	25	38
	1	2	0	0	3
ument	104	108	6 .	141	359
f		_27	_3	_15	86
	420	329	65	804	1,618
	78	48	11	161	298
	34 442 22	37 314 26	4 71 1	84 859 22	159 1,686 71

TABLE CSA-6

DISPOSITION OF APPLICATIONS FOR LEAVE TO APPEAL

JULY 1, 1981 - JUNE 30, 1982 FISCAL 1982 .

Granted	Dismissed	Denied	Remanded	Total
5	9	103	8	125
1	1	6	1	9
6	10	109	9	134

TABLE CSA-7

RELATIONSHIP BETWEEN COURT OF SPECIAL APPEALS CASES AND CIRCUIT COURT TRIALS

FISCAL 1982

Jurisdiction	Specia	rt of 1 Appeals Docket	Circuit Court Fiscal 1981 Trials	Ratio of Appeals to Trials
FIRST APPELLATE CIRCUIT		166	1,471	.11
Cecil County	39		488	.08
Kent County	14		66	.21
Queen Anne's County	14		152	.09
Talbot County	15		55	.27
Caroline County	9		42	.21
Dorchester County	21		94	.22
Wicomico County	38		293	.13
Worcester County	14		150	.09
Somerset County	2		131	.02
SECOND APPELLATE CIRCUIT		210	3,188	.07
Baltimore County	167		2,469	.07
Harford County	43		719	.06
THIRD APPELLATE CIRCUIT		328	4,016	.08
Garrett County	8		84	.10
Allegany County	19		273	.07
Washington County	63		265	.24
Frederick County	15		265	.06
Montgomery County	223		3,129	.00
FOURTH APPELLATE CIRCUIT		308	2,202	.14
Prince George's County	241		1,802	.13
Charles County	24		133	.13
Calvert County	22		140	.16
St. Mary's County	21		127	.17
IFTH APPELLATE CIRCUIT		207	2,774	.07
Carroll County	23		701	.03
Howard County	25		615	.04
Annc Arundel County	159		1,458	.11
SIXTH APPELLATE CIRCUIT		523	6,137	.09
Baltimore City	523		6,137	.09
OTAL		1,742	19,788	.09

THE CIRCUIT COURTS

FILINGS

Law, equity, juvenile, and criminal case filings amounted to 141,958 in Fiscal 1982. This figure also includes 3,269 juvenile causes heard at the District Court level in Montgomery County. With respect to total circuit court caseload, 42.1 percent of the filings were in equity, 21.5 percent in criminal, 21.0 percent in juvenile, and 15.4 percent in the law category.

The Fiscal 1982 filings of 141,958 decreased statistically by 3.3 percent over the 146,768 filings recorded last year. Increases were registered in all categories except criminal: Law filings, up 1.1 percent; equity filings, up 11.3 percent; and juvenile, up 17.3 percent. Criminal filings appeared to have dropped 33.6 percent.

One of the reasons for the statistical variance in criminal filings in Fiscal 1982 was that Baltimore City changed its procedures in July 1981 from counting individual charges to counting cases, so that cases now represent incidents rather than charges. However, even adjusting for this change in reporting procedures, there appears to have been a decrease in criminal filings, statewide. This was probably in large part produced by Chapter 608, Acts of 1981, effective July 1 of that year. The aim of this law was to reduce the number of jury trials prayed in District Court, and hence the number of such cases transferred to the circuit courts. A substantial reduction in such jury trial demands was recorded during Fiscal 1982. The increases in juvenile filings were in the delinquency and child in need of assistance

Preceding page blank

THE CIRCUIT COURTS

categories. However, these increases were mostly due to shifts from the unreported case categories in Fiscal 1981 to other specific case categories in Fiscal 1982.

In Fiscal 1982, 17,752 law cases filed in the five major jurisdictions of Baltimore County, Anne Arundel County, Montgomery County, Prince George's County, and Baltimore City accounted for 81.2 percent of the 21,852 State's total law caseload. This represents a small 2.8 percent increase from the 17,268 filings recorded for these jurisdictions in Fiscal 1981. The other 19 counties recorded 4,100 law cases; only 18.8 percent of the total law filings and representing a 5.5 percent decrease over the 4,340 cases counted last year. Declines were also noted in law filings in Baltimore County (5.3 percent), Anne Arundel County (4.7 percent), Montgomery County (2.3 percent), and Prince George's County (0.7 percent). Baltimore City was the only major jurisdiction which showed an increase in law filings, with a 14.0 percent higher rate.

Equity case filings in the four major jurisdictions and Baltimore City accounted for 42,894 cases or 71.8 percent of the State filings recorded at 59,781. The figures in the major jurisdictions rose by 12.5 percent over the 38,126 cases filed in Fiscal 1981. The other 19 counties consumed only 28.2 percent of the total caseload in Fiscal 1982, which amounted to 16,887 cases. This represents a growth of 8.2 percent over the 15,602 cases recorded last year. Growing rates of change were calculated for Prince George's County (36.8 percent), Anne Arundel County (15.0 percent), Baltimore County (7.6 percent), Montgomery County (4.8 percent), and Baltimore City (0.1 percent). The Circuit Court for Montgomery County reported that, in exercising jurisdiction formerly held by an orphans' court, it conducted 88 hearings and signed 1,722 orders during Fiscal 1982. The Circuit Court for Harford County exercises the same jurisdiction and recorded 15 hearings and signed 584 orders.

Criminal case filings statewide totaled 30,575 in Fiscal 1982. The 23,553 criminal filings for the four major jurisdictions and Baltimore City represent a 36.6 percent decrease as compared to the 37,164 filings recorded last year. As mentioned previously, this was due to a new law and counting procedure. Metropolitan areas continue to consume the large majority of the State's criminal caseload (77.0 percent) compared to the amount of cases filed in the other 19 counties (23.0 percent). The other 19 counties recorded 7,022 criminal cases compared to 8,897 cases recorded last year, resulting in a 21.1 percent decline. Increases were noted in Montgomery (4.4 percent) and Prince George's Counties (6.5 percent). Decreases were recorded in Anne Arundel (2.4 percent) and Baltimore Counties (3.0 percent). A huge drop was noted in Baltimore City at 56.9 percent, but that is due in part to the new counting procedure, as discussed previously.

Applications for review of criminal sentences amounted to 235, of which 13 were withdrawn by the applicants. There were 183 applications in 1980-81 and 270 applications in 1979-80. This year the original sentence was decreased in 29 instances and unchanged in 178. One sentence was increased. Since the inception of the procedure to review criminal sentences in 1966, 4,371 applications have been filed.

There were 29,750 juvenile causes recorded statewide in Fiscal 1982. This includes the 3,269 causes filed in the District Court for Montgomery County. The four major jurisdictions and Baltimore City were responsible for 24,697 filings or 83.0 percent of the total juvenile caseload; a 19.4 percent increase over last year's figure of 20,679. The other 19 counties recorded 5,053 juvenile filings or 17.0 percent of the total State caseload; an increase of 7.7 percent over last year's figure of 4,692. Increases in the metropolitan areas of the State were as follows: Montgomery County (35.6 percent), Prince George's County (25.2 percent), Anne Arundel County (16.9 percent), Baltimore County (16.1 percent), and Baltimore City (12.4 percent).

TERMINATIONS

Terminations reported totaled 128,411 in Fiscal 1982 for the four major categories of law, equity, criminal, and juvenile. This figure includes 3,434 juvenile terminations heard at the District Court level in Montgomery County. There were 124,787 case terminations reported in Fiscal 1981. Terminations represented ^0.5 percent of filings in Fiscal 1982.

This year the 14,300 law cases terminated in the five major jurisdictions of Baltimore County, Anne Arundel County, Montgomery County, Prince George's County, and Baltimore City accounted for 76.0 percent of the State's 18,810 law terminations. This represents a 3.7 percent increment over the 13,787 cases terminated for these jurisdictions in Fiscal 1981. The other 19 counties terminated 4,510 law cases; only 24.0 percent of the total law terminations. This shows a 19.1 percent improvement over the 3,787 cases terminated last year. Statewide, the 18,810 law terminations rose by 7.0 percent over last year's figure of 17,574. In the metropolitan areas of Baltimore City and Baltimore County, terminations declined by 3.2 percent and 8.9 percent. Three jurisdictions, Anne Arundel County, Montgomery County, and Prince George's County, showed an increase in law terminations over the previous fiscal year of 27.1 percent, 5.9 percent, and 17.7 percent, respectively.

Case terminations in the equity category totaled 52,170 statewide, an increment of 16.7 percent over the 44,688 cases terminated last year. The four major jurisdictions and Baltimore City were responsible for 66.2 percent of the terminations or 34,558 cases. This shows a growth of 13.7 percent over the 30,399 terminated last year. The other 19 counties disposed of 17,612 cases or the remaining 33.8 percent of the equity cases terminated in the State. These terminations amounted to a 23.3 percent increase over the 14,289 equity cases terminated the previous year. Increases in the metropolitan areas of the State were as follows: Baltimore County (27.9 percent), Prince George's County (19.6 percent), Baltimore City (14.1 percent), and Anne Arundel County (3.7 percent). Montgomery County declined by 7.4 percent over last year.

The number of criminal terminations in the State amounted to 28,923 in Fiscal 1982; a 28.8 percent drop over the 40,624 dispositions recorded last year. Baltimore City and the four major jurisdictions disposed of 20,230 cases; 69.9 percent of the total but a decrease of 39.7 percent over the 33,537 terminated in Fiscal 1981. Nineteen other counties disposed of 8,693 criminal cases this year compared to 7,087

cases last year, resulting in an increase of 22.7 percent. The total share of the State's criminal terminations by the 19 other counties was 30.1 percent. Accelerations were registered in Prince George's County (23.4 percent), Baltimore County (20.4 percent), Anne Arundel County (17.1 percent), and Montgomery County (8.9 percent). Baltimore City decreased by 28.8 percent due to the new counting procedures and recently enacted legislation affecting jury trial prayers.

There were 28,508 juvenile causes terminated statewide in Fiscal 1982 which represents a growth rate of 30.2 percent when compared to the 21,901 terminations reported last year. This year's figure includes the 3,434 juvenile causes terminated at the District Court level in Montgomery County. Baltimore City and the four major jurisdictions account for 82.8 percent, or 23,596, of the total State dispositions. Last year 17,846 causes were terminated by these same jurisdictions, representing 81.5 percent of the total. The other 19 counties terminated 4,912 juvenile causes this year as compared to 4,055 last year; a difference of 21.1 percent. These counties were responsible for a small 17.2 percent of the State's juvenile terminations. Higher rates of change were recorded in all of the metropolitan jurisdictions: Montgomery County, a huge 124.6 percent; Prince George's County (41.9 percent); Baltimore County (35.5 percent); Anne Arundel County (14.5 percent); and Baltimore City (13.9 percent).

TRIALS

In Fiscal 1982 there were 18,810 dispositions of law cases statewide, of which 2,307 were dispositions by trial and accounted for

12.2 percent of the total. The majority of these trials were court trials, 1,382 or 59.1 percent, compared to the number of jury trials, 925 or 40.1 percent. The law jury trial to disposition ratio was lowest in Worcester County at 0.8 percent and highest in Dorchester County at 12.5 percent. Four metropolitan counties and Baltimore City were responsible for 685, or 74.1 percent, of all law jury trials. The other 19 counties held 240 law jury trials, making up only 25.9 percent of the total.

Court trials in law were held in 1,382 cases in Maryland. Anne Arundel County, Baltimore County, Montgomery County, Prince George's County, and Baltimore City heard 1,119, or 81.0 percent, of the total court law trials, while the other 19 counties heard 263, or 19.0 percent, of the cases. The law court trial to disposition ratio was highest in Garrett County at 15.6 percent and lowest in Caroline County at 1.3 percent.

The circuit courts reported 28,923 criminal terminations for the fiscal year. There were 8,207 cases (28.4 percent) disposed of by trial. Most trials (6,301 or 76.8 percent) were court trials compared to the number of jury trials (1,906 or 23.2 percent). The majority of jury trials (1,720) were held in the four largest counties and Baltimore City, contributing 64.0 percent to the total 1,906 jury trials held in the State. The other 19 counties contributed to 36.0 percent of the total and recorded 686 jury trials. The criminal jury trial to disposition ratio was lowest in Baltimore County at 1.1 percent and highest in Allegany County at 18.0 percent.

The four largest jurisdictions and Baltimore City were responsible for 3,669, or 58.2 percent, of the total 6,301 criminal court trials. Nineteen other counties held 2,632, or 41.8 percent, of the criminal court trials. The criminal court trial to disposition ratio was lowest in St. Mary's County at 1.5 percent and highest in Somerset County at 78.3 percent.

During the year, 6,729 requests for criminal jury trials were prayed at the District Court level to the circuit court. This represents a tremendous decrease over the 19,395 requests made in Fiscal 1981. This is the result of the new law (Ch. 608, Acts of 1981) that went into effect July 1, 1981, and new counting procedures in Baltimore City.

	PENDING		FILED			TERMINATED)	PENDIN
	Beginning of Year	Cases and Appeals	Cases	Appeals	Cases and Appeals	Cases	Appeals	End of Year
TOTAL - FIRST CIRCUIT	3,695	5,506	5,148	358	6,386	5,927	459	2,815
Law	784	661	572	89	668	581	87	777
Equity	1,505	3,089	3,089	xx	3,204	3,204	xx	1,390
Crimina]	1,352	1,263	994	269	2,048	1,676	372	567
Juvenile	54	493	493	xx	466	466	xx	81
DORCHESTER COUNTY	799	1,135	1,066	69	1,141	1,078	63	793
Law	162	112	90	22	64	50	14	210
Equity	474	769	769	xx	767	767	xx	476
Criminal	163	160	113	47	247	198	49	76
Juvenile	0	94	94	xx	63	63	xx	31
SOMERSET COUNTY	286	635	623	12	662	648	14	259
Law	40	34	30	4	43	35	8	31
Equity	143	461	461	xx	476	476	xx	128
Criminal	99	92	84	8	92	86	6	99
Juvenile	4	48	48	xx	51	51	xx	1
VICOMICO COUNTY	1,101	2,348	2,215	133	2,603	2,467	136	846
Law	273	185	153	32	202	167	35	256
Equity	465	1,334	1,334	xx	1,385	1,385	xx	414
Criminal	332	609	508	101	778	677	101	163
Juvenile	31	220	220	XX	238	238	xx	13
ORCESTER COUNTY	1,509	1,388	1,244	144	1,980	1,734	246	917
Law	309	330	299	31	359	329	30	280
Equity	423	525	525	xx	576	576	xx	372
Criminal	758	402	289	113	931	715	216	229
Juvenile	19	131	131	xx	114	114	xx	36

TABLE CC-1.1

LAW, EQUITY, CRIMINAL, AND JUVENILE FILED, TERMINATED, AND PENDING IN THE FIRST JUDICIAL CIRCUIT OF MARYLAND

JULY 1, 1981 - JUNE 30, 1982

resulting from routine maintenance, file conversion, and the removal of old cases that were actually terminated at the beginning of the fiscal year. (2) Included in the termination figures are criminal cases which are actually closed but remain on the open case file because of CJIS considerations.

E

ŁAW, EQUITY, CRIMINAL, AND JUVENILE FILED, TERMINATED, AND PENDING IN THE SECOND JUDICIAL CIRCUIT OF MARYLAND

JULY 1, 1981 - JUNE 30, 1982 FISCAL 1982

	PENDING		FILED		1	ERMINATED		PENDING
	Beginning of Year	Cases and Appeals	Cases	Appeals	Cases and Appeals	Cases	Appeals	End of Year
TOTAL - SECOND CIRCUIT	2,894	4,957	4,779	178	5,159	4,957	202	2,692
Law Equity Criminal Juvenile	561 1,389 801 143	507 2,834 1,041 575	433 2,834 937 575	74 xx 104 xx	538 2,915 1,099 607	460 2,915 975 607	78 xx 124 xx	530 1,308 743 111
CAROLINE COUNTY	386	678	658	20	603	582	21	461
Law Equity Criminal Juvenile	77 229 70 10	60 428 109 81	53 428 96 81	7 xx 13 xx	79 353 105 66	71 353 92 66	8 xx 13 xx	58 304 74 25
CECIL COUNTY	1,202	2,219	2,151	68	2,270	2,178	92	1,151
Law Equity Criminal Juvenile	227 547 390 38	196 1,198 554 271	180 1,198 502 271	16 xx 52 xx	201 1,249 548 272	17C 1,249 487 272	31 xx 61 xx	222 496 396 37
KENT CQUNTY	255	378	359	19	459	435	24	174
Law Equity Criminal Juvenile	48 132 64 11	50 231 65 32	38 231 58 32	12 xx 7 xx	54 273 103 29	44 273 89 29	10 xx 14 xx	44 90 26 14
QUEEN ANNE'S COUNTY	475	886	852	34	1,024	989	35	337
Law Equity Criminal Juvenile	70 194 171 40	82 537 160 107	68 537 140 107	14 xx 20 xx	90 598 197 139	77 598 175 139	13 xx 22 xx	62 133 134 8
TALBOT COUNTY	576	796	759	37	803	773	30	569
Law Equity Criminal Juvenile	139 287 106 44	119 440 153 84	94 440 141 84	25 xx 12 xx	114 442 146 101	98 442 132 101	16 xx 14 xx	144 285 113 27

NOTE: (1) The beginning inventory figures have been adjusted to reflect additions and deletions of cases sulting from routine maintenance, file conversion, and the removal of old cases that were actually terminated at the beginning of the fiscal year.
 (2) Included in the termination figures are criminal cases which are actually closed but remain on the open case file because of CJIS considerations.

· · · · · · · · · · · · · · · · · · ·	PENDING		FILED		······································	TERMINATED)	PENDING
	Beginning of Year	Cases and Appeals	Cases	Appeals	Cases and Appeals	Cases	Appeals	End of Year
TOTAL - THIRD CIRCUIT	16,916	20,303	18,883	1,420	20,445	19,006	1,439	16,774
Law	5,134	3,447	2,948	499	[.] 3 ,300	2,788	51?	5,281
Equity	6,934	7,958	7,958	xx	8,245	8,245	xx	6,647
Criminal	3,830	5,604	4,683	921	5,574	4,647	927	3,860
Juvenile	1,018	3,294	3,294	xx	3,326	3,326	xx	986
BALTIMORE COUNTY	13,765	16,348	15,153	1,195	16,858	15,634	1,224	13,255
Law	4,400	2,919	2,516	403	2,847	2,438	409	4,472
Equity	5,366	6,055	6,055	xx	6,476	6,476	xx	4,945
Criminal	3,299	4,718	3,926	792	4,636	3,821	815	3,381
Juvenile	700	2,656	2,656	XX	2,899	2,899	xx	457
HARFORD COUNTY	3,151	3,955	3,730	225	3,587	3,372	215	3,519
Law	734	528	432	96	453	350	103	809
Equity	1,568	1,903	1,903	xx	1,769	1,769	xx	1,702
Criminal	531	886	757	129	938	826	112	479
Juvenile	318	638	638	xx	427	427	xx	529

NOTE: (1) The beginning inventory figures have been adjusted to reflect additions and deletions of cases resulting from routine maintenance, file conversion, and the removal of old cases that were actually terminated at the beginning of the fiscal year.
(2) Included in the termination figures are criminal cases which are actually closed but remain on the open case file because of CJIS considerations.

TABLE CC-1.3

LAW, EQUITY, CRIMINAL, AND JUVENILE FILED, TERMINATED, AND PENDING IN THE THIRD JUDICIAL CIRCUIT OF MARYLAND

JULY 1, 1981 - JUNE 30, 1982 FISCAL 1982

LAW, EQUITY, CRIMINAL, AND JUVENILE FILED, TERMINATED, AND PENDING IN THE FOURTH JUDICIAL CIRCUIT OF MARYLAND

JULY 1, 1981 - JUNE 30, 1982 FISCAL 1982

	PENDING		FILED		1	ERMINATED		PENDING
	Beginning of Year	Cases and Appeals	Cases	Appeals	Cases and Appeals	Cases	Appeals	End of Year
TOTAL - FOURTH CIRCUIT	5,067	4,807	4,548	259	5,824	5,503	321	4,050
Law	1,644	665	585	80	1,172	1,025	147	1,137
Equity	2,664	2,410	2,410	xx	2,706	2,706	xx	2,368
Criminal	641	846	667	179	1,027	853	174	460
Juvenile	118	886	886	xx	919	919	xx	85
ALLEGANY COUNTY	2,448	1,589	1,447	142	2,151	1,940	211	1,886
Law	1,130	222	171	51	706	580	126	646
Equity	1,113	759	759	xx	785	785	xx	1,087
Criminal	187	230	139	91	294	209	85	123
Juvenile	18	378	378	XX	366	366	xx	30
GARRETT COUNTY	417	645	612	33	661	639	22	401
Law	98	98	86	12	115	103	12	81
Equity	230	313	313	xx	319	319	xx	224
Criminal	74	131	110	21	120	110	10	85
Juvenile	15	103	103	xx	107	107	xx	11
WASHINGTON COUNTY	2,202	2,573	2,489	84	3,012	2,924	88	1,763
Law	416	345	328	17	351	342	9	410
Equity	1,321	1,338	1,338	xx	1,602	1,602	xx	1,057
Criminal	380	485	418	67	613	534	79	252
Juvenile	85	405	405	xx	446	446	xx	44

NOTE: (1) The beginning inventory figures have been adjusted to reflect additions and deletions of cases resulting from routine maintenance, file conversion, and the removal of old cases that were actually terminated at the beginning of the fiscal year.
(2) Included in the termination figures are criminal cases which are actually closed but remain on the open case file because of CJIS considerations.

	PENDING		FILED		······································	TERMINATED		PENDING
	Beginning of Year	Cases and Appeals	Cases	Appeals	Cases and Appeals	Cases	Appeals	End of Year
TOTAL - FIFTH CIRCUIT	16,791	17,461	16,539	922	15,788	14,963	825	18,464
Law	3,883	2,463	2,128	335	2,286	2,042	244	4,060
Equity	9,381	7,658	7,658	xx	6,044	6,044	xx	10,99
Criminal	2,622	4,158	3,571	587	4,483	3,902	581	2,297
Juvenile	905	3,182	3,182	xx	2,975	2,975	xx	1,112
ANNE ARUNDEL COUNTY	11,763	11,592	11,134	458	10,304	9,923	381	13,05
Law	2,673	1,637	1,491	146	1,560	1,464	96	2,750
Equity	7,128	5,286	5,286	xx	4,179	4,179	xx	8,23
Criminal	1,277	2,485	2,173	312	2,559	2,274	285	1,203
Juvenile	685	2,184	2,184	xx	2,006	2,006	xx	863
CARROLL COUNTY	2,056	2,377	2,198	179	2,335	2,148	187	2,098
Law	404	270	213	57	281	218	63	393
Equity	925	949	949	xx	808	808	xx	1,06
Criminal	649	604	482	122	696	572	124	55
Juvenile	78	554	554	xx	550	550	xx	8
HOWARD COUNTY	2,972	3,492	3,207	285	3,149	2,892	257	3,31
Law	806	556	424	132	445	360	85	91
Equity	1,328	1,423	1,423	xx	1,057	1,057	xx	1,69
Criminal	696	1,069	916	153	1,228	1,056	172	53
Juvenile	142	444	444	XX	419	419	xx	16

NOTE: (1) The beginning inventory figures have been adjusted to reflect additions and deletions of cases resulting from routine maintenance, file conversion, and the removal of old cases that were actually terminated at the beginning of the fiscal year.
(2) Included in the termination figures are criminal cases which are actually closed but remain on the open case file because of CJIS considerations.

TABLE CC-1.5

LAW, EQUITY, CRIMINAL, AND JUVENILE FILED, TERMINATED, AND PENDING IN THE FIFTH JUDICIAL CIRCUIT OF MARYLAND

JULY 1, 1981 - JUNE 30, 1982 FISCAL 1982

LAW, EQUITY, CRIMINAL, AND JUVENILE FILED, TERMINATED, AND PENDING IN THE SIXTH JUDICIAL CIRCUIT OF MARYLAND

JULY 1, 1981 - JUNE 30, 1982 FISCAL 1982

	PENDING		FILED			TERMINATED	 	PENDING
	Beginning of Year	Cases and Appeals	Cases	Appeals	Cases and Appeals	Cases	Appeals	End of Year
TOTAL - SIXTH CIRCUIT	21,820	16,858	16,117	741	13,714	13,247	467	24,964
Law	7,036	3,495	3,132	363	2,467	2,278	189	8,064
Equity	10,432	7,119	7,119	xx	5,268	5,268	xx	12,283
Criminal	2,684	2,719	2,341	378	2,316	2,038	278	3,087
Juvenile	1,668	3,525	3,525	xx	3,663	3,663	xx	1,530
FREDERICK COUNTY	1,716	2,501	2,407	94	2,926	2,830	96	1,291
Law	279	300	258	42	337	297	40	242
Equity	1,016	1,543	1,543	xx	1,790	1,790	xx	769
Criminal	384	402	350	52	570	514	56	216
Juvenile	37	256	256	XX	229	229	xx	64
MONTGOMERY COUNTY	20,104	14,357	13,710	647	10,788	10,417	371	23,673
Law	6,757	3,195	2,874	321	2,130	1,981	149	7,522
Equity	9,416	5,576	5,576	xx	3,478	3,478	XX	11,514
Criminal	2,300	2,317	1,991	326	1,746	1,524	222	2,871
Juvenile*	1,631	3,269	3,269	xx	3,434	3,434	xx	1,466

*Juvenile causes processed at the District Court level.

NOTE: (1) The beginning inventory figures have been adjusted to reflect additions and deletions of cases resulting from routine maintenance, file conversion, and the removal of old cases that were actually terminated at the beginning of the fiscal year.
 (2) Included in the termination figures are criminal cases which are actually closed but remain on the open case file because of CJIS considerations.

	PENDING		FILED		······	TERMINATED		PENDING
	Beginning of Year	Cases and Appeals	Cases	Appeals	Cases and Appeals	Cases	Appeals	End of Year
TOTAL - SEVENTH CIRCUIT	23,740	30,567	29,739	828	27,488	26,661	827	26,819
Law	5,020	3,919	3,412	507	3,868	3,342	526	5,07
Equity	13,965	15,275	15,275	xx	11,947	11,947	xx	17,293
Criminal	3,348	4,696	4,375	321	4,790	4,489	301	3,254
Juvenile	1,407	6,677	6,677	xx	6,883	6,883	xx	1,201
CALVERT COUNTY	764	1,294	1,260	34	1,527	1,489	38	531
Law	98	117	95	22	136	110	26	79
Equity	399	619	619	xx	674	674	xx	344
Criminal	140	226	214	12	328	316	12	38
Juvenile	127	332	332	×x	389	389	xx	70
CHARLES COUNTY	1,244	2,694	2,611	83	2,859	2,789	70	1,079
Law	209	298	241	57	254	208	46	253
Equity	750	1,210	1,210	xx	1,443	1,443	xx	517
Criminal	196	479	453	26	489	465	24	186
Juvenile	89	707	707	xx	673	673	xx	123
PRINCE GEORGE'S COUNTY	20,687	25,100	24,448	652	21,127	20,481	646	24,660
Law	4,538	3,306	2,908	398	3,252	2,831	421	4,592
Equity	12,165	12,539	12,539	xx	8,584	8,584	xx	16,120
Criminal	2,892	3,785	3,531	254	3,703	3,478	225	2,974
Juvenile	1,092	5,470	5,470	xx	5,588	5,588	xx	974
T. MARY'S COUNTY	1,045	1,479	1,420	59	1,975	1,902	73 ΄	549
Law	175	198	168	30	226	193	33	147
Equity	651	907	907	xx	1,246	1,246	xx	312
Criminal	120	205	177	29	270	230	40	56
Juvenile	99	168	168	xx	233	233	xx	34

TABLE CC-1.7

LAW, EQUITY, CRIMINAL, AND JUVENILE FILED, TERMINATED, AND PENDING IN THE SEVENTH JUDICIAL CIRCUIT OF MARYLAND

JULY 1, 1981 - JUNE 30, 1982 FISCAL 1982

NOTE: (1) The beginning inventory figures have been adjusted to reflect additions and deletions of cases resulting from routine maintenance, file conversion, and the removal of old cases that were actually terminated at the beginning of the fiscal year.
(2) Included in the termination figures are criminal cases which are actually closed but remain on the open case file because of CJIS considerations.

LAW, EQUITY, CRIMINAL, AND JUVENILE FILED, TERMINATED, AND PENDING
IN THE EIGHTH JUDICIAL CIRCUIT OF MARYLAND
JULY 1, 1981 - JUNE 30, 1982 FISCAL 1982

	PENDING	······	FILED			TERMINATED			
	Beginning of Year	Cases and Appeals	Cases	Appeals	Cases and Appeals	Cases	Appeals	End of Year	
TOTAL - EIGHTH CIRCUIT BALTIMORE CITY	41,029	41,499	38,682	2,817	33,607	31,539	2,068	48,921	
Total - Law Courts	10,493	6,695	5,174	1,521	4,511	3,465	1,046	12,677	
Total - Equity Courts	22,159	13,438	13,438	xx	11,841	11,841	xx	23,756	
Total - Criminal Courts*	4,150	10,248	8,952	1,296	7,586	6,564	1,022	6,812	
Total - Juvenile Court	4,227	11,118	11,118	xx	9,669	9,669	xx	5,676	

*Baltimore City changed its criminal counting procedures from individual charges to cases in July 1981. Cases are defined as charges arising out of a single incident. Thus, one case represents one incident.

- NOTE: (1) The beginning inventory figures have been adjusted to reflect additions and deletions of cases resulting from routine maintenance, file conversion, and the removal of old cases that were actually terminated at the beginning of the fiscal year.
 (2) Included in the termination figures are criminal cases which are actually closed but remain on the open case file because of CJIS considerations.

TABLE CC-1.9

LAW, EQUITY, CRIMINAL, AND JUVENILE FILED, TERMINATED, AND PENDING IN THE STATE OF MARYLAND

JULY 1, 1981 - JUNE 30, 1982 FISCAL 1982

	PENDING	······································	FILED			TERMINATED	······································	PENDING
	Beginning of Year	Cases and Appeals	Cases	Appeals	Cases and Appeals	Cases	Appeals	End of Year
TOTAL - STATE OF MARYLAND	131,952	141,958	134,435	7,523	128,411	121,803	6,608	145,499
Law	34,555	21,852	18,384	3,468	18,810	15,981	2,829	37,597
Equity	68,429	59,781	59,781	xx	52,170	52,170	xx	76,040
Criminal*	19,428	30,575	26,520	4,055	28,923	25,144	3,779	21,080
Juvenile**	9,540	29,750	29,750	xx	28,508	28,508	xx	10,782

*Baltimore City changed its criminal counting procedures from individual charges to cases in July 1981. Cases are defined as charges arising out of a single incident. Thus, one case represents one incident. **Includes juvenile causes processed by the District Court for Montgomery County.

NOTE: (1) The beginning inventory figures have been adjusted to reflect additions and deletions of cases resulting from routine maintenance, file conversion, and the removal of old cases that were actually terminated at the beginning of the fiscal year.
(2) Included in the termination figures are criminal cases which are actually closed but remain on the open case file because of CJIS considerations.

÷				

	L	AW	EQUITY		CRIM	IINAL	JUVE	NILE	TOTAL		
	Number	Percent	Number	Percent	Number	Percent	Number	Percent	Number	Percent	
FIRST CIRCUIT	661	12.0	3,089	56.1	1,263	22.9	493	9.0	5,506	100.0	
Dorchester	112	9.9	769	67.7	160	14.1	94	8.3	1,135	100.0	
Somerset	34	5.3	461	72.6	92	14.5					
Wicomico	185	7.9	1,334	56.8		14.0	48	7.6	635	100.0	
Worcester	330	23.8	525	37.8	609 402	25.9 29.0	220 131	9.4 9.4	2,348 1,388	$100.0 \\ 100.0$	
SECOND CIRCUIT	507	10.2									
	507		2,834	57,2	1,041	21.0	575	11.6	4,957	100.0	
Caroline	60	8.9	428	63.1	109	16.1	81	11.9	678	100.0	
Cecil	196	8.8	1,198	54.0	554	25.0	271	12.2	2,219	100.0	
Kent	50	13.2	231	61.1	65	17.2	32	8.5	378	100.0	
Queen Anne's	82	9.3	537	60.6	160	18.1	107	12.0	886	100.0	
Talbot	119	14,9	440	55.3	153	19.2				100.0	
	115	14,5	770	55.5	100	19.2	84	10.6	796	100.0	
THIRD CIRCUIT	3,447	17.0	7,958	39.2	5,604	27.6	3,294	16.2	20,303	100.0	
Baltimore	2,919	17.9	6,055	37.0	4,718	28.9	2,656	16.2	16,348	100.0	
Harford	528	13.4	1,903	48.1	886	22.4	638	16.1	3,955	100.0	
FOURTH CIRCUIT	665	13.8	2,410	50.2	846	17.6	886	18.4	4,807	100.0	
Allegany	222	14.0	759	47.7	230	14.5	378	00.0	1 500	100.0	
Garrett	98	15.2				14.5		23.8	1,589	100.0	
		15.2	313	48.5	131	20.3	103	16.0	645	100.0	
Washington	345	13.4	1,338	52.0	485	18.9	405	15.7	2,573	100.0	
FIFTH CIRCUIT	2,463	14.1	7,658	43.9	4,158	23.8	3,182	18.2	17,461	100.0	
Anne Arundel	1,637	14.1	5,286	45.6	2,485	21.4	2,184	18.9	11,592	100.0	
Carroll	270	11.4	949	39.9	604	25.4	554	23.3	2,377	100.0	
Howard	556	15.9	1,423	40.8	1,069	20.4		23.3		100.0	
nomulu			1,423	40.0	1,009	30.6	444	12.7	3,492	100.0	
SINTH CIRCUIT	3,495	20.7	7,119	42.2	2,719	16.2	3,525	20.9	16,858	100.0	
Frederick	300	12.0	1,543	61.7	402	16.1	256	10.2	2,501	100.0	
Montgomery*	3,195	22.3	5,576	38.8	2,317	16.1	3,269	22.8	14,357	100.0	
SEVENTH CIRCUIT	3,919	12.8	15,275	50.0	4,696	15.4	6,677	21.8	30,567	100.0	
Calvert	117	9.0	619	47.8	226	17.5	332	05 7	1 004	100.0	
Charles	298	11.1	1,210	44.9		17.5		25.7	1,294	100.0	
		12.1	1,210	44.9	479	17.8	707	26.2	2,694	100.0	
Prince George's	3,306	13.2	12,539	50.0	3,785	15.0	5,470	21.8	25,100	100.0	
St. Mary's	198	13.4	907	61.3	206	13.9	168	11.4	1,479	100.0	
EIGHTH CIRCUIT	6,695	16.1	13,438	32.4	10,248	24.7	11,118	26.8	41,499	100.0	
Baltimore City**	6,695	16.1	13,438	32.4	10,248	24.7	11,118	26.8	41,499	100.0	
STATE	21,852	15.4	59,781	42.1	30,575	21,5	29,750	21.0	141,958	100.0	

*Juvenile causes heard at District Court level.

**Baltimore City changed its criminal counting procedure from individual charges to cases in July 1981. Cases are defined as charges arising out of a single incident. Thus, one case represents one incident.

TABLE CC-2

PERCENTAGES OF ORIGINAL CASES FILED AND REOPENED CASES HEARD

JULY 1, 1981 - JUNE 30, 1982 FISCAL 1982

		•						
CHTEGRICE OF FLICHES DURING LAST FILE AM CONFERENCESS 14000 JULY 1. JULY 3. JULY 1. JULY 3. JULY 1. JULY 3. JULY 1. J					et en griterio de la composición Alterio de la composición de la composic			
JULY 1, 1987 - JUNE 30, 1982					CATEGORIES OF FILINGS			
D B B D <thd< th=""> <thd< th=""> <thd< th=""> <thd< th=""></thd<></thd<></thd<></thd<>	4				JULY 1, 1981 - JUNE 30, 1982			
Definition Operation Set 2 Set 2 Set 2 Set 3 Set 4 Set 4 <thset 4<="" th=""> Set 4 Set 4</thset>					Kent Kent Jueen Balti Balti Balti Garre Mashi Anne Carro			
District Court - On Record 4 1 7 6 0 0 0 0 0 2 6 1 19 8 1 14 26 6 6 59 8 57 1 7 84 2 155 528 Administrative Agencies 17 3 25 20 7 16 12 14 22 29 66 41 7 60 151 40 56 31 181 14 39 196 21 1,253 9,07 13,438 59,781 NUTY - TOTALS 76 46 1 134 525 428 1196 231 537 40 6055 1903 759 313 1338 5286 949 1423 1543 5576 619 1210 12,539 907 13,438 59,781 NUTY - TOTALS 76 46 1 134 525 428 1196 231 537 40 6055 1903 759 313 1338 5286 949 1423 1543 5576 619 1210 12,539 907 13,438 59,781 NUTY - TOTALS 76 46 1 134 525 428 1198 231 537 40 6055 1903 759 313 1338 5286 949 1423 1543 5576 619 1210 12,539 907 13,438 59,781 NUTY - TOTALS 76 46 1 134 525 428 1198 231 537 40 6055 1903 759 313 1338 5286 949 1423 1543 5576 619 1210 12,539 907 13,438 59,781 NUTY - TOTALS 76 46 59 82 72 47 72 178 140 931 159 109 53 128 77 47 26 259 22 51 2,371 44 460 244 44 426 14 44 44 44 44 44 44 44 44 44 44 44 44	· · · · · · · · · · · · · · · · · · ·	·		$\begin{array}{cccccccccccccccccccccccccccccccccccc$		42 25 10 51 15 18 8 0 65 48 14 25 5 3 2 2	19 5 4 0 24 13 0 0 0 0	NT: Moter Tort Other Tort INTEACT INDEMNATION INTESTED CONFESSED JUDGMENT 'HER LAW
VYORCE/NULLITY 168 87 435 130 125 372 66 155 312 82 441 205 552 142 38.0 82.7 23.095 INFER DOMESTIC RELATIONS 46 25 52 44 22 512 17 17.4 64 77 60 259 22 51 371 44 460 2,411 ATERNITY 46 66 68 271 438 220 153 159 178 1,402 4,518 440 2,411 1,400 4,400 2,411 1,400 400 4,518 4,400 2,411 1,400 450 4,518 1,491 1,2,075 THER GENERAL 94 42 011 1 21 33 60 27 4 34 328 150 730 22 1,65 32,27 23,28 1,20 1,207 4,24 1,20 4,27 1,20 50 1,271 1,20 1,20 1,20 1,20 1,20 1,20 1,20 1,20 1,20 1				8 57 1 7 84 2 155 528 3 83 7 11 118 7 103 556 31 181 14 39 196 21 1,263 2,595 13 54 6 4 159 1 144 682	$\begin{array}{cccccccccccccccccccccccccccccccccccc$	$\begin{array}{cccccccccccccccccccccccccccccccccccc$	4 1 1 0 17 3 15 3	District Court - On Record District Court - De Novo Administrative Agencies
ELINQUENCY 60 32 187 115 51 232 29 67 70 248 570 144 71 303 1740 462 424 196 2512 225 590 4,575 139 9,982 25,084 HILD IN NEED OF SUPERVISION 0 3 2 3 4 3 2 8 59 5 44 15 1 0 7 22 HILD IN NEED OF ASSISTANCE 18 4 18 10 18 33 1 20 10 278 48 18 13 75 378 46 2 23 662 15 67 799 17 745 3,318 NEPORTED CATEGORY 160 92 609 402 109 554 65 160 153 4718 886 230 11 158 276 94 22 164 182 300 100 87 30 122 47 5,31 18 402 2317 226 47 5,312 17,				691 2864 181 430 4,848 279 3,827 23,095 275 749 69 265 2,604 198 1,171 8,784 60 259 22 51 371 44 460 2,411 163 153 169 178 1,940 204 5,313 11,489 327 1455 155 222 2,041 153 2,491 12,075	12 66 155 3035 782 434 120 558 2142 386 87 11 72 82 64 806 398 21 87 271 438 225 19 15 10 17 15 293 126 38 19 77 174 64 7 7 174 64 7 7 197 13 196 739 23 8 8 52 90 63 1437 378 130 70 202 1465 237 27 23 8 8 52 90 63 1437 378 130 70 202 1465 237 27 23 23 24	435 130 125 372 190 80 74 311 52 44 22 45 406 69 85 217 214 198 92 189	168 87 73 106 46 25 345 188 99 42	IVORCE/NULLITY THER DOMESTIC RELATIONS DOPTION/GUARDIANSHIP ATERNITY THER GENERAL
NDICTMENT INFORMATION 72 56 301 142 82 426 39 98 91 2037 513 108 87 311 1658 275 694 292 1461 182 380 2,536 147 5,312 17,300 PPEALS FROM DISTRICT COURT: 22 3 42 74 7 21 3 9 6 463 89 40 7 30 152 89 101 27 220 6 13 101 18 1,296 4,055 Other 25 5 93 6 21 15 204 84 8 6 13 142 78 59 32 248 7 13 242 7 2,515 6,729 URY TRIAL PRAYED - OTHER 22 18 100 1 2 3 44 14 21 16 62 239 11 19 21 241 9 44 653 6 729 5 5 5 111 19				196 2512 285 590 4,575 139 9,982 25,084 4 11 1 2 0 4 7 222 5 45 31 9 28 1 76 370 23 662 15 67 799 17 745 3,318	32 29 67 70 2248 570 144 71 303 1740 462 42 0 0 2 0 4 3 165 1 1 0 7 3 2 8 4 59 5 44 15 18 1 1	$\begin{array}{cccccccccccccccccccccccccccccccccccc$	60 32 0 7 0 3 18 4	ELINQUENCY DULT HILD IN NEED OF SUPERVISION HILD IN NEED OF ASSISTANCE
*See footnotes on Table CC-1.8. *Due to an office reporting procedure, -post conviction cases were not counted in Baltimore City this year.				292 1461 182 380 2,536 147 5,312 17,300 27 220 6 13 101 18 1,296 4,055 25 106 6 13 153 11 1,296 4,055 32 248 7 13 242 7 2,515 6,729 21 241 9 44 653 6 1,117 1,924	$\begin{array}{cccccccccccccccccccccccccccccccccccc$	301 142 82 426 42 74 7 21 59 39 6 31 91 72 5 28	72 56 22 3 25 5 13 7 22 18 0 0 2 0	NDICTMENT INFORMATION PPEALS FROM DISTRICT COURT: Motor Vehicle Other URY TRIAL PRAYED - MOTOR URY TRIAL PRAYED - OTHER ONSUPPORT OST CONVICTION**
					on cases were not counted in Baltimore City this .	e, post conviction	.8. procedure	*See footnotes on Table CC-1. *Due to an office reporting p
	4							
	<i>A</i>							




TABLE CC-4

CATEGORIES OF TERMINATIONS TERMINATIONS OF ORIGINAL CASES FILED AND OF REOPENED CASES HEARD


JULY 1, 1981 - JUNE 30, 1982 FISCAL 1982

	Dorchester	Somerset	Wicomico	Worcester	Caroline	Cecil	Kent	Queen Anne's	Talbot	Baltimore	Harford	Allegany	Garrett	Washington	Anne Arundel	Carroll	Howard	Frederick	Montgomery	Calvert	Charles	Prínce George's	St. Mary's
LAW - TOTALS	64	43	202	359	79	201	54	90	114	2847	453	706	115	351	1560	281	445	337	2130	136	254	3252	226
TORT: Motor Tort Other Tort CONTRACT CONDEMNATION CONTESTED CONFESSED JUDGMENT OTHER LAW APPEALS:	15 3 19 1 0 11	4 2 19 1 0 9	31 20 92 5 7 10	2	11 5 22 4 3 21	42 7 37 5 1 76	11 6 14 0 1 11	20 6 35 1 1 12	24 26 14 15 17	899 323 900 60 11 230	127 24 109 7 0 82	64 33 212 10 0 257	12 14 61 2 7	98 26 91 12 0 49	420 100 581 15 0 204	54 23 99 1 2 37	84 22 188 18 1 43	93 35 141 10 2 14	487 319 961 24 0 188	29 3 19 14 2 42	18	1056 451 1137 31 2 140	61 18 82 11 8 11
District Court - On Record District Court - De Novo Administrative Agencies UNREPORTED CATEGORY	1 0 13 1	2 0 6 0	8 3 24 2	17	6	5 5 21 2	0 1 9 1	0 1 12 2	3 3 10 1	75 52 282 15	20 16 67 1	30 6 90 4	3 3 6 4	5 4 63 3	32 64 138 6	11 3 49 2	26 10 49 4	7 2 31 2	22 33 94 2	4 6 16 1	4 5 37 2	76 144 201 14	2 8 23 2
EQUITY - TOTALS DIVORCE/NULLITY OTHER DOMESTIC RELATIONS ADOPTION/GUARDIANSHIP PATERNITY OTHER GENERAL UNREPORTED CATEGORY	168	110 103 24	1385 480 184 52 450 217 2	140 71 39 80 245	143 48 18	1249 445 283 60 255 196 10	88 76 9 37	182 85 16	158 67 17	6476 3712 694 271 362 1426 11		785 454 16 38 186 86 5		717 286 98 151	4179 2021 234 143 687 1055 39	808 391 167 56 13 179 2	1057 673 134 50 22 174 4	1790 840 273 65 226 381 5	2088 254 219 46	674 195 59 30 207 179 4	507 271 67 277	3206 1699 355 1496 1700	1246 421 235 53 332 191 14
JUVENILE - TOTALS DELINQUENCY ADULT CHILD IN NEED OF SUPERVISION CHILD IN NEED OF ASSISTANCE UNREPORTED CATEGORY	63 43 0 13 7	51 34 8 1 8 0		3 9	46 0 2 13	272 234 0 4 34 0	29 23 0 2 3 1	139 90 3 10 31 5		2899 2475 3 74 343 4		366 142 158 39 24 3	107 71 0 17 18 1		2006 1621 0 6 372 7	550 486 7 1 54 2	419 414 0 4 1 0		3434 2632 6 51 701 44			5588 4719 34 823 9	233 215 0 1 16 1
CRIMINAL - TOTALS* INDICTMENT INFORMATION APPEALS FROM DISTRICT COURT:	247 113	92 65	778 405	931 222	105 75	548 403		197 107	146 87	4636 2094		294 146	120 95		2559 1722	696 327	1228 812		1746 1069			3703 2584	270 195
Motor Vehicle Other JURY TRIAL PRAYED - MOTOR JURY TRIAL PRAYED - OTHER NONSUPPORT POST CONVICTION** UNREPORTED CATEGORY	19 30 29 54 0 2 0	3 3 10 9 0 0 2	48 53 142 127 0 2 1	88 230	7 6 9 0 0 0	29 32 28 56 0 0	4 10 11 18 0 0 0	15 7 37 26 0 3 2	6 8 17 28 0 0 0	468 347 267 908 547 1 4	80 32 155 155 3 3 1	41 44 24 38 1 0 0	5 5 12 0 0	34 45 36 125 0 4 13	128 157 171 342 29 10 0	84 40 116 128 0 1 0	123 49 89 154 0 1 0	34 22 64 46 1 6	142 80 242 207 2 2 2	6 9 9 0 5 0	11 13 22 38 0 5 2	664 0 30	19 21 14 17 0 4 0

*See footnotes on Table CC-1.8. **Due to an office reporting procedure, post conviction cases were not counted in Baltimore City this year.

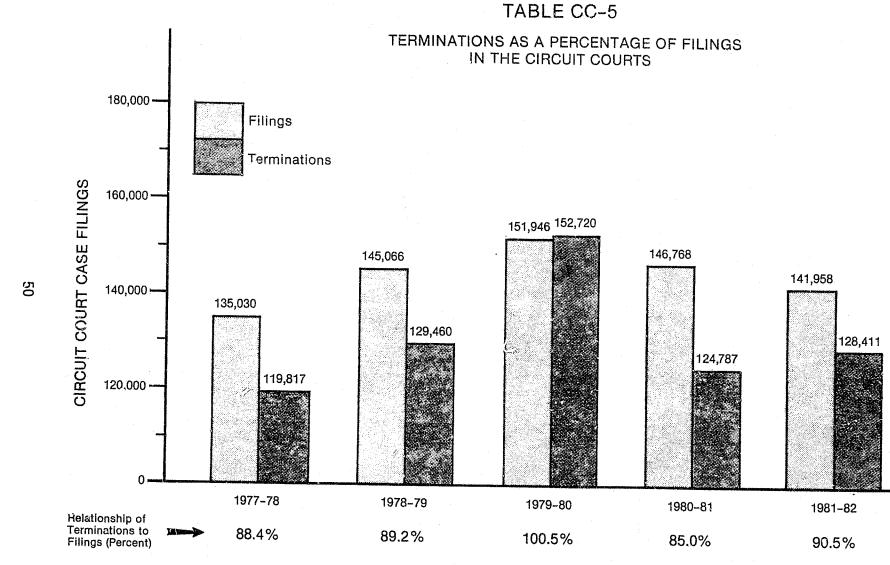
49

No.




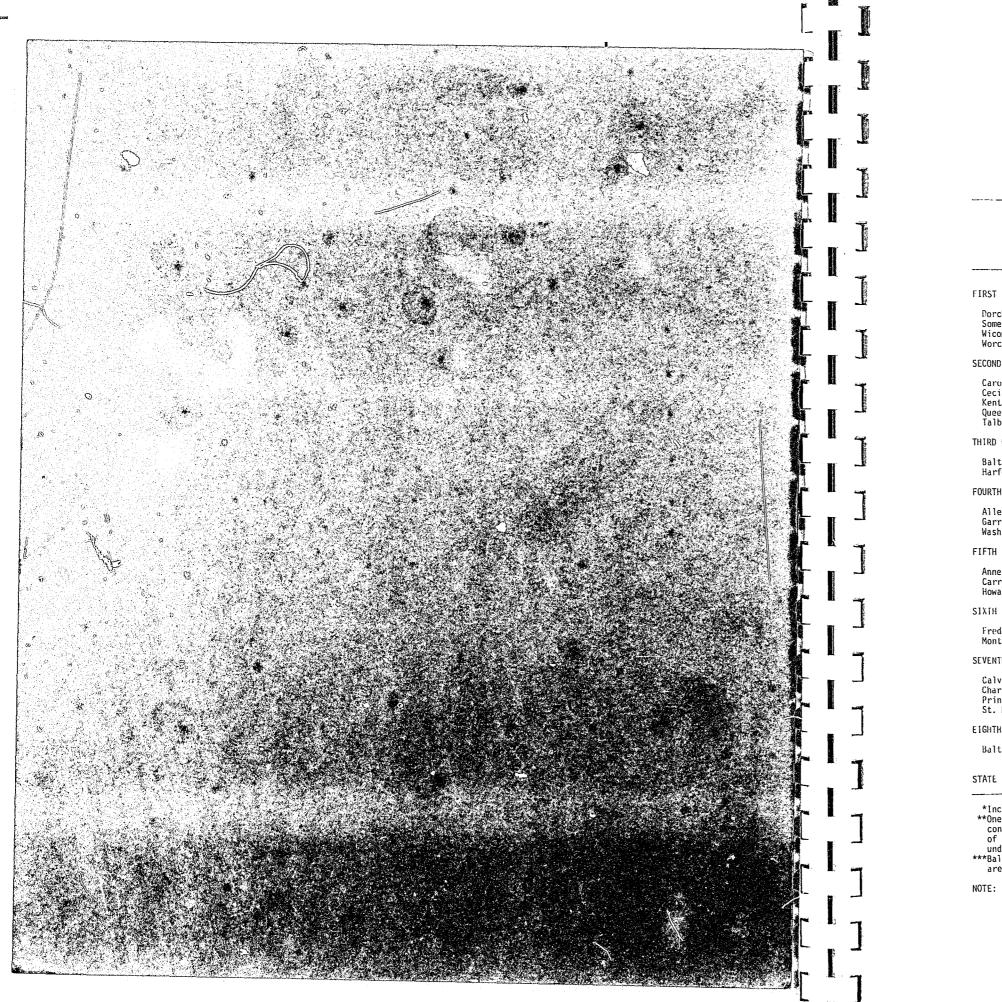
& states and

1	Baltimore City	TOTAL
5	4,511	18,810
	1,551 417 572 91 2 789	5,270 1,916 5,566 332 64 2,511
2332	162 91 793 43	508 465 2,057 121
5 1 5 3 2 1 4	11,841 3,835 751 398 4,673 2,131 53	52,170 21,859 6,482 2,263 10,650 10,574 342
3 5 0 1 6 1	9,669 8,833 5 85 694 52	28,508 24,305 198 425 3,425 154
0 5	7,586 3,828	28,923 16,361
9	1,022	3,779
4	2,733	8,088
9147040	0 3 0	583 82 30



أنتولي





FIRST CIRCUIT Dorchester Somerset Wicomico Worcester SECOND CIRCUIT Caroline Cecil Kent Queen Anne's Talbot THIRD CIRCUIT 18, Baltimore Harford 14, 3, FOURTH CIRCUIT 5, Allegany Garrett 1 Washington 2, FIFTH CIRCUIT 17, Anne Arundel 12 Carroll Howard 2 SIXTH CIRCUIT 13, 2, 11, Frederick Montgomery* 22, SEVENTH CIRCUIT Calvert Charles Prince George's St. Mary's 18 EIGHTH CIRCUIT 48, 48, Baltimore City 135,

TABLE CC-6

FIVE-YEAR COMPARATIVE TABLE ALL CASES FILINGS AND TERMINATIONS

FISCAL 1978 - FISCAL 1982

		ORIGINAL ILED AND		COMBINED ORIGINAL CASES FILED AND TERMINATED AND REOPENED CASES HEARD									
1977	-78**	1978	-79**	1979	-80**	1980	-81**	1981-	82***				
F	T	F	<u> </u>	F	T	F	T	F	T				
5,589	5,877	5,691	5,482	6,128	5,964	6,005	5,026	5,506	6,386				
1,362 554 2,036	1,384 568 2,307	1,306 562 2,251	1,224 485 2,252	1,370 618 2,522	1,284 684 2,438	1,156 550 2,307	995 493 2,095	1,135 635 2,348	1,141 662 2,603				
1,637	1,618	1,572	1,521	1,618	1,558	1,992	1,443	1,388	1,980				
4,220	4,042	4,249	3,883	4,669	4,584	4,436	3,738	4,957	5,159				
572 2,030 464 531 623	555 1,998 429 510 550	549 1,892 399 753 656	486 1,824 383 670 520	618 2,121 457 747 726	641 1,976 443 757 767	750 1,975 414 735 562	661 1,811 385 598 283	678 2,219 378 886 796	603 2,270 459 1,024 803				
8,020	16,182	19,248	18,172	19,582	21,304	19,642	17,489	20,303	20,445				
4,723 3,297	13,208 2,974	15,648 3,600	14,772 3,400	16,126 3,456	17,751 3,553	15,857 3,785	14,177 3,312	16,348 3,955	16,858 3,587				
5,120	4,526	5,519	4,817	6,052	5,390	4,980	4,359	4,807	5,824				
1,873 645 2,602	1,422 614 2,490	2,073 640 2,806	1,730 590 2,497	2,112 725 3,215	1,680 710 3,000	1,650 706 2,624	1,293 656 2,410	1,589 645 2,573	2,151 661 3,012				
7,553	15,133	17,956	16,205	18,399	18,550	16,690	14,409	17,461	15,788				
2,705 2,044 2,804	11,443 1,628 2,062	13,123 2,221 2,612	12,136 1,610 2,459	12,671 2,612 3,116	11,834 2,868 3,848	10,730 2,451 3,509	9,193 2,363 2,853	11,592 2,377 3,492	10,304 2,335 3,149				
3,669	12,229	13,571	12,754	15,180	12,706	15,533	11,031	16,858	13,714				
2,353 1,316	2,286 9,943	2,472 11,099	2,294 10,460	2,688 12,492	2,558 10,148	2,311 13,222	2,130 8,901	2,501 14,357	2,926 10,788				
2,496	20,380	23,468	21,384	25,419	23,866	26,469	22,316	30,567	27,488				
994 1,876 8,278 1,348	947 1,810 16,378 1,245	1,013 2,212 19,054 1,189	1,080 1,926 17,038 1,340	1,352 2,497 20,152 1,418	1,232 2,449 18,803 1,382	1,640 2,724 20,415 1,690	1,542 2,519 16,879 1,376	1,294 2,694 25,100 1,479	1,527 2,859 21,127 1,975				
8,363	41,448	55,364	46,763	56,517	60,356	53,013	46,419	41,499	33,607				
8,363	41,448	55,364	46,763	56,517	60,356	53,013	46,419	41,499	33,607				
5,030	119,817	145,066	129,460	151,946	152,720	146,768	124,787	141,958	128,411				

*Includes juvenile causes heard at District Court level.
**One criminal case represented one charge (count) rather than one incident in Baltimore City. An audit conducted in 1980 found that by using charge statistics Baltimore City reported 2.19 times the number of criminal filings and 2.01 times the number of criminal terminations as would have been reported under a system comparable to other counties.
***Baltimore City changed its counting procedures from individual charges to cases in July 1981. Cases are defined as charges arising out of a single incident. Thus, one case represents one incident.

NOTE: (1) Included in the termination figures are criminal cases which are actually closed but remain on the open case file because of CJIS considerations.
 (2) Terminations in the law category for appeals are available for June 1981 only.

TABLE LU-1	FABLE C	C-7
------------	---------	-----

CASES TRIED BY COUNTY AND CIRCUIT

JULY 1, 1981 - JUNE 30, 1982 FISCAL 1982

		LA		CRIMIN		
	TOTALS	Court Trial	Jury Trial	EQUITY	Court Trial	Jury Trial
FIRST CIRCUIT	739	° 25	20	150	408	136
Dorchester Somerset Wicomico Worcester	153 116 377 93	6 3 9 7	8 2 7 3	9 26 101 14	112 72 177 47	18 13 83 22
SECOND CIRCUIT	1,107	27	35,	290	604	151
Caroline Cecil Kent Queen Anne's Talbot	64 668 52 194 129	1 8 3 10 5	2 21 2 3 7	1 233 19 35 2	51 320 16 123 94	9 86 12 23 21
THIRD CIRCUIT	3,960	245	155	877	2,576	107
Baltimore Harford	3,293 667	213 32	134 21	403 474	2,493 83	50 57
FOURTH CIRCUIT	784	49	53	255	268	159
Allegany Garrett Washington	392 110 282	12 18 19	24 4 25	88 76 91	215 6 47	53 6 100
FIFTH CIRCUIT	3,254	216	153	784	1,853	248
Anne Arundel Carroll Howard	1,686 665 903	144 22 50	113 13 27	611 82 91	656 525 672	162 23 63
SIXTH CIRCUIT	3,101	256	178	2,319	102	246
Frederick Montgomery	377 2,724	25 231	17 161	252 2,067	35 67	48 198
SEVENTM CIRCUIT	3,115	275	216	2,169	126	329
Calvert Charles Prince George's St. Mary's	137 444 2,484 50	8 20 242 5	10 25 162 19	83 361 1,711 14	19 14 89 4	17 24 280 8
EIGHTH CIRCUIT	1,865	289	115	567	364	530
Baltimore City	1,865	289	115	567	364	530
STATE	17,925	1,382	925	7,411	6,301	1,906

NOTE: Some of the differences in criminal court trials and equity trials for courts of similar size may be due to the following reasons but current information is not available to identify variations by court. Some courts report stet cases as court trials, some courts report nolle prosequi cases as court trials, some courts report pleas as court trials, while some courts include hearings before a master.

LAW Court Trial

Jury Trial

EQUITY

CRIMINAL

Court Trial

Jury Trial

TABLE CC-8

CASES TRIED BY MAJOR JURISDICTION

JULY 1, 1981 - JUNE 30, 1982 FISCAL 1982

State	Baltimore City	All Counties	Four Largest Counties	Other 19 Counties
1,382	289	1,093	830	263
925	115	810	570	240
7,411	567	6,844	4,792	2,052
6,301	364	5,937	3,305	2,632
1,906	530	1,376	690	686

NOTE: Some of the differences in criminal court trials and equity trials for courts of similar size may be due to the following reasons but current information is not available to identify variations by court. Some courts report stet cases as court trials, some courts report nolle prosequi cases as court trials, some courts report pleas as court trials, while some courts include hearings before a master.

TABLE CC-9

PERCENTAGE OF	CIRCUIT	COURT CAS	E FILINGS
GRIGINATING	FROM TH	E DISTRICT	COURT

JULY	1,	1981 - JUNE 30, 1982	
	-	FISCAL 1982	

	Prayers for Jury Trials and Appeals	Circuit Court Filings	Percentage of Circuit Court Filings That Are Jury Trials and Appeals
FIRST CIRCUIT	687	5,506	12.5
Dorchester Somerset Wicomico Worcester	87 34 299 267	1,135 635 2,348 1,388	7.7 5.4 12.7 19.2
SECOND CIRCUIT	281	4,957	5.7
Caroline Cecil Kent Queen Anne's Talbot	24 119 24 53 61	678 2,219 378 886 796	3.5 5.4 6.4 6.0 7.7
THIRD CIRCUIT	2,309	20,303	11.4
Baltimore Harford	1,952 357	16,348 3,955	11.9 9.0
FOURTH CIRCUIT	337	4,807	7.0
Allegany Garrett Washington	130 48 159	1,589 645 2,573	8.2 7.4 6.2
FIFTH CIRCUIT	1,575	17,461	9.0
Anne Arundel Carroll Howard	839 329 407	11,592 2,377 3,492	7.2 13.8 11.7
SIXTH CIRCUIT	1,071	13,589	7.9
Frederick Montgomery*	116 955	2,501 11,088	4.6 8.6
SEVENTH CIRCUIT	1,539	30,567	5.0
Calvert Charles Prince George's St. Mary's	36 101 1,351 51	1,294 2,694 25,100 1,479	2.8 3.8 5.4 3.4
EIGHTH CIRCUIT	4,069	41,499	9.8
Baltimore City	4,069	41,499	9.8
STATE*	11,868	138,689	8.6

*Excludes juvenile statistics for Montgomery County.

FIRST CIRCUIT

Dorchester Somerset Wicomico Worcester

SECOND CIRCUIT

Caroline Cecil Kent Queen Anne's Talbot

THIRD CIRCUIT

Baltimore Harford

FOURTH CIRCUIT

Allegany Garrett Washington

FIFTH CIRCUIT

Anne Arundel Carroll Howard

SIXTH CIRCUIT

Frederick Montgomery

SEVENTH CIRCUIT

Calvert Charles Prince George's St. Mary's

EIGHTH CIRCUIT

Baltimore City

STATE

TABLE CC-10

LAW, EQUITY, CRIMINAL, AND JUVENILE HEARINGS

<u> </u>	Law	Equity	Crimis .	Juvenile
Totals	Hearings	Hearings*	Hearings	Hearings
3,708	143	1,256	1,811	498
676	22	400	145	109
311	10	226	17	58
1,669	- 84	566	745	274
1,052	27	64	904	57
3,096	115	955	1,110	916.
382	8	136	124	114
1,488	29	308	622	529
200	13	16	134	37
606	29	284	157	136
420	36	211	73	100
11,287	1,252	1,381	3,770	4,884
8,496	938	932	2,371	4,254
2,791	314	449	1,398	630
2,614	63	509	977	1,065
719	28	164	162	365
412	-8	69	168	167
1,483	27	276	647	533
15,020	784	2,805	6,178	5,253
9,589	457	1,490	3,892	3,750
1,823	109	408	501	805
3,608	218	907	1,785	698
15,170	2,598	3,061	4,606	4,905
1,326	117	100	728	381
13,844	2,481	2,961	3,878	4,524
38,364	1,689	14,607	9,656	12,412
1,610	40	243	494	833
2,331	72	451	856	952
33,396	1,523	13,488	7,914	10,471
1,027	54	425	392	156
27,490	884	951	9,259	16,396
27,490	884	951	9,259	16,396
116,749	7,528	25,525	37,367	46,329

JULY 1, 1981 - JUNE 30, 1982 FISCAL 1982

*Some courts have included both nonjury trials and hearings. (See "Hearings" under definitions.)

AVERAGE DAYS FROM FILING TO DISPOSITION

	COMPT	OMBINED ORIGINAL AND REOPENED CASES		S ORIGINAL CASES ONLY*									
······	<u>COMB1</u> Law 1979-		Equity 979-80	Criminal 1979-80	Juvenile 1979-80	La 1980-81	w 1981-82	Equi 1980-81	ity 1981-82	<u>Crim</u> 1980-81	inal 1981-82	Juve 1980-81	nile 1981-82
FIRST CIRCUIT Dorchester Somerset Wicomico Worcester	1	16 91 913 202	95 201 103 180	98 91 88 131	52 59 59 80	313 265 298 194	514 465 403 285	116 130 116 189	140 146 141 272	132 78 86 150	122 191 124 190	36 33 30 66	41 53 42 52
SECOND CIRCUIT Caroline Cecil Kent Queen Anne's Talbot		282 218 213 206 289	150 126 177 121 192	111 151 121 133 134	50 42 69 46 36	279 469 267 247 140	280 401 264 300 397	135 189 301 184 118	234 199 182 165 276	125 178 130 155 116	127 168 149 189 129	47 60 110 42 36	27 35 47 56 80
THIRD CIRCUIT Baltimore Harford		481 307	432 210	156 204	80 93	507 402	512 395	265 376	351 246	118 178	118 299	153 59	162 64
FOURTH CIRCUIT Allegany Garrett Washington		425 276 247	187 202 197	144 184 157	21 67 28	675 427 384	1163 435 448	306 251 233	596 220 277	113 174 156	166 144 170	36 38 34	26 55 39
FIFTH CIRCUIT Anne Arundel Carroll Howard		278 260 460	207 211 328	175	115 64 91	413 481 503		297 433 315	193	149 213 121	158 186 148	107 54 65	105 68 74
SIXTH CIRCUIT Frederick Montgomery		244 359	180 250		67 306	332 408		206 279		150 161	142 176	71 157	68 238
SEVENTH CIRCUIT Calvert Charles Prince George St. Mary's	's	175 208 365 236	136 199 191 230	5 123 1 171	104 75 64 67	310 313 400 250	8 <u>297</u> 5 449	190 201 251 211	5 192 8 231	111 126 193 122	145 145 188 145	102 64 66 71	110 76 50 88
EIGHTH CIRCUIT Baltimore Cit	cy SC CC CP	395 404 926	CC1 46 CC2 34		78	SC 49 CC 34 CP 66	0 261	CC1 23 CC2 19	1 293 6 225	№/А	139	64	116
OTATE		375	28	5 155	97	43	5 444	24	8 259	N/A	155	82	112

*Does not include reopened cases or cases with incorrect termination dates.

NOTE: A small number of lengthy cases can greatly increase an average, particularly in a small jurisdiction. See Tables CC-26, 29, 33, and 35 for a more detailed breakdown of filing to disposition ages.

FIRST CIRCUIT

Dorchester Somerset Wicomico Worcester

SECOND CIRCUIT

Caroline Cecil Kent Queen Anne's Talbot

THIRD CIRCUIT

Baltimore Harford

FOURTH CIRCUIT

Allegany Garrett Washington

FIFTH CIRCUIT

Anne Arundel Carroll Howard

SIXTH CIRCUIT

Frederick Montgomery***

SEVENTH CIRCUIT

Calvert Charles Prince George's St. Mary's

EIGHTH CIRCUIT

Baltimore City

STATE

*Number of judges as of June 30, 1982. **Population estimate for July 1, 1982, issued by the Maryland Center for Health Statistics. ***Juvenile causes not included since they are heard at the District Court level. Juvenile causes in all other counties are included in the civil category.

TABLE CC-12

POPULATION AND CASELOAD PER CIRCUIT COURT JUDGE AS OF JUNE 30, 1982

JULY 1, 1981 - JUNE 30, 1982 FISCAL 1982

	Derviletion	CASES FUE	D PER JUDGE	CASES TERMINA	TED PER JUDGE
Number of Judges*	Population Per Judge**	Civil	Criminal	Civil	Criminal
Judges	,				
1	30,900	975	160	894	247
1	19,300	543	92	570	92
2	33,450	870	305	913	389
2	16,200	493	201	524	466
1	23,900	569	109	498	105
2	31,000	833	277	861	274
1	16,800	313	65	356	103
1	27,300	726	160	827	197
1	26,000	643	153	657	146
12	60,309	969	393	1,019	386
4	30,540	767	222	662	235
2	39,900	680	115	929	147
1	27,700	514	131	541	120
3	38,400	696	162	800	204
9	43,077	1,012	276	861	284
2	51,400	886	302	820	348
4	32,975	606	267	480	307
2	60,800	1,050	201	1,178	285
12	49,358	731	193	467	146
1	38,000	1,068	226	1,199	328
2	39,400	1,108	240	1,185	245
13	51,176	1,639	291	1,340	285
1	62,800	1,273	206	1,705	270
23	33,100	1,359	446	1,131	330
103	41,619	1,050	297	933	281

FIVE-YEAR COMPARATIVE TABLE CASES FILED AND TERMINATED PER JUDGE

FISCAL 1978 - FISCAL 1982

		FILED	TE	RMINATED
	Civil*	Criminal**	Civil*	Criminal**
1977-78	1,080	397	945	361
1978-79	1,162	428	1,011	403
1979-80	1,540	402	1,546	431
1980-81	1,013	475	852	419
1981-82	1,050	297	933	281

*Juvenile causes in Montgomery County are not included since they are heard at the District Court level. Juvenile causes in all other counties are included in the civil category.

**Baltimore City changed its counting procedures from individual charges to cases in July 1981. Cases are defined as charges arising out of a single incident. Thus, one case represents one incident.

FIRST CIRCUIT

Dorchester Somerset Wicomico Worcester

SECOND CIRCUI

Caroline Cecil Kent Queen Anne Talbot

THIRD CIRCUI

Baltimore Harford

FOURTH CIRCU

Allegany Garrett Washington

FIFTH CIRCUI

Anne Arund Carroll Howard

SIXTH CIRCUI

Frederick Montgomery

SEVENTH CIRC

Calvert Charles Prince Geo St. Mary'

EIGHTH CIRCU

Baltimore

STATE

*Population estimate for July 1, 1982, issued by the Maryland Center for Health Statistics.

58

TABLE CC-14

CASES FILED IN THE CIRCUIT COURT PER THOUSAND POPULATION

JULY 1, 1981 - JUNE 30, 1982 FISCAL 1982

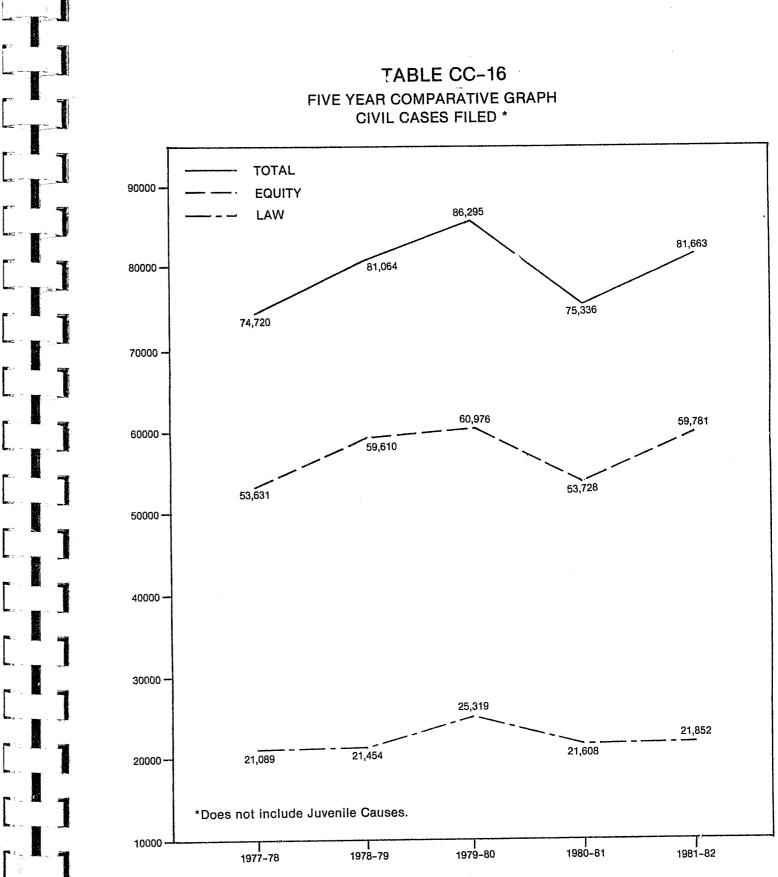
			-	
	Population*	Civil	Criminal	Total
т				
•	30,900 19,300 66,900 32,400	32 28 26 30	5 5 9 12	37 33 35 42
JIT				
e's	23,900 62,000 16,800 27,300 26,000	24 27 19 27 25	5 9 4 6 6	29 36 23 33 31
IT				
	663,400 152,700	17 20	7 6	24 26
UIT				
n	79,800 27,700 115,200	17 19 18	3 5 4	20 24 22
IT				
Idel	387,700 102,800 131,900	23 17 18	6 6 8	29 23 26
IIT				
('Y**	121,600 592,300	17 15	3 4	20 19
RCUIT				
eorge's 's	38,000 78,800 665,300 62,800	28 28 32 20	6 6 3	34 34 38 23
CUIT				
e City	761,300	41	13	54
	4,286,800	25	7	32

**Juvenile causes heard at the District Court level are not included.

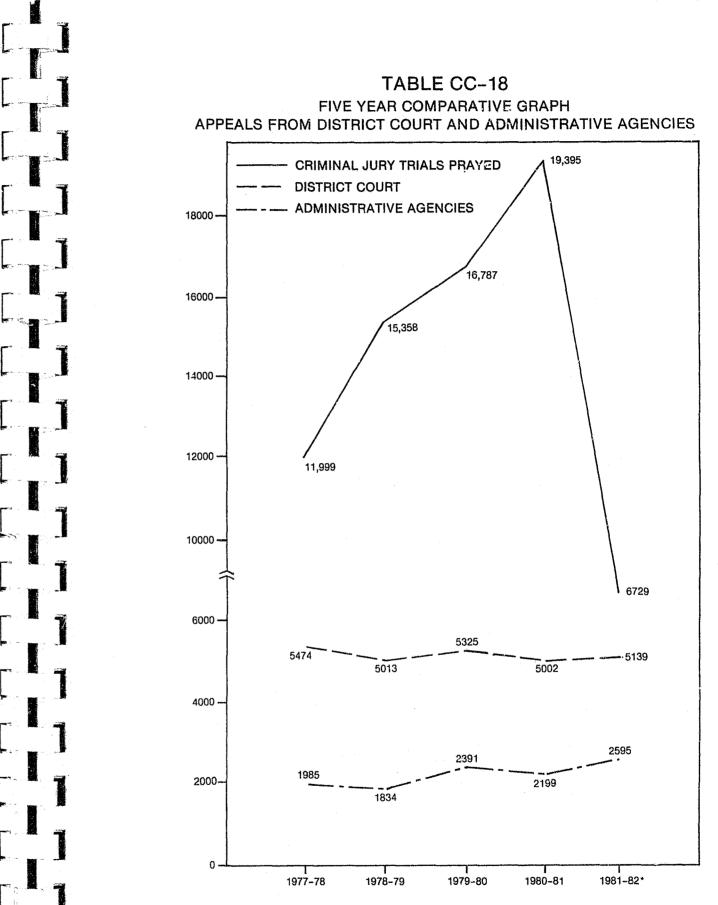
RATIO OF JURY TRIALS TO POPULATION

JULY 1, 1981 - JUNE 30, 1982 FISCAL 1982

	Number of Jury Trials	Population	Per 1,000 Population
FIRST CIRCUIT	156	149,500	1.04
Dorchester	26	30,900	.84
Somerset	15	19,300	.78
Wicomico	90	66,900	1.35
Worcester	25	32,400	.77
SECOND CIRCUIT	186	156,000	1.19
Caroline	11	23,900	.46
Cecil	107	62,000	1.73
Kent	14	16,800	.83
Queen Anne's	26	27,300	.95
Talbot	28	26,000	1.08
THIRD CIRCUIT	262	816,100	.32
Baltimore	184	663,400	.28
Harford	78	152,700	.51
FOURTH CIRCUIT	212	222,700	.95
Allegany	77	79,800	.96
Garrett	10	27,700	.36
Washington	125	115,200	1.09
FIFTH CIRCUIT	401	622,400	.64
Anne Arundel	275	387,700	.71
Carroll	36	102,800	.35
Howard	90	131,900	.68
SIXTH CIRCUIT	424	713,900	.59
Frederick	65	121,600	.53
Montgomery	359	592,300	.61
SEVENTH CIRCUIT	545	844,900	.65
Calvert	27	38,000	.71
Charles	49	78,800	.62
Prince George's	442	665,300	.66
St. Mary's	27	62,800	.43
EIGHTH CIRCUIT	645	761,300	.85
Baltimore Şity	645	761,300	.85
STATE	2,831	4,286,800	.66



60



*There are two reasons for the decrease in the number of criminal jury trials prayed in 1981-82. Baltimore City changed its counting procedures from individual charges to cases in July 1981 so that now cases represent incidents rather than charges. Secondly, a new law (Ch. 608, Acts of 1981) went into effect on July 1, 1981, and its aim is to reduce the number of jury trial prayers to the circuit courts. This law has been popularly referred to as the "Gerstung Law."

TABLE CC-17

APPEALS FROM DISTRICT COURT AND ADMINISTRATIVE AGENCIES

JULY 1, 1981 - JUNE 30, 1982 FISCAL 1982

			LAW		CRIMINAL			TOTAL
	DISTRIC	T COURT On	ADMINISTRATIVE AGENCIES	TOTAL	MOTOR VEHICLE	OTHER	TOTAL	
<u></u>	De Novo	Record				·····		
FIRST CIRCUIT								
Dorchester Somerset Wicomico Worcester	1 0 0 5	4 1 7 6	17 3 25 20	22 4 32 31	22 3 42 74	25 5 59 39	47 8 101 113	69 12 133 144
SECOND CIRCUIT								
Caroline Cecil Kent Queen Anne's Talbot	0 0 0 1	0 0 0 2	7 16 12 14 22	7 16 12 14 25	7 21 3 9 6	6 31 4 11 6	13 52 7 20 12	20 68 19 34 37
THIRD CIRCUIT								
Baltimore Harford	49 11	61 19	293 66	403 96	463 89	329 40	792 129	1,195 225
FOURTH CIRCUIT								
Allegany Garrett Washington	2 4 3	8 1 14	41 7 60	51 12 77	40 7 30	51 14 37	91 21 67	142 33 144
FIFTH CIRCUIT								
Anne Arundel Carroll Howard	1.20 11 17	26 6 59	151 40 56	297 57 132	152 89 101	160 33 52	312 122 153	609 179 285
STATH CIRCUIT								
Frederick Hontgomery	3 83	8 57	31 181	42 321	27 220	25 106	52 325	94 647
SEVENTH CIRCUIT								
Calverc Charles Prince George's St. Mary's	7 11 118 7	1 7 84 2	14 39 196 21	22 57 398 30	6 13 101 18	6 13 153 11	12 26 254 29	34 83 652 59
EIGHTH CIRCUIT								
Baltimore City	103	155	1,263	1,521	-1,	296-	1,296	2,817
STATE	556	528	2,595	3,679	-4,1	055-	4,055	7,734

1

~u^)

No.

FIVE-YEAR COMPARATIVE TABLE APPEALS FROM ADMINISTRATIVE AGENCIES

FISCAL 1978 - FISCAL 1982

	1977-78	1978-79	1979-80	1980-81	1981-82
FIRST CIRCUIT	114	122	130	91	65
Dorchester	83	84	81	34	17
Somerset	5	0	3	4	3
Wicomico	17	24	28	33	25
Worcester	9	14	18	20	20
SECOND CIRCUIT	49	48	55	48	71
Caroline	3	3	4	8	7
Cecil	20	24	29	13	16
Kent	6	6	8	14	12
Queen Anne's	8	9	12	5	14
Talbot	12	6	2	8	22
THIRD CIRCUIT	336	256	312	347	359
	001	208	259	279	293
Baltimore Harford	291 45	48	53	68	66
				C1	100
FOURTH CIRCUIT	107	94	106	61	108
Allegany	45	28	36	1	41
Garrett	5	6	1	4	7
Washington	57	60	69	56	60
FIFTH CIRCUIT	287	232	253	199	247
Anne Arundel	178	156	178	124	151
Carroll	51	32	31	26	40
Howard	58	44	44	49	56
SIXTH CIRCUIT	155	160	218	190	212
Frederick	18	20	30	25	31
Montgomery	137	140	188	165	181
SEVENTH CIRCUIT	171	193	206	259	270
	22	21	20	21	14
Calvert Charles	9	13	18	29	39
Prince George's	135	149	156	187	196
St. Mary's	5	10	12	22	21
EIGHTH CIRCUIT	766	729	1,111	1,004	1,263
Baltimore City	766	729	1,111	1,004	1,263
STATE	1,985	1,834	2,391	2,199	2,595

FIRST CIRCUI

Dorchester Somerset Wicomico Worcester

SECOND CIRCU

Caroline Cecil Kent Queen Anne Talbot

THIRD CIRCUI

Baltimore Harford

FOURTH CIRCL

Allegany Garrett Washingtor

FIFTH CIRCUI

Anne Arunc Carroll Howard

SIXTH CIRCU

Frederick Montgomer

SEVENTH CIR

Calvert Charles Prince Ge St. Mary'

EIGHTH CIRC

Baltimore

STATE

TABLE CC-20

FIVE-YEAR COMPARATIVE TABLE APPEALS FROM THE DISTRICT COURT

FISCAL 1978 - FISCAL 1982

	1977-78	1978-79	1979-80	1980-81	198182
IT	1977-70	157	201	310	293
r	40	29 14	30 8	23 9	52 9
	7 84 50	62 52	83 80	100 178	108 124
UIT	138	132	141	120	107
ie's	16 81 12 16	12 58 9 12 41	14 68 6 14 39	7 67 16 16 14	13 52 7 20 15
JIT	13 787	971	973	926	1,061
2	666 121	805 166	840 133	795 131	902 159
CUIT	179	203	239	166	211
on	90 5 84	91 17 95	132 16 91	75 13 78	101 26 84
UIT	729	544	585	613	826
ndel	380 157 192	289 103 152	304 125 156	347 103 163	458 139 229
UIT	404	344	343	408	529
k ry	60 · 344	109 235	66 277	46 362	63 466
RCUIT	493	466	527	584	558
leorge's 's	17 70 374 32	21 77 334 34	24 69 405 29	8 49 489 38	20 44 456 38
CUIT	2,563	2,196	2,316	1,875	1,554
e City	2,563	2,196	2,316	1,875	1,554
	5,474	5,013	5,325	5,002	5,139

FIVE-YEAR COMPARATIVE TABLE POST CONVICTION CASES FILED

FISCAL 1978 - FISCAL 1982

	1977-78	1978-79	197980	1980-81	1981-82
FIRST CIRCUIT	28	13	4	0	3
Dorchester Somerset Wicomico Worcester	8 1 10 9	2 0 11 0	1 0 3 0	0 0 0	2 0 1 0
SECOND CIRCUIT	48	15	13	2	6
Caroline Cecil Kent Queen Anne's Talbot	4 13 0 14 17	0 8 0 6 1	2 8 0 1 2	0 0 2 0	0 0 6 0
THIRD CIRCUIT	92	50	45	0	14
Baltimore Harford	84 8	42 . 8	42 3	0 0	1 13
FOURTH CIRCUIT	6	7	11	2	22
Allegany Garrett Washington	0 3 3	1 0 6	0 1 10	0 0 2	0 0 22
FIFTH CIRCUIT	26	14	8	10	16
Anne Arundel Carroll Howard	25 1 0	9 2 3	4 0 4	10 0 0	6 1 9
SIXTH CIRCUIT	17	14	8	0	13
Frederick Montgomery	2 15	10 4	7 1	0 0	0 13
SEVENTH CIRCUIT	84	72	73	55	74
Calvert Charles Prince George's St. Mary's	0 10 74 0	15 5 52 0	6 5 62 0	0 5 49 1	4 3 62 5
EIGHTH CIRCUIT	292	224	226	222	6*
Baltimore City	292	224	226	222	6*
STATE	593	409	388	291	154

FIRST CIRCUIT Dorchester Somerset Wicomico Worcester SECOND C'RCUIT Caroline Cecil Kent Queen Anne's Talbot THIRD CIRCUIT

> Baltimore Harford

FOURTH CIRCUIT

Allegany Garrett Washington

FIFTH CIRCUIT Anne Arundel Carroll Howard

SIXTH CIRCUIT

Frederick Montgomery

SEVENTH CIRCUIT

Calvert Charles Prince George's St. Mary's

EIGHTH CIRCUIT

Baltimore City

STATE

*Due to a reporting procedure, post conviction cases were not counted in Baltimore City in Fiscal 1982.

TABLE CC-22

APPLICATIONS FOR REVIEW OF CRIMINAL SENTENCES

JULY 1, 1981 - JUNE 30, 1982 FISCAL 1982

			TERMINATED						
	Filed During Year	Withdrawn by Applicant	Original Sentence Unchanged	ERED AND DISP Original Sentence Increased	Original Sentence Decreased				
	-								
	1 0 4 4	0 0 0 0	1 0 5 5	0 0 0 0	0 0 0				
	0 24 1 0 0	0 0 0 0	0 23 1 0 0	0 1 0 0 0	0 0 0 0 0				
	24 7	0 1	15 7	0 0	3 0				
	11 2 15	0 0 6	3 4 17	0 0 0	0 0 1				
	22 8 0	0 2 0	11 1 0	0 0 0	8 6 0				
	5 16	3 0	7 8	0 0	0 2				
s	2 10 19 2	0 0 0 0	1 11 12 1	0 0 0 0	1 0 5 0				
Ý	58	1	45	0	3				
	235	13	178	1	29				

FIVE-YEAR COMPARATIVE TABLE LAW CASES FILINGS AND TERMINATIONS

FISCAL 1978 - FISCAL 1982

		COMBINE	D ORIGIN/ FILED AM	FILE	SINED ORIG D AND TER COPENED CA	MINATED A	ND			
	1977-	-78	1978-	-79	1979-	-80	1980-	-81	1981-	82
	F	T	F	<u> </u>	F	T	F	T	<u>F</u>	<u> </u>
FIRST CIRCUIT	934	952	960	867	962	993	758	616	661	668
Dorchester Somerset Wicomico	181 81 205	162 62 235	191 94 224	169 72 189	201 87 248	185 129 247	108 34 235 381	93 28 202 293	112 34 185 330	64 43 202 359
Worcester	467	466	451	437	426	432				
SECOND CIRCUIT	735	652	618	573	663	608	500	365	507	538
Caroline Cecil Kent Queen Anne's	56 421 73 76	54 383 60 86	51 306 54 112	43 297 68 106	75 280 77 116 120	67 241 58 96 146	90 188 63 76 83	66 131 71 77 20	60 196 50 82 119	79 201 54 90 114
Talbot	109	69	95	59 3,023	3,996	3.474	3,629	3,587	3,447	3,300
THIRD CIRCUIT	3,074	2,479	3,399	•	-		•	•		
Baltimore Harford	2,621 453	2,066 413	2,889 510	2,513 510	3,376 620	2,985 489	3,081 548	3,125 462	2,919 528	2,847 453
FOURTH CIRCUIT	1,015	842	1,020	790	1,110	792	713	569	665	1,172
Allegany Garrett Washington	445 141 429	253 129 460	437 142 441	289 123 378	442 154 514	225 149 418	316 88 309	165 98 306	222 98 345	706 115 351
FIFTH CIRCUIT	3,686	3,084	3,530	2,913	3,865	4,069	2,625	2,076	2,463	2,286
Anne Arundel Carroll Howard	2,548 408 730	2,259 321 504	2,434 441 655	2,072 325 516	2,554 506 805	2,569 596 904	1,717 280 628	1,227 253 596	1,637 270 556	1,560 281 445
SIXTH CIRCUIT	2,905	2,615	2,997	2,470	3,485	2,573	3,571	2,331	3,495	2,467
Frederick Montgomery	268 2,637	305 2,310	305 2,692	249 2,221	370 3,115	312 2,261	300 3,271	319 2,012	300 3,195	337 2,130
SEVENTH CIRCUIT	3,260	2,940	3,548	3,273	4,256	3,566	3,941	3,370	3,919	3,868
Calvert Charles Prince George's St. Mary's	123 189 2,780 168	129 212 2,425 174	159 279 2,923 187	157 224 2,679 213	222 333 3,474 227	219 283 2,847 217	139 246 3,328 228	153 274 2,763 180	117 298 3,306 198	136 254 3,252 226
EIGHTH CIRCUIT	5,480	5,813	5,382	5,794	6,977	5,785	5,871	4,660	6,695	4,511
Baltimore City	5,480	5,813	5,382	5,794	6,977	5,785	5,871	4,660	6,695	4,511
STATE	21,089	19,350	21,454	19,703	25,319	21,860	21,608	17,574	21,852	18,810

NOTE: Terminations in the law category for appeals are available for June 1981 only.

Dorchester Somerset Wicomico Worcester SECOND CIRCUIT Caroline Cecil Kent Queen Anne's . Talbot THIRD CIRCUIT

FIRST CIRCUIT

Baltimore Harford

FOURTH CIRCUIT

Allegany Garrett Washington

FIFTH CIRCUIT

Anne Arundel Carroll licward

100

-----1

1

. **:--

-

.

SIXTH CIRCUIT

Frederick Montgomery

SEVENTH CIRCUIT

Calvert Charles Prince George's St. Mary's

EIGHTH CIRCUIT

Baltimore City

STATE

TABLE CC-24

LAW CASES RATIO OF TRIALS TO DISPOSITIONS

JULY 1, 1981 - JUNE 30, 1982 FISCAL 1982

Dispositions	Trials	Per- centages	Court Trials	Per- centages	Jury Trials	Per- centages
668	45	6.7	25	3.7	. 20	3.0
64 43 202 359	14 5 16 10	21.9 11.6 7.9 2.8	6 3 9 7	9.4 7.0 4.4 2.0	8 2 7 3	12.5 4.6 3.5 0.8
538	62	11.5	27	5.0	35	6.5
79 201 54 90 114	3 29 5 13 12	3.8 14.3 9.2 14.4 10.5	1 8 3 10 5	1.3 3.9 5.5 11.1 4.4	2 21 2 3 7	2.5 10.4 3.7 3.3 6.1
3,300	400	12.1	245	7.4	155	4.7
2,847 453	347 53	12.2 11.7	213 32	7.5 7.1	134 21	4.7 4.6
1,172	102	8.7	49	4.2	53	4.5
706 115 351	36 22 44	5.1 19.1 12.5	12 18 19	1.7 15.6 5.4	24 4 25	3.4 3.5 7.1
2,286	369	16.1	216	9.4	153	6.7
1,560 281 445	257 35 77	16.5 12.4 17.3	144 22 50	9.2 7.8 11.2	113 13 27	7.2 4.6 6.1
2,467	434	17.6	256	10.4	178	7.2
337 2,130	42 392	12.4 18.4	25 231	7.4 10.8	17 161	5.0 7.6
3,868	491	12.7	275	7.1	216	5.6
136 254 3,252 226	18 45 404 24	13.2 17.7 12.4 10.6	8 20 242 5	5.9 7.9 7.4 2.2	10 25 162 19	7.3 9.8 5.0 8.4
4,511	404	8.9	289	6.4	115	2.5
4,511	404	8,9	289	6.4	115	2.5
18,810	2,307	12.2	1,382	7.3	925	4,9

FIVE-YEAR COMPARATIVE TABLE LAW CASES TRIED

FISCAL 1978 - FISCAL 1982

	1977-78	1978-79	1979-80	1980-81	1981-82
FIRST CIRCUIT	95	77	91	39	45
Dorchester Somerset Wicomico Worcester	22 4 42 27	23 5 22 27	17 26 31 17	9 1 17 12	14 5 16 10
SECOND CIRCUIT	107	57	70	76	62
Caroline Cecil Kent Queen Anne's Talbot	4 50 17 24 12	9 23 14 9 2	1 30 14 14 11	8 20 18 25 5	3 29 5 13 12
THIRD CIRCUIT	390	289	353	412	400
Baltimore Harford	280 110	212 77	289 64	339 73	347 53
FOURTH CIRCUIT	78	86	73	91	102
Allegany Garrett Washington	16 15 47	21 17 48	17 16 40	27 19 45	36 22 44
FIFTH CIRCUIT	337	389	501	406	369
Anne Arundel Carroll Howard	253 36 48	235 36 118	302 73 126	286 43 77	257 35 77
SIXTH CIRCUIT	332	313	216	813	434
Frederick Montgomery	44 288	44 269	35 181	41 772	42 392
SEVENTH CIRCUIT	394	346	400	373	491
Calvert Charles Prince George's St. Mary's	11 43 303 37	18 42 260 26	41 53 262 44	20 53 286 14	18 45 404 24
EIGHTH CIRCUIT	660	922	712	437	404
Baltimore City	660	922	712	437	404
STATE	2,393	2,479	2,416	2,647	2,307

FIRST CIRCUIT

Dorchester Somerset Wicomico Worcester

SECOND CIRCUIT

Caroline Cecil Kent Queen Anne's Talbot

THIRD CIRCUIT

Baltimore Harford

FOURTH CIRCUIT

Allegany Garrett Washington

FIFTH CIRCUIT

Anne Arundel Carroll Howard

SIXTH CIRCUIT

Frederick Montgomery

SEVENTH CIRCUIT

Calvert Charles Prince George's St. Mary's

EIGHTH CIRCUIT

Baltimore City Superior Cour City Court Common Pleas

STATE

NOTE: Does not include reopened cases or cases with incorrect termination dates. In some counties the number of terminated cases may differ slightly and will be lower than figures appearing on other tables in this report.

TABLE CC-26

LAW -- AVERAGE DAYS FROM FILING TO DISPOSITION BY AGE OF CASES AND CUMULATIVE PERCENTAGES OF DISPOSITIONS WITHIN SPECIFIC TIME PERIODS

JULY 1, 1981 - JUNE 30, 1982 FISCAL 1982

			GE IN DAYS O DISPOSITION	P	ERCENTAGI DISPOSE	E OF TOTA D OF LES		
	Number of Cases	All Cases	Excluding Cases Over 1081 Days	61 Days	181 Days	361 Days	721 Days	1081 Days
	62	514	395	22.6	33.9	43.5	71.0	88.7
	40	465	276	20.0	47.9	62.5	75.0	85.0
	193	403	348	15.0	32.1	48.7	87.0	95.3
	354	285	221	49.2	57.9	67.2	86.7	94.9
	77	280	247	29.9	44.2	74.0	90.9	97.4
	199	401	328	17.1	35.2	52.8	84.9	92.5
	54	264	264	9.3	46.3	74.1	94.4	100.0
	83	300	258	19.3	42.2	73.5	86.7	95.2
	112	397	315	25.0	37.5	58.9	78.6	92.0
	2,792	512	394	10.0	26.9	46.3	74.3	89.1
	446	395	351	24.4	32.5	53.8	84.1	95.7
	706	1,163	561	1.0	4.5	10.1	35.7	51.3
	113	435	349	10.6	28.3	45.1	83.2	92.0
	349	448	387	12.3	26.9	44.4	80.2	93.4
	1,552	448	410	8.0	27.1	49.0	78.9	95.9
	275	497	331	15.6	34.2	50.5	74.5	84.4
	433	412	355	11.8	32.3	55.2	83.6	94.7
	, 329	335	302	10.6	32.8	66.6	93.0	97.6
	2,108	414	363	9.5	28.1	51.9	85.2	95.4
S	131	290	290	14.5	40.5	66.4	94.7	100.0
	253	297	290	17.4	35.2	63.4	94.1	99.2
	3,227	449	402	7.3	25.2	44.1	82.8	95.1
	225	328	297	14.7	34.7	66.7	91.1	97.8
/ irt	2,419 1,614 451	361 261 647	333 234 499	13.1 32.3 6.7	34.0 59.4 17.5	56.6 71.1 28.8	89.7 92.3 64.5	97.4 97.6 84.9
	18,597	444	361	12.8	31.3	50.8	81.5	92.8

FIVE-YEAR COMPARATIVE TABLE EQUITY CASES FILINGS AND TERMINATIONS

FISCAL 1978 - FISCAL 1982

	COMBINED ORIGINAL AND REOPENED CASES FILED AND TERMINATED							COMBINED ORIGINAL CASES FILED AND TERMINATED AND REOPENED CASES HEARD			
	1977-78		197	8-79	197	9-80	198	0-81	198	1-82	
	F	T	F	. T	F	Т	F	T	F	T	
FIRST CIRCUIT	3,142	3,069	3,338	3,249	3,522	3,411	2,655	2,562	3,089	3,204	
Dorchester Somerset Wicomico Worcester	787 334 1,319 702	796 335 1,270 668	826 312 1,442 758	772 286 1,486 705	839 326 1,634 723	763 345 1,560 743	729 281 1,150 495	684 285 1,126 467	769 461 1,334 525	767 476 1,385 576	
SECOND CIRCUIT	2,035	1,945	2,239	2,030	2,487	2,516	2,423	2,204	2,834	2,915	
Caroline Cecil Kent Queen Anne's Talbot	336 935 211 260 293	306 952 187 235 265	341 970 223 393 312	303 929 186 344 268	378 1,143 224 428 314	378 1,141 225 453 319	507 1,047 220 383 266	478 1,055 222 338 111	428 1,198 231 537 440	353 1,249 273 598 442	
THIRD CIRCUIT	8,085	7,287	8,294	8,247	8,103	9,646	7,357	6,689	7,958	8,245	
Baltimore Harford	6,406 1,679	5,718 1,569	6,505 1,789	6,580 1,667	6,349 1,754	8,006 1,640	5,626 1,731	5,062 1,627	6,055 1,903	6,476 1,769	
FOURTH CIRCUIT	2,313	1,911	2,402	2,131	2,743	2,332	2,252	1,951	2,410	2,706	
Allegany Garrett Washington	815 272 1,226	581 240 1,090	900 299 1,203	737 266 1,128	969 350 1,424	767 347 1,218	640 350 1,262	523 337 1,091	759 313 1,338	785 319 1,602	
FIFTH CIRCUIT	7,991	6,231	9,143	7,774	8,935	8,357	6,741	6,044	7,658	6,044	
Anne Arundel Carroll Howard	6,105 837 1,049	4,958 585 688	7,098 942 1,103	6,215 694 865	6,652 1,041 1,242	5,661 1,047 1,649	4,597 929 1,215	4,028 1,002 1,014	5,286 949 1,423	4,179 808 1,057	
SIXTH CIRCUIT	6,544	5,365	6,636	6,372	6,901	5,397	6,605	5,029	7,119	5,268	
Frederick Montgomery	1,540 5,004	1,443 3,922	1,547 5,089	1,480 4,892	1,672 5,229	1,578 3,819	1,284 5,321	1,273 3,756	1,543 5,576	1,790 3,478	
SEVENTH CIRCUIT	9,742	8,449	11,613	10,204	12,377	10,726	12,276	9,834	15,275	11,947	
Calvert Charles Prince George's St. Mary's	431 675 7,880 756	395 586 6,750 718	482 769 9,725 637	476 764 8,261 703	613 847 10,159 758	473 788 8,717 748	829 1,317 9,163 967	818 1,047 7,178 791	619 1,210 12,539 907	674 1,443 8,584 1,246	
EIGHTH CIRCUIT	13,779	9,080	15,945	9,982	15,908	17,928	13,419	10,375	13,438	11,841	
Baltimore City	13,779	9,080	15,945	9,982	15,908	17,928	13,419	10,375	13,438	11,841	
STATE	53,631	43,337	59,610	49,989	60,976	60,313	53,728	44,688	59,781	52,170	

FIRST CIRCUIT

Dorchester Somerset Wicomico Worcester

SECOND CIRCUIT

Caroline Cecil Kent Queen Anne's Talbot

THIRD CIRCUIT

Baltimore Harford

FOURTH CIRCUIT

Allegany Garrett Washington

FIFTH CIRCUIT

Anne Arundel Carroll Howard

SIXTH CIRCUIT

Frederick Montgomery

SEVENTH CIRCUIT

Calvert Charles Prince George' St. Mary's

EIGHTH CIRCUIT

Baltimore City

STATE

72

٧Ť

TABLE CC-28

FIVE-YEAR COMPARATIVE TABLE EQUITY CASES TRIED

FISCAL 1978 - FISCAL 1982

	1977-78	1978-79	1979-80	1980-81*	1981-82
		1,054		129	150
	1,070	1,004	1,108	125	150
	369	240	298	32	9
	91	62	75	8	26
	419	619	661	82	101
	191	133	74	7	14
	166	505	887	168	290
	43	36	49	6	1
	64	357	633	131	233
	2	3	23	8	19
	30	97	176	21	35
	27	12	6	2	2
	3,083	2,948	3,230	891	877
	3,018	2,858	2,871**	396	403
	65	90	359	495	474
	100	100	600	125	255
	129	109	600	125	200
	51	38	276	12	88
	55	64	154	41	76
	23	7	170	72	91
	1,298	1,709	2,502	641	784
	613	862	1,294**	415	611**
	327	357	507**	179	82**
	358	490	701**	47	91**
	1,908	2,194	2,193	2,252	2,319
	39	189	257	139	252
	1,869	2,005	1,936**	2,113	2,067**
	-		-		-
Т	4,156	4,178	4,375	1,222	2,169
	34	5 9	79	93	83
	117	175	230	9	361
e's	3,906	3,804	3,833**	1,026	1,711**
	99	140	233	94	14
	2,920	2,431	1,767**	648	567**
ty	2,920	2,431	1,767**	648	567**
	14,730	15,128	16,662	6,076	7,411

*Some courts have included both nonjury trials and hearings. (See "Hearings"
 under definitions.)
**Includes hearings before a master.

EQUITY -- AVERAGE DAYS FROM FILING TO DISPOSITION BY AGE OF CASES AND CUMULATIVE PERCENTAGES OF DISPOSITIONS WITHIN SPECIFIC TIME PERIODS

JULY 1, 1981 - JUNE 30, 1982 FISCAL 1982

	AVERAGE IN DAYS FILING TO DISPOSITION			í	PERCENTAGE OF TOTAL CASES DISPOSED OF LESS THAN:			
	Number of Cases	A11 Cases	Excluding Cases Over 721 Jays	61 Days	181 Days	361 Days	721 Days	1081 Days
FIRST CIRCUIT								
Dorchester Somerset Wicomico Worcester	422 320 1,098 572	140 146 141 272	110 63 125 176	54.5 65.9 45.3 33.9	78.9 81.9 78.9 60.0	85.5 88.1 86.3 72.4	96.4 91.3 98.3 88.3	99.8 98.4 99.5 96.7
SECOND CIRCUIT								
Caroline Cecil Kent Queen Anne's Talbot	308 904 254 385 356	234 199 182 165 276	127 123 170 163 196	39.6 47.0 46.9 39.7 34.6	70.5 71.0 69.3 70.9 55.9	77.9 80.4 80.7 83.1 69.9	86.4 91.4 94.9 97.4 90.2	97.1 98.5 98.8 100.0 97.5
THIRD CIRCUIT								
Baltimore Harford	5,800 1,665	351 246	364 168	27.4 37.2	57.4 63.4	68.1 73.0	81.2 90.8	91.2 97.3
FOURTH CIRCUIT								
Allegany Garrett Washington	682 290 1,461	596 220 277	156 151 206	26.4 37.6 30.7	50.7 67.2 58.1	61.0 77.2 73.9	72.3 92.4 88.6	77.6 97.6 95.5
FIFTH CIRCUIT								
Anne Arundel Carroll Howard	3,303 772 985	249 193 282	159 147 201	29.0 34.7 14.2	63.3 69.2 53.8	78.9 84.3 74.3	90.6 94.8 90.1	97.0 98.1 97.3
SIXTH CIRCUIT								
Frederick Montgomery	1,561 3,447	259 274	151 196	36.1 15.4	65.5 56.6	75.0 76.2	88.4 91.6	95.3 96.9
EVENTH CIRCUIT								
Calvert Charles Prince George's St. Mary's	505 1,037 7,708 935	257 192 231 230	178 166 177 183	32.7 33.1 25.4 27.0	58.8 67.2 61.7 59.7	71.7 84.3 80.1 78.7	90.3 94.9 93.3 94.7	97.6 99.2 98.3 98.3
IGHTH CIRCUIT								
Baltimore City Circuit Court 1 Circuit Court 2	4,177 7,577	293 225	180 149	20.1 31.4	56.6 65.4	73.3 82.9	85.8 92.4	97.1 97.3
STATE	46,524	259	165	28,8	62.0	77.2	89.9	96.4

NOTE: Does not include reopened cases or cases with incorrect termination dates. In some counties the number of terminated cases may differ and will be lower than figures appearing on other pages in this report.

FIRST CIRCUIT

Dorchester Somerset Wicomico

Worcester

SECOND CIRCUIT

Caroline Cecil Kent Queen Anne's Talbot

THIRD CIRCUIT

Baltimore Harford

FOURTH CIRCUIT Allegany Garrett Washington

FIFTH CIRCUIT

Anne Arundel Carroll

SIXTH CIRCUIT

Howard

Frederick Montgomery

SEVENTH CIRCUIT

Calvert Charles Prince George's St. Mary's 2

EIGHTH CIRCUIT 19

Baltimore City 19

STATE

**Baltimore City changed its counting prucedures from individual charges to cases in July 1981. Cases are defined as charges arising out of a single incident. Thus, one case represents one incident.

NOTE: Included in the termination figures are criminal cases which are actually closed but remain on the open case file because of CJIS considerations.


TABLE CC-30

FIVE-YEAR COMPARATIVE TABLE CRIMINAL CASES FILINGS AND TERMINATIONS

FISCAL 1978 - FISCAL 1982

			AND REOPEN TERMINATE		FIL	BINED ORI ED AND TE REOPENED C	RMINATED	AND	
1977-78*		1978	3-79*	1979	1979-80*)-81*	1981-82**	
F	т	F	<u> </u>	F	T	F	<u> </u>	F	T
977	1,309	890	887	1,124	1,002	2,063	1,395	1,263	2,048
206	225	139	148	157	141	225	140	160	247
86	117	94	81	149	139	176	124	92	92
351	618	405	390	482	472	712	582	609	778
334	349	252	268	336	250	950	549	402	931
897	866	773	680	920	851	1,064	758	1,041	1,099
101	117	70	56	100	118	102	68	109	105
435	407	363	356	462	246	548	418	554	548
120	119	69	72	84	82	92	59	65	103
124	123	137	115	119	123	189	119	160	197
117	100	134	81	155	182	133	94	153	146
4,681	4,476	4,939	4,581	4,791	5,368	5,807	4,656	5,604	5,574
4,103	3,884	4,258	4,013	4,173	4,609	4,862	3,850	4,718	4,636
578	592	681	568	618	759	945	806	886	938
812	774	1,053	848	1,145	1,231	1,164	1,069	846	1,027
204	177	288	256	277	286	331	271	230	294
89	94	81	81	93	84	137	104	131	120
519	503	684	511	775	861	696	694	485	613
3,311	3,078	3,123	3,090	3,171	3,660	4,439	3,651	4,158	4,483
2,274	2,215	2,078	2,189	1,915	2,091	2,547	2,186	2,485	2,559
435	404	450	213	594	697	753	660	604	696
602	459	595	688	662	872	1,139	805	1,069	1,228
1,935	1,740	1,714	1,443	2,083	1,833	2,723	1,947	2,719	2,316
260	324	205	328	460	473	502	343	402	670
369 1,566	1,416	395 1,319	1,115	462 1,621	1,360	503 2,220	343 1,604	2,317	570 1,746
3,604	2,921	3,650	3,626	3,948	4,148	4,821	4,251	4,696	4,790
234	183	179	246	170	217	306	248	226	328
480	501	770	545	876	951	684	771	479	489
2,734	2,106	2,533	2,647	2,724	2,804	3,555	3,000	3,785	3,703
156	131	168	188	178	176	276	232	206	270
19,512	17,348	22,374	21,121	21,825	23,743	23,980	22,897	10,248	7,586
19,512	17,348	22,374	21,121	21,825	23,743	23,980	22,897	10,248	7,586
35,729	32,512	38,516	36,276	39,007	41,836	46,061	40,624	30,575	28,923

*One case represented one charge (count) rather than one incident in Baltimore City. An audit conducted in 1980 found that by using charge statistics Baltimore City reported 2.19 times the number of filings and 2.01 times the number of terminations as would have been reported under a system comparable to other counties.



CRIMINAL CASES						
RATIO	OF	TRIALS	TO DISPO	SITIONS		
JULY	1,	1981 -	JUNE 30,	1982		

1981 - JUNE 30, 1982 FISCAL 1982

	Dispositions	Trials	Per- centages	Court Trials	Per- centages	Jury Trials	Per- centages
FIRST CIRCUIT	2,048	544	26.5	408	19.9	136	6.6
Dorchester	247	130	52.6	112	45.3	18	7.3
Somerset	92	85	92.4	72	78.3	13	14.1
Wicomico	778	260	33.4	177	22.7	83	10.7
Worcester	931	69	7.4	47	5.0	22	2.4
SECOND CIRCUIT	1,099	755	68.7	604	55.0	151	13.7
Caroline	105	60	57.1	51	48.6	9	8.5
Cecil	548	406	74.1	320	58.4	86	15.7
Kent	103	28	27.1	16	15.5	12	11.6
Queen Anne's	197	146	74.1	123	62.4	23	11.7
Talbot	146	115	78.8	94	64.4	21	14.4
THIRD CIRCUIT	5,574	2,683	48,1	2,576	46.2	107	1.9
Baltimore	4,636	2,543	54.9	2,493	53.8	50	1.1
Harford	938	140	14,9	83	8.8	57	6.1
OURTH CIRCUIT	1,027	427	41,6	268	26.1	159	15.5
Allegany	294	268	91.1	215	73.1	53	18.0
Garrett	120	12	10.0	6	5.0	6	5.0
Washington	613	147	24,0	47	7.7	100	16.3
IFTH CIRCUIT	4,483	2,101	46.8	1,853	41.3	248	5.5
Anne Arundel	2,559	818	31.9	656	25.6	162	6.3
Carroll	696	548	78.7	525	75.4	23	3.3
Howard	1,228	735	59.8	672	54.7	63	5.1
IXTH CIRCUIT	2,316	348	15.0	102	4.4	246	10.6
Frederick	570	£3	14.5	35	6.1	48	8.4
Montgomery	1,746	265	15,1	67	3.8	198	11.3
EVENTH CIRCUIT	4,790	455	9.5	126	2.6	329	6.9
Calvert	328	36	11.0	19	5.8	17	5.2
Charles	489	38	7.8	14	2.9	24	4.9
Prince Jeorge's	3,703	369	10.0	89	2.4	280	7.6
St. Mi y's	270	12	4.4	4	1.5	8	2.9
IGHTH CIRCUIT	7,586	894	11.8	364	4.8	530	7.0
Baltimore City	7,586	894	11.8	364	4.8	530	7.0
STATE	28,923	8,207	28.4	6,301	21.8	1,906	6.6

NOTE: Some of the differences in criminal court trials and equity trials for courts of similar size may be due to the following reasons but current information is not available to identify variations by court. Some courts report stet cases as court trials, some courts report nolle prosequi cases as court trials, some courts report pleas as court trials, while some courts include hearings before a master.

FIRST CIRCUIT

Dorchester Somerset Wicomico Worcester

SECOND CIRCUIT

Caroline Cecil Kent Queen Anne's Talbot

THIRD CIRCUIT

Baltimore Harford

FOURTH CIRCUIT

Allegany Garrett Washington

FIFTH CIRCUIT

Anne Arundel Carroll Howard

SIXTH CIRCUIT

Frederick Montgomery

SEVENTH CIRCUIT

Calvert Charles Prince George's St. Mary's

EIGHTH CIRCUIT

Baltimore City

STATE

.

 $(\mathbf{0})$

TABLE CC-32

FIVE-YEAR COMPARATIVE TABLE CRIMINAL CASES TRIED

FISCAL 1978 - FISCAL 1982

1977-78	1978-79	1979-80	1980-81	1981-82
823	511	638	500	544
201	138	134	53	130
39	65	95	122	85
337	231	303	194	
246	77	106	134	260
		100	131	69
500	263	281	559	755
90	41	46	28	60
274	159	167	337	
20	14	13		406
52	35		40	28
64		39	106	146
04	14	16	48	115
1,701	3,060	4,607	1,885	2,683
1,457	2,862	4,355	1,734	0 540
244	198			2,543
LTT	150	252	151	140
376	414	397	406	427
162	227	231	234	268
58	41	12		
156			24	12
150	146	154	148	147
1,061	1,286	1,601	1,727	2,101
606	616	676	757	010
329	175	424		818
126			479	548
120	495	501	491	735
406	345	274	329	348
52	40	32	85	0.0
354	305			83
00-)	505	242	244	265
504	453	473	607	455
42	30	20	~~	
58		28	27	36
	39	41	71	38
364	367	388	490	369
40	17	16	19	12
3,418	5,550	5,734	5,052	894
3,418	5,550	5,734	5,052	894
8,789	11,882	14,005	11,065	8,207

NOTE: Some of the differences in criminal court trials and equity trials for courts of similar size may be due to the following reasons but current information is not available to identify variations by court. Some courts report stet cases as court trials, some courts report nolle prosequi cases as court trials, some courts report pleas as court trials, while some courts include hearings before a master.

CRIMINAL -- AVERAGE DAYS FROM FILING TO DISPOSITION BY AGE OF CASES AND CUMULATIVE PERCENTAGES OF DISPOSITIONS WITHIN SPECIFIC TIME PERIODS

JULY	1,	1981 - JUNE 30,	1982
		FISCAL 1982	

٠

. <u></u>		AVERAGE IN DAYS FILING TO DISPOSITION			PERCENTAGE OF TOTAL CASES DISPOSED OF LESS THAN:			
	Number of Cases	All Cases	Excluding Cases Over 360 Days	61 Days	91 Days	121 Days	181 Days	361 Days
FIRST CIRCUIT								
Dorchester Somerset Wicomico Worcester	210 88 664 909	122 191 124 190	122 85 88 169	11.4 33.0 27.3 5.6	32.4 61.4 56.5 14.7	57.6 69.3 78.6 24.5	83.8 77.3 92.5 55.2	100.0 87.5 96.4 95.2
SECOND CIRCUIT								
Caroline Cecil Kent Queen Anne's Talbot	92 502 90 166 130	127 168 149 189 129	119 147 140 154 117	15.2 14.1 12.2 6.0 19.2	39.1 19.5 24.4 16.3 33.1	56.5 28.9 37.8 31.9 52.3	82.6 65.5 66.7 66.9 86.2	98.9 95.2 97.8 94.0 97.7
THIRD CIRCUIT								
Baltimore Harford	4,092 640	118 299	101 176	28.9 5.0	51.8 16.4	70.0 25.6	85.4 45.3	96.8 83.9
FOURTH CIRCUIT								
Allegany Garrett Washington	290 116 541	166 144 170	109 141 117	31.7 19.0 17.4	44.5 28.4 43.4	57.9 37.1 56.2	72.4 75.0 76.2	90.7 99.1 92.2
FIFTH CIRCUIT								
Anne Arundel Carroll Howard	2,085 606 1,040	158 186 148	138 153 134	10.1 5.8 17.8	25.9 13.5 29.0	45.7 31.7 47.7	71.8 68.6 74.1	94.9 94.4 97.3
SIXTH CIRCUIT								
Frederick Montgomery	516 1,688	142 176	111 146	27.7 15.8	39.1 25.7	57.6 35.8	80.4 64.8	95.0 94.4
SEVENTH CIRCUIT								
Calvert Charles Prince George's St. Mary's	253 410 3,412 187	145 145 188 145	107 110 151 123	18.6 14.4 6.8 17.1	43.5 32.7 21.1 34.8	55.7 57.6 37.7 57.8	85.8 86.3 63.8 78.6	93.3 94.1 92.7 94.7
EIGHTH CIRCUIT								
Baltimore City	7,586	139	128	22.2	32.1	49.0	74.6	96.0
STATE	26,313	155	130	18.0	32.3	48.8	73.3	95.0

				TAB	LE CC-34					
				VE-YEAR C JUVEN ILINGS AN	ILE CAUSE	S				
				ISCAL 197						
		001071170					CO	MBINED OR	IGINAL CA	SES
	*********	COMBINED	ORIGINAL FILED AND	AND REOP TERMINAT	ENED CASE ED	S	FI	led and t Reopened	ERMINATED	AND
		77-78	·····	78-79	19	79-80	19	80-81	1981-82	
	F	T	F	T	F	<u>T</u>	F	T	F	T
FIRST CIRCUIT	536		503	479	520	558	529	453	493	466
Dorchester Somerset	188 53	201 54	150 62	135 46	173 56	195 71	94 59	78	94	
Wicomico	161	184	180	187	158	159	210	56 185	48 220	
Worcester	134	135	111	111	133	133	166	134	131	
SECOND CIRCUIT	553	579	619	600	594	609	449	411	575	607
Caroline	79	78	87	84	65	78	51	49	81	66
Cecil Kent	2	256 63	253	242	236	248	192	207	271	272
Queen Anne's	71	66	53 111	57 105	72 84	78	39	33	32	29
Talbot	104	116	115	105	137	85 120	87 80	64 58	107 84	139 101
THIRD CIRCUIT	2,180	1,940	2,616	2,32	2,692	2,816	2,849	2,557	3,294	3,326
Baltimore Harford	1,593 587	1,540 400	1,996 620	1,666 655	2,228 464	2,151	2,288 561	2,140 417	2,656 638	2,899
FOURTH CIRCUIT	980	999	1,044	1,048	1,054	1,035	851	770	886	427 919
Allegany	409	411	448	448	424	-				
Garrett	143	151	118	120	128	402 130	363 131	334 117	378	366
Washington	428	437	478	480	502	503	357	319	103 405	107 446
FIFTH CIRCUIT	2,565	2,740	2,160	2,428	2,428	2,464	2,885	2,638	3,182	2,975
Anne Arundel	1,778	2,011	1,513	1,660	1,550	1,513	1,869	1,752	2,184	2,006
Carroll	364	318	388	378	471	528	489	448	554	550
Howard	423	411	259	390	407	423	527	438	444	419
SIXTH CIRCUIT	2,285	2,509	2,224	2,469	2,711	2,903	2,634	1,724	3,525	3,663
Frederick	176	214	225	237	184	195	224	195	256	229
Montgomery*	2,109	2,295	1,999	2,232	2,527	2,708	2,410	1,529	3,269	3,434
SEVENTH CIRCUIT	5,890	6,070	4,657	4,281	4,838	5,426	5,431	4,861	6,677	6,883
Calvert	206	240	193	201	347	323	366	323	332	389
Charles Prince George's	532 4,884	511 5,097	394	393	441	427	477	427	707	673
St. Mary's	268	222	3,873 197	3,451 236	3,795 255	4,435 241	4,369 219	3,938 173	5,470 168	5,588 233
EIGHTH CIRCUIT	9,592	9,207	11,663	9,866	11,807	12,900	9,743	8,487	11,118	9,669
Baltimore City	9,592	9,207	11,663	9,866	11,807	12,900	9,743	8,487	11,118	9,669
STATE	24,581	24,618	25,486	23,492	26,644	28,711	25,371	21,901	29,750	28,508

NOTE: Does not include reopened cases or cases with incorrect termination dates. In some counties the number of terminated cases may differ slightly and will be lower than figures appearing on other tables in this report.

78

*Includes juvenile causes processed at the District Court level.

FIVE-YEAR	COMP	ARATIVE	TABLE
JUV	ENILE	CAUSES	
FILINGS	AND T	ERMINATI	ONS

JUVENILE -- AVERAGE DAYS FROM FILING TO DISPOSITION BY AGE OF CASES AND CUMULATIVE PERCENTAGES OF DISPOSITIONS WITHIN SPECIFIC TIME PERIODS

JULY 1, 1981 - JUNE 30, 1982 FISCAL 1982

<u></u>	AVERAGE IN DAYS FILING TO DISPOSITION				PERCENTAGE OF TOTAL CASES DISPOSED OF LESS THAN:				
	Number of Cases	All Cases	Excluding Cases Over 271 Days	31 Days	61 Days	121 Days	181 Days	271 Days	361 Days
FIRST CIRCUIT									
Dorchester Somerset Wicomico Worcester	63 47 189 111	41 53 42 52	41 20 34 52	31.7 80.9 57.7 28.8	90.5 87.2 88.9 74.8	98.4 91.5 95.8 93.7	101.0 93.6 91.3 97.3	100.0 93.6 98.4 100.0	100.0 93.6 98.4 100.0
SECOND CIRCUIT									
Caroline Cecil Kent Queen Anne's Talbot	53 252 21 106 101	27 35 47 56 80	27 35 47 53 53	60.4 51.2 52.4 49,1 29.7	98.1 92.5 90.5 74.5 68.3	100.0 99.2 90.5 85.8 86.1	100.0 99.6 95.2 87.7 92.1	100.0 100.0 100.0 99.1 94.1	100.0 100.0 100.0 99.1 95.0
THIRD CIRCUIT									
Baltimore Harford	2,578 427	162 64	57 62	21.6 14.8	57.4 51.8	84.5 95.6	87.9 98.8	90.0 99.3	92.0 100.0
FOURTH CIRCUIT									
Allegany Garrett Washington	366 94 371	26 55 39	21 36 33	77.9 63.8 63.6	90.2 81.9 83.3	97.5 92.6 97.0	98.9 93.6 98.7	99.2 94.7 98.9	99.2 94.7 98.9
FIFTH CIRCUIT									
Anne Arundel Carroll Howard	1,339 379 369	105 68 74	86 61 69	8.9 18.5 16.0	30.0 56.2 58.3	77.5 91.3 85.4	89.8 95.0 93.8	95.2 97.9 98.6	97.1 98.9 99.2
SIXTH CIRCUIT									
Frederick Montgomery	156 2,284	68 238	61 84	28.2 11.1	46.8 28.0	91.7 55.1	95.5 66.2	98.1 71.3	98.7 74,6
SEVENTH CIRCUIT									
Calvert Charles Prince George's St. Mary's	356 511 3,897 215	110 76 50 88	80 72 44 70	14.0 9.0 45.4 12.6	42.7 40.9 75.7 36.7	75.3 86.9 92.3 87.4	85.4 97.5 95.9 94.0	93.0 98.8 98.3 95.8	94.7 99.2 99.3 96.3
EIGHTH CIRCUIT									
Baltimore City	8,265	116	52	32.7	65.5	87.0	91.3	93.6	94.6
STATE	22,550	112	56	30.1	60.1	84.6	89,9	92.6	94.0

NOTE: Does not include reopened cases or cases with incorrect termination dates. In some counties the number of terminated cases may differ slightly and will be lower than figures appearing on other tables in this report.

.

4

THE DISTRICT COURT

The District Court processed 636,427 motor vehicle cases, 135,447 criminal cases, and 509,254 civil cases in Fiscal 1982. The District Court for Montgomery County also reported an additional 3,269 juvenile filings.

vehicle trials, 396. smallest number of civil actions, 758. follow.

Preceding page blank

THE DISTRICT COURT

Statewide, 176,404 motor vehicle cases went to trial, with the remaining 434,619 being disposed of without trial by payment or forfeiture. Baltimore County recorded the most motor vehicle trials, 47,293, followed by Baltimore City with 27,194 and Prince George's County with 18,720. Kent County registered the smallest number of motor

Over 34 percent of the District Court criminal caseload was processed in Baltimore City. The four largest counties accounted for 43 percent (58,685 cases) of the criminal workload, with Prince George's having the highest activity, followed by Baltimore, Montgomery, and Anne Arundel Counties. The smallest caseload in the criminal area was noted in Queen Anne's County, where 400 cases were terminated.

Filings in the civil area increased by 5.6 percent from 1980-81 to 1981-82. Baltimore City, as usual, accounted for the majority of civil filings, 185,921, followed by Prince George's and Baltimore Counties with 121,937 and 76,051, respectively. Somerset County recorded the

Statistical charts reflecting the workload of the District Court

MOTOR VEHI	CLE, CRIMINAL, AND IN THE DISTRICT	CIVIL CASES FIL	LED OR PROCESS AND	SED			
JULY 1, 1981 - JUNE 30, 1982 FISCAL 1982							
	Motor Vehicle	Criminal	Civil	Total			
DISTRICT 1 Baltimore City	60,931	47,095	185,921	293,947			
DISTRICT 2 Dorchester Somerset Wicomico Worcester	3,790 5,298 15,796 11,217	913 567 1,946 1,828	2,113 758 3,820 1,914	6,816 6,623 21,562 14,959			
DISTRICT 3 Caroline Cecil Kent Queen Anne's Talbot	2,894 21,316 3,062 6,509 6,065	848 1,948 463 400 656	921 1,851 925 1,113 1,075	4,663 25,115 4,450 8,022 7,796			
DISTRICT 4 Calvert Charles St. Mary's	6,103 9,395 6,780	858 2,248 1,420	1,379 2,832 1,820	8,340 14,475 10,020			
DISTRICT 5 Prince George's	105,947	20,174	121,937	248,058			
DISTRICT 6 Montgomery	110,053	14,685	45,059	169,797			
DISTRICT 7 Anne Arundel	43,939	8,490	27,181	79,610			
DISTRICT 8 Baltimore	98,615	15,336	76,051	190,002			
DISTRICT 9 Harford	22,972	2,669	8,558	34,199			
DISTRICT 10 Carroll Howard	7,538 33,518	1,419 3,095	3,164 7,959	12,121 44,572			
DISTRICT 11 Frederick Washington	22,875 18,557	2,518 2,539	4,855 5,680	30,248 26,776			
DISTRICT 12 Allegany Garrett	9,874 3,383	2,578 754	1,570 798	14,022 4,935			
STATE	636,427	135,447	509,254	1,281,128			

DISTRICT 1 Baltimore City DISTRICT 2 Dorchester

Dorchester Somerset Wicomico Worcester

DISTRICT 3 Caroline Cecil Kent Queen Anne's Talbot

DISTRICT 4 Calvert Charles St. Mary's

DISTRICT 5 Prince George's

DISTRICT 6 Montgomery

DISTRICT 7 Anne Arundel

DISTRICT 8 Baltimore

DISTRICT 9 Harford

DISTRICT 10 Carroll Howard

DISTRICT 11 Frederick Washington

DISTRICT 12 Allegany Garrett

STATE

^aCriminal figures not included in 1979-80. ^bCriminal figures are not available for the months of July and August 1980 for all jurisdictions and for Baltimore City for September 1980 as well. Above statistics have been adjusted by District Court personnel to reflect comparable annual totals. These figures have been adjusted and are not consistent with previous 1980-81 figures. dTotal includes 87,770 motor vehicle cases paid in Districts 6 or 8 that were not tabulated by separate jurisdiction.

84

TABLE DC-2

FIVE-YEAR COMPARATIVE TABLE MOTOR VEHICLE, CRIMINAL, AND CIVIL CASES FILED IN THE DISTRICT COURT

FISCAL 1978 - FISCAL 1982

1977-78	1978-79	1979-80 ^a	1980-81 ^{b,c}	1981-82
295,798	270,162	230,333	282,352	203 047
250,750	270,102	200,000	202,302	293,947
0 700	6 6 6 6			
8,786	6,620	6,679	8,006	6,816
6,191 15,492	4,767 16,117	4,112	6,347	6,623
9,290	9,701	15,701 11,220	22,289 18,360	21,562 14,959
- ,	5,701	11,000	10,500	14,555
E 777	1	4		
5,777 38,654	4,668 33,365	4,015	4,763	4,663
3,770	3,652	30,958 2,337	26,716 3,860	25,115
6,988	6,285	5,886	7,162	4,450 8,022
6,991	6,562	6,234	7,993	7,796
				.,
7,955	7,441	7,542	7,631	8,340
12,534	12,357	12,382	13,724	14,475
8,848	9,847	8,938	9,303	10,020
	-			
241,791	227,970	224,327	250 262	240 050
211,131	227,370	224,327	250,362	248,058
105 050				
105,368	114,277	54,919	153,278	169,797
71,406	73,023	65,648	76,466	79,610
	-	•		,
193 754	104 607	114 020	015 654	100 000
183,754	184,507	114,830	215,654	190,002
38,232	34,628	31,692	34,338	· 34,199
14,931	14,813	11,476	12,588	12,121
32,475	33,309	32,471	39,332	44,572
29,142	26,993	28,261	30,426	30 249
23,432	22,816	24,533	26,558	30,248 26,776
		1444	20,000	20,110
10,453	11,796	12 520	12 000	14 000
4,649	5,275	12,529 5,421	13,225	14,022
	0,210	5761	5,067	4,935
1 100 707	1 140 001	here and		
1,182,707	1,140,951	1,040,214 ^d	1,275,800	1,281,128

POPULATION AND CASELOAD PER DISTRICT COURT JUDGE^a AS OF JUNE 30, 1982

JULY 1, 1981 - JUNE 30, 1982 FISCAL 1982

	Number	Population			ED PER JUDGE	
	of Judges	Per Judge ^b	Civil	Motor Vehicle	Criminal	Total
DISTRICT 1						
Baltimore City	22	34,605	8,451	2,770	2,141	13,362
DISTRICT 2						
Dorchester	1	30,900	2,113	3,790	913	6,816
Somerset	1	19,300	758	5,298	567	6,623
Wicomico	1	66,900	3,820	15,796	1,946	21,562
Worcester	1	32,400	1,914	11,217	1,828	14,959
DISTRICT 3						
Caroline	1	23,900	921	2,894	848	4,663
Cecil	2	31,000	926	10,658	974	12,558
Kent	1	16,800	925	3,062	463	4,450
Queen Anne's	1	27,300	1,113	6,509	400	8,022
Talbot	1	26,000	1,075	6,065	656	7,796
DISTRICT 4						
Calvert	1	38,000	1,379	6,103	858	8,340
Charles	1	78,800	2,832	9,395	2,248	14,475
St. Mary's	1	62,800	1,820	6,780	1,420	10,020
DISTRICT 5						
Prince George's	9	73,922	13,549	11,772	2,242	27,563
DISTRICT 6	•					
Montgomery	7 ^C	84,614	6,437	15,722	2,098	24,257
DISTRICT 7						
Anne Arundel	6	64,617	4,530	7,323	1,213	13,066
DISTRICT 8						-
Baltimore	12	55,283	6,338	8,218	1,278	15,834
burbhillore	14	55,200	0,000	0,210	1,270	10 2004
DISTRICT 9	•	70 000				
Harford	3	50,900	2,853	7,657	890	11,400
DISTRICT 10						
Carroll	2	51,400	1,582	3,769	710	6,061
Howard	3	43,967	2,653	11,173	1,032	14,858
DISTRICT 11						
Frederick	2	60,800	2,428	11,438	1,259	15,125
Washington	2	57,600	2,840	9,279	1,270	13,389
DISTRICT 12						
Allegany	2	39,900	785	4,937	1,289	7,011
Garrett	ī	27,700	798	3,383	754	4,935
				•		
STATE	84	51,033	6,063	7,577	1,612	15,252
	- •	,	-,	1 3041		عال بنا و ال ند ا

^aChief Judge of District Court not included in statistics. ^bNumber of judges as of June 30, 1982. Population estimate for July 1, 1982, issued by the Maryland Center for Health Statistics. ^cTwo Juvenile Court judges and juvenile causes omitted as included in juvenile statistics.

DISTRICT 1 Baltimore City

DISTRICT 2 Dorchester Somerset Wicomico Worcester

DISTRICT 3 Caroline Cecil Kent Queen Anne's Talbot

DISTRICT 4 Calvert Charles St. Mary's

DISTRICT 5 Prince George'

DISTRICT 6 Montgomery

DISTRICT 7 Anne Arundel

DISTRICT 8 Baltimore

DISTRICT 9 Harford

DISTRICT 10 Carroll Howard

DISTRICT 11 Frederick Washington

DISTRICT 12 Allegany Garrett

STATE

TABLE DC-4

CASES FILED OR PROCESSED IN THE DISTRICT COURT PER THOUSAND POPULATION

JULY 1, 1981 - JUNE 30, 1982 FISCAL 1982

	Population*	Civil	Motor Vehicle	Criminal	Total
У	761,300	244	80	62	386
	30,900 19,300 66,900 32,400	68 39 57 59	123 275 236 346	30 29 29 56	221 343 322 461
	23,900 62,000 16,800 27,300 26,000	39 30 55 41 41	121 344 182 238 233	35 31 28 15 25	195 405 265 294 299
	38,000 78,800 62,800	36 36 29	161 119 108	23 29 23	220 184 160
S	665,300	183	159	30	372
	592,300	76	186	25	287
	387,700	70	113	22	205
	663,400	115	149	23	287
	152,700	56	150	17	223
	102,800 131,900	31 60	73 254	14 23	118 337
	121,600 115,200	40 49	188 161	21 22	249 232
	79,800 27,700	20 29	124 122	32 27	176 178
	4,286,800	119	148	32	299

*Population estimate for July 1, 1982, issued by the Maryland Center for Health Statistics.

MOTOR VEHICLE CASES PROCESSED BY THE DISTRICT COURT OF MARYLAND JULY 1, 1981 - JUNE 30, 1982 FISCAL 1982

ala (k. 1994) and a star and a sta	Cases Tried ^a	Cases Paid ^b	Other Dispositions ^C	Total Cases Disposed
DISTRICT 1				
Baltimore City	27,194	31,194	2,543	60,931
ISTRICT 2				
Dorchester	963	2,676	151	3,790
Somerset	645	4,542	111	5,298
Wicomico	3,124	12,178	494	15,796
Worcester	2,046	8,555	616	11,217
ISTRICT 3				
Caroline	613	2,209	72	2,894
Cecil	2,330	18,790	196	21,316
Kent	396	2,575	91	3,062
Queen Anne's	2,048	5,243	218	6,509
Talbot	1,257	4,693	115	6,065
ISTRICT 4				
Calvert	1,788	3,611	704	6,103
Charles	1,700	6,954	741	9,395
St. Mary's	1,070	4,580	1,130	6,780
ISTRICT 5				
Prince George's	18,720	84,202	3,025	105,947
ISTRICT 6				
Montgomery	21,516	82,295	6,242	110,053
ICTDICT 7			·	-
ISTRICT 7 Anne Arundel	17,137	25,238	1,564	43,939
•	1, 10,	20,200	1,004	43,333
ISTRICT 8	17 000			
Baltimore	47,293	48,411	2,911	98,615
ISTRICT 9				
Harford	6,024	16,608	340	22,972
ISTRICT 10				
Carroll	2,267	4,914	357	7,538
Howard	8,764	23,810	944	33,518
ISTRICT 11				
Frederick	4,158	17,467	1,250	22,875
Washington	2,669	15,126	762	18,557
ISTRICT 12				
Allegany	2,774	6,423	677	9,874
Garrett	908	2,325	150	3,383
- A	176 404	404 610	05 101	
TATE	176,404	434,619	25,404	636,427

^aIncludes guilty, not guilty, and probation before judgment. ^bIncludes collateral forfeited and citations paid without court appearance. ^cIncludes nol prosses, stets, dismissals, and prayers for jury trials.

DISTRICT 1 Baltimore City

111 3

DISTRICT 2 Dorchester Somerset Wicomico Worcester

DISTRICT 3 Caroline Cecil Kent Queen Anne's Talbot

DISTRICT 4 Calvert Charles St. Mary's

DISTRICT 5 Prince George's

DISTRICT 6 Montgomery

DISTRICT 7 Anne Arundel

DISTRICT 8 Baltimore

DISTRICT 9 Harford

DISTRICT 10 Carroll Howard

DISTRICT 11 Frederick Washington

DISTRICT 12 Allegany Garrett

STATE

^aThese figures have been adjusted and are not consistent with previous 1980-81 figures. ^bTotal includes 87,770 cases paid in Districts 6 or 8 that were not tabulated by separate jurisdiction.

TABLE UC-6

FIVE-YEAR COMPARATIVE TABLE MOTOR VEHICLE CASES PROCESSED BY THE DISTRICT COURT

FISCAL 1978 - FISCAL 1982

·					
· 4	1977-78	1978-79	1979-80	1980-81 ^a	1981-82
	90,861	69,892	61,060	61,164	60,931
	6,560 4,944 11,068 6,457	4,469 3,491 11,551 6,986	4,860 3,265 12,006 9,537	4,863 4,715 16,453 14,854	3,790 5,298 15,796 11,217
	4,806 35,898 2,945 6,142 5,805	3,739 30,559 2,753 5,279 5,315	3,120 29,469 1,765 4,956 5,320	3,204 23,330 2,651 5,794 6,317	2,894 21,316 3,062 6,509 6,065
	6,555 9,960 6,719	5,917 9,610 7,639	6,266 10,515 7,275	5,662 9,397 6,139	6,103 9,395 6,780
	132,588	112,424	109,434	111,562	105,947
	65,661	72,674	17,524	100,708	110,053
	45,100	44,143	39,685	41,023	43,939
	119,552	116,341	48,423	130,657	98,615
	29,968	26,319	24,153	23,964	22,972
	11,862 25,448	11,137 25,696	8,679 26,217	8,214 29,252	7,538 33,518
	24,751 18,073	22,094 17,035	24,722 19,598	23,763 18,205	22,875 18,557
	7,900 3,622	9,142 4,203	11,123 4,746	8,984 3,712	9,874 3,383
	683,245	628,408	581,488 ^b	664,587	636,427

CRIMINAL CASES PROCESS DISTRICT COURT OF M	SED BY THE ARYLAND
JULY 1, 1981 - JUNE : FISCAL 1982	30, 1982
DISTRICT 1 Baltimore City	47,095
DISTRICT 2 Dorchester Somerset Wicomico Worcester	913 567 1,946 1,828
DISTRICT 3 Caroline Cecil ' Kent Queen Anne's Talbot	848 1,948 463 400 656
DISTRICT 4 Calvert Charles St. Mary's	858 2,248 1,420
DISTRICT 5 Prince George's	20,174
DISTRICT 6 Montgomery	14,685
DISTRICT 7 Anne Arundel	8,490
DISTRICT 8 Baltimore	15,336
DISTRICT 9 Harford	2,669
DISTRICT 10 Carroll Howard	1,419 3,095
DISTRICT 11 Frederick Washington	2,518 2,539
DISTRICT 12 Allegany Garrett	2,578 754
STATE	135,447

-----DISTRICT 1 Baitimore City DISTRICT 2 Dorchester Somerset Wicomico Worcester DISTRICT 3 Caroline Cecil Kent Queen Anne's Talbot DISTRICT 4 Calvert Charles

St. Mary's DISTRICT 5

DISTRICT 6 Montgomery

DISTRICT 7 Anne Arundel

DISTRICT 8 Baltimore

DISTRICT 9 Harford

DISTRICT 10 Carroll Howard

DISTRICT 11 Frederick Washington

DISTRICT 12 Allegany Garrett

STATE

*Actual figures for 1979-80 not available. Figures shown have been submitted as estimates by District Court personnel.
**Criminal figures are not available for the months of July and August 1980 for all jurisdictions and for Baltimore City for September 1980 as well. Above statistics have been adjusted by District Court personnel to reflect comparable annual totals.

TABLE DC-8

CRIM	INAL CASES BY	EAR COMPARA THE NUMBER IN THE DIS		S CHARGED	
	FISCA	L 1978 – FI	SCAL 1982		·
	1977-78	1978-79	1979-80*	1980-81**	1981-82
DISTRICT 1 Bailimore City	41,502	35,647	41,413	46,215	47,095
DISTRICT 2 Dorchester Somerset Wicomico Worcester	965 578 1,359 1,349	740 549 1,327 1,066	973 664 1,534 1,382	954 785 1,819 1,801	913 567 1,946 1,828
DISTRICT 3 Caroline Cecil Kent Queen Anne's Talbot	374 1,500 304 286 582	210 1,388 324 256 613	334 1,426 341 269 561	663 1,845 355 425 653	848 1,948 463 400 656
DISTRICT 4 Calvert Charles St. Mary's	493 1,164 963	476 1,139 921	562 1,235 1,071	809 2,029 1,404	858 2,248 1,420
DISTRICT 5 Prince George'	s 10,868	8,282	11,160	17,870	20,174
DISTRICT 6 Montgomery	8,380	5,298	6,398	11,717	14,685
DISTRICT 7 Anne Arundel	7,907	7,037	7,698	8,914	8,490
DISTRICT 8 Baltimore	11,271	12,424	11,181	14,754	15,336
DISTRICT 9 Harford	2,283	2,273	2,372	2,601	2,669
DISTRICT 10 Carroll Howard	1,167 2,234	1,061 1,909	1,033 1,925	1,530 3,238	1,419 3,095
DISTRICT 11 Frederick Washington	1,950 1,852	1,786 2,141	1,955 1,931	2,354 2,918	2,518 2,539
DISTRICT 12 Allegany Garrett	1,426 445	1,509 463	1,571 416	2,731 606	2,578 754
STATE	101,202	88,839	99,405	128,990	135,447

CIVIL CASES FILED IN THE DISTRICT COURT OF MARYLAND

JULY 1, 1981 - JUNE 30, 1982 FISCAL 1982

	AND TENANT ASES		T AND TORT ASES	OTHER		TC	TALS
Filed	Contested	Filed	Contested	Filed	Hearings Held	Filed	Contested
		3				L.	
146,014	16,034	34,578	2,883	5,329	2,338	185,921	21,255
		•	٨				
	25		72	230	123		220
			11/	100			226 439
191	57	1,309	174	414	118	1,914	349
136	26	712	25	73	19	921	70
	75		114	133	39	1,851	228
	22	819					70
100	27	923 857	4/	90 80	24	1,113 1,075	81 223
			×	1		-	
92	26	1,168	87	119	27	1.379	140
730	36	1,799	118	303	126	2,832	280
372	52	1,273	99	175	90	1,820	241
04 700	7 000	04 414	1 000	0.001	004	101 007	0.014
94,722	7,038	24,414	1,892	2,801	884	121,937	9,814
04 055	1 054	10 117		0.007			
24,855	1,054	18,11/	1,423	2,087	177	45,059	2,654
14,649	958	11,256	1,811	1,276	732	27,181	3,501
							_
55,980	2,716	17,677	2,123	2,394	1,626	76,051	6,465
	0.4-	0 007					
4,261	345	3,987	325	310	82	8,558	752
	0.5	0.000	140	220	FF	0.000	~~~
737 3,740	96 195	2,088 3,806	146 452	339 413	55 114	3,164 7,959	297 761
						•	
1,638	167	2,878	211	339	169	4.855	547
1,303	190	3,735	234	642	113	5,680	537
•	· · ·						
157	59	1,357	287	56	30	1,570	376
12	12	683	50	43	32	798	94
352,201	29,301	138,920	13,114	18,133	7,205	509,254	49,620
	<u>Filed</u> 146,014 477 83 1,382 191 136 318 54 100 138 92 730 372 94,722 24,855 14,649 55,980 4,261 737 3,740 1,638 1,303 157 72	CASES Filed Contested 146,014 16,034 4777 25 83 46 1,382 18 191 57 136 26 318 75 54 22 100 27 138 27 92 26 730 36 372 52 94,722 7,038 24,855 1,054 14,649 958 55,980 2,716 4,261 345 737 96 3,740 195 1,638 167 1,303 190 157 59 72 12	$\begin{tabular}{ c c c c c c c } \hline CASES & C. \\ \hline Filed Contested Filed \\ \hline Filed Contested Filed \\ \hline 146,014 & 16,034 & 34,578 \\ \hline 477 & 25 & 1,406 \\ \hline 83 & 46 & 569 \\ \hline 1,382 & 18 & 2,109 \\ \hline 191 & 57 & 1,309 \\ \hline 136 & 26 & 712 \\ \hline 318 & 75 & 1,400 \\ \hline 54 & 22 & 819 \\ \hline 100 & 27 & 923 \\ \hline 318 & 27 & 857 \\ \hline 92 & 26 & 1,168 \\ \hline 730 & 36 & 1,799 \\ \hline 372 & 52 & 1,273 \\ \hline 94,722 & 7,038 & 24,414 \\ \hline 24,855 & 1,054 & 18,117 \\ \hline 14,649 & 958 & 11,256 \\ \hline 55,980 & 2,716 & 17,677 \\ \hline 4,261 & 345 & 3,987 \\ \hline 737 & 96 & 2,088 \\ \hline 3,740 & 195 & 3,806 \\ \hline 1,638 & 167 & 2,878 \\ \hline 1,303 & 190 & 3,735 \\ \hline 157 & 59 & 1,357 \\ \hline 72 & 12 & 683 \\ \hline \end{tabular}$	CASESCASESFiledContestedFiledContested146,01416,03434,5782,883 477 251,40672 83 465691171,382182,109222191571,3091741362671225318751,40011454228193010027923471382785717292261,16887730361,799118372521,2739994,7227,03824,4141,89224,8551,05418,1171,42314,64995811,2561,81155,9802,71617,6772,1234,2613453,987325 737 962,0881463,7401953,8064521,6381672,8782111,3031903,735234157591,357287721268350	CASESCASESOTHEFFiledContestedFiledContestedFiled146,01416,03434,5782,8835,329 477 251,40672230 83 465691171061,382182,109222329191571,309174414136267122573318751,40011413354228193052100279234790138278571728092261,16887119730361,799118303372521,2739917594,7227,03824,4141,8922,80124,8551,05418,1171,4232,08714,64995811,2561,8111,27655,9802,71617,6772,1232,3944,2613453,987325310 737 962,0881463393,7401953,8064524131,6381672,8782113391,3031903,735234642157591,3572875672126835043	$\begin{array}{c ccccccccccccccccccccccccccccccccccc$	$\begin{array}{c c c c c c c c c c c c c c c c c c c $

District 2 Dorchester Somerset Wicomico Worcester DISTRICT 3 Caroline Cecil Kent Queen Anne's Talbot DISTRICT 4 Calvert Charles St. Mary's DISTRICT 5 Prince George's DISTRICT 6 Montgomery DISTRICT 7 Anne Arundel

DISTRICT 1 • Baltimore City

DISTRICT 2

DISTRICT 8 Baltimore

DISTRICT 9 Harford

DISTRICT 10 Carroll Howard

DISTRICT 11 Frederick Washington

DISTRICT 12 Allegany Garrett

STATE

*Juvenile causes not included.


92

TABLE DC-10

FIVE-YEAR COMPARATIVE TABLE CIVIL CASES FILED IN THE THE DISTRICT COURT

FISCAL 1978 - FISCAL 1982

1977-78	1978-79	1979-80	1980-81	1001 02
		1575-00	1900-01	1981-82
163,435	164,623	169,273	174,973	185,921
1,261 669 3,065 1,484	1,411 727 3,239 1,649	1,819 847 3,695 1,683	2,189 847 4,017 1,705	2,113 758 3,820 1,914
597 1,256 521 560 604	719 1,418 575 750 634	895 1,489 572 930 914	896 1,541 854 943 1,023	921 1,851 925 1,113 1,075
907 1,410 1,166	1,048 1,608 1,287	1,276 1,867 1,663	1,160 2,298 1,760	1,379 2,832 1,820
98,335	107,264	114,893	120,930	121,937
31,327	36,305	37,395	40,853	45,059
18,399	21,843	25,963	26,529	27,181
52,931	55,742	66,407	70,243	76,051
5,981	6,036	7,539	7,773	8,558
1,902 4,793	2,615 5,704	2,797 6,254	2,844 6,842	3,164 7,959
2,441 3,507	3,113 3,640	3,539 4,935	4,309 5,435	4,855 5,680
1,127 582	1,145 609	1,406 675	1,510 749	1,570 798
398,260	423, 704	458,726	482,223	509,254



APPENDIX

	105	SIAIE	BUAKD OF L	AW EXAMINERS		
	Charles H. Dors Baltimore City	ey, Jr Bar)	., Esquire;	; Chairman (Member of	f the	
	William H. Pric	e, II,	Esquire; T	albot County Bar		
				Montgomery County Ba	ır	
	David C. Daneke					
				ltimore City Bar		
	John F. Mudd, E			-		
				egany County Bar		
		-	•	· · · · · · · · · · · · · · · · · · ·		
Examination	Number of Candidates		Total ccessful ididates	Number of Candidates Taking First Time	Candida	nber of ites Pass
	<u>ouna rau des</u>		id i da ces	rirst i fille	<u></u> F1r9	st Time*
SUMMER 1981 (July)	741	458	(61.81%)	611	432	(70.70%)
Graduates University of Baltimore	216	115	(53.24%)	155	107	(69.03%)
Graduates University of Maryland	199	145	(72.86%)	178	138	(77.52%)
University of Maryland Graduates	199	145	(72.86%)	178	138	(77.52%)
University of Maryland	199 326	145 198	(72.86%) (60.74%)	178 278	138 187	
University of Maryland Graduates Out-of-State Law Schools						
University of Maryland Graduates Out-of-State Law Schools						(67.26%)
University of Maryland Graduates Out-of-State Law Schools WINTER 1982 (February) Graduates	326	198	(60.74%)	278	187	(67.26%)
University of Maryland Graduates Out-of-State Law Schools WINTER 1982 (February)	326	198 357	(60.74%)	278	187	(77.52%) (67.26%) (75.61%) (77.46%)
University of Maryland Graduates Out-of-State Law Schools WINTER 1982 (February) Graduates University of Baltimore Graduates	326 513	198 357	(60.74%) (69.59%)	278 287	187 217	(75.61%)
University of Maryland Graduates Out-of-State Law Schools WINTER 1982 (February) Graduates University of Baltimore	326 513	198 357	(60.74%) (69.59%)	278 287	187 217	(67.26%) (75.61%) (77.46%)
University of Maryland Graduates Out-of-State Law Schools WINTER 1982 (February) Graduates University of Baltimore Graduates University of	326 513 151	198 357 104	(60.74%) (69.59%) (68.87%)	278 287 71	187 217 55	(67.26%) (75.61%)

Preceding page blank

THE STANDING COMMITTEE ON RULES OF PRACTICE AND PROCEDURE

Hon. J. Dudley Digges, Chairman; Maryland Court of Appeals (retired) Hon. Robert M. Bell, Supreme Bench of Baltimore City Hon. J. Louis Boublitz, District Court for Washington County Lowell R. Bowen, Esq., Baltimore City Bar Professor Robert R. Bowie, Talbot County Bar Albert D. Brault, Esg., Montgomery County Bar Hon. Jerome F. Connell, State Senator, Anne Arundel County William A. Franch, Esq., Anne Arundel County Bar Judson P. Garrett, Jr., Esq., Chief Legislative Officer to the Governor John O. Herrmann, Esq., Baltimore City Bar Hon. Frederick W. Invernizzi, District Court for Baltimore City (retired) Alexander G. Jones, Esq., Somerset County Bar Dean Michael J. Kelly, University of Maryland School of Law Hon. James J. Lombardi, Prince George's County Bar Hon. John F. McAuliffe, Circuit Court for Montgomery County Paul V. Niemeyer, Esq., Baltimore City Bar George A. Nilson, Esq., Baltimore City Bar Anne C. Ogletree, Esq., Caroline County Bar Hon. Joseph E. Owens, Chairman, Judiciary Committee, House of Delegates of Maryland Hon. Kenneth C. Proctor, Circuit Court for Baltimore County (retired); Emeritus Robert J. Ryan, Esq., Baltimore County Bar Hon. A. James Smith, Clerk, Circuit Court for Wicomico County Melvin J. Sykes, Esq., Baltimore City Bar Arnold M. Weiner, Esq., Baltimore City Bar

Professor Larry S. Gibson, Reporter Julia M. Freit, Esq., Assistant Reporter

T. Hughlett Henry, E. Scott Moore, Esq. Vincent L. Gingerich A. Lee Haislip, Jr. James B. Dudley, Esc Robert J. Thieblot.

First Judicial Circuit

Lionel Bennett, Esq. Harold B. Gordy, Jr. Charles E. Hearne, J Richard M. Matthews. Vaughn E. Richardson Henry P. Walters, Es

Second Judicial Circuit

David C. Bryan, Esq. Ernest S. Cookerly, Esq. L. Clark Ewing, Esq. Edwin B. Fockler, III, Esq. Roland C. Kent, Esq. Frank C. Sherrard, Esq.

Third Judicial Circuit

Thomas G. Bodie, Esq. Louis Akers Alfred L. Brennan, Esq. Eddie C. Brown Francis N. Iglehart, Jr., Esq. Selena Gaskins J. Earle Plumhoff, Esq. Robert Plummer Richard A. Reid, Esq. Benedict A. Pokrywka Donald G. Smith, Esq. Sarah Whiting

APPELLATE JUDICIAL NOMINATING COMMISSION

James J. Cromwell, Esq., Chairman

Jr., Esq.	Dorothy Startt
•	Harry Ratrie
:h, Esq.	Gloria Cole
, Esq.	John M. Sine
q.	George W. Settle, M.D.
Esq.	Flossie M. Dedmond

TRIAL COURT JUDICIAL NOMINATING COMMISSIONS

John R. Purnell, Chairman

•	Harland Cottman
., Esq.	Calvin Dean
Jr., Esq.	Walter Jones
, Esq.	Norman Polk
n, Esq.	Herman J. Stevens
sq.	Audrey Stewart

J. Howard Anthony

Robert E. Bryson

J. Willis Wells

James O. Pippin, Jr.

Hugh M. Gordy

Grace McCool

Doris P. Scott, Esq., Chairperson

James H. Cook, Esq., Chairman

Fourth Judicial Circuit

F. Perry Smith, Jr., Chairman

Thomas N. Berry, Esq. W. Kennedy Boone, III, Esq. Irving M. Einbinder, Esq. Hugh A. McMullen, Esq. W. Dwight Stover, Esq. John H. Urner, Esq. Anne L. Gormer William L. Huff Dorothy Leuba Joseph H. McElwee David H. Miller, M.D. Lillian Tumbusch

Fifth Judicial Circuit

Lewis Straughn Nippard, Esq., Chairman

James K. Carmody, Esq. William B. Dulany, Esq. Thomas A. Garland, Esq. Martin B. Lessans, Esq. Michael E. Loney, Esq. John B. Wright, Esq. Shirley Hager Hobbs Walter E. Morgan George Pettigrew Marion Satterthwaite Ruth Uhrig Thomas Yeager

Sixth Judicial Circuit

Joseph P. Burke, Chairman

Albert D. Brault, Esq. William M. Canby, Esq. Thomas L. Craven, Esq. Herbert L. Rollins, Esq. Roger W. Titus, Esq. James T. Wharton, Esq. Diane G. Kirchenbauer Virginia Lewis, Ph.D. Miriam S. Raff Donald B. Rice Charles F. Wilding

Seventh Judicial Circuit

James C. Chapin, Esq., Chairman

Paul J. Bailey, Esq. Thomas F. Mudd, Esq. Ralph W. Powers, Jr., Esq. Richard H. Sothoron, Jr., Esq. Thomas L. Starkey, Esq. Benjamin R. Wolman, Esq. Thomas Amenta Warren E. Barley Shirley E. Colleary Annette Funn Rev. Andrew Johnson John F. Wood, Jr.

Eighth Judicial Circuit

Shale D. Stiller, Esq., Chairman

Kathleen O'Ferrall Friedman, Esq. Andrew Jay Graham, Esq. L. Paige Marvel, Esq. Theodore S. Miller, Esq. Leroy W. Preston, Esq. George L. Russell, Jr., Esq. Pearl Cole Brackett, Ph.D. John B. Ferron Antonia Keane Walter Vickers, Jr. William H. C. Wilson M. Gordon Wolman, Ph.D.

