U.S. Department of Justice National Institute of Justice

This document has been reproduced exactly as received from the person or organization originating it. Points of view or opinions stated in this document are those of the authors and do not necessarily represent the official position or policies of the National Institute of Justice.

Permission to reproduce this material has been granted by

Public Domain/NIJ
U.S. Dept. of Justice

to the National Criminal Justice Reference Service (NCJRS).

Further reproduction outside of the NCJRS system requires permission of the country owner.

THE BALTIMORE COMMUNITY POLICING EXPERIMENT: SUMMARY REPORT

by

Antony Michael Pate

and

Sampson O. Annan

Draft Report
Submitted to the
National Institute of Justice
The Honorable James K. Stewart, Director

September 29, 1989

Police Foundation Hubert Williams, President

ABSTRACT

For one year, the Baltimore Police Department implemented two community policing strategies: foot patrol and "ombudsman policing," in which a foot patrol officer asked the residents for information about the most serious problems in an area and, working with residents and others, devised methods to address those problems.

Three areas in each of two neighborhoods, one in the southeast and one in the northwest part of the city, were selected for the experiment. Within each neighborhood, the three experimental areas were randomly assigned to receive either foot patrol, ombudsman policing, or no new police programs.

The basic evaluation design was based upon the comparison of attitudinal and victimization measures collected through in-person interviews with a panel of the same individuals before and twelve months after the introduction of the experimental treatments. In addition, monthly calls for police service and recorded crime data were collected and analyzed.

The most significant result was that ombudsman policing, as practiced with full-time staffing in the southeast area of the city, produced highly significant improvements in evaluations of police effectiveness and behavior, reduced perceptions of disorder, increased feelings of safety, and reduced awareness of victimization in the area. In the northwest area, ombudsman policing, staffed only part-time, produced a significant improvement in evaluations of police effectiveness but achieved none of the other desirable effects found in the southeast. Foot patrol had no significant effect on evaluations of police, had mixed effects on perceived crime and disorder, and led to some reductions in awareness of crime.

THE PROBLEM: THE NEED TO EVALUATE COMMUNITY POLICING

In their beginnings, urban police were expected to remain close to, and draw their support from, the citizens they served. Through the years, however, frequently as a consequence of well-intentioned reforms--such as the centralization of operations, narrowing of the functions assumed by the police, and upgrading of the quality of police personnel--the distance between police and the community grew ever wider. As a result, police officers assigned to an area may have little understanding of the priorities and concerns of peoples living or working there. This lack of information could cause officers to be unaware of, and therefore unresponsive to, important neighborhood problems. In turn, this may cause citizens to feel that police neither know nor care about them. At best, such distance limits cooperation between the police and the public they are hired to served. At worst, such "stranger policing" has been accused of causing urban riots.

Increased distance between police and the public can also impair crime prevention and fear reduction strategies that depend for their success on a joint effort between those two groups. Therefore, the reduction in trust that has resulted from the distance can be expected to have contributed to an increase in both the fear and the actual incidence of crime.

"Community policing" has been widely proposed as a means of addressing this problem of distance between the police and the community. Although this general term has been used to describe everything from Neighborhood Watch to storefront police stations to increased liaison with

minority communities, the most frequently mentioned community policing strategies have been foot patrol and "ambudsman policing," assigning patrol officers to identify and address the most pressing problems in particular neighborhoods.

Although much has been written about the possible advantages of foot patrol and "ombudsman policing," few rigorous evaluations of these strategies exist. Even those studies that have been conducted have generally failed to test these approaches in a variety of different types of neighborhoods.

THE BALTIMORE COMMUNITY POLICING EXPERIMENT

Recognizing that the distance between police and the public was increasing, and that empirical research about how to narrow that distant was sparse, the Baltimore Police Department agreed to conduct an experiment to test the relative effectiveness of foot patrol and ombudsman policing in two very different types of neighborhoods. Furthermore, they agreed to allow the Police Foundation to conduct an evaluation of the effectiveness of these two types of community policing.

A multi-stage process was used to ensure that the experimental areas were both comparable to each other and representative of a broad range of socioeconomic neighborhoods. Based on a factor analysis of a number of variables, two Baltimore neighborhoods were selected for the study. One neighborhood, in the southeast part of the city, consisted largely of rowhouses inhabited by immigrants from Central Europe and Greece who had lived there

for several years and who had few children living with them. The other neighborhood, in the northwest part of the city, consisted mainly of single unit homes inhabited almost exclusively by middle class blacks, many with young children.

Within each neighborhood, three areas, matched on the basis of size, number of units, and recorded crime, were selected for involvement in the experiment. Within each neighborhood, each area, containing 500 to 600 households on approximately 16 square blocks, was randomly assigned to receive either foot patrol, ombudsman policing, or no new police programs.

After carefully enumerating all households in each area, samples of households were randomly selected in which interviews would be conducted. Within each household, individuals were randomly selected and interviewed. Approximately 150 persons were interviewed in each of the six neighborhoods at wave one during the spring of 1986. Attempts were made to reinterview the same individuals a year later, creating a panel sample of 636 persons.

OUTCOME MEASURES

Survey questionnaires were designed to collect information about the following outcome measures:

- o Recalled Program Awareness
- o Evaluation of Police Service in Area
- o Perceived Area Social Disorder Problems
- o Perceived Area Property Crime Problems
- o Perceived Likelihood of Area Crime
- o Perceived Safety of Area
- o Worry About Crime in Area
- o Crime Avoidance Behaviors in Area
- o Utilization of Crime Prevention Devices

- o Familiarity with Neighbors
- o Cohesiveness of Neighborhood
- o Satisfaction with Area
- o Victimization in Area
- o Knowledge of Victimization in Area

In addition, data concerning calls for police service and recorded crime were collected from January 1984 through June 1987.

PROGRAM IMPLEMENTATION

Implementation of the foot patrol and ombudsman policing programs began on July 13, 1986 and continued through July 18, 1987. Foot patrol officers generally worked from 9 a.am. to 4 p.m. The department, however, was unable to assign a full-time officer to walk foot patrol in either experimental area. In the Northwest District, the foot patrol area was patrolled approximately 25 hours per week; in the Southeast District, coverage ranged from 15 to 30 hours per week.

In each foot patrol area, an officer would walk through the assigned beat at his or her discretion, concentrating somewhat more heavily on the locations with business establishments and recognized trouble spots. They would occasionally stop in a shop or a residence for coffee and conversation. In the Northwest District, the foot patrol assignment was shared among several, generally young, officers, most of whom concentrated heavily on their law enforcement and order maintenance functions. They therefore spent much of their time dispersing groups of youths on street corners and reducing other signs of disorder.

With few exceptions, one officer, a veteran of 26 years on the department, was responsible for foot patrol duties in the Southeast District. Although he paid attention to disorder problems, he spent much of his time communicating with residents and merchants in his area.

Officers assigned to ombudsman policing were foot patrol officers with a mission: to determine what the major problems of their area were and, working with the people in the neighborhood and other public and private agencies, to devise methods to address those problems. In addition to walking foot patrol, ombudsman officers were expected to attend community meetings and talk to residents, merchants, and patrons in the neighborhood to acquire an understanding of the people and their concerns. Although the ombudsman officers generally worked from 9 a.m. to 5 p.m., they were allowed, with their supervisor's approval, to alter their schedule as they found it necessary.

In their discussions with citizens, ombudsman police officers used a questionnaire on which they asked what the resident thought were the two most serious problems in the area, how those problems affected them or their family, what caused those problems, and what could be done to solve the problems. The officer was then expected to provide a recommendation for each problem identified and, eventually, indicate on the questionnaire what action(s) had been taken. These questionnaires were reviewed by the officer's supervisor, who would discuss the officer's handling of the situation and add his comments on the instrument.

Implementation of ombudsman policing varied notably across the two experimental areas where it was implemented. In the Northwest District, the original officer assigned, a young female was replaced by a young male with a strong law enforcement orientation. Eager and aggressive, he preferred to patrol near the corners where he was most likely to be able to arrest drug dealers, break up groups of loiterers, and issue traffic tickets. He appeared to approach the other aspects of the job--interviewing citizens and attending community meetings--with less enthusiasm. Coverage of the post varied from 10 to 25 hours per week.

The ombudsman officer in the Southeast District, a 22 year department veteran, adopted his assigned area as if it were his own neighborhood.

Unlike the other experimental areas, he patrolled his area almost 40 hours per week throughout the year. In addition, for the first seven months of the program, he received the half-time assistance of another officer responsible for keeping records, making phone calls, and providing other support as needed.

The Southeast District ombudsman quickly knew every citizen in his assigned by his or her first name. He recorded the days of their birth on his personal computer so he could surprise they with birthday greetings. He established close personal relationships with members of special police units and other public and private agencies whose assistance he might need. He rejuvenated the local blockwatch program, had trees trimmed, had trash removed, had vacant buildings boarded up. He changed his working hours to

be able personally to confront unruly juveniles and explain the consequences of their behavior to the neighborhood. Most strikingly, after years of bureaucratic inaction, the ombudsman officer organized a successful neighborhood campaign to have a dangerously collapsing street repaired.

Citizen exposure to the two types of programs varied greatly. According to the citizen surveys, approximately one-third of the residents of the Southeast ombudsman area recalled seeing an officer on foot within the past week. Approximately 16 percent of those living in each of the foot patrol areas, but only 3 percent of those in the Northwest ombudsman area, recalled seeing an officer on foot in the last week. This low level of visibility in the latter area may have been due to the fact that the foot patrol component of that program was confined largely to trouble-prone corners in non-residential sections of the neighborhood. Almost 64 percent of the residents of the Northwest ombudsman area, and over 74 percent of those in the Southeast ombudsman area, recalled an officer coming to their door to ask about their problems.

The majority of respondents in both ombudsman areas indicated they had no serious problems. The most frequently mentioned concerns were juveniles, environmental decay, disorder, drugs, and traffic.

ANALYSIS AND RESULTS

Four types of analysis were conducted:

- 1. To provide statistical indicators of overall program effects, multivariate regression analyses were conducted to test for differential changes in outcome measures between Wave 1 and Wave 2.
- 2. To test for differences in program effects across the two experimental areas, regression analyses were conducted including district as a predictor variable.
- 3. To test for possible subgroup-specific program effects, regression analyses allowing for the testing of treatment-covariate interaction effects were conducted.
- 4. Call for service and recorded crime data were subjected to interrupted time series analyses to determine if trends or levels were affected by program implementation.

The results of each type of analysis are summarized below.

Analysis of Overall Program Effects

o Recalled Program Awareness. Significant program effects on police visibility in both the foot patrol and ombudsman program areas were found when data from all six experimental areas were combined. The same results were replicated in the three areas of the Northwest District. In the Southeast District, however, although there was a slight increase in visibility indicated in the foot patrol area and a large increase in the ombudsman policing area, neither increase was statistically significant.

Based on data from all six experimental areas, there were significant increases in perceived police presence in the ombudsman and foot patrol areas. Sizable effects were also produced in both the Northwest and the

Southeast areas, although the effect associated with foot patrol in the Northwest District was not significant at the .05 level.

Based on the analysis of data from all six areas combined, highly significant increases in the percent of residents who knew a police officer well occurred in both the ombudsman and foot patrol areas. At the district level, it is clear that the largest contribution to these effects came from the areas within the Southeast District, where dramatic, and highly significant, increases in knowledge of an officer took place in both the foot patrol and ombudsman areas. In both areas, approximately 60 percent of Wave 2 respondents said they knew an officer well enough to talk to them, about six times higher than was found at Wave 1.

In the Northwest District, on the other hand, a significant increase in knowledge of an officer occurred in the ombudsman policing area but no significant change took place in the foot patrol area. This differential effect may be due partly to the fact that foot patrol in the Southeast District was provided by the same officer throughout the year of program implementation, while in the Northwest District foot patrol was provided by a series of different individuals.

In both districts, the Introduction of ombudsman policing was associated with significant increases in the number of respondents saying that a police officer had come to their door to inquire about local problems. This increase was notable in both the Northwest and Southeast districts as well as in the combined data.

o Evaluation of Police Service in Area. Statistically significant improvements in evaluations of police effectiveness were produced in both the Northwest and Southeast ombudsman policing areas, as well as in the combined data. No such effect was associated with the introduction of foot patrol.

A highly significant ombudsman policing program effect on the evaluation of police behavior was produced in the Southeast District. No other program effects were found at the district level. Because of the highly significant effect in the Southeast ombudsman area, however, the overall ombudsman program effect also proved to be statistically significant.

- o Perceived Area Disorder Problems. There was a statistically significant reduction in perceived disorder problems in the Southeast ombudsman policing area; although the reduction in the Northwest ombudsman area was not significant, the reduction demonstrated in the combined data set did prove to be statistically significantly. There was a significant increase in perceived disorder problems in the foot patrol area in the Southeast District, a marginally significant increase associated with foot patrol in the Northwest District, and a significant increase in the combined data set.
- o <u>Perceived Area Property Crime Problems</u>. Although there were marginally significant reductions associated with ombudsman policing in the Southeast District and in the combined data set, the only effect reaching the

.05 level of statistical significance was the decrease noted in the Northwest District foot patrol area.

- o <u>Perceived Area Personal Crime Problems</u>. No program effects were found to reach the .05 level of statistical significance, although a marginally significant decrease was associated with the introduction of ombudsman policing in the analysis of the combined data set.
- o <u>Perceived Likelihood of Crime in Area</u>. No program effects were found to be statistically significant at the .05 level.
- o <u>Perceived Safety of Area</u>. The Southeast ombudsman program was associated with a statistically significant increase in perceived safety. No other tests for program effects were statistically significant.
- Worry About Crime in Area. No program effects approached the
 .05 level of significance.
- o <u>Crime Avoidance Behaviors in Area</u>. No significant program effects were observed.
- O <u>Utilization of Crime Prevention Devices</u>. Although a significant increase in the use of crime prevention devices occurred in the Northwest ombudsman policing area, neither the Southeast ombudsman program effect nor the overall program effect reached the .05 level of statistical significance. No foot patrol effect approached significance.
- o <u>Familiarity with Neighbors</u>. No significant program effects were found to be associated with either foot patrol or ombudsman policing.

- O <u>Cohesiveness of Neighborhood</u>. No significant program effects were observed.
- Satisfaction with Neighborhood. No program effects reached the
 .05 level of statistical significance.
- Victimization in Area. No program effects reached the .05 level of statistical significance.
- Awareness of Victimization in Area. Several statistically significant program effects were discovered. Among the combined data, the foot patrol program was associated with significant reductions in awareness of six types of crimes: assault, robbery, larceny from persons, larceny from automobiles, damage to automobiles, and vandalism. Within the foot patrol area in the Northwest District, significant reductions in awareness of larceny from persons, auto theft, and damage to automobiles was indicated, with the reductions in awareness of larceny from automobiles and robbery coming close to meeting the .05 criterion. The foot patrol program in the Southeast was associated with a significant reduction in awareness of vandalism and assault—but also with a significant increase in awareness of burglary.

Overall, ombudsman policing was associated with a significant reduction in the awareness of assault, an effect that was also significant within the Southeast ombudsman area. The Southeast ombudsman program was also associated with a significant reduction in the awareness of vandalism. Within the Northwest District, the ombudsman program was associated with a significant increase in awareness of crimes of any type.

Analysis of Implementation Effects

To provide a more rigorous test of the significance of the differences between program effects created in the Northwest and Southeast Districts, regression analyses were conducted in which an additional predictor variable was included to indicate in which district the respondent lived.

Only one statistically significant implementation effect was found with respect to program awareness. Specifically, the increased knowledge of a police officer associated with foot patrol was stronger in the Southeast District than in the Northwest District. Given that the levels of visibility of police on foot were similar to those two areas, it is tempting to speculate that the more sociable style of foot patrol demonstrated in the Southeast might have led to more personal contact than the more strictly law enforcement approach utilized in the Northwest.

The positive effect of ombudsman policing on citizen evaluations of police behavior in the Southeast District was significantly greater than in the Northwest District, where no notable effect was found. The fact that, as noted above, the ombudsman officer in the Southeast functioned, and was perceived, as both a foot patrol officer and an ombudsman, while the Northeast ombudsman was infrequently seen on foot, may account for some of this difference.

The decrease in perceived property crime problems associated with the introduction of foot patrol in the Northwest District was significantly greater than in the Southeast District, where no significant effect was achieved.

The increased use of crime prevention devices associated with the implementation of ombudsman policing in the Northwest District was significantly greater than in the Southeast District, where no notable program effect was found.

The decrease in auto theft related to ombudsman policing in the Southeast District was significantly greater than that found in the Northwest District ombudsman area.

The implementation of foot patrol in the Northwest District had a significantly greater effect on reducing awareness of burglary, larceny from persons, auto theft, as well as a composite measure of awareness of any crime than was produced by foot patrol in the Southeast District. On the other hand, ombudsman policing as implemented in the Southeast District was significantly more effective in producing a decrease in awareness of vandalism or in a composite measure of awareness of any crime than it was in the Northwest District.

Analysis of Differential Impacts on Subgroups

Statistical tests were conducted to determine if foot patrol and/or ombudsman policing might have had different effects on different types of people. Several such "treatment-covariate interaction effects" were found to be significant.

For example, persons living in a rowhouse in the ombudsman policing area in the Northwest District demonstrated less positive program effects on several outcome measures than did others.

Residents of the Northwest District foot patrol area with above average commitment to their neighborhood, on the other hand, indicated more positive program effects than others. Non-white residents of the two foot patrol areas were less likely than whites to come to know a police officer well but also more likely to perceive a decrease in property crime. On the other hand, non-white residents of the ombudsman policing areas were less likely than whites to improve their evaluation of police effectiveness and more likely to become aware of crime in their neighborhood. Other differential effects were also found with respect to residents of the ombudsman policing area in the Southeast District who were over 60 years old, residents of foot patrol areas who had children under 18 living with them in their homes, females living in foot patrol areas, and persons with high school educations who lived in ombudsman policing areas.

Analysis of Calls for Police Service Data

Monthly calls for police service data were subjected to interrupted time series analysis to determine if the introduction of the foot patrol and ombudsman policing programs had an effect of the volume of calls received. There were three effects associated with the introduction of foot patrol that reached the .05 level of statistical significance:

- o Calls about disorderly behavior (juvenile disturbances, curfew violations, disorderly persons, gambling, street disturbances, and intoxicated persons) increased;
- o Calls concerning alarms of any type increased; and
- o Calls about traffic problems or complaints decreased.

No significant effects were found to be associated with the introduction of ombudsman policing.

Analysis of Recorded Crime Data

Monthly data for Part 1 and Part 2 crimes were also subjected to interrupted time series analysis. There was a significant reduction in the level of Part 2 crimes recorded in the ombudsman areas; there was a similar significant reduction, however, in the control areas and a marginally significant reduction in the foot patrol areas.

DISCUSSION

After one year of Implementing foot patrol and "ombudsman policing," in two parts of Baltimore, the most significant result was that ombudsman policing, as practiced in the Southeast District, produced highly significant improvements in evaluations of police effectiveness and behavior, reduced perceptions of disorder, increased feelings of safety, and reduced awareness of victimization in the area. In the Northwest District, ombudsman policing produced a significant improvement in evaluations of police effectiveness but achieved none of the other desirable effects found in the Southeast. Foot

patrol, regardless of the district in which it was implemented, had no significant effect on evaluations of police, and had mixed effects on perceived crime and disorder; in the Northwest District, foot patrol was, however, associated with reduced levels of awareness of larceny, auto theft, and auto damage.

When data from both areas are combined, significant reductions in awareness of several crimes were found.

Any attempt to understand these results must take into account the notable differences in the way the two types of community policing were implemented in the two districts. In the Southeast District, ombudsman policing was put into effect by a full-time patrol officer backed, for most of the year, by a half-time assistant. The ombudsman in that area exerted prodigious energy and demonstrated phenomenal resourcefulness and ingenuity. The citizen surveys indicate not only that many residents recall the ombudsman coming to their door but also that many of them had seen him walking in the neighborhood. It is encouraging that several significant effects were produced by this effort. It is sobering, however, to realize the level of commitment that was necessary to produce these effects.

In the Northwest District, ombudsman policing was implemented only part-time. Furthermore, although many residents recall the officer coming to their door, few of them saw the ombudsman officer walking in the area. It is perhaps not surprising, therefore, that few significant results were achieved under those circumstances.

The fact that neither version of foot patrol produced significant improvements in evaluations of police--but did produce several decreases in awareness of victimization--is perhaps testimony to the attention paid by the foot patrol officers, out of sight of many residents, to enforcing the law and maintaining order. It is worth noting, although not easily interpreted, that calls for police service about disorderly behavior and alarms increased with the introduction of foot patrol, while calls about traffic decreased. How much more effective these officers could have been had they been assigned to work full-time is an intriguing, but unanswerable question.

In sum, an intense effort to implement "ombudsman policing" produced several significant results. A less rigorous application of this approach did not. Foot patrol, implemented on a part-time basis, also produced results except for reductions in awareness of local crime.

Community policing can work, but only if applied steadfastly and energetically.

Data Set No. JU.0305

The Baltimore Community Policing Experiment

Award No. 86-LJ-CX-0003

Original Investigators:

Antony Michael Pate Sampson O. Annan

Police Foundation 1001 22nd Street NW, Suite 200 Washington, D.C. 20037

Documentation Produced by

Ugo A. Colella James L. Peterson

Sociometrics Corporation

1st ed., 1990

Distributed by

Data Resources Program of the National Institute of Justice

Sociometrics Corporation 170 State Street, Suite 260 Los Altos, California 94022-2812 (415) 949-3282

ACKNOWLEDGMENTS

The Baltimore Community Policing Experiment has been deposited at the Data Resources Program of the National Institute of Justice for public distribution, by Antony Michael Pate and Sampson O. Annan of the Police Foundation. Funding for the study was provided by the U.S. Office of Justice Programs under Award No. 86-IJ-CX-0003. Funding for the work done by the Data Resources Program to prepare the data for public use was provided by the U.S. Office of Justice Programs under Contract No. OJP-89-C-008 to Sociometrics Corporation.

Users of the data and documentation are strongly urged to inform the Data Resources Program of any errors or discrepancies. They are further urged to bring to the attention of the Data Resources Program all problems and difficulties encountered, particularly those that prevent effective and convenient use.

All manuscripts using data made available through the Data Resources Program should acknowledge that fact as well as cite the original study. Users of these data are urged to follow some adaptation of the following statement.

The data used for this publication were made available by the Data Resources Program of the National Institute of Justice, Sociometrics Corporation, 170 State Street, Suite 260, Los Altos, California 94022. The study entitled *The Baltimore Community Policing Experiment* was conducted by Antony Michael Pate and Sampson O. Annan, Police Foundation, 1001 22nd Street NW, Suite 200, Washington, DC 20037. Data collection was funded by the National Institute of Justice (Award No. 86-IJ-CX-0003). Funding support for preparing the revised documentation for public distribution was provided by a contract (OJP-89-C-008) between the U. S. Office of Justice Programs and Sociometrics Corporation. Neither the original investigators, funding agency, nor the Data Resources Program bears any responsibility for the analyses or interpretation presented here.

In order to provide funding agencies with essential information about use of archival resources and to facilitate the exchange of information about Data Resources Program participants' research activities, each user of these resources is requested to send a copy of each completed manuscript, thesis abstract, or reprint to the Data Resources Program, Sociometrics Corporation, 170 State Street, Suite 260, Los Altos, CA 94022-2812.

TABLE OF CONTENTS

	Page
Summary	1
General Study Overview	
Study Identification	2
Keyword Descriptors	
Purpose of the Study	2 2 3 3
Methods	3
Summary of Contents	3
Geographic Coverage	4
Evaluation	4
Relationship to Other Studies in the Archive	4
File Structure	5
Reports and Publications	5
Description of Machine-Readable Files and Supplementary Documentation	
Contents of Machine-Readable Files	6
Paper Documentation	6
Ordering Information	6
Specifications for Machine-Readable Files	
Mainframe Orders	7
Microcomputer Orders	7
Data Completeness and Consistency Report	8
Appendix A: Byte Positions of Variables in	
JU03W.DAT, JU04W.DAT, and	
JU05W.DAT	15

SUMMARY

This study investigated the effects of foot patrol and ombudsman policing on perceptions of the incidence of crime and community policing practices in general. Data collected at Wave 1 measured perceptions of crime and community policing practices before the two new policing programs were introduced (N=921, 229 variables). Follow-up data (Wave 2) were collected approximately one year later (N=636, 217 variables). Data at Wave 2 were to measure the effects of the new policing practices on perceptions of the incidence of crime and community policing practices generally.

Data are contained in three separate files: Wave 1, Wave 2, and merged Waves 1 and 2 (N=636, 446 variables). Checks for out-of-range values, missing data, and internal consistency suggest that the data are relatively free from coding errors.

GENERAL STUDY OVERVIEW

Source: Pate, A. M., & Annan, S. O. (1989). The Baltimore community policing experiment: Summary report (Draft report submitted to the National Institute of Justice). Washington, DC: Police Foundation.

Study Identification

The Baltimore Community Policing Experiment

Antony Michael Pate and Sampson O. Annan

Police Foundation, Washington, DC

Award No. 86-IJ-CX-0003

Key Words

Community policing, foot patrol, ombudsman policing, police intervention program.

Purpose of the Study

The purpose of this study was to examine the effects of foot patrol and ombudsman policing on perceptions of the incidence of crime and community policing practices in general. The following research questions are addressed by the data:

- 1. What is the effect of foot patrol and ombudsman policing on perceptions of police presence and effectiveness?
- 2. What effect do foot patrol and ombudsman policing have on perceptions of disorder, property and personal crime, and the likelihood of crime in general?
- 3. To what extent do foot patrol and ombudsman policing affect feelings of safety?
- 4. What effect do foot patrol and ombudsman policing have on crime avoidance behaviors and the use of crime prevention devices?
- 5. To what extent do foot patrol and ombudsman policing contribute to familiarity with neighbors and perceptions of cohesion and satisfaction within neighborhoods?
- 6. What effect do foot patrol and ombudsman policing have on victimization and awareness of victimization?

Methods

Sources of Information

Data were collected from questionnaires administered to residents of two communities within Baltimore.

Sample

A multi-stage process was used to select neighborhoods, areas, and households for interview. First, two areas of Baltimore were selected that represented contrasting socioeconomic situations. One area was located in the southeast section of Baltimore. This section of the city comprised rowhouses and was inhabited by immigrants from Central Europe and Greece. Most residents had lived there several years, and few children were present. The second area selected was in the northwest part of the city. This section consisted of single-unit homes inhabited by middle-class African-Americans. Many young children were present. Within each area, three neighborhoods (matched on the basis of size, number of units, and recorded crime) were selected. Each neighborhood (with 500-600 households spread over 16 square blocks) was randomly assigned to receive either foot patrol, ombudsman policing, or no new police program. Both foot patrol and ombudsman policing consisted of the assignment of police officers to identify and address the most pressing problems in particular neighborhoods. The difference between the two was the method of addressing the problems of a neighborhood. Foot patrol consisted of officers patrolling neighborhoods on foot and determining the extent of criminal activity. Ombudsman policing was implemented by a police officer going door-to-door and inquiring about the extent of criminal activity.

After households in each neighborhood were enumerated, households were randomly selected for interview. Within each household, one individual aged 18 or older was randomly selected and interviewed. Wave 1 of the survey was designed to yield 200 interviews in each of the six neighborhoods (thereby creating an initial sample size of 1,200). Due to refusals and vacancies, the initial sample was actually 921. During Wave 2, one year later, attempts were made to reinterview those same individuals. The final analytical sample consisted of 636 persons who were interviewed at both waves.

Response Rates

In the first Wave, 921 of 1,200 eligible respondents were interviewed, for a response rate of 77%. For the second Wave, 636 interviews were completed out of 921 possible, a follow-up rate of 69%.

Dates of Data Collection

Data were collected in two waves. Wave 1 was conducted in the spring of 1986, prior to the introduction of foot patrol and ombudsman policing practices. Wave 2 was conducted just over one year later (July 1987) to test changes induced by the experimental police practices.

Summary of Contents

Special Characteristics of the Study

This study evaluates a police intervention program implemented in two different, yet comparable, communities. The data set contains information collected in two waves, with one year separating the two waves. The first wave is a pretest conducted prior to the introduction of the new police practices. The second wave is a posttest designed to measure change(s) induced by the experimental procedures. The data set comprises three files: Wave 1 data alone (N=921), Wave 2 data alone (N=636), and a merged file for cases with data at both waves (N=636).

Description of Variables

Data were collected from 18-page and 20-page questionnaires at Waves 1 and 2, respectively. A total of 118 questions were asked at Wave 1, 133 questions were asked at Wave 2. The following demographic data were gathered: age, employment status, marital status, number of children under 18, race, sex, education, and household income. Other data collected concern perceptions of the incidence of various crimes, perceptions of police effectiveness and presence, types of crime prevention behaviors, and victimization history.

Unique characteristics of Wave 2 questionnaire. The Wave 2 instrument repeats most of the questions from wave 1, yet it is different from that at Wave 1 in two respects. First, fifteen questions are asked regarding the foot patrol and ombudsman policing efforts. Second, questions in Wave 2 are ordered differently from those in Wave 1.

Presence of Common Scales

None.

Unit of Observation

The unit of observation is the individual.

Geographic Coverage

The southeast and northwest sections of Baltimore.

Evaluation

Data Quality

The checks for out-of-range values, missing data, and internal consistency all indicate that the data are relatively free of detectable coding errors.

Data Limitations

The low follow-up rate may introduce unknown biases in the merged data. Investigators may want to assess the effects of attrition on the distribution of variables of interest to them before proceeding to substantive analyses.

Relationship to Other Studies in the Archive

None.



Data files (3):

(1) Wave 1 data

(2) Wave 2 data

(3) Combination of Waves 1 and 2 data

Unit: Variables: The individual (1) Wave 1: 229

(2) Wave 2: 217

(3) Combination: 446

Cases:

(1) Wave 1: 921 (2) Wave 2: 636

(3) Combination: 636

Reports and Publications

Pate, A. M., & Annan, S. O. (1989). The Baltimore community policing experiment: Summary report (Draft report submitted to the National Institute of Justice). Washington, DC: Police Foundation.

DESCRIPTION OF MACHINE-READABLE FILES AND SUPPLEMENTARY DOCUMENTATION

Contents of Machine-Readable Files

Machine-readable Archive files are available in both mainframe and microcomputer formats. Unless otherwise requested, files formatted for a mainframe computer are provided on a 9-track tape at a density of 6250 bpi in EBCDIC recording mode with IBM Standard Labels. Files formatted for a microcomputer are provided on low- or high-density, 5¼" or 3½" diskettes, at the user's request. A description of the contents of each file is given below.

File 1 (Wave 1 Data): The original raw data for Wave 1.

File 2 (Wave 2 Data): The original raw data file for Wave 2.

File 3 (Combination Data): File 3 comprises all cases with data at both Waves 1 and 2, and includes all variables from each wave.

Paper Documentation

Paper versions of the original instruments for Waves 1 and 2 are included.

Ordering Information

Machine-readable files and paper documentation can be ordered from the Data Resources Program of the National Institute of Justice, Sociometrics Corporation, 170 State Street, Suite 260, Los Altos, California 94022-2812.

SPECIFICATIONS FOR MACHINE-READABLE FILES

Mainframe Orders

	Contents	LRECL	BLKSIZE	Feet of tape at 6250 bpi
File 1	Wave 1 data	250	32750	4.3
File 2	Wave 2 data	232	32712	3.1
File 3	Waves 1 & 2	25 0	32500	5.5

Microcomputer Orders

Low-Density 51/4" Diskettes

	Contents	Diskette	File Name	Bytes
File 1	Wave 1 data	1	JU03W.DAT	232,092
File 2	Wave 2 data	2	JU04W.DAT	148,824
File 3	Waves 1 & 2	3	JU05W.DAT	309,096

High-Density 51/4" Diskette; Low- or High-Density 31/2" Diskette

	Contents	Diskette	File Name	Bytes
File 1	Wave 1 data	1	JU03W.DAT	232,092
File 2	Wave 2 data	1	JU04W.DAT	148,824
File 3	Waves 1 & 2	1	JU05W.DAT	3 09,096

DATA COMPLETENESS AND CONSISTENCY REPORT

This section presents information regarding the quality of the data in this Data Set. Tables 1 through 4 indicate the extent and location of out-of-range values, and Tables 5 through 8 summarize the incidence of missing data. Tables 9 and 10 provide information regarding the consistency of the data, as reflected in adherence to the skip logic of the questionnaire. The checks in Tables 9 and 10 are meant to be illustrative, and are not necessarily exhaustive.

Wave 1:

Number of Cases: 921 Number of Variables: 229

Wave 2:

Number of Cases: 636 Number of Variables:217

Table 1. Distribution of Variables by Percentage of Out-of-Range Values: Wave 1

Percentage of Cases With Out-of-Range Values	Correspor Number of	_	Number of Variables	Percentage of Variables
0%		0	202	88.2%
> 0% to 1%	1 to	9	27	11.8%
> 1% to 3%	10 to	27	0	0.0%
> 3% to 5%	28 to	46	0	0.0%
> 5% to 10%	47 to	92	0	0.0%
> 10% to 20%	93 to	184	0	0.0%
>20% to 40%	185 to	368	0	0.0%
>40% to 100%	369 to	921	0	0.0%
Total			229	100.0%

Table 2. List of Variables With Out-of-Range Values: Wave 1

Variable N	ame and Label	Out-of-Range Values	Number of Cases
AGE1	Age, person #1 in household	13	1
NO1	Person number, person #1	2,5	2
AGE2	Age, person #2 in household	15	1
NO2	Person number, person #2	1,3,4	4
NO3	Person number, person #3	0,2,4	4
	•		(continued)



Table 2. List of Variables With Out-of-Range Values: Wave 1 (continued)

Variable Na	me and Label	Out-of-Range Values	Number of Cases
AGE4	Age, person #4 in household	1	12
NO4	Person number, person #4	0,2,3	3
NO5	Person number, person #5	0	2
NO6	Person number, person #6	0	2
NO7	Person number, person #7	0	2
NO8	Person number, person #8	0	2
MOS	Question 1	80	1
Q30	Question 30	8	5
Q76	Question 76	0	1
Q77	Question 77	0	1
Q86A	Question 86a	0	1
Q88A	Question 88a	0	6
Q90A	Question 90a	0	7
Q92A	Question 92a	0	2
Q94A	Question 94a	0	2
Q96A	Question 96a	0	4
Q98A	Question 98a	0	3
Q100A	Question 100a	0	2
Q104A	Question 104a	0	3
Q108	Question 108	2195	1
Q110	Question 110	0	1
19	Question 19	2	2

Table 3. Distribution of Variables by Percentage of Out-of-Range Values: Wave 2

Percentage of Cases With Out-of-Range Values	Correspor Number of	_	Number of Variables	Percentage of Variables
0%		0	209	96.3%
> 0% to 1%	1 to	6	5	2.3%
> 1% to 3%	7 to	19	0	0.0%
> 3% to 5%	20 to	31	2	1.0%
> 5% to 10%	32 to	63	0	0.0%
>10% to 20%	64 to	127	1	0.4%
>20% to 40%	128 to	254	0	0.0%
>40% to 100%	255 to	636	0	0.0%
Total			217	100.0%

Table 4. List of Variables With Out-of-Range Values: Wave 2

Variable Na	me and Label	Out-of-Range Values	Number of Cases
QQ30	Question 30	8	5
QQN13	Question N13	7	31
QQN14	Question N14	7	68
QQN15	Question N15	7	22
QQ82A	Question 82a	9	2
QQ 70	Question 70	3	1
QQ92A	Question 92a	0	1
QQ98A	Question 98a	0	1



Table 5. Distribution of Variables by Percentage of Missing Values: Wave 1

Percentage of Cases With Missing Values	Correspon Number of		Number of Variables	Percentage of Variables
0%		0	142	62.0%
> 0% to 1%	1 to	9	84	36.7%
> 1% to 3%	10 to	27	1	0.4%
> 3% to 5%	28 to	46	0	0.0%
> 5% to 10%	47 to	92	2	0.9%
> 10% to 20%	93 to	184	0	0.0%
>20% to 40%	185 to	368	0	0.0%
>40% to 100%	369 to	921	0	0.0%
Total			229	100.0%

Table 6. List of Variables With Over 5% Missing Values (47 Missing Values or More): Wave 1

Variable N	lame and Label	Number of Cases
Q116	Question 116	90
Q117	Question 117	47

Table 7. Distribution of Variables by Percentage of Missing Values: Wave 2

Percentage of Cases With Missing Values	Correspor Number of	_	Number of Variables	Percentage of Variables
0%		0	119	54.8%
> 0% to 1%	1 to	6	93	42.9%
> 1% to 3%	7 to	19	1	0.5%
> 3% to 5%	20 to	31	2	0.9%
> 5% to 10%	32 to	63	2	0.9%
>10% to 20%	64 to	127	0	0.0%
>20% to 40%	128 to	254	0	0.0%
>40% to 100%	255 to	636	0	0.0%
Гotal			217	100.0%

Table 8. List of Variables With Over 5% Missing Values (32 Missing Values or More): Wave 2

Variable Nar	ne and Label	Number of Cases		
QQN5X2 QQ116	Question QQN5 Question 116	36 38		



Table 9. Report on Consistency Checks: Wave 1

Comparisons Examined				Number of Cases Passing Consistency Check	Number of Cases Failing Consistency Check	Number of Cases Not Applicable
			Skip Checks			
1.	Q52	"Number of police off compared with	ïcers?"	917	4	0
	Q53	"Why an increase/decr	ease in officers?"			
stayed number	"about the rof officers of poli	s check, those who resp same" or (b) that they should have a missing vice officers.	" "don't know" whetl value for the question	her there was asking why th	an increase or do ere was an increa	ecrease in the
2.	Q54	compared with	Q55	921	0	0
3.	Q71	compared with	Q71A	921	0	
J.	~ · ·	computed with	Q / 1/2 1	241	U	0

Table 10. Report on Consistency Checks: Wave 2

2.

3.

4.

Q110

QQN1

QQN4

compared with compared with

compared with

Q111

QQN4

QQN7

Ca	omparisons	Examined	Number of Cases Passing Consistency Check	Number of Cases Failing Consistency Check	Number of Cases Not Applicable
		Skip	Checks		
1.	Q74	"How many valuables marked with name/number?" compared with	636	0	0
	Q74A	"Within the last year?"			
		check, those who responded that the			

635

636

636

1 0

0

0 **0**

APPENDIX A BYTE POSITIONS OF VARIABLES IN JU03W.DAT, JU04W.DAT, AND JU05W.DAT

BYTE POSITIONS OF VARIABLES IN THE WAVE 1 RAW DATA FILE (JU03W.DAT)

Variable	Columns	Format	Variable	Columns	Format
AREA	1-2	Numeric	Q17	64	Numeric
ID	1-5	Numeric	Q18	6 5	Numeric
WAVE	6	Numeric	Q19	66	Numeric
MONTH	7-8	Numeric	Q 20	67	Numeric
DAY	9-10	Numeric	Q21	68	Numeric
SELTAB	11	Numeric	Q22	69	Numeric
ADULTS	12	Numeric	Q23	7 0	Numeric
SEX1	13	Numeric	Q24	71	Numeric
AGE1	14-15	Numeric	Q25	72	Numeric
NO1	16	Numeric	Q 26	73	Numeric
SEX2	17	Numeric	Q 27	74	Numeric
AGE2	18-19	Numeric	Q28	75	Numeric
NO2	20	Numeric	Q29	76	Numeric
SEX3	21	Numeric	Q3 0	77	Numeric
AGE3	22-23	Numeric	Q31	78	Numeric
NO3	24	Numeric	Q32	79	Numeric
SEX4	2 5	Numeric	Q33	8 0	Numeric
AGE4	26-27	Numeric	Q34	81	Numeric
NO4	28	Numeric	Q35	8 2	Numeric
SEX5	29	Numeric	Q3 6	83	Numeric
AGE5	30-31	Numeric	Q37	84	Numeric
NO5	3 2	Numeric	Q38	85	Numeric
SEX6	33	Numeric	Q39	86	Numeric
AGE6	34-3 5	Numeric	Q4 0	87	Numeric
NO6	3 6	Numeric	Q41	88	Numeric
SEX7	37	Numeric	Q 42	89	Numeric
AGE7	38-39	Numeric	Q43	9 0	Numeric
NO7	40	Numeric	Q44	91	Numeric
SEX8	41	Numeric	Q 45	92	Numeric
AGE8	42-43	Numeric	Q46	93	Numeric
NO8	44	Numeric	Q47	94	Numeric
YRS	45-46	Numeric	Q48	9 5	Numeric
MOS	47-48	Numeric	Q49	96	Numeric
Q 2	49	Numeric	Q 50	97	Numeric
Q3	50	Numeric	Q 51	98	Numeric
Q4	51	Numeric	Q 52	99	Numeric
Q5	52	Numeric	Q 53x1	10 0	Numeric
Q 6	53	Numeric	Q53X2	101	Numeric
Q 7	54	Numeric	Q53X3	102	Numeric
Q8	5 5	Numeric	Q53X4	103	Numeric
Q 9	56	Numeric	Q53X5	104	Numeric
Q10	57	Numeric	Q 54	105	Numeric
Q11	58	Numeric	Q 55	106	Numeric
Q12	59	Numeric	Q 56	107	Numeric
Q13	60	Numeric	Q57X1	108	Numeric
Q14	61	Numeric	Q57X2	109	Numeric
Q15	62	Numeric	Q57X3	110	Numeric
Q16	63	Numeric	Q57 X4	111	Numeric
-10					

Q57X5	112	Numeric	Q88 B1	164	Numeric
Q57x6	113	Numeric	Q88B2	165	Numeric
Q57X7	114	Numeric	Q88B3	167	Numeric
Q57X8	115	Numeric	Q88C	168	Numeric
Q57X9	116	Numeric	Q89	169	Numeric
Q58	117	Numeric	Q9 0	170	Numeric
Q59	118	Numeric	Q90A	171	Numeric
Q60	119	Numeric	Q90B1	172	Numeric
Q61	120	Numeric	Q90B2	173	Numeric
Q62	121	Numeric	Q90B3	174	Numeric
Q63	122	Numeric	Q90C	175	Numeric
Q64	123	Numeric	Q91	176	Numeric
Q65	124	Numeric	Q92	177	Numeric
Q66	125	Numeric	Q92A	178	Numeric
Q67	126	Numeric	Q92B1	179	Numeric
Q68	127	Numeric	Q92 B2	180	Numeric
Q69	128	Numeric	Q92B3	181	Numeric
			Q92C	182	Numeric
Q71	130	Numeric	Q93	183	Numeric
Q71A	131	Numeric	Q94	184	Numeric
Q72	132	Numeric	Q94A	185	Numeric
Q72A	133	Numeric	Q94B1	186	Numeric
Q73	134	Numeric	Q94B2	187	Numeric
Q73A	135	Numeric	Q9 4C	188	Numeric
Q74	136	Numeric	Q9 5	189	Numeric
Q74A	137	Numeric	Q9 6	19 0	Numeric
Q75	138	Numeric	Q96A	191	Numeric
Q75A	139	Numeric	Q96B1	192	Numeric
Q76	140	Numeric	Q9 6B2	193	Numeric
Q77	141	Numeric	9 96C	194	Numeric
Q78	142	Numeric	Q9 7	1 9 5	Numeric
Q79	143	Numeric	99 8	196	Numeric
Q79A	144	Numeric	Q98A	197	Numeric
Q8 0	145	Numeric	Q98B1	198	Numeric
A080	146	Numeric	Q98B2	1 9 9	Numeric
Q81	147	Numeric	9 98C	200	Numeric
Q81A	148	Numeric	Q9 9	201	Numeric
Q82	149	Numeric	Q100	20 2	Numeric
Q82A	150	Numeric	Q100A	203	Numeric
Q83	151	Numeric	Q100B1	204	Numeric
Q83A	152	Numeric	Q100B2	205	Numeric
Q8 4	153	Numeric	Q100C	206	Numeric
Q85	154	Numeric	Q101	207	Numeric
Q86	155	Numeric	Q102	208	Numeric
Q86A	156	Numeric	Q102A	209	Numeric
Q86B1	157	Numeric	Q102B1	210	Numeric
Q86B2	158	Numeric	Q102B2	211	Numeric
Q86B3	159	Numeric	Q102C	212	Numeric
Q86C	160	Numeric	Q103	213	Numeric
Q87	161	Numeric	Q104	214	Numeric
Q88	162	Numeric	Q104A	215	Numeric
Q88A	163	Numeric			
200A	,				

Q104B1	216	Numeric
Q104B2	217	Numeric
Q104C	218	Numeric
Q105	219	Numeric
Q10 6	220	Numeric
Q106A	221	Numeric
Q106B1	222	Numeric
Q106B2	223	Numeric
Q106B3	224	Numeric
Q106C	225	Numeric
Q107	226	Numeric
Q108	227-230	Numeric
Q109	231	Numeric
Q110	232	Numeric
Q111	233	Numeric
Q112	234	Numeric
Q113	235	Numeric
Q114	236	Numeric
Q115	237	Numeric
Q116	238	Numeric
Q117	239	Numeric
INT#	240-241	Numeric
11	242	Numeric
12	243	Numeric
13	244	Numeric
14	245	Numeric
15	246	Numeric
16	247	Numeric
17	248	Numeric
18	249	Numeric
19	2 50	Numeric



Varia ble	Columns	Format	Variable	Columns	Format
AREA2	1-2	Numeric	QQ47	55	Numeric
102	1-5	Numeric	Q Q48	56	Numeric
WAVE2	6	Numeric	Q Q49	57	Numeric
MONTH2	7-8	Numeric	QQ 50	58	Numeric
DAY2	9-10	Numeric	Q Q51	59	Numeric
QQ3	11	Numeric	QQ 52	60	Numeric
QQ4	12	Numeric	QQ53X1	61	Numeric
QQ5	13	Numeric	QQ53 X2	62	Numeric
Q Q6	14	Numeric	QQ53X3	63	Numeric
QQ7	15	Numeric	QQ 53X4	64	Numeric
998	16	Numeric	QQ53X5	65	Numeric
999	17	Numeric	QQ53X6	66	Numeric
QQ10	18	Numeric	QQ 54	67	Numeric
Q Q11	19	Numeric	QQ5 5	68	Numeric
QQ12	20	Numeric	QQ 56	69	Numeric
QQ13	21	Numeric	QQ57X1	70	Numeric
QQ14	2 2	Numeric	QQ57 X2	71	Numeric
QQ1 5	23	Numeric	QQ57x3	72	Numeric
QQ16	24	Numeric	QQ57 X4	73	Numeric
QQ17	25	Numeric	QQ57X5	74	Numeric
QQ18	26	Numeric	QQ57X6	7 5	Numeric
QQ19	27	Numeric	QQ57X7	76	Numeric
QQ2 0	28	Numeric	QQ57x8	77	Numeric
QQ21	29	Numeric	QQN1	78	Numeric
QQ22	30	Numeric	QQN2	79	Numeric
QQ23	31	Numeric	QQN3	80	Numeric
QQ24	32	Numeric	QQN4	81	Numeric
Q Q25	3 3	Numeric	QQN5X1	82-85	Numeric
QQ26	34	Numeric	QQN5X2	86-89	Numeric
QQ27	3 5	Numeric	QQN6	90	Numeric
Q Q28	3 6	Numeric	QQN7	91	Numeric
QQ 29	37	Numeric	QQN8	92	Numeric
QQ3 0	38	Numeric	QQN9	93	Numeric
Q Q31	3 9	Numeric	QQN10	94	Numeric
Q Q32	40	Numeric	QQN11	95	Numeric
QQ33	41	Numeric	QQN12	96	Numeric
QQ34	42	Numeric	QQN13	97	Numeric
QQ35	43	Numeric	QQN14	98	Numeric
Q Q36	44	Numeric	QQN15	99	Numeric
QQ37	45	Numeric	9979	100	Numeric
QQ38	46	Numeric	QQ79A	101	Numeric
QQ39	47	Numeric	QQ8 0	102	Numeric
QQ 40	48	Numeric	QQ8 0A	103	Numeric
QQ41	49	Numeric	9981	104	Numeric
Q Q42	50	Numeric	QQ81A	105	Numeric
QQ43	51	Numeric	QQ82	106	Numeric
QQ44	52	Numeric	QQ82A	107	Numeric
QQ 45	53	Numeric	QQ83	108	Numeric
QQ46	54	Numeric	QQ83A	109	
47.T		Hamol 10	AAON	107	Numeric

QQ 58	110	Numeric	Q Q92B2	162	Numeric
QQ 59	111	Numeric	QQ92B3	163	Numeric
QQ 60	112	Numeric	QQ92 C	164	Numeric
Q Q61	113	Numeric	QQ93	165	Numeric
QQ 62	114	Numeric	Q Q94	166	Numeric
Q Q63	115	Numeric	QQ94A	167	Numeric
QQ 64	116	Numeric	QQ94B1	168	Numeric
Q Q65	117	Numeric	QQ94B2	169	Numeric
Q Q66	118	Numeric	QQ94 C	170	Numeric
QQ67	119	Numeric	QQ95	171	Numeric
QQ68	120	Numeric	QQ96	172	Numeric
QQ 69	121	Numeric	QQ96A	173	Numeric
Q Q70	122	Numeric	QQ96B1	174	Numeric
Q Q71	123	Numeric	QQ96B2	175	Numeric
QQ71A	124	Numeric	QQ 96C	176	Numeric
QQ7 2	125	Numeric	QQ97	177	Numeric
QQ72A	126	Numeric	QQ98	178	Numeric
QQ73	127	Numeric	QQ98A	179	Numeric
Q Q73A	128	Numeric	QQ98B1	180	Numeric
QQ74	129	Numeric	QQ98 B2	181	Numeric
QQ74A	130	Numeric	QQ98 C	182	Numeric
QQ7 5	131	Numeric	QQ99	183	Numeric
QQ75A	132	Numeric	QQ10 0	184	Numeric
Q Q76	133	Numeric	QQ100A	185	Numeric
QQ77	134	Numeric	QQ100B1	186	Numeric
Q Q78	135	Numeric	QQ100B2	187	Numeric
QQ84	136	Numeric	QQ100C	188	Numeric
QQ85	137	Numeric	QQ101	189	Numeric
QQ86	138	Numeric	QQ102	19 0	Numeric
QQ86A	139	Numeric	QQ102A	191	Numeric
QQ86B1	140	Numeric	QQ102B1	19 2	Numeric
Q Q86B2	141	Numeric	QQ102B2	193	Numeric
QQ86B3	142	Numeric	QQ102C	194	Numeric
QQ86C	143	Numeric	QQ103	195	Numeric
QQ87	144	Numeric	QQ10 4	196	Numeric
QQ88	145	Numeric	QQ104A	197	Numeric
QQ88A	146	Numeric	QQ104B1	198	Numeric
QQ88B1	147	Numeric	QQ104B2	199	Numeric
QQ88 B2	148	Numeric	QQ104C	200	Numeric
QQ88B3	149	Numeric	Q Q105	201	Numeric
QQ88C	150	Numeric	QQ106	202	Numeric
QQ89	151	Numeric	QQ106A	203	Numeric
QQ 90	152	Numeric	QQ106B1	204	Numeric
QQ90A	153	Numeric	QQ106B2	205	Numeric
QQ90B1	154	Numeric	QQ106B3	206	Numeric
QQ90B2	155	Numeric	QQ106 C	207	Numeric
QQ90B3	156	Numeric	QQ107	208	Numeric
QQ90C	157	Numeric	QQ108	209-212	Numeric
QQ91	158	Numeric	QQ109	213	Numeric
QQ92	159	Numeric	QQ11 0	214	Numeric
QQ92A	160	Numeric	QQ111	215	Numeric
QQ92B1	161	Numeric	QQ112	216	Numeric
•					

Numeric	217	QQ113
Numeric	218	QQ114
Numeric	219	QQ115
Numeric	220	QQ116
Numeric	221	QQ117
Numeric	222-223	INT#2
Numeric	224	111
Numeric	225	112
Numeric	226	113
Numeric	227	114
Numeric	228	115
Numeric	229	116
Numeric	230	117
Numeric	231	118
Numeric	232	119

BYTE POSITIONS OF VARIABLES IN THE COMBINATION RAW DATA FILE (JU05W.DAT)

Variable	Columns RECORD 1	Format	Variable	Columns	Format
AREA	1-2	Numeric	Q17	64	Numeric
ID	1-5	Numeric	Q18	65	Numeric
WAVE	6	Numeric	Q19	66	Numeric
MONTH	7-8	Numeric	Q20	67	Numeric
DAY	9-10	Numeric	Q21	68	Numeric
SELTAB	11	Numeric	Q22	6 9	Numeric
ADULTS	12	Numeric	Q23	7 0	Numeric
SEX1	13	Numeric	Q 24	71	Numeric
AGE1	14-15	Numeric	Q25	72	Numeric
NO1	16	Numeric	Q2 6	73	Numeric
SEX2	17	Numeric	Q27	74	Numeric
AGE2	18-19	Numeric	Q 28	75	Numeric
NO2	20	Numeric	Q 29	76	Numeric
SEX3	21	Numeric	Q30	77	Numeric
AGE3	22-23	Numeric	Q31	78	Numeric
NO3	24	Numeric	Q 32	7 9	Numeric
SEX4	2 5	Numeric	Q33	8 0	Numeric
AGE4	26-27	Numeric	Q3 4	81	Numeric
NO4	28	Numeric	Q3 5	82	Numeric
SEX5	29	Numeric	Q3 6	83	Numeric
AGE5	30-31	Numeric	Q37	84	Numeric
NO5	32	Numeric	Q38	85	Numeric
SEX6	33	Numeric	Q3 9	8 6	Numeric
AGE6	34-35	Numeric	· Q 40	87	Numeric
N06	3 6	Numeric	Q41	88	Numeric
SEX7	37	Numeric	Q42	89	Numeric
AGE7	38-39	Numeric	Q43	9 0	Numeric
NO7	40	Numeric	Q44	91	Numeric
SEX8	41	Numeric	Q45	92	Numeric
AGE8	42-43	Numeric	Q46	93	Numeric
NO8	44	Numeric	Q47	94	Numeric
YRS	45-46	Numeric	Q48	95	Numeric
MOS	47-48	Numeric	Q 49	96	Numeric
Q2	49	Numeric	Q 50	9 7	Numeric
Q3	50	Numeric	Q51	98	Numeric
Q4	51	Numeric	Q52	99	Numeric
Q5	52	Numeric	Q53X1	100	Numeric
Q6 _	53	Numeric	Q53X2	101	Numeric
Q7 -	54	Numeric	Q53X3	102	Numeric
Q8 -	55	Numeric	Q53 X4	103	Numeric
Q9	56	Numeric	Q53 X5	104	Numeric
Q10	57	Numeric	Q54	105	Numeric
Q11	58	Numeric	Q55	106	Numeric
Q12	59	Numeric	Q56	107	Numeric
Q13	60	Numeric	Q57 X1	108	Numeric
Q14	61	Numeric	Q57X2	109	Numeric
Q15	62	Numeric	Q57X3	110	Numeric
Q16	63	Numeric	Q 57x4	111	Numeric

	/					
	Q57X5	112	Numeric	Q88 B1	164	Numeric
	Q57X6	113	Numeric	Q88B2	165	Numeric
	Q57X7	114	Numeric	Q88B3	167	Numeric
	957 X8	115	Numeric	988 C	168	Numeric
	Q57X9	116	Numeric	Q 89	169	Numeric
	Q58	117	Numeric	Q 90	170	Numeric
	Q59	118	Numeric	Q90A	171	Numeric
	Q6 0	119	Numeric	Q90B1	172	Numeric
	Q61	120	Numeric	Q 90B2	173	Numeric
	Q62	121	Numeric	Q90B3	174	Numeric
	Q63	122	Numeric	9 90C	175	Numeric
	Q64	123	Numeric	Q91	176	Numeric
	Q65	124	Numeric	992	177	Numeric
	Q 66	125	Numeric	Q92A	178	Numeric
	Q67	126	Numeric	Q92B1	179	Numeric
	Q68	127	Numeric	Q92B2	180	Numeric
	Q69	128	Numeric	Q92B3	181	Numeric
				9 920	182	Numeric
	Q71	130	Numeric	Q93	183	Numeric
	Q71A	131	Numeric	Q9 4	184	Numeric
	Q72	132	Numeric	Q94A	185	Numeric
	Q72A	133	Numeric	Q94B1	186	Numeric
	Q73	134	Numeric	Q94B2	187	Numeric
	Q73A	135	Numeric	Q9 4C	188	Numeric
	Q74	136	Numeric	Q95	189	Numeric
	Q74A	137	Numeric	Q 96	190	Numeric
	Q75	138	Numeric	Q96A	191	Numeric
	Q75A	139	Numeric	Q9 6B1	192	Numeric
	Q76	140	Numeric	Q96B2	193	Numeric
	Q77	141	Numeric	Q9 6C	194	Numeric
	Q78	142	Numeric	Q9 7	195	Numeric
	Q79	143	Numeric	9 98	196	Numeric
	Q79A	144	Numeric	Q98A	197	Numeric
	Q80	145	Numeric	Q98B1	198	Numeric
	Q80A	146	Numeric	Q98B2	199	Numeric
	Q81	147	Numeric	998 C	200	Numeric
	Q81A	148	Numeric	999	201	Numeric
	Q 82	149	Numeric	Q100	202	Numeric
	Q82A	150	Numeric	Q100A	203	Numeric
	Q83	151	Numeric	Q100B1	204	Numeric
	Q83A	152	Numeric	Q100B2	205	Numeric
	Q84	153	Numeric	Q100C	206	Numeric
	Q85	154	Numeric	Q101	207	Numeric
	98 6	155	Numeric	Q102	208	Numeric
	Q86A	156	Numeric	Q102A	209	Numeric
	Q86B1	157	Numeric	Q102B1	210	Numeric
	Q86B2	158	Numeric	Q102B2	211	
	Q86B3	159	Numeric	Q10262	212	Numeric
No.	986 C	160	Numeric	Q103	213	Numeric
1	Q87	161	Numeric	Q104		Numeric
1	Q88	162	Numeric		214	Numeric
	Q88A	163	Numeric	Q104A	215	Numeric
	WOOA	103	NUMBER TO			

Q104B1	216	Numeric	QQ2 0	28	Numeric
Q104B2	217	Numeric	QQ21	29	Numeric
Q104C	218	Numeric	9922	30	Numeric
Q105	219	Numeric	QQ23	31	Numeric
Q106	220	Numeric	9924	3 2	Numeric
Q106A	221				
Q106B1	222	Numeric	Q Q25	33	Numeric
Q106B2		Numeric	QQ26	34	Numeric
Q106B3	223	Numeric	QQ27	3 5	Numeric
	224	Numeric	QQ28	3 6	Numeric
Q106C	225	Numeric	QQ29	37	Numeric
Q107	226	Numeric	QQ30	38	Numeric
Q108	227 -230	Numeric	QQ31	39	Numeric
Q109	231	Numeric	QQ32	40	Numeric
Q110	232	Numeric	QQ33	41	Numeric
Q111	233	Numeric	QQ3 4	42	Numeric
Q112	234	Numeric	QQ3 5	43	Numeric
Q113	235	Numeric	QQ3 6	44	Numeric
Q114	236	Numeric	QQ37	45	Numeric
Q115	237	Numeric	QQ38	46	Numeric
Q116	238	Numeric	QQ39	47	Numeric
Q117	239	Numeric	QQ 40	48	Numeric
INT#	240-241	Numeric	QQ41	49	Numeric
I 1	242	Numeric	QQ42	50	Numeric
12	243	Numeric	QQ43	51	Numeric
13	244	Numeric	QQ44	52	Numeric
14	245	Numeric	QQ 45	53	Numeric
15	246	Numeric	QQ 46	54	Numeric
16	247	Numeric	QQ47	55	Numeric
17	248	Numeric	QQ48	56	Numeric
18	249	Numeric	QQ 49	57	Numeric
19	250	Numeric	QQ 50	58	Numeric
	RECORD 2				
ID2	1-5	Numeric	QQ51	59	Numeric
WAVE2	6	Numeric	QQ52	60	Numeric
MONTH2	7-8	Numeric	QQ53X1	61	Numeric
DAY2	9-10	Numeric	QQ53X2	62	Numeric
QQ 3	11	Numeric	QQ53X3	63	Numeric
QQ4	12	Numeric	QQ53X4	64	Numeric
QQ5	13	Numeric	QQ53X5	65	
Q Q6	14				Numeric
		Numeric	QQ53X6	66	Numeric
QQ7	15	Numeric	QQ54	67	Numeric
QQ8	16	Numeric	QQ55	68	Numeric
QQ9	17	Numeric	QQ 56	69	Numeric
QQ10	18	Numeric	QQ57X1	70	Numeric
QQ11	19	Numeric	QQ57 X2	71	Numeric
QQ12	20	Numeric	QQ57X3	72	Numeric
QQ13	21	Numeric	QQ 57X4	73	Numeric
QQ14	22	Numeric	QQ 57X5	74	Numeric
Q Q15	23	Numeric	QQ 57X6	7 5	Numeric
QQ16	24	Numeric	QQ57X7	76	Numeric
Q Q17	25	Numeric	Q Q57X8	7 7	Numeric
QQ18	26	Numeric	QQN1	78	Numeric
QQ1 9	27	Numeric	QQN2	79	Numeric

and an area of the second							
la l		QQN3	80	Numeric	9986	138	Numeric
		QQN4	81	Numeric	QQ86A	139	Numeric
		QQN5X1	82-85	Numeric	QQ86 B1	140	Numeric
		QQN5X2	86-89	Numeric	QQ8 6B2	141	Numeric
		QQN6	90	Numeric	QQ86B3	142	Numeric
(QQN7	91	Numeric	998 60	143	Numeric
		QQN8	92	Numeric	99 87	144	Numeric
E.J		QQN9	93	Numeric	9988	145	Numeric
BB(**)		QQN10	94	Numeric	A88A	146	Numeric
		QQN11	95	Numeric	QQ88B1	147	Numeric
		QQN12	96	Numeric	QQ88 B2	148	Numeric
		QQN13	97	Numeric	QQ88B3	149	Numeric
27		QQN14	98	Numeric	988 C	150	Numeric
		QQN15	99	Numeric	QQ89	151	Numeric
acc		QQ79	100	Numeric	QQ9 0	152	Numeric
		QQ79A	101	Numeric	QQ90A	153	Numeric
		QQ80	102	Numeric	QQ 90B1	154	Numeric
		QQ80A	103	Numeric	QQ90B2	155	Numeric
		QQ81	104	Numeric	QQ 90B3	156	Numeric
		QQ81A	105	Numeric	QQ 90C	157	Numeric
		QQ82	106	Numeric	Q Q91	158	Numeric
		QQ82A	107	Numeric	QQ92	159	Numeric
2		QQ83	108	Numeric	Q Q92A	160	Numeric
		QQ83A	109	Numeric	Q Q92B1	161	Numeric
di		QQ58	110	Numeric	QQ92B2	162	Numeric
*19Eq		QQ59	111	Numeric	QQ92B3	163	Numeric
	The state of the s	Q Q60	112	Numeric	QQ9 2C	164	Numeric
a)		QQ61	113	Numeric	QQ93	165	Numeric
		QQ62	114	Numeric	Q Q94	166	Numeric
		QQ63	115	Numeric	QQ94A	167	Numeric
		QQ64	116	Numeric	Q Q94B1	168	Numeric
		QQ65	117	Numeric	QQ94B2	169	Numeric
		9966	118	Numeric	QQ 94C	170	Numeric
		QQ67	119	Numeric	QQ 95	171	Numeric
a)		QQ68	120	Numeric	QQ 96	172	Numeric
To.		QQ69	121	Numeric	QQ 96A	173	Numeric
		QQ70	122	Numeric	QQ 96B1	174	Numeric
		QQ71	123	Numeric	QQ 96B2	1 7 5	Numeric
		QQ71A QQ72	124	Numeric	Q Q96C	176	Numeric
			125	Numeric	QQ9 7	177	Numeric
		QQ72A	126	Numeric	998	178	Numeric
V		QQ73	127	Numeric	Q Q98A	179	Numeric
9		QQ73A	128	Numeric	Q Q98B1	18 0	Numeric
		QQ74	129	Numeric	QQ98 B2	181	Numeric
3		QQ74A	130	Numeric	99 80	182	Numeric
		QQ75	131	Numeric	999	183	Numeric
		QQ75A	132	Numeric	Q Q100	184	Numeric
J		QQ76	133	Numeric	Q Q100A	18 5	Numeric
		QQ77	134	Numeric	Q Q100B1	18 6	Numeric
		QQ78	1 3 5	Numeric 	QQ100B2	187	Numeric
	ACCUPATION OF THE PROPERTY OF	QQ84	136	Numeric	QQ 100C	1 8 8	Numeric
		QQ8 5	137	Numeric	QQ101	189	Numeric

Q Q102	190	Numeric
QQ102A	191	Numeric
QQ102B1	192	Numeric
QQ102B2	193	Numeric
Q Q1020	194	Numeric
Q Q103	195	Numeric
Q Q104	196	Numeric
QQ104A	197	Numeric
QQ104B1	198	Numeric
QQ104B2	199	Numeric
Q Q104C	200	Numeric
QQ105	201	Numeric
QQ106	202	Numeric
QQ106A	203	Numeric
QQ106B1	204	Numeric
QQ106B2	205	Numeric
QQ106B3	206	Numeric
QQ106C	207	Numeric
Q Q107	208	Numeric
QQ108	209-212	Numeric
QQ109	213	Numeric
QQ110	214	Numeric
QQ111	215	Numeric
QQ112	216	Numeric
QQ113	217	Numeric
Q Q114	218	Numeric
QQ115	219	Numeric
QQ116	220	Numeric
QQ117	221	Numeric
INT#2	222-223	Numeric
111	224	Numeric
112	225	Numeric
113	226	Numeric
114	227	Numeric
115	228	Numeric
116	229	Numeric
117	230	Numeric
118	231	Numeric
119	23 2	Numeric



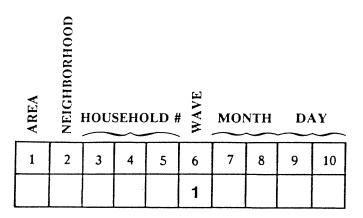
THE BALTIMORE COMMUNITY POLICING EXPERIMENT

Antony M. Pate Sampson O. Annan

Original Instrument

April 1990

ADDRESS LABEL



BALTIMORE POLICE EFFECTIVENESS PROJECT CITIZENS' ATTITUDE SURVEY WAVE 1 VERSION

RESPONDENT SE	ELECTION TABLES	
A—1	D—5	(11)
B—2	E6	
B—3	E-7	
C-4	F—8	

RESPONDENT SELECTION TABLES

			
SELECTIO	N TABLE A	SELECTIO	ON TABLE B1
If the number of eligible persons is	Interview the person you assigned the number:	If the number of eligible persons is	Interview the person you assigned the number:
1	1	1 .	1
2	1	2	1
3	1	3	1
4	1	4	1
5	1	5	2
6 or more	1	6 or more	2
SELECTIO	N TABLE B ₂	SELECTIO	N TABLE C
If the number of eligible persons is	Interview the person you assigned the number:	If the number of eligible persons is	Interview the person you assigned the number:
1	1	1	1
2	1	2	1
3	1	3	2
4	2	4	2
5	2	5	3
6 or more	2	6 or more	3
SELECTION	N TABLE D	SELECTIO	N TABLE E ₁
If the number of eligible persons is	Interview the person you assigned the number:	If the number of eligible persons is	Interview the person you assigned the number:
1	1	1	1
2	2	2	2
3	2	3	3
4	3	. 4	3
5	4	5	3
6 or more	4	6 or more	5
SELECTION	-	SELECTION	N TABLE F
If the number of eligible persons is	Interview the person you assigned the number:	If the number of eligible persons is	Interview the person you assigned the number:
1	1	1	1
2	2	2	2
3	3	3	3
4	4	4	4
5	5	5	5
6 or more	5	6 or more	6





Hello, my name is ______ and I work for a national research company in Washington, D.C., [SHOW I.D. CARD].

We recently mailed a letter from the Mayor to this household about a survey we are doing to find out about the problems people might be having in this area and what they think can be done to improve the quality of life around here. The information you give us will help develop programs to address these problems. Everything you tell us will be kept strictly confidential and it will be used only to prepare a report in which no one's answers will ever be identified. Your participation is voluntary but your cooperation will be very helpful.

To be sure that we have a good idea of the opinions of everyone in this area, I have been given a very strict method of selecting the person I talk with in any household. First, how many people 18 years or older live in this household?

OF ADULTS 18 YEARS OR OLDER

(12)

Okay, starting with the oldest male, please tell me the first name and age of all the males who are 18 years or older. [NOW LIST ALL MALES] Then, please do the same for females, starting with the oldest one.

[LIST THE FIRST NAME, SEX AND AGE OF ALL PERSONS 18 YEARS OLD AND OLDER WHO LIVE IN THIS HOUSEHOLD IN THE TABLE BELOW. ASSIGN THE NUMBER "1" TO THE OLDEST MALE, "2" TO THE SECOND OLDEST MALE, ETC. THEN ASSIGN CONTINUOUS NUMBERS TO THE MALES. LOOK AT THE SELECTION TABLE TO FIND OUT WHO IS TO BE INTERVIEWED.]

LINE #	NAMES OF PERSONS 19 YEARS OR OLDER	SEX AGE	ASSIGNED NUMBER	CHECK RESPONDENT	
1		the state of the s			(13) (14-15) (16)
2					(17)(18-19)(20)
3					(21) (22-23) (24)
4					(25) (26-27) (28)
5		-	***	****	(29) (30-31) (32)
6		difficient de la company de la	*		(33) (34–35) (36)
7		•			(37) (38–39) (40)
8					(41) (42-43) (44)

Okay, according to my instructions, I am supposed to talk with [IF OTHER THAN THE CONTACT PERSON, ASK:] Is he/she here now?[READ R NAME]

[IF SELECTED RESPONDENT IS OTHER THAN THE FIRST PERSON CONTACTED, MAKE ARRANGEMENTS TO INTERVIEW THE PERSON SELECTED.]



	TIME INTERVIEW BEGAN	A.M.
Q1.	First, I have a few questions about this part of Baltimore. How long have you lat this address?	P.M. ived
	YEARS MONTHS (45-46)	(47–48)
Q2.	Before you moved here, did you live somewhere else in this area. [SHOW MAP], somewhere else in the city of Baltimore, somewhere outside of the city of Baltimore of you always lived here?	ne- or have
	SOMEWHERE IN THIS AREA	(49)
Q3.	Do you own or rent your home?	
	OWN (INCLUDES STILL PAYING)	(50)
Q4.	In general, in the past year, would you say this area has become a better place t live, gotten worse, or stayed about the same?	0
	BETTER	(51)
Q5.	All things considered, what do you think this area will be like a year from now? it be a better place to live, have gotten worse, or stayed about the same?	Will
	BETTER	(52)
Q6.	Some people feel the area they live in is a real home to them, a place where they roots. Other people think of their area as just a place to live. Which comes cl to how you feel about this area? Is it a	have osest
	real home, or	(53)
Q7.	In some areas people do things together and help each other. In other areas peop mostly go their own way. In general, what kind of area would you say this is, is mostly one where people help each other, or one where people go their own way?	ie it
	HELP EACH OTHER	(54)
08.	On the whole, how do you feel about this area as a place to live? Are you	
	very satisfied,	(55)

Q 9.	How easy it	is it to tell a stranger on your block from someone who lives here? Is	
		very difficult, 5 somewhat difficult, 4 somewhat easy, or 2 very easy? 1 DON'T KNOW 8 REFUSED 9	(56)
Q10.	How many say	people on your block do you know well enough to ask a favor of? Would you	
		almost all of them,	(57)

Now, I am going to read a list of things that may be happening in this area. After I read each one, please tell me whether <u>you</u> think it is a big problem, some problem, or no problem here in this area.

### BIG PROBLEM PROBLEM NO PROBLEM NOW	in this	area		•	•		
sidewalks in this area?							
that is a big problem, some problem, or no problem in this area?] Ol2. Police not making enough contact with residents?	A1.		3	2	1	8	(58)
residents?		that is a big problem, some problem,					
corners or in streets?	Q12.		3	2	1	8	(59)
Q15. People saying insulting things or bothering people as they walk down the street?	Q13.	Groups of people hanging around on corners or in streets?	. 3	2	1	8	(60)
Q15. People saying insulting things or bothering people as they walk down the street?	Q14.	Beggars or panhandlers?	3	2	1	8	(61)
buildings in this area?	Q15.	bothering people as they walk down	3	2	1	8	(62)
in school when they should be?	Q16.	Abandoned houses or other empty buildings in this area?	3	2	1	8	(63)
on corners or in streets?	Q17.		3	2	1	8	(64)
by strangers?		People drinking in public places like on corners or in streets?	3	2	1	8	(65)
	•	People being attacked or beaten up by strangers?	3	2	1	8	(66)
		People being robbed or having their money, purses or wallets taken?	3	2	1	8	(67)

Please tell me if the following statements about you and people in this area are mostly true or mostly false.

,			MOSTLY TRUE	MOSTLY FALSE		REFUSED
Q21.	If I were sick, I could count on my neighbors to shop for me at the supermarket, go to the drug store, etc		1	2	8	9 (68)
	[PROMPT AS NECESSARY: Would you say that is mostly true or mostly false?]					
Q22.	When I'm away from home, I can count on some of my neighbors to keep their eyes open for possible trouble		1	2	8	9 (69)
Q23.	If I had to borrow about \$25 for an emergency, I could turn to one of my neighbors		1	2	8	g (70)
Q24.	In many cases, calling the police to report something I saw happen in this area is not worth the hassle of getting involved		1	2	8	g (71)
	The people in this area work together to solve problems		1	2	8	9 (72)
Q26.	There is very little my neighbors and I can do to change things		1	2	8	g (73)
Q27.	If people take some basic precautions they can reduce their chances of becoming a crime victim		1	2	8	g (74)
Q28.	Do any of your immediate relatives live i	n ti	his area	[SHOW M	AP IF NECES	SARY]?
	YES			2		(75)
029.	Do any of your good friends live in this	area	э?			
	YES			2		(76)
Q30.	How much crime is there in this area. Wo none?	uld	you say	a lot,	some, only	a little or
	A LOT			1 2 3 4		(77)



Q31.	In the past year has the amount of crime in this area increased, decreased, or stayed about the same?	d
	INCREASED	(78)
Q32.	How safe do you feel walking alone in this area [SHOW MAP] at night? Do you feel	
	very safe,	(79)
Q33.	How about during the day? How safe do you feel when you are walking alone in this area during the day? Do you feel	
	very safe,somewhat safe,somewhat unsafe, orvery unsafe?DON'T GO OUT BY MYSELFDON'T KNOW	(80)
∠.s4.	In this area, how likely is it that someone will harm you in the coming year? Is it	
	very likely,4somewhat likely,3somewhat unlikely, or2very unlikely?1DON'T KNOW8	(81)
Q35.	If you were outside in this area after dark, how likely is it that someone would try to rob or steal something from you? Is it	
	very likely,	(82)
Q.36.	How likely is it that a car parked on the street in this area at night would be broke into? Is it	ın
	very likely,4somewhat likely,3somewhat unlikely, or2very unlikely?1DON'T KNOW8	(83)
Q37.	Is there any place in this area where you would be afraid to go alone either during the day or after dark?	
	YES	(84)

I'd like to ask you a few questions about things that might worry you in this area [SHOW MAP IF NECESSARY].

	How	worrie	d are	you	that:
--	-----	--------	-------	-----	-------

How w	orried are you that:						
		VERY WORRIED	SOMEWHAT WORRIED	NOT WORRIED AT ALL	N/A	DON'T KNOW	
Q38.	Someone will try to rob you or steal something from you while you are outside in this area?		2	1	7	8	(85)
	<pre>[PROMPT AS NECESSARY: Are you very worried, somewhat worried, or not worried at all?]</pre>						
Q39.	Someone will try to attack you or beat you up while you are outside in this area?	3	2	1	7	8	(86)
Q40.	Someone will try to break into your home while no one is here?	3	2	1	7	8	(87)
Q41.	How about when someone is home, how worried are you that someone will try to break into your home while someone is here?	3	2	1	7	8	(88)
	Someone will try to steal or damage your car in this area?	3	2	1	7	8	(89)
Q43.	When it comes to the prevention of cresponsibility of the residents or m	rime in th ore the res	is area, do sponsibilit	you feel y of the p	that i	t's more	the
	RESIDENTS	• • • • • •	3 1 2				(90)
	DON'T KNOW		8				
Q44.	In the past year, have your heard or this area?	read about	a neighbor	rhood bloc	k watc	h program	in
	YES		1				(91)
Q45.	How successful do you think a neighbour you say it is very successful, somewhounsuccessful?	orhood watc nat success	h program ful, somewh	is in redu nat unsucc	cing c essful	rime? Wo , or very	uld
	VERY SUCCESSFUL		3				(92)
Q46.	Now, let's talk about the police in t doing to prevent crime? Would you sa	his area. y they are	How good a doing a	job do yo	ou thir	ik they ai	re
	very good job,		4 3 2				(93)

	-6-	
Q47.	How good a job do you think the police in this area are doing in helping people after they have been victims of crime? Would you say they are doing a	out
	very good job,	(94)
Q 48.	How good a job are the police in this area doing in keeping order on the streets sidewalks? Would you say they are doing a	and
	very good job, 5 good job, 4 fair job, 3 poor job, or 2 very poor job? 1 DON'T KNOW 8	(95)
Q49.	In general, how polite are the police in this area when dealing with people arou here? Are they	nd
	very polite,4somewhat polite,3somwhat impolite,2very impolite?1DON'T KNOW8	(96)
Q.	In general, how helpful are the police in this area when dealing with people aroundere? Are they	und
2.	very helpful, 4 somewhat helpful, 3 not very helpful, or 2 not helpful at all? 1 DON'T KNOW 8	(97)
Q51.	In general, how fair are the police in this area when dealing with people around Are they	here?
	very fair,	(98)
Q52.	During the past year, do you think the number of police officers working in this area [SHOW MAP] has increased, decreased or remained the same?	
•	INCREASED	(99)
Q53.	[IF INCREASED OR DECREASED] Why do you think there was this (increase/decrease)? [DON'T READ LIST. CIRCLE ALL THAT APPLY]	
	a. POLICE MAKING SPECIAL VISITS TO HOMES 1 b. SPECIAL PROGRAM/EXPERIMENT IN THE AREA 1 c. BECAUSE OF MORE CRIME IN THE AREA 1 d. BECAUSE OF LESS CRIME IN THE AREA 1	(100) (101) (102)
	e. BUDGET CUTS	(103)
	[SPECIFY]	(104)

Q54.	Have you seen a police officer in this area within the last 24 hours?	
	YES	(105)
Q55.	What about within the last week? Have you seen a police officer in this area?	
	YES	(106)
Q56.	Have you seen any police officers in this area in the past year?	
	YES	(107)
Q57.	What was the police officer doing? [DON'T READ LIST. PROBE: What else was the police officer doing? CIRCLE ALL THAT APPLY]	
	a. DRIVING BY 1	(108)
	b. WALKING BY 1	(109)
	c. TALKING WITH CITIZENS 1	(110)
	d. GIVING A TICKET 1	(111)
	e. MAKING ARREST 1	(112)
	f. CONDUCTING ROAD CHECKS 1	(113)
	g. SITTING IN A PARKED CAR 1	(114)
	h. GOING TO A NEIGHBOR'S HOME 1	(115)
	i. OTHER 1	(116)
	[SPECIFY]	
	DON'T KNOW	
Q58.	Do you think the number of police officers patrolling in this area is adequate f protecting people, or should there be more or less patrolling here?	or
	MORE	(117)
	ADEQUATE	
	DON'T KNOW	
Q59.	Do you know any of the police officers who work in your neighborhood well enough talk to them?	to
	YES	(118)
Q60.	In the past year have the police come to your door to ask about problems in this area or to give you information about crime?	
	YES	(119)

)w, I am going to read you another list of some things that may be happening in this area. I read each one, please tell me whether you think it is a big problem, some problem,

or no	problem here in this area.	BIG PROBLEM	SOME PROBLEM	NO <u>PROBLEM</u>	DON'T KNOW	
Q61.	Vacant lots filled with trash and junk?	3	2	1	8	(120)
	[PROMPT AS NECESSARY: Do you think that is a big problem, some problem or no problem here in this area?]					
Q62.	People breaking windows of buildings?	3	2	1	8	(121)
Q63.	Graffiti, that is writing or painting on walls or buildings?	3	2	1	8	(122)
Q64.	People breaking in or sneaking into homes to steal things?	3	2	1	8	(123)
Q65.	Cars being vandalizedthings like windows or radio antennas being broken?	3	2	1	8	(124)
Q66.	Cars being stolen?	3	2	1	8	(125)
Q67.	Gangs	3	.2	1	8	(126)
8.	Sale or use of drugs in public places?	. 3	2	1	8	(127)
Q69.	Rape or other sexual attacks	. 3	2	1	8	(128)

The next few questions are about things that some people might do for protection from crime. Please tell me whether any of the following have been done in this home.

				IF YES,		as th ast y		thin the	
	•	YES	<u>NO</u>	DON'T KNOW		YES	NO	DON'T KNOW	
Q71.	Have any special locks been installed in this home for security reasons?	1	2	8	Q71a.	1	2	8	(130)(131)
Q72.	Have any special outdoor lights been installed here to make it easier to see what's going on outside your home?	1	2	8	Q72a.	1	2	8	(132)(133)
Q73.	Have any timers been installed for turning your lights on and off at night?	1	2	8	Q73a.	1	2	8	(134)(135)
Q74.	Have any valuables here been marked with your name or some numbers?	1	2	8	Q74a.	1	2	8	(136)(137)
<i></i> ∕5.	Have special windows or bars been installed for protection?	1	2	8	Q75a.	1	2	8	(138) (139)

The next questions are about some things people might do when they go out after dark. Now, think about the last time you went out in this area after dark.

		YES	<u>NO</u>	NEVER GO OUT	DON'T KNOW	
Q76.	Did you go with someone else to avoid crime?	1	2	3	8	(140)
Q77.	The last time you went out after dark in this area, did you stay away from certain streets or areas to avoid crime?	1	2	3	8	(141)
Q78.	When you last went out after dark in this area, did you stay away from certain types of people to avoid crime?	1	2	3	8	(142)

Now, I would like to ask you about any contact you may have had with the city police in the last year. In the last year have you...

IF YES, ASK: Did (this/any of these) happen in this area?

		- 1			nap	pen i	n this	are a:	
		YES	<u>NO</u>	DON'T KNOW		YES	NO	DON'T KNOW	
Q79.	Reported a crime to the police?	1	2	8	Q79a.	1	2	8	(143-144)
ė.	Contacted the police about something suspicious?	1	2	8	Q80a.	1	2	8	(145-146)
Q81.	In the last year, have you reported a traffic accident to the police?	, 1	2	8	Q81a.	1	2	8	(147-148)
Q82.	Reported any other problem to the police?	1	2	8	Q82a.	1	2	8	(149-150)
Q83.	Asked the police for any other information?	1	2	8	Q83a.	1	2	8	(151-152)

Q84. In the past year, have you had any (other) contact with the police in which you had a conversation?

YES										1		
NO										2	? [SKIP TO Q86] (15	3)
DON'T KNOW		•			•					8	B [SKIP TO 086]	

Q85. Who made the contact? Was it made by...

Now, I would like to ask you about some things which may have happened to you personally or or others living in your household in the past year. Please think carefully about each one and tell me about it, whether or not you considered it serious.

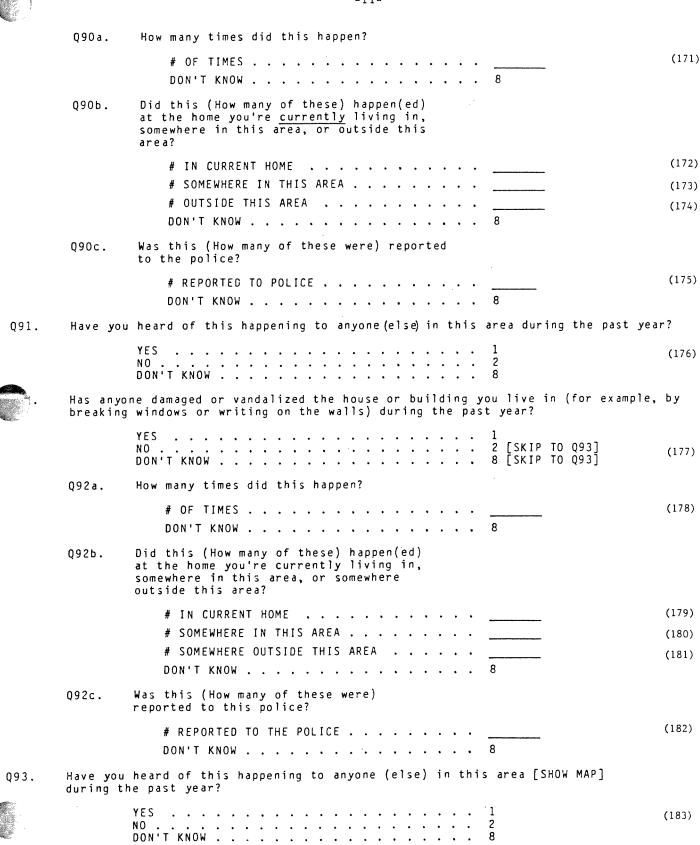
In the past year has anyone broken into your home or garage to steal something?

YES																	. 1
NO					•												. 2 [SKIP TO Q87] . 8 [SKIP TO Q87]
DON'T KNOW	•	•	•	•	•	•	•	•	٠	•	•	•	٠	•	•	•	. 8 [SKIP TO Q87]

	-10-	
	86a. How many times did this happen?	
	# OF TIMES	(156)
	86b. Did this (How many of these) happen(ed) at the home you are <u>currently</u> living in, somewhere in this area, or outside in this area? [SHOW MAP]	
	# IN CURRENT HOME	(157)
	# SOMEWHERE IN THIS AREA	(158)
	# OUTSIDE THIS AREA	(159)
	DON'T KNOW	
	# REPORTED TO THE POLICE	
	DON'T KNOW	(160)
Q87.	Have you heard of this happening to anyone (else) in this area during this p	nast vaam?
	YES	
	NO	(161)
088.	(Other than that,) have you found any sign that someone tried to break into garage, or another building on your property to steal something in the past	your home, year?
	YES	(162)
	Q88a. How many times did this happen?	
	# OF TIMES	(163)
	Q88b. Did this (How many of these) happen(ed) at the home you're <u>currently</u> living in, somewhere in this area, or somewhere outside this area?	
	# IN CURRENT HOME	(164)
	# SOMEWHERE IN THE AREA	(165)
	# OUTSIDE THIS AREA	(167)
	DON'T KNOW	
		(1(0)
	# REPORTED TO POLICE	(168)
Q89.	Have you heard of this happening to anyone (else) in this area during the past year?	
	YES	(160)
	NO	(169)
	During the past year has anything been stolen from your yard or the area righ- your home? [NOT A MOTOR VEHICLE.]	t around

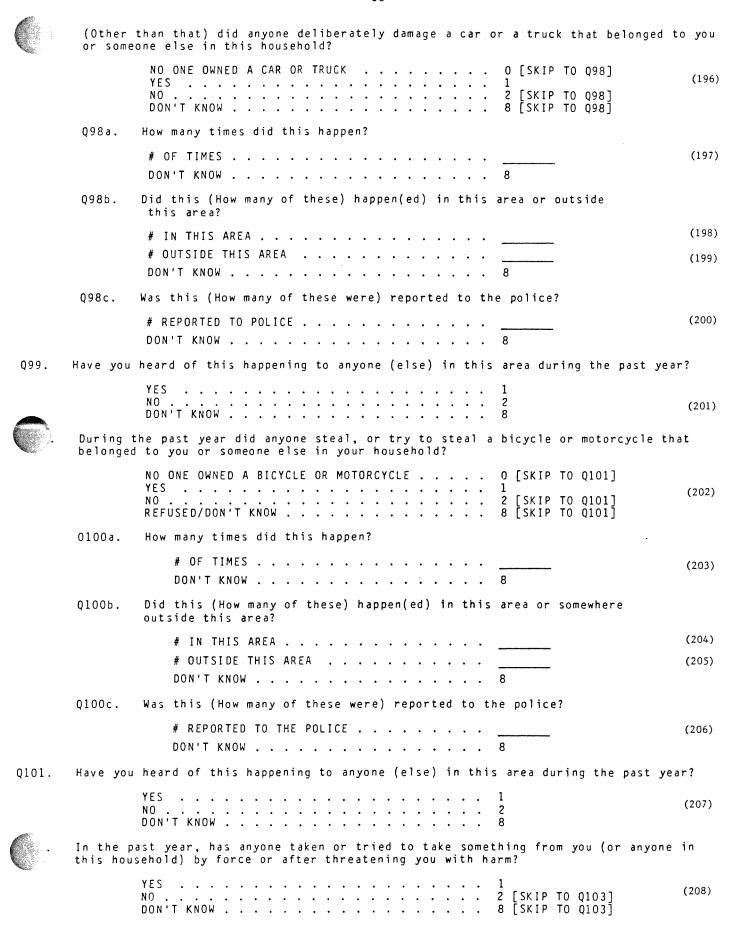
(170)

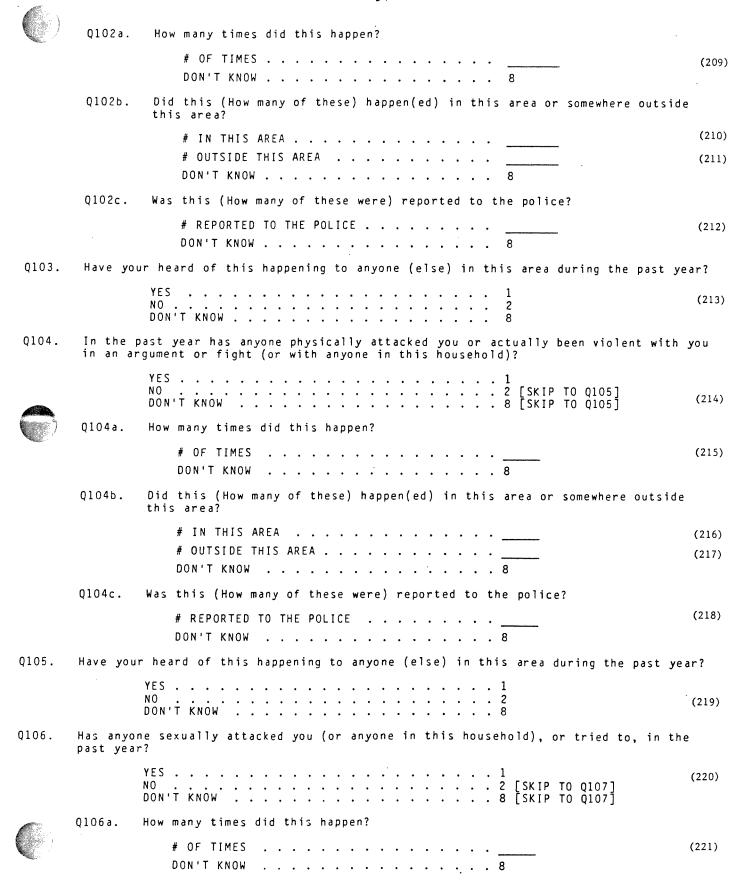






	-12-	
	In the past year, did anyone steal or try to steal a car or a truck that belo you or someone else in this household?	onged to
	NO ONE OWNED A CAR OR TRUCK	(184)
	Q94a. How many times did this happen?	
	# OF TIMES	(185)
	Q94&. Did this (How many of these) happen(ed) in this area, outside this a	rea?
	# IN THIS AREA	(186) (187)
	Q94c. Was this (How many of these were) reported to the police?	
	# REPORTED TO THE POLICE	(188)
Q95.	Have you heard of this happening to anyone (else) in this area during the pas	t year?
	YES	(189)
t .	Did anyone take anything from inside a car or truck, that belonged to you or else in this household, or try to steal any parts of it.	omeone
	NO ONE OWNED A CAR OR TRUCK	(190)
	Q96a. How many times did this happen?	
	# OF TIMES	(191)
	096b. Did this (How many of these) happen(ed) in this area or somewhere outs this area?	ide
	# IN THIS AREA	(192) (193)
	Q96c. Was this (How many of these were) reported to the police?	
	# REPORTED TO THE POLICE	(194)
Q97.	Have you heard of this happening to anyone (else) in this area during the past year?	
	YES	(195)





	Q106b.	Did this (How many of these) happen(ed) at the home you're currently living in, somewhere in this area or somewhere outside this area?	
		# IN CURRENT HOME	(222)
		# SOMEWHERE IN THIS AREA	(223)
		# SOMEWHERE OUTSIDE THIS AREA	(224)
		DON'T KNOW 8	
	Q106c.	Was this (How many of these were) reported to the police?	
		# REPORTED TO THE POLICE	(225)
		DON'T KNOW 8	
Q 107.	Have you	heard of this happening to anyone (else) in this area during the pass	t year?
		YES	(226)
Q108.	Now, I'd	like to ask you a few questions about yourself. In what year were yo	ou born?
		YEAR	(227-230)
		REFUSED	(227-230)
09.		presently employed full-time, part-time, a homemaker, or unemployed? ROBE: What is that?]	[IF
		WORKING FULL-TIME	(231)
		HOMEMAKER	(231)
		RETIRED	
		DISABLED	
		OTHER 7	
		DON'T KNOW	
Q 110.	Are you o	currently	
		married,	
		living with someone as partners,	(232)
		divorced,	
		never married?	
Q111.	Is (your part-time	husband/wife/the person you live with) presently working full-time or e, homemaker, or unemployed? [IF OTHER, PROBE: What is that person of	loing?]
		WORKING FULL-TIME	
		WORKING PART-TIME	(233)
		UNEMPLOYED	
		DISABLED	
		OTHER	
		DON'T KNOW	

	How many people <u>under</u> 18 years old live here?	
	# OF CHILDREN	(234)
	[ANSWER Q126 AND Q127 BY OBSERVATION ONLY IF OBVIOUS]	
Q113.	What is your racial or ethnic background? Are you	
	hispanic,	(235)
	DON'T KNOW	
Q114.	RESPONDENT SEX:	
	MALE	(236)
Q115.	What was the highest grade or year of school that you completed? [CIRCLE HIGHEST]	
	NONE ELEMENTARY SCHOOL SOME HIGH SCHOOL SOME HIGH SCHOOL SOME COLLEGE SOME COLLEGE COLLEGE GRADUATE [BACHELORS] SOME GRADUATE [BACHELORS] SOME GRADUATE SAME SAME SAME SAME SAME SAME SAME SAM	(237)
Q116.	We also would like to have an idea about your household income in 1985. Here is a card [GIVE CARD TO RESPONDENT] with some general categories on it. Please tell me whe category includes your total household incomewhat everyone here made together last year? You don't have to give me the actual totaljust tell me the correct letter.	nich
	A	238)
Q117.	[IF "REFUSED" OR "DON'T KNOW"] Would you just indicate if it was under \$15,000 in 1985, or \$15,000 and over?	
	UNDER \$15,000	239)
Q118.	Now, in case my supervisor wants to call and verify this interview could I please hav your telephone number?	e
	[NUMBER]	
	REFUSED	



CLOSING STATEMENT

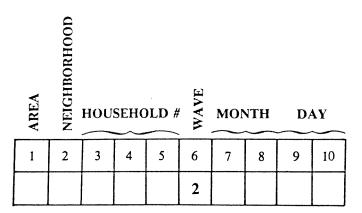
	TIME INTERVIE	W ENDED _						A.M. P.M.					
	INTERVIEWER:	I certif in condu	y tha cting	t I thi	fol' s i	lowe	ed th	e proc	edure	s and i	rules	·	240-241
		SIGNED:	***************************************	***************************************				***************************************		INTER	/IEWER # _	•	
	INTERVIEWER OBSERVATION YOU LEAVE THE HOUSEHOLD		ARKS:	FI	LL (TUC	THIS	SECTI	ON AS	SOON /	AS.		
11.	RESPONDENT'S FACILITY W	ITH ENGLI	SH:										
	GOOD FAIR POOR INTERVIEW II					. 2							(242)
12.	RESPONDENT'S COOPERATIVE	ENESS:											
	VERY COOPER/ FAIRLY COOPE NOT VERY COO	ERATIVE .				. 2							(243)
	RESPONDENT'S INTEREST IN	N THE INTE	ERVIE	ı:									
	VERY INTERES SOMEWHAT INT NOT INTEREST HOLD ATTEN DON'T KNOW .	TERESTED TED, HARD NTION	to:	•		. 2					·		(244)
I4.	ACCURACY OF FACTUAL INFO	RMATION (OLLEC	TED:									
	MOSTLY ACCUR SOMEWHAT INA NOT TO BE TR DON'T KNOW .	ACCURATE RUSTED .			•	. 2							(245)
I5.	HOW SUSPICIOUS WAS THE P	PERSON WHO	LET	YOU	IN?								
	VERY SUSPICI SUSPICIOUS . NOT VERY SUS DON'T KNOW .	PICIOUS			•	. 2							(246)
I6.	HOW EASY WOULD IT BE FOR YOU SAY IT WOULD BE	SOMEONE	TO GE	TIN	Τ0	THE	номе	THROU	JGH A	DOOR O	R WINDOW?	WOULD	
	VERY EASY . EASY DIFFICULT . VERY DIFFICU DON'T KNOW .	 LT			•	. 3 . 2 . 1							(247)



17.	TYPE OF DWELLING UNIT:	
	SINGLE FAMILY UNATTACHED HOUSE	(248)
••	<u>.</u>	
18.	NUMBER OF STORIES (FROM GROUND FLOOR UP):	
	1	(249)
Ι9.	DO YOU SEE ANY BARS IN THE WINDOWS?	
	NO	(250)
I 10 B	BEGIN HERE CODE EXACT STREET ADDRESS APT.	
		(251-275)



ADDRESS LABEL



BALTIMORE POLICE EFFECTIVENESS PROJECT CITIZENS' ATTITUDE SURVEY WAVE 2 VERSION

INTRODUCTION FOR DESIGNATED RESPONDENT

how p minut CONFI IF DE	and I work for a national research company in name is and I work for a national research company in ngton, D.C., [SHOW I.D. CARD]. About a year ago we talked to eople feel about their neighborhood and I would like to talk with him/her again for a es to see how he/she feels now. [CONTACT DESIGNATED RESPONDENT AND CONTINUE WITH THE DENTIALITY STATEMENT. IF DESIGNATED RESPONDENT IS UNAVAILABLE, ARRANGE TO COME BACK. SIGNATED RESPONDENT IS NO LONGER A MEMBER OF THE HOUSEHOLD DO NOT SELECT A NEW RESPONTHE CASE TO YOUR SUPERVISOR.]	about few BUT
used	like last year, all the information you give will be strictly confidential and it wil only to prepare a report in which no one's answers will ever be identified. Your cipation is voluntary but your cooperation is valuable.	l be
		.M.
Q3.	First, I have a few questions about this part of Baltimore. Do you own or rent your home?	
	OWN (INCLUDES STILL PAYING) 1 RENT	(11)
Q4.	In general, in the past year, would you say this area has become a better place to live, gotten worse, or stayed about the same?	
	BETTER	(12)
Q5.	All things considered, what do you think this area will be like a year from now? it be a better place to live, have gotten worse, or stayed about the same?	Will
	BETTER	(13)
Q6.	Some people feel the area they live in is a real home to them, a place where they roots. Other people think of the area as just a place to live. Which comes close how you feel about this area? Is it a	nave st to
	real home, or	(14)
Q7.	In some areas people do things together and help each other. In other areas people mostly go their own way. In general, what kind of area would you say this is, is mostly one where people help each other, or one where people go their own way?	: t
	HELP EACH OTHER	(15)
18.	On the whole, how do you feel about this area as a place to live? Are you	
	<pre>very satisfied, 4 somewhat satisfied,</pre>	(16)

Q 9	How easy it	is it to tell a stranger on your block from someone who lives here? Is	
		very difficult,	(17)
Q10.	How many say	people on your block do you know well enough to ask a favor of? Would you	
		almost all of them,	(18)

Now, I am going to read a list of things that may be happening in this area. After I read each one, please tell me whether <u>you</u> think it is a big problem, some problem, or no problem here in this area.

7.1. 2.1.1.2		BIG PROBLEM	SOME PROBLEM	NO PROBLEM	DON'T KNOW
Q11.	The first one is dirty streets and sidewalks in this area?	3	2	1	8 (19)
	[PROMPT AS NECESSARY: Do you think that is a big problem, some problem, or no problem in this area?]				
012.	Police not making enough contact with residents?	3	2	1	8 (20)
Q13.	Groups of people hanging around on corners or in streets?	3	2	1	8 (21)
Q14.	Beggars or panhandlers?	3	2	, 1	8 (22)
Q15.	People saying insulting things or bothering people as they walk down the street?	3	2	1 .	8 (23)
Q16.	Abandoned houses or other empty buildings in this area?	3	2	1	8 (24)
Q17.	Truancy, that is, kids not being in school when they should be?	3	2	1	8 (25)
Q18.	People drinking in public places like on corners or in streets?	3	2	1	8 (26)
Q19.	People being attacked or beaten up by strangers?	3	2	1	8 (27)
Q 20.	People being robbed or having their money, purses or wallets taken?	::- .:-3 : <u></u>	2	1	8 (2.8)

P) tell me if the following statements about you and people in this area are mostly true of the following statements about you are people in this area are mostly true of the following statements about you are people in this area are mostly true of the following statements about you are people in this area are mostly true of the following statements about you are people in this area are mostly true of the following statements about you are people in this area are mostly true of the following statements about you are people in the following statements are people in the following statements about you are people in the following statements are people in the following statemen

		MOSTLY TRUE	MOSTLY FALSE	DON'T KNOW	REFUSED	
Q21.	If I were sick, I could count on my neighbors to shop for me at the supermarket, go to the drug store, etc	. 1	2	8	9	(29)
	[PROMPT AS NECESSARY: Would you say that is mostly true or mostly false?]					
Q22.	When I'm away from home, I can count on some of my neighbors to keep their eyes open for possible trouble	1	2	8	9	(30)
Q23.	If I had to borrow about \$25 for an emergency, I could turn to one of my neighbors	1	2	8	9	(31)
Q24.	In many cases, calling the police to report something I saw happen in this area is not worth the hassle of getting involved	1	2	8	9	(32)
Q25.	The people in this area work together to solve problems	1	2	8	9	(33)
026.	There is very little my neighbors and I can do to change things	1	2	8	9	(34)
Q 2	If people take some basic precautions they can reduce their chances of becoming a crime victim	1	2	8	9	(35)
Q28.	Do any of your immediate relatives live in	this area	[SHOW MAP	IF NECES	SARY]?	
	YES	2				(36)
Q29.	Do any of your good friends live in this are	ea?				
	YES	2				(37)
Q30.	How much crime is there in this area. Would none?	i you say	a lot, son	ne, only	a little or	
,	A LOT	12				(38)

	-4-	
03.	In the past year has the amount of crime in this area increased, decreased, or about the same?	stayed
	INCREASED	(39)
Q32.	How safe do you feel walking alone in this area [SHOW MAP] at night? Do you fe	eel
	very safe,	(40)
Q33.	How about during the day? How safe do you feel when you are walking alone in tarea during the day? Do you feel	his
	very safe,	(41)
034.	In this area, how likely is it that someone will harm you in the coming year?	I s
	very likely,	(42)
Q35.	If you were outside in this area after dark, how likely is it that someone would to rob or steal something from you? Is it	d try
	very likely,	(43)
Q.36.	How likely is it that a car parked on the street in this area at night would be into? Is it	broken
	very likely,	(44)
Q37.	Is there any place in this area where you would be afraid to go alone either dur the day or after dark?	ing
	YES	(45)

Now, I'd like to ask yo	u a few	questions	about	things	that	might	worry	you	in	this	area	[SHOW
MAPNECESSARY].												_

	NECESSARY].	J	J	3 3 3			
How	∕ried are you that:	VERY WORRIED	SOME WHAT WORRIED	NOT WORRIED AT ALL	N/A	DON'T KNOW	
Q38.	Someone will try to rob you or steal something from you while you are outside in this area?	3	2	1	7	8	(46)
	[PROMPT AS NECESSARY: Are you very worried, somewhat worried, or not worried at all?]					•	
Q39.	Someone will try to attack you or beat you up while you are outside in this area?	3	2	1	7	8	(47)
Q40.	Someone will try to break into your home while no one is here?	3	2	1	7	8	(48)
Q41.	How about when someone is home, how worried are you that someone will try to break into your home while someone is here?	3	2	1	7	8	(49)
042.	Someone will try to steal or damage your car in this area?	3	2	1	7	8	(50)
Q43. ·	When it comes to the prevention of cr responsibility of the residents or mo	ime in the	is area, do sponsibilit	you feel y of the	that police	it's more ?	the
	RESIDENTS	1					(51)
	DON'T KNOW		}				
Q44.	In the past year, have you heard of o in this area?	r read abo	ut a neigh	borhood b	lock w	atch prog	ram
	YES	1					(52)
245.	How successful do you think a neighbo you say it is very successful, somewh unsuccessful?	rhood watc at success	h program ful, somew	is in red hat unsuc	ucing o cessful	crime? Wel, or ver	ould Y
	VERY SUCCESSFUL	3					(53)
146	Now, let's talk about the police in t doing to prevent crime? Would you sa	his area. y they are	How good doing a	a job do :	you thi	nk they	are
	very good job,	4					(54)

Q47	How good a job do you think the police in this area are doing in helping people out a large doing and a large doing a	
	very good job,	(55)
Q48.	How good a job are the police in this area doing in keeping order on the streets ar sidewalks? Would you say they are doing a	ıd
	very good job,	(56)
Q49.	In general, how polite are the police in this area when dealing with people around here? Are they	
	very polite,	(57)
Q50.	In general, how helpful are the police in this area when dealing with people around here? Are they	I
	very helpful,	(58)
Q51.	In general, how fair are the police in this area when dealing with people around he Are they	ere?
	very fair,	(59)
Q52.	During the past year, do you think the number of police officers working in this area [SHOW MAP] has increased, decreased or remained the same?	
	INCREASED	(60)
Q53.	[IF INCREASED OR DECREASED] Why do you think there was this (increase/decrease)? [DON'T READ LIST. CIRCLE ALL THAT APPLY]	
	a. POLICE MAKING SPECIAL VISITS TO HOMES. 1 b. SPECIAL PROGRAM/EXPERIMENT IN THE AREA.1 c. BECAUSE OF MORE CRIME IN THE AREA 1 d. BECAUSE OF LESS CRIME IN THE AREA 1 e. BUDGET CUTS	(61) (62) (63) (64) (65) (66)
ĺ	DON'T KNOW	

Q54.	Have you seen a police officer in this area within the last 24 hours?	
	YES	(67)
Q55.	What about within the last week? Have you seen a police officer in this area within the last week?	
	YES	(68)
Q56.	Have you seen any police officers in this area in the past year?	
	YES	(69)
057.	What was the police officer doing? [DON'T READ LIST. PROBE: What else was the police officer doing? CIRCLE ALL THAT APPLY]	
	a. DRIVING BY 1	(70)
	b. WALKING BY 1	(71)
	c. TALKING WITH CITIZENS 1	(72)
	d. GIVING A TICKET 1	(73)
	e. MAKING ARREST 1	(74)
	f. SITTING IN A PARKED CAR 1	(75)
	g. GOING TO A NEIGHBOR'S HOME 1	(76)
7	h. OTHER1	(77)
	[SPECIFY]	
	i. DON'T KNOW	
QN.1	Since July of 1986, has a foot patrol officer come to your door to talk to you or someone else in this household about problems you might be having in this neighbor	hood?
	YES	(78)
QN.2	About how many times has a foot patrol officer come to this household to discuss neighborhood problems?	
	ONCE	(79)
QN.3	About how long ago did the officer come here (for the first time)?	
	LESS THAN ONE MONTH AGO	(80)

	YES 1
	NO
What pr	oblems did you or someone else mention to the foot patrol officer?

How int	erested was the officer in what you had to say? Was he/she
	very interested, 4 somewhat interested,
Was the	officer who came to your door
	very helpful,
When you he/she	or someone else talked to the foot patrol officer who came to your
	very polite,
As far a the offi	as you know, has anything been done about the problem(s) that were mencer?
	YES
Who do y to the o	rou think was responsible for doing something about the problem you me
	FOOT PATROL OFFICER

QN.11	How sati	sfied we	re you	with	how t	he	proble	em was	handle	ed? Woul	d you	say y	ou were	
	()		tisfie t sati t diss ssatis	d,sfied, atisfi fied?	ed, o	r.			4 [SKI 3 [SKI 2	IP TO QN. IP TO QN.	137			(95)
QN.12	Why were	you dis	satisf	ied wi	th ho	w t	he pro	oblem	was han	dled?				
		NO ONE THE JOB POLICE PROBLEM POLICE OTHER	WAS POUNABLE ADDRES	OORLY TO AD SSED B SPONSI	DONE. DRESS UT CAN	PR ME	OBLEM BACK.		2 3 4					(96)
)N.13	Compared gotten musame?													the
		MUCH BESOMEWHASOMEWHASMUCH WORABOUT THOON'T KN	T BETTE T WORSE RSE HE SAME	R		•	· · · · · · · · · · · · · · · · · · ·		4 2 1 3					(97)
)N14.	Compared trimming about the	has gott	ar ago, ten muc	would h bet	d you ter, s	say ome	y the ewhat	probl bette	em with r, some	overgro what wor	wn tre se, mu	es tha ich wor	at need rse or re	mained
		MUCH BET SOMEWHAT SOMEWHAT MUCH WOR ABOUT TH DON'T KN	T BETTE F WORSE RSE HE SAME	R	· · · · · · · · · · · · · · · · · · ·		· · ·		4 2 1 3					(98)
115.	What about say the premained	roblem h	ias got	ten mu	stray uch be	or tte	barki er, so	ng do mewha	gs? Cor t bette	mpared to r, somew	o a ye hat wo	ear ago erse, n	o, would nuch wors	you e, or
		MUCH BET SOMEWHAT SOMEWHAT MUCH WOR ABOUT TH DON'T KN	BETTE WORSE SE HE SAME	R	· · · · · · · · · · · · · · · · · · ·		• • •		5 4 2 1 3 8					(99)
ow, I w he last	would like t year. I	to ask n the la	you ab styea	out ar r have	ny oth you.	er 	conta		ou may l				ity polic of these)	e in
						۲			DON'T		pen in	this	area? DON'T	
79.	Donostod	3 anima	to t ho	lia	?		YES	<u>NO</u>	KNOW	070.	YES	<u>NO</u>	KNOW	
80.	Reported Contacted something	the pol	ice ab	out			1	2	8	Q79a. Q80a.		2	8	100-101
81.	In the la reported he polic	st year, a traffi	have c acci	you dent t	: 0		1	2	8	Q81a.		2	8	102-103
82.	Reported the polic	any othe	r prob	lem to) . • •	.	1	2	8	Q82a.	1	2	8	106-107
	Asked the informati				er		1	2	8	Q83a.		2	8	108-109

Q ()	Do you think the number of police off protecting people, or should there be	ficers patroll more or less	ing in this patrolling	area is a here?	adequate for	•
	MORE	2	·			(110)
Q59.	Do you know any of the police officer talk to them?	s who work in	your neight	oorhood we	ell enough t	:0
	YES	2				(111)
Q 60.	In the past year have the police come area or to give you information about		to ask abou	ıt problem	s in this	
	YES	2				(112)
After I	am going to read you another list of s read each one, please tell me whether roblem here in this area.	ome things th you think it	at may be ha is a big pr	oppening i	n this area me problem,	١.
от ло р	Toblem Here in this area.	BIG PROBLEM	SOME PROBLEM	NO <u>PROBLEM</u>	DON'T KNOW	
Q61.	Vacant lots filled with trash and junk?	3	2	1	8	(113)
	[PROMPT AS NECESSARY: Do you think that is a big problem, some problem or no problem here in this area?]					
Q62.	People breaking windows of buildings?	3	2 .	1	8	(114)
Q63.	Graffiti, that is writing or painting on walls or buildings?	3	2	1	8	(115)
Q64.	People breaking in or sneaking into homes to steal things?	3	2	1	8	(116)
Q65.	Cars being vandalizedthings like windows or radio antennas being broken?	3	2	1	8	(117)
Q66.	Cars being stolen?	3	2	1	8	(118)
Q67.	Gangs	3	2	1	8	(119)
Q68.	Sale or use of drugs in public places?	. 3	2	1	8	(120)
Q69.	Rape or other sexual attacks	3	2	1	8	(121)
Q70.	Is there any area right around here		s area[SH	OW MAP] wi	here you	
	YES					(122)

The next few questions are about things that some people might do for protection from crime. Please tell me whether any of the following have been done in this home.

	•••••••••••••••••••••••••••••••••••••••			IF YES,		as th ast y		thin the	
		YES	<u>NO</u>	DON'T KNOW		YES	<u>NO</u>	DON'T KNOW	
Q71.	Have any special locks been installed in this home for security reasons?	1	2	8	Q71a.	1	2	. 8	(123-124)
Q72.	Have any special outdoor lights been installed here to make it easier to see what's going on outside your home?	1	2	8	Q72a.	1	2	8	(125-126)
Q73.	Have any timers been installed for turning your lights on and off at night?	1	2	8	Q73a.	1	2	8	(127-128)
Q74.	Have any valuables here been marked with your name or some numbers?	1	2	8	Q74a.	1	2	8	(129-130)
Q75.	Have special windows or bars been installed for protection?	1	2	8	Q75a.	1	2	8	(131-132)

The next questions are about some things people might do when they go out after dark. Now, think about the last time you went out in this area after dark.

		YES	<u>N O</u>	NEVER GO OUT	DON'T KNOW	
076.	Did you go with someone else to avoid crime?	1	2	3	8	(133)
Q77.	The last time you went out after dark in this area, did you stay away from certain streets or areas to avoid crime?	1	2	3	8	(134)
Q78.	When you last went out after dark in this area, did you stay away from certain types of people to avoid crime?	. 1	2	3	8	(135)

Q84. In the past year, have you had any (other) contact with the police in which you had a conversation?

YES 1	(136)
NO	
DON'T KNOW 8 [SKIP TO Q86]	

Q85. Who made the contact? Was it made by...

you [THE	RESPONDENT],	or					1
	officer? .						
DON'T KNO	ow				•	•	8

would like to ask you about some things which may have happened to you personally or or eners living in your household in the past year. It does not matter whether it happened in this area or outside this area. Please think carefully about each one and tell me about it, whether or not you considered it serious.

Q86. In the past year has anyone broken into your home or garage to steal something?

YES						٠				Ţ			
NO .										2	[SKIP	ΤO	Q87]
DON'T	•	(N () W							8	[SKIP	ΤO	Q87]

(138)

/ * ·	86a.	How many times did this happen?	
		# OF TIMES	(139)
		Did this (How many of these) happen(ed) at the home you are <u>currently</u> living in, somewhere in this area, or outside in this area? [SHOW MAP]	
		# IN CURRENT HOME	(140) (141) (142)
	86c.	Was this [How many of these were] reported to the police?	
		# REPORTED TO THE POLICE	(143)
Q87.	Have yo	u heard of this happening to anyone (else) in this area during this past	: year?
		YES	(144)
Q88.	(Other garage,	than that,) have you found any sign that someone tried to break into you or another building on your property to steal something in the past year	ur home, ar?
		YES	(145)
	Q88a.	How many times did this happen?	
·		# OF TIMES	(146)
	Q88b.	Did this (How many of these) happen(ed) at the home you're <u>currently</u> living in, somewhere in this area, or somewhere outside this area?	
		# IN CURRENT HOME	(147) (148) (149)
	Q88c.	Was this (How many of these were) reported to the police?	
		# REPORTED TO POLICE	(150)
Q89.	Have yo	ou heard of this happening to anyone (else) in this area during the	
		YES	(151)
Q90.	During your ho	the past year has anything been stolen from your yard or the area right ome? [NOT A MOTOR VEHICLE.]	around
		YES	(152)

	090a.	How many times did this happen?	/1521
		# OF TIMES	(153)
	Q90b.	Did this (How many of these) happen(ed) at the home you're <u>currently</u> living in, somewhere in this area, or outside this area?	
		# IN CURRENT HOME	(154) (155) (156)
	Q90c.	Was this (How many of these were) reported to the police?	
		# REPORTED TO POLICE	(157)
Q91.	Have you	heard of this happening to anyone else in this area during the past ye	ar?
		YES	(158)
092	Has anyo	ne damaged or vandalized the house or building you live in (for example windows or writing on the walls) during the past year?	, by
	D C C C C C C C C C C C C C C C C C C C	YES	(159)
	Q92a.	How many times did this happen?	
		# OF TIMES	(160)
	Q92b.	Did this (How many of these) happen(ed) at the home you're currently living in, somewhere in this area, or somewhere outside this area?	
		# IN CURRENT HOME	(161) (162) (163)
	Q92c.	Was this (How many of these were) reported to the police?	11/41
		# REPORTED TO THE POLICE	(164)
0.5.5	lla va	DON'T KNOW	
Q93.	Have you during t	the past year?	11/51
		YES	(165)

9	In the payou or so	ast year, did anyone steal or try to steal a car or a truck that belonged omeone else in this household?	to
		NO ONE OWNED A CAR OR TRUCK 0 [SKIP TO Q95]	(166)
		YES	
	Q94a.	How many times did this happen?	
		# OF TIMES	(167)
	Q94b.	Did this (How many of these) happen(ed) in this area, outside this area?	
		# IN THIS AREA	(168) (169)
	•	# OUTSIDE THIS AREA	
		DON'T KNOW 8	
	Q94c.	Was this (How many of these were) reported to the police?	(170)
		# REPORTED TO THE POLICE	(170)
095.	Have you	heard of this happening to anyone (else) in this area during the past ye	ar?
		YES	(171)
		NO	
096.	Did anyo else in	ne take anything from inside a car or truck, that belonged to you or some this household, or try to steal any parts of it.	one
		NO ONE OWNED A CAR OR TRUCK	(172)
		NO	
	Q96a.	How many times did this happen?	
		# OF TIMES	(173)
		DON'T KNOW 8	
	Q96b.	Did this (How many of these) happen(ed) in this area or somewhere outside this area?	
		# IN THIS AREA	(174) (175)
		# SOMEWHERE OUTSIDE THIS AREA	
	006.	Was this (How many of these were) reported to the police?	
	Q96c.	# REPORTED TO THE POLICE	(176)
		DON'T KNOW	
Q97.	Have you past yea	heard of this happening to anyone (else) in this area during the	
	, -	YES	(177)
		NO	

098.	(Other to	than that) did anyone deliberately damage a car or a truck that belonged one else in this household?	to you
		NO ONE OWNED A CAR OR TRUCK 0 [SKIP TO Q99]	(178)
		YES	
	Q98a.	How many times did this happen?	
		# OF TIMES	(179)
	Q98b.	Did this (How many of these) happen(ed) in this area or outside this area?	
		# IN THIS AREA	(180) (181)
	Q98c.	Was this (How many of these were) reported to the police?	
		# REPORTED TO POLICE	(182)
Q99.	Have von	heard of this happening to anyone (else) in this area during the past y	ear?
Q 7 2 •	nave you	YES	
		NO	(183)
(()	During t belonged	the past year did anyone steal, or try to steal a bicycle or motorcycle to you or someone else in your household?	that
		NO ONE OWNED A BICYCLE OR MOTORCYCLE O [SKIP TO Q101] YES	(184)
		NO	
	Q100a.	How many times did this happen?	
		# OF TIMES	(185)
	Q100b.	Did this (How many of these) happen(ed) in this area or somewhere outside this area?	
		# IN THIS AREA	(186)
		# OUTSIDE THIS AREA	(187)
		DON'T KNOW 8	
	Q100c.	Was this (How many of these were) reported to the police?	
		# REPORTED TO THE POLICE	(188)
Q101.	Have you	heard of this happening to anyone (else) in this area during the past	year?
		YES	(189)
0102.	In the p	DON'T KNOW	one in
	CH 12 HOU	YES	
		NO	(190)

	0102a.	How many times did this happen?	
		# OF TIMES	(191)
	Q102b.	Did this (How many of these) happen(ed) in this area or somewhere outs this area?	ide
		# IN THIS AREA	(192) (193)
	Q102c.	Was this (How many of these were) reported to the police?	
		# REPORTED TO THE POLICE	(194)
Q103.	Have you	ur heard of this happening to anyone (else) in this area during the past	year?
		YES	(195)
Q104.	In the p in an ar	past year has anyone physically attacked you or actually been violent wingument or fight (or with anyone in this household)?	th you
		YES	(196)
	Q104a.	How many times did this happen?	
		# OF TIMES	(197)
	Q104b.	Did this (How many of these) happen(ed) in this area or somewhere outsthis area?	ide
		# IN THIS AREA	(198) (199)
	Q104c.	Was this (How many of these were) reported to the police?	
		# REPORTED TO THE POLICE	(200)
Q105.	Have you	r heard of this happening to anyone (else) in this area during the past	year?
		YES	(201)
Q106.	Has anyo past yea	ne sexually attacked you (or anyone in this household), or tried to, in r?	the
	٠	YES	(202)
	Q106a.	How many times did this happen?	
		# OF TIMES	(203)

	Q106b.	Did this (How many of these) happen(ed) at the home you're currently living in, somewhere in this area or somewhere outside this area?	
		# IN CURRENT HOME	(204) (205) (206)
•	Q106c.	Was this (How many of these were) reported to the police?	
		# REPORTED TO THE POLICE DON'T KNOW 8	(207)
Q107.	Have y ou	heard of this happening to anyone (else) in this area during the past ye	ear?
		YES	(208)
Q108.	Now, I'd	like to ask you a few questions about yourself. In what year were you	born?
		YEAR	
		REFUSED	209-212
0109		presently employed full-time, part-time, a homemaker, or unemployed? [I $f ROBE:$ What is that?]	F
		WORKING FULL-TIME <td>(213)</td>	(213)
		SPECIFY] DON'T KNOW 8 REFUSED	
Q110.		currently	
		married,	(214)
Q111.		husband/wife/the person you live with) presently working full-time or , homemaker, or unemployed? [IF OTHER, PROBE: What is that person doing	ng?]
		WORKING FULL-TIME	(215)
		REFUSED 9	

011	How many	people <u>under</u> 18 years old live here?	
		# OF CHILDREN	(216)
		DON'T KNOW 8	
	REFUSED	9	
		[ANSWER Q113 AND Q114 BY OBSERVATION ONLY IF OBVIOUS]	
Q113.	What is	your racial or ethnic background? Are you	
		black, 1	(217)
		white,	
		asian/pacific islander, 4	
		american indian, or 5 something else?	
		[SPECIFY]	
		DON'T KNOW	
Q114.	RESPONDE	NT SEX:	
		MALE 1	(218)
		FEMALE 2	
Q115.	What was	the highest grade or year of school that you completed? [CIRCLE H	IGHEST]
		NONE 1	
		ELEMENTARY SCHOOL	(219)
		HIGH SCHOOL GRADUATE 4	(2,,,,
		SOME COLLEGE 5 COLLEGE GRADUATE [BACHELORS] 6	
		POST GRADUATE	
•		DON'T KNOW 8 REFUSED 9	
0116.	We also v	would like to have an idea about your household income in 1985. He	re is a
	card [GIV	VE CARD TO RESPONDENT] with some general categories on it. Please includes your total household incomewhat everyone here made toge	tell me which ther last
		ou don't have to give me the actual totaljust tell me the correct	
		A	
		B	(220)
	•	D 4 } [SKIP TO Q118]	, ,
		E	
		G	
		REFUSED 9	
0117.		JSED" OR "DON'T KNOW"] Would you just indicate if it was under \$15, \$15,000 and over?	,000 in
		UNDER \$15,000 0	
		\$15,000 AND OVER 1 DON'T KNOW 8 REFUSED 9	(221)
1110		ase my supervisor wants to call and verify this interview could I p	olease have
	•	phone number?	
		[NUMBER]	
		REFUSED	

CLOSING STATEMENT

_			02031110	SIMICHERI			
	Thank you	very much,	that complete	s the survey.	You've beer	n very helpful."	
	TIM	E INTERVIEW	ENDED		A.M. P.M.		
	INT	ERVIEWER:	I certify that in conducting			and rules	
			SIGNED:			INTERVIEWER #	
			4994			(2	222-223)
	INTERVIEWER O		AND REMARKS:	FILL OUT THI	S SECTION AS	SOON AS	
I1.	RESPONDENT'S	FACILITY WI	TH ENGLISH:				
	F. Pi	AIR	SPANISH	2			(224)
Ι2.	RESPONDENT'S	COOPERATIVE	NESS:				
	F	AIRLY COOPE	TIVE RATIVE	2			(225)
I 3 .	ESPONDENT'S	INTEREST IN	THE INTERVIEW	:			
	S (N (T INTERESTI HOLD ATTEN	ERESTED	1			(226)
I4.	ACCURACY OF FA	ACTUAL INFO	RMATION COLLECT	TED:			
	S C N C	IT TO BE TRI	ATE	2			(227)
I5.	HOW SUSPICIOUS	WAS THE PE	ERSON WHO LET	OU IN?			
	S U N O	ISPICIOUS . T VERY SUSF	ous	2			(228)
I6.	HOW EASY WOULD YOU SAY IT WOU	IT BE FOR LD BE	SOMEONE TO GET	INTO THE HOM	ME THROUGH A	DOOR OR WINDOW?	WOULD
	E A D I V E	SY FFICULT . RY DIFFICUL		3 2 1			(229)

I (Transition)	TYPE OF DWELLING UNIT: SINGLE FAMILY UNATTACHED HOUSE	(230)
18.	NUMBER OF STORIES (FROM GROUND FLOOR UP): 1	(231)
I9.	DO YOU SEE ANY BARS IN THE WINDOWS? NO	(232)
I10. B	BEGIN HERE CODE EXACT STREET ADDRESS APT.	(233-257)



ICPSR Inter-university Consortium for Political and Social Research

Community Policing in Baltimore, 1986–1987

Antony M. Pate and Sampson O. Annan ICPSR 9401

COMMUNITY POLICING IN BALTIMORE, 1986-1987 (ICPSR 9401)

Principal Investigators

Antony M. Pate and Sampson O. Annan The Police Foundation

First ICPSR Version April 1998

Inter-university Consortium for Political and Social Research P.O. Box 1248
Ann Arbor, Michigan 48106

BIBLIOGRAPHIC CITATION

Publications based on ICPSR data collections should acknowledge those sources by means of bibliographic citations. To ensure that such source attributions are captured for social science bibliographic utilities, citations must appear in footnotes or in the reference section of publications. The bibliographic citation for this data collection is:

Pate, Antony M., and Sampson O. Annan. COMMUNITY POLICING IN BALTIMORE, 1986-1987 [Computer file]. ICPSR version. Washington, DC: The Police Foundation [producer], 1990. Ann Arbor, MI: Inter-university Consortium for Political Research [distributor], 1998.

REQUEST FOR INFORMATION ON USE OF ICPSR RESOURCES

To provide funding agencies with essential information about use of archival resources and to facilitate the exchange of information about ICPSR participants' research activities, users of ICPSR data are requested to send to ICPSR bibliographic citations for each completed manuscript or thesis abstract. Please indicate in a cover letter which data were used.

DATA DISCLAIMER

The original collector of the data, ICPSR, and the relevant funding agency bear no responsibility for uses of this collection or for interpretations or inferences based upon such uses.

DATA COLLECTION DESCRIPTION

Antony M. Pate and Sampson O. Annan COMMUNITY POLICING IN BALTIMORE, 1986-1987 (ICPSR 9401)

SUMMARY: This data collection was designed to investigate the effects of foot patrol and ombudsman policing on perceptions of the incidence of crime and community policing practices in Baltimore, Maryland. Data collected at Wave 1 measured perceptions of crime and community policing practices before the two new policing programs were introduced. Follow-up data for Wave 2 were collected approximately one year later and were designed to measure the effects of the new policing practices. Included in the data collection instrument were questions on the perceived incidence of various crimes, police effectiveness and presence, disorder, property and personal crime and the likelihood of crime in general, feelings of safety, crime avoidance behaviors and the use of crime prevention devices, cohesion and satisfaction with neighborhoods, and awareness of victimization and victimization history. The instrument also included demographic questions on employment, education, race, and income.

UNIVERSE: All residents of Baltimore, Maryland.

SAMPLING: Multistage sampling based on neighborhood socioeconomics.

NOTE: The codebook is provided as a Portable Document Format (PDF) file. The PDF file format was developed by Adobe Systems Incorporated and can be accessed using PDF reader software, such as the Adobe Acrobat Reader. Information on how to obtain a copy of the Acrobat Reader is provided through the ICPSR Website on the Internet.

EXTENT OF COLLECTION: 2 data files + machine-readable documentation (PDF) + SAS data definition statements + SPSS data definition statements

EXTENT OF PROCESSING: DDEF.ICPSR/ MDATA.ICPSR/ REFORM.DATA/REFORM.DOC/ SCAN/ UNDOCCHK.ICPSR

DATA FORMAT: Logical Record Length with SAS and SPSS data definition statements

Part 1: Wave 1 Part 2: Wave 2

File Structure: rectangular File Structure: rectangular

Cases: 921 Cases: 636
Variables: 229 Variables: 218
Record Length: 286 Record Length: 282
Records Per Case: 1 Records Per Case: 1

RELATED PUBLICATION:

Pate, A.M., and S.O. Annan. THE BALTIMORE COMMUNITY POLICING EXPERIMENT: SUMMARY REPORT (Draft Report submitted to the National Institute of Justice). Washington, DC: The Police Foundation, 1989.

The Baltimore Community Policing Experiment

Award No. 86-IJ-CX-0003

Original Investigators:

Antony Michael Pate Sampson O. Annan

Police Foundation 1001 22nd Street NW, Suite 200 Washington, D.C. 20037

(Original) Documentation Produced by

Ugo A Colella James L Peterson

Sociometrics Corporation

1st ed., 1990

Distributed by

Data Resources Program of the National Institute of Justice

Sociometrics Corporation 170 State Street, Suite 260 Los Altos, California 94022-2812 (415) 949-3282

TABLE OF CONTENTS

	Page
Summary	3
General Study Overview Study Identification Keywords Purpose of the Study Methods Summary of Contents Geographic Coverage File Structure Reports and Publications	5 5 5 6 7 7 7 8
Data Completeness and Consistency Report	9
Codebook/Data Collection Instrument	17

SUMMARY

This study investigated the effects of foot patrol and ombudsman policing on perceptions of the incidence of crime and community policing practices in general. Data collected at Wave 1 measured perceptions of crime and community policing practices before the two new policing programs were introduced (N=921, 229 variables). Follow-up data (Wave 2) were collected approximately one year later (N=636, 218 variables). Data at Wave 2 were to measure the effects of the new policing practices on perceptions of the incidence of crime and community policing practices generally.

GENERAL STUDY OVERVIEW

Source: Pate, A.M., & Annan, S. O. (1989). The Baltimore community policing experiment: Summary report (Draft report submitted to the National Institute of Justice). Washington, DC: Police Foundation.

Study Identification

The Baltimore Community Policing Experiment

Antony Michael Pate and Sampson O. Annan

Police Foundation, Washington, DC

Award No. 86-IJ-CX-0003

Key Words

Community policing, foot patrol, ombudsman policing, police intervention program.

Purpose of the Study

The purpose of this study was to examine the effects of foot patrol and ombudsman policing on perceptions of the incidence of crime and community policing practices in general. The following research questions are addressed by the data:

- 1. What is the effect of foot patrol and ombudsman policing on perceptions of police presence and effectiveness?
- 2. What effect do foot patrol and ombudsman policing have on perceptions of disorder, property and personal crime, and the likelihood of crime in general?
- 3. To what extent do foot patrol and ombudsman policing affect feelings of safety?
- 4. What effect do foot patrol and ombudsman policing have on crime avoidance behaviors and the use of crime prevention devices?
- 5. To what extent do foot patrol and ombudsman policing contribute to familiarity with neighbors and perceptions of cohesion and satisfaction within neighborhoods?
- 6. What effect do foot patrol and ombudsman policing have on victimization and awareness of victimization?

Page 6 ICPSR 9401

Sources of Information

Data were collected from questionnaires administered to residents of two communities within Baltimore.

Sample

A multi-stage process was used to select neighborhoods, areas, and households for interview. First, two areas of Baltimore were selected that represented contrasting socioeconomic situations. One area was located in the southeast section of Baltimore. This section of the city comprised rowhouses and was inhabited by immigrants from Central Europe and Greece. Most residents had lived there several years, and few children were present. The second area selected was in the northwest part of the city. This section consisted of single-unit homes inhabited by middle-class African-Americans. Many young children were present. Within each area, three neighborhoods (matched on the basis of size, number of units, and recorded crime) were selected. Each neighborhood (with 500-600 households spread over 16 square blocks) was randomly assigned to receive either foot patrol, ombudsman policing, or no new police program. Both foot patrol and ombudsman policing consisted of the assignment of police officers to identify and address the most pressing problems in particular neighborhoods. The difference between the two was the method of addressing the problems of a neighborhood. Foot patrol consisted of officers patrolling neighborhoods on foot and determining the extent of criminal activity. Ombudsman policing was implemented by a police officer going door-to-door and inquiring about the extent of criminal activity.

After households in each neighborhood were enumerated, households were randomly selected for interview. Within each household, one individual aged 18 or older was randomly selected and interviewed. Wave 1 of the survey was designed to yield 200 interviews in each of the six neighborhoods (thereby creating an initial sample size of 1,200). Due to refusals and vacancies, the initial sample was actually 921. During Wave 2, one year later, attempts were made to reinterview those same individuals. The final analytical sample consisted of 636 persons who were interviewed at both waves.

Response Rates

In the first Wave, 921 of 1,200 eligible respondents were interviewed, for a response rate of 77%. For the second Wave, 636 interviews were completed out of 921 possible, a follow-up rate of 69%.

Dates of Data Collection

Data were collected in two waves. Wave 1 was conducted in the spring of 1986, prior to the introduction of foot patrol and ombudsman policing practices. Wave 2 was conducted just over one year later (July 1987) to test changes induced by the experimental police practices.

Special Characteristics of the Study

This study evaluates a police intervention program implemented in two different, yet comparable, communities. The data set contains information collected in two waves, with one year separating the two waves. The first wave is a pretest conducted prior to the introduction of the new police practices. The second wave is a post-test designed to measure change(s) induced by the experimental procedures. The data set comprises two files: Wave 1 data (N=921) and Wave 2 data (N=636).

Description of Variables

Data were collected from 18-page and 20-page questionnaires at Waves 1 and 2, respectively. A total of 118 questions were asked at Wave 1, 133 questions were asked at Wave 2. The following demographic data were gathered: age, employment status, marital status, number of children under 18, race, sex, education, and household income. Other data collected concern perceptions of the incidence of various crimes, perceptions of police effectiveness and presence, types of crime prevention behaviors, and victimization history.

Unique characteristics of Wave 2 questionnaire. The Wave 2 instrument repeats most of the questions from wave 1, yet it is different from that at Wave 1 in two respects. First, fifteen questions are asked regarding the foot patrol and ombudsman policing efforts. Second, questions in Wave 2 are ordered differently from those in Wave 1.

Presence of Common Scales

None.

Unit of Observation

The unit of observation is the individual.

GEOGRAPHIC COVERAGE

The southeast and northwest sections of Baltimore.

FILE STRUCTURE

Data files (2): (1) Wave 1 data

(2) Wave 2 data

Unit: The individual

Variables: (1) Wave 1: 229

(2) Wave 2: 218

Page 8 ICPSR 9401

REPORTS AND PUBLICATIONS

Pate, A. M., & Annan, S. O. (1989). The Baltimore community policing experiment.— Summary report (Draft report submitted to the National Institute of Justice). Washington, DC: Police Foundation.

DATA COMPLETENESS REPORT

This report corresponds to the data file: DA9401.P1

Table 1: Distribution of Variables by Percentage of Missing	
Variable Name and Label Percent of	of Cases with ing Values
49.8% (114 of 229 variables) have 0% Missing Values	
6.6% (15 of 229 variables) have > 0% - 1% Missing Values	
0.0% (0 of 229 variables) have > 1% - 3% Missing Values	
3.9% (9 of 229 variables) have > 3% - 5% Missing Values	
0.0% (0 of 229 variables) have > 5% - 10% Missing Values	
0.0% (0 of 229 variables) have > 10% - 20% Missing Values	
2.2% (5 of 229 variables) have > 20% - 40% Missing Values	
V4 UNDOCUMENTED VARIABLE SEX2 SEX2 AGE2 AGE2 ORDER2 ORDER2 Q55 SEEN POLICE OFFICER IN AREA LAST WEEK	24.1% 29.2% 29.2% 29.2% 32.5%
37.6% (86 of 229 variables) have > 40% - 100% Missing Value	es
Q71A LOCKS INSTALLED IN HOME - LAST YEAR Q111 SPOUSE'S EMPLOYMENT STATUS Q53A POLICE SPECIAL VISITS TO HOMES Q53B POLICE SPECIAL PROGRAM IN AREA Q53C POLICE MORE CRIME IN AREA Q53E POLICE BUDGET CUTS Q53F POLICE OTHER REASON Q56 SEEN POLICE OFFICERS IN AREA PAST YEAR Q72A OUTDOOR LIGHTS INSTALLED - LAST YEAR Q85 WHO MADE THE CONTACT Q74A VALUABLES BEEN MARKED - LAST YEAR Q79A REPORTED TO THE POLICE - THIS AREA	43.3% 51.9% 67.1% 67.2% 67.2% 67.3% 67.3% 68.1% 72.2% 74.2% 74.8% 75.0%

Page 10 ICPSR 9401

Table 1 (continued)

		Percent of Cases with
Variable	e Name and Label	Missing Values
Q75A	WINDOWS OR BARS INSTALLED - LAST YEAR	75.4%
SEX3	SEX3	76.0%
ORDER3		76.0%
AGE3		76.1%
Q117	HOUSEHOLD INCOME UNDER/OVER	
Q82A	REPORTED ANY OTHER TO POLICE - THIS ARE	
Q80A	CONTACTED THE POLICE - THIS AREA	81.7%
	TIMERS BEEN INSTALLED - LAST YEAR	
Q90A	HOW MANY TIMES DID THIS HAPPEN	85.6%
Q90B1	HOW MANY TIMES DID THIS HAPPEN # IN CURRENT HOME	85.6%
Q90B2	# SOMEWHERE IN THIS AREA	85.6%
Q90B3	# SOMEWHERE IN THIS AREA # OUTSIDE THIS AREA	85.6%
090C	HOW MANY REPORTED TO POLICE	85.6%
Q81A	REPORTED TRAFFIC ACCIDENT - THIS AREA	85.9%
098A	HOW MANY TIMES DID THIS HAPPEN	87.8%
~	# IN THIS AREA	87.8%
	# OUTSIDE THIS AREA	87.9%
	HOW MANY OF THESE REPORTED TO POLICE	87.9%
083A	ASKED POLICE ANY OTHER INFOR - THIS ARE	89.5%
092A	ASKED POLICE ANY OTHER INFOR - THIS ARE HOW MANY TIMES DID THIS HAPPEN	89.9%
Q92B1	# IN CURRENT HOME	90.0%
Q92B2		90.0%
о́92ВЗ	# SOMEWHERE IN THIS AREA # SOMEWHERE OUTSIDE THIS AREA HOW MANY REPORTED TO POLICE	90.0%
092C	HOW MANY REPORTED TO POLICE	90.0%
		90.8%
SEX4	SEX4	90.9%
AGE 4	ORDER4 SEX4 AGE4 HOW MANY TIMES DID THIS HAPPEN # IN THIS AREA # SOMEWHERE OUTSIDE THIS AREA HOW MANY REPORTED TO THE POLICE	90.9%
096A	HOW MANY TIMES DID THIS HAPPEN	91.2%
096B1	# IN THIS AREA	91.2%
O96B2	# IN THIS AREA # SOMEWHERE OUTSIDE THIS AREA HOW MANY REPORTED TO THE POLICE HOW MANY TIMES DID THIS HAPPEN # IN CURRENT HOME	91.2%
096C	HOW MANY REPORTED TO THE POLICE	91.2%
088A	HOW MANY TIMES DID THIS HAPPEN	92.8%
088B1	# IN CURRENT HOME	92.8%
	# SOMEWHERE IN CURRENT AREA	92.8%
Q88B3		92.9%
Q88C	HOW MANY REPORTED TO POLICE	92.9%
086A	HOW MANY TIMES	93.5%
Q86B2	# SOMEWHERE IN AREA	93.6%
Q86C	HOW MANY REPORTED TO POLICE	93.6%
Q86B1	# IN CURRENT HOME	93.7%
Q86B3	# OUTSIDE THIS AREA	93.7%
Q104A	HOW MANY TIMES DID THIS HAPPEN	93.8%
~		

Table 1 (continued)

______ Percent of Cases with Variable Name and Label Missing Values ______ O104B1 # IN THIS AREA 93.8% Q104B2 # OUTSIDE THIS AREA 93.8% Q104C HOW MANY REPORTED TO POLICE Q94A HOW MANY TIMES DID THIS HAPPEN 93.8% 95.1% Q94B1 # IN THIS AREA 95.1% Q94B2 # OUTSIDE THIS AREA 95.1% 094C HOW MANY REPORTED TO POLICE 95.1% Q100C HOW MANY REPORTED TO POLICE 95.4% Q100A HOW MANY TIMES DID THIS HAPPEN Q100B1 # IN THIS AREA 95.7% 95.7% Q100B2 # OUTSIDE THIS AREA 95.7% Q102A HOW MANY TIMES DID THIS HAPPEN 97.2% Q102B1 # IN THIS AREA 97.2% Q102B2 # OUTSIDE THIS AREA 97.3% O102C HOW MANY REPORTED TO POLICE 97.3% ORDER5 ORDER5 97.5% SEX5 AGE5 SEX5 97.6% AGE5 97.7% Q106A HOW MANY TIMES DID THIS HAPPEN 98.9% Q106B1 # IN CURRENT HOME 98.9% Q106B2 # SOMEWHERE IN THIS AREA 98.9% Q106B3 # SOMEWHERE OUTSIDE THIS AREA 98.9% Q106C HOW MANY REPORTED TO POLICE 98.9% ORDER6 ORDER6 99.0% SEX6 AGE6 99.2% SEX6 99.2% AGE 6 ORDER7 ORDER7 99.5% SEX7 SEX7 AGE7 AGE7 99.7% 99.7% ORDER8 ORDER8 99.8% SEX8 SEX8 100.0% AGE8 AGE8 100.0%

*Variables individually listed only if greater than 5% missing values.

Data does not contain skip patterns or skip patterns are not reflected in the data as coded.

DATA COMPLETENESS REPORT

This report corresponds to the data file: DA9401.P2

Table 2: Distribution of Variables by Percentage of Missing Values*	
Variable Name and Label Percent of Cases w (Total cases=636) Missing Values	
57.3% (125 of 218 variables) have 0% Missing Values	
0.5% (1 of 218 variables) have > 0% - 1% Missing Values	
3.7% (8 of 218 variables) have > 1% - 3% Missing Values	
0.0% (0 of 218 variables) have > 3% - 5% Missing Values	
0.0% (0 of 218 variables) have > 5% - 10% Missing Values	
0.0% (0 of 218 variables) have > 10% - 20% Missing Values	
0.9% (2 of 218 variables) have > 20% - 40% Missing Values	
V4 UNDOCUMENTED VARIABLE 29.9% Q55 SEEN POLICE OFFICER IN AREA LAST WEEK 39.0%	
37.6% (82 of 218 variables) have > 40% - 100% Missing Values	
Q71A LOCKS INSTALLED IN HOME - LAST YEAR 45.3% Q111 SPOUSE'S EMPLOYMENT STATUS 51.1% Q53A POLICE SPECIAL VISITS TO HOMES 61.5% Q53B POLICE SPECIAL PROGRAM IN AREA 61.5% Q53C POLICE MORE CRIME IN AREA 61.5% Q53D POLICE LESS CRIME IN AREA 61.5% Q53B POLICE BUDGET CUTS 61.5% Q53F POLICE OTHER REASON 61.5% Q53F POLICE OTHER REASON 61.5% Q56 SEEN POLICE OFFICERS IN AREA PAST YEAR 73.6% Q75A WINDOWS OR BARS INSTALLED - LAST YEAR 73.9% Q74A VALUABLES BEEN MARKED - LAST YEAR 74.5% Q72A OUTDOOR LIGHTS INSTALLED - LAST YEAR 75.3% QN2 # TIMES OFFICER COME TO HOUSE 75.6% QN3 WHEN WAS FIRST VISIT 75.6%	
QN4 ANYONE ELSE MENTION PROBLEMS 75.8%	===

Page 14 ICPSR 9401

Table 2 (continued)

=======		=======================================
		Percent of Cases with
Variable	Name and Label	Missing Values
079A	REPORTED TO THE POLICE - THIS AREA WHO MADE THE CONTACT CONTACTED THE POLICE - THIS AREA REPORTED ANY OTHER TO POLICE - THIS ARE TIMERS BEEN INSTALLED - LAST YEAR WHAT PROBLEMS MENTIONED - 1 HOW INTERESTED WAS OFFICER HOW HELPFUL WAS OFFICER HOW POLITE WAS OFFICER ANYTHING DONE ABOUT PROBLEMS REPORTED TRAFFIC ACCIDENT - THIS AREA HOW MANY TIMES DID THIS HAPPEN # IN THIS AREA	81 0%
085	WHO MADE THE CONTACT	81 3%
Q80A	CONTACTED THE POLICE - THIS AREA	82 7%
0824	REPORTED ANY OTHER TO POLICE - THIS ARE	83 2%
0734	TIMERS BEEN INSTALLED - LAST YEAR	84 3%
Q7511	WHAT DROBLEMS MENTIONED = 1	86 38
ON6	HOW INTERESTED WAS OFFICER	86 5%
ON7	HOW HELDEIL WAS OFFICER	86 5%
ON8	HOW DOLLTE WAS OFFICER	86 5%
OM0	ANYTHING DONE AROUT DEORLEMS	86 5%
QN 2 Q 2 1 7	DEDUDATED ADOUT EVORUME - ARTIC YOLY	97 69
Q01A	HOM MANA ALMES DID ARIS HADDEN	87.6%
Q20A	# IN THIS ADEN	87.6%
Q98B3	# OUTSIDE THIS AREA	87.6%
Q90BZ	H OUISIDE INIS AREA	87.6%
ONED	MUAT DDODIEMS MENTIONED 2	87.9%
QN3B	MUNICEROLD INCOME INDED OVER	88.4%
O002	HOW MANY TIMES DID THIS HADDEN	89.8%
Q90A	H IN CURRENT HOME	89.8%
Q90B1	# IN CURRENT HOME	89.8%
Q90B2	# OUTSIDE THIS AREA HOW MANY OF THESE REPORTED TO POLICE WHAT PROBLEMS MENTIONED - 2 HOUSEHOLD INCOME UNDER/OVER HOW MANY TIMES DID THIS HAPPEN # IN CURRENT HOME # SOMEWHERE IN THIS AREA # OUTSIDE THIS AREA HOW MANY REPORTED TO POLICE WHO RESPONSIBLE FOR ACTION HOW SATISFIED WITH ACTION HOW MANY TIMES DID THIS HAPPEN # IN CURRENT HOME # SOMEWHERE IN THIS AREA # SOMEWHERE OUTSIDE THIS AREA HOW MANY REPORTED TO POLICE ASKED POLICE ANY OTHER INFOR - THIS ARE HOW MANY TIMES DID THIS HAPPEN # IN THIS AREA	89.8%
Q90E3	# OUISIDE INIS AREA	89.8%
Q90C	HUN DECONICIDIE FOR ACTION	90.7%
QNIU ONIII	WHO RESPONSIBLE FOR ACTION	90.78
ONII	HOW SALISFIED WITH ACTION	90.7%
Q92A	H IN CURRENT HOME	91.0% 91.0%
Q92B1	# IN CURRENT HOME	91.0%
Q92B2	# SOMEWHERE OFFICE BILLS ADEA	91.06
Q92B3	# SUMEWHERE OUISIDE IHIS AREA	91.0% 91.0%
Q92C	HOW MANY REPORTED TO POLICE	91.2%
Q83A	ASKED POLICE ANY OTHER INFOR - THIS ARE	91.26
Q96A	# IN THIS AREA	92.0% 92.0%
Q96BI	# IN IHIS AREA	92.0%
Q96B2	# IN THIS AREA # SOMEWHERE OUTSIDE THIS AREA HOW MANY REPORTED TO THE POLICE HOW MANY TIMES DID THIS HAPPEN	92.0%
Q96C	HOW MANY REPORTED TO THE POLICE	92.0%
Q88A	HOW MANY TIMES DID THIS HAPPEN	94.0%
Q88B1	# IN CURRENT HOME	94.0%
Q88B2	# SOMEWHERE IN CURRENT AREA	94.0%
Q88B3	# OUTSIDE THIS AREA	94.0%
Q88C	HOW MANY REPORTED TO POLICE	94.0%
Q94A	HOW MANY TIMES DID THIS HAPPEN	94.5%
Q94B1	# IN THIS AREA	94.7%
Q94B2	# OUTSIDE THIS AREA	94.7%

Table 2 (continued)

______ Percent of Cases with Variable Name and Label Missing Values ______ HOW MANY REPORTED TO POLICE 94.7% Q104A HOW MANY TIMES DID THIS HAPPEN 94.8% Q104B1 # IN THIS AREA 95.0% Q104B2 # OUTSIDE THIS AREA Q104C HOW MANY REPORTED TO POLICE 95.0% 95.0% Q100A HOW MANY TIMES DID THIS HAPPEN 95.3% Q100B1 # IN THIS AREA 95.3% Q100C HOW MANY REPORTED TO POLICE 95.3% Q100B2 # OUTSIDE THIS AREA 95.4% Q86A HOW MANY TIMES
Q86B1 # IN CURRENT HOME 96.2% 96.2% Q86B2 # SOMEWHERE IN AREA 96.2% Q86B3 # OUTSIDE THIS AREA 96.2% Q86C HOW MANY REPORTED TO POLICE 96.2% O102A HOW MANY TIMES DID THIS HAPPEN 97.5% Q102B1 # IN THIS AREA 97.5% Q102B2 # OUTSIDE THIS AREA Q102C HOW MANY REPORTED TO POLICE 97.5% 97.5% QN12 WHY DISSATISFIED 99.4% Q106A HOW MANY TIMES DID THIS HAPPEN 99.7% Q106B1 # IN CURRENT HOME 99.7% Q106B2 # SOMEWHERE IN THIS AREA 99.7% Q106B3 # SOMEWHERE OUTSIDE THIS AREA 99.7% Q106C HOW MANY REPORTED TO POLICE I10 STREET ADDRESS 99.7%

______ *Variables individually listed only if greater than 5% missing values. Data does not contain skip patterns or skip patterns are not reflected in the data as coded.

100.0%

BALTIMORE POLICE EFFECTIVENESS PROJECT CITIZENS' ATTITUDE SURVEY WAVE 1 VERSION

RESPONDENT SELECTION TABLES

A-1	D-5	(12)
B-2	E-6	
B-3	E-7	
C-4	F-8	

POLICE FOUNDATION WASHINGTON, D.C.

Page 18 ICPSR 9401

RESPONDENT SELECTION TABLES

SELEC	TION TABLE A	SELECTI	ON TABLE B1
If the number of eligible persons is	Interview the person you assigned the number:	If the number of eligible persons is	Interview the person you assigned the number:
1	1	1	1
2	1	2	1
3 4	1 1	3 4	1 1
5	1	5	2
6 or more	1	6 or more	2
SELECT	TION TABLE B2	SELEC'	FION TABLE C
	Interview the person you assigned the number:	If the number of eligible persons is	Interview the person you assigned the number:
1	1	1	1
2	_ 1	2	1
3	1	3	2
4	2	4	2
5	2	5	3
6 or more	2	6 or more	3
SELECTI	ON TABLE D	SELECT	FION TABLE E1
	Interview the person you assigned the number:	If the number of eligible persons is	Interview the person you assigned the number:
1	1	1	1
2	2	2	2
3	2	3	3
4	3 4	4	3
6 or more	4	6 or more	5
SELECTIO	ON TABLE E2	SELECT	FION TABLE F
	Interview the person you assigned the number:	If the number of eligible persons is	Interview the person you assigned the number:
1			
	1	1	1
2	1 2	1 2	1 2

6 or more

6 or more

Page 20 ICPSR 9401

Hello, my name is _____ and I work for a national research company in Washington, D.C., [SHOW I.D. CARD].

We recently mailed a letter from the Mayor to this household about a survey we are doing to find out about the problems people might be having in this area and what they think can be done to improve the quality of life around here. The information you give us will help develop programs to address these problems. Everything you tell us will be kept strictly confidential and it will be used only to prepare a report in which no one's answers will ever be identified. Your participation is voluntary but your cooperation will be very helpful.

To be sure that we have a good idea of the opinions of everyone in this area, I have been given a very strict method of selecting the person I talk with in any household. First, how many people 18 years or older live in this household?

_____ # OF ADULTS 18 YEARS OR OLDER (13)

Okay, starting with the oldest male, please tell me the first name and age of all the males who are 18 years or older. (NOW LIST ALL MALES) Then, please. do the same for females, starting with the oldest one.

[LIST THE FIRST NAME, SEX AND AGE OF ALL PERSONS 18 YEARS OLD AND OLDER WHO LIVE IN THIS HOUSEHOLD IN THE TABLE BELOW. ASSIGN THE NUMBER "1" TO THE OLDEST MALE, "2" TO THE SECOND OLDEST MALE, ETC. THEN ASSIGN CONTINUOUS NUMBERS TO THE FEMALES. LOOK AT THE SELECTION TABLE TO FIND OUT WHO IS TO BE INTERVIEWED.]

LINE#	NAMES OF 19 YEARS	PERSONS OR OLDER	SEX	AGE	ASSIGNED NUMBER	CHECK RESPONDENT
1						(14)(15-16)(17)
2						(18)(19-21)(22)
3						(23)(24-26)(27)
4						(28)(29-30)(31)
5						(32)(33-34)(35)
6						(36)(37-38)(39)
7						(40)(41-42)(43)
8						(44)(45-45)(46)

Okay, according to my instructions, I am supposed to talk with

_____ [IF OTHER THAN THE CONTACT PERSON, ASK:] Is he/she
here now? [READ R NAME]

[IF SELECTED RESPONDENT IS OTHER THAN THE FIRST PERSON CONTACTED, MAKE ARRANGEMENTS TO INTERVIEW THE PERSON SELECTED.]

	TIME INTERVIEW BEGAN A.	M. / P.M.	
Q1.	. First, I have a few questions about this part of Baltim How long have you lived at this address?	ore.	
	YEARS MONTHS	(47-48)	(49-50)
	DON'T KNOW	. 8888	
Q2.	. Before you moved here, did you live somewhere else in t [SHOW MAP], some- where else in the city of Baltimore, outside of the city of Baltimore or have you always liv	somewhere	
	SOMEWHERE IN THIS AREA. SOMEWHERE IN THIS CITY. OUTSIDE OF THIS CITY. ALWAYS LIVED HERE. DON'T KNOW.	. 2 . 3 4	(51)
Q3.	. Do you own or rent your home?		
	OWN (INCLUDES STILL PAYING)	. 2	(52)
Q4.	In general, in the past year, would you say this area h become a better, place to live, gotten worse, or stayed about the same?		
	BETTER	1	(53)
Q5.	. All things considered, what do you think this area will like a year from now? Will it be a better place to liv have gotten worse, or stayed about the same?		
	BETTER	1	(54)
Q6.	. Some people feel the area they live in is a real home t them, a place where they have roots. Other people thin of their area as just a place to live. Which comes closest to how you feel about this area? Is it a	k	
	REAL HOME, OR		(55)

Page 22 ICPSR 9401

	REFUSED	. 9	
Q7.	In some areas people do things together and help each other. In other areas people mostly go their own way. I general, what kind of area would you say this is, is it mostly one where people help each other, or one where people go their own way?	'n	
	HELP EACH OTHER	1	(56)
Q8.	On the whole, how do you feel about this area as a place to live? Are you		
	<pre>very satisfied,somewhat satisfied,somewhat dissatisfied, orvery dissatisfied?</pre>	. 3 . 2 1	(57)
Q9.	How easy is it to tell a stranger on your block from someone who lives here? Is it		
	very difficult,somewhat difficult,somewhat easy, orvery easy?	. 4 . 2 . 1 . 8	(58)
Q10.	How many people on your block do you know well enough to ask a favor of? Would you say	ı	
	almost all of them,	. 3 2 . 1	(59)
in th	I am going to read a list of things that may be happening his area. After I read each one, please tell me whether think it is a big problem, some problem, or no problem her his area.		
	BIG SOME PROBLEM PROBLEM	_	DON'T KNOW
Q11.	The first one is dirty streets and sidewalks in this area?	1	8 (60
	[PROMPT AS NECESSARY: Do you think that is a big problem, some problem, or no problem in this area?]		
Q12.	Police not making enough contact with	1	0 (61

Q13.	Groups of people hanging around on corners or in streets?	3	2	1	8	(62)
Q14.	Beggars or panhandlers?	3	2	1	8	(63)
Q15.	People saying insulting things or bothering people as they walk down the street?	3	2	1	8 (64-	-65)
Q16.	Abandoned houses or other empty buildings in this area?	3	2	1	8	(66)
Q17.	Truancy, that is, kids not being in school when they should be?	3	2	1	8	(67)
Q18.	People drinking in public places like on corners or in streets?	3	2	1	8	(68)
Q19.	People being attacked or beaten up by strangers?	3	2	1	8	(69)
Q20.	People being robbed or having their money, purses or wallets taken?	3	2	1	8	(70)

Please tell me if the following statements about you and people in this area are mostly true or mostly false.

	MOSTLY	MOSTLY	DON'T		
	TRUE	FALSE	KNOW	REF	USED
Q21.	If I were sick, I could count on my neighbors to shop for me at the supermarket, go to the drug store, etc 1	2	8	9	(71)
	[PROMPT AS NECESSARY: Would you say that is mostly true or mostly false?]				
Q22.	When I'm away from home, I can count on some of my neighbors to keep their eyes open for possible trouble	2	8	9	(72)
Q23.	If I had to borrow about \$25 for an emergency, I could turn to one of my neighbors	2	8	9	(73)
Q24.	In many cases, calling the police to report something I saw happen in this area is not worth the hassle of getting involved	2	8	9	(74)
Q25.	The people in this area work together to solve problems	2	8	9	(75)

Page 24 ICPSR 9401

Q26.	There is very little my neighbors and I can do to change things)
Q27.	If people take some basic precautions they can reduce their chances of becoming a crime victim)
Q28.	Do any of your immediate relatives live in this area [SHOW MAP IF NECESSARY]?	
	YES	
Q29.	Do any of your good friends live in this area?	
	YES	
Q30.	How much crime is there in this area. Would you say a lot, some, only a little or none?	
	A LOT	
Q31.	In the past year has the amount of crime in this area increased, decreased, or stayed about the same?	
	INCREASED	
Q32.	How safe do you feel walking alone in this area [SHOW MAP] at night? Do you feel	
	very safe. 4 (82-83) somewhat safe. 3 somewhat unsafe, or 2 very unsafe? 1 DON'T GO OUT AT NIGHT. 7 DON'T KNOW 8	
Q33.	How about during the day? How safe do you feel when you are walking alone in this area during the day? Do you feel	
	very safe. 4 (84) somewhat safe. 3 somewhat unsafe, or. 2 very unsafe? 1 DON'T GO OUT BY MYSELF. 7 DON'T KNOW. 8	
Q34.	In this area, how likely is it that someone will harm you in the coming year? Is it	

	very likely somewhat likely somewhat unlikely, very unlikely? DON'T KNOW	or		 	3 2 . 1	(85)
Q35.	If you were outside in thi someone would try to rob o					
	<pre>very likely somewhat likely somewhat unlikely, very unlikely? DON'T KNOW</pre>	or		 	3 2 . 1	(86)
Q36.	How likely is it that a ca night would be broken into			et in th	iis area	at
	very likely somewhat likely somewhat unlikely, very unlikely? DON'T KNOW	or		 	3 2 . 1	(87)
Q37.	Is there any place in this alone either during the da			d be afr	aid to	go
	YES				. 2	(88)
	I'd like to ask you a few q n this area [SHOW MAP IF NE		bout thing	s that m	night wo	rry
How w	orried are you that:			NOT		
		VERY WORRIED	SOMEWHAT WORRIED	WORRIED		D0N'T KNOW
Q38.	Someone will try to rob yo or steal something from yo while you are outside in this area?		2	1	7	8 (89)
	[PROMPT AS NECESSARY: Are very worried, somewhat wor or not worried at all?]					
Q39.	Someone will try to attack or beat you up while you a outside in this area?	re	2	1	7	8 (90)
Q40.	Someone will try to break into your home while no on is here?		2	1	7	8 (91)

Page 26 ICPSR 9401

Q41.	How about when someone is home, how worried are you that someone will try to break into your home while someone is here?)
Q42.	Someone will try to steal or. damage your car in this area?)
Q43.	When it comes to the prevention of crime in this area, do you feel that it's more the responsibility of the residents or more the responsibility of the police?	
	RESIDENTS. 3 (94) POLICE. 1 BOTH. 2 OTHER (SPECIFY) 4 DON'T KNOW. 8	
Q44.	In the past year, have your heard or read about a neighborhood block watch program in this area?	
	YES	
Q45.	How successful do you think a neighborhood watch program is in reducing crime? Would you say it is very successful, somewhat successful, somewhat unsuccessful, or very unsuccessful?	
	VERY SUCCESSFUL. 4 (96) SOMEWHAT SUCCESSFUL. 3 SOMEWHAT UNSUCCESSFUL. 2 VERY UNSUCCESSFUL. 1 DON'T KNOW. 8	
Q46.	Now, let's talk about the police in this area. How good a job do you think they are doing to prevent crime? Would you say they are doing a	
	very good job. 5 (97-98) good Job, 4 fair job, 3 poor job, or. 2 very poor job; 1 DON'T KNOW. 8	
Q47.	How good a job do you think the police in this area are doing in helping people out after they have been victims of crime? Would you say they are doing a	
	very good Job. 5 (99) good job, 4 fair job , 3 poor job, or 2 very poor job? 1 DON'T KNOW 8	

Q48.	How good a job are the police in this area doing in keeping order on the streets and sidewalks? Would you say they are doing a
	very good job. 5 (100) good job. 4 fair job , 3 poor job, or. 2 very poor job ? 1 DON'T KNOW. 8
Q49.	In general, how polite are the police in this area when dealing with people around here? Are they
	very polite. 4 (101) somewhat polite. 3 somewhat impolite, 2 very impolite? 1 DON'T KNOW 8
Q50.	In general, how helpful are the police in this area when dealing with people around here? Are they
	very helpful, 4 (102) somewhat helpful, 3 not very helpful, or. 2 not helpful at all? 1 DON'T KNOW 8
Q51.	In general, how fair are the police in this area when dealing with people around here? Are they
	very fair. 4 (103) somewhat fair. 3 somewhat unfair, or. 2 very unfair? 1 DON'T KNOW. 8
Q52.	During the past year, do you think the number of police officers working In this area [SHOW MAP] has increased, decreased or remained the same?
	INCREASED
	DON'T KNOW
Q53.	[IF INCREASED OR DECREASED] Why do you think there was this (increase/decrease)? [DON'T READ LIST. CIRCLE ALL THAT APPLY]
	a. POLICE MAKING SPECIAL VISITS TO HOMES 1 (105 b. SPECIAL PROGRAM/EXPERIMENT IN THE AREA 1 (106 c. BECAUSE OF MORE CRIME IN THE AREA
	e. BUDGET CUTS

Page 28 ICPSR 9401

	DON'T KNOW	
Q54.	Have you seen a police officer in this area within the last 24 hours?	
	YES	.10)
	NO	
Q55.	What about within the last week? Have you seen a police office in this area?	r
	YES	
	NO	
Q56.	Have you seen any police officers in this area in the past year	:?
	YES	.3-114)
Q57.	What was the police officer doing? [DON'T READ LIST. PROBE: We lse was the police officer doing? CIRCLE ALL THAT APPLY]	Ihat
	a. DRIVING BY. 1 b. WALKING BY. 1 c. TALKING WITH CITIZENS. 1 d. GIVING A TICKET. 1 e. MAKING ARREST. 1 f. CONDUCTING ROAD CHECKS. 1 g. SITTING IN A PARKED CAR. 1 h. GOING TO A NEIGHBOR'S HOME. 1 i. OTHER	(115) (116) (117) (118) (119) (120) (121) (122) (123)
Q58.	Do you think the number of police officers patrolling in this a is adequate for protecting people, or should there be more or l patrolling here?	
	MORE	(124)
Q59.	Do you know any of the police officers who work in your neighborhood well enough to talk to them?	
	YES	(125)

Q60. In the past year have the police come to your door to ask about problems in this area or to give you information about crime?

YES.								 								1	(126)	
NO																2		
DON'T	Κľ	4Or	J.	_	_	_	_		_	_		_		_		8		

Now, am going to read you another list of some things that may be happening in this area. After I read each one, please tell me whether you think it is a big problem, some problem, or no problem here in this area.

		BIG PROBLEM	SOME PROBLEM	NO PROBLEM	DON'T KNOW
Q61.	Vacant lots filled with trash and junk?	3	2	1	8 (127)
	[PROMPT AS NECESSARY: Do you think that is a big problem, some problem or no problem here in this area?]				
Q62.	People breaking windows of buildings?	3	2	1	8 (128)
Q63.	Graffiti, that is writing or painting on walls or buildings?	3	2	1	8 (129)
Q64.	People breaking in or sneaking into homes to steal things?	3	2	1	8 (130)
Q65.	Cars being vandalizedthings like windows or radio antennas being broken?	3	2	1	8 (131)
Q66.	Cars being stolen?	3	2	1	8 (132)
Q67.	Gangs	3	2	1	8 (133)
Q68.	Sale or use of drugs in public places?	3	2	1	8 (134)
Q69.	Rape or other sexual attacks	3	2	1	8 (135)

The next few questions are about things that some people might do for protection from crime. Please tell me whether any of the following have been done In this home.

* IF YES, ASK: Was that within the last year?

DON'T DON'T
* YES NO KNOW YES NO KNOW

Q71. Have any special locks been

Page 30 ICPSR 9401

	installed in this home for security reasons?1	L				2 8 (137-138)
Q72.	Have any special outdoor lights been installed here to make it easier to see what's going on outside your home?1	L				2 8 (141-142)
Q73.	Have any timers been installed for turning your lights on and off at night?	L	2 8 (143-144)			2 8 (145-146)
Q74.	Have any valuables here been marked with your name or some numbers?	L	2 8 (147)			2 8 (148-149)
Q75.	Have special windows or bars been installed for protection?	L	2 8 (150)	Q75a.	1	2 8 (151-152)

The next questions are about some things people might do when they go out after dark. Now, think about the last time you went out in this area after dark.

		YES	NO	NEVER GO OUT	DON'T KNOW
Q76.	Did you go with someone else to avoid crime?	. 1	2	3	8 (153)
Q77.	The last time you went out after dark in this area, did you stay away from certain streets or areas to avoid crime?	. 1	2	3	8 (154)
Q78.	When you last went out after dark in this area, did you stay away from certain types of people to avoid crime?	. 1	2	3	8 (155)

Now, I would like to ask you about any contact you may have had with the city police in the last year. In the last year have you. \cdot

* IF YES, ASK: Did (this/any of these) happen in this area?

				*	YES	NO	DON'T KNOW		YES	NO	DON'T KNOW
Q79.	Reported a	crime to	o the	police?	. 1	2 (156)	8	Q79a.		2 157-1	

Q80.		cted the police about hing suspicious?1 2 8 Q80a. 1 (159-160)	2 8 161-162)	
Q81.	report	~	2 8 165-166)	
Q82.		~	2 8 168-169)	
Q83.		~	2 8 171-172)	
Q84.		e past year, have you had any (other) contact with th ich you had a conversation?	e police	
		YES	2)
Q85.	Who ma	ade the contact? Was it made by		
		you [THE RESPONDENT], or	2	5)
to you year.	ı perso Pleas	d like to ask you about some things which may have ha onally or or others living in your household in the pse think carefully about each one and tell me about inot you considered it serious.	ast	
	In the	e past year has anyone broken into your home or garag hing?	e to	
		YES	1 (176) 2 8	
	86a.	How many times did this happen?		
		# OF TIMES	<u>(177)</u>	
	86b.	Did this (How many of these) happen(ed) at the home you are CURRENTLY living in, somewhere in this area, or outside in this area? (SHOW MAP)		

Page 32 ICPSR 9401

		# IN CURRENT HOME	(178) (179) (180)
86c.		is [How many of these were] reported to the police?	
		# REPORTED TO THE POLICE	(181)
Q87.		you heard of this happening to anyone (else) in this arg this past year?	ea
		YES	(182)
Q88.	break :	than that,) have you found any sign that someone TRIED into your home, garage, or another building on your proal something in the past year?	
		YES	(183)
	Q88a.	[SKIP TO Q89] How many times did this happen?	
		# OF TIMES	(184)
	Q88b.	Did this (How many of these) happen(ed) at the home you're CURRENTLY living in, somewhere in this area, or somewhere outside this area?	
		# IN CURRENT HOME	(185) (186) (187)
	Q88c.	Was this (How many of these were) reported to the police?	
		# REPORTED TO POLICE	(188)
Q89.		ou heard of this happening to anyone (else) in this are the past year?	a
		YES	189-190
Q90.	During	the past year has anything been stolen from your yard	or

	the ar	ea right around your home? [NOT A MOTOR VEHICLE.]	
		YES	1)
	Q90a.	How many times did this happen?	
		# OF TIMES	2)
	Q90b.	Did this (How many of these) happen(ed) at the home you're CURRENTLY living in, somewhere in this area, or outside this area?	
		# IN CURRENT HOME	4)
	Q90c.	Was this (How many of these were) reported to the police?	
		REPORTED TO POLICE.	7)
Q91.		rou heard of this happening to anyone (else) in this area the past year?	
		YES	8)
Q92.	(for e	ayone damaged or vandalized the house or building you live in example, by breaking windows or writing on the walls) during est year?	
		YES	9)
	Q92a.	How many times did this happen?	
		# OF TIMES	01)
	Q92b.	Did this (How many of these) happen(ed) at the home you're currently living in, somewhere in this area, or somewhere outside this area?	
		# IN CURRENT HOME	4)

Page 34 ICPSR 9401

		DON'T KNOW	3	
	Q92c.	Was this (How many of these were) reported to this	polic	e?
		# REPORTED TO THE POLICE		7-208)
Q93.		ou heard of this happening to anyone (else) in this a MAP] during the past year?	area	
		YES	2	(209)
Q94.		past year, did anyone steal or try to steal a car or that belonged to you or someone else in this househol		
		NO ONE OWNED A CAR OR TRUCK)	(210)
		YES		
		DON'T KNOW	3	
	Q94a.	Now many times did this happen?		
		# OF TIMES		(211)
	Q94b.	Did this (How many of these) happen(ed) in this area outside this area?	1,	
		# IN THIS AREA	_	(212) (213)
	Q94c.	Was this (How many of these were) reported to the po	olice?	
		# REPORTED TO THE POLICE		(214)
Q95.		ou heard of this happening to anyone (else) in this a the past year?	area	
		YES	2	(215)
Q96.	_	yone take anything from inside a car or truck, that bour someone else in this household, or try to steal a pof it.	_	ed
		NO ONE OWNED A CAR OR TRUCK)	(216)
		YES		

		DON'T KNOW
	Q96a.	How many times did this happen?
		# OF TIMES
	Q96b.	Did this (How many of these) happen(ed) in this area or somewhere outside this area?
		IN THIS AREA
	Q96c.	Was this (How many of these were) reported to the police?
		# REPORTED TO THE POLICE
Q97.		ou heard of this happening to anyone (else) in this area the past year?
		YES
Q98.		than that) did anyone deliberately damage a car or a truck belonged to you or someone else in this household?
		NO ONE OWNED A CAR OR TRUCK
		YES
		DON'T KNOW
	Q98a.	How many times did this happen?
		# OF TIMES
	Q98b.	Did this (How many of these) happen(ed) in this area or outside this area?
		# IN THIS AREA
	Q98c.	Was this (How many of these were) reported to the police?
		# REPORTED TO POLICE
Q99.	Have y	ou heard of this happening to anyone (else) in this area

during the past year?

Page 36 ICPSR 9401

		YES	29-230)
Q100.		g the past year did anyone steal, or try to steal a bicyc torcycle that belonged to you or someone else in your hold?	le
		NO ONE OWNED A BICYCLE OR MOTORCYCLE	(231)
	Q100a.	How many times did this happen?	
		# OF TIMES	(232)
	Q100b.	Did this (How many of these) happen(ed) in this area or somewhere outside this area?	
		# IN THIS AREA	(233) (234)
	Q100c.	Was this (How many of these were) reported to the police	?
		# REPORTED TO THE POLICE	(235)
Q101.		you heard of this happening to anyone (else) in this area g the past year?	
		YES	(236)
Q102.	from	e past year, has anyone taken or tried to take something you (or anyone in this household) by force or after tening you with harm?	
		YES	(237)
	Q102a	a. How many times did this happen?	
	~	# OF TIMES	(238)
	Q102	b. Did this (How many of these) happen(ed) in this area somewhere outside this area?	or

	# IN THIS AREA	(239) (240)
Q1020	C. Was this (How many of these were) reported to the police?	
	REPORTED TO THE POLICE	(241)
	your heard of this happening to anyone (else) in this during the past year?	
	YES	(242)
been v	e past year has anyone physically attacked you or actuonically with you in an argument or fight (or with anyone nousehold)?	
	YES	(243)
Q104a.	How many times did this happen?	
	# OF TIMES	(244-245)
Q104b.	Did this (How many of these) happen(ed) in this area somewhere outside this area?	or
	# IN THIS AREA	(246-247)
Q104c.	Was this (How many of these were) reported to the pol	ice?
	# REPORTED TO THE POLICE	(249-250)
	your heard of this happening to anyone (else) in this ag the past year?	area
	YES	(251)
	nyone sexually attacked you (or anyone in this househouded to, in the past year?	ld),
	YES	(252)

Page 38 ICPSR 9401

	[SKIP TO Q107]	
Q106a.	How many times did this happen?	
	# OF TIMES	(253)
Q106b.	Did this (How many of these) happen(ed) at the home you' currently living in, somewhere in this area or somewhere outside this area?	
	# IN CURRENT HOME	(254) (255) (256)
Q106c.	Was this (How many of these were) reported to the police?	
	# REPORTED TO THE POLICE	(257)
	you heard of this happening to anyone (else) in this area g the past year?	
	YES	(258)
	I'd like to ask you a few questions about yourself. In wwere you born?	hat
	YEAR REFUSED	(260-263
-	ou presently employed full-time, part-time, a homemaker, ployed? (IF OTHER, PROBE: What is that?]	or
	WORKING FULL-TIME 0 WORKING PART-TIME 1 HOMEMAKER 2 UNEMPLOYED 3 RETIRED 4 DISABLED 5 STUDENT 6 OTHER (SPECIFY) 7 DON'T KNOW 8 REFUSED 9	(264)
Q110. Are y	ou currently	
	marriedliving with someone as partnerswidoweddivorced,separated, ornever married?	(265)

	REFUSED	
Q111.	Is (your husband/wife/the person you live with) presently we full-time or part-time, homemaker, or unemployed? [IF OTHE PROBE: What is that person doing?]	
	WORKING FULL-TIME. 0 WORKING PART-TIME. 1 HOMEMAKER. 2 UNEMPLOYED. 3 RETIRED. 4 DISABLED. 5 STUDENT. 6 OTHER (SPECIFY) 7 DON'T KNOW. 8 REFUSED. 9	(266-267)
Q112.	How many people UNDER 18 years old live here?	
	# OF CHILDREN	(268)
0113.	What is your racial or ethnic background? Are you	
QII3.		
	black. 1 white. 2 hispanic , 3 asian/pacific islander. 4 american indian, or. 5 something else? (SPECIFY) 6 DON'T KNOW. 8 REFUSED. 9	(269)
Q114.	RESPONDENT SEX:	
	MALE	(270)
Q115.	What was the highest grade or year of school that you comple [CIRCLE HIGHEST]	eted?
	NONE. 1 ELEMENTARY SCHOOL. 2 SOME HIGH SCHOOL. 3 HIGH SCHOOL GRADUATE. 4 SOME COLLEGE. 5 COLLEGE GRADUATE [BACHELORS] 6 POST GRADUATE. 7 DON'T KNOW. 8 REFUSED. 9	(271)
Q116.	We also would like to have an idea about your household incomplete. Here is a card [GIVE CARD TO RESPONDENT] with some go categories on it. Please tell me which category includes you	eneral

total household income--what everyone here made together last

Page 40 ICPSR 9401

	? You don't have to give me the actual totalJust tell me correct letter.	
	A	72)
	"REFUSED" OR "DON'T KNOW"] Would you just indicate if it was r \$15,000 in 1985, or \$15,000 and over?	
	UNDER \$15,000	74)
	in case my supervisor wants to call and verify this rview could I please have your telephone number?	
[NUMBER] _		
	REFUSED	
CLOSING ST	'ATEMENT	
	very much, that completes the survey.	
TIME INTER	VIEW ENDED A.M./P.M.	
I	NTERVIEWER: I certify that I followed the procedures and rules in conducting this interview. (275-270	
SIGNED:	INTERVIEWER #:	

INTERVIEWER OBSERVATIONS AND REMARKS: FILL OUT THIS SECTION AS SOON AS YOU LEAVE THE HOUSEHOLD. I1. RESPONDENT'S FACILITY WITH ENGLISH: (277)INTERVIEW IN SPANISH. 4 12. RESPONDENT'S COOPERATIVENESS: (278)13. RESPONDENT'S INTEREST IN THE INTERVIEW: (279)NOT INTERESTED, HARD TO HOLD ATTENTION. 14. ACCURACY OF FACTUAL INFORMATION COLLECTED: (280)15. HOW SUSPICIOUS WAS THE PERSON WHO LET YOU IN? (281) SUSPICIOUS. . . . 16. HOW EASY WOULD IT BE FOR SOMEONE TO GET INTO THE HOME THROUGH A DOOR OR WINDOW? WOULD YOU SAY IT WOULD BE ... (282)17. TYPE OF DWELLING UNIT: (283)

Page 42 ICPSR 9401

		OTHER (SPECIFY)	٠	•	. 08	
I8.	NUMBER	R OF STORIES (FROM GROUND FLOOR UP):				
		1			. 2	(284)
19.	DO YOU	U SEE ANY BARS IN THE WINDOWS?				
		NO			. 1	(285-286)
I10.	CODE I	EXACT STREET ADDRESS APT.				

BALTIMORE POLICE EFFECTIVENESS PROJECT CITIZENS' ATTITUDE SURVEY WAVE 2 VERSION

POLICE FOUNDATION WASHINGTON, D.C.

Page 44 ICPSR 9401

INTRO	DDUCTION FOR DESIGNATED RESPONDENT	
compatalke I wou he/sh CONFI COME HOUSE	and I work for a national research any in Washington, D.C., [SHOW I.D. CARD]. About a year ago we ed to about how people feel about their neighborhood ald like to talk with him/her again for a few minutes to see how he feels now. [CONTACT DESIGNATED RESPONDENT AND CONTINUE WITH TIDENTIALITY STATEMENT. IF DESIGNATED IS UNAVAILABLE, ARRANGE TO BACK. BUT IF DESIGNATED RESPONDENT IS NO LONGER A MEMBER OF THE EHOLD DO NOT SELECT A NEW RESPONDENT, REFER THE CASE TO YOUR RVISOR.]	THE)
confi one's	like last year, all the information you give will be strictly idential and it will be used only to prepare a report in which ns answers will ever be identified. Your participation is volunt your cooperation is valuable.	
TIME	INTERVIEW BEGAN A.M./P.M.	
Q3.	First, I have a few questions about this part of Baltimore. Do own or rent your home?	you
	OWN (INCLUDES STILL PAYING). 1 RENT. 2 DON'T KNOW. 8 REFUSED. 9	(11)
Q4.	In general, in the past year, would you say this area has become better place to live, gotten worse, or stayed about the same?	ne a
	BETTER. 3 WORSE. 1 ABOUT THE SAME. 2 DON'T KNOW. 8	(12)
Q5.	All things considered, what do you think this area will be like year from now? Will it be a better place to live , have gotten worse, or stayed about the same?	
	BETTER. 3 WORSE. 1 ABOUT THE SAME. 2 DON'T KNOW. 8	(13)
Q6.	Some people feel the area they live in is a real home to them, place where they have roots. Other people think of the area as just a place to live. Which comes closest to how you feel about this area? Is it a	}
	real home, or	(14)

Q7.	In some areas people do things together and help each other. In other areas people mostly go their own way. In general, what kind of area would you say this is, is it mostly one where people help each other, or one where people go their own way?	
	HELP EACH OTHER. 2 (15) GO THEIR OWN WAY. 1 DON'T KNOW. 8	
Q8.	On the whole, how do you feel about this area as a place to live? Are you	
	very satisfied, 4 (16) somewhat satisfied, 3 somewhat dissatisfied, or. 2 very dissatisfied? 1 DON'T KNOW. 8	
Q9.	How easy is it to tell a stranger on your block from someone who lives here?	
	very difficult. 5 (17) somewhat difficult. 4 somewhat easy, or. 2 very easy? 1 DON'T KNOW 8 REFUSED 9	
Q10.	How many people on your block do you know well enough to ask a favor of? Would you say	
	almost all of them, 4 (18) quite a few. 3 one or two, or. 2 none ?. 1 DON'T KNOW. 8 REFUSED. 9	
area	I am going to read a list of things that may be happening in this . After I read each one, please tell me whether YOU think it is a problem, some problem, or no problem here in this area.	
	BIG SOME NO DON'T PROBLEM PROBLEM KNOW	
Q11.	The first one is dirty streets and sidewalks in this area?	L9)
	[PROMPT AS NECESSARY: Do you think that is a big problem, some problem, or no problem in this area?]	
Q12.	Police not making enough contact with residents?	20)
Q13.	Groups of people hanging around on corners or in streets?3 2 1 8 (2	21)

Page 46 ICPSR 9401

Q14.	Beggars or panhandlers?3	2	1	8 (22)
Q15.	People saying insulting things or bothering people as they walk down the street?	2	1	8 (23)
Q16.	Abandoned houses or other empty buildings in this area?3	2	1	8 (24)
Q17.	Truancy, that is, kids not being in school when they should be? 3	2	1	8 (25)
Q18.	People drinking in public places like on corners or in streets?3	2	1	8 (26)
Q19.	People being attacked or beaten up by strangers?3	2	1	8 (27)
Q20.	People being robbed or having their money, purses or wallets taken?3	2	1	8 (28)

Please tell me if the following statements about you and people in this area are mostly true or mostly false.

		MOSTLY TRUE	MOSTLY FALSE	DON'T KNOW	REFUSED
Q21.	If I were sick, I could count on my neighbors to shop for me at the super market , go to the drug store, etc		2	8	9 (29)
	[PROMPT AS NECESSARY: Would you say that is mostly true or mostly false?]				
Q22.	When I'm away from home, I can count on some of my neighbors to keep their eyes open for possible trouble		2	8	9 (30)
Q23.	If I had to borrow about \$25 for an emergency, I could turn to one of my neighbors	1	2	8	9 (31)
Q24.	In many cases, calling the police to report something I saw happen in this area is not worth the hassle of getting involved		2	8	9 (32)
Q25.	The people in this area work together to solve problems		2	8	9 (33)
Q26.	There is very little my neighbors and I can do to change things		2	8	9 (34)
Q27.	If people take some basic precautions they can reduce their chances of becoming a crime victim		2	8	9 (35)

Q28.	Do any NECESS	of your immediate relatives live in this area [SHOVARY]?	MAP	IF
		YES	1 2 3	(36)
Q29.	Do any	of your good friends live in this area?		
		YES	2	(37)
Q30.		ch crime is there in this area. Would you say a lot little or none?	C, son	ne,
		A LOT	2 3	(38)
Q31.		past year has the amount of crime in this area increed, or stayed about the same?	eased,	
		INCREASED	1 2	(39)
Q32.		fe do you feel walking alone in this area [SHOW MAP] Do you feel	at	
		very safe. somewhat safe. somewhat unsafe, or. very unsafe?. DON'T GO OUT AT NIGHT. DON'T KNOW.	3 2 1 7	(40)
Q33.		out during the day? How safe do you feel when you ag alone in this area during the day? Do you feel		
		very safe	3 2 1 7	(41)
Q34.		s area, how likely is it that someone will harm you year? Is it	in th	ie
		<pre>very likely</pre>	3 2	(42)

Page 48 ICPSR 9401

	DON'T KNOW				8	
Q35.	If you were outside in this someone would try to rob or					
	very likely somewhat likely somewhat unlikely, or very unlikely? DON'T KNOW	 r			3	(43)
Q36.	How likely is it that a car night would be broken into?	_		eet in th	nis area	a at
	very likely somewhat likely somewhat unlikely, or very unlikely? DON'T KNOW	 r			3	(44)
Q37.	Is there any place in this alone either during the day			ld be afı	raid to	go
	YES				. 2	(45)
None	I'd like to ask you a few qu	estions a	hout thin	aa that n	night we	rrv
	n this area [SHOW MAP IF NEC		Douc chill	gs that i	migric wo)II y
you i			bout tilli		argiic wo) y
you i	n this area [SHOW MAP IF NEC		SOMEWHAT	NOT WORRIED		DON'T KNOW
you i	n this area [SHOW MAP IF NEC	ESSARY]. VERY WORRIED	SOMEWHAT	NOT WORRIED		DON'T
you i	n this area [SHOW MAP IF NEC corried are you that: Someone will try to rob you or steal something from you while you are outside in	VERY WORRIED 3	SOMEWHAT WORRIED	NOT WORRIED AT ALL	N/A	DON'T KNOW
you i	orried are you that: Someone will try to rob you or steal something from you while you are outside in this area?	VERY WORRIED 3 you ied, you e	SOMEWHAT WORRIED	NOT WORRIED AT ALL	N/A	DON'T KNOW
you i How w	Someone will try to rob you or steal something from you while you are outside in this area?	VERY WORRIED 3 you ied, you e 3	SOMEWHAT WORRIED	NOT WORRIED AT ALL	N/A 7	DON'T KNOW

Q42.	damage	e will try to steal or your car in this	2	1	7	8 (50)
	ar carr		_	_	•	0 (30)
Q43.	that it	comes to the prevention of comes to the responsibility of ibility of the police?				eel
		RESIDENTS			. 1 . 2 . 4	(51)
Q44.		past year, have you heard of watch program in this area?	or read ab	out a ne	ighborho	od
		YES			_	(52)
Q45.	reduci	ccessful do you think a neigh ng crime? Would you say it i sful, somewhat unsuccessful,	s very succ	essful,	somewhat	
		VERY SUCCESSFUL			3 2 1	(53)
Q46.		et's talk about the police in ink they are doing to prevent a				
		very good job			. 4 . 3 . 2 . 1	(54)
Q47.	helpin	od a job do you think the polg people out after they have y they are doing a				
		very good job			4 3 2	(55)
Q48.		od a job are the police in the streets and sidewalks? Woul				
		very good job			5	(56)

Page 50 ICPSR 9401

	good job, 4 fair job , 3 poor job, or 2 very poor job? 1 DON'T KNOW. 8	
Q49.	In general, how polite are the police in this area when dealing with people around here? Are they	ı
	very polite.4somewhat polite.3somewhat impolite,2very impolite?.1DON'T KNOW.8	(57)
Q50.	In general, how helpful are the police in this area when dealir with people around here? Are they	ıg
	very helpful ,	(58)
Q51.	In general, how fair are the police in this area when dealing we people around here? Are they	vith
	very fair. 4 somewhat fair. 3 somewhat unfair, or. 2 very unfair?. 1 DON'T KNOW. 8	(59)
Q52.	During the past year, do you think the number of police officer working in this area [SHOW MAP] has increased, decreased or remained the same?	îs
	INCREASED	(60)
Q53.	[IF INCREASED OR DECREASED] Why do you think there was this (increase/decrease)? [DON'T READ LIST. CIRCLE ALL THAT APPLY]	
	b. SPECIAL PROGRAM/EXPERIMENT IN THE AREA	61-62) 63-64) 65-66) 67-68) 69-70) 71-72)

Q54. Have you seen a police officer in this area within the last 24 hours?

		1 (73) 2 8
Q55.	What about within the last week? Have you seen a police of in this area within the last week?	fficer
		1 (74-75) 2 8
Q56.	Have you seen any police officers in this area in the past	year?
	YES	2
Q57.	What was the police officer doing? [DON'T READ LIST. PROBELSE was the police officer doing? CIRCLE ALL THAT APPLY]	BE: What
	b. WALKING BY	1 (84-85) 1 (86-87) 1 (88-89) 1 (90-91) 1 (92-93)
QN.1	Since July of 1986, has a foot patrol officer come to your of talk to you or someone else in this household about problems might be having in this neighborhood?	
	YES	2
QN.2	About how many times has a foot patrol officer come to this household to discuss neighborhood problems?	
	ONCETWICETHREE OR MOREDON'T KNOW	2
QN.3	About how long ago did the officer come here (for the first	time)?
		2 3

Page 52 ICPSR 9401

		ABOUT A YEAR AGO	
QN.4		or someone else in this household mention any problem shorhood to this police officer?	ms in
		YES	•
QN.5	What pro	oblems did you or someone else mention to the foot pa	trol
			(101-105) (106-110)
QN.6	How inte	erested was the officer in what you had to say? Was	
		very interestedsomewhat interestedsomewhat not interested, ornot very interested?DON'T KNOW	
QN.7	Was the	officer who came to your door	
		very helpful.4somewhat helpful.3not very helpful, or.2not at all helpful?1DON'T KNOW.8	
QN.8		or someone else talked to the foot patrol officer widoor, was he/she	ho came
		very politesomewhat politesomewhat impolite, orvery impolite?DON'T KNOW	
QN.9		as you know, has anything been done about the problem re mentioned to the officer?	(s)
		YES	

QN.10 Who do you think was responsible for doing something about the problem you mentioned to the officer? (DON'T READ LIST)

	A CIT THE C OTHER	PATROL OFFICER Y AGENCY OFFICER AND CITY A	GENCY (SPECIFY)		2 3 4	(117-118)
QN11.	How satisfie you say you	d were you with h	ow the probl	em was handle	d? Woı	ıld
QN.12	somew somew very DON'I	satisfied [SKIP TO QN.1] that satisfied [SKIP TO QN.1] that dissatisfied, dissatisfied? KNOW	3] 	· · · · · · · · · · · · · · · · · · ·	. 3 2 . 1 . 8	(119-120)
	THE J POLIC PROBI POLIC	TE DID ANYTHING AB TOB WAS POORLY DON TE UNABLE TO ADDRE TEM ADDRESSED BUT TE NOT RESPONSIBLE	E		2 . 3 4 . 5	(121)
QN.13	mice, or rat	a year ago, would s has gotten much worse or remained	better, som	ewhat better,		
	SOMEW SOMEW MUCH ABOUT	BETTER THAT BETTER WHAT WORSE WORSE THE SAME	· · · · · · · · · · · · · · · · · · ·		4 . 2 . 1 . 3	(122)
QN14.	trees that	a year ago, would need trimming has wrse, much worse o	gotten much	better, some	what be	
	SOMEW SOMEW MUCH ABOUT	BETTER WHAT BETTER WORSE THE SAME				(123)
QN15.	year ago, w	the problem with ould you say the ster, somewhat wo	problem has	gotten much b	etter,	
	SOMEW SOMEW MUCH	BETTER THAT BETTER WORSE THE SAME	· · · · · · · · · · · · · · · · · · ·		4	(124)

Page 54 ICPSR 9401

Now , I would like to ask you about any other contacts you may have had with the city police in the last year. In the last year have you					
	* IF YES, ASK: Did (this/any of these) happen in this area?				
	DON'T DON'T * YES NO KNOW YES NO KNOW				
Q79.	Reported a crime to the police?. 1 2 8 Q79a. 1 2 8 (126-127)				
Q80.	Contacted the police about something suspicious?1 2 8 Q80a. 1 2 8 (129-130)				
Q81.	In the last year, have you reported a traffic accident to the police?				
Q82.	Reported any other problem to the police?				
Q83.	Asked the police for any other information?				
Q58.	Do you think the number of police officers patrolling in this area is adequate for protecting people, or should there be more or less patrolling here?				
	MORE				
Q59.	Do you know any of the police officers who work in your neighborhood well enough to talk to them?				
	YES				
Q60.	In the past year have the police come to your door to ask about problems in this area or to give you information about crime?				
	YES				

Now, I am going to read you another list of some things that may be happening in this area. After I read each one, please tell me whether you think it is a big problem, some problem, or no problem here in this area.

		BIG PROBLEM	SOME PROBLEM	NO PROBLEM	DON'T KNOW
Q61.	Vacant lots filled with trash and junk?	3	2	1	8 (143)
	[PROMPT AS NECESSARY: Do you think that is a big problem, some problem or no problem here in this area?]				
Q62.	People breaking windows of buildings?	3	2	1	8 (144)
Q63.	Graffiti, that is writing or painting on walls or buildings?.	3	2	1	8 (145)
Q64.	People breaking in or sneaking into homes to steal things?	3	2	1	8 (146)
Q65.	Cars being vandalizedthings like windows or radio antennas being broken?	3	2	1	8 (147)
Q66.	Cars being stolen?	3	2	1	8 (148)
Q67.	Gangs	3	2	1	8 (149)
Q68.	Sale or use of drugs in public places?	3	2	1	8 (150)
Q69.	Rape or other sexual attacks?	3	2	1	8 (151)
Q70.	Is there any area right around he MAP] where you would be afraid to				HOW
				_	(152)
prote	next few questions are about things ection from crime. Please tell me done in this home.				
	* IF YES,	ASK: Was	that with	in the la	st year?
	* Y		DON'T KNOW	YES N	DON'T O KNOW
Q71.	Have any special locks been installed in this home for security reasons?	1 2 (153)	8 Q71		2 8 -155)
Q72.	Have any special outdoor lights been installed here to make it easier to see what's going on outside your home?	1 2	8 Q72	a. 1	2 8

Page 56 ICPSR 9401

	(156) (157-158)
Q73.	Have any timers been installed for turning your lights on and off at night?
Q74.	Have any valuables here been marked with your name or some numbers?
Q75.	Have special windows or bars been installed for protection?
out a	next questions are about some things people might do when they go after dark. Now, think about the last time you went out in this after dark.
	NEVER DON'T YES NO GO OUT KNOW
Q76.	Did you go with someone else to avoid crime?
Q77.	The last time you went out after dark in this area, did you stay away from certain streets or areas to avoid crime?
Q78.	When you last went out after dark in this area, did you stay away from certain types of people to avoid crime?
Q84.	In the past year , have you had any (other) contact with the police in which you had a conversation?
	YES
	DON'T KNOW
Q85.	Who made the contact? Was it made by
	you [THE RESPONDENT], or

Now, I would like to ask you about some things which may have happened to you personally or or others living in your household in the past year. It does not matter whether it happened in this area or outside this area. Please think carefully about each one and tell me about it, whether or not you considered it serious.

Q86.		e past year has anyone broken into your home or garage to something?	
		YES	(174)
	86a.	How many times did this happen?	
		# OF TIMES	(175)
	86b.	Did this (How many of these) happen(ed) at the home you are CURRENTLY living in, somewhere in this area, or outside in this area? [SHOW MAP]	
		# IN CURRENT HOME	(176) (177) (178)
	86c.	Was this [How many of these were] reported to the police	e?
		# REPORTED TO THE POLICE	(179)
Q87.		you heard of this happening to anyone else in this area g this past year?	
		YES	(180)
Q88.	break	than that,) have you found any sign that someone TRIED into your home, garage, or another building on your properly something in the past year?	
		YES	(181)
	Q88a.	How many times did this happen?	
		# OF TIMES	(182)
	Q88b.	Did this (How many of these) happen(ed) at the home you're CURRENTLY living in, somewhere in this area, or somewhere outside this area?	
		# IN CURRENT HOME	(183) (184)

Page 58 ICPSR 9401

		DON'T KNOW	
	Q88c.	Was this (How many of these were) reported to the police?	
		# REPORTED TO POLICE	(186)
Q89.		ou heard of this happening to anyone (else) in this area the past year?	
		YES	(187)
Q90.		the past year has anything been stolen from your yard or ea right around your home? [NOT A MOTOR VEHICLE.]	
		YES	(188)
	Q90a.	How many times did this happen?	
		# OF TIMES	(189)
	Q90b.	Did this (How many of these) happen(ed) at the home you're CURRENTLY living in, somewhere in this area, or outside this area?	
		# IN CURRENT HOME	(190) (191) (192)
	Q90c.	Was this (How many of these were) reported to the police?)
		# REPORTEO TO POLICE	(193)
Q91.		ou heard of this happening to anyone else in this area the past year?	
		YES	(194)
Q92.	(for ex	yone damaged or vandalized the house or building you live xample, by breaking windows or writing on the walls) during the st year?	
		YES	(195)

		[SKIP TO Q93]
	Q92a.	How many times did this happen?
		# OF TIMES
	Q92b.	Did this (How many of these) happen(ed) at the home you're currently living in, somewhere in this area, or somewhere outside this area?
		# IN CURRENT HOME
	Q92c.	Was this (How many of these were) reported to the police?
		# REPORTED TO THE POLICE
Q93.		ou heard of this happening to anyone (else) in this area MAP] during the past year?
		YES
Q94.		past year, did anyone steal or try to steal a car or a that belonged to you or someone else in this household?
		NO ONE OWNED A CAR OR TRUCK
		[SKIP TO Q95] DON'T KNOW
	Q94a.	How many times did this happen?
		# OF TIMES
	Q94b.	Did this (How many of these) happen(ed) in this area, outside this area?
		# IN THIS AREA
	Q94c.	Was this (How many of these were) reported to the police?
		# REPORTED TO THE POLICE

Page 60 ICPSR 9401

Q95.		you heard of this happening to anyone (else) in this g the past year?	s ar	ea
		YES	2	(211-212)
Q96.		yone take anything from inside a car or truck, that or someone else in this household , or try to steal of it.		
		NO ONE OWNED A CAR OR TRUCK	1 2	(213)
	Q96a.	How many times did this happen? # OF TIMES		(214)
	Q96b.	Did this (How many of these) happen(ed) in this are somewhere outside this area?	ea o	r
		# IN THIS AREA		(215-216) (217-218)
	Q96c.	Was this (How many of these were) reported to the p	poli	ce?
		# REPORTED TO THE POLICE		(219-220)
Q97.		ou heard of this happening to anyone (else) in this the past year?	are	a
		YES		(221)
Q98.		than that) did anyone deliberately damage a car or elonged to you or someone else in this household?	a t	ruck
		NO ONE OWNED A CAR OR TRUCK	0	(222)
		YES	_	
		DON'T KNOW	8	
	Q98a.	How many times did this happen?		
		# OF TIMES	1	(223)

	Q98b.	Did this (How many of these) happen(ed) in this area or this area?	outside
			224-225) 226-227)
	Q98c.	Was this (How many of these were) reported to the polic	e?
		# REPORTED TO POLICE	(228)
Q99.		ou heard of this happening to anyone (else) in this area the past year?	
		YES	(229)
Q100.		g the past year did anyone steal, or try to steal a bicy torcycle that belonged to you or someone else in your hold?	cle
		NO ONE OWNED A BICYCLE OR MOTORCYCLE 0 [SKIP TO Q101]	(230)
		YES	
		REFUSED/DONIT KNOW	
	Q100a.	How many times did this happen?	
		# OF TIMES	(231)
	Q100b.	Did this (How many of these) happen(ed) in this area or somewhere outside this area?	
		# IN THIS AREA	(232) (233)
	Q100c.	Was this (How many of these were) reported to the police	e?
		# REPORTED TO THE POLICE	(234)
Q101.	-	you heard of this happening to anyone (else) in this are g the past year?	a
		YES	(235)
Q102.		e past year, has anyone taken or tried to take something you (or anyone in this household) by force or after	

Page 62 ICPSR 9401

threa	tening you with harm?	
	YES	(236)
Q102a.	How many times did this happen?	
	# OF TIMES	(237)
Q102b.	Did this (How many of these) happen(ed) in this area of somewhere outside this area?	or
	# IN THIS AREA	(238) (239)
Q102c.	Was this (How many of these were) reported to the poli	.ce?
	# REPORTED TO THE POLICE	(240-241)
	your heard of this happening to anyone (else) in this ag the past year?	irea
	YES	(242)
been '	e past year has anyone physically attacked you or actua violent with you in an argument or fight (or with anyor nousehold)?	
	YES	(243)
Q104a.	How many times did this happen?	
	# OF TIMES	(244)
Q104b.	Did this (How many of these) happen(ed) in this area somewhere outside this area?	or
	# IN THIS AREA	(245) (246)
Q104c.	Was this (How many of these were) reported to the poli	.ce?
	# REPORTED TO THE POLICE	(247)

Q105.		your heard of this happening to anyone (else) in this are g the past year?	a:a
		YES	(248)
Q106.		nyone sexually attacked you (or anyone in this household) ied to, in the past year?	,
		YES	(249)
Q1	106a.	How many times did this happen?	
		# OF TIMES	(250)
Q1	106b.	Did this (How many of these) happen(ed) at the home you're currently living in, somewhere in this area or somewhere outside this area?	
		# IN CURRENT HOME	(251) (252) (253)
Q1	106c.	Was this (How many of these were) reported to the police?	
		# REPORTED TO THE POLICE	(254)
Q107.		you heard of this happening to anyone (else) in this area g the past year?	ι
		YES	(255)
Q108. Now, I'd like to ask you a few questions about yourself. In what year were you born?			
		YEAR	
		REFUSED	?56-259)
Q109.		ou presently employed full-time, part-time, a homemaker, loyed? [IF OTHER, PROBE: What is that?]	or
		WORKING FULL-TIME	(260)

Page 64 ICPSR 9401

	UNEMPLOYED. RETIRED. DISABLED. STUDENT. OTHER (SPECIFY). DON'T KNOW. REFUSED.	5 6 7 8
Q110.	Are you currently	
	REFUSED	2 3 * 4 * 5 * 6 *
	*[SKIP TO Q112]	
Q111.	Is (your husband/wife/the person you live with) presently full-time or part-time, homemaker or unemployed? [IF OTH PROBE: What is that person doing?]	_
	RETIRED	1 2 3 4 5 6 7
Q112.	How many people UNDER 18 years old live here?	
	# OF CHILDREN	8
[ANSWE]	R Q113 AND Q114 BY OBSERVATION ONLY IF OBVIOUS]	
Q113.	What is your racial or ethnic background? Are you	
	hispanic	2 3 4 5 6 8
Q114.	RESPONDENT SEX:	
	MALE	1 (266)

	FEMALE
Q115.	What was the highest grade or year of school that you completed? [CIRCLE HIGHEST]
	NONE. 1 (267) ELEMENTARY SCHOOL. 2 SOME HIGH SCHOOL. 3 HIGH SCHOOL GRADUATE. 4 SOME COLLEGE. 5 COLLEGE GRADUATE [BACHELORS] 6 POST GRADUATE. 7 DON'T KNOW. 8 REFUSED. 9
Q116.	We also would like to have an idea about your household income in 1985. Here is a card [GIVE CARD TO RESPONDENT] with some general categories on it. Please tell me which category includes your total household incomewhat everyone here made together last year? You don't have to give me the actual totaljust tell me the correct letter.
	A
Q117.	[IF "REFUSED" OR "DON'T KNOW"] Would you just indicate if it was under \$15,000 in 1985, or \$15,000 and over?
	UNDER \$15,000
Q118.	Now, in case my supervisor wants to call and verify this interview could I please have your telephone number?
REFUSI	ER] ED
	NG STATEMENT
"Than helpfi	k you very much, that completes the survey. You've been very al."
TIME :	INTERVIEW ENDED A.M./P.M.

Page 66 ICPSR 9401

INTERVIEWER: I certify that I followed the procedures and rules in conducting this interview. INTERVIEWER #: (271-272) INTERVIEWER OBSERVATIONS AND REMARKS: FILL OUT THIS SECTION AS SOON AS YOU LEAVE THE HOUSEHOLD. I1. RESPONDENT'S FACILITY WITH ENGLISH: (273) INTERVIEW IN SPANISH. 4 12. RESPONDENT'S COOPERATIVENESS: (274)13. RESPONDENT'S INTEREST IN THE INTERVIEW: (275)NOT INTERESTED, HARD TO HOLD ATTENTION. 14. ACCURACY OF FACTUAL INFORMATION COLLECTED: (276)15. HOW SUSPICIOUS WAS THE PERSON WHO LET YOU IN? (277)16. HOW EASY WOULD IT BE FOR SOMEONE TO GET INTO THE HOME THROUGH A DOOR OR WINDOW? WOULD YOU SAY IT WOULD BE ... (278)17. TYPE OF DWELLING UNIT: (279)

	TWIN OR DUPLEX HOUSE. 2 ROW HOUSE/TOWNHOUSE. 3 APARTMENT6 OR LESS UNITS. 4 APARTMENTMORE THAN 6 UNITS. 5 ROOMING HOUSE. 6 MOBILE HOME. 7 OTHER. 8	
18.	NUMBER OF STORIES (FROM GROUND FLOOR UP)	
	1	(280)
I9.	DO YOU SEE ANY BARS IN THE WINDOWS? NO	(281)
I10.	CODE EXACT STREET ADDRESS APT.	
		(282-282)